Individual Fund Factsheet December 2017

PROTECTING with Life Insurance



Aditya Birla Sun Life Insurance Company Limited | adityabirlasunlifeinsurance.com

LIFE INSURANCE

Aditya Birla Sun Life Insurance Company Limited



PROTECTING INVESTING FINANCING ADVISING

Index	Page No.
Market Outlook	1
Fund Management Details	3
Investment Performance	4
Liquid Plus	6
Assure Fund	7
Income Advantage Fund	8
Income Advantage Guaranteed Fund	9
Protector Fund	10
Builder Fund	11
Balancer Fund	12
Enhancer Fund	13
Creator Fund	14
Magnifier Fund	15
Maximiser Fund	16
Maximiser Guaranteed Fund	17
Super 20 Fund	18
Multiplier Fund	19
Pure Equity Fund	20
Value & Momentum Fund	21
Capped Nifty Index Fund	22
Asset Allocation Fund	23
Platinum Plus I Fund	24
Platinum Plus II Fund	25
Platinum Plus III Fund	26
Platinum Plus IV Fund	27
Platinum Premier Fund	28
Platinum Advantage Fund	29
Foresight Single Pay Fund	30
Foresight 5 Pay Fund	31
Titanium I Fund	32
Titanium II Fund	33
Titanium III Fund	34
Pension Nourish Fund	35
Pension Growth Fund	36
Pension Enrich Fund	37
Annexure	38

Market Update

Economy Review

The key events which had an impact on the markets in the month were -

Domestic factors

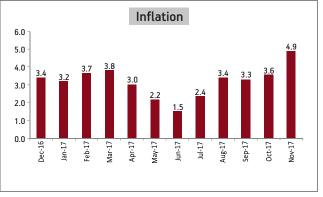
- a. **RBI kept policy rate unchanged** The Monetary Policy Committee (MPC) maintained status quo and kept the key rates unchanged in the December policy meet. Inflation (CPI) forecast for the second half of FY2018 has been raised to 4.3 4.7 per cent from 4.2 4.6 per cent earlier.
- **b.** Manufacturing Purchasing Managers' Index (PMI) growth India's manufacturing PMI rose to a 13-month high of 52.6 in November 2017 from 50.3 in the October. This was the highest reading since October 2016.
- c. Falling tax collections GST collections fell to the lowest since the tax regime was implemented. The total GST collection till December 25 was recorded at ₹ 80,808 crore for November. It was down from a provisional Rs 83,346 crore in October and a peak of over ₹ 94,000 crore in July.
- **d.** Additional bond borrowings The government has announced additional borrowing of INR500bn through government bonds in FY18. Higher borrowings indicate a slippage in fiscal deficit target of up to 0.5 percentage points of GDP.

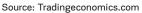
Global factors

- a. Rise in crude oil prices Price of crude oil crossed USD60/barrel in November 2017, for the first time in almost 30 months. Increase in crude oil prices may widen India's current account deficit by increasing the government's subsidy burden.
- **b.** Strong U.S GDP US economy expanded an annualized 3.2 per cent in Q3 of 2017, fastest pace in more than two years in the third quarter. Growth was driven by robust business spending and is poised for a modest lift next year from sweeping tax cuts passed.

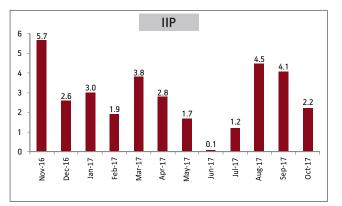
Domestic macro economic data.

Inflation (CPI) for November – 17 was recorded at 4.9 per cent against 3.6 per cent in October – 17. This was led by surge in vegetables prices.





On the economy front, IIP fell to 2.2 per cent in October – 17 vs 3.8 per cent in September - 17.



Source: Tradingeconomics.com

Market Update

Outlook for Equities

Sensex ended on a positive note in December 2017 gaining around 2.7 per cent. FIIs turned into net sellers. They sold US\$930mn worth of equities. Cumulative they are net buyers of \$7.8bn in 2017. Domestic institutions remained net buyers for the ninth straight months. They bought US\$1.3bn in December taking their CYTD total to ~\$14bn.

At 15.8x FY20 earnings, markets are trading lower than their 15 year average. Looking at the structural changes happening in the Indian economy, investors in equity funds can expect gains in long-term.



כ	INDEX	29-Dec-17	30-Nov-17	% Change
0	Nifty	10530.70	10226.55	2.97%
	Sensex	34056.83	33149.35	2.74%
	BSE 100	11029.78	10705.43	3.03%
	Dow Jones	24719.22	24272.35	1.84%
	Nikkei	22764.94	22724.96	0.18%
	Hang Seng	29919.15	29177.35	2.54%
	Nasdaq	6903.39	6873.97	0.43%

Outlook for Debt

The 10 year government bond yield moved from 7.06 per cent to 7.33 per cent in the month.

We expect the 10 year G-sec yield to be in the range of 7.25 per cent to 7.50 per cent in the near term. The corporate bond yields are expected to maintain a spread of around 70 basis points on the upward side.



	Key Indices	29-Dec-17	30-Nov-17	% Change		
	10 Year G-Sec	7.33%	7.06%	3.68%		
5 Year G-Sec		7.11%	6.90%	2.95%		
	90 Day T Bill	6.20%	6.12%	1.29%		
	364 Day T-Bill	6.40%	6.27%	2.03%		
	Call Rates	6.00%	5.88%	2.00%		

Fund Management Details

Debt Funds	SFIN No	Fund Manager
Liquid Plus	ULIF02807/10/11BSLLIQPLUS109	Mr. Ajit Kumar PPB
Assure Fund	ULIF01008/07/05BSLIASSURE109	Mr. Ajit Kumar PPB
Income Advantage Fund	ULIF01507/08/08BSLIINCADV109	Mr. Ajit Kumar PPB
Income Advantage Guaranteed Fund	ULIF03127/08/13BSLIINADGT109	Mr. Ajit Kumar PPB

Balanced Funds	SFIN No	Fund Manager			
		Equity	Debt		
Protector Fund	ULIF00313/03/01BSLPROTECT109	Mr. Dhrumil Shah	Mr. Ajit Kumar PPB		
Builder Fund	ULIF00113/03/01BSLBUILDER109	Mr. Dhrumil Shah	Mr. Ajit Kumar PPB		
Balancer Fund	ULIF00931/05/05BSLBALANCE109	Mr. Sumit Poddar	Mr. Ajit Kumar PPB		
Enhancer Fund	ULIF00213/03/01BSLENHANCE109	Mr. Sameer Mistry	Mr. Ajit Kumar PPB		
Creator Fund	ULIF00704/02/04BSLCREATOR109	Mr. Dhrumil Shah	Mr. Ajit Kumar PPB		

Equity Funds	SFIN No	Fund Manager				
		Equity	Debt			
Magnifier Fund	ULIF00826/06/04BSLIIMAGNI109	Mr. Dhrumil Shah	Mr. Ajit Kumar PPB			
Maximiser Fund	ULIF01101/06/07BSLIINMAXI109	Mr. Sameer Mistry	-			
Maximiser Guaranteed Fund	ULIF03027/08/13BSLIMAXGT109	Mr. Sameer Mistry	-			
Super 20 Fund	ULIF01723/06/09BSLSUPER20109	Mr. Sameer Mistry	-			
Multiplier Fund	ULIF01217/10/07BSLINMULTI109	Mr. Dhrumil Shah	-			
Pure Equity Fund	ULIF02707/10/11BSLIPUREEQ109	Mr. Trilok Agarwal	-			
Value & Momentum Fund	ULIF02907/10/11BSLIVALUEM109	Mr. Sumit poddar	-			
Capped Nifty Index Fund	ULIF03530/10/14BSLICNFIDX109	Mr. Trilok Agarwal	-			

	Asset allocation Fund	SFIN No	Fund Manager			
Asset allocation Fund		Equity	Debt			
	Asset Allocation Fund	ULIF03430/10/14BSLIASTALC109	Mr. Trilok Agarwal	Mr. Ajit Kumar PPB		

Pension Funds	SFIN No	Fund Manager			
		Equity	Debt		
Pension Nourish Fund	ULIF00604/03/03BSLNOURISH109	Mr. Sumit Poddar	Mr. Ajit Kumar PPB		
Pension Growth Fund	ULIF00504/03/03BSLIGROWTH109	Mr. Sumit Poddar	Mr. Ajit Kumar PPB		
Pension Enrich Fund	ULIF00404/03/03BSLIENRICH109	Mr. Dhrumil Shah	Mr. Ajit Kumar PPB		

Guaranteed NAV Funds	SFIN No	Fund Manager			
		Equity	Debt		
Platinum Plus I Fund	ULIF01325/02/08BSLIIPLAT1109	Mr. Sumit Poddar	Mr. Ajit Kumar PPB		
Platinum Plus II Fund	ULIF01425/02/08BSLIIPLAT2109	Mr. Trilok Agarwal	Mr. Ajit Kumar PPB		
Platinum Plus III Fund	ULIF01628/04/09BSLIIPLAT3109	Mr. Trilok Agarwal	Mr. Ajit Kumar PPB		
Platinum Plus IV Fund	ULIF01816/09/09BSLIIPLAT4109	Mr. Trilok Agarwal	Mr. Ajit Kumar PPB		
Platinum Premier Fund	ULIF02203/02/10BSLPLATPR1109	Mr. Sumit Poddar	Mr. Ajit Kumar PPB		
Platinum Advantage Fund	ULIF02408/09/10BSLPLATADV109	Mr. Sumit Poddar	Mr. Ajit Kumar PPB		
Foresight Single Pay Fund	ULIF02610/02/11BSLFSITSP1109	Mr. Dhrumil Shah	Mr. Ajit Kumar PPB		
Foresight 5 Pay Fund	ULIF02510/02/11BSLFSIT5P1109	Mr. Dhrumil Shah	Mr. Ajit Kumar PPB		
Titanium I Fund	ULIF01911/12/09BSLITITAN1109	Mr. Sumit Poddar	Mr. Ajit Kumar PPB		
Titanium II Fund	ULIF02011/12/09BSLITITAN2109	Mr. Sumit Poddar	Mr. Ajit Kumar PPB		
Titanium III Fund	ULIF02111/12/09BSLITITAN3109	Mr. Sumit Poddar	Mr. Ajit Kumar PPB		

Fund Manager	No. of Funds Managed								
	Debt Fund	Balanced Fund	Equity Fund	Asset allocation fund	Guaranteed NAV Fund	Pension Fund			
Mr. Ajit Kumar PPB	4	5	1	1	11	3			
Mr. Dhrumil Shah	-	3	2	-	2	1			
Mr. Sumit Poddar	-	1	1	-	6	2			
Mr. Sameer Mistry	-	1	3	-	-	-			
Mr. Trilok Agarwal	-	-	2	1	3	-			

Performance at a glance as on 31st December 2017

Individual Funds

Figures in percentage (%)

Returns	Period	Liquid Plus	ВМ	Assure	ВМ	Income Advantage	ВМ	Income Advantage Guarantee	Protector	ВМ
	1 month	0.46	0.44	0.27	-0.09	-0.37	-0.35	-0.37	-0.04	-0.10
Absolute	3 months	1.47	1.31	1.16	0.40	-0.24	-0.38	-0.13	0.48	0.28
	6 months	3.02	2.69	2.93	1.85	0.78	0.94	1.16	2.16	1.78
	1 Year	6.34	5.47	6.53	4.86	3.47	3.93	4.10	6.89	6.18
	2 Years	6.87	5.87	7.49	6.71	8.22	7.20	7.69	9.34	8.20
04.05	3 Years	7.15	6.26	7.69	6.96	7.91	7.25	7.60	8.40	7.56
CAGR	4 Years	7.53	6.69	8.15	7.52	9.34	8.42	-	10.38	9.05
	5 Years	7.67	6.96	8.24	7.47	8.35	7.53	-	9.04	8.07
	Since Inception	7.61	7.10	8.92	7.01	10.03	7.55	8.97%	8.61	7.56

Returns	Period	Builder	ВМ	Balancer	ВМ	Enhancer	ВМ	Creator	BM	Magnifier	ВМ
	1 month	0.46	0.24	0.43	0.39	0.73	0.57	1.70	1.26	2.96	2.52
Absolute	3 months	1.70	1.16	2.01	1.53	2.85	1.97	4.41	3.74	9.14	6.98
	6 months	3.73	2.84	3.82	3.23	4.47	3.77	7.35	5.92	12.03	9.79
	1 Year	10.04	8.66	10.97	9.61	12.56	10.88	18.71	16.07	30.96	25.60
	2 Years	10.97	9.03	10.99	9.13	11.35	9.54	14.03	11.13	17.61	13.57
04.05	3 Years	9.63	7.76	9.26	7.56	9.17	7.65	10.27	7.96	12.02	7.94
CAGR	4 Years	11.99	9.60	11.98	9.56	11.42	9.83	14.14	10.85	16.61	12.15
	5 Years	10.50	8.54	10.37	8.46	9.98	8.69	11.97	9.53	14.12	10.71
	Since Inception	10.43	8.50	10.24	8.21	11.39	9.46	12.60	9.69	13.84	12.83

Returns	Period	Maximiser	ВМ	Maximiser Guarantee		ВМ	Multiplier	ВМ	Pure Equity	Value Momentum			Asset Allocation
	1 month	3.49	2.65	3.34	3.07	2.39	3.98	5.51	3.34	3.40	2.65	2.91	0.99
Absolute	3 months	10.56	7.32	9.47	10.30	7.71	13.93	14.68	11.05	9.19	7.32	7.64	3.85
	6 months	13.45	10.22	12.65	11.28	8.62	25.10	16.66	16.06	13.36	10.22	10.28	5.83
	1 Year	34.66	26.90	31.46	30.00	23.76	51.15	40.55	35.69	31.59	26.90	26.82	16.80
	2 Years	18.46	14.03	17.05	15.52	11.81	29.43	21.85	20.50	25.24	14.02	14.75	15.07
0400	3 Years	11.35	7.86	10.93	9.71	5.86	23.38	16.03	16.18	14.85	7.85	-	-
CAGR	4 Years	17.44	12.55	-	14.38	10.53	32.40	23.38	22.98	24.67	12.55	_	-
	5 Years	13.90	10.95	-	13.12	9.92	24.68	17.08	20.42	16.78	10.94	-	-
	Since Inception	10.55	8.03	15.24	12.44	9.14	14.36	9.11	20.27	17.63	11.73	13.25	13.88

Fund Name	Weightage	Index	Weightage	Index	Weightage	Index	SFIN
Liquid Plus	-	-	-	-	100%	Crisil Liquid Fund Index	ULIF02807/10/11BSLLIQPLUS109
Assure	-	-	100%	Crisil Short Term Bond Fund Index	-	-	ULIF01008/07/05BSLIASSURE109
Income Advantage	-	-	80%	Crisil Composite Bond Fund Index	20%	Crisil Liquid Fund Index	ULIF01507/08/08BSLIINCADV109
Income Advantage Guaranteed	-	-	-	-	-	-	ULIF03127/08/13BSLIINADGT109
Protector	10%	BSE 100	80%	Crisil Composite Bond Fund Index	10%	Crisil Liquid Fund Index	ULIF00313/03/01BSLPROTECT109
Builder	20%	BSE 100	70%	Crisil Composite Bond Fund Index	10%	Crisil Liquid Fund Index	ULIF00113/03/01BSLBUILDER109
Balancer	25%	BSE 100	65%	Crisil Composite Bond Fund Index	10%	Crisil Liquid Fund Index	ULIF00931/05/05BSLBALANCE109
Enhancer	30%	BSE 100	60%	Crisil Composite Bond Fund Index	10%	Crisil Liquid Fund Index	ULIF00213/03/01BSLENHANCE109
Creator	50%	BSE 100	40%	Crisil Composite Bond Fund Index	10%	Crisil Liquid Fund Index	ULIF00704/02/04BSLCREATOR109
Magnifier	85%	BSE 100	-	-	15%	Crisil Liquid Fund Index	ULIF00826/06/04BSLIIMAGNI109
Maximiser	90%	BSE 100	-	-	10%	Crisil Liquid Fund Index	ULIF01101/06/07BSLIINMAXI109
Maximiser Guaranteed	-	-	-	-	-	-	ULIF03027/08/13BSLIMAXGT109
Super 20	90%	BSE Sensex	-	-	10%	Crisil Liquid Fund Index	ULIF01723/06/09BSLSUPER20109
Multiplier	90%	Nifty Free Float Midcap 100	-	-	10%	Crisil Liquid Fund Index	ULIF01217/10/07BSLINMULTI109
Pure Equity	-	-	-	-	-	-	ULIF02707/10/11BSLIPUREEQ109
Value & Momentum	90%	BSE 100	-	-	10%	Crisil Liquid Fund Index	ULIF02907/10/11BSLIVALUEM109
Asset Allocation	-	-	-	-	-	-	ULIF03430/10/14BSLIASTALC109
Capped Nifty Index	-	-	-	-	-	-	ULIF03530/10/14BSLICNFIDX109

Disclaimer:

This document is issued by ABSLI. While all reasonable care has been taken in preparing this document, no responsibility or liability is accepted for errors of fact or for any opinion expressed herein. This document is for information purposes only. It does not constitute any offer, recommendation or solicitation to any person to enter into any transaction or adopt any investment strategy, nor does it constitute any prediction of likely future movements in NAVs. Past performance is not necessarily indicative of future performance. We have reviewed the report, and in so far as it includes current or historical information, it is believed to be reliable though its accuracy or completeness cannot be guaranteed. Neither Aditya Birla Sun Life Insurance Company Limited, nor any person connected with it, accepts any liability arising from the use of this document. You are advised to make your own independent judgment with respect to any matter contained herein. The investment risk in investment portfolio is borne by the policyholder. The name of the funds do not in any way indicate their quality, future prospects or returns. The premium paid in unit linked life insurance policies are subject to investment risk associated with capital markets and the unit price of the units may go up or down based on the performance of investment fund and factors influencing the capital market and the policyholder is responsible for his/her decisions Insurance is the subject matter of solicitation. **BEWARE OF SPURIOUS PHONE CALLS AND FICTITIOUS/FRAUDULENT OFFERS**: IRDA clarifies to public that IRDA or its officials do not involve inactivities like sale of any kind of insurance or financial products nor invest premiums. IRDA does not announce any bonus. Public receiving such phone calls are requested to lodge a police complaint along with details of phone call, number.

Performance at a glance as on 31st December 2017

Guaranteed NAV Funds

Figures in percentage (%)

Returns	Period	Platinum Plus	Platinum Plus II	Platinum Plus III	Platinum Plus IV	Platinum Premier
	1 month	1.49	1.41	1.37	1.30	1.15
Absolute	3 months	4.10	4.02	3.91	3.84	3.56
	6 months	5.90	5.64	5.58	5.53	5.19
	1 Year	13.52	13.38	13.34	13.24	13.49
	2 Years	9.64	9.58	9.73	9.80	9.44
	3 Years	7.73	7.30	7.13	7.00	6.58
CAGR	4 Years	12.10	12.33	12.30	12.40	12.32
	5 Years	10.38	10.50	10.54	10.53	10.56
	Since Inception	7.36	11.98	9.61	8.52	8.84

Returns	Period	Platinum Advantage	Foresight - Single Pay	Foresight - 5 Pay	Titanium I	Titanium II	Titanium III
	1 month	0.96	1.04	0.93	1.61	1.75	2.01
Absolute	3 months	3.08	3.21	2.90	4.85	4.80	5.62
	6 months	5.03	5.25	4.68	6.49	6.48	7.22
	1 Year	14.18	15.36	13.03	15.88	16.19	17.98
	2 Years	9.64	10.65	9.91	10.76	10.84	12.02
CACD	3 Years	6.62	6.79	7.05	7.90	7.81	8.44
CAGR	4 Years	12.79	12.20	11.22	13.21	13.00	12.52
	5 Years	11.21	10.95	9.48	11.21	11.08	10.85
	Since Inception	7.81	9.33	7.91	9.16	9.10	8.01

Pension Funds

Figures in percentage (%)

Returns	Period	Pension - Nourish	вм	Pension - Growth	вм	Pension - Enrich	вм
	1 month	-0.07	-0.10	0.49	0.24	1.10	0.74
Absolute	3 months	0.72	0.28	2.15	1.16	3.09	2.41
	6 months	2.29	1.78	3.89	2.84	5.78	4.30
	1 Year	6.74	6.18	10.38	8.66	14.78	12.16
	2 Years	9.28	8.20	11.43	9.03	13.29	9.94
04.00	3 Years	8.46	7.56	9.65	7.76	10.72	7.73
CAGR	4 Years	10.46	9.05	11.85	9.60	13.74	10.09
	5 Years	9.00	8.07	10.39	8.54	11.49	8.90
	Since Inception	8.46	7.53	10.39	8.67	11.92	10.12

E and Marrie							
Fund Name	Weightage	Index	Weightage	Index	Weightage	Index	SFIN
Platinum Plus I	-	-	-	-	-		ULIF01325/02/08BSLIIPLAT1109
Platinum Plus II	-	-	-	-	-	-	ULIF01425/02/08BSLIIPLAT2109
Platinum Plus III	-	-	-	-	-	-	ULIF01628/04/09BSLIIPLAT3109
Platinum Plus IV	-	-	-	-	-	-	ULIF01816/09/09BSLIIPLAT4109
Platinum Premier	-	-	-	-	-	-	ULIF02203/02/10BSLPLATPR1109
Platinum Advantage	-	-	-	-	-	-	ULIF02408/09/10BSLPLATADV109
Foresight - Single Pay	-	-	-	-	-	-	ULIF02610/02/11BSLFSITSP1109
Foresight - 5 Pay	-	-	-	-	-	-	ULIF02510/02/11BSLFSIT5P1109
Titanium I	-	-	-	-	-	-	ULIF01911/12/09BSLITITAN1109
Titanium II	-	-	-	-	-	-	ULIF02011/12/09BSLITITAN2109
Titanium III	-	-	-	-	-	-	ULIF02111/12/09BSLITITAN3109
Pension Nourish	10%	BSE 100	80%	Crisil Composite Bond Fund Index	10%	Crisil Liquid Fund Index	ULIF00604/03/03BSLNOURISH109
Pension Growth	20%	BSE 100	70%	Crisil Composite Bond Fund Index	10%	Crisil Liquid Fund Index	ULIF00504/03/03BSLIGROWTH109
Pension Enrich	35%	BSE 100	55%	Crisil Composite Bond Fund Index	10%	Crisil Liquid Fund Index	ULIF00404/03/03BSLIENRICH109

Disclaimer:

This document is issued by ABSLI. While all reasonable care has been taken in preparing this document, no responsibility or liability is accepted for errors of fact or for any opinion expressed herein. This document is for information purposes only. It does not constitute any offer, recommendation or solicitation to any person to enter into any transaction or adopt any investment strategy, nor does it constitute any prediction of likely future movements in NAVs. Past performance is not necessarily indicative of future performance. We have reviewed the report, and in so far as it includes current or historical information, it is believed to be reliable though its accuracy or completeness cannot be guaranteed. Neither Aditya Birla Sun Life Insurance Company Limited, nor any person connected with it, accepts any liability arising from the use of this document. You are advised to make your own independent judgment with respect to any matter contained herein. The investment risk in investment portfolio is borne by the policyholder. The name of the funds do not in any way indicate their quality, future prospects or returns. The premium paid in unit linked life insurance policies are subject to investment risk associated with capital markets and the unit price of the units may go up or down based on the performance of investment fund and factors influencing the capital market and the policyholder is responsible for his/her decisions Insurance is the subject matter of solicitation. BEWARE OF SPURIOUS PHONE CALLS AND FICTITIOUS/FRAUDULENT OFFERS: IRDA clarifies to public that IRDA or its officials do not involve inactivities like sale of any kind of insurance or financial products nor invest premiums. IRDA does not announce any bonus. Public receiving such phone calls are requested to lodge a police complaint along with details of phone call, number

Liquid Plus SFIN No.ULIF02807/10/11BSLLIQPLUS109

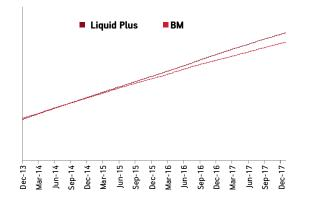
About The Fund

OBJECTIVE: To provide superior risk-adjusted returns with low volatility at a high level of safety and liquidity through investments in high quality short term fixed income instruments – upto one year maturity.

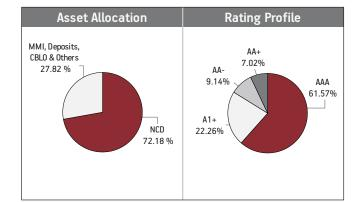
STRATEGY: Fund will invest in high quality short-term fixed income instruments – upto one year maturity. The endeavour will be to optimize returns while providing liquidity and safety with very low risk profile.

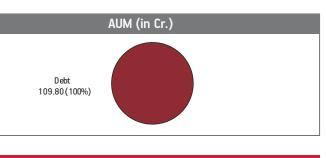
NAV as on 31st December 2017: ₹ 15.3191

Asset held as on 31st December 2017: ₹ 109.80 Cr



SECURITIES	Holding
CORPORATE DEBT	72.18%
9.43% Indian Railway Finance Corpn. Ltd. 2018	9.21%
8.9% Steel Authority Of India Ltd. 2019	7.74%
NABARD 2018	7.56%
7.45% Tata Industries Ltd 2018	6.36%
8.81% HDB Financial Services Ltd 2018	5.96%
9.3% Indiabulls Housing Finance Ltd 2018	4.59%
8.35% Petronet LNG Ltd. 2018	4.57%
7.93% Power Grid Corpn. Of India Ltd. 2018	4.57%
8.6% LIC Housing Finance Ltd. 2018	3.48%
9.64% Power Grid Corpn. Of India Ltd. 2018	3.22%
Other Corporate Debt	14.91%
MMI, Deposits, CBLO & Others	27.82%





Maturity (in years)) 0.47

6.87%

Yield to Maturity

Maturity Profile

100.00%



Less than 2 years

Fund Update:

The average maturity of the fund has slightly decreased at 0.47 years from 0.56 years on a MOM basis.

Liquid plus fund continues to be predominantly invested in highest rated fixed income instruments.

Refer annexure for complete portfolio details.

Date of Inception: 09-Mar-12

BENCHMARK: Crisil Liquid Fund Index FUND MANAGER: Mr. Ajit Kumar PPB

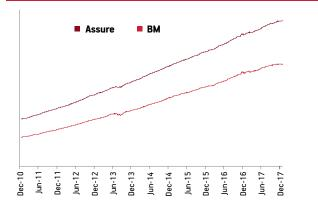
Date of Inception: 12-Sep-05

OBJECTIVE: To provide capital conservation at a high level of safety and liquidity through judicious investments in high quality short-term debt.

STRATEGY: To generate better return with low level of risk through investment into fixed interest securities having short-term maturity profile.

NAV as on 31st December 2017: ₹ 28.6132

Asset held as on 31st December 2017: ₹ 170.69 Cr

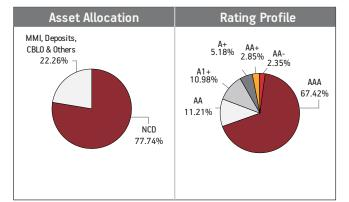



SECURITIES	Holding
CORPORATE DEBT	77.74%
7.48% GRUH Finance Ltd. 2019	5.87%
7.9% Nirma Ltd. 2020	5.85%
9.81% Power Finance Corpn. Ltd. 2018	5.54%
8.12% ONGC Mangalore Petrochemicals Limited 2019	3.55%
9.75% UP Power Corporation Ltd 2020	3.02%
8.3% GAIL (India) Ltd. 2022	2.99%
8.4% Larsen & Toubro Ltd. 2020	2.99%
8.37% Rural Electrification Corpn. Ltd. 2020	2.99%
8.4% Power Grid Corpn. Of India Ltd. 2020	2.98%
8.85% Axis Finance Limited 2019	2.97%
Other Corporate Debt	38.98%

MMI, Deposits, CBLO & Others 22.26%

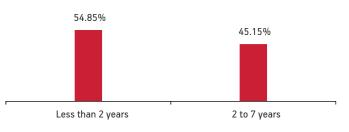
BENCHMARK: Crisil Short Term Bond Fund Index







Maturity Profile



Fund Update:

The average maturity of the fund has increased to 2.07 years from 1.93 years on a MOM basis.

Assure fund continues to be predominantly invested in highest rated fixed income instruments.

Income Advantage Fund SFIN No.ULIF01507/08/08BSLIINCADV109

About The Fund

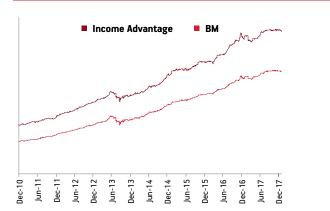
Date of Inception: 22-Aug-08

OBJECTIVE: To provide capital preservation and regular income, at a high level of safety over a medium term horizon by investing in high quality debt instruments.

STRATEGY: To actively manage the fund by building a portfolio of fixed income instruments with medium term duration. The fund will invest in government securities, high rated corporate bonds, high quality money market instruments and other fixed income securities. The quality of the assets purchased would aim to minimize the credit risk and liquidity risk of the portfolio. The fund will maintain reasonable level of liquidity.

NAV as on 31st December 2017: ₹ 24.4648

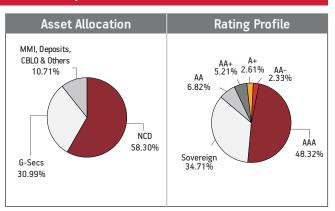
Asset held as on 31st December 2017: ₹ 666.70 Cr

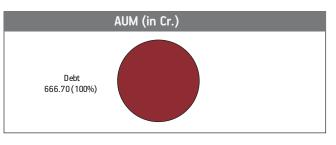


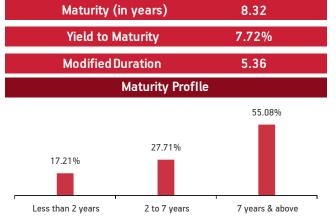
SECURITIES	Holding
GOVERNMENT SECURITIES	30.99%
6.79% Government Of India 2027	7.95%
7.61% Government Of India 2030	5.24%
8.21% State Government Of Rajasthan 2026	3.82%
6.68% Government Of India 2031	3.51%
6.57% Government Of India 2033	3.42%
8.13% Government Of India 2045	2.04%
6.62% Government Of India 2051	1.32%
6.79% Government Of India 2029	1.01%
8.83% Government Of India 2041	0.84%
8.97% Government Of India 2030	0.50%
Other Government Securities	1.34%
CORPORATE DEBT	58.30%
8.25% Tata Sons Ltd. 2022	2.30%
8.85% Tata Capital Financial Services Limited 2019	2.28%
8.05% NTPC Ltd. 2026	2.27%
7.54% Indian Railway Finance Corpn. Ltd. 2027	2.20%
7.2% Power Grid Corpn. Of India Ltd. 2027	2.15%
8.12% ONGC Mangalore Petrochemicals Limited 2019	1.74%
Tata Motors Finance Ltd. 2019	1.59%
9.6% Hindalco Industries Ltd. 2022	1.57%
8.72% Kotak Mahindra Bank Ltd. 2022	1.55%
8.45% Housing Development Finance Corpn. Ltd. 2026	1.55%
Other Corporate Debt	39.10%
MMI, Deposits, CBL0 & Others	10.71%

BENCHMARK: Crisil Composite Bond Fund Index & Crisil Liquid Fund Index

FUND MANAGER: Mr. Ajit Kumar PPB







Fund Update:

Exposure to G-secs has increased to 30.99% from 27.69% and MMI has decreased to 10.71% from 17.68% on a MOM basis.

Income Advantage fund continues to be predominantly invested in highest rated fixed income instruments.

Income Advantage Guaranteed Fund SFIN No.ULIF03127/08/13BSLIINADGT109

About The Fund

OBJECTIVE: To provide capital preservation and regular income, at a high level of safety over a medium term horizon by investing in high quality debt instruments.

STRATEGY: To actively manage the fund by building a portfolio of fixed income instruments with medium term duration. The fund will invest in government securities, high rated corporate bonds, high quality money market instruments and other fixed income securities. The quality of the assets purchased would aim to minimize the credit risk and liquidity risk of the portfolio. The fund will maintain reasonable level of liquidity.

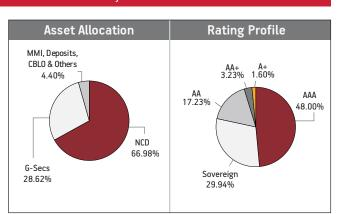
NAV as on 31st December 2017: ₹ 14.0981

Asset held as on 31st December 2017: ₹ 134.19 Cr


SECURITIES	Holding
GOVERNMENT SECURITIES	28.62%
7.35% Government Of India 2024	7.46%
8.17% Government Of India 2044	4.14%
7.61% Government Of India 2030	3.72%
7.59% Government Of India 2029	3.36%
8.83% Government Of India 2041	3.33%
8.79% Government Of India 2021	2.67%
8.6% Government Of India 2028	1.59%
8.13% Government Of India 2045	1.56%
8.3% Government Of India 2040	0.79%
CORPORATE DEBT	66.98%
	2.0.(9)
8.29% Mahanagar Telephone Nigam Ltd. 2024	3.84%
8.29% Mahanagar Telephone Nigam Ltd. 2024 8.12% Export Import Bank Of India 2031	3.84% 3.80%
	0.0170
8.12% Export Import Bank Of India 2031	3.80%
8.12% Export Import Bank Of India 2031 8.5% Repco Home Finance Ltd 2019	3.80% 3.76%
8.12% Export Import Bank Of India 2031 8.5% Repco Home Finance Ltd 2019 7.89% CAN Fin Homes Ltd. 2022	3.80% 3.76% 3.75%
8.12% Export Import Bank Of India 20318.5% Repco Home Finance Ltd 20197.89% CAN Fin Homes Ltd. 20227.63% PNB Housing Finance Limited 2020	3.80% 3.76% 3.75% 3.74%
 8.12% Export Import Bank Of India 2031 8.5% Repco Home Finance Ltd 2019 7.89% CAN Fin Homes Ltd. 2022 7.63% PNB Housing Finance Limited 2020 7.55% Tube Investments Of India Ltd. 2020 	3.80% 3.76% 3.75% 3.74% 3.70%
 8.12% Export Import Bank Of India 2031 8.5% Repco Home Finance Ltd 2019 7.89% CAN Fin Homes Ltd. 2022 7.63% PNB Housing Finance Limited 2020 7.55% Tube Investments Of India Ltd. 2020 8.14% Nuclear Power Corpn. Of India Ltd. 2026 	3.80% 3.76% 3.75% 3.74% 3.70% 3.06% 3.03%
 8.12% Export Import Bank Of India 2031 8.5% Repco Home Finance Ltd 2019 7.89% CAN Fin Homes Ltd. 2022 7.63% PNB Housing Finance Limited 2020 7.55% Tube Investments Of India Ltd. 2020 8.14% Nuclear Power Corpn. Of India Ltd. 2022 8.13% Power Grid Corpn. Of India Ltd. 2022 	3.80% 3.76% 3.75% 3.74% 3.70% 3.06% 3.03%
 8.12% Export Import Bank Of India 2031 8.5% Repco Home Finance Ltd 2019 7.89% CAN Fin Homes Ltd. 2022 7.63% PNB Housing Finance Limited 2020 7.55% Tube Investments Of India Ltd. 2020 8.14% Nuclear Power Corpn. Of India Ltd. 2026 8.13% Power Grid Corpn. Of India Ltd. 2022 9.2% Cholamandalam Investment And Finance Co. Ltd. 2010 	3.80% 3.76% 3.75% 3.74% 3.70% 3.06% 3.03% 19 3.02%

MMI, Deposits, CBL0 & Others 4.40%

FUND MANAGER: Mr. Ajit Kumar PPB

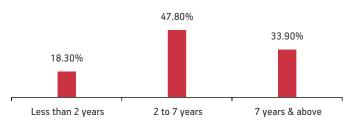


Date of Inception: 01-Jan-14



Maturity (in years)	7.59
Yield to Maturity	8.22%
Modified Duration	4.62

Maturity Profile



Fund Update:

Exposure to G-secs has increased to 28.62% from 27.45% and MMI has decreased to 4.40% from 7.59% on a MOM basis.

Income Advantage Guaranteed fund continues to be predominantly invested in highest rated fixed income instruments.

Date of Inception: 22-Mar-01

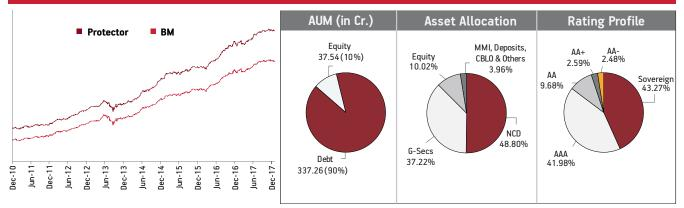
OBJECTIVE: To generate consistent returns through active management of a fixed income portfolio and focus on creating a long-term equity portfolio, which will enhance the yield of the composite portfolio with minimum risk appetite.

STRATEGY: To invest in fixed income securities with marginal exposure to equity up to 10% at low level of risk. This investment fund is suitable for those who want to preserve their capital and earn steady return on investment through higher exposure to debt securities.

NAV as on 31st December 2017: ₹ 40.0222

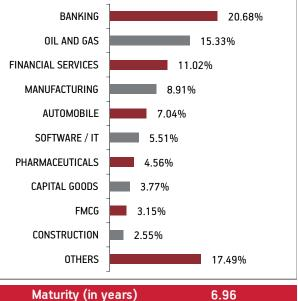
40.0222 BENCHMARK: BSE 100, Crisil Composite Bond Fund Index & Crisil Liquid Fund Index

Asset held as on 31st December 2017: ₹ 374.80 Cr FUND MANAGER: Mr. Dhrumil Shah (Equity), Mr. Ajit Kumar PPB (Debt)



SECURITIES	Holding
GOVERNMENT SECURITIES	37.22%
7.88% Government Of India 2030	9.54%
7.59% Government Of India 2029 9.23% Government Of India 2043	5.35%
7.59% Government of India 2043	2.95% 2.69%
8.28% Government Of India 2027	2.10%
8.24% Government Of India 2027	2.03%
8.33% Government Of India 2026	1.82%
7.95% Government Of India 2032	1.77%
8.6% Government Of India 2028	1.43%
8.3% Government Of India 2042	1.42%
Other Government Securities	6.12%
CORPORATE DEBT	48.80%
2% Tata Steel Ltd. 2022	3.69%
9.57% Indian Railway Finance Corpn. Ltd. 2021	2.84%
8.9% Steel Authority Of India Ltd. 2019	2.13%
8.51% India Infradebt Ltd 2021	1.93%
9.25% Power Grid Corpn. Of India Ltd. 2027 9.61% Power Finance Corpn. Ltd. 2021	1.45% 1.42%
Tata Motors Finance Ltd. 2019	1.41%
9.4% Rural Electrification Corpn. Ltd. 2021	1.41%
9.25% Power Grid Corpn. Of India Ltd. 2021	1.40%
8.85% Axis Bank Ltd. 2024	1.40%
Other Corporate Debt	29.72%
EQUITY	10.02%
HDFC Bank Ltd.	0.67%
Housing Development Finance Corpn. Ltd.	0.58%
Maruti Suzuki India Ltd.	0.53%
Reliance Industries Ltd.	0.50%
Infosys Ltd.	0.36%
GAIL (India) Ltd. ITC Ltd.	0.32% 0.32%
ICICI Bank Ltd.	0.32%
Yes Bank Ltd.	0.26%
Kotak Mahindra Bank Ltd.	0.26%
Other Equity	5.94%
MMI, Deposits, CBL0 & Others	3.96%

Sectoral Allocation

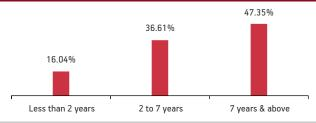


Yield to Maturity 7.70%

4.97

Modified Duration

Maturity Profile



Fund Update:

Exposure to G-secs has slightly decreased to 37.22% from 37.32% and MMI has increased to 3.96% from 2.55% on a MOM basis.

Protector fund continues to be predominantly invested in highest rated fixed income instruments.

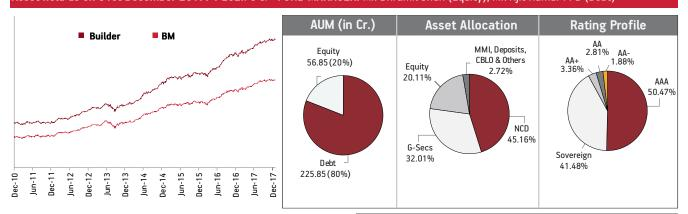
Date of Inception: 22-Mar-01

OBJECTIVE: To build your capital and generate better returns at moderate level of risk, over a medium or long-term period through a balance of investment in equity and debt.

STRATEGY: To generate better return with moderate level of risk through active management of fixed income portfolio and focus on creating long term equity portfolio, which will enhance yield of composite portfolio with low level of risk appetite.

NAV as on 31st December 2017: ₹ 52.9022

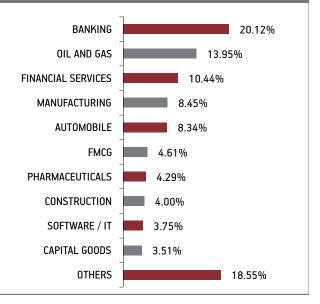
Asset held as on 31st December 2017: ₹ 282.70 Cr FUND MANAGER: Mr. Dhrumil Shah (Equity), Mr. Ajit Kumar PPB (Debt)



SECURITIES	Holding
GOVERNMENT SECURITIES	32.01%
 8.28% Government Of India 2027 7.59% Government Of India 2026 6.97% Government Of India 2026 8.17% Government Of India 2044 7.88% Government Of India 2030 8.32% Government Of India 2032 8.79% Government Of India 2021 7.95% Government Of India 2040 8.08% Government Of India 2022 Other Government Securities 	6.02% 5.35% 4.85% 3.70% 3.62% 2.91% 1.68% 1.55% 1.31% 0.91% 0.10%
CORPORATE DEBT	45.16%
 9.25% Power Grid Corpn. Of India Ltd. 2027 8.65% Rural Electrification Corpn. Ltd. 2019 9.81% Power Finance Corpn. Ltd. 2018 8.5% Indian Railway Finance Corpn. Ltd. 2020 Tata Motors Finance Ltd. 2019 8.85% Axis Bank Ltd. 2024 8.5% NHPC Ltd. 2022 8.29% Mahanagar Telephone Nigam Ltd. 2024 8.65% India Infradebt Ltd 2020 8.12% Export Import Bank Of India 2031 Other Corporate Debt 	3.08% 2.94% 2.88% 1.92% 1.87% 1.86% 1.82% 1.82% 1.81% 1.80% 23.36%
EQUITY	20.11%
HDFC Bank Ltd. Housing Development Finance Corpn. Ltd. Maruti Suzuki India Ltd. Reliance Industries Ltd. ITC Ltd. Infosys Ltd. GAIL (India) Ltd. Kotak Mahindra Bank Ltd. ICICI Bank Ltd. Yes Bank Ltd. Other Equity	$\begin{array}{c} 1.26\% \\ 1.10\% \\ 1.02\% \\ 0.94\% \\ 0.93\% \\ 0.65\% \\ 0.62\% \\ 0.62\% \\ 0.55\% \\ 0.55\% \\ 0.50\% \\ 11.92\% \end{array}$
MMI, Deposits, CBL0 & Others	2.72%

Sectoral Allocation

BENCHMARK: BSE 100, Crisil Composite Bond Fund Index & Crisil Liquid Fund Index



Maturity (in years) 5.93 Yield to Maturity 7.57%





Fund Update:

Exposure to NCD has slightly decreased to 45.16% from 45.18% and MMI has decreased to 2.72% from 3.33% on a MOM basis.

Builder fund continues to be predominantly invested in highest rated fixed income instruments.

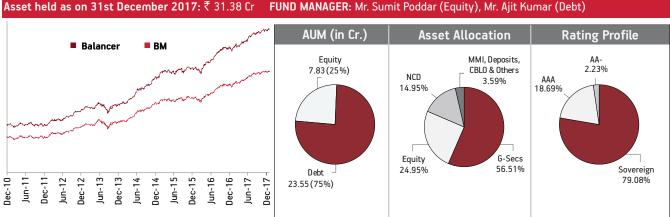
OBJECTIVE: The objective of this investment fund is to achieve value creation of the policyholder at an average risk level over medium to long-term period.

STRATEGY: The strategy is to invest predominantly in debt securities with an additional exposure to equity, maintaining medium term duration profile of the portfolio.

NAV as on 31st December 2017: ₹ 33.7174

Asset held as on 31st December 2017: ₹ 31.38 Cr

BENCHMARK: BSE 100, Crisil Composite Bond Fund Index & Crisil Liquid Fund Index

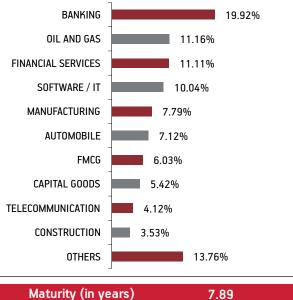


SECURITIES	Holding
GOVERNMENT SECURITIES	56.51%
8.17% Government Of India 2044	8.17%
8.33% Government Of India 2026	6.69%
8.97% Government Of India 2030	6.18%
8.2% Government Of India 2022	5.61%
9.23% Government Of India 2043	5.57%
8.6% Government Of India 2028	5.11%
5.64% Government Of India 2019	3.00%
7.95% Government Of India 2032	2.95%
8.32% Government Of India 2032	2.03%
8.3% Government Of India 2042	1.69%
Other Government Securities	9.50%
CORPORATE DEBT	14.95%
9% Export Import Bank Of India 2019	4.21%
9.39% Power Finance Corpn. Ltd. 2019	3.28%
9.47% Power Grid Corpn. Of India Ltd. 2022	2.54%
9.35% Power Grid Corpn. Of India Ltd. 2021	1.68%
8.9% Steel Authority Of India Ltd. 2019	1.59%
10.85% Rural Electrification Corpn. Ltd. 2018	0.97%
9.36% Power Finance Corpn. Ltd. 2021	0.67%

EQUITY	24.95%
HDFC Bank Ltd.	2.05%
Reliance Industries Ltd.	1.82%
Housing Development Finance Corpn. Ltd.	1.20%
Larsen & Toubro Ltd.	0.83%
ITC Ltd.	0.82%
ICICI Bank Ltd.	0.80%
Infosys Ltd.	0.78%
Maruti Suzuki India Ltd.	0.68%
Tata Motors Ltd.	0.66%
Persistent Systems Ltd.	0.63%
Other Equity	14.67%
MMI, Deposits, CBL0 & Others	3.59%

Sectoral Allocation

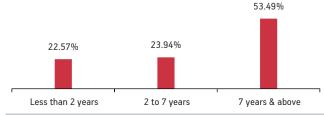
Date of Inception: 18-Jul-05



Maturity (in years)

Yield to Maturity 7.49%

Modified Duration	5.84	
Maturity ProfIle		



Fund Update:

Exposure to equities has slightly increased to 24.95% from 24.63% and MMI has decreased to 3.59% from 9.02% on a MOM basis.

Balancer fund continues to be predominantly invested in highest rated fixed income instruments.

Date of Inception: 22-Mar-01

AA- A1+ AA+ 0.59% 0.34% 2.01% ^

AA 6.84%

Sovereign

44.93%

A+ 0.01%

AAA

45.28%

OBJECTIVE: To grow capital through enhanced returns over a medium to long-term period through investments in equity and debt instruments, thereby providing a good balance between risk and return. This investment fund is suitable for those who want to earn higher return on investment through balanced exposure to equity and debt securities.

STRATEGY: To earn capital appreciation by maintaining a diversified equity portfolio and seek to earn regular returns on the fixed income portfolio by active management resulting in wealth creation for policy owners.

NAV as on 31st December 2017: ₹ 61.1394

BENCHMARK: BSE 100, Crisil Composite Bond Fund Index & Crisil Liquid Fund Index

NCD

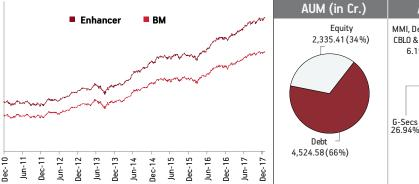
32 82%

MMI, Deposits,

CBL0 & Others

6.19%

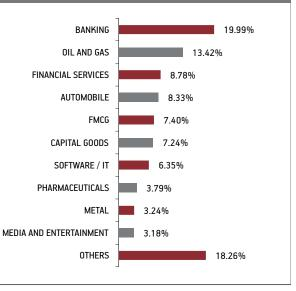
Asset held as on 31st December 2017: ₹ 6860.00 Cr 🛛 FUND MANAGER: Mr. Sameer Mistry (Equity), Mr. Ajit Kumar PPB (Debt) **Asset Allocation Rating Profile**



SECURITIES	Holding
GOVERNMENT SECURITIES	26.94%
9.23% Government Of India 2043 8.6% Government Of India 2028 8.83% Government Of India 2023 9.2% Government Of India 2030 8.17% Government Of India 2044 6.97% Government Of India 2026 7.88% Government Of India 2030 7.95% Government Of India 2032 6.79% Government Of India 2029 8.26% Government Of India 2027 Other Government Securities	3.28% 2.91% 1.86% 1.53% 1.47% 1.33% 1.27% 1.24% 1.12% 0.98% 9.97%
CORPORATE DEBT	32.82%
2% Tata Steel Ltd. 2022 10.75% Reliance Industries Ltd. 2018 9.05% State Bank Of India 2020 7.23% Power Finance Corpn. Ltd. 2027 9.1% State Bank Of Mysore 2019 8.55% Indian Railway Finance Corpn. Ltd. 2019 7.5% Apollo Tyres Ltd. 2023 10.85% Punjab National Bank 2023 9.02% Rural Electrification Corpn. Ltd. 2022 9.15% Larsen & Toubro Ltd. 2020 Other Corporate Debt	1.04% 0.82% 0.71% 0.56% 0.45% 0.44% 0.43% 0.43% 0.40% 0.38% 0.38% 27.22%
EQUITY	34.04%
HDFC Bank Ltd. Reliance Industries Ltd. Housing Development Finance Corpn. Ltd. ITC Ltd. Larsen & Toubro Ltd. ICICI Bank Ltd. Maruti Suzuki India Ltd. Infosys Ltd. Bharti Airtel Ltd. GAIL (India) Ltd. Other Equity	2.53% 2.29% 2.12% 1.77% 1.57% 1.49% 1.22% 1.18% 0.88% 0.88% 18.10%
MMI, Deposits, CBL0 & Others	6.19%

Sectoral Allocation

Equity 34.04%



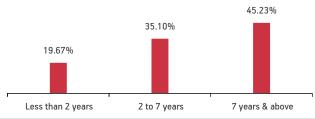
Maturity (in years)

Yield to Maturity 7.64%

5.35

Modified Duration 5.16

Maturity Profile



Fund Update:

Exposure to equities has increased to 34.04% from 33.19% and MMI has slightly decreased to 6.19% from 6.50% on a MOM basis.

Enhancer fund continues to be predominantly invested in highest rated fixed income instruments.

Date of Inception: 23-Feb-04

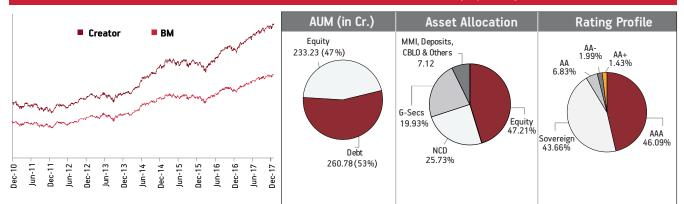
OBJECTIVE: To achieve optimum balance between growth and stability to provide long-term capital appreciation with balanced level of risk by investing in fixed income securities and high quality equity security. This fund option is for those who are willing to take average to high level of risk to earn attractive returns over a long period of time.

STRATEGY: To invest into fixed income securities & maintaining diversified equity portfolio along with active fund management of the policyholder's wealth in long run.

NAV as on 31st December 2017: ₹ 51.7988

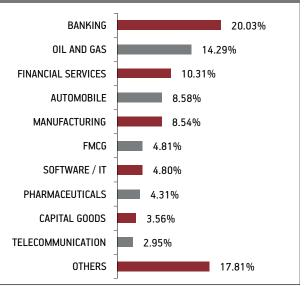
BENCHMARK: BSE 100, Crisil Composite Bond Fund Index & Crisil Liquid Fund Index

Asset held as on 31st December 2017: ₹ 494.01 Cr FUND MANAGER: Mr. Dhrumil Shah (Equity), Mr. Ajit Kumar PPB (Debt)



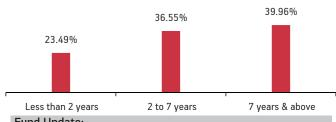
SECURITIES	Holding
GOVERNMENT SECURITIES	19.93%
 9.23% Government Of India 2043 8.28% Government Of India 2027 8.33% Government Of India 2026 7.88% Government Of India 2030 6.97% Government Of India 2026 8.6% Government Of India 2028 7.59% Government Of India 2026 8.24% Government Of India 2027 8.13% Government Of India 2022 8.28% Government Of India 2032 Other Government Securities 	4.72% 2.65% 2.13% 2.07% 1.98% 1.08% 0.92% 0.87% 0.68% 0.64% 2.20%
CORPORATE DEBT	25.73%
 9.4% Rural Electrification Corpn. Ltd. 2021 8.75% Housing Development Finance Corpn. Ltd. 2021 8.29% Mahanagar Telephone Nigam Ltd. 2024 8.51% India Infradebt Ltd 2021 8.5% Repco Home Finance Ltd 2019 11% Power Finance Corpn. Ltd. 2018 8.85% Axis Bank Ltd. 2024 8.85% Bajaj Finance Ltd. 2021 8.72% Kotak Mahindra Bank Ltd. 2022 8.5% NHPC Ltd. 2023 Other Corporate Debt 	3.85% 2.09% 2.08% 1.46% 1.22% 1.14% 1.06% 1.05% 1.05% 1.05% 1.04% 9.67%
EQUITY	47.21%
HDFC Bank Ltd. Maruti Suzuki India Ltd. Housing Development Finance Corpn. Ltd. ITC Ltd. Reliance Industries Ltd. GAIL (India) Ltd. Infosys Ltd. Kotak Mahindra Bank Ltd. ICICI Bank Ltd. Yes Bank Ltd. Other Equity	3.08% 2.49% 2.48% 2.27% 2.26% 1.49% 1.49% 1.29% 1.29% 1.28% 1.19% 27.94%
MMI, Deposits, CBL0 & Others	7.12%

Sectoral Allocation



Maturity (in years) 3.87 **Yield to Maturity** 7.60% **Modified Duration** 4.97

Maturity Profile



Fund Update:

Exposure to equities has increased to 47.21% from 46.32% and MMI has decreased to 7.12% from 8.23% on a MOM basis.

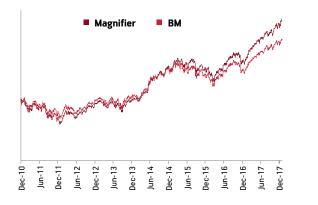
Creator fund continues to be predominantly invested in large cap stocks and maintains a well diversified portfolio with investments made across various sectors

OBJECTIVE: To maximize wealth by actively managing a diversified equity portfolio.

STRATEGY: To invest in high quality equity security to provide long-term capital appreciation with high level of risk. This fund is suitable for those who want to have wealth maximization over long-term period with equity market dynamics.

NAV as on 31st December 2017: ₹ 56.7359

Asset held as on 31st December 2017: ₹ 1126.90 Cr

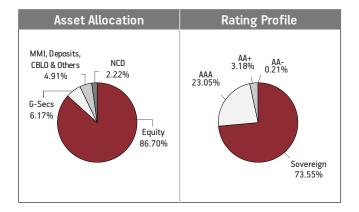


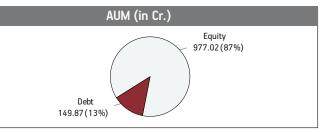
SECURITIES	Holding
GOVERNMENT SECURITIES	6.17%
Government Of India 2018 Government Of India 2018 Government Of India 2018 Government Of India 2018 8.24% Government Of India 2018	1.31% 0.26% 4.29% 0.26% 0.05%
CORPORATE DEBT	2.22%
 8.58% Housing Development Finance Corpn. Ltd. 2018 9.8% Indiabulls Housing Finance Ltd 2018 8.6% Kotak Mahindra Prime Ltd. 2018 8.96% Hero Fincorp Ltd 2018 9.43% Indian Railway Finance Corpn. Ltd. 2018 9.81% Power Finance Corpn. Ltd. 2018 NABARD 2018 8.9% Power Finance Corpn. Ltd. 2018 8.95% Power Finance Corpn. Ltd. 2018 8.6% LIC Housing Finance Ltd. 2018 Other Corporate Debt 	0.45% 0.34% 0.27% 0.18% 0.15% 0.15% 0.14% 0.14% 0.07% 0.06%
EQUITY	86.70%
HDFC Bank Ltd. Reliance Industries Ltd. Housing Development Finance Corpn. Ltd. ITC Ltd. ICICI Bank Ltd. Larsen & Toubro Ltd. Maruti Suzuki India Ltd. Infosys Ltd. Tata Motors Ltd. Bharti Airtel Ltd. Other Equity	5.99% 5.77% 5.19% 4.68% 4.15% 3.84% 3.13% 2.89% 2.31% 2.18% 46.57%
MMI, Deposits, CBL0 & Others	4.91%

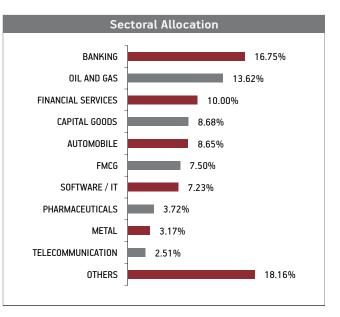
BENCHMARK: BSE 100 & Crisil Liquid Fund Index

FUND MANAGER: Mr. Dhrumil Shah (Equity), Mr. Ajit Kumar PPB (Debt)

Date of Inception: 12-Aug-04







Fund Update:

Exposure to equities has decreased to 86.70% from 87.00% and MMI has decreased to 4.91% from 5.37% on a MOM basis.

Magnifier fund continues to be predominantly invested in large cap stocks and maintains a well diversified portfolio with investments made across various sectors.

Maximiser Fund SFIN No.ULIF01101/06/07BSLIINMAXI109

About The Fund

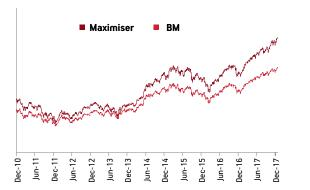
Date of Inception: 12-Jun-07

OBJECTIVE: To provide long term capital appreciation by actively managing a well-diversified equity portfolio of fundamentally strong blue chip companies. Further, the fund seeks to provide a cushion against the sudden volatility in the equities through some investments in short term money market instruments.

STRATEGY: To build and actively manage a well-diversified equity portfolio of value and growth driven stocks by following a research focused investment approach. While appreciating the high risk associated with equities, the fund would attempt to maximize the risk-return pay off for the long-term advantage of the policyholders. The fund will also explore the option of having exposure to quality mid cap stocks. The non-equity portion of the fund will be invested in good rated (P1/A1 & above) money market instruments and fixed deposits. The fund will also maintain a reasonable level of liquidity.

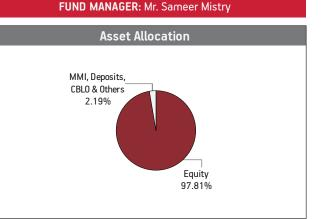
NAV as on 31st December 2017: ₹ 28.8495

Asset held as on 31st December 2017: ₹ 1955.81 Cr

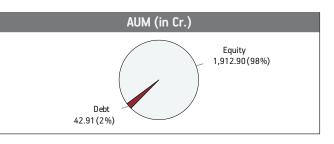


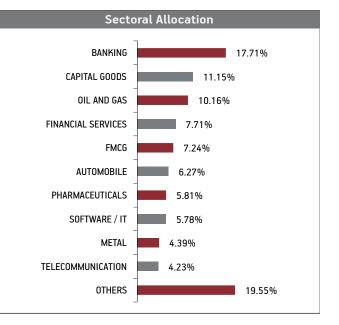
SECURITIES	Holding
EQUITY	97.81%
HDFC Bank Ltd.	7.81%
Reliance Industries Ltd.	5.22%
ITC Ltd.	4.58%
ICICI Bank Ltd.	4.46%
Larsen & Toubro Ltd.	3.62%
Housing Development Finance Corpn. Ltd.	3.23%
State Bank Of India	2.94%
Maruti Suzuki India Ltd.	2.73%
Bharti Airtel Ltd.	2.40%
GAIL (India) Ltd.	2.35%
Other Equity	58.48%

MMI, Deposits, CBLO & Others



BENCHMARK: BSE 100 & Crisil Liquid Fund Index





Fund Update:

Exposure to equities has slightly increased to 97.81% from 97.34% and MMI has slightly decreased to 2.19% from 2.66% on a MOM basis.

Maximiser fund is predominantly invested in large cap stocks and maintains a well diversified portfolio with investments made across various sectors.

Refer annexure for complete portfolio details.

2.19%

Maximiser Guaranteed Fund SFIN No.ULIF03027/08/13BSLIMAXGT109

About The Fund

Date of Inception: 01-Jan-14

OBJECTIVE: To provide long term capital appreciation by actively managing a well-diversified equity portfolio of fundamentally strong bluechip companies. Further, the fund seeks to provide a cushion against the sudden volatility in the equities through some investments in short-term money market instruments.

STRATEGY: To build and actively manage a well-diversified equity portfolio of value and growth driven stocks by following a research focused investment approach. While appreciating the high risk associated with equities, the fund would attempt to maximise the risk-return pay off for the long-term advantage of the policyholders. The fund will also explore the option of having exposure to quality mid-cap stocks. The non-equity portion of the fund will be invested in good rated (P1/A1 & above) money market instruments and fixed deposits. The fund will also maintain a reasonable level of liquidity.

1.45%


NAV as on 31st December 2017: ₹ 17.6378

Asset held as on 31st December 2017: ₹ 7.44 Cr

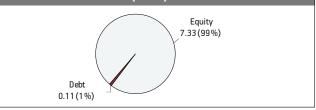
SECURITIES	Holding
EQUITY	98.55%
HDFC Bank Ltd.	8.11%
Reliance Industries Ltd.	5.71%
Infosys Ltd.	4.67%
ITC Ltd.	4.09%
ICICI Bank Ltd.	3.92%
Larsen & Toubro Ltd.	3.88%
State Bank Of India	3.84%
GAIL (India) Ltd.	3.69%
Mahindra And Mahindra Ltd.	3.55%
Bharti Airtel Ltd.	3.41%
Other Equity	53.69%

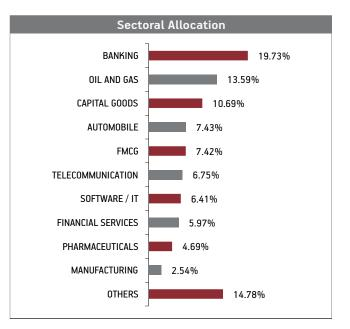
MMI, Deposits, CBLO & Others

FUND MANAGER: Mr. Sameer Mistry



AUM (in Cr.)





Fund Update:

Exposure to equities has increased to 98.55% from 95.96% and MMI has decreased to 1.45% from 4.04% on a MOM basis.

Maximiser Guaranteed fund is predominantly invested in large cap stocks and maintains a well diversified portfolio with investments made across various sectors.

OBJECTIVE: To generate long-term capital appreciation for policy holders by making investments in fundamentally strong and liquid large cap companies.

STRATEGY: To build and actively manage an equity portfolio of 20 fundamentally strong large cap stocks in terms of market capitalization by following an in-depth research-focused investment approach. The fund will attempt to adequately diversify across sectors. The fund will invest in companies having financial strength, robust, efficient & visionary management, enjoying competitive advantage along with good growth prospects & adequate market liquidity. The fund will adopt a disciplined yet flexible long-term approach towards investing with a focus on generating long-term capital appreciation. The non-equity portion of the fund will be invested in high rated money market instruments and fixed deposits. The fund will also maintain reasonable level of liquidity.


NAV as on 31st December 2017: ₹ 27.0779

Asset held as on 31st December 2017: ₹ 935.58 Cr



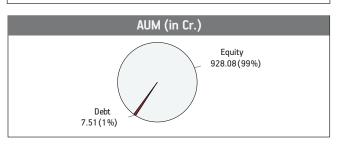
SECURITIES	Holding
EQUITY	99.20%
HDFC Bank Ltd.	9.37%
Reliance Industries Ltd.	8.60%
ITC Ltd.	7.74%
ICICI Bank Ltd.	7.21%
Larsen & Toubro Ltd.	6.36%
Infosys Ltd.	6.21%
GAIL (India) Ltd.	5.61%
Maruti Suzuki India Ltd.	5.10%
Nestle India Ltd.	5.09%
Zee Entertainment Enterprises Ltd.	4.35%
Other Equity	33.54%

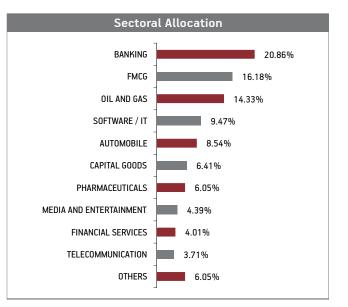
MMI, Deposits, CBLO & Others 0.80%



BENCHMARK: BSE Sensex & Crisil Liquid Fund Index

Equity 99.20%





Fund Update:

Exposure to equities has slightly decreased to 99.20% from 99.36% and MMI has slightly increased to 0.80% from 0.64% on a MOM basis.

Super 20 fund is predominantly invested in large cap stocks and maintains a concentrated portfolio.

Refer annexure for complete portfolio details.

Date of Inception: 06-Jul-09

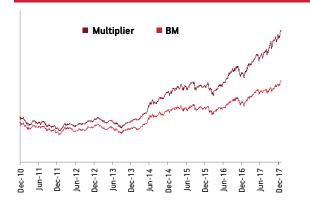
Date of Inception: 30-Oct-07

OBJECTIVE: To provide long-term wealth maximization by actively managing a well-diversified equity portfolio, predominantly comprising of companies whose market capitalisation is close to Rs. 1000 crores and above.

STRATEGY: To build and actively manage a well-diversified equity portfolio of value and growth driven stocks by following a research driven investment approach. The investments would be predominantly made in mid-cap stocks, with an option to invest 30% in large-cap stocks as well. While appreciating the high risk associated with equities, the fund would attempt to maximize the risk-return pay-off for the long-term advantage of the policyholders. The fund will also maintain reasonable level of liquidity.

NAV as on 31st December 2017: ₹ 39.1875

Asset held as on 31st December 2017: ₹ 758.47 Cr

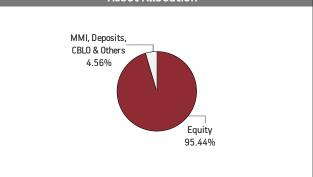


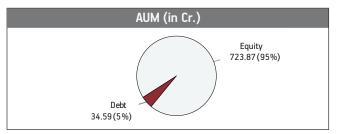
SECURITIES	Holding
EQUITY	95.44%
Bajaj Electricals Ltd.	3.47%
Yes Bank Ltd.	3.26%
Future Retail Limited	2.76%
Deepak Nitrite	2.74%
Dixon Technologies (India) Ltd	2.63%
IndusInd Bank Ltd.	2.57%
Raymond Ltd.	2.29%
Sunteck Realty Limited	2.25%
Bajaj Finance Ltd.	2.23%
Steel Authority Of India Ltd.	2.16%
Other Equity	69.09%

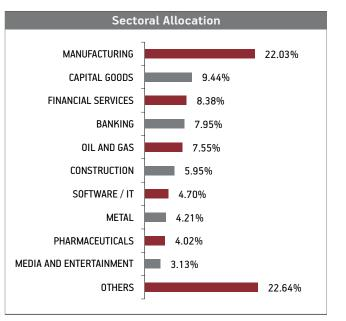
MMI, Deposits, CBLO & Others

BENCHMARK: Nifty Free Float Midcap 100 & Crisil Liquid Fund Index









Fund Update:

Exposure to equities has decreased to 95.44% from 98.45% and MMI has increased to 4.56% from 1.55% on MOM basis.

Multiplier fund is predominantly invested in high quality mid cap stocks and maintains a well diversified portfolio with investments made across various sectors.

Refer annexure for complete portfolio details.

4.56%

Date of Inception: 09-Mar-12

Rating Profile

OBJECTIVE: To provide long-term wealth creation by actively managing portfolio through investment in selective businesses. Fund will not invest in businesses that provide goods or services in gambling, lottery /contests, animal produce, liquor, tobacco, entertainment like films or hotels, banks and financial institutions.

STRATEGY: To build and actively manage a well-diversified equity portfolio of value and growth driven fundamentally strong companies by following a research-focused investment approach. Equity investments in companies will be made in strict compliance with the objective of the fund. The fund will not invest in banks and financial institutions and companies whose interest income exceeds 3% of total revenues. Investment in leveraged-firms is restrained on the provision that heavily indebted companies ought to serve a considerable amount of their revenue in interest payments.

8.88%

NAV as on 31st December 2017: ₹ 29.2539

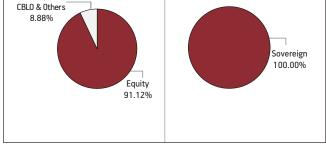
Asset held as on 31st December 2017: ₹ 162.23 Cr

FUND MANAGER: Mr. Trilok Agarwal

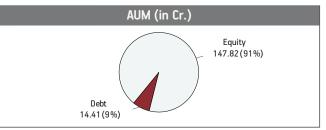
Asset Allocation

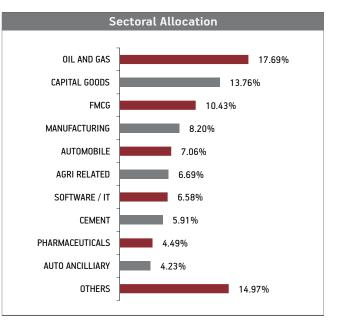
MMI, Deposits,





MMI, Deposits, CBLO & Others	





Fund Update:

Exposure to equities has decreased to 91.12% from 92.99% and MMI has increased to 8.88% from 7.01% on a MOM basis.

Pure Equity fund maintains a diversified portfolio across various sectors excluding Media, Financial and Liquor sector.

Value & Momentum Fund SFIN No.ULIF02907/10/11BSLIVALUEM109

About The Fund

Date of Inception: 09-Mar-12

OBJECTIVE: To provide long-term wealth maximization by managing a well-diversified equity portfolio predominantly comprising of deep value stocks with strong price and earnings momentum.

STRATEGY: To build and manage a well-diversified equity portfolio of value and momentum driven stocks by following a prudent mix of qualitative and quantitative investment factors. This strategy has outperformed the broader market indices over long-term. The fund would seek to identify companies, which have attractive business fundamentals, competent management and prospects of robust future growth and are yet available at a discount to their intrinsic value and display good momentum. The fund will also maintain reasonable levels of liquidity.

NAV as on 31st December 2017: ₹ 25.7126

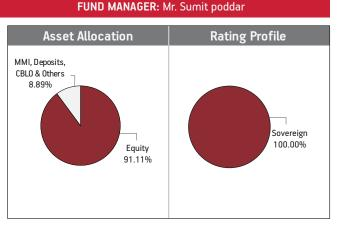
Asset held as on 31st December 2017: ₹ 290.77 Cr


BENCHMARK: BSE 100 & Crisil Liquid Fund Index

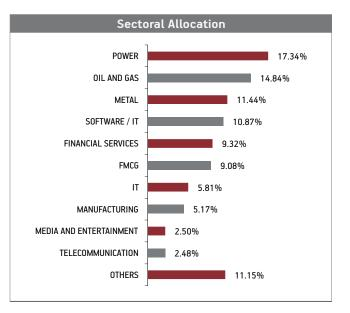
Value & Momentum BM Jec-13 Mar-15 Jun-15 Sep-15 Dec-15 Mar-16 Jun-16 Sep-16 Dec-16 Mar-17 Jun-17 Sep-17 Dec-14 Jec-17 Mar-14 Jun-14 Sep-14

SECURITIES	Holding
EQUITY	91.11%
Sonata Software Ltd	5.30%
Bajaj Corp Ltd.	5.00%
NLC India Limited	4.15%
National Aluminium Co. Ltd.	3.65%
Oil India Ltd.	3.35%
Procter & Gamble Hygiene and Health Care Ltd.	3.27%
NHPC Ltd.	3.23%
SJVN Limited	3.13%
Indiabulls Housing Finance Ltd	3.04%
Oracle Financial Services Software Ltd.	2.95%
Other Equity	54.05%

MMI, Deposits, CBLO & Others 8.89%







Fund Update:

Exposure to equities has increased to 91.11% from 89.89% and MMI has decreased to 8.89% from 10.11% on a MOM basis.

Value & Momentum fund is predominantly invested in quality midcap stocks complying with value criteria.

Date of Inception: 24-Sep-15

OBJECTIVE: To provide capital appreciation by investing in a portfolio of equity shares that form part of a capped nifty Index.

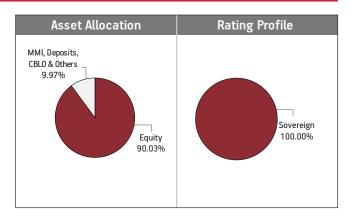
STRATEGY: To invest in all the equity shares that form part of the Capped Nifty in the same proportion as the Capped Nifty. The Capped Nifty Index will have all 50 companies that form part of Nifty index and will be rebalanced on a quarterly basis. The index composition will change with every change in the price of Nifty constituents. Rebalancing to meet the capping requirements will be done on a quarterly basis.

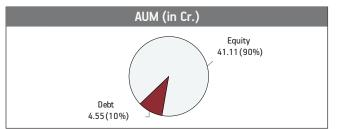
NAV as on 31st December 2017: ₹ 13.2665

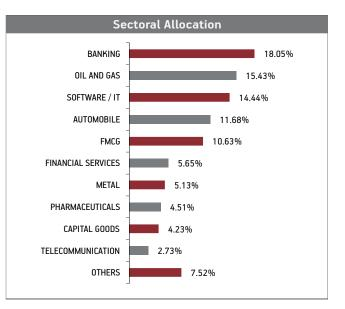
Asset held as on 31st December 2017: ₹ 45.66 Cr

SECURITIES	Holding
EQUITY	90.03%
Reliance Industries Ltd.	8.71%
Infosys Ltd.	6.21%
HDFC Bank Ltd.	6.20%
ITC Ltd.	5.82%
Housing Development Finance Corpn. Ltd.	3.94%
Larsen & Toubro Ltd.	3.80%
Tata Consultancy Services Ltd.	3.73%
Maruti Suzuki India Ltd.	3.21%
ICICI Bank Ltd.	2.92%
Hindustan Unilever Ltd.	2.44%
Other Equity	43.04%

FUND MANAGER: Mr. Trilok Agarwal







Fund Update:

Exposure to equities has increased to 90.03% from 89.83% and MMI has decreased to 9.97% from 10.17% on a MOM basis.

Capped Nifty Index fund continues to be invested in all equity shares forming part of the nifty index.

MMI, Deposits, CBL0 & Others

9.97%

OBJECTIVE: To provide capital appreciation by investing in a suitable mix of cash, debt and equities. The investment strategy will involve a flexible policy for allocating assets among equities, bonds and cash.

STRATEGY: To appropriately allocate money between equity, debt and money market instruments, to take advantage of the movement of asset prices resulting from changing financial and economic conditions.

NAV as on 31st December 2017: ₹ 13.4346

Asset held as on 31st December 2017: ₹ 79.44 Cr

FUND MANAGER: Mr. Trilok Agarwal (Equity), Mr. Ajit Kumar PPB (Debt)

Asset Allocation

MMI, Deposits,

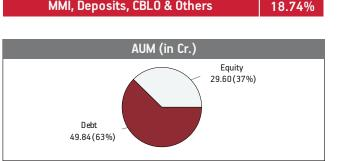
CBLO & Others

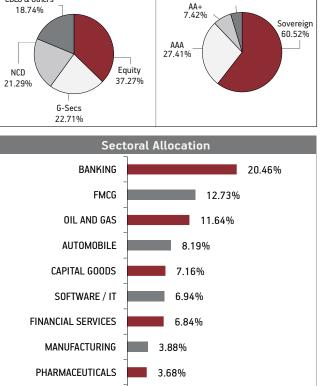
Date of Inception: 24-Sep-15

Rating Profile

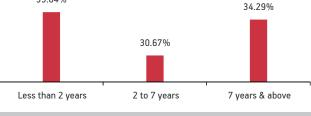
AA 4.66%

SECURITIES	Holding
GOVERNMENT SECURITIES	22.71%
 9.16% State Government Of Rajasthan 2028 8.17% Government Of India 2044 7.8% Government Of India 2020 8.24% Government Of India 2033 8.28% Government Of India 2032 7.88% Government Of India 2030 	6.85% 6.59% 6.43% 1.46% 1.11% 0.26%
CORPORATE DEBT	21.29%
 7.89% CAN Fin Homes Ltd. 2022 Tata Motors Finance Ltd. 2019 8.5% Indiabulls Housing Finance Ltd 2020 8.05% Repco Home Finance Ltd 2020 8.4% Power Grid Corpn. Of India Ltd. 2030 8.4% Nuclear Power Corpn. Of India Ltd. 2026 8.45% Housing Development Finance Corpn. Ltd. 2026 8.32% Power Grid Corpn. Of India Ltd. 2030 	6.34% 4.00% 3.60% 2.51% 1.57% 1.31% 1.30% 0.65%
EQUITY	37.27%
HDFC Bank Ltd. Reliance Industries Ltd. ITC Ltd. Housing Development Finance Corpn. Ltd. Larsen & Toubro Ltd. ICICI Bank Ltd. State Bank Of India Infosys Ltd. Maruti Suzuki India Ltd. Kotak Mahindra Bank Ltd. Other Equity	3.30% 2.30% 1.86% 1.38% 1.38% 1.36% 1.32% 1.18% 1.10% 1.00% 20.66%





AGRI RELATED	2.93%	
OTHERS		15.54%
Maturity (in y	vears)	4.58
Yield to Mate	urity	7.61%
Modified Dura	ation	5.19
Maturity Profile		
35.04%		



Fund Update:

Exposure to equities has slightly decreased to 37.27% from 37.68% and MMI has increased to 18.74% from 15.95% on a MOM basis.

Asset Allocation fund continues to be predominantly invested in large cap stocks and highest rated fixed income instruments.

Date of Inception: 17-Mar-08

OBJECTIVE: To optimize the participation in an actively managed well diversified equity portfolio of fundamentally strong blue chip companies while using debt instruments & derivatives to lock- in capital appreciations.

STRATEGY: The strategy of the fund is to have an optimum mix of equities & fixed income instruments, with up to 100% exposure in both equities & fixed income assets & up to 40% in Money Market Instruments. The equity investment strategy will revolve around building and actively managing a well diversified equity portfolio of value & growth driven fundamentally strong blue- chip companies by following a research- focused investment approach. On the fixed income side, investments will be made in government securities, high rated corporate bonds and money market instruments. At inception, 80% - 100% of the assets will be invested in equities. However, subsequently and particularly in case of a market decline, the assets may be more heavily reallocated in debt. instruments and money market funds. As a result, the future returns of Platinum Plus Fund IV may be lower than those of the equity market.

NAV as on 31st December 2017: ₹ 20.0490


Asset held as on 31st December 2017: ₹ 233.39 Cr

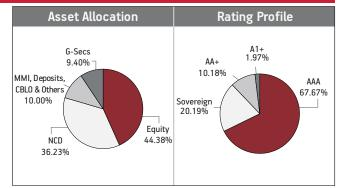
FUND MANAGER: Mr. Sumit Poddar	(Equity), Mr. Ajit Kumar (Debt)
--------------------------------	---------------------------------

SECURITIES	Holding
GOVERNMENT SECURITIES	9.40%
Government Of India 2018	4.23%
8.24% Government Of India 2018	2.84%
7.83% Government Of India 2018	2.31%
5.69% Government Of India 2018	0.01%
8.27% Government Of India 2020	0.002%

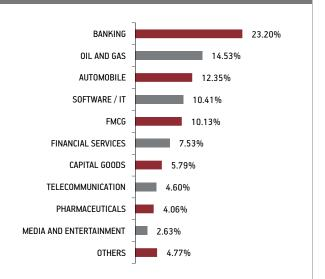
CORPORATE DEBT	36.23%
9.3% Power Grid Corpn. Of India Ltd. 2018	6.16%
9.05% Sundaram Finance Ltd. 2018	4.74%
9.43% Indian Railway Finance Corpn. Ltd. 2018	4.33%
8.3% NABARD 2018	3.23%
8.71% HDB Financial Services Ltd 2018	2.16%
8.39% GRUH Finance Ltd. 2018	2.16%
8.34% LIC Housing Finance Ltd. 2018	2.15%
11.25% Power Finance Corpn. Ltd. 2018	1.99%
10.85% Rural Electrification Corpn. Ltd. 2018	1.49%
8.95% Power Finance Corpn. Ltd. 2018	1.29%
Other Corporate Debt	6.52%

EQUITY	44.38%
HDFC Bank Ltd.	3.70%
Reliance Industries Ltd.	3.67%
ITC Ltd.	3.19%
Housing Development Finance Corpn. Ltd.	2.65%
Larsen & Toubro Ltd.	2.57%
ICICI Bank Ltd.	2.23%
Infosys Ltd.	2.08%
Maruti Suzuki India Ltd.	2.05%
Bharti Airtel Ltd.	1.56%
Tata Motors Ltd.	1.55%
Other Equity	19.14%





Sectoral Allocation





Fund Update:

Exposure to equities has increased to 44.38% from 43.27% and MMI has decreased to 10.00% from 11.10% on a MOM basis.

Platinum Plus I fund continues to be predominantly invested in large cap stocks and highest rated fixed income instruments.

NABARD 2019

OBJECTIVE: To optimize the participation in an actively managed well diversified equity portfolio of fundamentally strong blue chip companies while using debt instruments & derivatives to lock - in capital appreciations.

STRATEGY: To have an optimum mix of equities & fixed income instruments, with up to 100% exposure in both equities & fixed income assets & up to 40% in Money Market Instruments (MMI). At inception, 80%-100% of investible amount to be invested in equities with dynamic rebalancing of asset allocation thereafter. Utmost thrust to be laid on building a good quality portfolio. The fund would be managed within internal & regulatory guidelines.

NAV as on 31st December 2017: ₹ 28.7025

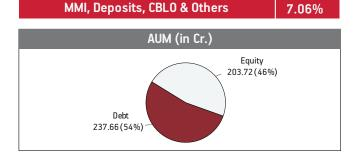
Asset held as on 31st December 2017: ₹ 441.38 Cr

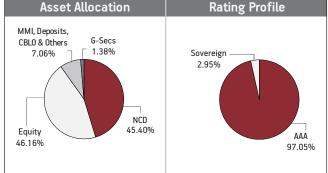
FUND MANAGER: Mr. Trilok Agarwal (Equity), Mr. Ajit Kumar PPB (Debt)



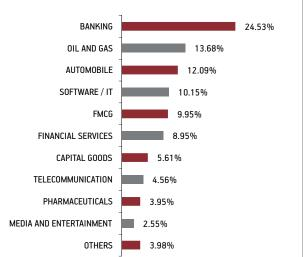


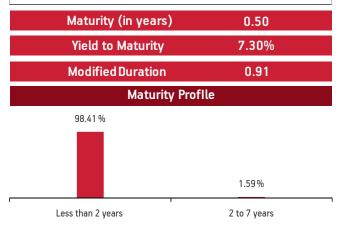
EQUITY	46.16%
HDFC Bank Ltd.	3.86%
Reliance Industries Ltd.	3.72%
Housing Development Finance Corpn. Ltd.	3.51%
ITC Ltd.	3.21%
Larsen & Toubro Ltd.	2.59%
ICICI Bank Ltd.	2.45%
Maruti Suzuki India Ltd.	2.11%
Infosys Ltd.	2.09%
Bharti Airtel Ltd.	1.59%
Tata Motors Ltd.	1.56%
Other Equity	19.47%











Fund Update:

Exposure to equities has increased to 46.16% from 44.90% and MMI has decreased to 7.06% from 8.46% on a MOM basis.

Platinum Plus II fund continues to be predominantly invested in large cap stocks and highest rated fixed income instruments.

Refer annexure for complete portfolio details.

Date of Inception: 08-Sep-08

OBJECTIVE: To optimize the participation in an actively managed well-diversified equity portfolio of fundamentally strong blue chip companies while

using debt instruments and derivatives to lock in capital appreciations. The use of derivatives will be for hedging purposes & and as approved by the IRDA.

STRATEGY: To have an optimum mix of equities & fixed income instruments, with up to 100% exposure in both equities & fixed income assets & up to 40% in Money Market Instruments (MMI). At inception, 80%-100% of investible amount to be invested in equities with dynamic rebalancing of asset allocation thereafter. Utmost thrust to be laid on building a good quality portfolio. The fund would be managed within internal & regulatory guidelines.

NAV as on 31st December 2017: ₹ 22.0929

Asset held as on 31st December 2017: ₹ 515.54 Cr

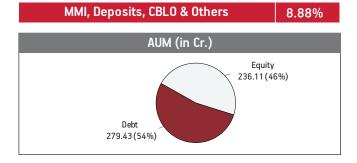
FUND MANAGER: Mr. Trilok Agarwal (Equity), Mr. Ajit Kumar PPB (Debt)

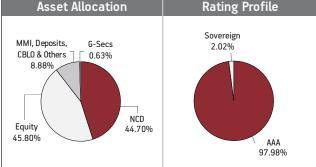
Date of Inception: 15-May-09



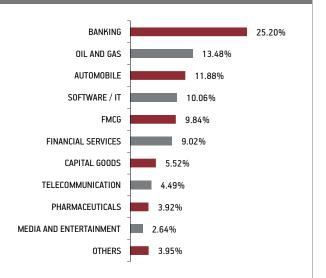
	2.3070
8.65% NTPC Ltd. 2019	2.95%
8.2% Small Industries Development Bank Of India 2018	2.93%
7.57% Ultratech Cement Ltd. 2019	2.91%
NABARD 2019	2.40%
9.39% Power Finance Corpn. Ltd. 2019	2.19%
9.43% Tata Sons Ltd. 2019	1.99%
8.85% Power Grid Corpn. Of India Ltd. 2019	1.98%
8.6% Indian Railway Finance Corpn. Ltd. 2019	1.97%
Other Corporate Debt	17.96%

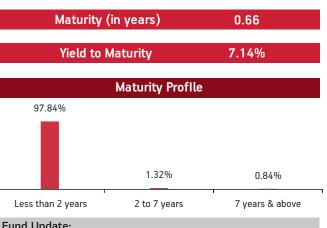
EQUITY	45.80%
HDFC Bank Ltd.	3.75%
Reliance Industries Ltd.	3.65%
Housing Development Finance Corpn. Ltd.	3.52%
ITC Ltd.	3.14%
Larsen & Toubro Ltd.	2.53%
ICICI Bank Ltd.	2.41%
Maruti Suzuki India Ltd.	2.04%
Infosys Ltd.	2.04%
Bharti Airtel Ltd.	1.55%
Tata Motors Ltd.	1.52%
Other Equity	19.67%





Sectoral Allocation





Fund Update:

Exposure to equities has increased to 45.80% from 44.46% and MMI has been decreased to 8.88% from 9.86% on a MOM basis.

Platinum Plus III fund continues to be predominantly invested in large cap stocks and highest rated fixed income instruments.

OBJECTIVE: To optimize the participation in an actively managed well diversified equity portfolio of fundamentally strong blue chip companies while using debt instruments & derivatives to lock-in capital appreciations

STRATEGY: To have an optimum mix of equities & fixed income instruments, with up to 100% exposure in both equities & fixed income assets & up to 40% in Money Market Instruments (MMI). At inception, 80%-100% of investible amount to be invested in equities with dynamic rebalancing of asset allocation thereafter. Utmost thrust to be laid on building a good quality portfolio. The fund would be managed within internal & regulatory guidelines.

NAV as on 31st December 2017: ₹ 19.7031

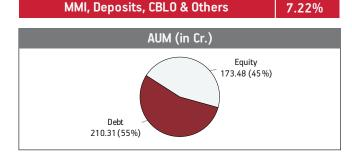
Asset held as on 31st December 2017: ₹ 383.79 Cr

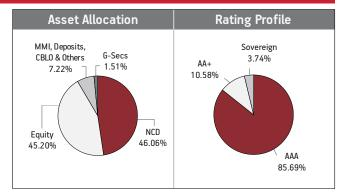
FUND MANAGER: Mr. Trilok Agarwal (Equity), Mr. Ajit Kumar PPB (Debt)

Date of Inception: 15-Sep-09

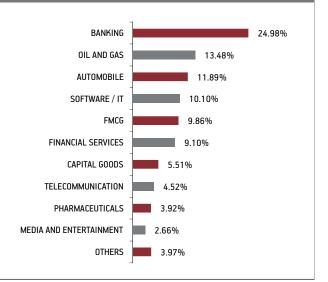


EŲUIIY	45.20%
HDFC Bank Ltd.	3.70%
Reliance Industries Ltd.	3.60%
Housing Development Finance Corpn. Ltd.	3.51%
ITC Ltd.	3.09%
Larsen & Toubro Ltd.	2.49%
ICICI Bank Ltd.	2.38%
Maruti Suzuki India Ltd.	2.02%
Infosys Ltd.	2.02%
Bharti Airtel Ltd.	1.53%
Tata Motors Ltd.	1.50%
Other Equity	19.36%

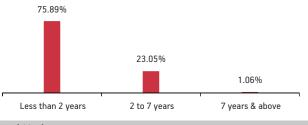




Sectoral Allocation



Maturity (in years)	0.92	
Yield to Maturity	7.45%	
Modified Duration	1.57	
Maturity Profile		



Fund Update:

Exposure to equities has increased to 45.20% from 43.92% and MMI has increased to 7.22% from 6.93% on a MOM basis.

Platinum Plus IV fund is continues to be predominantly invested in large cap stocks and highest rated fixed income instruments.

OBJECTIVE: To optimise the participation in an actively managed well-diversified equity portfolio of fundamentally strong blue chip companies while using debt instruments and derivatives to lock-in capital appreciations. The use of derivatives will be for hedging purposes only and as approved by the IRDA.

STRATEGY: To dynamically manage the allocation between equities and fixed income instruments, while using derivatives when necessary and for hedging purposes only. The equity investment strategy will revolve around building and actively managing a well-diversified equity portfolio of value & growth driven fundamentally strong blue chip companies by following a research-focused investment approach. On the fixed income side, investments will be made in government securities, high rated corporate bonds and money market instruments.

NAV as on 31st December 2017: ₹ 19.4997

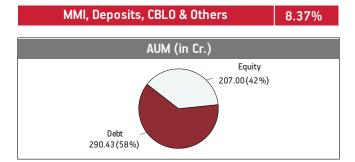
Asset held as on 31st December 2017: ₹ 497.43 Cr

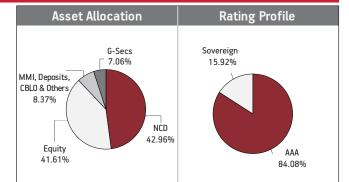
FUND MANAGER: Mr. Sumit Poddar (Equity), Mr. Ajit Kumar PPB (Debt)

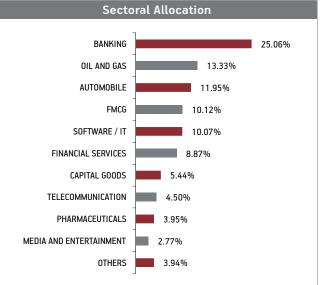
Date of Inception: 15-Feb-10

SECURITIES	Holding
GOVERNMENT SECURITIES	7.06%
6.35% Government Of India 2020 7.8% Government Of India 2020 8.19% Government Of India 2020 8.15% Government Of India 2022	3.26% 2.35% 0.93% 0.52%
CORPORATE DEBT	42.96%
Housing Development Finance Corpn. Ltd. 2020 8.18% NABARD 2020 8.37% NABARD 2020 8.68% Aditya Birla Nuvo Ltd. 2020 8.97% Tata Sons Ltd. 2020 8.95% Larsen & Toubro Ltd. 2020 8.7% Power Finance Corpn. Ltd. 2020 7.93% Power Grid Corpn. Of India Ltd. 2020 9.3% Power Grid Corpn. Of India Ltd. 2020 8.87% Rural Electrification Corpn. Ltd. 2020 0ther Corporate Debt	5.28% 5.09% 4.85% 3.39% 3.11% 3.09% 3.04% 2.09% 2.06% 7.84%

EQUITY	41.61%
HDFC Bank Ltd.	3.38%
Reliance Industries Ltd.	3.27%
Housing Development Finance Corpn. Ltd.	3.14%
ITC Ltd.	2.81%
Larsen & Toubro Ltd.	2.26%
ICICI Bank Ltd.	2.16%
Maruti Suzuki India Ltd.	1.88%
Infosys Ltd.	1.83%
Bharti Airtel Ltd.	1.41%
Tata Motors Ltd.	1.36%
Other Equity	18.12%







Maturity (in years)	1.24
Yield to M	laturity	7.38%
Modified D	uration	1.98
	Maturity Profile	
	95.68%	
4.08%		0.24%
Less than 2 years	2 to 7 years	7 years & above

Fund Update:

Exposure to equities has increased to 41.61% from 40.08% and MMI has increased to 8.37% from 7.04% on a MOM basis.

Platinum Premier fund continues to be predominantly invested in large cap stocks and highest rated fixed income instruments.

OBJECTIVE: To optimize the participation in an actively managed well-diversified equity portfolio of fundamentally strong blue chip companies while using debt instruments and derivatives to lock-in capital appreciations. The use of derivatives will be for hedgingpurposes only and as approved by the IRDA.

STRATEGY: To dynamically manage the allocation between equities and fixed income instruments, while using derivatives when necessary and for hedging purposes only. The equity investment strategy will revolve around building and actively managing awell-diversified equity portfolio of value & growth driven fundamentally strong blue-chipcompanies by following a research-focused investment approach. On the fixed income side, investments will be made in government securities, high rated corporate bonds and money market instruments.

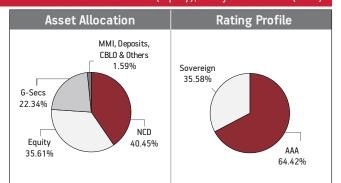
NAV as on 31st December 2017: ₹ 17.2992

Asset held as on 31st December 2017: ₹ 761.75 Cr

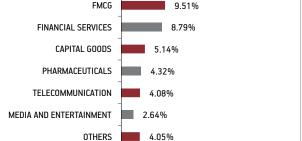
FUND MANAGER: Mr. Sumit Poddar (Equity), Mr. Ajit Kumar PPB (Debt)

Date of Inception: 20-Sep-10

Asset neid as on Sist December 2017: < 701.75	LI
SECURITIES	Holding
GOVERNMENT SECURITIES	22.34%
 8.12% Government Of India 2020 8.27% Government Of India 2020 7.8% Government Of India 2020 7.8% Government Of India 2021 8.43% State Government Of Kerala 2020 8.42% State Government Of Andhra Pradesh 2020 	15.20% 3.06% 1.40% 1.34% 0.67% 0.67%
CORPORATE DEBT	40.45%
 8.35% LIC Housing Finance Ltd. 2020 8.93% Power Grid Corpn. Of India Ltd. 2020 8.85% Power Grid Corpn. Of India Ltd. 2020 8.78% Power Finance Corpn. Ltd. 2020 8.67% LIC Housing Finance Ltd. 2020 8.4% Larsen & Toubro Ltd. 2020 Rural Electrification Corpn. Ltd. 2020 7.5% ICICI Home Finance Co. Ltd. 2020 8.88% LIC Housing Finance Ltd. 2020 8.18% NTPC Ltd. 2020 Other Corporate Debt 	3.61% 3.39% 3.39% 3.38% 3.37% 3.35% 2.88% 2.62% 2.03% 2.00% 10.42%
EQUITY	35.61%
HDFC Bank Ltd. Reliance Industries Ltd. Housing Development Finance Corpn. Ltd. ITC Ltd. Larsen & Toubro Ltd. ICICI Bank Ltd. Maruti Suzuki India Ltd. Infosys Ltd. Tata Consultancy Services Ltd. Tata Motors Ltd. Other Equity	2.78% 2.60% 2.34% 1.83% 1.80% 1.80% 1.71% 1.23% 1.21% 1.21%
MMI, Deposits, CBL0 & Others	1.59%
AUM (in Cr.)	
Equity 271.26(36)	%)



Sectoral Allocation BANKING OIL AND GAS AUTOMOBILE SOFTWARE / IT FMCG 9.51%



Maturity (i	in years)	1.78
Yield to M	laturity	7.28%
Modified D	luration	2.43
	Maturity Profile	
	98.14%	
1.67%		0.19%
	2 to 7 years	1
Less than 2 years und Update:	2 to 7 years	7 years & above

Exposure to equities has increased to 35.61% from 34.39% and MMI has decreased to 1.59% from 5.85% on a MOM basis.

Platinum advantage fund continues to be predominantly invested in large cap stocks and highest rated fixed income instruments.

Refer annexure for complete portfolio details.

Debt 490.49(64%)

Tata Motors Ltd.

Other Equity

OBJECTIVE: To optimise the participation in an actively managed well-diversified equity portfolio of fundamentally strong blue chip companies while using debt instruments and derivatives to lock-in capital appreciations. The use of derivatives will be for hedging purposes only and as approved by the IRDA.

STRATEGY: To dynamically manage the allocation between equities and fixed income instruments, while using derivatives when necessary and for hedging purposes only. The equity investment strategy will revolve around building and actively managing a well-diversified equity portfolio of value & growth driven fundamentally strong blue-chip companies by following a research-focused investment approach. On the fixed income side, investments will be made in government securities, high rated corporate bonds and money market instruments.

NAV as on 31st December 2017: ₹ 18.4389

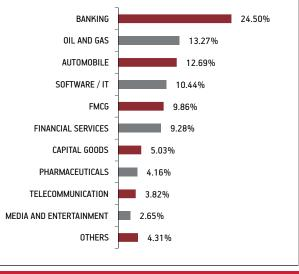
Asset held as on 31st December 2017: ₹ 76.34 Cr

FUND MANAGER: Mr. Dhrumil Shah (Equity), Mr. Ajit Kumar (Debt)

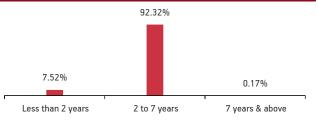
SECURITIES	Holding
GOVERNMENT SECURITIES	12.48%
7.8% Government Of India 2021 8.79% Government Of India 2021 8.66% State Government Of Andhra Pradesh 2021	8.84% 2.28% 1.36%
CORPORATE DEBT	40.72%
9.36% Power Finance Corpn. Ltd. 2021	40.72% 6.91%
9.36% Power Finance Corpn. Ltd. 2021	6.91%
9.36% Power Finance Corpn. Ltd. 2021 8.54% NHPC Ltd. 2021	6.91% 6.74%

Asset Allocation MMI, Deposits, CBL0 & Others 6.08% 12.48% NCD 40.72% NCD 40.73% Rating Profile Sovereign 23.46% AAA 76.54%





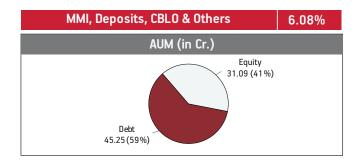
Maturity (in years)	1.95	
Yield to Maturity	7.45%	
Modified Duration	2.96	
Maturity Profile		



Exposure to equities has increased to 40.73% from 39.37% and MMI has decreased to 6.08% from 7.64% on a MOM basis.

Foresight single pay fund continues to be predominantly invested in large cap stocks and highest rated fixed income instruments.

8.6% India Infradebt Ltd 2021	5.66%	
9.57% Indian Railway Finance Corpn. Ltd. 2021	4.18%	
9.15% Export Import Bank Of India 2021	2.74%	
7.17% Reliance Industries Ltd. 2022	1.28%	
8.33% NTPC Ltd. 2021	0.27%	
8.49% NTPC Ltd. 2025	0.09%	
EQUITY	40.73%	
HDFC Bank Ltd.	3.52%	
Housing Development Finance Corpn. Ltd.	3.19%	
Reliance Industries Ltd.	3.10%	
ITC Ltd.	2.62%	
Larsen & Toubro Ltd.	2.05%	
ICICI Bank Ltd.	2.05%	
ICICI Bank Ltd. Maruti Suzuki India Ltd.	2.05% 1.93%	



Refer annexure for complete portfolio details.

1.36%

17.62%

Date of Inception: 22-Feb-11

OBJECTIVE: To optimise the participation in an actively managed well-diversified equity portfolio of fundamentally strong blue chip companies while using debt instruments and derivatives to lock-in capital appreciations. The use of derivatives will be for hedging purposes only and as approved by the IRDA.

STRATEGY: To dynamically manage the allocation between equities and fixed income instruments, while using derivatives when necessary and for hedging purposes only. The equity investment strategy will revolve around building and actively managing a well-diversified equity portfolio of value & growth driven fundamentally strong blue-chip companies by following a research-focused investment approach. On the fixed income side, investments will be made in government securities, high rated corporate bonds and money market instruments.

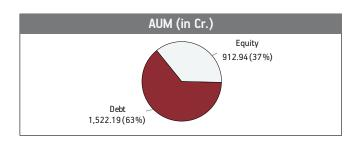
NAV as on 31st December 2017: ₹ 16.8594

Asset held as on 31st December 2017: ₹ 2435.13 Cr

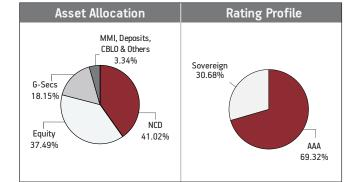
FUND MANAGER: Mr. Dhrumil Shah (Equity), Mr. Ajit Kumar (Debt)

Date of Inception: 22-Feb-11

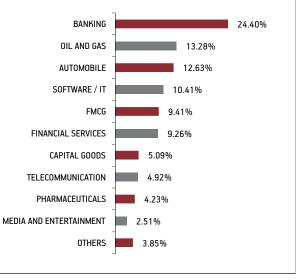
SECURITIES	Holding
GOVERNMENT SECURITIES	18.15%
7.8% Government Of India 2021 8.79% Government Of India 2021 7.94% Government Of India 2021 8.66% State Government Of Andhra Pradesh 2021 6.65% Government Of India 2023 8.56% State Government Of Andhra Pradesh 2021 7.8% Government Of India 2020 10.25% Government Of India 2021 8.15% Government Of India 2022 8.24% Government Of India 2018 Other Government Securities	9.01% 3.44% 2.00% 1.02% 0.51% 0.42% 0.29% 0.21% 0.19% 0.17% 0.88%
CORPORATE DEBT	41.02%
 9.57% Indian Railway Finance Corpn. Ltd. 2021 8.33% NTPC Ltd. 2021 8.44% Rural Electrification Corpn. Ltd. 2021 8.55% Power Finance Corpn. Ltd. 2021 8.54% NHPC Ltd. 2021 9.61% Power Finance Corpn. Ltd. 2021 9.75% Larsen & Toubro Ltd. 2022 7.5% Power Finance Corpn. Ltd. 2021 9.48% Rural Electrification Corpn. Ltd. 2021 9.9% Housing Development Finance Corpn. Ltd. 2021 0.0ther Corporate Debt 	3.67% 2.09% 1.68% 1.65% 1.48% 1.11% 1.10% 1.02% 0.89% 0.88% 25.44%
EQUITY	37.49%
HDFC Bank Ltd. Housing Development Finance Corpn. Ltd. Reliance Industries Ltd. ITC Ltd. Larsen & Toubro Ltd. ICICI Bank Ltd. Maruti Suzuki India Ltd. Infosys Ltd. Bharti Airtel Ltd. Tata Consultancy Services Ltd. Other Equity	3.20% 2.94% 2.84% 2.42% 1.91% 1.88% 1.77% 1.75% 1.33% 1.27% 16.19%



Refer annexure for complete portfolio details.

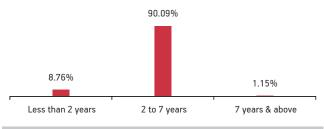


Sectoral Allocation



Maturity (in years)	2.15	
Yield to Maturity	7.40%	
Modified Duration	2.88	
Markaudha Dua filla		





Fund Update:

Exposure to equities has increased to 37.49% from 36.21% and MMI has decreased to 3.34% from 5.73% on a MOM basis.

Foresight 5 pay fund continues to be predominantly invested in large cap stocks and highest rated fixed income instruments.

Aditya Birla Sun Life Insurance Company Limited | adityabirlasunlifeinsurance.com

OBJECTIVE: To optimize the participation in an actively managed well-diversified equity portfolio of fundamentally strong blue chip companies which using debt instruments and derivatives to ensure capital protection after five years. The use of derivatives will be for hedging purposes only and as approved by the IRDA.


STRATEGY: To dynamically manage the allocation between equities and fixed income instruments, while using derivatives when necessary and for hedging purposes only. The equity investment strategy will revolve around building and actively managing a well-diversified equity portfolio of value & growth driven fundamentally strong blue-chip companies by following a research-focused investment approach. On the fixed income side, investments will be made in government securities, high rated corporate bonds and money market instruments.

NAV as on 31st December 2017: ₹ 20.2497

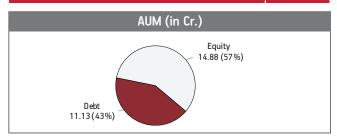
Asset held as on 31st December 2017: ₹ 26.02 Cr SECURITIES FUND MANAGER: Mr. Sumit Poddar (Equity), Mr. Ajit Kumar (Debt)

SECURITIES	Holding
GOVERNMENT SECURITIES	4.03%
7.8% Government Of India 2020	4.03%
CORPORATE DEBT	27.62%
 9.25% Power Grid Corpn. Of India Ltd. 2019 9.4% Housing Development Finance Corpn. Ltd. 2019 8.7% Power Finance Corpn. Ltd. 2020 8.55% Tata Sons Ltd. 2020 8.76% Power Finance Corpn. Ltd. 2019 8.37% NABARD 2020 	7.93% 6.33% 4.32% 3.54% 3.53% 1.96%

EQUITY	57.21%
HDFC Bank Ltd.	4.85%
Reliance Industries Ltd.	4.70%
ITC Ltd.	4.01%
Larsen & Toubro Ltd.	3.24%
Housing Development Finance Corpn. Ltd.	3.24%
ICICI Bank Ltd.	3.12%
Maruti Suzuki India Ltd.	2.66%
Infosys Ltd.	2.60%
Bharti Airtel Ltd.	1.99%
Tata Motors Ltd.	1.94%
Other Equity	24.86%



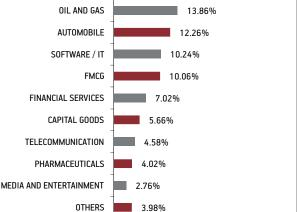




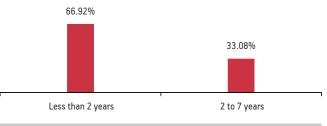
Asset Allocation Rating Profile MMI, Deposits, CBLD & Others 11.15% CBLD & Others 11.15% Equity 57.21% 27.62% Rating Profile Sovereign 29.99% AAA 70.01%

Date of Inception: 16-Dec-09





Maturity (in years)	0.72	
Yield to Maturity	7.37%	
Modified Duration	1.80	
Maturity Profile		



Fund Update:

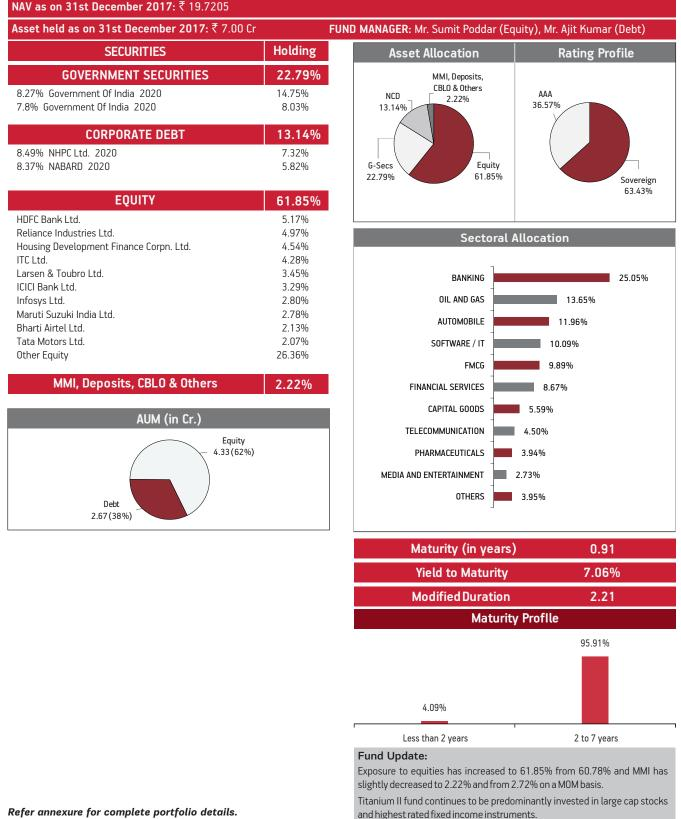
Exposure to equities has increased to 57.21% from 55.88% and MMI has increased to 11.15% from 4.28% on a MOM basis.

Titanium I fund continues to be predominantly invested in large cap stocks and highest rated fixed income instruments.

OBJECTIVE: To optimize the participation in an actively managed well-diversified equity portfolio of fundamentally strong blue chip companies which using debt instruments and derivatives to ensure capital protection after five years. The use of derivatives will be for hedging purposes only and as approved by the IRDA.

Date of Inception: 16-Mar-10

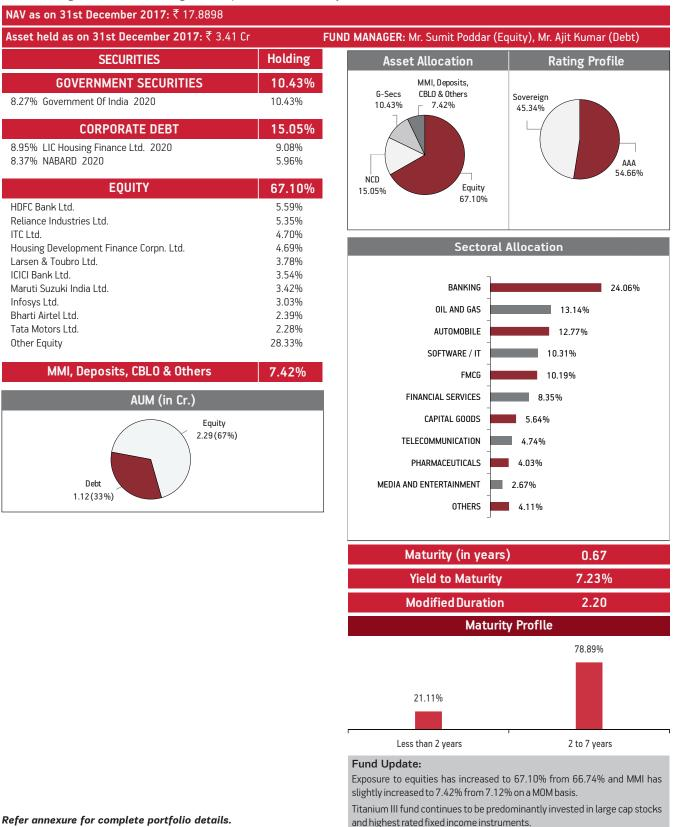
STRATEGY: To dynamically manage the allocation between equities and fixed income instruments, while using derivatives when necessary and for hedging purposes only. The equity investment strategy will revolve around building and actively managing a well-diversified equity portfolio of value & growth driven fundamentally strong blue-chip companies by following a research-focused investment approach. On the fixed income side, investments will be made in government securities, high rated corporate bonds and money market instruments.



OBJECTIVE: To optimize the participation in an actively managed well-diversified equity portfolio of fundamentally strong blue chip companies which using debt instruments and derivatives to ensure capital protection after five years. The use of derivatives will be for hedging purposes only and as approved by the IRDA.

Date of Inception: 16-Jun-10

STRATEGY: To dynamically manage the allocation between equities and fixed income instruments, while using derivatives when necessary and for hedging purposes only. The equity investment strategy will revolve around building and actively managing a well-diversified equity portfolio of value & growth driven fundamentally strong blue-chip companies by following a research-focused investment approach. On the fixed income side, investments will be made in government securities, high rated corporate bonds and money market instruments.



About The Fund

Date of Inception: 12-Mar-03

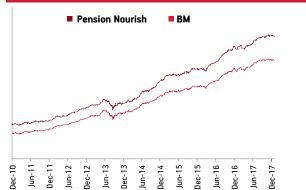
OBJECTIVE: The objective of this Investment Fund Option is to generate consistent returns through active management of fixed income portfolio and focus on creating long-term equity portfolio, which will enhance yield of composite portfolio with minimum risk.

STRATEGY: To invest in fixed income securities with marginal exposure to equity up to 10% at low level of risk. This product is suitable for those who want to preserve their capital and earn steady return on investment through higher exposure to debt securities.

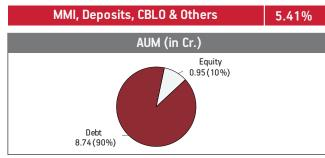
NAV as on 31st December 2017: ₹ 33.3129

BENCHMARK: BSE 100, Crisil Composite Bond Fund Index & Crisil Liquid Fund Index

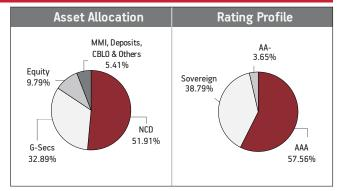
Asset held as on 31st December 2017: ₹ 9.69 Cr FUND MANAGER: Mr. Sumit Poddar (Equity), Mr. Ajit Kumar (Debt)



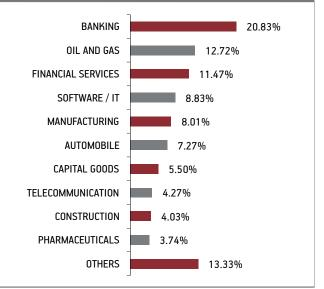
SECURITIES	Holding
GOVERNMENT SECURITIES	32.89%
8.33% Government Of India 2026 8.28% Government Of India 2027 8.3% Government Of India 2040 7.59% Government Of India 2026	16.25% 6.49% 5.47% 4.68%
CORPORATE DEBT	51.91%
 8.4% Nuclear Power Corpn. Of India Ltd. 2028 9.04% Rural Electrification Corpn. Ltd. 2019 8.12% ONGC Mangalore Petrochemicals Limited 2019 9.95% Food Corporation Of India 2022 9.37% Power Finance Corpn. Ltd. 2024 10.7% Indian Railway Finance Corpn. Ltd. 2023 8.9% Steel Authority Of India Ltd. 2019 9.74% Tata Sons Ltd. 2024 9.15% Export Import Bank Of India 2022 9.36% Power Finance Corpn. Ltd. 2021 Other Corporate Debt 	9.74% 9.52% 9.37% 5.57% 4.46% 3.53% 3.10% 2.26% 2.18% 2.18% 0.01%
EQUITY	9.79%
HDFC Bank Ltd. Reliance Industries Ltd. Housing Development Finance Corpn. Ltd. Larsen & Toubro Ltd. ICICI Bank Ltd. Infosys Ltd. Maruti Suzuki India Ltd. Tata Motors Ltd. State Bank Of India Sun Pharmaceutical Inds. Ltd. Other Equity	0.82% 0.74% 0.49% 0.33% 0.32% 0.31% 0.27% 0.27% 0.26% 0.26% 0.24% 5.73%



Refer annexure for complete portfolio details.



Sectoral Allocation



Maturity (in years)	6.29
Yield to M	laturity	7.62%
Modified	Juration	4.68
	Maturity Profile	•
		49.06%
27.73%	23.21%	

Fund Update:

Less than 2 years

Exposure to equities has slightly decreased to 9.79% from 9.80% and MMI has slightly decreased to 5.41% from 5.87% on a MOM basis.

2 to 7 years

7 years & above

Pension nourish fund continues to be predominantly invested in highest rated fixed income instruments.

Pension Growth Fund SFIN No.ULIF00504/03/03BSLIGROWTH109

About The Fund

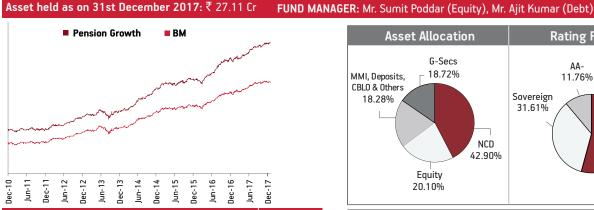
Date of Inception: 18-Mar-03

OBJECTIVE: This Investment Fund Option helps you grow your capital through enhanced returns over a medium to long term period through investments in equity and debt instruments, thereby providing a good balance between risk and return. This Investment Fund Option is suitable for those who want to earn a higher return on investment through balanced exposure to equity and debt securities.

STRATEGY: To earn capital appreciation by maintaining diversified equity portfolio and seek to earn regular return on the fixed income portfolio by active management resulting in wealth creation for policyholders.

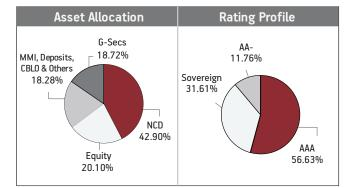
NAV as on 31st December 2017: ₹ 43.1996

BENCHMARK: BSE 100, Crisil Composite Bond Fund Index & Crisil Liquid Fund Index

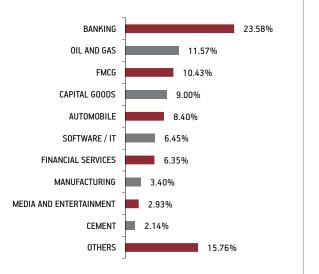


Jun Dec Jun	Dec
SECURITIES	Holding
GOVERNMENT SECURITIES	18.72%
6.79% Government Of India 2029 8.83% Government Of India 2041 7.5% Government Of India 2034 8.24% Government Of India 2033 8.83% Government Of India 2023 8.3% Government Of India 2042	7.95% 4.12% 2.74% 1.95% 0.99% 0.98%
CORPORATE DEBT	42.90%
 7.52% NHPC Ltd. 2023 9.37% Power Finance Corpn. Ltd. 2024 9.24% LIC Housing Finance Ltd. 2024 8.9% Steel Authority Of India Ltd. 2019 8.46% Housing Development Finance Corpn. Ltd. 2026 7.89% Can Fin Homes Ltd. 2022 8.3% Rural Electrification Corpn. Ltd. 2025 8.7% Power Finance Corpn. Ltd. 2025 9.7% L & T Infra Debt Fund Limited 2024 	8.76% 7.98% 7.94% 7.38% 3.82% 2.60% 2.26% 1.16% 1.01%
EQUITY	20.10%
HDFC Bank Ltd. Reliance Industries Ltd. Larsen & Toubro Ltd. Housing Development Finance Corpn. Ltd. ICICI Bank Ltd. ITC Ltd. Infosys Ltd. Maruti Suzuki India Ltd. State Bank Of India IndusInd Bank Ltd. Other Equity	1.97% 1.62% 1.36% 1.23% 0.91% 0.88% 0.87% 0.83% 0.58% 0.57% 9.30%
MMI, Deposits, CBL0 & Others	18.28%
AUM (in Cr.) Equity 5.45 (20%) Debt 21.66 (80%)	

Refer annexure for complete portfolio details.

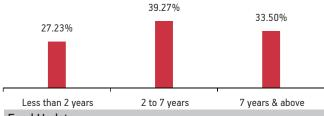


Sectoral Allocation



Maturity (in years) 6.01 **Yield to Maturity** 7.81% **Modified Duration** 5.49

Maturity Profile



Fund Update:

Exposure to equities has increased to 20.10% from 19.56% and MMI has decreased to 18.28% from 19.12% on a MOM basis.

Pension growth fund continues to be predominantly invested in highest rated fixed income instruments.

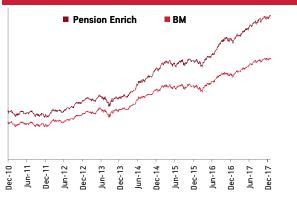
About The Fund

OBJECTIVE: This Investment Fund Option helps build your capital and generate better returns at moderate level of risk, over a medium or long-term period through a proper balance of investment in equity and debt.

STRATEGY: To generate better return with moderate level of risk through active management of fixed income portfolio and focus on creating a long-term equity portfolio, which will enhance yield of the composite portfolio with low level of risk.

NAV as on 31st December 2017: ₹ 53.0437

Asset held as on 31st December 2017: ₹ 146.05 Cr FUND MANAGER: Mr. Dhrumil Shah (Equity), Mr. Ajit Kumar PPB (Debt)

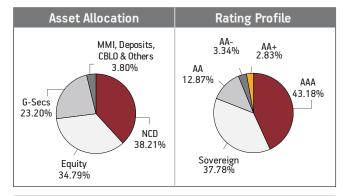


SECURITIES	Holding
GOVERNMENT SECURITIES	23.20%
8.28% Government Of India 2027 7.59% Government Of India 2026 8.3% Government Of India 2042 9.15% Government Of India 2024 8.6% Government Of India 2028	8.97% 6.91% 4.37% 1.49% 1.46%
CORPORATE DEBT	38.21%
 9.25% Power Grid Corpn. Of India Ltd. 2027 9.2% Cholamandalam Investment And Finance Co. Ltd. 20 8.12% Export Import Bank Of India 2031 9.95% Food Corporation Of India 2022 9.55% Hindalco Industries Ltd. 2022 8.9% Steel Authority Of India Ltd. 2019 9.18% Housing Development Finance Corpn. Ltd. 2018 9.81% Power Finance Corpn. Ltd. 2018 8.74% Mahindra Rural Housing Finance Ltd 2019 9.37% Power Finance Corpn. Ltd. 2024 0ther Corporate Debt 	7.45% 19 5.07% 3.35% 2.22% 2.14% 2.05% 1.92% 1.88% 1.74% 1.48% 8.91%
EQUITY	34.79%
HDFC Bank Ltd. Maruti Suzuki India Ltd. Housing Development Finance Corpn. Ltd. ITC Ltd. Reliance Industries Ltd. Infosys Ltd.	2.19% 1.75% 1.72% 1.62% 1.62% 1.16%
Kotak Mahindra Bank Ltd. GAIL (India) Ltd. ICICI Bank Ltd. Yes Bank Ltd. Other Equity	1.13% 1.06% 0.94% 0.85% 20.75%
Kotak Mahindra Bank Ltd. GAIL (India) Ltd. ICICI Bank Ltd. Yes Bank Ltd.	1.06% 0.94% 0.85%
Kotak Mahindra Bank Ltd. GAIL (India) Ltd. ICICI Bank Ltd. Yes Bank Ltd. Other Equity	1.06% 0.94% 0.85% 20.75%

Refer annexure for complete portfolio details.

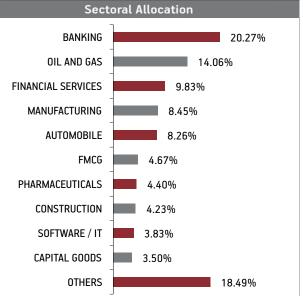
Debt

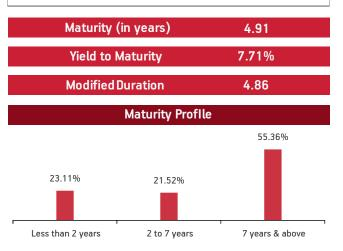
95.24(65%)



BENCHMARK: BSE 100, Crisil Composite Bond Fund Index & Crisil Liquid Fund Index

Date of Inception: 12-Mar-03





Fund Update:

Exposure to equities has increased to 34.79% from 33.81% and MMI has decreased to 3.80% from 4.21% on a MOM basis.

Pension enrich fund continues to be predominantly invested in large cap stocks and highest rated fixed income instruments.

Liquid Plus Fund	
Corporate Debt	72.18
9.43% Indian Railway Finance Corpn. Ltd. 2018	9.21
8.9% Steel Authority Of India Ltd. 2019	7.74
NABARD 2018	7.56
7.45% Tata Industries Ltd 2018	6.36
8.81% HDB Financial Services Ltd 2018	5.96
9.3% Indiabulls Housing Finance Ltd 2018	4.59
8.35% Petronet LNG Ltd. 2018	4.57
7.93% Power Grid Corpn. Of India Ltd. 2018	4.57
8.6% LIC Housing Finance Ltd. 2018	3.48
9.64% Power Grid Corpn. Of India Ltd. 2018	3.22
9.75% LIC Housing Finance Ltd. 2018	2.75
8.95% Power Finance Corpn. Ltd. 2018	2.65
9.81% Power Finance Corpn. Ltd. 2018	2.31
9.8% Indiabulls Housing Finance Ltd 2018	2.14
10.85% Rural Electrification Corpn. Ltd. 2018	1.39
8.71% Can Fin Homes Ltd. 2018	1.38
9.05% Sundaram Finance Ltd. 2018	1.37
8.6% Kotak Mahindra Prime Ltd. 2018	0.92
MMI, Deposits, CBL0 & Others	27.82
Tata Motors Ltd. 2018	7.94
Ujjivan Financial Services Ltd 2018	2.54
Aditya Birla Sun Life Mutual Fund	1.70
UTI Mutual Fund	1.39
Fullerton India Credit Co. Ltd. 2018	1.30
Kotak MF	1.04
8.75% Corporation Bank 2018	0.90
8.75% Corporation Bank 2018	0.90
9.75% State Bank Of Bikaner And Jaipur 2018	0.90
9.11% Corporation Bank 2018	0.87

Assure Fund

0.87

0.70

0.46

6.32

9.11% Corporation Bank 2018

Bajaj Finance Ltd. 2018

Indiabulls Mutual Fund

Cash & Cash Equivalent

Corporate Debt	77.74
7.48% Gruh Finance Ltd. 2019	5.87
7.9% Nirma Ltd. 2020	5.85
9.81% Power Finance Corpn. Ltd. 2018	5.54
8.12% ONGC Mangalore Petrochemicals Limited 2019	3.55
9.75% UP Power Corporation Ltd 2020	3.02
8.3% GAIL (India) Ltd. 2022	2.99
8.4% Larsen & Toubro Ltd. 2020	2.99
8.37% Rural Electrification Corpn. Ltd. 2020	2.99
8.4% Power Grid Corpn. Of India Ltd. 2020	2.98
8.85% Axis Finance Limited 2019	2.97
8.5% NHPC Ltd. 2019	2.97
8.13% Power Grid Corpn. Of India Ltd. 2020	2.97
7.89% Can Fin Homes Ltd. 2022	2.95
7.15% Indian Railway Finance Corpn. Ltd. 2018	2.92
7.55% Tube Investments Of India Ltd. 2020	2.91
7.24% Rural Electrification Corpn. Ltd. 2021	2.89
9.63% Rural Electrification Corpn. Ltd. 2019	2.70
8.9% Steel Authority Of India Ltd. 2019	2.05
8.37% NABARD 2020	1.79
8.74% Mahindra Rural Housing Finance Ltd 2019	1.78
7.63% PNB Housing Finance Limited 2020	1.76
6.99% Ultratech Cement Ltd. 2021	1.72
10.5% AU Small Finance Bank Limited 2019	1.50
9.3% Power Grid Corpn. Of India Ltd. 2018	1.48
9% LIC Housing Finance Ltd. 2020	1.21
9.97% HDB Financial Services Ltd 2018	1.20
9% Indiabulls Housing Finance Ltd 2019	1.20
9.75% Tata Motors Ltd. 2020	1.03
9.05% Sundaram Finance Ltd. 2018	0.71
9.7% Power Finance Corpn. Ltd. 2021	0.62
9.61% Power Finance Corpn. Ltd. 2021	0.62
MMI, Deposits, CBL0 & Others	22.26

MMI, Deposits, CBLO & Others	22.26
Kotak Mahindra Invsts. Ltd. 2018	3.87
Tata Motors Ltd. 2018	3.69
Bajaj Finance Ltd. 2018	2.03
9.75% State Bank Of Bikaner And Jaipur 2019	0.58
9.75% State Bank Of Bikaner And Jaipur 2020	0.58
9.75% State Bank Of Bikaner And Jaipur 2018	0.58

9.75% State Bank Of Bikaner And Jaipur 2018	0.58
9.75% State Bank Of Bikaner And Jaipur 2018	0.58
9.75% State Bank Of Bikaner And Jaipur 2018	0.58
9.75% State Bank Of Bikaner And Jaipur 2018	0.58
9.75% State Bank Of Bikaner And Jaipur 2019	0.58
Kotak MF	0.28
Indiabulls Mutual Fund	0.25
UTI Mutual Fund	0.21
Aditya Birla Sun Life Mutual Fund	0.06
Cash & Cash Equivalent	7.22

Income Advantage Fund

Government Securities	30.99
6.79% Government of India 2027	7.95
7.61% Government of India 2030	5.24
8.21% State Government Of Rajasthan 2026	3.82
6.68% Government of India 2031	3.51
6.57% Government of India 2033	3.42
8.13% Government of India 2045	2.04
6.62% Government of India 2051	1.32
6.79% Government of India 2029	1.01
8.83% Government of India 2041	0.84
8.97% Government of India 2030	0.50
8.17% Government of India 2044	0.49
8.3% Government of India 2040	0.48
8.28% Government of India 2027	0.24
8.24% Government of India 2033	0.14

Corporate Debt	58.30
8.25% Tata Sons Ltd. 2022	2.30
8.85% Tata Capital Financial Services Limited 2019	2.28
8.05% NTPC Ltd. 2026	2.27
7.54% Indian Railway Finance Corpn. Ltd. 2027	2.20
7.2% Power Grid Corpn. Of India Ltd. 2027	2.15
8.12% ONGC Mangalore Petrochemicals Limited 2019	1.74
Tata Motors Finance Ltd. 2019	1.59
9.6% Hindalco Industries Ltd. 2022	1.57
8.72% Kotak Mahindra Bank Ltd. 2022	1.55
8.45% Housing Development Finance Corpn. Ltd. 2026	1.55
8.75% Housing Development Finance Corpn. Ltd. 2021	1.55
8.2% Power Grid Corpn. Of India Ltd. 2025	1.54
9.13% Cholamandalam Investment And Finance Co. Ltd. 2019	1.22
9.55% Hindalco Industries Ltd. 2022	1.17
8.83% Export Import Bank Of India 2023	1.10
8.35% LIC Housing Finance Ltd. 2020	1.07
7.54% Gruh Finance Ltd. 2019	1.07
7.4% Gruh Finance Ltd. 2019 7.4% Gruh Finance Ltd. 2020	1.05
6.99% Ultratech Cement Ltd. 2021	0.88
7.68% Fullerton India Credit Co. Ltd. 2020	0.83
9.34% Rural Electrification Corpn. Ltd. 2024	0.81
9.25% Reliance Jio Infocomm Limited 2024	0.81
8.93% Power Grid Corpn. Of India Ltd. 2025	0.79
8.85% NHPC Ltd. 2026	0.79
8.65% India Infradebt Ltd 2026	0.79
8.4% Nuclear Power Corpn. Of India Ltd. 2029	0.79
9.75% UP Power Corporation Ltd 2022	0.78
8.49% L&T Infra Debt Fund Limited 2025	0.78
9.75% UP Power Corporation Ltd 2021	0.78
8.4% Power Grid Corpn. Of India Ltd. 2029	0.78
9.2% Cholamandalam Investment And Finance Co. Ltd. 2023	0.78
8.55% LIC Housing Finance Ltd. 2025	0.78
8.4% Power Grid Corpn. Of India Ltd. 2028	0.78
8.4% Power Grid Corpn. Of India Ltd. 2027	0.78
8.44% Housing Development Finance Corpn. Ltd. 2026	0.77
8.4% Power Grid Corpn. Of India Ltd. 2026	0.77
8.29% Mahanagar Telephone Nigam Ltd. 2024	0.77
10.5% AU Small Finance Bank Limited 2019	0.77
9.39% Power Finance Corpn. Ltd. 2029	0.77
9.3% Steel Authority Of India Ltd. 2020	0.77
8.13% Power Grid Corpn. Of India Ltd. 2021	0.76
8.5% Repco Home Finance Ltd 2019	0.76
8.65% Steel Authority Of India Ltd. 2019	0.76
7.9% Nirma Ltd. 2020	0.75
7.6% Axis Bank Ltd. 2023	0.74
7.6% ICICI Bank Ltd. 2023	0.74
8.5% LIC Housing Finance Ltd. 2025	0.69
8.5% Indiabulls Housing Finance Ltd 2020	0.61
7.53% Ultratech Cement Ltd. 2026	0.59
9.7% Tata Sons Ltd. 2022	0.56
	0.00

8.6% Steel Authority Of India Ltd. 2019	0.56
9.75% Tata Motors Ltd. 2020	0.54
8.37% Rural Electrification Corpn. Ltd. 2020	0.54
9.74% Tata Sons Ltd. 2024	0.49
8.87% Export Import Bank Of India 2022	0.47
8.4% Power Grid Corpn. Of India Ltd. 2030	0.47
8.2% Power Finance Corpn. Ltd. 2025	0.46
9.37% Power Finance Corpn. Ltd. 2024	0.32
9.25% LIC Housing Finance Ltd. 2022	0.32
9.45% LIC Housing Finance Ltd. 2022	0.32
8.85% Axis Bank Ltd. 2024	0.32
9.5% Housing Development Finance Corpn. Ltd. 2022	0.16
2% Tata Steel Ltd. 2022	0.08
MMI, Deposits, CBLO & Others	10.71
UTI Mutual Fund	1.85
9% Corporation Bank 2018	0.75
9% Corporation Bank 2018	0.75
8.5% Bank Of Baroda 2018	0.61
Kotak MF	0.17
8.5% Corporation Bank 2018	0.15
8.75% Corporation Bank 2019	0.15
	0.15 0.15
8.75% Corporation Bank 2019	
8.75% Corporation Bank 2019 9.75% State Bank Of Bikaner And Jaipur 2019	0.15
8.75% Corporation Bank 2019 9.75% State Bank Of Bikaner And Jaipur 2019 9.75% State Bank Of Bikaner And Jaipur 2019	0.15
8.75% Corporation Bank 2019 9.75% State Bank Of Bikaner And Jaipur 2019 9.75% State Bank Of Bikaner And Jaipur 2019 9.75% State Bank Of Bikaner And Jaipur 2019	0.15 0.15 0.15
8.75% Corporation Bank 2019 9.75% State Bank Of Bikaner And Jaipur 2019	0.15 0.15 0.15 0.15 0.15
8.75% Corporation Bank 2019 9.75% State Bank Of Bikaner And Jaipur 2018 9.75% State Bank Of Bikaner And Jaipur 2018	0.15 0.15 0.15 0.15 0.15 0.15
8.75% Corporation Bank 2019 9.75% State Bank Of Bikaner And Jaipur 2019	0.15 0.15 0.15 0.15 0.15 0.15 0.15

Income Advantage Guaranteed	
Government Securities	28.62
7.35% Government of India 2024	7.46
8.17% Government of India 2044	4.14
7.61% Government of India 2030	3.72
7.59% Government of India 2029	3.36
8.83% Government of India 2041	3.33
8.79% Government of India 2021	2.67
8.6% Government of India 2028	1.59
8.13% Government of India 2045	1.56
8.3% Government of India 2040	0.79
Corporate Debt	66.98
8.29% Mahanagar Telephone Nigam Ltd. 2024	3.84
8.12% Export Import Bank Of India 2031	3.80
8.5% Repco Home Finance Ltd 2019	3.76
7.89% Can Fin Homes Ltd. 2022	3.75
7.63% PNB Housing Finance Limited 2020	3.74
7.55% Tube Investments Of India Ltd. 2020	3.70
8.14% Nuclear Power Corpn. Of India Ltd. 2026	3.06
8.13% Power Grid Corpn. Of India Ltd. 2022	3.03
9.2% Cholamandalam Investment And Finance Co. Ltd. 2019	3.02
8.72% Kotak Mahindra Bank Ltd. 2022	2.32
8.5% Indiabulls Housing Finance Ltd 2020	2.28
9.13% Cholamandalam Investment And	
Finance Co. Ltd. 2019	2.27
7.9% Nirma Ltd. 2020	2.23
8.5% NHPC Ltd. 2030	1.95
9.25% Power Grid Corpn. Of India Ltd. 2027	1.62
Tata Motors Finance Ltd. 2019	1.58
9.4% Rural Electrification Corpn. Ltd. 2021	1.57
10.5% AU Small Finance Bank Limited 2019	1.53
8.2% Power Finance Corpn. Ltd. 2025	1.52
8.74% Mahindra Rural Housing Finance Ltd 2019	1.51
8.05% Repco Home Finance Ltd 2020	1.49
8.14% Nuclear Power Corpn. Of India Ltd. 2027	1.15
9.25% Reliance Jio Infocomm Limited 2024	0.80
9.36% Power Finance Corpn. Ltd. 2021	0.79
8.85% Axis Bank Ltd. 2024	0.78
8.84% Power Finance Corpn. Ltd. 2023	0.78
8.49% L&T Infra Debt Fund Limited 2025	0.77
8.51% India Infradebt Ltd 2021	0.77
9.44% LIC Housing Finance Ltd. 2019	0.77
8.4% Larsen & Toubro Ltd. 2020	0.76
9% Indiabulls Housing Finance Ltd 2019	0.76
8.37% NABARD 2020	0.76

7.54% Gruh Finance Ltd. 2019	
7.5+70 Orun Finance Etu. 2013	0.75
9.23% LIC Housing Finance Ltd. 2022	0.55
10.1% Power Grid Corpn. Of India Ltd. 2022	0.51
10.7% Indian Railway Finance Corpn. Ltd. 2023	0.43
9.48% Rural Electrification Corpn. Ltd. 2021 8.7% Power Grid Corpn. Of India Ltd. 2023	0.39
9.04% Rural Electrification Corpn. Ltd. 2019	0.38
8.85% NHPC Ltd. 2019	0.38
7.93% Power Grid Corpn. Of India Ltd. 2028	0.37
7.6% Axis Bank Ltd. 2023	0.37
MMI, Deposits, CBLO & Others	4.40
Aditya Birla Sun Life Mutual Fund	0.98
Cash & Cash Equivalent	3.42
Protector Fund	
	07.00
Government Securities	37.22
7.88% Government of India 2030 7.59% Government of India 2029	9.54 5.35
9.23% Government of India 2023	2.95
7.59% Government of India 2026	2.69
8.28% Government of India 2027	2.10
8.24% Government of India 2027	2.03
8.33% Government of India 2026 7.95% Government of India 2032	1.82
8.6% Government of India 2028	1.77
8.3% Government of India 2042	1.42
7.5% Government of India 2034	1.33
6.79% Government of India 2027	1.29
8.83% Government of India 2041	1.19
8.32% Government of India 2032 6.79% Government of India 2029	0.99
8.13% Government of India 2022	0.45
7.8% Government of India 2020	0.11
Corporate Debt	48.80
2% Tata Steel Ltd. 2022	3.69
9.57% Indian Railway Finance Corpn. Ltd. 2021	2.84
8.9% Steel Authority Of India Ltd. 2019	2.13
0 E10/ 1. 1. E. 1. E. 1. E. 1. 1. 2001	
8.51% India Infradebt Ltd 2021	1.93
9.25% Power Grid Corpn. Of India Ltd. 2027	1.45
9.25% Power Grid Corpn. Of India Ltd. 2027 9.61% Power Finance Corpn. Ltd. 2021	1.45 1.42
9.25% Power Grid Corpn. Of India Ltd. 2027 9.61% Power Finance Corpn. Ltd. 2021 Tata Motors Finance Ltd. 2019	1.45
9.25% Power Grid Corpn. Of India Ltd. 2027 9.61% Power Finance Corpn. Ltd. 2021	1.45 1.42 1.41
9.25% Power Grid Corpn. Of India Ltd. 2027 9.61% Power Finance Corpn. Ltd. 2021 Tata Motors Finance Ltd. 2019 9.4% Rural Electrification Corpn. Ltd. 2021	1.45 1.42 1.41 1.41
9.25% Power Grid Corpn. Of India Ltd. 2027 9.61% Power Finance Corpn. Ltd. 2021 Tata Motors Finance Ltd. 2019 9.4% 9.4% Rural Electrification Corpn. Ltd. 2021 9.25% Power Grid Corpn. Of India Ltd. 2021 8.85% Axis Bank Ltd. 2024 8.88% Export Import Bank 0f India 2022	1.45 1.42 1.41 1.41 1.40 1.40 1.40
9.25% Power Grid Corpn. Of India Ltd. 2027 9.61% Power Finance Corpn. Ltd. 2021 Tata Motors Finance Ltd. 2019 9.4% 9.4% Rural Electrification Corpn. Ltd. 2021 9.25% Power Grid Corpn. Of India Ltd. 2021 8.85% Axis Bank Ltd. 2024 8.88% Export Import Bank Of India 2022 9.55% Hindalco Industries Ltd. 2022	1.45 1.42 1.41 1.41 1.40 1.40 1.40 1.40 1.39
9.25% Power Grid Corpn. Of India Ltd. 2027 9.61% Power Finance Corpn. Ltd. 2021 Tata Motors Finance Ltd. 2019 9.4% 9.4% Rural Electrification Corpn. Ltd. 2021 9.25% Power Grid Corpn. Of India Ltd. 2021 8.85% Axis Bank Ltd. 2024 8.88% Export Import Bank Of India 2022 9.55% Hindalco Industries Ltd. 2022 8.85% Bajaj Finance Ltd. 2021	1.45 1.42 1.41 1.41 1.40 1.40 1.40 1.39 1.38
9.25% Power Grid Corpn. Of India Ltd. 2027 9.61% Power Finance Corpn. Ltd. 2021 Tata Motors Finance Ltd. 2019 9.4% 9.4% Rural Electrification Corpn. Ltd. 2021 9.25% Power Grid Corpn. Of India Ltd. 2021 8.85% Axis Bank Ltd. 2024 8.88% Export Import Bank Of India 2022 9.55% Hindalco Industries Ltd. 2022 8.85% Bajaj Finance Ltd. 2021 8.45% Housing Development Finance Corpn. Ltd. 2026	1.45 1.42 1.41 1.41 1.40 1.40 1.40 1.39 1.38 1.38
9.25% Power Grid Corpn. Of India Ltd. 2027 9.61% Power Finance Corpn. Ltd. 2021 Tata Motors Finance Ltd. 2019 9.4% 9.4% Rural Electrification Corpn. Ltd. 2021 9.25% Power Grid Corpn. Of India Ltd. 2021 8.85% Axis Bank Ltd. 2024 8.88% Export Import Bank Of India 2022 9.55% Hindalco Industries Ltd. 2022 8.85% Bajaj Finance Ltd. 2021	1.45 1.42 1.41 1.41 1.40 1.40 1.40 1.39 1.38
9.25% Power Grid Corpn. Of India Ltd. 2027 9.61% Power Finance Corpn. Ltd. 2021 Tata Motors Finance Ltd. 2019 9.4% 9.4% Rural Electrification Corpn. Ltd. 2021 9.25% Power Grid Corpn. Of India Ltd. 2021 8.85% Axis Bank Ltd. 2024 8.88% Export Import Bank Of India 2022 9.55% Hindalco Industries Ltd. 2022 8.85% Bajaj Finance Ltd. 2021 8.45% Housing Development Finance Corpn. Ltd. 2026 8.55% NHPC Ltd. 2021	1.45 1.42 1.41 1.41 1.40 1.40 1.40 1.39 1.38 1.38 1.37
9.25% Power Grid Corpn. Of India Ltd. 2027 9.61% Power Finance Corpn. Ltd. 2021 Tata Motors Finance Ltd. 2019 9.4% 9.4% Rural Electrification Corpn. Ltd. 2021 9.25% Power Grid Corpn. Of India Ltd. 2021 8.85% Axis Bank Ltd. 2024 8.85% Kaport Import Bank Of India 2022 9.55% Hindalco Industries Ltd. 2022 8.85% Bajaj Finance Ltd. 2021 8.45% Housing Development Finance Corpn. Ltd. 2026 8.5% NHPC Ltd. 2021 9.32% Power Finance Corpn. Ltd. 2019 8.96% Power Finance Ltd. 2021 8.96% Power Finance Corpn. Ltd. 2019 8.042% Bajaj Finance Ltd. 2021	1.45 1.42 1.41 1.41 1.40 1.40 1.39 1.38 1.38 1.37 1.37 1.37 1.37
9.25% Power Grid Corpn. Of India Ltd. 2027 9.61% Power Finance Corpn. Ltd. 2021 Tata Motors Finance Ltd. 2019 9.4% 9.4% Rural Electrification Corpn. Ltd. 2021 9.25% Power Grid Corpn. Of India Ltd. 2021 8.85% Axis Bank Ltd. 2024 8.88% Export Import Bank Of India 2022 9.55% Hindalco Industries Ltd. 2022 8.85% Bajaj Finance Ltd. 2021 8.45% Housing Development Finance Corpn. Ltd. 2026 8.5% NHPC Ltd. 2021 9.32% Power Finance Corpn. Ltd. 2019 8.042% Bajaj Finance Ltd. 2021 7.4% Gruh Finance Ltd. 2020	1.45 1.42 1.41 1.40 1.40 1.40 1.39 1.38 1.38 1.37 1.37 1.37 1.37 1.35 1.33
9.25% Power Grid Corpn. Of India Ltd. 2027 9.61% Power Finance Corpn. Ltd. 2021 Tata Motors Finance Ltd. 2019 9.4% 9.4% Rural Electrification Corpn. Ltd. 2021 9.25% Power Grid Corpn. Of India Ltd. 2021 8.85% Axis Bank Ltd. 2024 8.88% Export Import Bank Of India 2022 9.55% Hindalco Industries Ltd. 2022 8.85% Bajaj Finance Ltd. 2021 8.45% Housing Development Finance Corpn. Ltd. 2026 8.5% NHPC Ltd. 2021 9.32% Power Finance Corpn. Ltd. 2019 8.042% Bajaj Finance Ltd. 2021 7.4% Gruh Finance Ltd. 2020 7.6% Axis Bank Ltd. 2023	1.45 1.42 1.41 1.41 1.40 1.40 1.39 1.38 1.38 1.37 1.37 1.37 1.37 1.35 1.33 1.19
9.25% Power Grid Corpn. Of India Ltd. 2027 9.61% Power Finance Corpn. Ltd. 2021 Tata Motors Finance Ltd. 2019 9.4% 9.4% Rural Electrification Corpn. Ltd. 2021 9.25% Power Grid Corpn. Of India Ltd. 2021 8.85% Axis Bank Ltd. 2024 8.88% Export Import Bank Of India 2022 9.55% Hindalco Industries Ltd. 2022 8.85% Bajaj Finance Ltd. 2021 8.45% Housing Development Finance Corpn. Ltd. 2026 8.5% NHPC Ltd. 2021 9.32% Power Finance Corpn. Ltd. 2019 8.042% Bajaj Finance Ltd. 2021 7.4% Gruh Finance Ltd. 2020 7.6% Axis Bank Ltd. 2023 9.35% Rural Electrification Corpn. Ltd. 2022	1.45 1.42 1.41 1.41 1.40 1.40 1.39 1.38 1.38 1.37 1.37 1.37 1.37 1.37 1.35 1.33 1.19 1.10
9.25% Power Grid Corpn. Of India Ltd. 2027 9.61% Power Finance Corpn. Ltd. 2021 Tata Motors Finance Ltd. 2019 9.4% 9.4% Rural Electrification Corpn. Ltd. 2021 9.25% Power Grid Corpn. Of India Ltd. 2021 8.85% Axis Bank Ltd. 2024 8.88% Export Import Bank Of India 2022 9.55% Hindalco Industries Ltd. 2022 8.85% Bajaj Finance Ltd. 2021 8.45% Housing Development Finance Corpn. Ltd. 2026 8.5% NHPC Ltd. 2021 9.32% Power Finance Corpn. Ltd. 2019 8.042% Bajaj Finance Ltd. 2021 7.4% Gruh Finance Ltd. 2020 7.6% Axis Bank Ltd. 2023 9.35% Rural Electrification Corpn. Ltd. 2022 9.34% Rural Electrification Corpn. Ltd. 2024	1.45 1.42 1.41 1.41 1.40 1.40 1.39 1.38 1.38 1.37 1.37 1.37 1.37 1.35 1.33 1.19
9.25% Power Grid Corpn. Of India Ltd. 2027 9.61% Power Finance Corpn. Ltd. 2021 Tata Motors Finance Ltd. 2019 9.4% 9.4% Rural Electrification Corpn. Ltd. 2021 9.25% Power Grid Corpn. Of India Ltd. 2021 8.85% Axis Bank Ltd. 2024 8.88% Export Import Bank Of India 2022 9.55% Hindalco Industries Ltd. 2022 8.85% Bajaj Finance Ltd. 2021 8.45% Housing Development Finance Corpn. Ltd. 2026 8.5% NHPC Ltd. 2021 9.32% Power Finance Corpn. Ltd. 2019 8.042% Bajaj Finance Ltd. 2021 7.4% Gruh Finance Ltd. 2020 7.6% Axis Bank Ltd. 2023 9.35% Rural Electrification Corpn. Ltd. 2022	1.45 1.42 1.41 1.41 1.40 1.40 1.40 1.39 1.38 1.38 1.37 1.37 1.37 1.37 1.35 1.33 1.19 1.10 1.09
9.25% Power Grid Corpn. Of India Ltd. 2027 9.61% Power Finance Corpn. Ltd. 2021 Tata Motors Finance Ltd. 2019 9.4% Rural Electrification Corpn. Ltd. 2021 9.25% Power Grid Corpn. Of India Ltd. 2021 8.85% Axis Bank Ltd. 2024 8.88% Export Import Bank Of India 2022 9.55% Hindalco Industries Ltd. 2022 8.85% Bajaj Finance Ltd. 2021 8.45% Housing Development Finance Corpn. Ltd. 2026 8.5% NHPC Ltd. 2021 9.32% Power Finance Corpn. Ltd. 2019 8.36% Power Finance Corpn. Ltd. 2019 8.042% Bajaj Finance Ltd. 2021 7.4% Gruh Finance Ltd. 2021 7.4% Gruh Finance Ltd. 2020 7.6% Axis Bank Ltd. 2023 9.35% Rural Electrification Corpn. Ltd. 2022 9.34% Rural Electrification Corpn. Ltd. 2024 9.95% Food Corporation Of India 2022 9.95% Tata Motors Ltd. 2020 8.74% Mahindra Rural Housing Finance Ltd 2019	1.45 1.42 1.41 1.40 1.40 1.39 1.38 1.38 1.38 1.37 1.37 1.37 1.37 1.37 1.35 1.33 1.19 1.10 1.09 1.01 0.83 0.81
9.25% Power Grid Corpn. Of India Ltd. 2027 9.61% Power Finance Corpn. Ltd. 2021 Tata Motors Finance Ltd. 2019 9.4% 9.4% Rural Electrification Corpn. Ltd. 2021 9.25% Power Grid Corpn. Of India Ltd. 2021 8.85% Asis Bank Ltd. 2024 8.85% Kaya Export Import Bank Of India 2022 9.55% Hindalco Industries Ltd. 2022 8.85% Bajaj Finance Ltd. 2021 8.45% Housing Development Finance Corpn. Ltd. 2026 8.5% NHPC Ltd. 2021 9.32% Power Finance Corpn. Ltd. 2019 8.042% Bajaj Finance Ltd. 2021 7.4% Gruh Finance Corpn. Ltd. 2019 8.042% Bajaj Finance Ltd. 2021 7.4% Gruh Finance Ltd. 2021 7.6% Axis Bank Ltd. 2023 9.35% Rural Electrification Corpn. Ltd. 2022 9.35% Foad Corporation Of India 2022 9.95% Tata Motors Ltd. 2020 8.74% Marial Housing Finance Ltd 2019 8.05% NTPC Ltd. 2026	1.45 1.42 1.41 1.41 1.40 1.40 1.39 1.38 1.37 1.37 1.37 1.37 1.37 1.37 1.33 1.19 1.10 1.09 1.01 0.83 0.81
9.25% Power Grid Corpn. Of India Ltd. 2027 9.61% Power Finance Ltd. 2011 Tata Motors Finance Ltd. 2019 9.4% Rural Electrification Corpn. Ltd. 2021 9.25% Power Grid Corpn. Of India Ltd. 2021 8.85% Axis Bank Ltd. 2024 8.88% Export Import Bank Of India 2022 9.55% Hindalco Industries Ltd. 2022 8.85% Bajaj Finance Ltd. 2021 8.45% Housing Development Finance Corpn. Ltd. 2026 8.5% NHPC Ltd. 2021 9.32% Power Finance Corpn. Ltd. 2019 8.042% Bajaj Finance Ltd. 2021 7.4% Gruh Finance Ltd. 2021 7.4% Gruh Finance Ltd. 2020 7.6% Axis Bank Ltd. 2023 9.35% Rural Electrification Corpn. Ltd. 2024 9.95% Tata Motors Ltd. 2020 8.74% Mahindra Rural Housing Finance Ltd 2019 8.05% NTPC Ltd. 2026 8.5% Repco Home Finance Ltd 2019	1.45 1.42 1.41 1.41 1.40 1.40 1.39 1.38 1.38 1.37 1.37 1.37 1.37 1.37 1.37 1.37 1.33 1.19 1.10 1.09 1.01 0.83 0.81 0.81
9.25% Power Grid Corpn. Of India Ltd. 2027 9.61% Power Finance Ltd. 2011 Tata Motors Finance Ltd. 2019 9.4% Rural Electrification Corpn. Ltd. 2021 9.25% Power Grid Corpn. Of India Ltd. 2021 8.85% Axis Bank Ltd. 2024 8.88% Export Import Bank Of India 2022 9.55% Hindalco Industries Ltd. 2022 8.85% Bajaj Finance Ltd. 2021 8.45% Housing Development Finance Corpn. Ltd. 2026 8.5% NHPC Ltd. 2021 9.32% Power Finance Corpn. Ltd. 2019 8.042% Bajaj Finance Ltd. 2021 7.4% Gruh Finance Ltd. 2021 7.4% Gruh Finance Ltd. 2020 7.6% Axis Bank Ltd. 2023 9.35% Rural Electrification Corpn. Ltd. 2024 9.95% Foad Corporation Of India 2022 9.95% Tata Motors Ltd. 2020 8.74% Mahindra Rural Housing Finance Ltd 2019 8.05% NTPC Ltd. 2026 8.5% Repco Home Finance Ltd 2020	1.45 1.42 1.41 1.41 1.40 1.40 1.39 1.38 1.38 1.37 1.37 1.37 1.37 1.37 1.37 1.37 1.37
9.25% Power Grid Corpn. Of India Ltd. 2027 9.61% Power Finance Ltd. 2011 Tata Motors Finance Ltd. 2019 9.4% Rural Electrification Corpn. Ltd. 2021 9.25% Power Grid Corpn. Of India Ltd. 2021 8.85% Axis Bank Ltd. 2024 8.88% Export Import Bank Of India 2022 9.55% Hindalco Industries Ltd. 2022 8.85% Bajaj Finance Ltd. 2021 8.45% Housing Development Finance Corpn. Ltd. 2026 8.5% NHPC Ltd. 2021 9.32% Power Finance Corpn. Ltd. 2019 8.042% Bajaj Finance Ltd. 2021 7.4% Gruh Finance Ltd. 2021 7.4% Gruh Finance Ltd. 2020 7.6% Axis Bank Ltd. 2023 9.35% Rural Electrification Corpn. Ltd. 2024 9.95% Tata Motors Ltd. 2020 8.74% Mahindra Rural Housing Finance Ltd 2019 8.05% NTPC Ltd. 2026 8.5% Repco Home Finance Ltd 2019	1.45 1.42 1.41 1.41 1.40 1.40 1.40 1.39 1.38 1.38 1.37 1.37 1.37 1.37 1.37 1.37 1.37 1.37
9.25% Power Grid Corpn. Of India Ltd. 2027 9.61% Power Finance Ltd. 2019 9.4% Rural Electrification Corpn. Ltd. 2021 9.25% Power Grid Corpn. Of India Ltd. 2021 8.85% Axis Bank Ltd. 2024 8.88% Export Import Bank Of India 2022 9.55% Hindalco Industries Ltd. 2022 8.85% Bajaj Finance Ltd. 2021 8.45% Housing Development Finance Corpn. Ltd. 2026 8.5% NHPC Ltd. 2021 9.32% Power Finance Corpn. Ltd. 2019 8.042% Bajaj Finance Ltd. 2021 7.4% Gruh Finance Ltd. 2020 7.6% Axis Bank Ltd. 2020 7.6% Axis Bank Ltd. 2023 9.35% Rural Electrification Corpn. Ltd. 2022 9.34% Rural Electrification Corpn. Ltd. 2024 9.95% Tata Motors Ltd. 2020 8.74% Mahindra Rural Housing Finance Ltd 2019 8.05% NTPC Ltd. 2020 8.5% Repco Home Finance Ltd 2019 8.05% Repco Home Finance Ltd 2019 8.05% Rural Electrification Corpn. Ltd. 2019 8.05% Repco Home Finance Ltd 2020 10.85% Rural Electrification Corpn. Ltd. 2019	1.45 1.42 1.41 1.41 1.40 1.40 1.39 1.38 1.38 1.37 1.37 1.37 1.37 1.37 1.37 1.37 1.37
9.25% Power Grid Corpn. Of India Ltd. 2027 9.61% Power Finance Corpn. Ltd. 2021 Tata Motors Finance Ltd. 2019 9.4% Rural Electrification Corpn. Ltd. 2021 9.25% Power Grid Corpn. Of India Ltd. 2021 8.85% Axis Bank Ltd. 2024 8.88% Export Import Bank Of India 2022 9.55% Hindalco Industries Ltd. 2022 8.85% Bajaj Finance Ltd. 2021 8.45% Housing Development Finance Corpn. Ltd. 2026 8.5% NHPC Ltd. 2021 9.32% Power Finance Corpn. Ltd. 2019 8.042% Bajaj Finance Ltd. 2021 7.4% Gruh Finance Ltd. 2021 7.4% Gruh Finance Ltd. 2020 7.6% Axis Bank Ltd. 2023 9.35% Rural Electrification Corpn. Ltd. 2022 9.34% Rural Electrification Corpn. Ltd. 2024 9.95% Food Corporation Of India 2022 9.95% Tata Motors Ltd. 2020 8.74% Mahindra Rural Housing Finance Ltd 2019 8.05% NTPC Ltd. 2026 8.5% Repco Home Finance Ltd 2019 8.05% Rural Electrification Corpn. Ltd. 2019 8.05% Rure Finance Ltd. 2020 10.85% Rural Electrification Corpn. Ltd. 2019 8.05% Repco Home Finance Ltd 2019 8.05% Rure Ltd. 2026 8.5% Repco Home Finance Ltd 2019 8.05% Rural Electrification Corpn. Ltd. 2018 9.35% Power Grid Corpn. 0f India Ltd. 2018	1.45 1.42 1.41 1.41 1.40 1.40 1.40 1.39 1.38 1.38 1.37 1.37 1.37 1.37 1.37 1.37 1.37 1.37
9.25% Power Grid Corpn. Of India Ltd. 2027 9.61% Power Finance Ltd. 2019 9.4% Rural Electrification Corpn. Ltd. 2021 9.25% Power Grid Corpn. Of India Ltd. 2021 8.85% Axis Bank Ltd. 2024 8.85% Export Import Bank Of India 2022 9.55% Hindalco Industries Ltd. 2022 8.85% Bajaj Finance Ltd. 2021 8.45% Housing Development Finance Corpn. Ltd. 2026 8.5% NHPC Ltd. 2021 9.32% Power Finance Corpn. Ltd. 2019 8.042% Bajaj Finance Ltd. 2021 7.4% Gruh Finance Corpn. Ltd. 2019 8.042% Bajaj Finance Ltd. 2020 7.6% Axis Bank Ltd. 2023 9.35% Rural Electrification Corpn. Ltd. 2024 9.95% Tata Motors Ltd. 2020 8.74% Mahindra Rural Housing Finance Ltd 2019 8.05% NTPC Ltd. 2026 8.5% Repco Home Finance Ltd 2019 8.05% Rural Electrification Corpn. Ltd. 2018 8.05% Rural Electrification Corpn. Ltd. 2019 8.05% Rural Electrification Corpn. Ltd. 2018 8.35% Power Grid Corpn. 0f India Ltd. 2018 9.35% Power Grid Corpn. 0f India Ltd. 2022 8.85% Power Grid Corpn. 0f India Ltd. 2022	1.45 1.42 1.41 1.41 1.40 1.40 1.39 1.38 1.38 1.37 1.37 1.37 1.37 1.37 1.37 1.37 1.37
9.25% Power Grid Corpn. Of India Ltd. 2027 9.61% Power Finance Ltd. 2011 Tata Motors Finance Ltd. 2019 9.4% Rural Electrification Corpn. Ltd. 2021 9.25% Power Grid Corpn. Of India Ltd. 2021 8.85% Axis Bank Ltd. 2024 8.88% Export Import Bank Of India 2022 9.55% Hindalco Industries Ltd. 2022 8.85% Bajaj Finance Ltd. 2021 8.45% Housing Development Finance Corpn. Ltd. 2026 8.5% NHPC Ltd. 2021 9.32% Power Finance Corpn. Ltd. 2019 8.042% Bajaj Finance Ltd. 2021 7.4% Gruh Finance Corpn. Ltd. 2019 8.042% Bajaj Finance Ltd. 2020 7.6% Axis Bank Ltd. 2023 9.35% Rural Electrification Corpn. Ltd. 2024 9.95% Tata Motors Ltd. 2020 8.74% Mahindra Rural Housing Finance Ltd 2019 8.05% NTPC Ltd. 2026 8.5% Repco Home Finance Ltd 2019 8.05% Rural Electrification Corpn. Ltd. 2019 8.05% NTPC Ltd. 2026 8.5% Repco Home Finance Ltd 2019 8.05% Rural Electrification Corpn. Ltd. 2018 9.35% Rural Electrification Corpn. Ltd. 2018 8.34% Axis Finance Ltd 2018 8.35% Rural Electrification Corpn. Ltd. 2018 9.35% Power Grid Corpn. 0f India Ltd. 2018 9.25% LIC Housing Finance Ltd. 2022 8.85% Power Grid Corpn. 0f India Ltd. 2022 8.72% Kotak Mahindra Bank Ltd. 2022	1.45 1.42 1.41 1.41 1.40 1.40 1.39 1.38 1.37 1.37 1.37 1.37 1.37 1.37 1.37 1.37
9.25% Power Grid Corpn. Of India Ltd. 2027 9.61% Power Finance Ltd. 2019 9.4% Rural Electrification Corpn. Ltd. 2021 9.25% Power Grid Corpn. Of India Ltd. 2021 8.85% Axis Bank Ltd. 2024 8.88% Export Import Bank Of India 2022 9.55% Hindalco Industries Ltd. 2022 8.85% Bajaj Finance Ltd. 2021 8.45% Housing Development Finance Corpn. Ltd. 2026 8.5% NHPC Ltd. 2021 9.32% Power Finance Corpn. Ltd. 2019 8.96% Power Finance Corpn. Ltd. 2019 8.042% Bajaj Finance Ltd. 2021 7.4% Gruh Finance Ltd. 2021 7.4% Gruh Finance Ltd. 2020 7.6% Axis Bank Ltd. 2023 9.35% Rural Electrification Corpn. Ltd. 2024 9.95% Food Corporation Of India 2022 9.95% NTPC Ltd. 2020 8.74% Mahindra Rural Housing Finance Ltd 2019 8.05% NPC Ltd. 2026 8.5% Repco Home Finance Ltd 2020 10.85% Rural Electrification Corpn. Ltd. 2019 8.05% NTPC Ltd. 2026 8.5% Repco Home Finance Ltd 2020 10.85% Rural Electrification Corpn. Ltd. 2018 9.35% Power Grid Corpn. Of India Ltd. 2022 8.85% Power Grid Corpn. Of India Ltd. 2022 8.85% Power Grid Corpn. Of India Ltd. 2022 8.48% LtC Housing Finance Ltd. 2022	1.45 1.42 1.41 1.41 1.40 1.40 1.39 1.38 1.38 1.37 1.37 1.37 1.37 1.37 1.37 1.37 1.37
9.25% Power Grid Corpn. Of India Ltd. 2027 9.61% Power Finance Ltd. 2011 Tata Motors Finance Ltd. 2019 9.4% Rural Electrification Corpn. Ltd. 2021 9.25% Power Grid Corpn. Of India Ltd. 2021 8.85% Axis Bank Ltd. 2024 8.88% Export Import Bank Of India 2022 9.55% Hindalco Industries Ltd. 2022 8.85% Bajaj Finance Ltd. 2021 8.45% Housing Development Finance Corpn. Ltd. 2026 8.5% NHPC Ltd. 2021 9.32% Power Finance Corpn. Ltd. 2019 8.042% Bajaj Finance Ltd. 2021 7.4% Gruh Finance Corpn. Ltd. 2019 8.042% Bajaj Finance Ltd. 2020 7.6% Axis Bank Ltd. 2023 9.35% Rural Electrification Corpn. Ltd. 2024 9.95% Tata Motors Ltd. 2020 8.74% Mahindra Rural Housing Finance Ltd 2019 8.05% NTPC Ltd. 2026 8.5% Repco Home Finance Ltd 2019 8.05% Rural Electrification Corpn. Ltd. 2019 8.05% NTPC Ltd. 2026 8.5% Repco Home Finance Ltd 2019 8.05% Rural Electrification Corpn. Ltd. 2018 9.35% Rural Electrification Corpn. Ltd. 2018 8.34% Axis Finance Ltd 2018 8.35% Rural Electrification Corpn. Ltd. 2018 9.35% Power Grid Corpn. 0f India Ltd. 2018 9.25% LIC Housing Finance Ltd. 2022 8.85% Power Grid Corpn. 0f India Ltd. 2022 8.72% Kotak Mahindra Bank Ltd. 2022	1.45 1.42 1.41 1.41 1.40 1.40 1.39 1.38 1.37 1.37 1.37 1.37 1.37 1.37 1.37 1.37
9.25% Power Grid Corpn. Of India Ltd. 2027 9.61% Power Finance Corpn. Ltd. 2021 Tata Motors Finance Ltd. 2019 9.4% Rural Electrification Corpn. Ltd. 2021 9.25% Power Grid Corpn. Of India Ltd. 2021 8.85% Axis Bank Ltd. 2024 8.88% Export Import Bank Of India 2022 9.55% Hindalco Industries Ltd. 2022 8.85% Bajaj Finance Ltd. 2021 8.45% Housing Development Finance Corpn. Ltd. 2026 8.5% NHPC Ltd. 2021 9.32% Power Finance Corpn. Ltd. 2019 8.042% Bajaj Finance Ltd. 2021 7.4% Gruh Finance Corpn. Ltd. 2019 8.042% Bajaj Finance Ltd. 2020 7.6% Axis Bank Ltd. 2023 9.35% Rural Electrification Corpn. Ltd. 2022 9.34% Rural Electrification Corpn. Ltd. 2022 9.34% Rural Electrification Corpn. Ltd. 2024 9.95% Food Corporation Of India 2022 9.95% Tata Motors Ltd. 2020 8.74% Mahindra Rural Housing Finance Ltd 2019 8.05% RuPc O Home Finance Ltd 2020 10.85% Rupc Home Finance Ltd 2019 8.05% Repco Home Finance Ltd 2019 8.05% Repco Home Finance Ltd 2019 8.05% Rupat Electrification Corpn. Ltd. 2018 9.35% Rupat Electrification Corpn. Ltd. 2018 9.35% Power Grid Corpn. Of India Ltd. 2018 9.35% Power Grid Corpn. Of India Ltd. 2022 8.72% Kotak Mahindra Bank Ltd. 2022 8.72% Kotak Mahindra Bank Ltd. 2022 8.72% Kotak Mahindra Bank Ltd. 2022 8.48% LIC Housing Finance Ltd. 2022 8.48% LIC Housing Finance Ltd. 2022	1.45 1.42 1.41 1.41 1.40 1.40 1.39 1.38 1.37 1.37 1.37 1.37 1.37 1.37 1.37 1.37
9.25% Power Grid Corpn. Of India Ltd. 2027 9.61% Power Finance Corpn. Ltd. 2021 Tata Motors Finance Ltd. 2019 9.4% Rural Electrification Corpn. Ltd. 2021 9.25% Power Grid Corpn. Of India Ltd. 2021 8.85% Axis Bank Ltd. 2024 8.88% Export Import Bank Of India 2022 9.55% Hindalco Industries Ltd. 2022 8.85% Bajaj Finance Ltd. 2021 8.45% Housing Development Finance Corpn. Ltd. 2026 8.5% NHPC Ltd. 2021 9.32% Power Finance Corpn. Ltd. 2019 8.042% Bajaj Finance Ltd. 2021 7.4% Gruh Finance Corpn. Ltd. 2019 8.042% Bajaj Finance Ltd. 2020 7.6% Axis Bank Ltd. 2023 9.35% Rural Electrification Corpn. Ltd. 2022 9.34% Rural Electrification Corpn. Ltd. 2024 9.95% Food Corporation Of India 2022 9.95% Tata Motors Ltd. 2020 8.74% Mahindra Rural Housing Finance Ltd 2019 8.05% Repco Home Finance Ltd 2018 9.35% Power Grid Corpn. Of India Ltd. 2018 8.84% Axis Finance Limited 2018 9.25% LIC Housing Finance Ltd. 2022 8.25% LIC Housing Finance Ltd. 2022 8.48% LIC Housing Finance Ltd. 2026 8.5% Cholamandalam Investment And Finance Co. Ltd. 2018	1.45 1.42 1.41 1.41 1.40 1.39 1.38 1.38 1.37 1.37 1.37 1.37 1.37 1.37 1.37 1.33 1.19 1.10 1.09 1.01 0.83 0.81 0.83 0.81 0.83 0.81 0.83 0.81 0.83 0.67 0.67 0.55 0.55 0.55 0.55

8.65% Rural Electrification Corpn. Ltd. 2020	0.44
8.7% Power Finance Corpn. Ltd. 2020	0.41
9.75% Tata Motors Ltd. 2020	0.28
8.3% Rural Electrification Corpn. Ltd. 2025 8.37% NABARD 2020	0.27
8.19% Indian Railway Finance Corpn. Ltd. 2019	0.27
8.71% Can Fin Homes Ltd. 2018	0.27
8.4% Power Grid Corpn. Of India Ltd. 2030	0.22
11% Power Finance Corpn. Ltd. 2018	0.16
Equity	10.02
HDFC Bank Ltd.	0.67
Housing Development Finance Corpn. Ltd.	0.58
Maruti Suzuki India Ltd.	0.53
Reliance Industries Ltd.	0.50
Infosys Ltd.	0.36
GAIL (India) Ltd. ITC Ltd.	0.32
ICICI Bank Ltd.	0.29
Yes Bank Ltd.	0.26
Kotak Mahindra Bank Ltd.	0.26
NBCC India Limited	0.26
IndusInd Bank Ltd.	0.25
Larsen & Toubro Ltd. UPL Limited	0.24
Sun Pharmaceutical Inds. Ltd.	0.23
Delta Corp Ltd.	0.23
Petronet LNG Ltd.	0.21
Escorts Limited	0.20
State Bank of India	0.19
Raymond Ltd.	0.19
Mahindra & Mahindra Ltd.	0.18
DCB Bank Limited Hindustan Petroleum Corpn. Ltd.	0.16
ICICI Prudential Life Insurance Company Limited	0.13
Future Retail Limited	0.14
Dixon Technologies (India) Ltd	0.14
Bajaj Finserv Ltd.	0.13
Chennai Petroleum Corporation Limited	0.13
Sun Tv Network Ltd. S.P. Apparels Limited	0.13
Container Corpn. Of India Ltd.	0.13
Gujarat State Petronet Ltd.	0.12
Indraprastha Gas Ltd.	0.12
Indian Oil Corpn. Ltd.	0.11
Dewan Housing Finance Corporation Limited	0.10
Zee Entertainment Enterprises Ltd. Dalmia Bharat Limited	0.10
Khadim India Limited	0.10
Bajaj Electricals Ltd.	0.09
Fortis Healthcare	0.09
Grasim Industries Ltd.	0.09
Persistent Systems Ltd.	0.09
Dr. Reddys Laboratories Ltd.	0.08
Ujjivan Financial Services Ltd Idea Cellular Ltd.	0.08
Aurobindo Pharma Ltd.	0.08
MOIL Ltd	0.07
Maharashtra Seamless Ltd.	0.07
Cadila Healthcare Ltd.	0.07
Steel Authority Of India Ltd.	0.06
HCL Technologies Ltd.	0.06
Gujarat State Fertilizers & Chemicals Ltd	0.06
Apollo Tyres Ltd. Majesco Limited	0.05
Siemens Ltd.	0.05
Sonata Software Ltd	0.05
Deepak Nitrite	0.05
India Cements Ltd.	0.04
Reliance Capital Ltd.	0.04
Aditya Birla Capital Limited 6% Zee Telefilms 2022	0.02
Reliance Home Finance Limited	0.01
Praxis Home Retail Limited	0.01
MMI, Deposits, CBLO & Others	3.96
Aditya Birla Sun Life Mutual Fund	

Figures in percentage (%)

Builder Fund	
Government Securities	32.0
8.28% Government of India 2027	6.02
7.59% Government of India 2026	5.35
6.97% Government of India 2026	4.85
8.17% Government of India 2044 7.88% Government of India 2030	3.70
8.32% Government of India 2030	2.91
8.79% Government of India 2021	1.68
7.95% Government of India 2032	1.55
8.3% Government of India 2040	1.31
8.08% Government of India 2022	0.91
7.8% Government of India 2021	0.10
Corporate Debt	45.1
9.25% Power Grid Corpn. Of India Ltd. 2027	3.08
8.65% Rural Electrification Corpn. Ltd. 2019	2.94
9.81% Power Finance Corpn. Ltd. 2018	2.88
8.5% Indian Railway Finance Corpn. Ltd. 2020	1.92
Tata Motors Finance Ltd. 2019	1.87
8.85% Axis Bank Ltd. 2024	1.86
8.5% NHPC Ltd. 2022	1.82
8.29% Mahanagar Telephone Nigam Ltd. 2024	1.82
8.65% India Infradebt Ltd 2020	1.81
8.12% Export Import Bank Of India 2031	1.80
8.042% Bajaj Finance Ltd. 2021	1.79
7.4% Gruh Finance Ltd. 2020 8.45% Housing Development Finance Corpn. Ltd. 2026	1.77
8.4% Larsen & Toubro Ltd. 2020	1.46
8.19% Indian Railway Finance Corpn. Ltd. 2019	1.44
8.9% Steel Authority Of India Ltd. 2019	1.41
8.5% Repco Home Finance Ltd 2019	1.07
9.39% Power Finance Corpn. Ltd. 2029	0.98
8.7% Power Finance Corpn. Ltd. 2020	0.94
9.35% Rural Electrification Corpn. Ltd. 2022	0.94
9.35% Power Grid Corpn. Of India Ltd. 2018	0.89
8.84% Axis Finance Limited 2018	0.89
10.85% Rural Electrification Corpn. Ltd. 2018	0.83
9.95% Tata Motors Ltd. 2020	0.73
8.72% Kotak Mahindra Bank Ltd. 2022	0.73
8.48% LIC Housing Finance Ltd. 2026	0.73
8.3% Rural Electrification Corpn. Ltd. 2025	0.72
8.74% Mahindra Rural Housing Finance Ltd 2019	0.72
8.64% Power Grid Corpn. Of India Ltd. 2018	0.71
9.39% Power Finance Corpn. Ltd. 2024	0.57
9.7% Power Finance Corpn. Ltd. 2018	0.54
9.61% Power Finance Corpn. Ltd. 2021	0.38
8.85% Power Grid Corpn. Of India Ltd. 2022	0.37
8.49% L&T Infra Debt Fund Limited 2025	0.37
9.75% Tata Motors Ltd. 2020	0.37
8.12% ONGC Mangalore Petrochemicals Limited 2019	0.36
11.95% Housing Development Finance Corpn. Ltd. 2018	0.11
9.74% Tata Sons Ltd. 2024	0.04
8.6% Steel Authority Of India Ltd. 2019	0.04
Equity	20.1
HDFC Bank Ltd.	1.26
Housing Development Finance Corpn. Ltd.	1.10
Maruti Suzuki India Ltd.	1.02
Reliance Industries Ltd.	0.94
ITC Ltd.	0.93
Infosys Ltd.	0.65
GAIL (India) Ltd.	0.62
Kotak Mahindra Bank Ltd.	0.62
ICICI Bank Ltd.	0.55
Yes Bank Ltd.	0.50
IndusInd Bank Ltd.	0.47
NBCC India Limited	0.47
Larsen & Toubro Ltd.	0.45
Mahindra & Mahindra Ltd.	0.44
Sun Pharmaceutical Inds. Ltd.	0.42
Delta Corp Ltd.	0.41
Idea Cellular Ltd.	0.40
Escorts Limited	0.38
	0.38

ITD Cementation India Limited	0.33
Petronet LNG Ltd.	0.31
UPL Limited	0.30
DCB Bank Limited	0.29
ICICI Prudential Life Insurance Company Limited	0.28
Dixon Technologies (India) Ltd	0.28
Hindustan Petroleum Corpn. Ltd.	0.27
Future Retail Limited	0.27
Bajaj Finserv Ltd.	0.25
Sun Tv Network Ltd.	0.25
Chennai Petroleum Corporation Limited	0.24
S.P. Apparels Limited	0.24
Container Corpn. Of India Ltd.	0.23
Gujarat State Petronet Ltd.	0.23
Indraprastha Gas Ltd.	0.22
Tata Motors Ltd.	0.22
Indian Oil Corpn. Ltd.	0.22
Zee Entertainment Enterprises Ltd.	0.20
Dewan Housing Finance Corporation Limited	0.20
Khadim India Limited	0.19
Dalmia Bharat Limited	0.18
Bharti Airtel Ltd.	0.18
Sonata Software Ltd	0.18
Fortis Healthcare	0.17
Bajaj Electricals Ltd.	0.17
Dr. Reddys Laboratories Ltd.	0.16
Aurobindo Pharma Ltd.	0.15
Grasim Industries Ltd.	0.15
Ujjivan Financial Services Ltd	0.15
MOIL Ltd	0.14
Maharashtra Seamless Ltd.	0.14
Cadila Healthcare Ltd.	0.13
Steel Authority Of India Ltd.	0.12
Gujarat State Fertilizers & Chemicals Ltd	0.11
Apollo Tyres Ltd.	0.11
Majesco Limited	0.10
Siemens Ltd.	0.09
Deepak Nitrite	0.09
India Cements Ltd.	0.08
Reliance Capital Ltd.	0.08
Vedanta Limited	0.04
6% Zee Telefilms 2022	0.04
Aditya Birla Capital Limited	0.03
Reliance Home Finance Limited	0.01
Praxis Home Retail Limited	0.00
MMI, Deposits, CBL0 & Others	2.72
Aditya Birla Sun Life Mutual Fund	0.26
Cash & Cash Equivalent	2.46

Balancer Fund

Government Securities	56.51
8.17% Government of India 2044	8.17
8.33% Government of India 2026	6.69
8.97% Government of India 2030	6.18
8.2% Government of India 2022	5.61
9.23% Government of India 2043	5.57
8.6% Government of India 2028	5.11
5.64% Government of India 2019	3.00
7.95% Government of India 2032	2.95
8.32% Government of India 2032	2.03
8.3% Government of India 2042	1.69
8.79% Government of India 2021	1.68
8.15% Government of India 2022	1.65
6.9% Government of India 2019	1.60
7% Government of India 2022	1.55
8.08% Government of India 2022	1.32
8.83% Government of India 2023	0.86
8.28% Government of India 2032	0.84
Corporate Debt	14.95
9% Export Import Bank Of India 2019	4.21
9.39% Power Finance Corpn. Ltd. 2019	3.28
9.47% Power Grid Corpn. Of India Ltd. 2022	2.54
9.35% Power Grid Corpn. Of India Ltd. 2021	1.68
8.9% Steel Authority Of India Ltd. 2019	1.59
10.85% Rural Electrification Corpn. Ltd. 2018	0.97
9.36% Power Finance Corpn. Ltd. 2021	0.67
Equity	24.95
HDFC Bank Ltd.	2.05

Reliance Industries Ltd.	1.82
Housing Development Finance Corpn. Ltd.	1.20
Larsen & Toubro Ltd. ITC Ltd.	0.83
ICICI Bank Ltd.	0.82
Infosys Ltd.	0.78
Maruti Suzuki India Ltd.	0.68
Tata Motors Ltd.	0.66
Persistent Systems Ltd.	0.63
Sun Pharmaceutical Inds. Ltd. State Bank of India	0.58
Bharti Airtel Ltd.	0.55
HCL Technologies Ltd.	0.54
Delta Corp Ltd.	0.51
Idea Cellular Ltd.	0.47
Kotak Mahindra Bank Ltd. Mahindra & Mahindra Ltd.	0.47
Bajaj Finance Ltd.	0.43
Deepak Nitrite	0.40
Kalpataru Power Transmission Ltd.	0.37
Muthoot Finance Ltd.	0.35
Sonata Software Ltd NBCC India Limited	0.35
ITD Cementation India Limited	0.35
Yes Bank Ltd.	0.34
GAIL (India) Ltd.	0.32
Future Retail Limited	0.32
Indian Oil Corpn. Ltd. Escorts Limited	0.32
Himatsingka Seide Limited	0.31
Britannia Industries Ltd.	0.29
DCB Bank Limited	0.27
ManpasanDBeverages Limited	0.27
KPIT Technologies Limited	0.26
Dabur India Ltd. Zee Entertainment Enterprises Ltd.	0.26
Future Lifestyle Fashions Limited	0.23
RBL Bank Limited	0.24
IndusInd Bank Ltd.	0.23
Khadim India Limited	0.23
Magma Fincorp Ltd. Prestige Estates Ltd	0.23
Aurobindo Pharma Ltd.	0.19
S.P. Apparels Limited	0.18
Ujjivan Financial Services Ltd	0.18
Hindustan Petroleum Corpn. Ltd.	0.18
Cyient Limited	0.17
Maharashtra Seamless Ltd. Petronet LNG Ltd.	0.17
Shriram Transport Finance Co. Ltd.	0.15
Bharat Electronics Ltd.	0.15
Ceat Ltd.	0.14
Berger Paints India Ltd.	0.14
Arvind Limited NTPC Ltd.	0.14
UPL Limited	0.14
JK Lakshmi Cement Ltd.	0.13
Navkar Corporation Limited	0.13
Majesco Limited	0.12
L&T Finance Holdings Ltd	0.12
ICICI Prudential Life Insurance Company Limited Gujjarat Alkalies And Chemicals Ltd	0.12
Dr. Reddys Laboratories Ltd.	0.12
6% Zee Telefilms 2022	0.03
Praxis Home Retail Limited	0.00
MMI, Deposits, CBLO & Others	3.59
Aditya Birla Sun Life Mutual Fund	1.23
UTI Mutual Fund	0.66
Cash & Cash Equivalent	1.70
Enhancer Fund	
Government Securities	26.94
9.23% Government of India 20/3	2.20

Government Securities	26.94
9.23% Government of India 2043	3.28
8.6% Government of India 2028	2.91
8.83% Government of India 2023	1.86
9.2% Government of India 2030	1.53
8.17% Government of India 2044	1.47
6.97% Government of India 2026	1.33
7.88% Government of India 2030	1.27
7.95% Government of India 2032	1.24

6.79% Government of India 2029 1.12 8.26% Government of India 2027 0.98 0.94 8.13% Government of India 2045 8.33% Government of India 2026 0.72 8.28% Government of India 2032 0.71 8.24% Government of India 2027 0.65 8.28% Government of India 2027 0.62 7.06% Government of India 2046 0.61 8.15% Government of India 2022 0.53 0.52 8.3% Government of India 2042 8.33% Government of India 2036 0.47 8.2% Government of India 2025 0.38 8.22% State Government Of Punjab 2026 0.37 7.59% Government of India 2026 0.37 8.08% Government of India 2022 0.36 8.2% Government of India 2022 0.31 8.32% Government of India 2032 0.25 8.4% Government of India 2024 0.23 0.20 8.79% Government of India 2021 8.35% Government of India 2022 0.19 7.8% Government of India 2020 0.16 0.14 7% Government of India 2022 8.83% Government of India 2041 0.13 8.24% Government of India 2033 0.12 9.63% State Government Of Maharashtra 2024 0.12 8.2% Government of India 2023 0.12 7.94% Government of India 2021 0.09 10.45% Government of India 2018 0.07 8.19% Government of India 2020 0.07 10.18% Government of India 2026 0.06 9.15% Government of India 2024 0.06 8.13% Government of India 2022 0.05 6.05% Government of India 2019 0.05 7.8% Government of India 2021 0.05 6.25% Government of India 2018 0.04 8.3% Government of India 2023 0.04 8.24% Government of India 2018 0.03 8.3% Government of India 2040 0.03 0.03 6.13% Government of India 2028 8.03% Government of India 2024 0.03 8.97% Government of India 2030 0.02 5.64% Government of India 2019 0.02 7.5% Government of India 2034 0.01 8.2% Government of India 2024 0.01 8.15% Government of India 2022 0.01 7.59% Government of India 2029 0.01 10.7% Government of India 2020 0.00

Corporate Debt	32.82
2% Tata Steel Ltd. 2022	1.04
10.75% Reliance Industries Ltd. 2018	0.82
9.05% State Bank of India 2020	0.71
7.23% Power Finance Corpn. Ltd. 2027	0.56
9.1% State Bank Of Mysore 2019	0.45
8.55% Indian Railway Finance Corpn. Ltd. 2019	0.44
7.5% Apollo Tyres Ltd. 2023	0.43
10.85% Punjab National Bank 2023	0.40
9.02% Rural Electrification Corpn. Ltd. 2022	0.38
9.15% Larsen & Toubro Ltd. 2020	0.38
8.95% Larsen & Toubro Ltd. 2020	0.38
8.27% Rural Electrification Corpn. Ltd. 2025	0.37
8.525% LIC Housing Finance Ltd. 2020	0.37
9.02% Tata Motors Ltd. 2021	0.37
8.03% Power Finance Corpn. Ltd. 2026	0.37
8.15% Tata Steel Ltd. 2026	0.35
7.3% Power Grid Corpn. Of India Ltd. 2027	0.35
9.35% Rural Electrification Corpn. Ltd. 2022	0.33
8.63% L&T Infra Debt Fund Limited 2026	0.30
8.57% Rural Electrification Corpn. Ltd. 2024	0.30
9.75% Tata Motors Ltd. 2020	0.30
8.7% Power Finance Corpn. Ltd. 2020	0.30
8.36% Power Finance Corpn. Ltd. 2020	0.30
9.9% Housing Development Finance Corpn. Ltd. 2018	0.30
8.37% NABARD 2020	0.30
8.39% Housing Development Finance Corpn. Ltd. 2019	0.29
7.95% LIC Housing Finance Ltd. 2022	0.29
10.7% Indian Railway Finance Corpn. Ltd. 2023	0.29
8.3% Steel Authority Of India Ltd. 2020	0.29
7.6% Tata Sons Ltd. 2021	0.29

7.6% Axis Bank Ltd. 2023	0.29
7.75% LIC Housing Finance Ltd. 2027	0.29
11.95% Housing Development Finance Corpn. Ltd. 2018	0.28
9.55% Hindalco Industries Ltd. 2022	0.27
9% Export Import Bank Of India 2019	0.27
9.15% Larsen & Toubro Ltd. 2019	0.26
8.5% Indian Railway Finance Corpn. Ltd. 2020	0.25
9.15% State Bank Of Patiala 2020	0.24
9.25% LIC Housing Finance Ltd. 2023	0.24
9.3% Housing Development Finance Corpn. Ltd. 2021	0.23
8.97% Tata Sons Ltd. 2020	0.23
8.48% Power Finance Corpn. Ltd. 2024 8.78% Power Finance Corpn. Ltd. 2020	0.23
8.65% India Infradebt Ltd 2020	0.23
8.44% Can Fin Homes Ltd. 2018	0.22
7.6% ICICI Bank Ltd. 2023	0.22
8.8% Power Grid Corpn. Of India Ltd. 2019	0.21
8.58% Housing Development Finance Corpn. Ltd. 2018	0.20
9.15% ICICI Bank Ltd. 2022	0.18
8.71% Can Fin Homes Ltd. 2018	0.18
9.1% State Bank of India 2019	0.18
8.72% Kotak Mahindra Bank Ltd. 2022	0.18
9.7% Tata Sons Ltd. 2022	0.18
8.93% Power Grid Corpn. Of India Ltd. 2025	0.18
8.5% Repco Home Finance Ltd 2019 9.18% Tata Sons Ltd. 2020	0.18
9.9% Tata Sons Ltd. 2024 8.7% Power Finance Corpn. Ltd. 2020	0.16
9.6% LIC Housing Finance Ltd. 2021	0.15
9.35% Power Grid Corpn. Of India Ltd. 2021	0.15
8.82% Rural Electrification Corpn. Ltd. 2023	0.15
8.83% Export Import Bank Of India 2023	0.15
9.6% Hindalco Industries Ltd. 2022	0.15
8.5% NHPC Ltd. 2029	0.15
8.5% NHPC Ltd. 2028	0.15
9.9% Tata Motors Ltd. 2020	0.15
9.05% State Bank Of Hyderabad 2020	0.15
8.29% Mahanagar Telephone Nigam Ltd. 2024	0.15
9.2% L&T Housing Finance 2020	0.15
8.75% Aditya Birla Finance Ltd. 2021	0.15
8.32% Power Grid Corpn. Of India Ltd. 2025 8.78% NTPC Ltd. 2020	0.15
8.14% Nuclear Power Corpn. Of India Ltd. 2026	0.15
8.3% Rural Electrification Corpn. Ltd. 2025	0.15
8.23% Rural Electrification Corpn. Ltd. 2025	0.15
8.3% GAIL (India) Ltd. 2023	0.15
8.32% Power Grid Corpn. Of India Ltd. 2020	0.15
8.2% Power Grid Corpn. Of India Ltd. 2020	0.15
9.28% Export Import Bank Of India 2018	0.15
9.4% Blue Dart Express Limited 2018	0.15
10.7% HDFC Bank Ltd. 2018	0.15
8.9% Sundaram Finance Ltd. 2018	0.15
8.96% Hero Fincorp Ltd 2018	0.15
7.86% LIC Housing Finance Ltd. 2027 9.95% Tata Motors Ltd. 2020	0.15
8.07% Energy Efficiency Services Limited 2021	0.13
9.23% LIC Housing Finance Ltd. 2022	0.14
7.54% Indian Railway Finance Corpn. Ltd. 2027	0.14
9.7% Power Finance Corpn. Ltd. 2018	0.14
7.2% Power Grid Corpn. Of India Ltd. 2027	0.14
9.85% State Bank Of Bikaner And Jaipur 2018	0.13
9% Punjab National Bank 2019	0.13
9.44% Power Finance Corpn. Ltd. 2021	0.13
9.75% Rural Electrification Corpn. Ltd. 2021	0.12
9.45% LIC Housing Finance Ltd. 2022 8.84% Power Grid Corp. Of India Ltd. 2019	0.12
8.84%Power Grid Corpn. Of India Ltd. 20198.14%Nuclear Power Corpn. Of India Ltd. 2027	0.12
8.13% Power Grid Corpn. Of India Ltd. 2027	0.11
8.13% Power Grid Corpn. Of India Ltd. 2023	0.11
8.13% Power Grid Corpn. Of India Ltd. 2026	0.11
8.13% Power Grid Corpn. Of India Ltd. 2025	0.11
8.85% Axis Bank Ltd. 2024	0.11
NABARD 2018	0.11
10.85% Power Finance Corpn. Ltd. 2018	0.10
9.75% LIC Housing Finance Ltd. 2018	0.10
9.35% State Bank Of Hyderabad 2023	0.10
9.39% Power Finance Corpn. Ltd. 2029	0.10
8.46% Housing Development Finance Corpn. Ltd. 2026	0.09
10.85% Rural Electrification Corpn. Ltd. 2018	0.09

8.6% Power Finance Corpn. Ltd. 2019 0.08 9.25% Power Grid Corpn. Of India Ltd. 2027 0.08 9.34% Housing Development Finance Corpn. Ltd. 2024 0.08 9.7% Power Finance Corpn. Ltd. 2021 0.08 9.7% Power Finance Corpn. Ltd. 2021 0.08 9.3% Power Finance Corpn. Ltd. 2021 0.08 9.3% Power Finance Corpn. Ltd. 2022 0.08 9.3% Power Grid Corpn. Of India Ltd. 2022 0.08 8.4% NHPC Ltd. 2023 0.08 8.4% NHPC Ltd. 2023 0.08 8.4% NHPC Ltd. 2027 0.08 8.54% NHPC Ltd. 2026 0.08 8.54% NHPC Ltd. 2026 0.08 8.54% NHPC Ltd. 2025 0.08 8.54% NHPC Ltd. 2025 0.08 8.54% NHPC Ltd. 2021 0.08 8.54% NHPC Ltd. 2021 0.08 8.54% NHPC Ltd. 2021 0.08 8.54% NHPC Ltd. 2022 0.08 8.54% NHPC Ltd. 2021 0.07 8.54% NHPC Ltd. 2021 0.07
9.25% Power Grid Corpn. Of India Ltd. 2027 0.08 9.34% Housing Development Finance Corpn. Ltd. 2024 0.08 9.71% Tata Sons Ltd. 2022 0.08 9.7% Tata Sons Ltd. 2022 0.08 9.3% Power Finance Corpn. Ltd. 2021 0.08 9.3% Power Grid Corpn. Of India Ltd. 2022 0.08 9.3% Power Grid Corpn. Of India Ltd. 2022 0.08 8.54% NHPC Ltd. 2023 0.08 8.54% NHPC Ltd. 2023 0.08 8.54% NHPC Ltd. 2027 0.08 9.18% Power Grid Corpn. Of India Ltd. 2021 0.08 8.54% NHPC Ltd. 2027 0.08 8.54% Nuclear Power Corpn. Idt. 2021 0.08 8.54% Nuclear Power Corpn. Of India Ltd. 2023 0.08 8.54% NHPC Ltd. 2025 0.08 8.54% NHPC Ltd. 2025 0.08 8.54% NHPC Ltd. 2021 0.08 8.54% NHPC Ltd. 2023
9.34% Housing Development Finance Corpn. Ltd. 2024 0.08 9.71% Tata Sons Ltd. 2022 0.08 9.67% Tata Sons Ltd. 2022 0.08 9.7% Power Finance Corpn. Ltd. 2021 0.08 9.3% Power Grid Corpn. Of India Ltd. 2022 0.08 9.3% Power Grid Corpn. Of India Ltd. 2022 0.08 9.15% Axis Bank Ltd. 2022 0.08 8.54% NHPC Ltd. 2023 0.08 8.54% NHPC Ltd. 2023 0.08 8.54% NHPC Ltd. 2027 0.08 9.55% Hindalco Industries Ltd. 2021 0.08 8.54% NHPC Ltd. 2027 0.08 8.54% NHPC Ltd. 2026 0.08 8.54% Nuclear Power Corpn. Of India Ltd. 2026 0.08 8.54% Nuclear Power Corpn. Of India Ltd. 2023 0.08 8.54% NHPC Ltd. 2025 0.08 8.54% NHPC Ltd. 2026 0.08 8.54% NHPC Ltd. 2023 0.08 8.54% NHPC Ltd. 2024 0.08 8.54% NHPC Ltd. 2020 0
9.71% Tata Sons Ltd. 2022 0.08 9.67% Tata Sons Ltd. 2022 0.08 9.7% Power Finance Corpn. Ltd. 2021 0.08 9.3% Power Finance Corpn. Of India Ltd. 2022 0.08 9.15% Axis Bank Ltd. 2022 0.08 9.15% Axis Bank Ltd. 2023 0.08 8.54% NHPC Ltd. 2023 0.08 8.54% NHPC Ltd. 2023 0.08 8.8% Power Grid Corpn. Of India Ltd. 2023 0.08 9.18% Power Finance Corpn. Ltd. 2021 0.08 8.54% NHPC Ltd. 2027 0.08 9.55% Hindatoo Industries Ltd. 2022 0.08 8.54% Nuclear Power Corpn. Of India Ltd. 2026 0.08 8.54% Nuclear Power Corpn. Of India Ltd. 2023 0.08 8.54% NHPC Ltd. 2025 0.08 8.54% NHPC Ltd. 2025 0.08 8.54% NHPC Ltd. 2021 0.08 8.54% NHPC Ltd. 2023 0.08 8.54% NHPC Ltd. 2021 0.08 8.54% NHPC Ltd. 2023 0.08 8.54% NHPC Ltd. 2023 0.08 8.54% NHPC Ltd. 2023 0.08 8.54% NHPC Ltd. 2024 0.07 8.54% NHPC Ltd. 2024 0.07 8.54% NHPC Ltd. 2024 0.07
9.71% Tata Sons Ltd. 2022 0.08 9.67% Tata Sons Ltd. 2022 0.08 9.7% Power Finance Corpn. Ltd. 2021 0.08 9.3% Power Finance Corpn. Of India Ltd. 2022 0.08 9.15% Axis Bank Ltd. 2022 0.08 9.15% Axis Bank Ltd. 2023 0.08 8.54% NHPC Ltd. 2023 0.08 8.54% NHPC Ltd. 2023 0.08 8.8% Power Grid Corpn. Of India Ltd. 2023 0.08 9.18% Power Finance Corpn. Ltd. 2021 0.08 8.54% NHPC Ltd. 2027 0.08 9.55% Hindatoo Industries Ltd. 2022 0.08 8.54% Nuclear Power Corpn. Of India Ltd. 2026 0.08 8.54% Nuclear Power Corpn. Of India Ltd. 2023 0.08 8.54% NHPC Ltd. 2025 0.08 8.54% NHPC Ltd. 2025 0.08 8.54% NHPC Ltd. 2021 0.08 8.54% NHPC Ltd. 2023 0.08 8.54% NHPC Ltd. 2021 0.08 8.54% NHPC Ltd. 2023 0.08 8.54% NHPC Ltd. 2023 0.08 8.54% NHPC Ltd. 2023 0.08 8.54% NHPC Ltd. 2024 0.07 8.54% NHPC Ltd. 2024 0.07 8.54% NHPC Ltd. 2024 0.07
9.67% Tata Sons Ltd. 2022 0.08 9.7% Power Finance Corpn. Ltd. 2021 0.08 8.12% Export Import Bank Of India 2031 0.08 9.3% Power Grid Corpn. Of India Ltd. 2022 0.08 9.15% Axis Bank Ltd. 2022 0.08 8.54% NHPC Ltd. 2023 0.08 8.54% NHPC Ltd. 2023 0.08 8.54% NHPC Ltd. 2023 0.08 8.54% NHPC Ltd. 2027 0.08 9.18% Power Grid Corpn. Of India Ltd. 2021 0.08 8.54% Nuclear Power Corpn. Of India Ltd. 2026 0.08 8.54% Nuclear Power Corpn. Of India Ltd. 2026 0.08 8.54% Nuclear Power Corpn. Of India Ltd. 2023 0.08 8.54% Nuclear Power Corpn. Of India Ltd. 2023 0.08 8.54% NHPC Ltd. 2025 0.08 8.54% NHPC Ltd. 2026 0.08 8.54% NHPC Ltd. 2021 0.08 8.54% NHPC Ltd. 2023 0.08 8.54% NHPC Ltd. 2024 0.08 8.54% NHPC Ltd. 2022 0.08 8.54% NHPC Ltd. 2024 0.07 8.54% NHPC Ltd. 2024 0.07 8.54% NHPC Ltd. 2020 0.07 8.54% NHPC Ltd. 2020
9.7% Power Finance Corpn. Ltd. 2021 0.08 8.12% Export Import Bank Of India 2031 0.08 9.3% Power Grid Corpn. Of India Ltd. 2022 0.08 9.15% Axis Bank Ltd. 2022 0.08 8.54% NHPC Ltd. 2023 0.08 8.54% NHPC Ltd. 2023 0.08 8.54% NHPC Ltd. 2023 0.08 8.54% NHPC Ltd. 2027 0.08 9.55% Hindalco Industries Ltd. 2021 0.08 8.54% NHPC Ltd. 2027 0.08 9.55% Hindako Industries Ltd. 2022 0.08 8.54% NHPC Ltd. 2026 0.08 8.54% Nuclear Power Corpn. Of India Ltd. 2026 0.08 8.54% NHPC Ltd. 2025 0.08 8.54% NHPC Ltd. 2025 0.08 8.54% NHPC Ltd. 2026 0.08 8.54% NHPC Ltd. 2026 0.08 8.54% NHPC Ltd. 2021 0.08 8.54% NHPC Ltd. 2023 0.08 8.54% NHPC Ltd. 2024 0.08 8.54% NHPC Ltd. 2022 0.08 8.54% NHPC Ltd. 2024 0.08 8.54% NHPC Ltd. 2020 0.07 8.54% NHPC Ltd. 2020 0.07 8.54% NHPC Ltd
9.7% Power Finance Corpn. Ltd. 2021 0.08 8.12% Export Import Bank Of India 2031 0.08 9.3% Power Grid Corpn. Of India Ltd. 2022 0.08 9.15% Axis Bank Ltd. 2022 0.08 8.54% NHPC Ltd. 2023 0.08 8.54% NHPC Ltd. 2023 0.08 8.54% NHPC Ltd. 2023 0.08 8.54% NHPC Ltd. 2027 0.08 9.55% Hindalco Industries Ltd. 2021 0.08 8.54% NHPC Ltd. 2027 0.08 9.55% Hindako Industries Ltd. 2022 0.08 8.54% NHPC Ltd. 2026 0.08 8.54% Nuclear Power Corpn. Of India Ltd. 2026 0.08 8.54% NHPC Ltd. 2025 0.08 8.54% NHPC Ltd. 2025 0.08 8.54% NHPC Ltd. 2026 0.08 8.54% NHPC Ltd. 2026 0.08 8.54% NHPC Ltd. 2021 0.08 8.54% NHPC Ltd. 2023 0.08 8.54% NHPC Ltd. 2024 0.08 8.54% NHPC Ltd. 2022 0.08 8.54% NHPC Ltd. 2024 0.08 8.54% NHPC Ltd. 2020 0.07 8.54% NHPC Ltd. 2020 0.07 8.54% NHPC Ltd
8.12% Export Import Bank Of India 2031 0.08 9.3% Power Grid Corpn. Of India Ltd. 2022 0.08 9.15% Axis Bank Ltd. 2023 0.08 8.54% NHPC Ltd. 2023 0.08 8.54% NHPC Ltd. 2023 0.08 8.54% NHPC Ltd. 2023 0.08 9.18% Power Grid Corpn. Of India Ltd. 2023 0.08 9.18% Power Finance Corpn. Ltd. 2021 0.08 8.54% NHPC Ltd. 2027 0.08 8.54% NHPC Ltd. 2027 0.08 8.54% NHPC Ltd. 2026 0.08 8.54% NHPC Ltd. 2026 0.08 8.54% NHPC Ltd. 2025 0.08 8.54% NHPC Ltd. 2025 0.08 8.54% NHPC Ltd. 2021 0.08 8.54% NHPC Ltd. 2021 0.08 8.54% NHPC Ltd. 2023 0.08 8.54% NHPC Ltd. 2024 0.08 8.54% NHPC Ltd. 2023 0.08 8.54% NHPC Ltd. 2024 0.07 8.54% NHPC Ltd. 2024 0.07 8.54% NHPC Ltd. 2025 0.07
9.3% Power Grid Corpn. Of India Ltd. 2022 0.08 9.15% Axis Bank Ltd. 2022 0.08 8.54% NHPC Ltd. 2023 0.08 8.55% NHPC Ltd. 2023 0.08 8.85% NHPC Ltd. 2023 0.08 8.54% NHPC Ltd. 2023 0.08 9.18% Power Grid Corpn. Of India Ltd. 2021 0.08 9.55% Hindalco Industries Ltd. 2021 0.08 8.54% NHPC Ltd. 2027 0.08 8.54% Nuclear Power Corpn. Of India Ltd. 2026 0.08 8.54% Nuclear Power Corpn. Of India Ltd. 2023 0.08 8.54% NHPC Ltd. 2025 0.08 8.54% NHPC Ltd. 2025 0.08 8.54% NHPC Ltd. 2026 0.08 8.54% NHPC Ltd. 2023 0.08 8.54% NHPC Ltd. 2024 0.08 8.49% NHPC Ltd. 2024 0.07 8.54% NHPC Ltd. 2024 0.08 8.49% NHPC Ltd. 2024 0.07 8.54% NHPC Ltd. 2024 0.07 8.54% NHPC Ltd
9.3% Power Grid Corpn. Of India Ltd. 2022 0.08 9.15% Axis Bank Ltd. 2022 0.08 8.54% NHPC Ltd. 2023 0.08 8.55% NHPC Ltd. 2023 0.08 8.85% NHPC Ltd. 2023 0.08 8.54% NHPC Ltd. 2023 0.08 9.18% Power Grid Corpn. Of India Ltd. 2021 0.08 9.55% Hindalco Industries Ltd. 2021 0.08 8.54% NHPC Ltd. 2027 0.08 8.54% Nuclear Power Corpn. Of India Ltd. 2026 0.08 8.54% Nuclear Power Corpn. Of India Ltd. 2023 0.08 8.54% NHPC Ltd. 2025 0.08 8.54% NHPC Ltd. 2025 0.08 8.54% NHPC Ltd. 2026 0.08 8.54% NHPC Ltd. 2023 0.08 8.54% NHPC Ltd. 2024 0.08 8.49% NHPC Ltd. 2024 0.07 8.54% NHPC Ltd. 2024 0.08 8.49% NHPC Ltd. 2024 0.07 8.54% NHPC Ltd. 2024 0.07 8.54% NHPC Ltd
9.15% Axis Bank Ltd. 2022 0.08 8.54% NHPC Ltd. 2023 0.08 8.55% NHPC Ltd. 2023 0.08 8.54% NHPC Ltd. 2023 0.08 9.18% Power Grid Corpn. Of India Ltd. 2023 0.08 9.18% Power Finance Corpn. Ltd. 2021 0.08 8.54% NHPC Ltd. 2027 0.08 8.54% Nuclear Power Corpn. Of India Ltd. 2026 0.08 8.54% Nuclear Power Corpn. Of India Ltd. 2026 0.08 8.54% Nuclear Power Corpn. Of India Ltd. 2023 0.08 8.54% Nuclear Power Corpn. Of India Ltd. 2023 0.08 8.54% NHPC Ltd. 2025 0.08 8.54% NHPC Ltd. 2026 0.08 8.54% NHPC Ltd. 2021 0.08 8.54% NHPC Ltd. 2023 0.08 8.54% NHPC Ltd. 2024 0.08 8.49% NHPC Ltd. 2021 0.07 8.49% NHPC Ltd. 2021 0.07 <
8.54% NHPC Ltd. 2029 0.08 8.85% NHPC Ltd. 2023 0.08 8.54% NHPC Ltd. 2028 0.08 8.8% Power Grid Corpn. Of India Ltd. 2023 0.08 9.18% Power Grid Corpn. Of India Ltd. 2021 0.08 8.54% NHPC Ltd. 2027 0.08 8.4% Nuclear Power Corpn. Of India Ltd. 2026 0.08 8.54% NHPC Ltd. 2026 0.08 8.54% Nuclear Power Corpn. Of India Ltd. 2023 0.08 8.54% NHPC Ltd. 2025 0.08 8.54% NHPC Ltd. 2021 0.08 8.54% NHPC Ltd. 2023 0.08 8.54% NHPC Ltd. 2023 0.08 8.54% NHPC Ltd. 2024 0.08 8.54% NHPC Ltd. 2024 0.08 8.54% NHPC Ltd. 2021 0.08 8.49% NHPC Ltd. 2024 0.08 8.49% NHPC Ltd. 2020 0.07 8.54% NHPC Ltd. 2020 0.07 8.54% NHPC Ltd. 2020 0.07 8.54%
8.54% NHPC Ltd. 2029 0.08 8.85% NHPC Ltd. 2023 0.08 8.54% NHPC Ltd. 2028 0.08 8.8% Power Grid Corpn. Of India Ltd. 2023 0.08 9.18% Power Grid Corpn. Of India Ltd. 2021 0.08 8.54% NHPC Ltd. 2027 0.08 8.4% Nuclear Power Corpn. Of India Ltd. 2026 0.08 8.54% NHPC Ltd. 2026 0.08 8.54% Nuclear Power Corpn. Of India Ltd. 2023 0.08 8.54% NHPC Ltd. 2025 0.08 8.54% NHPC Ltd. 2021 0.08 8.54% NHPC Ltd. 2023 0.08 8.54% NHPC Ltd. 2023 0.08 8.54% NHPC Ltd. 2024 0.08 8.54% NHPC Ltd. 2024 0.08 8.54% NHPC Ltd. 2021 0.08 8.49% NHPC Ltd. 2024 0.08 8.49% NHPC Ltd. 2020 0.07 8.54% NHPC Ltd. 2020 0.07 8.54% NHPC Ltd. 2020 0.07 8.54%
8.85% NHPC Ltd. 2023 0.08 8.84% NHPC Ltd. 2028 0.08 8.86 Power Grid Corpn. Of India Ltd. 2023 0.08 9.18% Power Finance Corpn. Ltd. 2021 0.08 9.55% Hindalco Industries Ltd. 2022 0.08 8.4% Nuclear Power Corpn. Of India Ltd. 2026 0.08 8.54% NHPC Ltd. 2026 0.08 8.54% NHPC Ltd. 2026 0.08 8.54% NHPC Ltd. 2025 0.08 8.54% NHPC Ltd. 2025 0.08 8.54% NHPC Ltd. 2025 0.08 8.54% NHPC Ltd. 2021 0.08 8.54% NHPC Ltd. 2023 0.08 8.54% NHPC Ltd. 2024 0.08 8.54% NHPC Ltd. 2024 0.08 8.54% NHPC Ltd. 2024 0.08 8.54% NHPC Ltd. 2021 0.07 8.54% NHPC Ltd. 2021 0.07 8.54% NHPC Ltd. 2021 0.07 8.54% NHPC Ltd. 2020 0.07
8.85% NHPC Ltd. 2023 0.08 8.84% NHPC Ltd. 2028 0.08 8.86 Power Grid Corpn. Of India Ltd. 2023 0.08 9.18% Power Finance Corpn. Ltd. 2021 0.08 9.55% Hindalco Industries Ltd. 2022 0.08 8.4% Nuclear Power Corpn. Of India Ltd. 2026 0.08 8.54% NHPC Ltd. 2026 0.08 8.54% NHPC Ltd. 2026 0.08 8.54% NHPC Ltd. 2025 0.08 8.54% NHPC Ltd. 2025 0.08 8.54% NHPC Ltd. 2025 0.08 8.54% NHPC Ltd. 2021 0.08 8.54% NHPC Ltd. 2023 0.08 8.54% NHPC Ltd. 2024 0.08 8.54% NHPC Ltd. 2024 0.08 8.54% NHPC Ltd. 2024 0.08 8.54% NHPC Ltd. 2021 0.07 8.54% NHPC Ltd. 2021 0.07 8.54% NHPC Ltd. 2021 0.07 8.54% NHPC Ltd. 2020 0.07
8.54% NHPC Ltd. 2028 0.08 8.8% Power Grid Corpn. Of India Ltd. 2023 0.08 9.18% Power Grid Corpn. Of India Ltd. 2021 0.08 8.54% NHPC Ltd. 2027 0.08 8.54% NHPC Ltd. 2027 0.08 8.54% NHPC Ltd. 2026 0.08 8.54% NHPC Ltd. 2026 0.08 8.54% NHPC Ltd. 2026 0.08 8.54% NHPC Ltd. 2025 0.08 8.54% NHPC Ltd. 2025 0.08 8.54% NHPC Ltd. 2025 0.08 8.54% NHPC Ltd. 2021 0.08 8.54% NHPC Ltd. 2021 0.08 8.54% NHPC Ltd. 2021 0.08 8.54% NHPC Ltd. 2023 0.08 8.54% NHPC Ltd. 2023 0.08 8.54% NHPC Ltd. 2023 0.08 8.49% NHPC Ltd. 2024 0.08 8.49% NHPC Ltd. 2021 0.07 8.54% NHPC Ltd. 2021 0.07 8.54% NHPC Ltd. 2021 0.07 8.54% NHPC Ltd. 2020 0.07 8.54% NHPC Ltd. 2020 0.07 8.54% NHPC Ltd. 2021 0.07 8.54% NHPC Ltd. 2020 0.07 8.54%
8.8% Power Grid Corpn. Of India Ltd. 2023 0.08 9.18% Power Finance Corpn. Ltd. 2021 0.08 8.54% NHPC Ltd. 2027 0.08 9.55% Hindalco Industries Ltd. 2022 0.08 8.4% Nuclear Power Corpn. Of India Ltd. 2026 0.08 8.54% Nuclear Power Corpn. Of India Ltd. 2023 0.08 8.54% NHPC Ltd. 2025 0.08 8.54% NHPC Ltd. 2025 0.08 8.54% NHPC Ltd. 2025 0.08 8.54% NHPC Ltd. 2021 0.08 8.54% NHPC Ltd. 2023 0.08 8.54% NHPC Ltd. 2024 0.08 8.54% NHPC Ltd. 2022 0.08 8.49% NHPC Ltd. 2021 0.07 8.54% NHPC Ltd. 2020
8.8% Power Grid Corpn. Of India Ltd. 2023 0.08 9.18% Power Finance Corpn. Ltd. 2021 0.08 8.54% NHPC Ltd. 2027 0.08 9.55% Hindalco Industries Ltd. 2022 0.08 8.4% Nuclear Power Corpn. Of India Ltd. 2026 0.08 8.54% Nuclear Power Corpn. Of India Ltd. 2023 0.08 8.54% NHPC Ltd. 2025 0.08 8.54% NHPC Ltd. 2025 0.08 8.54% NHPC Ltd. 2025 0.08 8.54% NHPC Ltd. 2021 0.08 8.54% NHPC Ltd. 2023 0.08 8.54% NHPC Ltd. 2024 0.08 8.54% NHPC Ltd. 2022 0.08 8.49% NHPC Ltd. 2021 0.07 8.54% NHPC Ltd. 2020
9.18% Power Finance Corpn. Ltd. 2021 0.08 8.54% NHPC Ltd. 2027 0.08 9.55% Hindalco Industries Ltd. 2022 0.08 8.6% Power Finance Corpn. Of India Ltd. 2026 0.08 8.6% Power Finance Corpn. Itd. 2024 0.08 8.54% Nuclear Power Corpn. Of India Ltd. 2023 0.08 8.54% NHPC Ltd. 2025 0.08 8.54% NHPC Ltd. 2025 0.08 8.54% NHPC Ltd. 2021 0.08 8.54% NHPC Ltd. 2023 0.08 8.54% NHPC Ltd. 2024 0.08 8.49% NHPC Ltd. 2024 0.08 8.49% NHPC Ltd. 2024 0.08 8.49% NHPC Ltd. 2024 0.07 8.54% NHPC Ltd. 2021 0.07 8.54% NHPC Ltd. 2021 0.07 8.54% NHPC Ltd. 2024 0.07 8.54% NHPC Ltd. 2024 0.07 8.54% NHPC Ltd. 2024 0.07 8.54% NHPC Ltd. 2020 0.07 8.54% NHPC Ltd. 2020 0.07 8.54% NHPC Ltd. 2020
8.54% NHPC Ltd. 2027 0.08 9.55% Hindalco Industries Ltd. 2022 0.08 8.4% Nuclear Power Corpn. Of India Ltd. 2026 0.08 8.5% NHPC Ltd. 2026 0.08 8.54% NHPC Ltd. 2025 0.08 8.54% NHPC Ltd. 2025 0.08 8.5% NHPC Ltd. 2025 0.08 8.5% NHPC Ltd. 2025 0.08 8.5% NHPC Ltd. 2021 0.08 8.54% NHPC Ltd. 2021 0.08 8.54% NHPC Ltd. 2021 0.08 8.54% NHPC Ltd. 2023 0.08 8.54% NHPC Ltd. 2024 0.08 8.54% NHPC Ltd. 2023 0.08 8.49% NHPC Ltd. 2023 0.08 8.49% NHPC Ltd. 2024 0.08 8.49% NHPC Ltd. 2021 0.07 8.54% NHPC Ltd. 2020 0.07 8.54% NHPC Lt
8.54% NHPC Ltd. 2027 0.08 9.55% Hindalco Industries Ltd. 2022 0.08 8.4% Nuclear Power Corpn. Of India Ltd. 2026 0.08 8.5% NHPC Ltd. 2026 0.08 8.54% NHPC Ltd. 2025 0.08 8.54% NHPC Ltd. 2025 0.08 8.5% NHPC Ltd. 2025 0.08 8.5% NHPC Ltd. 2025 0.08 8.5% NHPC Ltd. 2021 0.08 8.54% NHPC Ltd. 2021 0.08 8.54% NHPC Ltd. 2021 0.08 8.54% NHPC Ltd. 2023 0.08 8.54% NHPC Ltd. 2024 0.08 8.54% NHPC Ltd. 2023 0.08 8.49% NHPC Ltd. 2023 0.08 8.49% NHPC Ltd. 2024 0.08 8.49% NHPC Ltd. 2021 0.07 8.54% NHPC Ltd. 2020 0.07 8.54% NHPC Lt
9.55% Hindalco Industries Ltd. 2022 0.08 8.4% Nuclear Power Corpn. Of India Ltd. 2026 0.08 8.54% Nuclear Power Corpn. Of India Ltd. 2023 0.08 8.54% Nuclear Power Corpn. Of India Ltd. 2023 0.08 8.54% Nuclear Power Corpn. Of India Ltd. 2023 0.08 8.54% NHPC Ltd. 2025 0.08 8.54% NHPC Ltd. 2026 0.08 8.54% NHPC Ltd. 2021 0.08 8.54% NHPC Ltd. 2023 0.08 8.54% NHPC Ltd. 2024 0.08 8.49% NHPC Ltd. 2024 0.08 8.49% NHPC Ltd. 2024 0.08 8.49% NHPC Ltd. 2021 0.07 8.54% NHPC Ltd. 2020 0.07 8.54% NHPC Lt
8.4% Nuclear Power Corpn. Of India Ltd. 2026 0.08 8.6% Power Finance Corpn. Ltd. 2024 0.08 8.54% Nuclear Power Corpn. Of India Ltd. 2023 0.08 8.54% Nuclear Power Corpn. Of India Ltd. 2023 0.08 8.54% NHPC Ltd. 2025 0.08 8.54% NHPC Ltd. 2026 0.08 8.54% NHPC Ltd. 2021 0.08 8.54% NHPC Ltd. 2021 0.08 8.54% NHPC Ltd. 2021 0.08 8.54% NHPC Ltd. 2022 0.08 8.54% NHPC Ltd. 2021 0.08 8.54% NHPC Ltd. 2022 0.08 8.54% NHPC Ltd. 2024 0.08 8.49% NHPC Ltd. 2024 0.08 8.49% NHPC Ltd. 2021 0.07 8.54% NHPC Ltd. 2020
8.4% Nuclear Power Corpn. Of India Ltd. 2026 0.08 8.6% Power Finance Corpn. Ltd. 2024 0.08 8.54% Nuclear Power Corpn. Of India Ltd. 2023 0.08 8.54% Nuclear Power Corpn. Of India Ltd. 2023 0.08 8.54% NHPC Ltd. 2025 0.08 8.54% NHPC Ltd. 2026 0.08 8.54% NHPC Ltd. 2021 0.08 8.54% NHPC Ltd. 2021 0.08 8.54% NHPC Ltd. 2021 0.08 8.54% NHPC Ltd. 2022 0.08 8.54% NHPC Ltd. 2021 0.08 8.54% NHPC Ltd. 2022 0.08 8.54% NHPC Ltd. 2024 0.08 8.49% NHPC Ltd. 2024 0.08 8.49% NHPC Ltd. 2021 0.07 8.54% NHPC Ltd. 2020
8.6% Power Finance Corpn. Ltd. 2024 0.08 8.54% Nuclear Power Corpn. Of India Ltd. 2023 0.08 8.9% Indiabulls Housing Finance Ltd 2021 0.08 8.54% NHPC Ltd. 2025 0.08 8.54% NHPC Ltd. 2026 0.08 8.54% NHPC Ltd. 2021 0.08 8.54% NHPC Ltd. 2022 0.08 8.54% NHPC Ltd. 2022 0.08 8.54% NHPC Ltd. 2024 0.08 8.49% NHPC Ltd. 2024 0.08 8.49% NHPC Ltd. 2024 0.08 8.49% NHPC Ltd. 2021 0.07 8.54% NHPC Ltd. 2021 0.07 8.54% NHPC Ltd. 2021 0.07 8.54% NHPC Ltd. 2020 0.07 8.54% NHPC Ltd. 2019 0.07 8.54% NHPC Ltd. 2019 0.07 8
8.54% NHPC Ltd. 2026 0.08 8.54% Nuclear Power Corpn. Of India Ltd. 2023 0.08 8.9% Indiabults Housing Finance Ltd 2021 0.08 8.54% NHPC Ltd. 2025 0.08 8.55% NHPC Ltd. 2026 0.08 8.54% NHPC Ltd. 2021 0.08 8.54% NHPC Ltd. 2023 0.08 8.54% NHPC Ltd. 2023 0.08 8.54% NHPC Ltd. 2023 0.08 8.49% NHPC Ltd. 2024 0.08 8.49% NHPC Ltd. 2022 0.08 8.49% NHPC Ltd. 2022 0.08 8.49% NHPC Ltd. 2021 0.07 8.54% NHPC Ltd. 2020 0.07 8.54% NHPC Ltd. 2019 0.07 8.54% GAL (India) Ltd. 2025 0.07 8.54% NHPC Ltd. 2019 0.07 8.55% India Infradebt Ltd 2020 0.07 <tr< td=""></tr<>
8.54% NHPC Ltd. 2026 0.08 8.54% Nuclear Power Corpn. Of India Ltd. 2023 0.08 8.9% Indiabults Housing Finance Ltd 2021 0.08 8.54% NHPC Ltd. 2025 0.08 8.55% NHPC Ltd. 2026 0.08 8.54% NHPC Ltd. 2021 0.08 8.54% NHPC Ltd. 2023 0.08 8.54% NHPC Ltd. 2023 0.08 8.54% NHPC Ltd. 2023 0.08 8.49% NHPC Ltd. 2024 0.08 8.49% NHPC Ltd. 2022 0.08 8.49% NHPC Ltd. 2022 0.08 8.49% NHPC Ltd. 2021 0.07 8.54% NHPC Ltd. 2020 0.07 8.54% NHPC Ltd. 2019 0.07 8.54% GAL (India) Ltd. 2025 0.07 8.54% NHPC Ltd. 2019 0.07 8.55% India Infradebt Ltd 2020 0.07 <tr< td=""></tr<>
8.54% Nuclear Power Corpn. Of India Ltd. 2023 0.08 8.9% Indiabulls Housing Finance Ltd 2021 0.08 8.54% NHPC Ltd. 2025 0.08 8.54% NHPC Ltd. 2021 0.08 8.54% NHPC Ltd. 2021 0.08 8.54% NHPC Ltd. 2023 0.08 8.54% NHPC Ltd. 2023 0.08 8.54% NHPC Ltd. 2024 0.08 8.49% NHPC Ltd. 2022 0.08 8.49% NHPC Ltd. 2022 0.08 8.49% NHPC Ltd. 2024 0.08 8.49% NHPC Ltd. 2024 0.08 8.49% NHPC Ltd. 2024 0.07 8.54% NHPC Ltd. 2024 0.07 8.54% NHPC Ltd. 2020 0.07 8.54% NHPC Ltd. 2019 0.07 8.54% NHPC Ltd. 2019 0.07 8.5
8.9% Indiabulls Housing Finance Ltd 2021 0.08 8.54% NHPC Ltd. 2025 0.08 8.5% NHPC Ltd. 2021 0.08 8.54% NHPC Ltd. 2021 0.08 8.54% NHPC Ltd. 2022 0.08 8.54% NHPC Ltd. 2022 0.08 8.54% NHPC Ltd. 2024 0.08 8.49% NHPC Ltd. 2021 0.07 8.75% Reliance Industries Ltd. 2020 0.07 8.75% Reliance Industries Ltd. 2020 0.07 9.15% Bank Of Baroda 2019 0.07 8.64% Power Grid Corpn. Of India Ltd. 2020 0.07 8.15% Power Grid Corpn. Of India Ltd. 2018 0.07 8.15% GALL (India) Ltd. 2025 0.07 8.15% Nuclear Power Gropn. Of India Ltd. 2019 0.07 8.55% India Infradebt Ltd 2020 0.07 8.54% NHPC Ltd. 2019 0.07 8.55% India Infradebt Ltd 2020 0.07 8.55% India Infradebt Ltd 2020 0.07 8.54% NHPC Ltd. 2019 0.07 8.54% NHPC Ltd. 2019 0.07
8.9% Indiabulls Housing Finance Ltd 2021 0.08 8.54% NHPC Ltd. 2025 0.08 8.5% NHPC Ltd. 2021 0.08 8.54% NHPC Ltd. 2021 0.08 8.54% NHPC Ltd. 2022 0.08 8.54% NHPC Ltd. 2022 0.08 8.54% NHPC Ltd. 2024 0.08 8.49% NHPC Ltd. 2021 0.07 8.75% Reliance Industries Ltd. 2020 0.07 8.75% Reliance Industries Ltd. 2020 0.07 9.15% Bank Of Baroda 2019 0.07 8.64% Power Grid Corpn. Of India Ltd. 2020 0.07 8.15% Power Grid Corpn. Of India Ltd. 2018 0.07 8.15% GALL (India) Ltd. 2025 0.07 8.15% Nuclear Power Gropn. Of India Ltd. 2019 0.07 8.55% India Infradebt Ltd 2020 0.07 8.54% NHPC Ltd. 2019 0.07 8.55% India Infradebt Ltd 2020 0.07 8.55% India Infradebt Ltd 2020 0.07 8.54% NHPC Ltd. 2019 0.07 8.54% NHPC Ltd. 2019 0.07
8.54% NHPC Ltd. 2025 0.08 8.55% NHPC Ltd. 2021 0.08 8.33% NTPC Ltd. 2021 0.08 8.54% NHPC Ltd. 2022 0.08 8.54% NHPC Ltd. 2024 0.08 8.54% NHPC Ltd. 2024 0.08 8.49% NHPC Ltd. 2024 0.08 8.49% NHPC Ltd. 2024 0.08 8.49% NHPC Ltd. 2022 0.08 8.49% NHPC Ltd. 2021 0.07 8.54% NHPC Ltd. 2021 0.07 8.54% NHPC Ltd. 2020 0.07 8.54% NHPC Ltd. 2019 0.07 8.54% NHPC Ltd. 2019 0.07 8.54% NHPC Ltd. 2019 0.07 8.55% India Infradebt Ltd 2020 0.07 8.55% Nuclear Power Grid Corpn. Of India Ltd. 2019 0.07 8.54% NH
8.54% NHPC Ltd. 2025 0.08 8.55% NHPC Ltd. 2021 0.08 8.33% NTPC Ltd. 2021 0.08 8.54% NHPC Ltd. 2022 0.08 8.54% NHPC Ltd. 2024 0.08 8.54% NHPC Ltd. 2024 0.08 8.49% NHPC Ltd. 2024 0.08 8.49% NHPC Ltd. 2024 0.08 8.49% NHPC Ltd. 2022 0.08 8.49% NHPC Ltd. 2021 0.07 8.54% NHPC Ltd. 2021 0.07 8.54% NHPC Ltd. 2020 0.07 8.54% NHPC Ltd. 2019 0.07 8.54% NHPC Ltd. 2019 0.07 8.54% NHPC Ltd. 2019 0.07 8.55% India Infradebt Ltd 2020 0.07 8.55% Nuclear Power Grid Corpn. Of India Ltd. 2019 0.07 8.54% NH
8.5% NHPC Ltd. 2026 0.08 8.93% NTPC Ltd. 2021 0.08 8.54% NHPC Ltd. 2023 0.08 8.54% NHPC Ltd. 2022 0.08 8.54% NHPC Ltd. 2023 0.08 8.49% NHPC Ltd. 2023 0.08 8.49% NHPC Ltd. 2023 0.08 8.49% NHPC Ltd. 2021 0.08 8.49% NHPC Ltd. 2021 0.07 8.54% NHPC Ltd. 2020 0.07 8.3% GALL (India) Ltd. 2025 0.07 8.55% India Infradebt Ltd 2020 0.07 8.55% India Infradebt Ltd 2020 0.07 8.55% India Infradebt Ltd 2019 0.07 8.55% India Infradebt Ltd 2020 0.07 8.55% India Infradebt Ltd 2019 0.07
8.93% NTPC Ltd. 2021 0.08 8.54% NHPC Ltd. 2023 0.08 8.54% NHPC Ltd. 2022 0.08 8.54% NHPC Ltd. 2023 0.08 8.49% NHPC Ltd. 2023 0.08 8.49% NHPC Ltd. 2023 0.08 8.49% NHPC Ltd. 2022 0.08 8.49% NHPC Ltd. 2021 0.08 8.49% NHPC Ltd. 2021 0.07 8.54% NHPC Ltd. 2020 0.07 8.54% NHPC Ltd. 2014 0.07 8.3% GALL (India) Ltd. 2025 0.07 8.55% India Infradebt Ltd 2020 0.07 8.54% NHPC Ltd. 2019
8.93% NTPC Ltd. 2021 0.08 8.54% NHPC Ltd. 2023 0.08 8.54% NHPC Ltd. 2022 0.08 8.54% NHPC Ltd. 2023 0.08 8.49% NHPC Ltd. 2023 0.08 8.49% NHPC Ltd. 2023 0.08 8.49% NHPC Ltd. 2022 0.08 8.49% NHPC Ltd. 2021 0.08 8.49% NHPC Ltd. 2021 0.07 8.54% NHPC Ltd. 2020 0.07 8.54% NHPC Ltd. 2014 0.07 8.3% GALL (India) Ltd. 2025 0.07 8.55% India Infradebt Ltd 2020 0.07 8.54% NHPC Ltd. 2019
8.54% NHPC Ltd. 2023 0.08 8.54% NHPC Ltd. 2022 0.08 8.54% NHPC Ltd. 2024 0.08 8.49% NHPC Ltd. 2023 0.08 9.2% State Bank Of Hyderabad 2020 0.08 8.49% NHPC Ltd. 2022 0.08 8.49% NHPC Ltd. 2021 0.07 8.54% NHPC Ltd. 2021 0.07 8.54% NHPC Ltd. 2020 0.07 8.54% NHPC Ltd. 2020 0.07 8.54% NHPC Ltd. 2020 0.07 9.15% Bank Of Baroda 2019 0.07 9.15% Bank Of Baroda 2019 0.07 8.64% Power Grid Corpn. 0f India Ltd. 2020 0.07 9.18% Housing Development Finance Corpn. Ltd. 2018 0.07 8.3% GAIL (India) Ltd. 2024 0.07 8.3% GAIL (India) Ltd. 2025 0.07 8.5% Nuclear Power Grid Corpn. 0f India Ltd. 2019 0.07 8.5% Nuclear Power Grid Corpn. 0f India Ltd. 2019 0.07 8.5% NHPC Ltd. 2019 0.07 8.5% Newer Grid Corpn. 0f India Ltd. 2020 0.07
8.54% NHPC Ltd. 2022 0.08 8.54% NHPC Ltd. 2023 0.08 8.49% NHPC Ltd. 2023 0.08 9.2% State Bank Of Hyderabad 2020 0.08 8.49% NHPC Ltd. 2022 0.08 8.49% NHPC Ltd. 2024 0.08 8.49% NHPC Ltd. 2024 0.07 8.54% NHPC Ltd. 2021 0.07 8.54% NHPC Ltd. 2020 0.07 8.54% Housing Development Finance Corpn. Ltd. 2018 0.07 8.3% GAIL (India) Ltd. 2025 0.07 8.3% Kolk (India Infradet Ltd 2020 0.07 8.5% Nuclear Power Grin Of India Ltd. 2019 0.07 8.5% Nuclear Power Grin Corpn. 0f India Ltd. 2019 0.07 8.5% Nulcear Power Grid Corpn. 0f India Ltd. 2019 0.07 8.5% Nulcear Power Grid Corpn. 0f India Ltd. 2020 0.07 8.5% Nuclear Power Grid Corpn. 0f India Ltd. 2020 0.07 8.5%
8.54% NHPC Ltd. 2022 0.08 8.54% NHPC Ltd. 2023 0.08 8.49% NHPC Ltd. 2023 0.08 9.2% State Bank Of Hyderabad 2020 0.08 8.49% NHPC Ltd. 2022 0.08 8.49% NHPC Ltd. 2024 0.08 8.49% NHPC Ltd. 2024 0.07 8.54% NHPC Ltd. 2021 0.07 8.54% NHPC Ltd. 2020 0.07 8.54% Housing Development Finance Corpn. Ltd. 2018 0.07 8.3% GAIL (India) Ltd. 2025 0.07 8.3% Kolk (India Infradet Ltd 2020 0.07 8.5% Nuclear Power Grin Of India Ltd. 2019 0.07 8.5% Nuclear Power Grin Corpn. 0f India Ltd. 2019 0.07 8.5% Nulcear Power Grid Corpn. 0f India Ltd. 2019 0.07 8.5% Nulcear Power Grid Corpn. 0f India Ltd. 2020 0.07 8.5% Nuclear Power Grid Corpn. 0f India Ltd. 2020 0.07 8.5%
8.54% NHPC Ltd. 2024 0.08 8.49% NHPC Ltd. 2023 0.08 9.2% State Bank Of Hyderabad 2020 0.08 8.49% NHPC Ltd. 2022 0.08 8.49% NHPC Ltd. 2021 0.07 8.54% NHPC Ltd. 2021 0.07 8.54% NHPC Ltd. 2020 0.07 9.15% Bank Of Baroda 2019 0.07 8.64% Power Grid Corpn. Of India Ltd. 2020 0.07 8.15% Power Grid Corpn. 01 India Ltd. 2018 0.07 8.3% GAIL (India) Ltd. 2025 0.07 8.15% Power Grid Corpn. 01 India Ltd. 2019 0.07 8.5% Nuclear Power Corpn. 01 India Ltd. 2019 0.07 8.5% Nuclear Power Corpn. 01 India Ltd. 2019 0.07 8.5% Nuclear Power Grid Corpn. 01 India Ltd. 2019 0.07 8.5% NHPC Ltd. 2019 0.07 8.5% NHPC Ltd. 2019 0.07 8.5% Nuclear Power Grid Corpn. 01 India Ltd. 2019 0.07 8.5% Newer Grid Corpn. 01 India Ltd. 2019 0.07 8.5% Newer Grid Corpn. 01 India Ltd. 2020 0.07
8.54% NHPC Ltd. 2024 0.08 8.49% NHPC Ltd. 2023 0.08 9.2% State Bank Of Hyderabad 2020 0.08 8.49% NHPC Ltd. 2022 0.08 8.49% NHPC Ltd. 2021 0.07 8.54% NHPC Ltd. 2021 0.07 8.54% NHPC Ltd. 2020 0.07 9.15% Bank Of Baroda 2019 0.07 8.64% Power Grid Corpn. Of India Ltd. 2020 0.07 8.15% Power Grid Corpn. 01 India Ltd. 2018 0.07 8.3% GAIL (India) Ltd. 2025 0.07 8.15% Power Grid Corpn. 01 India Ltd. 2019 0.07 8.5% Nuclear Power Corpn. 01 India Ltd. 2019 0.07 8.5% Nuclear Power Corpn. 01 India Ltd. 2019 0.07 8.5% Nuclear Power Grid Corpn. 01 India Ltd. 2019 0.07 8.5% NHPC Ltd. 2019 0.07 8.5% NHPC Ltd. 2019 0.07 8.5% Nuclear Power Grid Corpn. 01 India Ltd. 2019 0.07 8.5% Newer Grid Corpn. 01 India Ltd. 2019 0.07 8.5% Newer Grid Corpn. 01 India Ltd. 2020 0.07
8.49% NHPC Ltd. 2023 0.08 9.2% State Bank Of Hyderabad 2020 0.08 8.49% NHPC Ltd. 2022 0.08 8.49% NHPC Ltd. 2024 0.08 8.54% NHPC Ltd. 2021 0.07 8.75% Reliance Industries Ltd. 2020 0.07 9.15% Bank Of Baroda 2019 0.07 9.15% Bank Of Baroda 2019 0.07 8.64% Power Grid Corpn. Of India Ltd. 2020 0.07 9.18% Housing Development Finance Corpn. Ltd. 2018 0.07 8.3% GAIL (India) Ltd. 2025 0.07 8.15% Power Grid Corpn. Of India Ltd. 2030 0.07 8.5% India Infradebt Ltd 2020 0.07 8.5% Nuclear Power Corpn. Of India Ltd. 2019 0.07 8.5% Nuclear Power Corpn. Of India Ltd. 2019 0.07 8.5% Nuclear Power Corpn. Of India Ltd. 2019 0.07 8.5% NHPC Ltd. 2019 0.07 8.5% Nuclear Power Grid Corpn. Of India Ltd. 2019 0.07 8.5% Newer Grid Corpn. Of India Ltd. 2019 0.07 8.5% Nower Grid Corpn. Of India Ltd. 2020 0.07 8.5% Nower Grid Corpn. Of India Ltd. 2020 0.07 8.5% Power Grid Corpn. Of India Ltd. 2020 0.07
9.2% State Bank Of Hyderabad 2020 0.08 8.49% NHPC Ltd. 2022 0.08 8.49% NHPC Ltd. 2024 0.08 8.49% NHPC Ltd. 2021 0.07 8.75% Reliance Industries Ltd. 2020 0.07 8.54% NHPC Ltd. 2020 0.07 9.15% Bank Of Baroda 2019 0.07 8.64% Power Grid Corpn. Of India Ltd. 2020 0.07 9.18% Housing Development Finance Corpn. Ltd. 2018 0.07 8.3% GALL (India) Ltd. 2024 0.07 8.3% GALL (India) Ltd. 2025 0.07 8.5% Nuclear Power Gorpn. Of India Ltd. 2019 0.07 8.5% Nuclear Power Corpn. Of India Ltd. 2019 0.07 8.5% Nuclear Power Gorpn. Of India Ltd. 2019 0.07 8.5% Nuclear Power Grid Corpn. Of India Ltd. 2019 0.07 8.5% Nuclear Power Grid Corpn. Of India Ltd. 2019 0.07 8.5% Nuclear Power Grid Corpn. Of India Ltd. 2019 0.07 8.5% Nuclear Power Grid Corpn. 0f India Ltd. 2019 0.07 8.6% Indian Railway Finance Corpn. Ltd. 2019 0.07 8.15% Power Grid Corpn. 0f India Ltd. 2020 0.07 8.45% NHPC Ltd. 2018 0.07 7.93% Power Grid Corpn. 0f Indi
9.2% State Bank Of Hyderabad 2020 0.08 8.49% NHPC Ltd. 2022 0.08 8.49% NHPC Ltd. 2024 0.08 8.49% NHPC Ltd. 2021 0.07 8.75% Reliance Industries Ltd. 2020 0.07 8.54% NHPC Ltd. 2020 0.07 9.15% Bank Of Baroda 2019 0.07 8.64% Power Grid Corpn. Of India Ltd. 2020 0.07 9.18% Housing Development Finance Corpn. Ltd. 2018 0.07 8.3% GALL (India) Ltd. 2024 0.07 8.3% GALL (India) Ltd. 2025 0.07 8.5% Nuclear Power Gorpn. Of India Ltd. 2019 0.07 8.5% Nuclear Power Corpn. Of India Ltd. 2019 0.07 8.5% Nuclear Power Gorpn. Of India Ltd. 2019 0.07 8.5% Nuclear Power Grid Corpn. Of India Ltd. 2019 0.07 8.5% Nuclear Power Grid Corpn. Of India Ltd. 2019 0.07 8.5% Nuclear Power Grid Corpn. Of India Ltd. 2019 0.07 8.5% Nuclear Power Grid Corpn. 0f India Ltd. 2019 0.07 8.6% Indian Railway Finance Corpn. Ltd. 2019 0.07 8.15% Power Grid Corpn. 0f India Ltd. 2020 0.07 8.45% NHPC Ltd. 2018 0.07 7.93% Power Grid Corpn. 0f Indi
8.49% NHPC Ltd. 2022 0.08 8.49% NHPC Ltd. 2024 0.08 8.54% NHPC Ltd. 2021 0.07 8.54% NHPC Ltd. 2020 0.07 8.64% Power Grid Corpn. Of India Ltd. 2020 0.07 9.15% Bank Of Baroda 2019 0.07 8.3% GALL (India) Ltd. 2024 0.07 8.3% GALL (India) Ltd. 2025 0.07 8.3% GAL (India) Ltd. 2020 0.07 8.5% Nuclear Power Grop. Of India Ltd. 2019 0.07 8.5% Nuclear Power Gorpn. Of India Ltd. 2019 0.07 8.5% Nuclear Power Grid Corpn. Of India Ltd. 2019 0.07 8.5% NHPC Ltd. 2019 0.07 8.5% NHPC Ltd. 2019 0.07 8.15% Power Grid Corpn. Of India Ltd. 2020 0.07 8.15% Power Grid Corpn. Of India Ltd. 2019 0.07 9.13% Cholamandalam Investment And Finance Co. 1.12 1.14. 2019 0.07 7.93% Power Grid Corpn. Of India Ltd. 2020 0.07 7.9
8.49% NHPC Ltd. 2024 0.08 8.54% NHPC Ltd. 2021 0.07 8.75% Reliance Industries Ltd. 2020 0.07 8.54% NHPC Ltd. 2020 0.07 9.15% Bank Of Baroda 2019 0.07 9.15% Bank Of Baroda 2019 0.07 9.18% Housing Development Finance Corpn. Ltd. 2018 0.07 8.64% Power Grid Corpn. Of India Ltd. 2020 0.07 8.3% GAIL (India) Ltd. 2024 0.07 8.3% GAIL (India) Ltd. 2025 0.07 8.5% Nuclear Power Grid Corpn. Of India Ltd. 2030 0.07 8.5% Nuclear Power Corpn. Of India Ltd. 2019 0.07 8.5% Nuclear Power Corpn. Of India Ltd. 2019 0.07 8.5% NHPC Ltd. 2019 0.07 8.5% Newer Grid Corpn. Of India Ltd. 2020 0.07 8.5% NHPC Ltd. 2018 0.07 9.13% Cholamandalam Investment And Finance Co. 0.07 8.5% Newer Grid Corpn. Of India Ltd. 2024 0.07 7.93% Power Grid Corpn. Of India Ltd. 2023 0.07 8.55% Power Grid Corpn. Of India
8.49% NHPC Ltd. 2024 0.08 8.54% NHPC Ltd. 2021 0.07 8.75% Reliance Industries Ltd. 2020 0.07 8.54% NHPC Ltd. 2020 0.07 9.15% Bank Of Baroda 2019 0.07 9.15% Bank Of Baroda 2019 0.07 9.18% Housing Development Finance Corpn. Ltd. 2018 0.07 8.64% Power Grid Corpn. Of India Ltd. 2020 0.07 8.3% GAIL (India) Ltd. 2024 0.07 8.3% GAIL (India) Ltd. 2025 0.07 8.5% Nuclear Power Grid Corpn. Of India Ltd. 2030 0.07 8.5% Nuclear Power Corpn. Of India Ltd. 2019 0.07 8.5% Nuclear Power Corpn. Of India Ltd. 2019 0.07 8.5% NHPC Ltd. 2019 0.07 8.5% Newer Grid Corpn. Of India Ltd. 2020 0.07 8.5% NHPC Ltd. 2018 0.07 9.13% Cholamandalam Investment And Finance Co. 0.07 8.5% Newer Grid Corpn. Of India Ltd. 2024 0.07 7.93% Power Grid Corpn. Of India Ltd. 2023 0.07 8.55% Power Grid Corpn. Of India
8.54% NHPC Ltd. 2021 0.07 8.75% Reliance Industries Ltd. 2020 0.07 8.54% NHPC Ltd. 2020 0.07 9.15% Bank Of Baroda 2019 0.07 9.15% Bank Of Baroda 2019 0.07 9.16% Housing Development Finance Corpn. Ltd. 2018 0.07 8.3% GAL (India) Ltd. 2025 0.07 8.3% GAL (India) Ltd. 2025 0.07 8.15% Power Grid Corpn. Of India Ltd. 2030 0.07 8.55% India Infradebt Ltd 2020 0.07 8.54% NHPC Ltd. 2019 0.07 8.54% NHPC Ltd. 2019 0.07 8.45% Nuclear Power Corpn. Of India Ltd. 2019 0.07 8.45% NHPC Ltd. 2019 0.07 9.13% Cholamandalam Investment And Finance Co. 1.14 1.14 2019 0.07 8.5% Nower Grid Corpn. Of India Ltd. 2020 0.07 9.3% Power Grid Corpn. Of India Ltd. 2021 0.07 9.3% Power Grid Corpn. Of India Ltd. 2023 0.07
8.75% Reliance Industries Ltd. 2020 0.07 8.54% NHPC Ltd. 2020 0.07 9.15% Bank Of Baroda 2019 0.07 8.64% Power Grid Corpn. Of India Ltd. 2020 0.07 9.18% Housing Development Finance Corpn. Ltd. 2018 0.07 8.3% GALL (India) Ltd. 2024 0.07 8.3% GALL (India) Ltd. 2025 0.07 8.3% GALL (India) Ltd. 2025 0.07 8.15% Power Grid Corpn. Of India Ltd. 2030 0.07 8.5% Nuclear Power Corpn. Of India Ltd. 2019 0.07 8.5% Nuclear Power Corpn. Of India Ltd. 2019 0.07 8.5% Nuclear Power Corpn. Of India Ltd. 2019 0.07 8.5% Nuclear Power Grid Corpn. Of India Ltd. 2019 0.07 8.5% Nuclear Power Grid Corpn. Of India Ltd. 2019 0.07 8.5% Newer Grid Corpn. Of India Ltd. 2019 0.07 8.6% Indian Railway Finance Corpn. Ltd. 2019 0.07 8.5% Newer Grid Corpn. Of India Ltd. 2020 0.07 8.5% Newer Grid Corpn. Of India Ltd. 2020 0.07 8.5% Nower Grid Corpn. Of India Ltd. 2023 0.07 9.07% Rural Electrification Corpn. Ltd. 2018 0.07 9.3% Power Grid Corpn. Of India Ltd. 2020 0.07
8.75% Reliance Industries Ltd. 2020 0.07 8.54% NHPC Ltd. 2020 0.07 9.15% Bank Of Baroda 2019 0.07 8.64% Power Grid Corpn. Of India Ltd. 2020 0.07 9.18% Housing Development Finance Corpn. Ltd. 2018 0.07 8.3% GALL (India) Ltd. 2024 0.07 8.3% GALL (India) Ltd. 2025 0.07 8.3% GALL (India) Ltd. 2025 0.07 8.15% Power Grid Corpn. Of India Ltd. 2030 0.07 8.5% Nuclear Power Corpn. Of India Ltd. 2019 0.07 8.5% Nuclear Power Corpn. Of India Ltd. 2019 0.07 8.5% Nuclear Power Corpn. Of India Ltd. 2019 0.07 8.5% Nuclear Power Grid Corpn. Of India Ltd. 2019 0.07 8.5% Nuclear Power Grid Corpn. Of India Ltd. 2019 0.07 8.5% Newer Grid Corpn. Of India Ltd. 2019 0.07 8.6% Indian Railway Finance Corpn. Ltd. 2019 0.07 8.5% Newer Grid Corpn. Of India Ltd. 2020 0.07 8.5% Newer Grid Corpn. Of India Ltd. 2020 0.07 8.5% Nower Grid Corpn. Of India Ltd. 2023 0.07 9.07% Rural Electrification Corpn. Ltd. 2018 0.07 9.3% Power Grid Corpn. Of India Ltd. 2020 0.07
8.54% NHPC Ltd. 2020 0.07 9.15% Bank Of Baroda 2019 0.07 8.64% Power Grid Corpn. Of India Ltd. 2020 0.07 9.18% Housing Development Finance Corpn. Ltd. 2018 0.07 8.3% GAIL (India) Ltd. 2024 0.07 8.3% GAIL (India) Ltd. 2025 0.07 8.15% Power Grid Corpn. Of India Ltd. 2030 0.07 8.5% Nuclear Power Corpn. Of India Ltd. 2019 0.07 8.5% Nuclear Power Corpn. Of India Ltd. 2019 0.07 8.5% Nuclear Power Corpn. Of India Ltd. 2019 0.07 8.5% Nuclear Power Corpn. Of India Ltd. 2019 0.07 8.5% Nuclear Power Grid Corpn. Of India Ltd. 2019 0.07 8.5% Indian Railway Finance Corpn. Ltd. 2019 0.07 8.5% Neb Chamandalam Investment And Finance Co. 0.07 8.15% Power Grid Corpn. Of India Ltd. 2020 0.07 8.15% Power Grid Corpn. Of India Ltd. 2020 0.07 8.15% Power Grid Corpn. Of India Ltd. 2023 0.07 9.3% Cholamandalam Investment And Finance Co. 0.07 1.5% Power Grid Corpn. Of India Ltd. 2020 0.07 7.93% Power Grid Corpn. Of India Ltd. 2023 0.07 9.3% Corpn. Of India Ltd. 2025
9.15% Bank Of Baroda 2019 0.07 8.64% Power Grid Corpn. Of India Ltd. 2020 0.07 9.18% Housing Development Finance Corpn. Ltd. 2018 0.07 8.3% GALL (India) Ltd. 2024 0.07 8.3% GALL (India) Ltd. 2025 0.07 8.15% Power Grid Corpn. Of India Ltd. 2030 0.07 8.5% India Infradebt Ltd 2020 0.07 8.5% Nuclear Power Corpn. Of India Ltd. 2019 0.07 8.5% Nuclear Power Grid Corpn. Of India Ltd. 2019 0.07 8.5% Nuclear Power Grid Corpn. Of India Ltd. 2019 0.07 8.5% India Railway Finance Corpn. Ltd. 2019 0.07 8.6% Indian Railway Finance Corpn. Ltd. 2019 0.07 8.15% Power Grid Corpn. Of India Ltd. 2020 0.07 8.15% Power Grid Corpn. Of India Ltd. 2020 0.07 8.15% Power Grid Corpn. Of India Ltd. 2020 0.07 8.15% Power Grid Corpn. Of India Ltd. 2023 0.07 7.93% Power Grid Corpn. Of India Ltd. 2023 0.07 7.93% Power Grid Corpn. Of India Ltd. 2025 0.07 7.93% Power Grid Corpn. Of India Ltd. 2025 0.07 7.93% Power Grid Corpn. Of India Ltd. 2025 0.07 7.93% Power Grid Corpn. Of India Ltd
9.15% Bank Of Baroda 2019 0.07 8.64% Power Grid Corpn. Of India Ltd. 2020 0.07 9.18% Housing Development Finance Corpn. Ltd. 2018 0.07 8.3% GALL (India) Ltd. 2024 0.07 8.3% GALL (India) Ltd. 2025 0.07 8.15% Power Grid Corpn. Of India Ltd. 2030 0.07 8.5% India Infradebt Ltd 2020 0.07 8.5% Nuclear Power Corpn. Of India Ltd. 2019 0.07 8.5% Nuclear Power Grid Corpn. Of India Ltd. 2019 0.07 8.5% Nuclear Power Grid Corpn. Of India Ltd. 2019 0.07 8.5% India Railway Finance Corpn. Ltd. 2019 0.07 8.6% Indian Railway Finance Corpn. Ltd. 2019 0.07 8.15% Power Grid Corpn. Of India Ltd. 2020 0.07 8.15% Power Grid Corpn. Of India Ltd. 2020 0.07 8.15% Power Grid Corpn. Of India Ltd. 2020 0.07 8.15% Power Grid Corpn. Of India Ltd. 2023 0.07 7.93% Power Grid Corpn. Of India Ltd. 2023 0.07 7.93% Power Grid Corpn. Of India Ltd. 2025 0.07 7.93% Power Grid Corpn. Of India Ltd. 2025 0.07 7.93% Power Grid Corpn. Of India Ltd. 2025 0.07 7.93% Power Grid Corpn. Of India Ltd
8.64% Power Grid Corpn. Of India Ltd. 2020 0.07 9.18% Housing Development Finance Corpn. Ltd. 2018 0.07 8.3% GALL (India) Ltd. 2024 0.07 8.3% GALL (India) Ltd. 2025 0.07 8.15% Power Grid Corpn. Of India Ltd. 2030 0.07 8.55% India Infradebt Ltd 2020 0.07 8.55% Nuclear Power Corpn. Of India Ltd. 2019 0.07 8.55% Nuclear Power Grid Corpn. Of India Ltd. 2019 0.07 8.54% NHPC Ltd. 2019 0.07 8.54% NHPC Ltd. 2019 0.07 8.64% Indian Railway Finance Corpn. Ltd. 2019 0.07 8.15% Power Grid Corpn. Of India Ltd. 2020 0.07 8.15% Power Grid Corpn. Of India Ltd. 2020 0.07 8.15% Power Grid Corpn. Of India Ltd. 2020 0.07 8.15% Power Grid Corpn. Of India Ltd. 2020 0.07 7.93% Power Grid Corpn. Of India Ltd. 2024 0.07 7.93% Power Grid Corpn. Of India Ltd. 2023 0.07 7.93% Power Grid Corpn. Of India Ltd. 2025 0.07 7.93% Power Grid Corpn. Of India Ltd. 2025 0.07 7.93% Power Grid Corpn. Of India Ltd. 2025 0.07 7.93% Power Grid Corpn. Of India Ltd. 2020 0.07
9.18% Housing Development Finance Corpn. Ltd. 2018 0.07 8.3% GAIL (India) Ltd. 2024 0.07 8.3% GAIL (India) Ltd. 2025 0.07 8.1% GAIL (India) Ltd. 2025 0.07 8.1% Fower Grid Corpn. Of India Ltd. 2030 0.07 8.5% India Infradebt Ltd 2020 0.07 8.5% Nuclear Power Corpn. Of India Ltd. 2019 0.07 8.5% Nuclear Power Grid Corpn. Of India Ltd. 2019 0.07 8.5% Nuclear Power Grid Corpn. Of India Ltd. 2019 0.07 8.49% NHPC Ltd. 2019 0.07 8.6% Indian Railway Finance Corpn. Ltd. 2019 0.07 9.13% Cholamandalam Investment And Finance Co. 0.07 8.5% Newer Grid Corpn. Of India Ltd. 2020 0.07 7.93% Power Grid Corpn. Of India Ltd. 2024 0.07 7.93% Power Grid Corpn. Of India Ltd. 2023 0.07 7.93% Power Grid Corpn. Of India Ltd. 2023 0.07 7.93% Power Grid Corpn. Of India Ltd. 2026 0.07 7.93% Power Grid Corpn. Of India Ltd. 2025 0.07 7.93% Power Grid Corpn. Of India Ltd. 2020 0.07 7.93% Power Grid Corpn. Of India Ltd. 2020 0.07 7.4% Gruh Finance Ltd. 2020 0.07
9.18% Housing Development Finance Corpn. Ltd. 2018 0.07 8.3% GAIL (India) Ltd. 2024 0.07 8.3% GAIL (India) Ltd. 2025 0.07 8.1% GAIL (India) Ltd. 2025 0.07 8.1% Fower Grid Corpn. Of India Ltd. 2030 0.07 8.5% India Infradebt Ltd 2020 0.07 8.5% Nuclear Power Corpn. Of India Ltd. 2019 0.07 8.5% Nuclear Power Grid Corpn. Of India Ltd. 2019 0.07 8.5% Nuclear Power Grid Corpn. Of India Ltd. 2019 0.07 8.49% NHPC Ltd. 2019 0.07 8.6% Indian Railway Finance Corpn. Ltd. 2019 0.07 9.13% Cholamandalam Investment And Finance Co. 0.07 8.5% Newer Grid Corpn. Of India Ltd. 2020 0.07 7.93% Power Grid Corpn. Of India Ltd. 2024 0.07 7.93% Power Grid Corpn. Of India Ltd. 2023 0.07 7.93% Power Grid Corpn. Of India Ltd. 2023 0.07 7.93% Power Grid Corpn. Of India Ltd. 2026 0.07 7.93% Power Grid Corpn. Of India Ltd. 2025 0.07 7.93% Power Grid Corpn. Of India Ltd. 2020 0.07 7.93% Power Grid Corpn. Of India Ltd. 2020 0.07 7.4% Gruh Finance Ltd. 2020 0.07
8.3% GAIL (India) Ltd. 2024 0.07 8.3% GAIL (India) Ltd. 2025 0.07 8.15% Power Grid Corpn. Of India Ltd. 2030 0.07 8.5% India Infradebt Ltd 2020 0.07 8.5% Nuclear Power Corpn. Of India Ltd. 2019 0.07 8.5% Nuclear Power Corpn. Of India Ltd. 2019 0.07 8.5% Nuclear Power Corpn. Of India Ltd. 2019 0.07 8.5% Nuclear Power Corpn. Of India Ltd. 2019 0.07 8.5% NHPC Ltd. 2019 0.07 8.5% NHPC Ltd. 2019 0.07 8.5% Indian Railway Finance Corpn. Ltd. 2019 0.07 9.13% Cholamandalam Investment And Finance Co. 0.07 8.15% Power Grid Corpn. Of India Ltd. 2020 0.07 8.54% NHPC Ltd. 2018 0.07 7.93% Power Grid Corpn. Of India Ltd. 2024 0.07 7.93% Power Grid Corpn. Of India Ltd. 2023 0.07 9.07% Rural Electrification Corpn. Ltd. 2018 0.07 7.93% Power Grid Corpn. Of India Ltd. 2027 0.07 7.93% Power Grid Corpn. Of India Ltd. 2025 0.07 7.93% Power Grid Corpn. Of India Ltd. 2020 0.07 7.93% Power Grid Corpn. Of India Ltd. 2020 0.07 <
8.3% GAIL (India) Ltd. 2024 0.07 8.3% GAIL (India) Ltd. 2025 0.07 8.15% Power Grid Corpn. Of India Ltd. 2030 0.07 8.5% India Infradebt Ltd 2020 0.07 8.5% Nuclear Power Corpn. Of India Ltd. 2019 0.07 8.5% Nuclear Power Corpn. Of India Ltd. 2019 0.07 8.5% Nuclear Power Corpn. Of India Ltd. 2019 0.07 8.5% Nuclear Power Corpn. Of India Ltd. 2019 0.07 8.5% NHPC Ltd. 2019 0.07 8.5% NHPC Ltd. 2019 0.07 8.5% Indian Railway Finance Corpn. Ltd. 2019 0.07 9.13% Cholamandalam Investment And Finance Co. 0.07 8.15% Power Grid Corpn. Of India Ltd. 2020 0.07 8.54% NHPC Ltd. 2018 0.07 7.93% Power Grid Corpn. Of India Ltd. 2024 0.07 7.93% Power Grid Corpn. Of India Ltd. 2023 0.07 9.07% Rural Electrification Corpn. Ltd. 2018 0.07 7.93% Power Grid Corpn. Of India Ltd. 2027 0.07 7.93% Power Grid Corpn. Of India Ltd. 2025 0.07 7.93% Power Grid Corpn. Of India Ltd. 2020 0.07 7.93% Power Grid Corpn. Of India Ltd. 2020 0.07 <
8.3% GAIL (India) Ltd. 2025 0.07 8.15% Power Grid Corpn. Of India Ltd. 2030 0.07 8.55% India Infradebt Ltd 2020 0.07 8.55% India Infradebt Ltd 2020 0.07 8.56% Nuclear Power Corpn. Of India Ltd. 2019 0.07 8.54% NHPC Ltd. 2019 0.07 8.45% NHPC Ltd. 2019 0.07 8.45% NHPC Ltd. 2019 0.07 8.45% Indian Railway Finance Corpn. Ltd. 2019 0.07 9.13% Cholamandalam Investment And Finance Co. 0.07 1.4. 2019 0.07 8.54% NHPC Ltd. 2018 0.07 7.93% Power Grid Corpn. Of India Ltd. 2020 0.07 7.93% Power Grid Corpn. Of India Ltd. 2024 0.07 7.93% Power Grid Corpn. Of India Ltd. 2023 0.07 7.93% Power Grid Corpn. Of India Ltd. 2023 0.07 7.93% Power Grid Corpn. Of India Ltd. 2027 0.07 7.93% Power Grid Corpn. Of India Ltd. 2027 0.07 7.93% Power Grid Corpn. Of India Ltd. 2025 0.07 7.93% Power Grid Corpn. Of India Ltd. 2020 0.07 7.93% Power Grid Corpn. Of India Ltd. 2020 0.07 7.93% Power Grid Corpn. Of India Ltd. 2020
8.15% Power Grid Corpn. Of India Ltd. 2030 0.07 8.55% India Infradebt Ltd 2020 0.07 8.55% Nuclear Power Corpn. Of India Ltd. 2019 0.07 8.5% Nuclear Power Corpn. Of India Ltd. 2019 0.07 8.5% Nuclear Power Corpn. Of India Ltd. 2019 0.07 8.5% Nuclear Power Grid Corpn. Of India Ltd. 2025 0.07 8.49% NHPC Ltd. 2019 0.07 8.6% Indian Railway Finance Corpn. Ltd. 2019 0.07 9.13% Cholamandalam Investment And Finance Co. 0.07 1.4. 2019 0.07 8.15% Power Grid Corpn. Of India Ltd. 2020 0.07 8.54% NHPC Ltd. 2018 0.07 7.93% Power Grid Corpn. Of India Ltd. 2023 0.07 9.07% Rural Electrification Corpn. Ltd. 2018 0.07 7.93% Power Grid Corpn. Of India Ltd. 2027 0.07 7.93% Power Grid Corpn. Of India Ltd. 2026 0.07 7.93% Power Grid Corpn. Of India Ltd. 2020 0.07 7.93% Power Grid Corpn. Of India Ltd. 2020 0.07 9.25% Power Grid Corpn. Of India Ltd. 2020 0.07 9.25% Power Grid Corpn. Of India Ltd. 2020 0.07 9.25% Nuclear Power Corpn. Of India Ltd. 2029 0.07
8.15% Power Grid Corpn. Of India Ltd. 2030 0.07 8.55% India Infradebt Ltd 2020 0.07 8.55% Nuclear Power Corpn. Of India Ltd. 2019 0.07 8.5% Nuclear Power Corpn. Of India Ltd. 2019 0.07 8.5% Nuclear Power Corpn. Of India Ltd. 2019 0.07 8.5% Nuclear Power Grid Corpn. Of India Ltd. 2025 0.07 8.49% NHPC Ltd. 2019 0.07 8.6% Indian Railway Finance Corpn. Ltd. 2019 0.07 9.13% Cholamandalam Investment And Finance Co. 0.07 1.4. 2019 0.07 8.15% Power Grid Corpn. Of India Ltd. 2020 0.07 8.54% NHPC Ltd. 2018 0.07 7.93% Power Grid Corpn. Of India Ltd. 2023 0.07 9.07% Rural Electrification Corpn. Ltd. 2018 0.07 7.93% Power Grid Corpn. Of India Ltd. 2027 0.07 7.93% Power Grid Corpn. Of India Ltd. 2026 0.07 7.93% Power Grid Corpn. Of India Ltd. 2020 0.07 7.93% Power Grid Corpn. Of India Ltd. 2020 0.07 9.25% Power Grid Corpn. Of India Ltd. 2020 0.07 9.25% Power Grid Corpn. Of India Ltd. 2020 0.07 9.25% Nuclear Power Corpn. Of India Ltd. 2029 0.07
8.55% India Infradebt Ltd 2020 0.07 8.5% Nuclear Power Corpn. 0f India Ltd. 2019 0.07 8.5% NuPC Ltd. 2019 0.07 8.5% NHPC Ltd. 2019 0.07 8.4% NHPC Ltd. 2019 0.07 8.4% NHPC Ltd. 2019 0.07 8.4% NHPC Ltd. 2019 0.07 8.6% Indian Railway Finance Corpn. Ltd. 2019 0.07 9.13% Cholamandalam Investment And Finance Co. 0.07 8.15% Power Grid Corpn. Of India Ltd. 2020 0.07 8.15% Power Grid Corpn. Of India Ltd. 2020 0.07 7.93% Power Grid Corpn. Of India Ltd. 2023 0.07 9.07% Rural Electrification Corpn. Ltd. 2018 0.07 7.93% Power Grid Corpn. Of India Ltd. 2027 0.07 7.93% Power Grid Corpn. Of India Ltd. 2025 0.07 7.33% Power Grid Corpn. Of India Ltd. 2025 0.07 7.4% Gruph. Of India Ltd. 2020 0.07 9.25% Power Grid Corpn. Of India Ltd. 2020 0.07 9.25% Power
8.5% Nuclear Power Corpn. Of India Ltd. 2019 0.07 8.54% NHPC Ltd. 2019 0.07 8.15% Power Grid Corpn. Of India Ltd. 2025 0.07 8.49% NHPC Ltd. 2019 0.07 8.6% Indian Railway Finance Corpn. Ltd. 2019 0.07 8.6% Indian Railway Finance Corpn. Ltd. 2019 0.07 8.15% Power Grid Corpn. Of India Ltd. 2020 0.07 8.15% Power Grid Corpn. Of India Ltd. 2020 0.07 8.54% NHPC Ltd. 2018 0.07 8.54% NHPC Ltd. 2018 0.07 7.93% Power Grid Corpn. Of India Ltd. 2024 0.07 7.93% Power Grid Corpn. Of India Ltd. 2023 0.07 9.07% Rural Electrification Corpn. Ltd. 2018 0.07 7.93% Power Grid Corpn. Of India Ltd. 2027 0.07 7.93% Power Grid Corpn. Of India Ltd. 2025 0.07 7.93% Power Grid Corpn. Of India Ltd. 2025 0.07 7.33% Power Grid Corpn. Of India Ltd. 2020 0.07 7.4% Gruh Finance Ltd. 2020 0.07 9.25% Power Grid Corpn. Of India Ltd. 2029 0.07 7.25% Nuclear Power Corpn. Of India Ltd. 2029 0.07 7.25% Nuclear Power Corpn. Of India Ltd. 2029 0.07
8.5% Nuclear Power Corpn. Of India Ltd. 2019 0.07 8.54% NHPC Ltd. 2019 0.07 8.15% Power Grid Corpn. Of India Ltd. 2025 0.07 8.49% NHPC Ltd. 2019 0.07 8.6% Indian Railway Finance Corpn. Ltd. 2019 0.07 8.6% Indian Railway Finance Corpn. Ltd. 2019 0.07 8.15% Power Grid Corpn. Of India Ltd. 2020 0.07 8.15% Power Grid Corpn. Of India Ltd. 2020 0.07 8.54% NHPC Ltd. 2018 0.07 8.54% NHPC Ltd. 2018 0.07 7.93% Power Grid Corpn. Of India Ltd. 2024 0.07 7.93% Power Grid Corpn. Of India Ltd. 2023 0.07 9.07% Rural Electrification Corpn. Ltd. 2018 0.07 7.93% Power Grid Corpn. Of India Ltd. 2027 0.07 7.93% Power Grid Corpn. Of India Ltd. 2025 0.07 7.93% Power Grid Corpn. Of India Ltd. 2025 0.07 7.33% Power Grid Corpn. Of India Ltd. 2020 0.07 7.4% Gruh Finance Ltd. 2020 0.07 9.25% Power Grid Corpn. Of India Ltd. 2029 0.07 7.25% Nuclear Power Corpn. Of India Ltd. 2029 0.07 7.25% Nuclear Power Corpn. Of India Ltd. 2029 0.07
8.54% NHPC Ltd. 2019 0.07 8.15% Power Grid Corpn. Of India Ltd. 2025 0.07 8.49% NHPC Ltd. 2019 0.07 8.6% Indian Railway Finance Corpn. Ltd. 2019 0.07 9.13% Cholamandalam Investment And Finance Co. 0.07 8.15% Power Grid Corpn. Of India Ltd. 2020 0.07 8.15% Power Grid Corpn. Of India Ltd. 2020 0.07 8.54% NHPC Ltd. 2018 0.07 7.93% Power Grid Corpn. Of India Ltd. 2024 0.07 7.93% Power Grid Corpn. Of India Ltd. 2023 0.07 8.95% Power Grid Corpn. Of India Ltd. 2023 0.07 7.93% Power Grid Corpn. Of India Ltd. 2018 0.07 7.93% Power Grid Corpn. Of India Ltd. 2027 0.07 7.93% Power Grid Corpn. Of India Ltd. 2025 0.07 7.93% Power Grid Corpn. Of India Ltd. 2025 0.07 7.33% Power Grid Corpn. Of India Ltd. 2020 0.07 9.25% Power Grid Corpn. Of India Ltd. 2020 0.07 9.25% Power Grid Corpn. Of India Ltd. 2020 0.07 7.25% Nuclear Power Corpn. Of India Ltd. 2029 0.07 7.25% Nuclear Power Corpn. Of India Ltd. 2029 0.07 7.25% Nuclear Power Corpn. Of India Ltd. 2029
8.15% Power Grid Corpn. Of India Ltd. 2025 0.07 8.49% NHPC Ltd. 2019 0.07 8.6% Indian Railway Finance Corpn. Ltd. 2019 0.07 9.13% Cholamandalam Investment And Finance Co. 0.07 1.td. 2019 0.07 8.15% Power Grid Corpn. Of India Ltd. 2020 0.07 8.15% Power Grid Corpn. Of India Ltd. 2020 0.07 8.54% NHPC Ltd. 2018 0.07 7.93% Power Grid Corpn. Of India Ltd. 2023 0.07 9.07% Rural Electrification Corpn. Ltd. 2018 0.07 9.35% Power Grid Corpn. Of India Ltd. 2027 0.07 7.93% Power Grid Corpn. Of India Ltd. 2026 0.07 7.93% Power Grid Corpn. Of India Ltd. 2025 0.07 7.93% Power Grid Corpn. Of India Ltd. 2025 0.07 7.93% Power Grid Corpn. Of India Ltd. 2020 0.07 7.93% Power Grid Corpn. Of India Ltd. 2020 0.07 9.25% Power Grid Corpn. Of India Ltd. 2019 0.07 7.4% Gruh Finance Ltd. 2020 0.07 7.25% Nuclear Power Corpn. Of India Ltd. 2019 0.07 7.25% Nuclear Power Corpn. Of India Ltd. 2029 0.07 7.25% Nuclear Power Corpn. Of India Ltd. 2029 0.07
8.15% Power Grid Corpn. Of India Ltd. 2025 0.07 8.49% NHPC Ltd. 2019 0.07 8.6% Indian Railway Finance Corpn. Ltd. 2019 0.07 9.13% Cholamandalam Investment And Finance Co. 0.07 1.td. 2019 0.07 8.15% Power Grid Corpn. Of India Ltd. 2020 0.07 8.15% Power Grid Corpn. Of India Ltd. 2020 0.07 8.54% NHPC Ltd. 2018 0.07 7.93% Power Grid Corpn. Of India Ltd. 2023 0.07 9.07% Rural Electrification Corpn. Ltd. 2018 0.07 9.35% Power Grid Corpn. Of India Ltd. 2027 0.07 7.93% Power Grid Corpn. Of India Ltd. 2026 0.07 7.93% Power Grid Corpn. Of India Ltd. 2025 0.07 7.93% Power Grid Corpn. Of India Ltd. 2025 0.07 7.93% Power Grid Corpn. Of India Ltd. 2020 0.07 7.93% Power Grid Corpn. Of India Ltd. 2020 0.07 9.25% Power Grid Corpn. Of India Ltd. 2019 0.07 7.4% Gruh Finance Ltd. 2020 0.07 7.25% Nuclear Power Corpn. Of India Ltd. 2019 0.07 7.25% Nuclear Power Corpn. Of India Ltd. 2029 0.07 7.25% Nuclear Power Corpn. Of India Ltd. 2029 0.07
8.49% NHPC Ltd. 2019 0.07 8.6% Indian Railway Finance Corpn. Ltd. 2019 0.07 9.13% Cholamandalam Investment And Finance Co. 0.07 8.15% Power Grid Corpn. Of India Ltd. 2020 0.07 8.15% Power Grid Corpn. Of India Ltd. 2020 0.07 7.93% Power Grid Corpn. Of India Ltd. 2024 0.07 7.93% Power Grid Corpn. Of India Ltd. 2023 0.07 9.07% Rural Electrification Corpn. Ltd. 2018 0.07 9.93% Power Grid Corpn. Of India Ltd. 2023 0.07 7.93% Power Grid Corpn. Of India Ltd. 2018 0.07 7.93% Power Grid Corpn. Of India Ltd. 2018 0.07 7.93% Power Grid Corpn. Of India Ltd. 2027 0.07 7.93% Power Grid Corpn. Of India Ltd. 2025 0.07 7.93% Power Grid Corpn. Of India Ltd. 2025 0.07 7.93% Power Grid Corpn. Of India Ltd. 2020 0.07 9.25% Power Grid Corpn. Of India Ltd. 2020 0.07 9.25% Nuclear Power Corpn. Of India Ltd. 2027 0.07 7.25% Nuclear Power Corpn. Of India Ltd. 2028 0.07 7.25% Nuclear Power Corpn. Of India Ltd. 2029 0.07 7.25% Nuclear Power Corpn. Of India Ltd. 2030 0.07 7.25%
8.49% NHPC Ltd. 2019 0.07 8.6% Indian Railway Finance Corpn. Ltd. 2019 0.07 9.13% Cholamandalam Investment And Finance Co. 0.07 8.15% Power Grid Corpn. Of India Ltd. 2020 0.07 8.15% Power Grid Corpn. Of India Ltd. 2020 0.07 7.93% Power Grid Corpn. Of India Ltd. 2024 0.07 7.93% Power Grid Corpn. Of India Ltd. 2023 0.07 9.07% Rural Electrification Corpn. Ltd. 2018 0.07 9.93% Power Grid Corpn. Of India Ltd. 2023 0.07 7.93% Power Grid Corpn. Of India Ltd. 2018 0.07 7.93% Power Grid Corpn. Of India Ltd. 2018 0.07 7.93% Power Grid Corpn. Of India Ltd. 2027 0.07 7.93% Power Grid Corpn. Of India Ltd. 2025 0.07 7.93% Power Grid Corpn. Of India Ltd. 2025 0.07 7.93% Power Grid Corpn. Of India Ltd. 2020 0.07 9.25% Power Grid Corpn. Of India Ltd. 2020 0.07 9.25% Nuclear Power Corpn. Of India Ltd. 2027 0.07 7.25% Nuclear Power Corpn. Of India Ltd. 2028 0.07 7.25% Nuclear Power Corpn. Of India Ltd. 2029 0.07 7.25% Nuclear Power Corpn. Of India Ltd. 2030 0.07 7.25%
8.6% Indian Railway Finance Corpn. Ltd. 2019 0.07 9.13% Cholamandalam Investment And Finance Co. 0.07 1.td. 2019 0.07 8.15% Power Grid Corpn. Of India Ltd. 2020 0.07 8.54% NHPC Ltd. 2018 0.07 7.93% Power Grid Corpn. Of India Ltd. 2024 0.07 7.93% Power Grid Corpn. Of India Ltd. 2023 0.07 9.07% Rural Electrification Corpn. Ltd. 2018 0.07 7.93% Power Grid Corpn. Of India Ltd. 2027 0.07 7.93% Power Grid Corpn. Of India Ltd. 2027 0.07 7.93% Power Grid Corpn. Of India Ltd. 2026 0.07 7.93% Power Grid Corpn. Of India Ltd. 2025 0.07 7.93% Power Grid Corpn. Of India Ltd. 2020 0.07 7.93% Power Grid Corpn. Of India Ltd. 2020 0.07 9.25% Power Grid Corpn. Of India Ltd. 2020 0.07 9.25% Power Grid Corpn. Of India Ltd. 2019 0.07 7.25% Nuclear Power Corpn. Of India Ltd. 2027 0.07 7.25% Nuclear Power Corpn. Of India Ltd. 2028 0.07 7.25% Nuclear Power Corpn. Of India Ltd. 2029 0.07 7.25% Nuclear Power Corpn. Of India Ltd. 2030 0.07 7.25% Nuclear Power Corpn. Of India L
9.13% Cholamandalam Investment And Finance Co. 0.07 Ltd. 2019 0.07 8.15% Power Grid Corpn. Of India Ltd. 2020 0.07 8.54% NHPC Ltd. 2018 0.07 7.93% Power Grid Corpn. Of India Ltd. 2024 0.07 7.93% Power Grid Corpn. Of India Ltd. 2023 0.07 9.07% Rural Electrification Corpn. Ltd. 2018 0.07 7.93% Power Grid Corpn. Of India Ltd. 2027 0.07 7.93% Power Grid Corpn. Of India Ltd. 2027 0.07 7.93% Power Grid Corpn. Of India Ltd. 2026 0.07 7.93% Power Grid Corpn. Of India Ltd. 2025 0.07 7.93% Power Grid Corpn. Of India Ltd. 2025 0.07 7.93% Power Grid Corpn. Of India Ltd. 2020 0.07 9.25% Power Grid Corpn. Of India Ltd. 2020 0.07 9.25% Power Grid Corpn. Of India Ltd. 2020 0.07 7.25% Nuclear Power Corpn. Of India Ltd. 2027 0.07 7.25% Nuclear Power Corpn. Of India Ltd. 2028 0.07 7.25% Nuclear Power Corpn. Of India Ltd. 2029 0.07 7.25% Nuclear Power Corpn. Of India Ltd. 2030 0.07 7.25% Nuclear Power Corpn. Of India Ltd. 2030 0.07 7.25% Nuclear Power Corpn. Of India L
9.13% Cholamandalam Investment And Finance Co. 0.07 Ltd. 2019 0.07 8.15% Power Grid Corpn. Of India Ltd. 2020 0.07 8.54% NHPC Ltd. 2018 0.07 7.93% Power Grid Corpn. Of India Ltd. 2024 0.07 7.93% Power Grid Corpn. Of India Ltd. 2023 0.07 9.07% Rural Electrification Corpn. Ltd. 2018 0.07 7.93% Power Grid Corpn. Of India Ltd. 2027 0.07 7.93% Power Grid Corpn. Of India Ltd. 2027 0.07 7.93% Power Grid Corpn. Of India Ltd. 2026 0.07 7.93% Power Grid Corpn. Of India Ltd. 2025 0.07 7.93% Power Grid Corpn. Of India Ltd. 2025 0.07 7.93% Power Grid Corpn. Of India Ltd. 2020 0.07 9.25% Power Grid Corpn. Of India Ltd. 2020 0.07 9.25% Power Grid Corpn. Of India Ltd. 2020 0.07 7.25% Nuclear Power Corpn. Of India Ltd. 2027 0.07 7.25% Nuclear Power Corpn. Of India Ltd. 2028 0.07 7.25% Nuclear Power Corpn. Of India Ltd. 2029 0.07 7.25% Nuclear Power Corpn. Of India Ltd. 2030 0.07 7.25% Nuclear Power Corpn. Of India Ltd. 2030 0.07 7.25% Nuclear Power Corpn. Of India L
Ltd. 2019 UU7 8.15% Power Grid Corpn. Of India Ltd. 2020 0.07 8.54% NHPC Ltd. 2018 0.07 7.93% Power Grid Corpn. Of India Ltd. 2024 0.07 7.93% Power Grid Corpn. Of India Ltd. 2023 0.07 9.07% Rural Electrification Corpn. Ltd. 2018 0.07 9.39% Power Grid Corpn. Of India Ltd. 2023 0.07 7.93% Power Grid Corpn. Of India Ltd. 2018 0.07 7.93% Power Grid Corpn. Of India Ltd. 2026 0.07 7.93% Power Grid Corpn. Of India Ltd. 2025 0.07 7.93% Power Grid Corpn. Of India Ltd. 2025 0.07 7.33% Power Grid Corpn. Of India Ltd. 2020 0.07 7.4% Gruh Finance Ltd. 2020 0.07 9.25% Power Grid Corpn. Of India Ltd. 2019 0.07 7.25% Nuclear Power Corpn. Of India Ltd. 2027 0.07 7.25% Nuclear Power Corpn. Of India Ltd. 2029 0.07 7.25% Nuclear Power Corpn. Of India Ltd. 2029 0.07 7.25% Nuclear Power Corpn. Of India Ltd. 2029 0.07 7.25% Nuclear Power Corpn. Of India Ltd. 2029 0.07 7.25% Nuclear Power Corpn. Of India Ltd. 2030 0.07 7.25% Nuclear Power Corpn. Of India Ltd. 2030
Ltd. 2019 0.07 8.15% Power Grid Corpn. 0f India Ltd. 2020 0.07 8.54% NHPC Ltd. 2018 0.07 7.93% Power Grid Corpn. 0f India Ltd. 2024 0.07 7.93% Power Grid Corpn. 0f India Ltd. 2023 0.07 9.07% Rural Electrification Corpn. Ltd. 2018 0.07 7.93% Power Grid Corpn. 0f India Ltd. 2027 0.07 7.93% Power Grid Corpn. 0f India Ltd. 2027 0.07 7.93% Power Grid Corpn. 0f India Ltd. 2025 0.07 7.93% Power Grid Corpn. 0f India Ltd. 2025 0.07 7.93% Power Grid Corpn. 0f India Ltd. 2025 0.07 7.93% Power Grid Corpn. 0f India Ltd. 2025 0.07 7.4% Gruh Finance Ltd. 2020 0.07 9.25% Power Grid Corpn. 0f India Ltd. 2020 0.07 9.64% Power Grid Corpn. 0f India Ltd. 2027 0.07 7.25% Nuclear Power Corpn. 0f India Ltd. 2028 0.07 7.25% Nuclear Power Corpn. 0f India Ltd. 2029 0.07 7.25% Nuclear Power Corpn. 0f India Ltd. 2030 0.07 7.25% Nuclear Power Corpn. 0f India Ltd. 2030 0.07 7.25% Nuclear Power Corpn. 0f India Ltd. 2030 0.07 7.25% Nuclear Power Corpn. 0f India Ltd. 2030
8.54% NHPC Ltd. 2018 0.07 7.93% Power Grid Corpn. Of India Ltd. 2024 0.07 7.93% Power Grid Corpn. Of India Ltd. 2023 0.07 9.07% Rural Electrification Corpn. Ltd. 2018 0.07 9.07% Rural Electrification Corpn. Ltd. 2018 0.07 7.93% Power Grid Corpn. Of India Ltd. 2027 0.07 7.93% Power Grid Corpn. Of India Ltd. 2026 0.07 7.93% Power Grid Corpn. Of India Ltd. 2026 0.07 7.93% Power Grid Corpn. Of India Ltd. 2025 0.07 7.39% Power Grid Corpn. Of India Ltd. 2020 0.07 7.4% Gruh Finance Ltd. 2020 0.07 9.25% Power Grid Corpn. Of India Ltd. 2019 0.07 7.25% Nuclear Power Corpn. Of India Ltd. 2027 0.07 7.25% Nuclear Power Corpn. Of India Ltd. 2028 0.07 7.25% Nuclear Power Corpn. Of India Ltd. 2028 0.07 7.25% Nuclear Power Corpn. Of India Ltd. 2028 0.07 7.25% Nuclear Power Corpn. Of India Ltd. 2018 0.07 7.25% Nuclear Powe
8.54% NHPC Ltd. 2018 0.07 7.93% Power Grid Corpn. Of India Ltd. 2024 0.07 7.93% Power Grid Corpn. Of India Ltd. 2023 0.07 9.07% Rural Electrification Corpn. Ltd. 2018 0.07 9.07% Rural Electrification Corpn. Ltd. 2018 0.07 7.93% Power Grid Corpn. Of India Ltd. 2027 0.07 7.93% Power Grid Corpn. Of India Ltd. 2026 0.07 7.93% Power Grid Corpn. Of India Ltd. 2026 0.07 7.93% Power Grid Corpn. Of India Ltd. 2025 0.07 7.39% Power Grid Corpn. Of India Ltd. 2020 0.07 7.4% Gruh Finance Ltd. 2020 0.07 9.25% Power Grid Corpn. Of India Ltd. 2019 0.07 7.25% Nuclear Power Corpn. Of India Ltd. 2027 0.07 7.25% Nuclear Power Corpn. Of India Ltd. 2028 0.07 7.25% Nuclear Power Corpn. Of India Ltd. 2028 0.07 7.25% Nuclear Power Corpn. Of India Ltd. 2028 0.07 7.25% Nuclear Power Corpn. Of India Ltd. 2018 0.07 7.25% Nuclear Powe
7.93% Power Grid Corpn. Of India Ltd. 2024 0.07 7.93% Power Grid Corpn. Of India Ltd. 2023 0.07 9.07% Rural Electrification Corpn. Ltd. 2018 0.07 8.95% Power Finance Corpn. Ltd. 2018 0.07 7.93% Power Grid Corpn. Of India Ltd. 2027 0.07 7.93% Power Grid Corpn. Of India Ltd. 2027 0.07 7.93% Power Grid Corpn. Of India Ltd. 2025 0.07 7.93% Power Grid Corpn. Of India Ltd. 2025 0.07 7.93% Power Grid Corpn. Of India Ltd. 2025 0.07 7.93% Power Grid Corpn. Of India Ltd. 2020 0.07 9.25% Power Grid Corpn. Of India Ltd. 2020 0.07 9.64% Power Grid Corpn. Of India Ltd. 2027 0.07 7.25% Nuclear Power Corpn. Of India Ltd. 2028 0.07 7.25% Nuclear Power Corpn. Of India Ltd. 2029 0.07 7.25% Nuclear Power Corpn. Of India Ltd. 2029 0.07 7.25% Nuclear Power Corpn. Of India Ltd. 2030 0.07 7.25% Nuclear Power Corpn. Of India Ltd. 2030 0.07 7.25% Nuclear Power Corpn. Of India Ltd. 2030 0.07 7.25% Nuclear Power Corpn. Of India Ltd. 2030 0.07 7.25% Nuclear Power Corpn. Of India Ltd. 2030 0.07 7.25% Nuclear Power Corpn. Of India Ltd. 2030
7.93% Power Grid Corpn. Of India Ltd. 2023 0.07 9.07% Rural Electrification Corpn. Ltd. 2018 0.07 8.95% Power Finance Corpn. Ltd. 2018 0.07 7.93% Power Grid Corpn. Of India Ltd. 2027 0.07 7.93% Power Grid Corpn. Of India Ltd. 2026 0.07 7.93% Power Grid Corpn. Of India Ltd. 2025 0.07 7.93% Power Grid Corpn. Of India Ltd. 2025 0.07 7.4% Gruh Finance Ltd. 2020 0.07 9.25% Power Grid Corpn. Of India Ltd. 2020 0.07 9.64% Power Grid Corpn. Of India Ltd. 2027 0.07 7.25% Nuclear Power Corpn. Of India Ltd. 2028 0.07 7.25% Nuclear Power Corpn. Of India Ltd. 2029 0.07 7.25% Nuclear Power Corpn. Of India Ltd. 2029 0.07 7.25% Nuclear Power Corpn. Of India Ltd. 2030 0.07 7.25% Nuclear Power Corpn. Of India Ltd. 2030 0.07 7.25% Nuclear Power Corpn. Of India Ltd. 2030 0.07 7.25% Nuclear Power Corpn. Of India Ltd. 2030 0.07 7.25% Nuclear Power Corpn. Of India Ltd. 2030 0.07 7.25% Nuclear Power Corpn. Of India Ltd. 2030 0.07 7.25% Nuclear Power Corpn. Of India Ltd. 2030 0.07 7.25% Nuclear Power Corpn. Of India Ltd. 2030 0.0
7.93% Power Grid Corpn. Of India Ltd. 2023 0.07 9.07% Rural Electrification Corpn. Ltd. 2018 0.07 8.95% Power Finance Corpn. Ltd. 2018 0.07 7.93% Power Grid Corpn. Of India Ltd. 2027 0.07 7.93% Power Grid Corpn. Of India Ltd. 2026 0.07 7.93% Power Grid Corpn. Of India Ltd. 2025 0.07 7.93% Power Grid Corpn. Of India Ltd. 2025 0.07 7.4% Gruh Finance Ltd. 2020 0.07 9.25% Power Grid Corpn. Of India Ltd. 2020 0.07 9.64% Power Grid Corpn. Of India Ltd. 2027 0.07 7.25% Nuclear Power Corpn. Of India Ltd. 2028 0.07 7.25% Nuclear Power Corpn. Of India Ltd. 2029 0.07 7.25% Nuclear Power Corpn. Of India Ltd. 2029 0.07 7.25% Nuclear Power Corpn. Of India Ltd. 2030 0.07 7.25% Nuclear Power Corpn. Of India Ltd. 2030 0.07 7.25% Nuclear Power Corpn. Of India Ltd. 2030 0.07 7.25% Nuclear Power Corpn. Of India Ltd. 2030 0.07 7.25% Nuclear Power Corpn. Of India Ltd. 2030 0.07 7.25% Nuclear Power Corpn. Of India Ltd. 2030 0.07 7.25% Nuclear Power Corpn. Of India Ltd. 2030 0.07 7.25% Nuclear Power Corpn. Of India Ltd. 2030 0.0
9.07% Rural Electrification Corpn. Ltd. 2018 0.07 8.95% Power Finance Corpn. Ltd. 2018 0.07 7.93% Power Grid Corpn. Of India Ltd. 2027 0.07 7.93% Power Grid Corpn. Of India Ltd. 2026 0.07 7.93% Power Grid Corpn. Of India Ltd. 2026 0.07 7.93% Power Grid Corpn. Of India Ltd. 2025 0.07 7.4% Gruh Finance Ltd. 2020 0.07 9.25% Power Grid Corpn. Of India Ltd. 2020 0.07 9.64% Power Grid Corpn. Of India Ltd. 2019 0.07 7.25% Nuclear Power Corpn. Of India Ltd. 2027 0.07 7.25% Nuclear Power Corpn. Of India Ltd. 2028 0.07 7.25% Nuclear Power Corpn. Of India Ltd. 2029 0.07 7.25% Nuclear Power Corpn. Of India Ltd. 2029 0.07 7.25% Nuclear Power Corpn. Of India Ltd. 2030 0.07 7.25% Nuclear Power Corpn. Of India Ltd. 2030 0.07 7.25% Nuclear Power Corpn. Of India Ltd. 2030 0.07 7.25% Nuclear Power Corpn. Of India Ltd. 2030 0.07 7.25% Nuclear Power Corpn. Of India Ltd. 2030 0.07 7.25% Nuclear Power Corpn. Of India Ltd. 2030 0.07 9.95% State Bank Of Hyderabad 2018 0.07
8.95% Power Finance Corpn. Ltd. 2018 0.07 7.93% Power Grid Corpn. Of India Ltd. 2027 0.07 7.93% Power Grid Corpn. Of India Ltd. 2026 0.07 7.93% Power Grid Corpn. Of India Ltd. 2026 0.07 7.93% Power Grid Corpn. Of India Ltd. 2025 0.07 7.4% Gruh Finance Ltd. 2020 0.07 9.25% Power Grid Corpn. Of India Ltd. 2020 0.07 9.64% Power Grid Corpn. Of India Ltd. 2019 0.07 7.25% Nuclear Power Corpn. Of India Ltd. 2027 0.07 7.25% Nuclear Power Corpn. Of India Ltd. 2028 0.07 7.25% Nuclear Power Corpn. Of India Ltd. 2029 0.07 7.25% Nuclear Power Corpn. Of India Ltd. 2029 0.07 7.25% Nuclear Power Corpn. Of India Ltd. 2029 0.07 7.25% Nuclear Power Corpn. Of India Ltd. 2030 0.07 7.25% Nuclear Power Corpn. Of India Ltd. 2030 0.07 7.25% Nuclear Power Corpn. Of India Ltd. 2030 0.07 7.25% Nuclear Power Corpn. Of India Ltd. 2030 0.07 7.25% Nuclear Power Corpn. Of India Ltd. 2031 0.07 9.95% State Bank Of Hyderabad 2018 0.07 9.39% Rural Electrification Corpn. Ltd. 2019 0.07
8.95% Power Finance Corpn. Ltd. 2018 0.07 7.93% Power Grid Corpn. Of India Ltd. 2027 0.07 7.93% Power Grid Corpn. Of India Ltd. 2026 0.07 7.93% Power Grid Corpn. Of India Ltd. 2026 0.07 7.93% Power Grid Corpn. Of India Ltd. 2025 0.07 7.4% Gruh Finance Ltd. 2020 0.07 9.25% Power Grid Corpn. Of India Ltd. 2020 0.07 9.64% Power Grid Corpn. Of India Ltd. 2019 0.07 7.25% Nuclear Power Corpn. Of India Ltd. 2027 0.07 7.25% Nuclear Power Corpn. Of India Ltd. 2028 0.07 7.25% Nuclear Power Corpn. Of India Ltd. 2029 0.07 7.25% Nuclear Power Corpn. Of India Ltd. 2029 0.07 7.25% Nuclear Power Corpn. Of India Ltd. 2029 0.07 7.25% Nuclear Power Corpn. Of India Ltd. 2030 0.07 7.25% Nuclear Power Corpn. Of India Ltd. 2030 0.07 7.25% Nuclear Power Corpn. Of India Ltd. 2030 0.07 7.25% Nuclear Power Corpn. Of India Ltd. 2030 0.07 7.25% Nuclear Power Corpn. Of India Ltd. 2031 0.07 9.95% State Bank Of Hyderabad 2018 0.07 9.39% Rural Electrification Corpn. Ltd. 2019 0.07
7.93% Power Grid Corpn. Of India Ltd. 2027 0.07 7.93% Power Grid Corpn. Of India Ltd. 2026 0.07 7.33% Power Grid Corpn. Of India Ltd. 2025 0.07 7.4% Gruh Finance Ltd. 2020 0.07 9.25% Power Grid Corpn. Of India Ltd. 2020 0.07 9.25% Power Grid Corpn. Of India Ltd. 2019 0.07 9.64% Power Grid Corpn. Of India Ltd. 2019 0.07 7.25% Nuclear Power Corpn. Of India Ltd. 2028 0.07 7.25% Nuclear Power Corpn. Of India Ltd. 2029 0.07 7.25% Nuclear Power Corpn. Of India Ltd. 2029 0.07 7.25% Nuclear Power Corpn. Of India Ltd. 2029 0.07 7.25% Nuclear Power Corpn. Of India Ltd. 2018 0.07 7.25% Nuclear Power Corpn. Of India Ltd. 2030 0.07 7.25% Nuclear Power Corpn. Of India Ltd. 2031 0.07 7.25% Nuclear Power Corpn. Of India Ltd. 2031 0.07 7.25% Nuclear Power Corpn. Of India Ltd. 2031 0.07 9.95% State Bank Of Hyderabad 2018 0.07 9.39%
7.93% Power Grid Corpn. Of India Ltd. 2027 0.07 7.93% Power Grid Corpn. Of India Ltd. 2026 0.07 7.33% Power Grid Corpn. Of India Ltd. 2025 0.07 7.4% Gruh Finance Ltd. 2020 0.07 9.25% Power Grid Corpn. Of India Ltd. 2020 0.07 9.25% Power Grid Corpn. Of India Ltd. 2019 0.07 9.64% Power Grid Corpn. Of India Ltd. 2019 0.07 7.25% Nuclear Power Corpn. Of India Ltd. 2028 0.07 7.25% Nuclear Power Corpn. Of India Ltd. 2029 0.07 7.25% Nuclear Power Corpn. Of India Ltd. 2029 0.07 7.25% Nuclear Power Corpn. Of India Ltd. 2029 0.07 7.25% Nuclear Power Corpn. Of India Ltd. 2018 0.07 7.25% Nuclear Power Corpn. Of India Ltd. 2030 0.07 7.25% Nuclear Power Corpn. Of India Ltd. 2031 0.07 7.25% Nuclear Power Corpn. Of India Ltd. 2031 0.07 7.25% Nuclear Power Corpn. Of India Ltd. 2031 0.07 9.95% State Bank Of Hyderabad 2018 0.07 9.39%
7.93% Power Grid Corpn. Of India Ltd. 2026 0.07 7.93% Power Grid Corpn. Of India Ltd. 2025 0.07 7.4% Gruh Finance Ltd. 2020 0.07 9.25% Power Grid Corpn. Of India Ltd. 2020 0.07 9.64% Power Grid Corpn. Of India Ltd. 2019 0.07 7.25% Nuclear Power Corpn. Of India Ltd. 2027 0.07 7.25% Nuclear Power Corpn. Of India Ltd. 2028 0.07 7.25% Nuclear Power Corpn. Of India Ltd. 2029 0.07 7.25% Nuclear Power Corpn. Of India Ltd. 2029 0.07 7.25% Nuclear Power Corpn. Of India Ltd. 2029 0.07 7.25% Nuclear Power Corpn. Of India Ltd. 2018 0.07 7.25% Nuclear Power Corpn. Of India Ltd. 2030 0.07 7.25% Nuclear Power Corpn. Of India Ltd. 2030 0.07 7.25% Nuclear Power Corpn. Of India Ltd. 2030 0.07 7.25% Nuclear Power Corpn. Of India Ltd. 2030 0.07 9.95% State Bank Of Hyderabad 2018 0.07 9.39% Rural Electrification Corpn. Ltd. 2019 0.07
7.93% Power Grid Corpn. Of India Ltd. 2025 0.07 7.4% Gruh Finance Ltd. 2020 0.07 9.25% Power Grid Corpn. Of India Ltd. 2020 0.07 9.64% Power Grid Corpn. Of India Ltd. 2019 0.07 7.25% Nuclear Power Corpn. Of India Ltd. 2027 0.07 7.25% Nuclear Power Corpn. Of India Ltd. 2028 0.07 7.25% Nuclear Power Corpn. Of India Ltd. 2028 0.07 7.25% Nuclear Power Corpn. Of India Ltd. 2028 0.07 7.25% Nuclear Power Corpn. Of India Ltd. 2018 0.07 7.25% Nuclear Power Corpn. Of India Ltd. 2018 0.07 7.25% Nuclear Power Corpn. Of India Ltd. 2030 0.07 7.25% Nuclear Power Corpn. Of India Ltd. 2030 0.07 7.25% Nuclear Power Corpn. Of India Ltd. 2030 0.07 7.25% Nuclear Power Corpn. Of India Ltd. 2030 0.07 7.25% Nuclear Power Corpn. Of India Ltd. 2031 0.07 9.95% State Bank Of Hyderabad 2018 0.07 9.39% Rural Electrification Corpn. Ltd. 2019 0.07
7.93% Power Grid Corpn. Of India Ltd. 2025 0.07 7.4% Gruh Finance Ltd. 2020 0.07 9.25% Power Grid Corpn. Of India Ltd. 2020 0.07 9.64% Power Grid Corpn. Of India Ltd. 2019 0.07 7.25% Nuclear Power Corpn. Of India Ltd. 2027 0.07 7.25% Nuclear Power Corpn. Of India Ltd. 2028 0.07 7.25% Nuclear Power Corpn. Of India Ltd. 2028 0.07 7.25% Nuclear Power Corpn. Of India Ltd. 2028 0.07 7.25% Nuclear Power Corpn. Of India Ltd. 2018 0.07 7.25% Nuclear Power Corpn. Of India Ltd. 2018 0.07 7.25% Nuclear Power Corpn. Of India Ltd. 2030 0.07 7.25% Nuclear Power Corpn. Of India Ltd. 2030 0.07 7.25% Nuclear Power Corpn. Of India Ltd. 2030 0.07 7.25% Nuclear Power Corpn. Of India Ltd. 2030 0.07 7.25% Nuclear Power Corpn. Of India Ltd. 2031 0.07 9.95% State Bank Of Hyderabad 2018 0.07 9.39% Rural Electrification Corpn. Ltd. 2019 0.07
7.4% Gruh Finance Ltd. 2020 0.07 9.25% Power Grid Corpn. Of India Ltd. 2020 0.07 9.64% Power Grid Corpn. Of India Ltd. 2019 0.07 7.25% Nuclear Power Corpn. Of India Ltd. 2027 0.07 7.25% Nuclear Power Corpn. Of India Ltd. 2028 0.07 7.25% Nuclear Power Corpn. Of India Ltd. 2028 0.07 7.25% Nuclear Power Corpn. Of India Ltd. 2028 0.07 7.25% Nuclear Power Corpn. Of India Ltd. 2018 0.07 7.25% Nuclear Power Corpn. Of India Ltd. 2018 0.07 7.25% Nuclear Power Corpn. Of India Ltd. 2030 0.07 7.25% Nuclear Power Corpn. Of India Ltd. 2030 0.07 7.25% Nuclear Power Corpn. Of India Ltd. 2030 0.07 7.25% Nuclear Power Corpn. Of India Ltd. 2031 0.07 9.95% State Bank Of Hyderabad 2018 0.07 9.39% Rural Electrification Corpn. Ltd. 2019 0.07
9.25% Power Grid Corpn. Of India Ltd. 2020 0.07 9.64% Power Grid Corpn. Of India Ltd. 2019 0.07 7.25% Nuclear Power Corpn. Of India Ltd. 2027 0.07 7.25% Nuclear Power Corpn. Of India Ltd. 2028 0.07 7.25% Nuclear Power Corpn. Of India Ltd. 2028 0.07 10.6% Indian Railway Finance Corpn. Ltd. 2018 0.07 7.25% Nuclear Power Corpn. Of India Ltd. 2020 0.07 7.25% Nuclear Power Corpn. Of India Ltd. 2030 0.07 7.25% Nuclear Power Corpn. Of India Ltd. 2030 0.07 7.25% Nuclear Power Corpn. Of India Ltd. 2030 0.07 7.25% Nuclear Power Corpn. Of India Ltd. 2031 0.07 9.95% State Bank Of Hyderabad 2018 0.07 9.39% Rural Electrification Corpn. Ltd. 2019 0.07
9.25% Power Grid Corpn. Of India Ltd. 2020 0.07 9.64% Power Grid Corpn. Of India Ltd. 2019 0.07 7.25% Nuclear Power Corpn. Of India Ltd. 2027 0.07 7.25% Nuclear Power Corpn. Of India Ltd. 2028 0.07 7.25% Nuclear Power Corpn. Of India Ltd. 2028 0.07 10.6% Indian Railway Finance Corpn. Ltd. 2018 0.07 7.25% Nuclear Power Corpn. Of India Ltd. 2020 0.07 7.25% Nuclear Power Corpn. Of India Ltd. 2030 0.07 7.25% Nuclear Power Corpn. Of India Ltd. 2030 0.07 7.25% Nuclear Power Corpn. Of India Ltd. 2030 0.07 7.25% Nuclear Power Corpn. Of India Ltd. 2031 0.07 9.95% State Bank Of Hyderabad 2018 0.07 9.39% Rural Electrification Corpn. Ltd. 2019 0.07
9.64% Power Grid Corpn. Of India Ltd. 2019 0.07 7.25% Nuclear Power Corpn. Of India Ltd. 2027 0.07 7.25% Nuclear Power Corpn. Of India Ltd. 2028 0.07 7.25% Nuclear Power Corpn. Of India Ltd. 2029 0.07 10.6% Indian Railway Finance Corpn. Ltd. 2018 0.07 7.25% Nuclear Power Corpn. Of India Ltd. 2030 0.07 7.25% Nuclear Power Corpn. Of India Ltd. 2030 0.07 7.25% Nuclear Power Corpn. Of India Ltd. 2030 0.07 7.25% Nuclear Power Corpn. Of India Ltd. 2030 0.07 7.25% Nuclear Power Corpn. Of India Ltd. 2031 0.07 9.95% State Bank Of Hyderabad 2018 0.07 9.39% Rural Electrification Corpn. Ltd. 2019 0.07
7.25% Nuclear Power Corpn. Of India Ltd. 2027 0.07 7.25% Nuclear Power Corpn. Of India Ltd. 2028 0.07 7.25% Nuclear Power Corpn. Of India Ltd. 2029 0.07 7.6% Indian Railway Finance Corpn. Ltd. 2018 0.07 7.25% Nuclear Power Corpn. Of India Ltd. 2030 0.07 7.25% Nuclear Power Corpn. Of India Ltd. 2030 0.07 7.25% Nuclear Power Corpn. Of India Ltd. 2030 0.07 7.25% Nuclear Power Corpn. Of India Ltd. 2031 0.07 9.95% State Bank Of Hyderabad 2018 0.07 9.39% Rural Electrification Corpn. Ltd. 2019 0.07
7.25% Nuclear Power Corpn. Of India Ltd. 2027 0.07 7.25% Nuclear Power Corpn. Of India Ltd. 2028 0.07 7.25% Nuclear Power Corpn. Of India Ltd. 2029 0.07 7.6% Indian Railway Finance Corpn. Ltd. 2018 0.07 7.25% Nuclear Power Corpn. Of India Ltd. 2030 0.07 7.25% Nuclear Power Corpn. Of India Ltd. 2030 0.07 7.25% Nuclear Power Corpn. Of India Ltd. 2030 0.07 7.25% Nuclear Power Corpn. Of India Ltd. 2031 0.07 9.95% State Bank Of Hyderabad 2018 0.07 9.39% Rural Electrification Corpn. Ltd. 2019 0.07
7.25% Nuclear Power Corpn. Of India Ltd. 2028 0.07 7.25% Nuclear Power Corpn. Of India Ltd. 2029 0.07 10.6% Indian Railway Finance Corpn. Ltd. 2018 0.07 7.25% Nuclear Power Corpn. Of India Ltd. 2030 0.07 7.25% Nuclear Power Corpn. Of India Ltd. 2030 0.07 7.25% Nuclear Power Corpn. Of India Ltd. 2031 0.07 9.95% State Bank Of Hyderabad 2018 0.07 9.39% Rural Electrification Corpn. Ltd. 2019 0.07
7.25% Nuclear Power Corpn. Of India Ltd. 2028 0.07 7.25% Nuclear Power Corpn. Of India Ltd. 2029 0.07 10.6% Indian Railway Finance Corpn. Ltd. 2018 0.07 7.25% Nuclear Power Corpn. Of India Ltd. 2030 0.07 7.25% Nuclear Power Corpn. Of India Ltd. 2030 0.07 7.25% Nuclear Power Corpn. Of India Ltd. 2031 0.07 9.95% State Bank Of Hyderabad 2018 0.07 9.39% Rural Electrification Corpn. Ltd. 2019 0.07
7.25% Nuclear Power Corpn. Of India Ltd. 2029 0.07 10.6% Indian Railway Finance Corpn. Ltd. 2018 0.07 7.25% Nuclear Power Corpn. Of India Ltd. 2030 0.07 7.25% Nuclear Power Corpn. Of India Ltd. 2031 0.07 9.95% State Bank Of Hyderabad 2018 0.07 9.39% Rural Electrification Corpn. Ltd. 2019 0.07
10.6% Indian Railway Finance Corpn. Ltd. 2018 0.07 7.25% Nuclear Power Corpn. Of India Ltd. 2030 0.07 7.25% Nuclear Power Corpn. Of India Ltd. 2031 0.07 9.95% State Bank Of Hyderabad 2018 0.07 9.39% Rural Electrification Corpn. Ltd. 2019 0.07
10.6% Indian Railway Finance Corpn. Ltd. 2018 0.07 7.25% Nuclear Power Corpn. Of India Ltd. 2030 0.07 7.25% Nuclear Power Corpn. Of India Ltd. 2031 0.07 9.95% State Bank Of Hyderabad 2018 0.07 9.39% Rural Electrification Corpn. Ltd. 2019 0.07
7.25% Nuclear Power Corpn. Of India Ltd. 2030 0.07 7.25% Nuclear Power Corpn. Of India Ltd. 2031 0.07 9.95% State Bank Of Hyderabad 2018 0.07 9.39% Rural Electrification Corpn. Ltd. 2019 0.07
7.25% Nuclear Power Corpn. Of India Ltd. 2031 0.07 9.95% State Bank Of Hyderabad 2018 0.07 9.39% Rural Electrification Corpn. Ltd. 2019 0.07
7.25% Nuclear Power Corpn. Of India Ltd. 2031 0.07 9.95% State Bank Of Hyderabad 2018 0.07 9.39% Rural Electrification Corpn. Ltd. 2019 0.07
9.95% State Bank 0f Hyderabad 2018 0.07 9.39% Rural Electrification Corpn. Ltd. 2019 0.07
9.39% Rural Electrification Corpn. Ltd. 2019 0.07
9.39% Rural Electrification Corpn. Ltd. 2019 0.07
0.02 70 FUWELOLU LULUL ULINOId LIN ZUSU 1117
10% HDB Financial Services Ltd 2019 0.07
7.93% Power Grid Corpn. Of India Ltd. 2028 0.07
8.4% Nuclear Power Corpn. Of India Ltd. 2028 0.06
9.5% Housing Development Finance Corpn. Ltd. 2022 0.06
9.25% LIC Housing Finance Ltd. 2022 0.06
9.61% Power Finance Corpn. Ltd. 2021 0.06
8.9% Steel Authority Of India Ltd. 2019 0.06
11% Power Finance Corpn. Ltd. 2018 0.06
11.08% LIC Housing Finance Ltd. 2018 0.06
U.U0

8.4% Nuclear Power Corpn. Of India Ltd. 2029 0.04 11.15% Housing Development Finance Corpn. Ltd. 2018 0.04 8.13% Power Grid Corpn. Of India Ltd. 2031 0.04 8.13% Power Grid Corpn. Of India Ltd. 2030 0.04 8.13% Power Grid Corpn. Of India Ltd. 2029 0.04 8.13% Power Grid Corpn. Of India Ltd. 2029 0.04 8.13% Power Grid Corpn. Of India Ltd. 2021 0.04 8.13% Power Grid Corpn. Of India Ltd. 2022 0.04 8.13% Power Grid Corpn. Of India Ltd. 2021 0.04 8.13% Power Grid Corpn. Of India Ltd. 2020 0.04 8.13% Power Grid Corpn. Of India Ltd. 2020 0.04 8.13% Power Grid Corpn. Of India Ltd. 2020 0.04 8.13% Power Grid Corpn. Of India Ltd. 2021 0.03 9.45% NHPC Ltd. 2027 0.04 9.45% Nate Bank of India 2026 0.03 9.3% Power Grid Corpn. Of India Ltd. 2018 0.03 9.3% Power Grid Corpn. Of India 2022 0.03 9.45% State Bank of India 2022 0.03 9.45% State Bank of India 2022 0.03 9.45% State Bank of India 2022 0.03 9.45% Nurpe Lted. 2019 0.03		
9.35% Punjab National Bank 2023 0.06 9.95% State Bank Of Travancore 2018 0.06 9.2% Chilamandalam Investment And 0.05 9.9% Canara Bank 2018 0.05 9.15% Export Import Bank Of India 2022 0.05 9.15% Food Corporation Of India Ltd. 2020 0.05 9.45% Food Corporation Of India Ltd. 2021 0.05 8.45% Power Finance Corpn. Ltd. 2021 0.06 8.45% Power Finance Corpn. Ltd. 2018 0.04 9.95% Power Finance Corpn. Ltd. 2018 0.04 9.95% Power Finance Corpn. Cl d. 2018 0.04 9.43% Indian Railway Finance Corpn. Ltd. 2018 0.04 9.43% Nuclear Power Grid Corpn. 0f India Ltd. 2021 0.04 8.13% Power Grid Corpn. 0f India Ltd. 2021 0.04 8.13% Power Grid Corpn. 0f India Ltd. 2022 0.04 8.13% Power Grid Corpn. 0f India Ltd. 2022 0.04 8.13% Power Grid Corpn. 0f India Ltd. 2022 0.04 8.13% Power Grid Corpn. 0f India Ltd. 2022 0.04 </td <td>10.000/ C E 11 0010</td> <td>0.06</td>	10.000/ C E 11 0010	0.06
9.35% Punjab National Bank 2023 0.06 9.95% State Bank Of Travancore 2018 0.06 9.2% Chilamandalam Investment And 0.05 9.9% Canara Bank 2018 0.05 9.15% Export Import Bank Of India 2022 0.05 9.15% Food Corporation Of India Ltd. 2020 0.05 9.45% Food Corporation Of India Ltd. 2021 0.05 8.45% Power Finance Corpn. Ltd. 2021 0.06 8.45% Power Finance Corpn. Ltd. 2018 0.04 9.95% Power Finance Corpn. Ltd. 2018 0.04 9.95% Power Finance Corpn. Cl d. 2018 0.04 9.43% Indian Railway Finance Corpn. Ltd. 2018 0.04 9.43% Nuclear Power Grid Corpn. 0f India Ltd. 2021 0.04 8.13% Power Grid Corpn. 0f India Ltd. 2021 0.04 8.13% Power Grid Corpn. 0f India Ltd. 2022 0.04 8.13% Power Grid Corpn. 0f India Ltd. 2022 0.04 8.13% Power Grid Corpn. 0f India Ltd. 2022 0.04 8.13% Power Grid Corpn. 0f India Ltd. 2022 0.04 </td <td>10.32% Sundaram Finance Ltd. 2018</td> <td>0.06</td>	10.32% Sundaram Finance Ltd. 2018	0.06
9.9% State Bank Of Travancore 2018 0.06 9.2% Cholamandalam Investment And 0.05 Finance Co.Ld. 2019 0.05 9.15% Export Import Bank Of India 2022 0.05 8.5% Power Grid Corp. Of India Ltd. 2020 0.05 9.95% Food Corporation Of India 2022 0.05 8.45% Bajaj Finance Ltd. 2026 0.05 8.85% Power Finance Corp. Ltd. 2021 0.05 8.82% Power Finance Corp. Ltd. 2018 0.04 9.95% Finance IA Corp. 01 India Ltd. 2029 0.04 9.43% India Raltway Finance Corp. Ltd. 2018 0.04 9.43% India Raltway Finance Corp. Ltd. 2018 0.04 8.13% Power Grid Corp. 01 India Ltd. 2021 0.04 8.13% Power Grid Corp. 01 India Ltd. 2021 0.04 8.13% Power Grid Corp. 01 India Ltd. 2021 0.04 8.13% Power Grid Corp. 01 India Ltd. 2021 0.04 8.13% Power Grid Corp. 01 India Ltd. 2022 0.04 8.13% Power Grid Corp. 01 India Ltd. 2022 0.04		
9.2% Cholamandalam Investment And 0.05 Finance Co. Ltd. 2019 0.05 9% Canara Bank 2018 0.05 9.15% Export Import Bank Of India 2022 0.05 8.85% Power Grid Corpn. Of India Ltd. 2020 0.05 9.55% Food Corporation Of India 2022 0.05 8.55% Power Finance Corpn. Ltd. 2021 0.05 8.65% Power Finance Corpn. Ltd. 2021 0.04 9.97% HDB Financia Services Ltd 2018 0.04 9.95% Housing Development Finance Corpn. Ltd. 2018 0.04 9.95% Nuclear Power Corp. Of India Ltd. 2029 0.04 8.13% Power Grid Corpn. Of India Ltd. 2030 0.04 8.13% Power Grid Corpn. Of India Ltd. 2030 0.04 8.13% Power Grid Corpn. Of India Ltd. 2028 0.04 8.13% Power Grid Corpn. Of India Ltd. 2020 0.04 8.13% Power Grid Corpn. Of India Ltd. 2022 0.04 8.13% Power Grid Corpn. Of India Ltd. 2020 0.04 8.13% Power Grid Corpn. Of India Ltd. 2022 0.04 8.13% Power Grid Corpn. Of India Ltd. 2022 0.04 8.13% Power Grid Corpn. Of India Ltd. 2020 0.04 8.13% Power Grid Corpn. Of India Ltd. 2020 0.04		
Finance Co. Ltd. 2019 0.03 9% Canara Bank 2018 0.05 9.15% Export Import Bank Of India 2022 0.05 9.45% Food Corporation Of India Ltd. 2020 0.05 9.45% Food Corporation Of India 2022 0.05 8.45% Bajaj Finance Ltd. 2026 0.05 8.45% Bajaj Finance Corpn. Ltd. 2021 0.05 8.45% Newer Finance Corpn. Ltd. 2020 0.04 9.97% HDB Financial Services Ltd 2018 0.04 9.43% Indian Balway Finance Corpn. Ltd. 2018 0.04 8.45% NHPC Ltd. 2030 0.04 8.5% NHPC Ind. 2030 0.04 8.13% Power Grid Corpn. Of India Ltd. 2031 0.04 8.13% Power Grid Corpn. Of India Ltd. 2028 0.04 8.13% Power Grid Corpn. Of India Ltd. 2021 0.04 8.13% Power Grid Corpn. Of India Ltd. 2021 0.04 8.13% Power Grid Corpn. Of India Ltd. 2021 0.04 8.13% Power Grid Corpn. Of India Ltd. 2021 0.04 8.13% Power Grid Corpn. Of India Ltd. 2021 0.04 8.13% Power Grid Corpn. Of India Ltd. 2021 0.04 8.13% Power Grid Corpn. Of India Ltd. 2022 0.04 8.13% Power Grid Corpn. Of Ind		0.06
Inance Lo. Ltd. 2019 9% Canara Bank 2018 0.05 9.15% Export Import Bank 0f India 2022 0.05 9.5% Food Corporation 0f India 2022 0.05 9.5% Food Corporation 0f India 2022 0.05 9.5% Food Corporation 0f India 2022 0.05 8.5% Power Finance Corpn. Ltd. 2020 0.04 9.9% (Banara Sons Ltd. 2021 0.05 8.82% Power Finance Corpn. Ltd. 2018 0.04 9.05% HDB Financial Services Ltd 2018 0.04 9.05% Nuclear Power Corpn. Of India Ltd. 2029 0.04 8.3% NHPC Ltd. 2030 0.04 8.3% NHPC Ltd. 2030 0.04 8.13% Power Grid Corpn. 0f India Ltd. 2021 0.04 8.13% Power Grid Corpn. 0f India Ltd. 2021 0.04 8.13% Power Grid Corpn. 0f India Ltd. 2021 0.04 8.13% Power Grid Corpn. 0f India Ltd. 2022 0.04 8.13% Power Grid Corpn. 0f India Ltd. 2022 0.04 8.13% Power Grid Corpn. 0f India Ltd. 2022 0.04 8.13% Power Grid Corpn. 0f India Ltd. 2022 0.04 8.13% Power Grid Corpn. 0f India Ltd. 2022 0.04 8.13% Power Grid Corpn. 0f India Ltd. 2022 0.03		0.05
9.15% Export Import Bank Of India 2022 0.05 8.85% Power Grid Corpn. Of India Ltd. 2020 0.05 9.95% Food Corporation Of India 2022 0.05 8.55% Power Finance Corpn. Ltd. 2021 0.05 8.55% Power Finance Corpn. Ltd. 2020 0.04 9.97% HDB Financial Services Ltd 2018 0.04 9.05% HDB Financial Services Ltd 2018 0.04 9.05% Nuclear Power Corpn. Of India Ltd. 2029 0.04 9.3% Indian Railway Finance Corpn. Ltd. 2018 0.04 8.5% NHPC Ltd. 2030 0.04 8.13% Power Grid Corpn. Of India Ltd. 2021 0.04 8.13% Power Grid Corpn. Of India Ltd. 2021 0.04 8.13% Power Grid Corpn. Of India Ltd. 2022 0.04 8.13% Power Grid Corpn. Of India Ltd. 2021 0.04 8.13% Power Grid Corpn. Of India Ltd. 2022 0.04 8.13% Power Grid Corpn. Of India Ltd. 2022 0.04 8.13% Power Grid Corpn. Of India Ltd. 2022 0.04 8.13% Power Grid Corpn. Of India Ltd. 2022 0.04 8.13% Power Grid Corpn. Of India Ltd. 2022 0.03 9.3% Power Grid Corpn. Of India Ltd. 2022 0.03 9.45% State Bank of India 2022 0.03 </td <td>Finance Co. Ltd. 2019</td> <td>0.00</td>	Finance Co. Ltd. 2019	0.00
9.15% Export Import Bank Of India 2022 0.05 8.85% Power Grid Corpn. Of India Ltd. 2020 0.05 9.95% Food Corporation Of India 2022 0.05 8.55% Power Finance Corpn. Ltd. 2021 0.05 8.55% Power Finance Corpn. Ltd. 2020 0.04 9.97% HDB Financial Services Ltd 2018 0.04 9.05% HDB Financial Services Ltd 2018 0.04 9.05% Nuclear Power Corpn. Of India Ltd. 2029 0.04 9.3% Indian Railway Finance Corpn. Ltd. 2018 0.04 8.5% NHPC Ltd. 2030 0.04 8.13% Power Grid Corpn. Of India Ltd. 2021 0.04 8.13% Power Grid Corpn. Of India Ltd. 2021 0.04 8.13% Power Grid Corpn. Of India Ltd. 2022 0.04 8.13% Power Grid Corpn. Of India Ltd. 2021 0.04 8.13% Power Grid Corpn. Of India Ltd. 2022 0.04 8.13% Power Grid Corpn. Of India Ltd. 2022 0.04 8.13% Power Grid Corpn. Of India Ltd. 2022 0.04 8.13% Power Grid Corpn. Of India Ltd. 2022 0.04 8.13% Power Grid Corpn. Of India Ltd. 2022 0.03 9.3% Power Grid Corpn. Of India Ltd. 2022 0.03 9.45% State Bank of India 2022 0.03 </td <td>9% Canara Bank 2018</td> <td>0.05</td>	9% Canara Bank 2018	0.05
8.85% Power Grid Corpn. 0f India Ltd. 2020 0.05 9.94% Tata Sons Ltd. 2024 0.05 9.95% Food Corporation 0f India 2022 0.05 8.45% Bajaj Finance Ltd. 2026 0.05 8.82% Power Finance Corpn. Ltd. 2021 0.05 8.95% Power Finance Corpn. Ltd. 2020 0.04 9.95% Hob B Financial Services Ltd 2018 0.04 9.95% Hob Group Corp. 0f India Ltd. 2029 0.04 9.43% India Railway Finance Corpn. Ltd. 2018 0.04 8.45% Nuclear Power Corpn. 0f India Ltd. 2021 0.04 8.13% Power Grid Corpn. 0f India Ltd. 2031 0.04 8.13% Power Grid Corpn. 0f India Ltd. 2031 0.04 8.13% Power Grid Corpn. 0f India Ltd. 2021 0.04 8.13% Power Grid Corpn. 0f India Ltd. 2021 0.04 8.13% Power Grid Corpn. 0f India Ltd. 2022 0.04 8.13% Power Grid Corpn. 0f India Ltd. 2022 0.04 8.13% Power Grid Corpn. 0f India Ltd. 2020 0.04 8.13% Power Grid Corpn. 0f India Ltd. 2022 0.03 9.35% State Bank of India 2026 0.03 9.47% Hower Grid Corpn. 0f India Ltd. 2021 0.03 9.45% State Bank of India 2022 0.03 <		
9.74% Tata Sons Ltd. 2024 0.05 9.95% Food Corporation Of India 2022 0.05 8.45% Baji Finance Ltd. 2026 0.05 8.55% Power Finance Corpn. Ltd. 2020 0.04 9.97% HDB Financial Services Ltd 2018 0.04 9.97% HDB Financial Services Ltd. 2018 0.04 9.95% Petronet LNS Ltd. 2019 0.04 9.4% Indian Railway Finance Corpn. Ltd. 2018 0.04 8.4% Nuclear Power Corpn. Of India Ltd. 2029 0.04 1.15% Housing Development Finance Corpn. Ltd. 2018 0.04 8.13% Power Grid Corpn. Of India Ltd. 2029 0.04 8.13% Power Grid Corpn. Of India Ltd. 2020 0.04 8.13% Power Grid Corpn. Of India Ltd. 2021 0.04 8.13% Power Grid Corpn. Of India Ltd. 2021 0.04 8.13% Power Grid Corpn. Of India Ltd. 2020 0.04 8.13% Power Grid Corpn. Of India Ltd. 2020 0.04 8.13% Power Grid Corpn. Of India Ltd. 2020 0.04 9.38 Power Grid Corpn. Of India Ltd. 2021 0.03 9.39 Power Grid Corpn. Of India Ltd. 2022 0.03 9.39 Power Grid Corpn. Of India Ltd. 2021 0.03 9.39 Power Grid Corpn. Of India Ltd. 2021 0	· · ·	
9.95% Food Corporation Of India 2022 0.05 8.55% Power Finance Corpn. Ltd. 2021 0.05 8.82% Power Finance Corpn. Ltd. 2020 0.04 9.97% HDB Financial Services Ltd 2018 0.04 9.05% Petronet LNG Ltd. 2019 0.04 9.43% Indian Railway Finance Corpn. Ltd. 2018 0.04 8.48% Nuclear Power Gorp. Of India Ltd. 2029 0.04 8.13% Power Grid Corpn. Of India Ltd. 2029 0.04 8.13% Power Grid Corpn. Of India Ltd. 2031 0.04 8.13% Power Grid Corpn. Of India Ltd. 2023 0.04 8.13% Power Grid Corpn. Of India Ltd. 2029 0.04 8.13% Power Grid Corpn. Of India Ltd. 2021 0.04 8.13% Power Grid Corpn. Of India Ltd. 2021 0.04 8.13% Power Grid Corpn. Of India Ltd. 2021 0.04 8.13% Power Grid Corpn. Of India Ltd. 2022 0.04 8.13% Power Grid Corpn. Of India Ltd. 2021 0.04 8.13% Power Grid Corpn. Of India Ltd. 2022 0.03 9.54% State Bank of India 2026 0.03 9.54% State Bank of India 2026 0.03 9.55% State Bank of India 2026 0.03 9.55% State Bank of India 2026 0.03	· · · · · · · · · · · · · · · · · · ·	
8.45% Bajaj Finance Ltd. 2026 0.05 8.82% Power Finance Corpn. Ltd. 2020 0.04 9.05% Petronet LNG Ltd. 2019 0.04 9.05% Petronet LNG Ltd. 2019 0.04 9.43% Indian Railway Finance Corpn. Ltd. 2018 0.04 8.45% Nuclear Power Corpn. Of India Ltd. 2029 0.04 8.13% Power Grid Corpn. Of India Ltd. 2023 0.04 8.13% Power Grid Corpn. Of India Ltd. 2031 0.04 8.13% Power Grid Corpn. Of India Ltd. 2030 0.04 8.13% Power Grid Corpn. Of India Ltd. 2029 0.04 8.13% Power Grid Corpn. Of India Ltd. 2021 0.04 8.13% Power Grid Corpn. Of India Ltd. 2021 0.04 8.13% Power Grid Corpn. Of India Ltd. 2021 0.04 8.13% Power Grid Corpn. Of India Ltd. 2021 0.04 8.13% Power Grid Corpn. Of India Ltd. 2020 0.04 8.13% Power Grid Corpn. Of India Ltd. 2021 0.03 9.35% State Bank of India 2026 0.03 9.45% State Bank of India 2026 0.03 9.45% State Bank of India 2022 0.03 9.55% Indian Railway Finance Corpn. Ltd. 2019 0.03 9.55% Indian Railway Finance Corpn. Ltd. 2019 0.03	9.74% Tata Sons Ltd. 2024	0.05
8.45% Bajaj Finance Ltd. 2026 0.05 8.82% Power Finance Corpn. Ltd. 2020 0.04 9.05% Petronet LNG Ltd. 2019 0.04 9.05% Indian Railway Finance Corpn. Ltd. 2018 0.04 9.43% Indian Railway Finance Corpn. Clt J. 2018 0.04 8.45% Nuclear Power Corpn. Of India Ltd. 2029 0.04 8.13% Power Grid Corpn. Of India Ltd. 2023 0.04 8.13% Power Grid Corpn. Of India Ltd. 2031 0.04 8.13% Power Grid Corpn. Of India Ltd. 2030 0.04 8.13% Power Grid Corpn. Of India Ltd. 2029 0.04 8.13% Power Grid Corpn. Of India Ltd. 2021 0.04 8.13% Power Grid Corpn. Of India Ltd. 2021 0.04 8.13% Power Grid Corpn. Of India Ltd. 2021 0.04 8.13% Power Grid Corpn. Of India Ltd. 2021 0.04 8.13% Power Grid Corpn. Of India Ltd. 2020 0.04 8.13% Power Grid Corpn. Of India Ltd. 2021 0.03 9.35% State Bank of India 2026 0.03 9.45% State Bank of India 2026 0.03 9.45% State Bank of India 2022 0.03 9.55% Indian Railway Finance Corpn. Ltd. 2019 0.03 9.55% Indian Railway Finance Ltd. 2019 0.	9.95% Food Corporation Of India 2022	0.05
8.55% Power Finance Corpn. Ltd. 2021 0.05 8.82% Power Finance Corpn. Ltd. 2018 0.04 9.97% HDB Financial Services Ltd 2018 0.04 9.05% Petronet LNG Ltd. 2019 0.04 9.43% Indian Railway Finance Corpn. Ltd. 2018 0.04 8.4% Nuclear Power Corp. Of India Ltd. 2029 0.04 11.15% Housing Development Finance Corpn. Ltd. 2018 0.04 8.13% Power Grid Corpn. Of India Ltd. 2030 0.04 8.13% Power Grid Corpn. Of India Ltd. 2029 0.04 8.13% Power Grid Corpn. Of India Ltd. 2020 0.04 8.13% Power Grid Corpn. Of India Ltd. 2021 0.04 8.13% Power Grid Corpn. Of India Ltd. 2022 0.04 8.13% Power Grid Corpn. Of India Ltd. 2022 0.04 8.13% Power Grid Corpn. Of India Ltd. 2021 0.04 8.13% Power Grid Corpn. Of India Ltd. 2021 0.03 9.45% State Bank of India 2022 0.03 9.45% State Bank of India 2026 0.03 9.51% Ltd Housing Finance Ld. 2019 0.03 9.51% MPC Ltd. 2021 0.03 9.55% State Bank of India 2022 0.03 9.55% State Bank of India 2022 0.03 <td< td=""><td>· · ·</td><td></td></td<>	· · ·	
8.82% Power Finance Corpn. Ltd. 2020 0.04 9.95% Petronet LNG Ltd. 2019 0.04 9.43% Indian Raikway Finance Corpn. Ltd. 2018 0.04 8.4% Nuclear Power Corpn. Of India Ltd. 2029 0.04 8.13% Power Grid Corpn. Of India Ltd. 2031 0.04 8.13% Power Grid Corpn. Of India Ltd. 2031 0.04 8.13% Power Grid Corpn. Of India Ltd. 2029 0.04 8.13% Power Grid Corpn. Of India Ltd. 2029 0.04 8.13% Power Grid Corpn. Of India Ltd. 2029 0.04 8.13% Power Grid Corpn. Of India Ltd. 2021 0.04 8.13% Power Grid Corpn. Of India Ltd. 2022 0.04 8.13% Power Grid Corpn. Of India Ltd. 2021 0.04 8.13% Power Grid Corpn. Of India Ltd. 2021 0.04 8.13% Power Grid Corpn. Of India Ltd. 2022 0.03 9.47% Power Grid Corpn. Of India Ltd. 2022 0.03 9.47% Newer Grid Corpn. Of India Ltd. 2022 0.03 9.45% State Bank of India 2026 0.03 9.57% Indian Raikway Finance Corpn. Ltd. 2021 0.03 9.51% LtC Housing Finance Ltd. 2019 0.03 9.51% LtC Housing Finance Ltd. 2019 0.03 9.57% Indian Raikway Finance Corpn. Ltd.		
9.97% HDB Financial Services Ltd 2018 0.04 9.05% Petronet LNG Ltd. 2019 0.04 9.43% Indian Railway Finance Corpn. Ltd. 2018 0.04 8.4% Nuclear Power Corpn. Of India Ltd. 2029 0.04 8.13% Power Grid Corpn. Of India Ltd. 2031 0.04 8.13% Power Grid Corpn. Of India Ltd. 2031 0.04 8.13% Power Grid Corpn. Of India Ltd. 2023 0.04 8.13% Power Grid Corpn. Of India Ltd. 2029 0.04 8.13% Power Grid Corpn. Of India Ltd. 2021 0.04 8.13% Power Grid Corpn. Of India Ltd. 2021 0.04 8.13% Power Grid Corpn. Of India Ltd. 2022 0.04 8.13% Power Grid Corpn. Of India Ltd. 2021 0.04 8.13% Power Grid Corpn. Of India Ltd. 2020 0.04 8.13% Power Grid Corpn. Of India Ltd. 2020 0.04 8.13% Power Grid Corpn. Of India Ltd. 2020 0.03 9.47% Power Grid Corpn. Of India Ltd. 2021 0.03 9.47% Power Grid Corpn. Of India Ltd. 2021 0.03 9.45% State Bank of India 2026 0.03 9.55% State Bank of India 2022 0.03 9.55% State Bank of India 2022 0.03 9.55% State Bank Of India 2022 0.03<	8.55% Power Finance Corpn. Ltd. 2021	0.05
9.97% HDB Financial Services Ltd 2018 0.04 9.05% Petronet LNG Ltd. 2019 0.04 9.43% Indian Railway Finance Corpn. Ltd. 2018 0.04 8.4% Nuclear Power Corpn. Of India Ltd. 2029 0.04 8.13% Power Grid Corpn. Of India Ltd. 2031 0.04 8.13% Power Grid Corpn. Of India Ltd. 2031 0.04 8.13% Power Grid Corpn. Of India Ltd. 2023 0.04 8.13% Power Grid Corpn. Of India Ltd. 2029 0.04 8.13% Power Grid Corpn. Of India Ltd. 2021 0.04 8.13% Power Grid Corpn. Of India Ltd. 2021 0.04 8.13% Power Grid Corpn. Of India Ltd. 2022 0.04 8.13% Power Grid Corpn. Of India Ltd. 2021 0.04 8.13% Power Grid Corpn. Of India Ltd. 2020 0.04 8.13% Power Grid Corpn. Of India Ltd. 2020 0.04 8.13% Power Grid Corpn. Of India Ltd. 2020 0.03 9.47% Power Grid Corpn. Of India Ltd. 2021 0.03 9.47% Power Grid Corpn. Of India Ltd. 2021 0.03 9.45% State Bank of India 2026 0.03 9.55% State Bank of India 2022 0.03 9.55% State Bank of India 2022 0.03 9.55% State Bank Of India 2022 0.03<	8.82% Power Finance Corpn. Ltd. 2020	0.04
9.05% Petronet LNG Ltd. 2019 0.04 9.43% Indian Railway Finance Corpn. Ltd. 2018 0.04 8.4% Nuclear Power Corpn. Of India Ltd. 2029 0.04 11.15% Housing Development Finance Corpn. Ltd. 2018 0.04 8.13% Power Grid Corpn. Of India Ltd. 2031 0.04 8.13% Power Grid Corpn. Of India Ltd. 2030 0.04 8.13% Power Grid Corpn. Of India Ltd. 2029 0.04 8.13% Power Grid Corpn. Of India Ltd. 2021 0.04 8.13% Power Grid Corpn. Of India Ltd. 2022 0.04 8.13% Power Grid Corpn. Of India Ltd. 2022 0.04 8.13% Power Grid Corpn. Of India Ltd. 2022 0.04 8.13% Power Grid Corpn. Of India Ltd. 2022 0.04 8.13% HDB Financial Services Ltd 2018 0.04 7.52% NHPC Ltd. 2027 0.04 9.47% Power Grid Corpn. Of India Ltd. 2018 0.03 9.3% Power Grid Corpn. Of India Ltd. 2018 0.03 9.3% Power Grid Corpn. Of India Ltd. 2018 0.03 9.45% State Bank of India 2022 0.03 9.45% Indian Railway Finance Corpn. Ltd. 2019 0.03 9.45% Rupel Heport Bank Of India 2022 0.03 9.45% Rupel Heport Bank Of India 2022		
9.43% Indian Railway Finance Corpn. Ltd. 2018 0.04 8.4% Nuclear Power Corpn. Of India Ltd. 2029 0.04 11.15% Housing Development Finance Corpn. Ltd. 2018 0.04 8.13% Power Grid Corpn. Of India Ltd. 2031 0.04 8.13% Power Grid Corpn. Of India Ltd. 2029 0.04 8.13% Power Grid Corpn. Of India Ltd. 2029 0.04 8.13% Power Grid Corpn. Of India Ltd. 2021 0.04 8.13% Power Grid Corpn. Of India Ltd. 2022 0.04 8.13% Power Grid Corpn. Of India Ltd. 2021 0.04 8.13% Power Grid Corpn. Of India Ltd. 2027 0.04 8.13% Power Grid Corpn. Of India Ltd. 2027 0.04 8.13% Power Grid Corpn. Of India Ltd. 2021 0.03 9.47% Power Grid Corpn. Of India Ltd. 2022 0.03 9.47% Power Grid Corpn. Of India Ltd. 2018 0.03 9.45% State Bank of India 2026 0.03 9.45% State Bank of India 2026 0.03 9.45% Export Import Bank Of India 2022 0.03 9.51% Indian Railway Finance Corpn. Ltd. 2019 0.03 9.51% ILC Housing Finance Ltd. 2019 0.03 9.53% Rural Electrification Corpn. It. 2018 0.03 9.53% Repco Home Fin		
8.4% Nuclear Power Corpn. Of India Ltd. 2029 0.04 11.15% Housing Development Finance Corpn. Ltd. 2018 0.04 8.13% Power Grid Corpn. Of India Ltd. 2031 0.04 8.13% Power Grid Corpn. Of India Ltd. 2021 0.04 8.13% Power Grid Corpn. Of India Ltd. 2029 0.04 8.13% Power Grid Corpn. Of India Ltd. 2029 0.04 8.13% Power Grid Corpn. Of India Ltd. 2021 0.04 8.13% Power Grid Corpn. Of India Ltd. 2022 0.04 8.13% Power Grid Corpn. Of India Ltd. 2021 0.04 8.13% Power Grid Corpn. Of India Ltd. 2020 0.04 8.13% Power Grid Corpn. Of India Ltd. 2020 0.04 8.13% Power Grid Corpn. Of India Ltd. 2020 0.04 8.13% Power Grid Corpn. Of India Ltd. 2020 0.03 9.3% Power Grid Corpn. Of India Ltd. 2020 0.03 9.3% Power Grid Corpn. Of India Ltd. 2021 0.03 9.3% State Bank of India 2026 0.03 9.3% Power Grid Corpn. Ltd. 2019 0.03 9.5% State Bank of India 2022 0.03 9.5% Repot Import Bank Of India 2022 0.03 9.5% State Bank of India 2022 0.03 9.6% Report Import Bank Of India 1.02	9.05% Petronet LNG Ltd. 2019	0.04
8.4% Nuclear Power Corpn. Of India Ltd. 2029 0.04 11.15% Housing Development Finance Corpn. Ltd. 2018 0.04 8.13% Power Grid Corpn. Of India Ltd. 2031 0.04 8.13% Power Grid Corpn. Of India Ltd. 2021 0.04 8.13% Power Grid Corpn. Of India Ltd. 2029 0.04 8.13% Power Grid Corpn. Of India Ltd. 2029 0.04 8.13% Power Grid Corpn. Of India Ltd. 2021 0.04 8.13% Power Grid Corpn. Of India Ltd. 2022 0.04 8.13% Power Grid Corpn. Of India Ltd. 2021 0.04 8.13% Power Grid Corpn. Of India Ltd. 2020 0.04 8.13% Power Grid Corpn. Of India Ltd. 2020 0.04 8.13% Power Grid Corpn. Of India Ltd. 2020 0.04 8.13% Power Grid Corpn. Of India Ltd. 2020 0.03 9.3% Power Grid Corpn. Of India Ltd. 2020 0.03 9.3% Power Grid Corpn. Of India Ltd. 2021 0.03 9.3% State Bank of India 2026 0.03 9.3% Power Grid Corpn. Ltd. 2019 0.03 9.5% State Bank of India 2022 0.03 9.5% Repot Import Bank Of India 2022 0.03 9.5% State Bank of India 2022 0.03 9.6% Report Import Bank Of India 1.02	9.43% Indian Railway Finance Corpn. Ltd. 2018	0.04
11.15% Housing Development Finance Corpn. Ltd. 2018 0.04 8.13% Power Grid Corpn. Of India Ltd. 2031 0.04 8.13% Power Grid Corpn. Of India Ltd. 2030 0.04 8.13% Power Grid Corpn. Of India Ltd. 2029 0.04 8.13% Power Grid Corpn. Of India Ltd. 2029 0.04 8.13% Power Grid Corpn. Of India Ltd. 2021 0.04 8.13% Power Grid Corpn. Of India Ltd. 2022 0.04 8.13% Power Grid Corpn. Of India Ltd. 2022 0.04 8.13% Power Grid Corpn. Of India Ltd. 2022 0.04 8.13% Power Grid Corpn. Of India Ltd. 2020 0.04 8.13% HDB Financial Services Ltd 2018 0.04 7.52% NHPC Ltd. 2027 0.04 9.47% Power Grid Corpn. Of India Ltd. 2018 0.03 9.35% State Bank of India 2026 0.03 9.45% State Bank of India 2026 0.03 9.57% Indian Railway Finance Corpn. Ltd. 2021 0.03 9.63% Rural Electrification Corpn. Ltd. 2019 0.03 9.63% Rural Electrification Corpn. Of India Ltd. 2029 0.02 8.93% Power Grid Corpn. Of India Ltd. 2020 0.03 8.93% Power Grid Corpn. Of India Ltd. 2027 0.02 8.93% Power Grid Corpn. Of In		
8.5% NHPC Ltd. 2030 0.04 8.13% Power Grid Corpn. Of India Ltd. 2031 0.04 8.13% Power Grid Corpn. Of India Ltd. 2029 0.04 8.13% Power Grid Corpn. Of India Ltd. 2029 0.04 8.13% Power Grid Corpn. Of India Ltd. 2021 0.04 8.13% Power Grid Corpn. Of India Ltd. 2022 0.04 8.13% Power Grid Corpn. Of India Ltd. 2022 0.04 8.13% Power Grid Corpn. Of India Ltd. 2022 0.04 8.13% Power Grid Corpn. Of India Ltd. 2020 0.04 8.13% Power Grid Corpn. Of India Ltd. 2020 0.04 8.13% Power Grid Corpn. Of India Ltd. 2020 0.04 8.13% Power Grid Corpn. Of India Ltd. 2020 0.03 9.47% Power Grid Corpn. Of India Ltd. 2018 0.03 9.45% State Bank of India 2026 0.03 9.45% State Bank of India 2026 0.03 9.45% State Bank of India 2022 0.03 9.51% Ltd Housing Finance Ltd. 2019 0.03 9.51% Ltd Housing Finance Ltd. 2019 0.03 9.51% Ltd Housing Finance Ltd. 2019 0.03 9.33% Power Grid Corpn. Of India Ltd. 2027 0.02 8.93% Power Grid Corpn. Of India Ltd. 2029 0.02		
8.13% Power Grid Corpn. Of India Ltd. 2031 0.04 8.13% Power Grid Corpn. Of India Ltd. 2029 0.04 8.13% Power Grid Corpn. Of India Ltd. 2029 0.04 8.13% Power Grid Corpn. Of India Ltd. 2021 0.04 8.13% Power Grid Corpn. Of India Ltd. 2022 0.04 8.13% Power Grid Corpn. Of India Ltd. 2022 0.04 8.13% Power Grid Corpn. Of India Ltd. 2022 0.04 8.13% Power Grid Corpn. Of India Ltd. 2020 0.04 8.13% Power Grid Corpn. Of India Ltd. 2020 0.04 8.13% Power Grid Corpn. Of India Ltd. 2018 0.03 9.47% Power Grid Corpn. Of India Ltd. 2018 0.03 9.3% Power Grid Corpn. Of India Ltd. 2018 0.03 9.3% Power Grid Corpn. It India 2022 0.03 9.45% State Bank of India 2026 0.03 9.57% Indian Railway Finance Corpn. Ltd. 2021 0.03 9.51% LtC Housing Finance Ltd. 2019 0.03 9.51% LtC Housing Finance Ltd. 2019 0.03 9.63% Power Grid Corpn. Of India Ltd. 2020 0.03 9.33% Power Grid Corpn. Of India Ltd. 2029 0.02 8.93% Power Grid Corpn. Of India Ltd. 2021 0.02 8.93% Power Grid Corpn. Of India		
8.13% Power Grid Corpn. Of India Ltd. 2030 0.04 8.13% Power Grid Corpn. Of India Ltd. 2029 0.04 8.13% Power Grid Corpn. Of India Ltd. 2021 0.04 8.13% Power Grid Corpn. Of India Ltd. 2021 0.04 8.13% Power Grid Corpn. Of India Ltd. 2022 0.04 8.13% Power Grid Corpn. Of India Ltd. 2022 0.04 8.13% Power Grid Corpn. Of India Ltd. 2020 0.04 8.13% Power Grid Corpn. Of India Ltd. 2020 0.04 9.47% Power Grid Corpn. Of India Ltd. 2018 0.03 9.3% Power Grid Corpn. Of India Ltd. 2018 0.03 9.3% Power Grid Corpn. Of India Ltd. 20118 0.03 9.45% State Bank of India 2026 0.03 9.5% Istate Bank of India 2026 0.03 9.5% Export Import Bank Of India 2022 0.03 9.51% LIC Housing Finance Ltd. 2019 0.03 9.51% LIC Housing Finance Ltd. 2019 0.03 9.83% Power Grid Corpn. Of India Ltd. 2020 0.03 8.93% Power Grid Corpn. Of India Ltd. 2029 0.02 8.93% Power Grid Corpn. Of India Ltd. 2020 0.02 8.93% Power Grid Corpn. Of India Ltd. 2021 0.02 8.93% Power Grid Corpn. Of India Ltd. 2021	8.5% NHPC Ltd. 2030	0.04
8.13% Power Grid Corpn. Of India Ltd. 2030 0.04 8.13% Power Grid Corpn. Of India Ltd. 2029 0.04 8.13% Power Grid Corpn. Of India Ltd. 2021 0.04 8.13% Power Grid Corpn. Of India Ltd. 2021 0.04 8.13% Power Grid Corpn. Of India Ltd. 2022 0.04 8.13% Power Grid Corpn. Of India Ltd. 2022 0.04 8.13% Power Grid Corpn. Of India Ltd. 2020 0.04 8.13% Power Grid Corpn. Of India Ltd. 2020 0.04 9.47% Power Grid Corpn. Of India Ltd. 2018 0.03 9.3% Power Grid Corpn. Of India Ltd. 2018 0.03 9.3% Power Grid Corpn. Of India Ltd. 20118 0.03 9.45% State Bank of India 2026 0.03 9.5% Istate Bank of India 2026 0.03 9.5% Export Import Bank Of India 2022 0.03 9.51% LIC Housing Finance Ltd. 2019 0.03 9.51% LIC Housing Finance Ltd. 2019 0.03 9.83% Power Grid Corpn. Of India Ltd. 2020 0.03 8.93% Power Grid Corpn. Of India Ltd. 2029 0.02 8.93% Power Grid Corpn. Of India Ltd. 2020 0.02 8.93% Power Grid Corpn. Of India Ltd. 2021 0.02 8.93% Power Grid Corpn. Of India Ltd. 2021	8 13% Power Grid Corpo Of India Ltd 2031	N N4
8.13% Power Grid Corpn. Of India Ltd. 2029 0.04 8.13% Power Grid Corpn. Of India Ltd. 2021 0.04 8.13% Power Grid Corpn. Of India Ltd. 2022 0.04 8.13% Power Grid Corpn. Of India Ltd. 2022 0.04 8.13% Power Grid Corpn. Of India Ltd. 2022 0.04 8.13% Power Grid Corpn. Of India Ltd. 2020 0.04 8.13% Power Grid Corpn. Of India Ltd. 2020 0.04 8.13% Power Grid Corpn. Of India Ltd. 2020 0.03 9.47% Power Grid Corpn. Of India Ltd. 2018 0.03 9.45% State Bank of India 2026 0.03 9.45% State Bank of India 2022 0.03 9.45% State Bank of India 2022 0.03 9.45% State Bank of India 2022 0.03 9.51% LIC Housing Finance Ltd. 2019 0.03 9.53% Neural Electrification Corpn. Ltd. 2019 0.03 9.83% Power Grid Corpn. Of India Ltd. 2020 0.03 8.93% Power Grid Corpn. Of India Ltd. 2029 0.02 8.93% Power Grid Corpn. Of India Ltd. 2021 0.02		
8.13% Power Grid Corpn. Of India Ltd. 2028 0.04 8.13% Power Grid Corpn. Of India Ltd. 2021 0.04 8.13% Power Grid Corpn. Of India Ltd. 2022 0.04 8.13% Power Grid Corpn. Of India Ltd. 2027 0.04 8.13% Power Grid Corpn. Of India Ltd. 2020 0.04 8.13% Power Grid Corpn. Of India Ltd. 2020 0.04 8.13% Power Grid Corpn. Of India Ltd. 2020 0.04 9.47% Power Grid Corpn. Of India Ltd. 2018 0.03 9.47% Power Grid Corpn. Of India Ltd. 2018 0.03 9.5% State Bank of India 2026 0.03 9.45% State Bank of India 2026 0.03 9.57% Indian Raitway Finance Corpn. Ltd. 2021 0.03 9.57% Indian Raitway Finance Corpn. Ltd. 2019 0.03 9.63% Rural Electrification Corpn. Ltd. 2019 0.03 9.63% Rural Electrification Corpn. Itd. 2019 0.03 9.38% Power Grid Corpn. Of India Ltd. 2020 0.03 9.39% Power Grid Corpn. Of India Ltd. 2029 0.02 8.33% Power Grid Corpn. Of India Ltd. 2029 0.02 8.33% Power Grid Corpn. Of India Ltd. 2021 0.02 8.33% Power Grid Corpn. Of India Ltd. 2022 0.02 8.33% Power Grid C		
8.13% Power Grid Corpn. Of India Ltd. 2028 0.04 8.13% Power Grid Corpn. Of India Ltd. 2021 0.04 8.13% Power Grid Corpn. Of India Ltd. 2022 0.04 8.13% Power Grid Corpn. Of India Ltd. 2027 0.04 8.13% Power Grid Corpn. Of India Ltd. 2020 0.04 8.13% Power Grid Corpn. Of India Ltd. 2020 0.04 8.13% Power Grid Corpn. Of India Ltd. 2020 0.04 9.47% Power Grid Corpn. Of India Ltd. 2018 0.03 9.47% Power Grid Corpn. Of India Ltd. 2018 0.03 9.5% State Bank of India 2026 0.03 9.45% State Bank of India 2026 0.03 9.57% Indian Raitway Finance Corpn. Ltd. 2021 0.03 9.57% Indian Raitway Finance Corpn. Ltd. 2019 0.03 9.63% Rural Electrification Corpn. Ltd. 2019 0.03 9.63% Rural Electrification Corpn. Itd. 2019 0.03 9.38% Power Grid Corpn. Of India Ltd. 2020 0.03 9.39% Power Grid Corpn. Of India Ltd. 2029 0.02 8.33% Power Grid Corpn. Of India Ltd. 2029 0.02 8.33% Power Grid Corpn. Of India Ltd. 2021 0.02 8.33% Power Grid Corpn. Of India Ltd. 2022 0.02 8.33% Power Grid C	8.13% Power Grid Corpn. Of India Ltd. 2029	0.04
8.13% Power Grid Corpn. Of India Ltd. 2021 0.04 8.13% Power Grid Corpn. Of India Ltd. 2022 0.04 8.13% Power Grid Corpn. Of India Ltd. 2027 0.04 8.13% Power Grid Corpn. Of India Ltd. 2020 0.04 8.13% Power Grid Corpn. Of India Ltd. 2020 0.04 8.81% HDB Financial Services Ltd 2018 0.04 7.52% NHPC Ltd. 2027 0.04 9.3% Power Grid Corpn. Of India Ltd. 2018 0.03 9.3% Power Grid Corpn. Of India Ltd. 2018 0.03 9.3% Power Grid Corpn. Of India Ltd. 2018 0.03 9.3% Power Grid Corpn. Of India Ltd. 2011 0.03 9.45% State Bank of India 2022 0.03 9.5% Indian Railway Finance Corpn. Ltd. 2021 0.03 9.51% LtC Housing Finance Ltd. 2019 0.03 9.53% Ray Electrification Corpn. Ltd. 2019 0.03 9.63% Report Import Bank Of India 2022 0.03 9.53% Power Grid Corpn. Of India Ltd. 2020 0.03 9.53% Power Grid Corpn. Of India Ltd. 2020 0.02 8.93% Power Grid Corpn. Of India Ltd. 2020 0.02 8.93% Power Grid Corpn. Of India Ltd. 2021 0.02 8.93% Power Grid Corpn. Of India Ltd. 2021	· · · · · · · · · · · · · · · · · · ·	
8.13% Power Grid Corpn. Of India Ltd. 2022 0.04 8.13% Power Grid Corpn. Of India Ltd. 2020 0.04 8.13% HDB Financial Services Ltd 2018 0.04 8.13% HDE Financial Services Ltd 2018 0.04 9.47% Power Grid Corpn. Of India Ltd. 2022 0.03 9.47% Power Grid Corpn. Of India Ltd. 2018 0.03 9.95% State Bank of India 2026 0.03 9.45% State Bank of India 2022 0.03 9.45% State Bank of India 2022 0.03 9.45% State Bank of India 2022 0.03 9.51% Indian Railway Finance Corpn. Ltd. 2021 0.03 9.63% Rural Electrification Corpn. Ltd. 2019 0.03 9.63% Rural Electrification Corpn. Itd. 2018 0.03 8.93% Power Grid Corpn. Of India Ltd. 2029 0.02 8.93% Power Grid Corpn. Of India Ltd. 2029 0.02 8.93% Power Grid Corpn. Of India Ltd. 2027 0.02 8.93% Power Grid Corpn. Of India Ltd. 2024 0.02 8.93% Power Grid Corpn. Of India Ltd. 2021 0.02		
8.13% Power Grid Corpn. Of India Ltd. 2027 0.04 8.13% Power Grid Corpn. Of India Ltd. 2020 0.04 8.81% HDB Financial Services Ltd 2018 0.04 7.52% NHPC Ltd. 2027 0.04 9.47% Power Grid Corpn. Of India Ltd. 2012 0.03 9.3% Power Grid Corpn. Of India Ltd. 2018 0.03 9.3% State Bank of India 2026 0.03 9.45% State Bank of India 2026 0.03 9.57% Indian Railway Finance Corpn. Ltd. 2021 0.03 9.57% Indian Railway Finance Corpn. Ltd. 2021 0.03 9.51% LIC Housing Finance Ltd. 2019 0.03 9.63% Rural Electrification Corpn. Ltd. 2019 0.03 9.81% Power Grid Corpn. Of India 12022 0.03 9.81% Power Grid Corpn. Of India Ltd. 2019 0.03 8.93% Power Grid Corpn. Of India 12022 0.02 8.93% Power Grid Corpn. Of India Ltd. 2029 0.02 8.93% Power Grid Corpn. Of India Ltd. 2029 0.02 8.93% Power Grid Corpn. Of India Ltd. 2027 0.02 8.93% Power Grid Corpn. Of India Ltd. 2021 0.02 8.93% Power Grid Corpn. Of India Ltd. 2021 0.02 8.93% Power Grid Corpn. Of India Ltd. 2019 0.0		
8.13% Power Grid Corpn. 0f India Ltd. 2020 0.04 8.81% HDB Financial Services Ltd 2018 0.04 7.52% NHPC Ltd. 2027 0.04 9.47% Power Grid Corpn. 0f India Ltd. 2022 0.03 9.3% Power Grid Corpn. 0f India Ltd. 2018 0.03 9.3% Power Grid Corpn. 0f India Ltd. 2018 0.03 9.5% State Bank of India 2026 0.03 9.57% Indian Railway Finance Corpn. Ltd. 2021 0.03 9.57% Export Import Bank 0f India 2022 0.03 9.51% LtC Housing Finance Ltd. 2019 0.03 9.51% LtC Housing Finance Ltd. 2019 0.03 9.63% Rural Electrification Corpn. Ltd. 2019 0.03 8.05% Repco Home Finance Corpn. Ltd. 2018 0.03 8.05% Repco Home Finance Ltd 2020 0.03 8.93% Power Grid Corpn. 0f India Ltd. 2029 0.02 8.93% Power Grid Corpn. 0f India Ltd. 2020 0.02 8.93% Power Grid Corpn. 0f India Ltd. 2026 0.02 8.93% Power Grid Corpn. 0f India Ltd. 2021 0.02 8.93% Power Grid Corpn. 0f India Ltd. 2020 0.02 8.93% Power Grid Corpn. 0f India Ltd. 2021 0.02 8.93% Power Grid Corpn. 0f India Ltd. 2021 0.02 <td></td> <td>0.04</td>		0.04
8.13% Power Grid Corpn. 0f India Ltd. 2020 0.04 8.81% HDB Financial Services Ltd 2018 0.04 7.52% NHPC Ltd. 2027 0.04 9.47% Power Grid Corpn. 0f India Ltd. 2022 0.03 9.3% Power Grid Corpn. 0f India Ltd. 2018 0.03 9.3% Power Grid Corpn. 0f India Ltd. 2018 0.03 9.5% State Bank of India 2026 0.03 9.57% Indian Railway Finance Corpn. Ltd. 2021 0.03 9.57% Export Import Bank 0f India 2022 0.03 9.51% LtC Housing Finance Ltd. 2019 0.03 9.51% LtC Housing Finance Ltd. 2019 0.03 9.63% Rural Electrification Corpn. Ltd. 2019 0.03 8.05% Repco Home Finance Corpn. Ltd. 2018 0.03 8.05% Repco Home Finance Ltd 2020 0.03 8.93% Power Grid Corpn. 0f India Ltd. 2029 0.02 8.93% Power Grid Corpn. 0f India Ltd. 2020 0.02 8.93% Power Grid Corpn. 0f India Ltd. 2026 0.02 8.93% Power Grid Corpn. 0f India Ltd. 2021 0.02 8.93% Power Grid Corpn. 0f India Ltd. 2020 0.02 8.93% Power Grid Corpn. 0f India Ltd. 2021 0.02 8.93% Power Grid Corpn. 0f India Ltd. 2021 0.02 <td>8.13% Power Grid Corpn. Of India Ltd. 2027</td> <td>0.04</td>	8.13% Power Grid Corpn. Of India Ltd. 2027	0.04
8.81% HDB Financial Services Ltd 2018 0.04 7.52% NHPC Ltd. 2027 0.04 9.47% Power Grid Corpn. Of India Ltd. 2022 0.03 NABARD 2019 0.03 9.3% Power Grid Corpn. Of India Ltd. 2018 0.03 9.3% State Bank of India 2026 0.03 9.45% State Bank of India 2026 0.03 9.57% Indian Railway Finance Corpn. Ltd. 2021 0.03 9.57% Ltde bank of India 2022 0.03 9% Export Import Bank Of India 2022 0.03 9.51% LtC Housing Finance Ltd. 2019 0.03 9.63% Rural Electrification Corpn. Ltd. 2019 0.03 9.81% Power Finance Corpn. It. 2018 0.02 8.03% Power Grid Corpn. 0f India Ltd. 2020 0.03 8.93% Power Grid Corpn. 0f India Ltd. 2028 0.02 8.93% Power Grid Corpn. 0f India Ltd. 2027 0.02 8.93% Power Grid Corpn. 0f India Ltd. 2024 0.02 8.93% Power Grid Corpn. 0f India Ltd. 2024 0.02 8.93% Power Grid Corpn. 0f India Ltd. 2021 0.02 8.93% Power Grid Corpn. 0f India Ltd. 2021 0.02 8.93% Power Grid Corpn. 0f India Ltd. 2019 0.02 8.93% Power Gri	· · · · · · · · · · · · · · · · · · ·	
7.52% NHPC Ltd. 2027 0.04 9.47% Power Grid Corpn. 0f India Ltd. 2022 0.03 9.3% Power Grid Corpn. 0f India Ltd. 2018 0.03 9.95% State Bank of India 2026 0.03 9.45% State Bank of India 2026 0.03 9.45% State Bank of India 2026 0.03 9.57% Indian Railway Finance Corpn. Ltd. 2021 0.03 9.57% Indian Railway Finance Lorpn. Ltd. 2012 0.03 9.51% Export Import Bank 0f India 2022 0.03 9.63% Rural Electrification Corpn. Ltd. 2019 0.03 9.63% Power Grid Corpn. 0f India 10.022 0.03 8.93% Power Finance Corpn. Itd. 2019 0.03 9.63% Repco Home Finance Ltd 2020 0.03 8.93% Power Grid Corpn. 0f India 1td. 2028 0.02 8.93% Power Grid Corpn. 0f India Ltd. 2027 0.02 8.93% Power Grid Corpn. 0f India Ltd. 2026 0.02 8.93% Power Grid Corpn. 0f India Ltd. 2022 0.02 8.93% Power Grid Corpn. 0f India Ltd. 2021 0.02 8.93% Power Grid Corpn. 0f India Ltd. 2020 <td< td=""><td></td><td></td></td<>		
9.47% Power Grid Corpn. 0f India Ltd. 2022 0.03 NABARD 2019 0.03 9.3% Power Grid Corpn. 0f India Ltd. 2018 0.03 9.45% State Bank of India 2026 0.03 9.45% India Railway Finance Corpn. Ltd. 2021 0.03 9.45% India Railway Finance Corpn. Ltd. 2021 0.03 9.57% India Railway Finance Ltd. 2019 0.03 9.63% Rural Electrification Corpn. Ltd. 2019 0.03 9.63% Rural Electrification Corpn. Ltd. 2019 0.03 9.81% Power Finance Corpn. Itd. 2019 0.03 9.81% Power Grid Corpn. 0f India Ltd. 2020 0.03 8.93% Power Grid Corpn. 0f India Ltd. 2020 0.03 8.93% Power Grid Corpn. 0f India Ltd. 2028 0.02 8.93% Power Grid Corpn. 0f India Ltd. 2026 0.02 8.93% Power Grid Corpn. 0f India Ltd. 2021 0.02 8.93% Power Grid Corpn. 0f India Ltd. 2022 0.02 8.93% Power Grid Corpn. 0f India Ltd. 2020 0.02 8.93% Power Grid Corpn. 0f India Ltd. 2020 0.02	8.81% HUB Financial Services Ltd 2018	0.04
9.47% Power Grid Corpn. 0f India Ltd. 2022 0.03 NABARD 2019 0.03 9.3% Power Grid Corpn. 0f India Ltd. 2018 0.03 9.45% State Bank of India 2026 0.03 9.45% India Railway Finance Corpn. Ltd. 2021 0.03 9.45% India Railway Finance Corpn. Ltd. 2021 0.03 9.57% India Railway Finance Ltd. 2019 0.03 9.63% Rural Electrification Corpn. Ltd. 2019 0.03 9.63% Rural Electrification Corpn. Ltd. 2019 0.03 9.81% Power Finance Corpn. Itd. 2019 0.03 9.81% Power Grid Corpn. 0f India Ltd. 2020 0.03 8.93% Power Grid Corpn. 0f India Ltd. 2020 0.03 8.93% Power Grid Corpn. 0f India Ltd. 2028 0.02 8.93% Power Grid Corpn. 0f India Ltd. 2026 0.02 8.93% Power Grid Corpn. 0f India Ltd. 2021 0.02 8.93% Power Grid Corpn. 0f India Ltd. 2022 0.02 8.93% Power Grid Corpn. 0f India Ltd. 2020 0.02 8.93% Power Grid Corpn. 0f India Ltd. 2020 0.02	7.52% NHPC Ltd. 2027	0.04
NABARD 2019 0.03 9.3% Power Grid Corpn. Of India Ltd. 2018 0.03 9.45% State Bank of India 2026 0.03 9.45% Indian Railway Finance Corpn. Ltd. 2021 0.03 9.57% Indian Railway Finance Corpn. Ltd. 2021 0.03 9.57% Indian Railway Finance Corpn. Ltd. 2021 0.03 9.57% Indian Railway Finance Ltd. 2019 0.03 9.51% LIC Housing Finance Ltd. 2019 0.03 9.63% Rural Electrification Corpn. Ltd. 2019 0.03 9.81% Power Grid Corpn. Of India Ltd. 2029 0.02 8.93% Power Grid Corpn. Of India Ltd. 2029 0.02 8.93% Power Grid Corpn. Of India Ltd. 2027 0.02 8.93% Power Grid Corpn. Of India Ltd. 2026 0.02 8.93% Power Grid Corpn. Of India Ltd. 2024 0.02 8.93% Power Grid Corpn. Of India Ltd. 2021 0.02 8.93% Power Grid Corpn. Of India Ltd. 2021 0.02 8.93% Power Grid Corpn. Of India Ltd. 2020 0.02 8.93% Power Grid Corpn. Of India Ltd. 2020 0.02 8.93% Power Grid Corpn. Of India Ltd. 2020 0.02 8.93% Power Grid Corpn. Of India Ltd. 2020 0.02 8.93% Power Grid Corpn. Of India Ltd. 2019		
9.3% Power Grid Corpn. Of India Ltd. 2018 0.03 9.95% State Bank of India 2026 0.03 9.57% Indian Railway Finance Corpn. Ltd. 2021 0.03 9.57% Indian Railway Finance Corpn. Ltd. 2021 0.03 9% Export Import Bank Of India 2022 0.03 9% Export Import Bank Of India 2022 0.03 9% Export Import Bank Of India 2022 0.03 9.51% LIC Housing Finance Ltd. 2019 0.03 9.63% Rural Electrification Corpn. Ltd. 2019 0.03 8.05% Repco Home Finance Ltd 2020 0.03 8.93% Power Grid Corpn. Of India Ltd. 2029 0.02 8.93% Power Grid Corpn. Of India Ltd. 2026 0.02 8.93% Power Grid Corpn. Of India Ltd. 2026 0.02 8.93% Power Grid Corpn. Of India Ltd. 2026 0.02 8.93% Power Grid Corpn. Of India Ltd. 2020 0.02 8.93% Power Grid Corpn. Of India Ltd. 2021 0.02 8.93% Power Grid Corpn. Of India Ltd. 2020 0.02 8.93% Power Grid Corpn. Of India Ltd. 2020 0.02 8.93% Power Grid Corpn. Of India Ltd. 2020 0.02 8.93% Power Grid Corpn. Of India Ltd. 2019 0.02 8.93% Power Grid Corpn. Of India Ltd. 2019 <td></td> <td></td>		
9.95% State Bank of India 2026 0.03 9.45% State Bank of India 2026 0.03 9.75% Indian Railway Finance Corpn. Ltd. 2021 0.03 8.87% Export Import Bank Of India 2022 0.03 9% Export Import Bank Of India 2022 0.03 9.51% LIC Housing Finance Ltd. 2019 0.03 9.63% Rural Electrification Corpn. Ltd. 2019 0.03 9.81% Power Finance Corpn. Ltd. 2019 0.03 8.93% Power Grid Corpn. Of India Ltd. 2020 0.03 8.93% Power Grid Corpn. Of India Ltd. 2029 0.02 8.93% Power Grid Corpn. Of India Ltd. 2027 0.02 8.93% Power Grid Corpn. Of India Ltd. 2026 0.02 8.93% Power Grid Corpn. Of India Ltd. 2024 0.02 8.93% Power Grid Corpn. Of India Ltd. 2024 0.02 8.93% Power Grid Corpn. Of India Ltd. 2021 0.02 8.93% Power Grid Corpn. Of India Ltd. 2021 0.02 8.93% Power Grid Corpn. Of India Ltd. 2021 0.02 8.93% Power Grid Corpn. Of India Ltd. 2020 0.02 8.93% Power Grid Corpn. Of India Ltd. 2019 0.02 8.93% Power Grid Corpn. Of India Ltd. 2019 0.02 8.93% Power Grid Corpn. Of India Ltd. 2019 <td>NABARD 2019</td> <td>0.03</td>	NABARD 2019	0.03
9.95% State Bank of India 2026 0.03 9.45% State Bank of India 2026 0.03 9.75% Indian Railway Finance Corpn. Ltd. 2021 0.03 8.87% Export Import Bank Of India 2022 0.03 9% Export Import Bank Of India 2022 0.03 9.51% LIC Housing Finance Ltd. 2019 0.03 9.63% Rural Electrification Corpn. Ltd. 2019 0.03 9.81% Power Finance Corpn. Ltd. 2019 0.03 8.93% Power Grid Corpn. Of India Ltd. 2020 0.03 8.93% Power Grid Corpn. Of India Ltd. 2029 0.02 8.93% Power Grid Corpn. Of India Ltd. 2027 0.02 8.93% Power Grid Corpn. Of India Ltd. 2026 0.02 8.93% Power Grid Corpn. Of India Ltd. 2024 0.02 8.93% Power Grid Corpn. Of India Ltd. 2024 0.02 8.93% Power Grid Corpn. Of India Ltd. 2021 0.02 8.93% Power Grid Corpn. Of India Ltd. 2021 0.02 8.93% Power Grid Corpn. Of India Ltd. 2021 0.02 8.93% Power Grid Corpn. Of India Ltd. 2020 0.02 8.93% Power Grid Corpn. Of India Ltd. 2019 0.02 8.93% Power Grid Corpn. Of India Ltd. 2019 0.02 8.93% Power Grid Corpn. Of India Ltd. 2019 <td>9.3% Power Grid Corpn. Of India Ltd. 2018</td> <td>0.03</td>	9.3% Power Grid Corpn. Of India Ltd. 2018	0.03
9.45% State Bank of India 2026 0.03 9.57% Indian Railway Finance Corpn. Ltd. 2021 0.03 8.87% Export Import Bank Of India 2022 0.03 9% Export Import Bank Of India 2022 0.03 9% Export Import Bank Of India 2022 0.03 9% Export Import Bank Of India 2022 0.03 9.51% LIC Housing Finance Ltd. 2019 0.03 9.63% Rural Electrification Corpn. Ltd. 2019 0.03 8.05% Repco Home Finance Ltd 2020 0.03 8.93% Power Grid Corpn. Of India Ltd. 2028 0.02 8.93% Power Grid Corpn. Of India Ltd. 2028 0.02 8.93% Power Grid Corpn. Of India Ltd. 2026 0.02 8.93% Power Grid Corpn. Of India Ltd. 2021 0.02 8.93% Power Grid Corpn. Of India Ltd. 2021 0.02 8.93% Power Grid Corpn. Of India Ltd. 2020 0.02 8.93% Power Grid Corpn. Of India Ltd. 2019 0.02 8.93% Power Grid Corpn. Of India Ltd. 2019 0.02 8.93% Power Grid Corpn. Of India Ltd. 2019		
9.57% Indian Railway Finance Corpn. Ltd. 2021 0.03 8.87% Export Import Bank 0f India 2022 0.03 9% Export Import Bank 0f India 2022 0.03 9% Export Import Bank 0f India 2022 0.03 9.63% Rural Electrification Corpn. Ltd. 2019 0.03 9.63% Power Finance Corpn. Ltd. 2019 0.03 8.05% Repco Home Finance Ltd 2020 0.03 8.93% Power Grid Corpn. 0f India Ltd. 2029 0.02 8.93% Power Grid Corpn. 0f India Ltd. 2027 0.02 8.93% Power Grid Corpn. 0f India Ltd. 2026 0.02 8.93% Power Grid Corpn. 0f India Ltd. 2026 0.02 8.93% Power Grid Corpn. 0f India Ltd. 2024 0.02 8.93% Power Grid Corpn. 0f India Ltd. 2021 0.02 8.93% Power Grid Corpn. 0f India Ltd. 2021 0.02 8.93% Power Grid Corpn. 0f India Ltd. 2020 0.02 8.93% Power Grid Corpn. 0f India Ltd. 2019 0.02 8.93% Power Grid Corpn. 0f India Ltd. 2019 0.02 8.93% Power Grid Corpn. 0f I		
8.87% Export Import Bank Of India 2022 0.03 9% Export Import Bank Of India 2022 0.03 9% Export Import Bank Of India 2022 0.03 9.51% LIC Housing Finance Ltd. 2019 0.03 9.81% Power Finance Corpn. Ltd. 2018 0.03 8.05% Repco Home Finance Ltd 2020 0.03 8.93% Power Grid Corpn. Of India Ltd. 2029 0.02 8.93% Power Grid Corpn. Of India Ltd. 2028 0.02 8.93% Power Grid Corpn. Of India Ltd. 2026 0.02 8.93% Power Grid Corpn. Of India Ltd. 2026 0.02 8.93% Power Grid Corpn. Of India Ltd. 2024 0.02 8.93% Power Grid Corpn. Of India Ltd. 2021 0.02 8.93% Power Grid Corpn. Of India Ltd. 2021 0.02 8.93% Power Grid Corpn. Of India Ltd. 2020 0.02 8.93% Power Grid Corpn. Of India Ltd. 2010 0.02 8.93% Power Grid Corpn. Of India Ltd. 2010 0.02 8.93% Power Grid Corpn. Of India Ltd. 2020 0.02 8.93% Power Grid Corpn. Of India Ltd. 2019 0.02 8.93% Power Grid Corpn. Of India Ltd. 2019 0.02 8.93% Power Grid Corpn. Of India Ltd. 2019 0.02 8.93% Power Grid Corpn. Of India Ltd. 2019<	9.45% State Bank of India 2026	0.03
8.87% Export Import Bank Of India 2022 0.03 9% Export Import Bank Of India 2022 0.03 9% Export Import Bank Of India 2022 0.03 9.51% LIC Housing Finance Ltd. 2019 0.03 9.81% Power Finance Corpn. Ltd. 2018 0.03 8.05% Repco Home Finance Ltd 2020 0.03 8.93% Power Grid Corpn. Of India Ltd. 2029 0.02 8.93% Power Grid Corpn. Of India Ltd. 2028 0.02 8.93% Power Grid Corpn. Of India Ltd. 2026 0.02 8.93% Power Grid Corpn. Of India Ltd. 2026 0.02 8.93% Power Grid Corpn. Of India Ltd. 2024 0.02 8.93% Power Grid Corpn. Of India Ltd. 2021 0.02 8.93% Power Grid Corpn. Of India Ltd. 2021 0.02 8.93% Power Grid Corpn. Of India Ltd. 2020 0.02 8.93% Power Grid Corpn. Of India Ltd. 2010 0.02 8.93% Power Grid Corpn. Of India Ltd. 2019 0.02 8.93% Power Grid Corpn. Of India Ltd. 2020 0.02 8.93% Power Grid Corpn. Of India Ltd. 2019 0.02 8.93% Power Grid Corpn. Of India Ltd. 2019 0.02 8.93% Power Grid Corpn. Of India Ltd. 2019 0.02 8.93% Power Grid Corpn. Of India Ltd. 2019<	9.57% Indian Railway Finance Corpn. Ltd. 2021	0.03
9% Export Import Bank Of India 2022 0.03 9.51% LIC Housing Finance Ltd. 2019 0.03 9.63% Rural Electrification Corpn. Ltd. 2019 0.03 9.81% Power Finance Corpn. Ltd. 2019 0.03 9.81% Power Finance Curpn. Ltd. 2018 0.03 8.05% Repco Home Finance Ltd 2020 0.03 8.93% Power Grid Corpn. Of India Ltd. 2029 0.02 8.93% Power Grid Corpn. Of India Ltd. 2027 0.02 8.93% Power Grid Corpn. Of India Ltd. 2026 0.02 8.93% Power Grid Corpn. Of India Ltd. 2026 0.02 8.93% Power Grid Corpn. Of India Ltd. 2024 0.02 8.93% Power Grid Corpn. Of India Ltd. 2021 0.02 8.93% Power Grid Corpn. Of India Ltd. 2020 0.02 8.93% Power Grid Corpn. Of India Ltd. 2020 0.02 8.93% Power Grid Corpn. Of India Ltd. 2020 0.02 8.93% Power Grid Corpn. Of India Ltd. 2019 0.02 8.93% Power Grid Corpn. Of India Ltd. 2019 0.02 8.93% Power Grid Corpn. Of India Ltd. 2019 0.02 8.93% Power Grid Corpn. Of India Ltd. 2019 0.02 8.93% Power Grid Corpn. Of India Ltd. 2019 0.02 9.65% Cholamandalam Investment And </td <td></td> <td></td>		
9.51% LIC Housing Finance Ltd. 2019 0.03 9.63% Rural Electrification Corpn. Ltd. 2019 0.03 9.81% Power Finance Corpn. Ltd. 2018 0.03 8.05% Repco Home Finance Ltd 2020 0.03 8.93% Power Grid Corpn. 0f India Ltd. 2029 0.02 8.93% Power Grid Corpn. 0f India Ltd. 2027 0.02 8.93% Power Grid Corpn. 0f India Ltd. 2026 0.02 8.93% Power Grid Corpn. 0f India Ltd. 2026 0.02 8.93% Power Grid Corpn. 0f India Ltd. 2026 0.02 8.93% Power Grid Corpn. 0f India Ltd. 2021 0.02 8.93% Power Grid Corpn. 0f India Ltd. 2021 0.02 8.93% Power Grid Corpn. 0f India Ltd. 2020 0.02 8.93% Power Grid Corpn. 0f India Ltd. 2020 0.02 8.93% Power Grid Corpn. 0f India Ltd. 2020 0.02 8.93% Power Grid Corpn. 0f India Ltd. 2020 0.02 8.93% Power Grid Corpn. 0f India Ltd. 2019 0.02 8.93% Power Grid Corpn. 0f India Ltd. 2019 0.02 8.93% Power Grid Cor		
9.63% Rural Electrification Corpn. Ltd. 2019 0.03 9.81% Power Finance Corpn. Ltd. 2018 0.03 8.05% Repco Home Finance Ltd 2020 0.03 8.93% Power Grid Corpn. Of India Ltd. 2029 0.02 8.93% Power Grid Corpn. Of India Ltd. 2028 0.02 8.93% Power Grid Corpn. Of India Ltd. 2026 0.02 8.93% Power Grid Corpn. Of India Ltd. 2026 0.02 8.93% Power Grid Corpn. Of India Ltd. 2024 0.02 8.93% Power Grid Corpn. Of India Ltd. 2024 0.02 8.93% Power Grid Corpn. Of India Ltd. 2022 0.02 8.93% Power Grid Corpn. Of India Ltd. 2021 0.02 8.93% Power Grid Corpn. Of India Ltd. 2020 0.02 8.93% Power Grid Corpn. Of India Ltd. 2019 0.02 8.93% Power Grid Corpn. Of India Ltd. 2019 0.02 8.93% Power Grid Corpn. Of India Ltd. 2018 0.02 8.93% Power Grid Corpn. Of India Ltd. 2018 0.02 8.65% LLT Housing Finance Ltd. 2018 0.02 8.65% Corpn. Of Indi	9% Export Import Bank Uf India 2022	0.03
9.81% Power Finance Corpn. Ltd. 2018 0.03 8.05% Repco Home Finance Ltd 2020 0.03 8.93% Power Grid Corpn. Of India Ltd. 2029 0.02 8.93% Power Grid Corpn. Of India Ltd. 2028 0.02 8.93% Power Grid Corpn. Of India Ltd. 2027 0.02 8.93% Power Grid Corpn. Of India Ltd. 2027 0.02 8.93% Power Grid Corpn. Of India Ltd. 2026 0.02 8.93% Power Grid Corpn. Of India Ltd. 2024 0.02 8.93% Power Grid Corpn. Of India Ltd. 2022 0.02 8.93% Power Grid Corpn. Of India Ltd. 2021 0.02 8.93% Power Grid Corpn. Of India Ltd. 2021 0.02 8.93% Power Grid Corpn. Of India Ltd. 2019 0.02 8.93% Power Grid Corpn. Of India Ltd. 2018 0.02 8.93% Power Grid Corpn. Of India Ltd. 2018 0.02 8.6% LIC Housing Finance Ltd. 2018 0.02 8.6% LIC Housing Finance Ltd. 2019 0.02 9.5% Cholarmandalam Investment And Finance Corpn. Itd. 2021 0.01 9.45%	9.51% LIC Housing Finance Ltd. 2019	0.03
9.81% Power Finance Corpn. Ltd. 2018 0.03 8.05% Repco Home Finance Ltd 2020 0.03 8.93% Power Grid Corpn. Of India Ltd. 2029 0.02 8.93% Power Grid Corpn. Of India Ltd. 2029 0.02 8.93% Power Grid Corpn. Of India Ltd. 2027 0.02 8.93% Power Grid Corpn. Of India Ltd. 2027 0.02 8.93% Power Grid Corpn. Of India Ltd. 2026 0.02 8.93% Power Grid Corpn. Of India Ltd. 2024 0.02 8.93% Power Grid Corpn. Of India Ltd. 2022 0.02 8.93% Power Grid Corpn. Of India Ltd. 2022 0.02 8.93% Power Grid Corpn. Of India Ltd. 2021 0.02 8.93% Power Grid Corpn. Of India Ltd. 2020 0.02 8.93% Power Grid Corpn. Of India Ltd. 2019 0.02 8.93% Power Grid Corpn. Of India Ltd. 2018 0.02 8.93% Power Grid Corpn. Of India Ltd. 2018 0.02 8.65% Cholamandalam Investment And Finance Co. Ltd. 2018 0.02 9.65% Cholamandalam Investment And Finance Corpn. Itd. 2021 0.01 <td>9.63% Rural Electrification Corp. 1td 2019</td> <td>0.03</td>	9.63% Rural Electrification Corp. 1td 2019	0.03
8.05% Repco Home Finance Ltd 2020 0.03 8.93% Power Grid Corpn. Of India Ltd. 2029 0.02 8.93% Power Grid Corpn. Of India Ltd. 2028 0.02 8.93% Power Grid Corpn. Of India Ltd. 2028 0.02 8.93% Power Grid Corpn. Of India Ltd. 2026 0.02 8.93% Power Grid Corpn. Of India Ltd. 2026 0.02 8.93% Power Grid Corpn. Of India Ltd. 2026 0.02 8.93% Power Grid Corpn. Of India Ltd. 2024 0.02 8.93% Power Grid Corpn. Of India Ltd. 2022 0.02 8.93% Power Grid Corpn. Of India Ltd. 2021 0.02 8.93% Power Grid Corpn. Of India Ltd. 2020 0.02 8.93% Power Grid Corpn. Of India Ltd. 2019 0.02 8.93% Power Grid Corpn. Of India Ltd. 2019 0.02 8.93% Power Grid Corpn. Of India Ltd. 2019 0.02 8.93% Power Grid Corpn. Of India Ltd. 2019 0.02 8.93% Power Grid Corpn. Of India Ltd. 2018 0.02 9.65% Cholamandalam Investment And 0.12 Finance Co. Ltd. 2018 0.02 9.25% Power Friance Corpn. Itd. 2021 0.01 9.36% Power Finance Corpn. Itd. 2021 0.01 National Housing Bank 2019 0.01	· · · · · · · · · · · · · · · · · · ·	
8.93% Power Grid Corpn. Of India Ltd. 2029 0.02 8.93% Power Grid Corpn. Of India Ltd. 2028 0.02 8.93% Power Grid Corpn. Of India Ltd. 2027 0.02 8.93% Power Grid Corpn. Of India Ltd. 2027 0.02 8.93% Power Grid Corpn. Of India Ltd. 2026 0.02 8.93% Power Grid Corpn. Of India Ltd. 2024 0.02 8.93% Power Grid Corpn. Of India Ltd. 2024 0.02 8.93% Power Grid Corpn. Of India Ltd. 2022 0.02 8.93% Power Grid Corpn. Of India Ltd. 2020 0.02 8.93% Power Grid Corpn. Of India Ltd. 2020 0.02 8.93% Power Grid Corpn. Of India Ltd. 2020 0.02 8.93% Power Grid Corpn. Of India Ltd. 2019 0.02 8.93% Power Grid Corpn. Of India Ltd. 2019 0.02 8.93% Power Grid Corpn. Of India Ltd. 2019 0.02 8.93% Power Grid Corpn. Of India Ltd. 2019 0.02 9.65% Cholamandalam Investment And 0.02 9.65% Power Grid Corpn. Of India Ltd. 2021 0.02 9.36% Power Grid Corpn. Of India Ltd. 2021 0.02 9.36% Power Grid Corpn. Of India Ltd. 2021 0.01 National Housing Bank 2019 0.01 NABARD 2018 <t< td=""><td>9.81% Power Finance Lorph. Ltd. 2018</td><td>0.03</td></t<>	9.81% Power Finance Lorph. Ltd. 2018	0.03
8.93% Power Grid Corpn. Of India Ltd. 2028 0.02 8.93% Power Grid Corpn. Of India Ltd. 2027 0.02 8.93% Power Grid Corpn. Of India Ltd. 2026 0.02 8.93% Power Grid Corpn. Of India Ltd. 2026 0.02 8.93% Power Grid Corpn. Of India Ltd. 2024 0.02 8.93% Power Grid Corpn. Of India Ltd. 2023 0.02 8.93% Power Grid Corpn. Of India Ltd. 2022 0.02 8.93% Power Grid Corpn. Of India Ltd. 2020 0.02 8.93% Power Grid Corpn. Of India Ltd. 2020 0.02 8.93% Power Grid Corpn. Of India Ltd. 2020 0.02 8.93% Power Grid Corpn. Of India Ltd. 2019 0.02 8.93% Power Grid Corpn. Of India Ltd. 2019 0.02 8.93% Power Grid Corpn. Of India Ltd. 2019 0.02 8.93% Power Grid Corpn. Of India Ltd. 2019 0.02 9.65% Cholamandalam Investment And 0.02 9.65% Cholamandalam Investment And 0.02 9.65% Power Grid Corpn. Of India Ltd. 2021 0.02 9.25% Power Grid		
8.93% Power Grid Corpn. Of India Ltd. 2028 0.02 8.93% Power Grid Corpn. Of India Ltd. 2027 0.02 8.93% Power Grid Corpn. Of India Ltd. 2026 0.02 8.93% Power Grid Corpn. Of India Ltd. 2026 0.02 8.93% Power Grid Corpn. Of India Ltd. 2024 0.02 8.93% Power Grid Corpn. Of India Ltd. 2023 0.02 8.93% Power Grid Corpn. Of India Ltd. 2022 0.02 8.93% Power Grid Corpn. Of India Ltd. 2020 0.02 8.93% Power Grid Corpn. Of India Ltd. 2020 0.02 8.93% Power Grid Corpn. Of India Ltd. 2020 0.02 8.93% Power Grid Corpn. Of India Ltd. 2019 0.02 8.93% Power Grid Corpn. Of India Ltd. 2019 0.02 8.93% Power Grid Corpn. Of India Ltd. 2019 0.02 8.93% Power Grid Corpn. Of India Ltd. 2019 0.02 9.65% Cholamandalam Investment And 0.02 9.65% Cholamandalam Investment And 0.02 9.65% Power Grid Corpn. Of India Ltd. 2021 0.02 9.25% Power Grid	8.05% Repco Home Finance Ltd 2020	
8.93% Power Grid Corpn. Of India Ltd. 2027 0.02 8.93% Power Grid Corpn. Of India Ltd. 2026 0.02 8.93% Power Grid Corpn. Of India Ltd. 2024 0.02 8.93% Power Grid Corpn. Of India Ltd. 2023 0.02 8.93% Power Grid Corpn. Of India Ltd. 2023 0.02 8.93% Power Grid Corpn. Of India Ltd. 2022 0.02 8.85% Tata Sons Ltd. 2023 0.02 8.93% Power Grid Corpn. Of India Ltd. 2021 0.02 8.93% Power Grid Corpn. Of India Ltd. 2020 0.02 8.93% Power Grid Corpn. Of India Ltd. 2019 0.02 8.93% Power Grid Corpn. Of India Ltd. 2019 0.02 8.93% Power Grid Corpn. Of India Ltd. 2019 0.02 8.93% Power Grid Corpn. Of India Ltd. 2018 0.02 8.6% LLC Housing Finance Ltd. 2018 0.02 8.6% LLT Infra Debt Fund Limited 2025 0.02 10.1% Power Grid Corpn. Of India Ltd. 2019 0.02 9.25% Power Grid Corpn. Of India Ltd. 2019 0.02 9.36% Power Grid Corpn. Of India Ltd. 2019 0.01 9.36% Power Grid Corpn. Of India Ltd. 2019 0.01 9.36% Power Grid Corpn. Of India Ltd. 2019 0.01 9.36% Power Grid Corpn. Ittl. 202		0.03
8.93% Power Grid Corpn. Of India Ltd. 2026 0.02 8.93% Power Grid Corpn. Of India Ltd. 2023 0.02 8.93% Power Grid Corpn. Of India Ltd. 2023 0.02 8.93% Power Grid Corpn. Of India Ltd. 2023 0.02 8.93% Fower Grid Corpn. Of India Ltd. 2022 0.02 8.85% Tata Sons Ltd. 2023 0.02 8.93% Power Grid Corpn. Of India Ltd. 2020 0.02 8.93% Power Grid Corpn. Of India Ltd. 2019 0.02 8.93% Power Grid Corpn. Of India Ltd. 2019 0.02 8.93% Power Grid Corpn. Of India Ltd. 2018 0.02 8.93% Power Grid Corpn. Of India Ltd. 2018 0.02 8.65% LIC Housing Finance Ltd. 2018 0.02 9.65% Cholamandalam Investment And Finance Co. Ltd. 2018 0.02 9.25% Power Grid Corpn. Of India Ltd. 2021 0.02 0.02 9.36% Power Grid Corpn. Of India Ltd. 2021 0.01 9.25% Power Grid Corpn. 1td. 2021 0.01 9.36% Power Finance Corpn. Ltd. 2021 0.01 9.4	8.93% Power Grid Corpn. Of India Ltd. 2029	0.03 0.02
8.93% Power Grid Corpn. Of India Ltd. 2024 0.02 8.93% Power Grid Corpn. Of India Ltd. 2023 0.02 8.93% Power Grid Corpn. Of India Ltd. 2022 0.02 8.85% Tata Sons Ltd. 2023 0.02 8.93% Power Grid Corpn. Of India Ltd. 2021 0.02 8.93% Power Grid Corpn. Of India Ltd. 2020 0.02 8.93% Power Grid Corpn. Of India Ltd. 2010 0.02 8.93% Power Grid Corpn. Of India Ltd. 2019 0.02 8.93% Power Grid Corpn. Of India Ltd. 2018 0.02 8.93% Cholamandalam Investment And 0.02 Finance Co. Ltd. 2018 0.02 9.65% Cholamandalam Investment And 0.02 9.25% Power Grid Corpn. Of India Ltd. 2021 0.02 9.25% Power Grid Corpn. Of India Ltd. 2021 0.02 9.25% Power Grid Corpn. Of India Ltd. 2021 0.01 9.36% Power Finance Corpn. Ltd. 2021 0.01 National Housing Bank 2019 0.01 9.36% NDPC Ltd. 2019 0.01 9.48% Rural Electrification Corpn. Ltd. 2021 0.01 9.48% Rural Electrification Corpn. Ltd. 2019 0.01 9.44% Nural Electrification Corpn. Ltd. 2019 0.01	8.93% Power Grid Corpn. Of India Ltd. 2029 8.93% Power Grid Corpn. Of India Ltd. 2028	0.03 0.02 0.02
8.93% Power Grid Corpn. Of India Ltd. 2024 0.02 8.93% Power Grid Corpn. Of India Ltd. 2023 0.02 8.93% Power Grid Corpn. Of India Ltd. 2022 0.02 8.85% Tata Sons Ltd. 2023 0.02 8.93% Power Grid Corpn. Of India Ltd. 2021 0.02 8.93% Power Grid Corpn. Of India Ltd. 2020 0.02 8.93% Power Grid Corpn. Of India Ltd. 2010 0.02 8.93% Power Grid Corpn. Of India Ltd. 2019 0.02 8.93% Power Grid Corpn. Of India Ltd. 2018 0.02 8.93% Cholamandalam Investment And 0.02 Finance Co. Ltd. 2018 0.02 9.65% Cholamandalam Investment And 0.02 9.25% Power Grid Corpn. Of India Ltd. 2021 0.02 9.25% Power Grid Corpn. Of India Ltd. 2021 0.02 9.25% Power Grid Corpn. Of India Ltd. 2021 0.01 9.36% Power Finance Corpn. Ltd. 2021 0.01 National Housing Bank 2019 0.01 9.36% NDPC Ltd. 2019 0.01 9.48% Rural Electrification Corpn. Ltd. 2021 0.01 9.48% Rural Electrification Corpn. Ltd. 2019 0.01 9.44% Nural Electrification Corpn. Ltd. 2019 0.01	8.93% Power Grid Corpn. Of India Ltd. 2029 8.93% Power Grid Corpn. Of India Ltd. 2028	0.03 0.02
8.93% Power Grid Corpn. Of India Ltd. 2023 0.02 8.93% Power Grid Corpn. Of India Ltd. 2022 0.02 8.93% Power Grid Corpn. Of India Ltd. 2021 0.02 8.93% Power Grid Corpn. Of India Ltd. 2021 0.02 8.93% Power Grid Corpn. Of India Ltd. 2020 0.02 8.93% Power Grid Corpn. Of India Ltd. 2019 0.02 8.93% Power Grid Corpn. Of India Ltd. 2019 0.02 8.93% Power Grid Corpn. Of India Ltd. 2019 0.02 8.93% Power Grid Corpn. Of India Ltd. 2018 0.02 8.65% Cholamandalam Investment And 0.02 9.65% Cholamandalam Investment And 0.02 9.25% Power Grid Corpn. Of India Ltd. 2019 0.02 9.36% Power Grid Corpn. Of India Ltd. 2019 0.02 9.36% Power Grid Corpn. Of India Ltd. 2019 0.01 National Housing Bank 2019 0.01 NABARD 2018 0.01 9.9% Housing Development Finance Corpn. Ltd. 2021 0.01 8.74% Mahindra Rural Housing Finance Ltd 2019 0.01 8.74% Mahindra Rural Housing Finance Ltd 2019 0.01 9.48% Rural Electrification Corpn. Ltd. 2021 0.01 9.44% Nort Ltd. 2025 0.002	8.93% Power Grid Corpn. 0f India Ltd. 2029 8.93% Power Grid Corpn. 0f India Ltd. 2028 8.93% Power Grid Corpn. 0f India Ltd. 2027	0.03 0.02 0.02 0.02
8.93% Power Grid Corpn. 0f India Ltd. 2022 0.02 8.85% Tata Sons Ltd. 2023 0.02 8.93% Power Grid Corpn. 0f India Ltd. 2021 0.02 8.93% Power Grid Corpn. 0f India Ltd. 2020 0.02 8.93% Power Grid Corpn. 0f India Ltd. 2020 0.02 8.93% Power Grid Corpn. 0f India Ltd. 2019 0.02 8.93% Power Grid Corpn. 0f India Ltd. 2019 0.02 8.93% Power Grid Corpn. 0f India Ltd. 2019 0.02 8.93% Power Grid Corpn. 0f India Ltd. 2018 0.02 9.65% Cholamandalam Investment And 0.02 9.65% Cholamandalam Investment And 0.02 9.65% Power Grid Corpn. 0f India Ltd. 2021 0.02 9.25% Power Grid Corpn. 0f India Ltd. 2021 0.02 9.36% Power Grid Corpn. 0f India Ltd. 2021 0.01 National Housing Bank 2019 0.01 NABARD 2018 0.01 9.9% Housing Development Finance Corpn. Ltd. 2021 0.01 9.6% Mahindra Rural Housing Finance Ltd 2019 0.01 9.4% Mahindra Rural Housing Finance Ltd 2019 0.01 9.4% Mural Electrification Corpn. Ltd. 2021 0.01 9.4% Nurel Electrification Corpn. Ltd. 2019 0.002	8.93% Power Grid Corpn. Of India Ltd. 2029 8.93% Power Grid Corpn. Of India Ltd. 2028 8.93% Power Grid Corpn. Of India Ltd. 2027 8.93% Power Grid Corpn. Of India Ltd. 2027	0.03 0.02 0.02 0.02 0.02
8.85% Tata Sons Ltd. 2023 0.02 8.93% Power Grid Corpn. Of India Ltd. 2021 0.02 8.93% Power Grid Corpn. Of India Ltd. 2020 0.02 8.93% Power Grid Corpn. Of India Ltd. 2019 0.02 8.93% Power Grid Corpn. Of India Ltd. 2019 0.02 8.93% Power Grid Corpn. Of India Ltd. 2019 0.02 8.93% Power Grid Corpn. Of India Ltd. 2018 0.02 8.6% LLC Housing Finance Ltd. 2018 0.02 8.6% LLC Housing Finance Ltd. 2018 0.02 8.6% L&T Infra Debt Fund Limited 2025 0.02 10.1% Power Grid Corpn. Of India Ltd. 2021 0.02 9.25% Power Grid Corpn. Of India Ltd. 2019 0.02 9.36% Power Finance Corpn. Ltd. 2021 0.01 9.36% Power Finance Corpn. Ltd. 2021 0.01 9.9% Housing Development Finance Corpn. Ltd. 2021 0.01 9.9% Housing Development Finance Corpn. Ltd. 2021 0.01 9.76% Mahindra Rural Housing Finance Ltd 2019 0.01 9.48% Rural Electrification Corpn. Ltd. 2021 0.01 9.44% NTPC Ltd. 2025 0.002 8.49% NTPC Ltd. 2025 0.002 8.49% NTPC Ltd. 2025 0.002	8.93% Power Grid Corpn. Of India Ltd. 2029 8.93% Power Grid Corpn. Of India Ltd. 2028 8.93% Power Grid Corpn. Of India Ltd. 2027 8.93% Power Grid Corpn. Of India Ltd. 2026 8.93% Power Grid Corpn. Of India Ltd. 2026 8.93% Power Grid Corpn. Of India Ltd. 2026	0.03 0.02 0.02 0.02 0.02 0.02 0.02
8.93% Power Grid Corpn. 0f India Ltd. 2021 0.02 8.93% Power Grid Corpn. 0f India Ltd. 2019 0.02 8.93% Power Grid Corpn. 0f India Ltd. 2019 0.02 8.93% Power Grid Corpn. 0f India Ltd. 2019 0.02 8.93% Power Grid Corpn. 0f India Ltd. 2018 0.02 8.6% LIC Housing Finance Ltd. 2018 0.02 9.65% Cholamandalam Investment And 0.02 9.65% Power Grid Corpn. 0f India Ltd. 2021 0.02 10.1% Power Grid Corpn. 0f India Ltd. 2021 0.02 9.25% Power Grid Corpn. 0f India Ltd. 2021 0.02 9.36% Power Grid Corpn. 0f India Ltd. 2021 0.01 9.36% Power Finance Corpn. Ltd. 2021 0.01 National Housing Bank 2019 0.01 9.93% Housing Development Finance Corpn. Ltd. 2021 0.01 9.94% NTPC Ltd. 2019 0.01 9.5% NTPC Ltd. 2019 0.01 9.48% Rural Electrification Corpn. Ltd. 2021 0.01 9.48% Rural Electrification Corpn. Ltd. 2021 0.01 9.48% NPC Ltd. 2025 0.000 8.49% Nerger Icorpn. 0f India Ltd. 2023<	8.93% Power Grid Corpn. Of India Ltd. 2029 8.93% Power Grid Corpn. Of India Ltd. 2028 8.93% Power Grid Corpn. Of India Ltd. 2027 8.93% Power Grid Corpn. Of India Ltd. 2026 8.93% Power Grid Corpn. Of India Ltd. 2026 8.93% Power Grid Corpn. Of India Ltd. 2024 8.93% Power Grid Corpn. Of India Ltd. 2024	0.03 0.02 0.02 0.02 0.02 0.02 0.02 0.02
8.93% Power Grid Corpn. 0f India Ltd. 2021 0.02 8.93% Power Grid Corpn. 0f India Ltd. 2019 0.02 8.93% Power Grid Corpn. 0f India Ltd. 2019 0.02 8.93% Power Grid Corpn. 0f India Ltd. 2019 0.02 8.93% Power Grid Corpn. 0f India Ltd. 2018 0.02 8.6% LIC Housing Finance Ltd. 2018 0.02 9.65% Cholamandalam Investment And 0.02 9.65% Power Grid Corpn. 0f India Ltd. 2021 0.02 10.1% Power Grid Corpn. 0f India Ltd. 2021 0.02 9.25% Power Grid Corpn. 0f India Ltd. 2021 0.02 9.36% Power Grid Corpn. 0f India Ltd. 2021 0.01 9.36% Power Finance Corpn. Ltd. 2021 0.01 National Housing Bank 2019 0.01 9.93% Housing Development Finance Corpn. Ltd. 2021 0.01 9.94% NTPC Ltd. 2019 0.01 9.5% NTPC Ltd. 2019 0.01 9.48% Rural Electrification Corpn. Ltd. 2021 0.01 9.48% Rural Electrification Corpn. Ltd. 2021 0.01 9.48% NPC Ltd. 2025 0.000 8.49% Nerger Icorpn. 0f India Ltd. 2023<	8.93% Power Grid Corpn. Of India Ltd. 2029 8.93% Power Grid Corpn. Of India Ltd. 2028 8.93% Power Grid Corpn. Of India Ltd. 2027 8.93% Power Grid Corpn. Of India Ltd. 2026 8.93% Power Grid Corpn. Of India Ltd. 2026 8.93% Power Grid Corpn. Of India Ltd. 2024 8.93% Power Grid Corpn. Of India Ltd. 2024	0.03 0.02 0.02 0.02 0.02 0.02 0.02
8.93% Power Grid Corpn. Of India Ltd. 2020 0.02 8.93% Power Grid Corpn. Of India Ltd. 2019 0.02 8.93% Power Grid Corpn. Of India Ltd. 2018 0.02 8.93% Power Grid Corpn. Of India Ltd. 2018 0.02 8.6% LIC Housing Finance Ltd. 2018 0.02 9.65% Cholamandalam Investment And 0.02 Finance Co. Ltd. 2018 0.02 8.49% L&T Infra Debt Fund Limited 2025 0.02 10.1% Power Grid Corpn. Of India Ltd. 2021 0.02 9.25% Power Grid Corpn. Of India Ltd. 2019 0.02 9.36% Power Grid Corpn. Of India Ltd. 2019 0.01 National Housing Bank 2019 0.01 9.95% Nore Cid Corpn. Ltd. 2021 0.01 9.96% Housing Development Finance Corpn. Ltd. 2021 0.01 9.96% NTPC Ltd. 2019 0.01 10.5% AU Small Finance Bank Limited 2019 0.01 8.49% Naral Electrification Corpn. Ltd. 2021 0.01 9.48% Rural Electrification Corpn. Ltd. 2019 0.002 8.49% NTPC Ltd. 2025 0.002 8.49% NTPC Ltd. 2025 0.002 8.49% Nerde Corpn. Of India Ltd. 2023 0.002 8.49% Norpe Letrification C	8.93% Power Grid Corpn. 0f India Ltd. 2029 8.93% Power Grid Corpn. 0f India Ltd. 2028 8.93% Power Grid Corpn. 0f India Ltd. 2027 8.93% Power Grid Corpn. 0f India Ltd. 2026 8.93% Power Grid Corpn. 0f India Ltd. 2024 8.93% Power Grid Corpn. 0f India Ltd. 2024 8.93% Power Grid Corpn. 0f India Ltd. 2023 8.93% Power Grid Corpn. 0f India Ltd. 2023	0.03 0.02 0.02 0.02 0.02 0.02 0.02 0.02
8.93% Power Grid Corpn. Of India Ltd. 2019 0.02 8.93% Power Grid Corpn. Of India Ltd. 2018 0.02 8.6% LIC Housing Finance Ltd. 2018 0.02 9.65% Cholamandalam Investment And 0.02 Finance Co. Ltd. 2018 0.02 8.49% L&T Infra Debt Fund Limited 2025 0.02 9.65% Power Grid Corpn. Of India Ltd. 2021 0.02 9.25% Power Grid Corpn. Of India Ltd. 2019 0.02 9.36% Power Grid Corpn. Of India Ltd. 2019 0.02 9.36% Power Grid Corpn. Of India Ltd. 2019 0.01 National Housing Bank 2019 0.01 9.36% Norge Development Finance Corpn. Ltd. 2021 0.01 8.65% NTPC Ltd. 2019 0.01 9.74% Mahindra Rural Housing Finance Ltd 2019 0.01 9.48% Rural Electrification Corpn. Ltd. 2021 0.01 9.48% Rural Electrification Corpn. Ltd. 2019 0.002 8.4% Power Grid Corpn. Of India Ltd. 2023 0.002 8.4% Power Grid Corpn. Of India Ltd. 2023 0.002 8.4% Power Grid Corpn. Of India Ltd. 2023 0.002 8.4% Power Grid Corpn. Of India Ltd. 2023 0.002 8.4% Power Grid Corpn. Of India Ltd. 2023 2.02	8.93% Power Grid Corpn. 0f India Ltd. 2029 8.93% Power Grid Corpn. 0f India Ltd. 2028 8.93% Power Grid Corpn. 0f India Ltd. 2027 8.93% Power Grid Corpn. 0f India Ltd. 2026 8.93% Power Grid Corpn. 0f India Ltd. 2024 8.93% Power Grid Corpn. 0f India Ltd. 2024 8.93% Power Grid Corpn. 0f India Ltd. 2024 8.93% Power Grid Corpn. 0f India Ltd. 2023 8.93% Power Grid Corpn. 0f India Ltd. 2022 8.85% Tata Sons Ltd. 2023	0.03 0.02 0.02 0.02 0.02 0.02 0.02 0.02
8.93% Power Grid Corpn. 0f India Ltd. 2018 0.02 8.6% LIC Housing Finance Ltd. 2018 0.02 9.65% Cholamandalam Investment And 0.02 9.65% Cholamandalam Investment And 0.02 8.49% L&T Infra Debt Fund Limited 2025 0.02 10.1% Power Grid Corpn. 0f India Ltd. 2021 0.02 9.36% Power Grid Corpn. 0f India Ltd. 2019 0.02 9.36% Power Grid Corpn. 0f India Ltd. 2019 0.02 9.36% Power Grid Corpn. 0f India Ltd. 2019 0.01 National Housing Bank 2019 0.01 NABARD 2018 0.01 9.9% Housing Development Finance Corpn. Ltd. 2021 0.01 8.74% Mahindra Rural Housing Finance Ltd 2019 0.01 9.48% Rural Electrification Corpn. Ltd. 2021 0.01 9.44% Nural Electrification Corpn. Ltd. 2019 0.000 8.49% NTPC Ltd. 2025 0.000 8.40% De	8.93% Power Grid Corpn. 0f India Ltd. 2029 8.93% Power Grid Corpn. 0f India Ltd. 2028 8.93% Power Grid Corpn. 0f India Ltd. 2027 8.93% Power Grid Corpn. 0f India Ltd. 2026 8.93% Power Grid Corpn. 0f India Ltd. 2026 8.93% Power Grid Corpn. 0f India Ltd. 2024 8.93% Power Grid Corpn. 0f India Ltd. 2023 8.93% Power Grid Corpn. 0f India Ltd. 2023 8.93% Power Grid Corpn. 0f India Ltd. 2022 8.85% Tata Sons Ltd. 2023 8.93% Power Grid Corpn. 0f India Ltd. 2021	0.03 0.02 0.02 0.02 0.02 0.02 0.02 0.02
8.93% Power Grid Corpn. 0f India Ltd. 2018 0.02 8.6% LIC Housing Finance Ltd. 2018 0.02 9.65% Cholamandalam Investment And 0.02 9.65% Cholamandalam Investment And 0.02 8.49% L&T Infra Debt Fund Limited 2025 0.02 10.1% Power Grid Corpn. 0f India Ltd. 2021 0.02 9.36% Power Grid Corpn. 0f India Ltd. 2019 0.02 9.36% Power Grid Corpn. 0f India Ltd. 2019 0.02 9.36% Power Grid Corpn. 0f India Ltd. 2019 0.01 National Housing Bank 2019 0.01 NABARD 2018 0.01 9.9% Housing Development Finance Corpn. Ltd. 2021 0.01 8.74% Mahindra Rural Housing Finance Ltd 2019 0.01 9.48% Rural Electrification Corpn. Ltd. 2021 0.01 9.44% Nural Electrification Corpn. Ltd. 2019 0.000 8.49% NTPC Ltd. 2025 0.000 8.40% De	8.93% Power Grid Corpn. 0f India Ltd. 2029 8.93% Power Grid Corpn. 0f India Ltd. 2028 8.93% Power Grid Corpn. 0f India Ltd. 2027 8.93% Power Grid Corpn. 0f India Ltd. 2026 8.93% Power Grid Corpn. 0f India Ltd. 2026 8.93% Power Grid Corpn. 0f India Ltd. 2024 8.93% Power Grid Corpn. 0f India Ltd. 2023 8.93% Power Grid Corpn. 0f India Ltd. 2023 8.93% Power Grid Corpn. 0f India Ltd. 2022 8.85% Tata Sons Ltd. 2023 8.93% Power Grid Corpn. 0f India Ltd. 2021 8.93% Power Grid Corpn. 0f India Ltd. 2021	0.03 0.02 0.02 0.02 0.02 0.02 0.02 0.02
8.6% LIC Housing Finance Ltd. 2018 0.02 9.65% Cholamandalam Investment And 0.02 Finance Co. Ltd. 2018 0.02 8.49% L&T Infra Debt Fund Limited 2025 0.02 10.1% Power Grid Corpn. Of India Ltd. 2021 0.02 9.36% Power Grid Corpn. Of India Ltd. 2019 0.02 9.36% Power Grid Corpn. Of India Ltd. 2019 0.02 9.36% Power Finance Corpn. Ltd. 2021 0.01 National Housing Bank 2019 0.01 9.9% Housing Development Finance Corpn. Ltd. 2021 0.01 9.9% Housing Development Finance Corpn. Ltd. 2021 0.01 8.6% NTPC Ltd. 2019 0.01 9.9% Musing Development Finance Lind 2019 0.01 9.4% Rural Electrification Corpn. Ltd. 2021 0.01 9.4% Rural Electrification Corpn. Ltd. 2019 0.003 8.4% NTPC Ltd. 2025 0.002 8.4% Power Grid Corpn. 0f India Ltd. 2023 0.007 Equity 34.0 HDFC Bank Ltd. 2.53 Reliance Industries Ltd. 2.29 Housing Development Finance Corpn. Ltd. 2.12 ITC Ltd. 1.77 Larsen & Tou	8.93% Power Grid Corpn. 0f India Ltd. 2029 8.93% Power Grid Corpn. 0f India Ltd. 2028 8.93% Power Grid Corpn. 0f India Ltd. 2027 8.93% Power Grid Corpn. 0f India Ltd. 2026 8.93% Power Grid Corpn. 0f India Ltd. 2026 8.93% Power Grid Corpn. 0f India Ltd. 2024 8.93% Power Grid Corpn. 0f India Ltd. 2023 8.93% Power Grid Corpn. 0f India Ltd. 2023 8.93% Power Grid Corpn. 0f India Ltd. 2022 8.85% Tata Sons Ltd. 2023 8.93% Power Grid Corpn. 0f India Ltd. 2021 8.93% Power Grid Corpn. 0f India Ltd. 2021	0.03 0.02 0.02 0.02 0.02 0.02 0.02 0.02
9.65% Cholamandalam Investment And 0.02 Finance Co. Ltd. 2018 0.02 8.49% L&T Infra Debt Fund Limited 2025 0.02 9.25% Power Grid Corpn. Of India Ltd. 2021 0.02 9.25% Power Grid Corpn. Of India Ltd. 2019 0.02 9.36% Power Finance Corpn. Ltd. 2021 0.01 National Housing Bank 2019 0.01 National Housing Bank 2019 0.01 9.9% Housing Development Finance Corpn. Ltd. 2021 0.01 9.9% Housing Development Finance Corpn. Ltd. 2021 0.01 9.9% Housing Development Finance Corpn. Ltd. 2019 0.01 9.5% NTPC Ltd. 2019 0.01 9.48% Rural Electrification Corpn. Ltd. 2021 0.01 9.48% Rural Electrification Corpn. Ltd. 2019 0.000 8.49% NTPC Ltd. 2025 0.000 8.49% NPC Ltd. 2025 0.000 8.49% Power Grid Corpn. Of India Ltd. 2023 0.000 Bequity 34.0 HDFC Bank Ltd. 2.12 ITC Ltd. 1.77 Larsen & Toubro Ltd. 1.57 ICICI Bank Ltd. 1.49	8.93% Power Grid Corpn. Of India Ltd. 2029 8.93% Power Grid Corpn. Of India Ltd. 2028 8.93% Power Grid Corpn. Of India Ltd. 2027 8.93% Power Grid Corpn. Of India Ltd. 2027 8.93% Power Grid Corpn. Of India Ltd. 2026 8.93% Power Grid Corpn. Of India Ltd. 2026 8.93% Power Grid Corpn. Of India Ltd. 2024 8.93% Power Grid Corpn. Of India Ltd. 2023 8.93% Power Grid Corpn. Of India Ltd. 2022 8.83% Tata Sons Ltd. 2023 8.93% Power Grid Corpn. Of India Ltd. 2021 8.93% Power Grid Corpn. Of India Ltd. 2020 8.93% Power Grid Corpn. Of India Ltd. 2020	0.03 0.02 0.02 0.02 0.02 0.02 0.02 0.02
Finance Co. Ltd. 2018 U.02 8.49% L&T Infra Debt Fund Limited 2025 0.02 10.1% Power Grid Corpn. Of India Ltd. 2021 0.02 9.25% Power Grid Corpn. Of India Ltd. 2019 0.02 9.36% Power Grid Corpn. Of India Ltd. 2019 0.02 9.36% Power Finance Corpn. Ltd. 2021 0.01 National Housing Bank 2019 0.01 9.96% Housing Development Finance Corpn. Ltd. 2021 0.01 9.6% NTPC Ltd. 2019 0.01 10.5% AU Small Finance Bank Limited 2019 0.01 9.48% Rural Electrification Corpn. Ltd. 2021 0.01 9.48% Rural Electrification Corpn. Ltd. 2019 0.00 8.49% NTPC Ltd. 2025 0.002 9.49% NTPC Ltd. 1.02 2.72	8.93% Power Grid Corpn. 0f India Ltd. 2029 8.93% Power Grid Corpn. 0f India Ltd. 2028 8.93% Power Grid Corpn. 0f India Ltd. 2027 8.93% Power Grid Corpn. 0f India Ltd. 2027 8.93% Power Grid Corpn. 0f India Ltd. 2026 8.93% Power Grid Corpn. 0f India Ltd. 2024 8.93% Power Grid Corpn. 0f India Ltd. 2023 8.93% Power Grid Corpn. 0f India Ltd. 2022 8.85% Tata Sons Ltd. 2023 8.93% Power Grid Corpn. 0f India Ltd. 2021 8.93% Power Grid Corpn. 0f India Ltd. 2021 8.93% Power Grid Corpn. 0f India Ltd. 2021 8.93% Power Grid Corpn. 0f India Ltd. 2020 8.93% Power Grid Corpn. 0f India Ltd. 2019 8.93% Power Grid Corpn. 0f India Ltd. 2019 8.93% Power Grid Corpn. 0f India Ltd. 2019	0.03 0.02 0.02 0.02 0.02 0.02 0.02 0.02
Finance Co. Ltd. 2018 8.49% L&T Infra Debt Fund Limited 2025 0.02 10.1% Power Grid Corpn. Of India Ltd. 2021 0.02 9.25% Power Grid Corpn. Of India Ltd. 2019 0.02 9.36% Power Finance Corpn. Ltd. 2021 0.01 National Housing Bank 2019 0.01 NABARD 2018 0.01 9.9% Housing Development Finance Corpn. Ltd. 2021 0.01 8.65% NTPC Ltd. 2019 0.01 10.5% AU Small Finance Bank Limited 2019 0.01 8.74% Mahindra Rural Housing Finance Ltd 2019 0.01 9.4% Rural Electrification Corpn. Ltd. 2021 0.01 9.4% Rural Electrification Corpn. Ltd. 2019 0.000 8.49% NTPC Ltd. 2025 0.000 8.49% NTPC Ltd. 2025 0.000 8.49% NTPC Ltd. 2025 0.000 8.49% Power Grid Corpn. 0f India Ltd. 2023 0.000 Equity 34.0 HDFC Bank Ltd. 2.29 Housing Development Finance Corpn. Ltd. 2.12 ITC Ltd. 1.77 Larsen & Toubro Ltd. 1.57 ICICI Bank Ltd. 1.49	 8.93% Power Grid Corpn. Of India Ltd. 2029 8.93% Power Grid Corpn. Of India Ltd. 2028 8.93% Power Grid Corpn. Of India Ltd. 2027 8.93% Power Grid Corpn. Of India Ltd. 2026 8.93% Power Grid Corpn. Of India Ltd. 2024 8.93% Power Grid Corpn. Of India Ltd. 2023 8.93% Power Grid Corpn. Of India Ltd. 2022 8.85% Tata Sons Ltd. 2023 8.93% Power Grid Corpn. Of India Ltd. 2021 8.93% Power Grid Corpn. Of India Ltd. 2020 8.93% Power Grid Corpn. Of India Ltd. 2019 8.93% Power Grid Corpn. Of India Ltd. 2019 8.93% Power Grid Corpn. Of India Ltd. 2018 8.6% LIC Housing Finance Ltd. 2018 	0.03 0.02 0.02 0.02 0.02 0.02 0.02 0.02
10.1% Power Grid Corpn. Of India Ltd. 2021 0.02 9.25% Power Grid Corpn. Of India Ltd. 2019 0.02 9.36% Power Finance Corpn. Ltd. 2021 0.01 National Housing Bank 2019 0.01 9.9% Housing Development Finance Corpn. Ltd. 2021 0.01 9.9% Housing Development Finance Corpn. Ltd. 2021 0.01 9.9% Housing Development Finance Corpn. Ltd. 2021 0.01 8.6% NTPC Ltd. 2019 0.01 8.74% Mahindra Rural Housing Finance Ltd 2019 0.01 9.48% Rural Electrification Corpn. Ltd. 2021 0.01 9.44% Nural Electrification Corpn. Ltd. 2019 0.003 8.49% NTPC Ltd. 2025 0.002 9.04% Rural Electrification Corpn. Ltd. 2019 0.002 9.04% Direct Ltd. 2.53 9.040 2.53 9.050 2.53 9.040 2.53 9.051 2.122 100.11	 8.93% Power Grid Corpn. Of India Ltd. 2029 8.93% Power Grid Corpn. Of India Ltd. 2028 8.93% Power Grid Corpn. Of India Ltd. 2027 8.93% Power Grid Corpn. Of India Ltd. 2026 8.93% Power Grid Corpn. Of India Ltd. 2024 8.93% Power Grid Corpn. Of India Ltd. 2023 8.93% Power Grid Corpn. Of India Ltd. 2022 8.85% Tata Sons Ltd. 2023 8.93% Power Grid Corpn. Of India Ltd. 2021 8.93% Power Grid Corpn. Of India Ltd. 2020 8.93% Power Grid Corpn. Of India Ltd. 2021 8.93% Power Grid Corpn. Of India Ltd. 2020 8.93% Power Grid Corpn. Of India Ltd. 2019 8.93% Power Grid Corpn. Of India Ltd. 2019 8.93% Power Grid Corpn. Of India Ltd. 2018 8.95% LIC Housing Finance Ltd. 2018 9.65% Cholamandalam Investment And 	0.03 0.02 0.02 0.02 0.02 0.02 0.02 0.02
10.1% Power Grid Corpn. Of India Ltd. 2021 0.02 9.25% Power Grid Corpn. Of India Ltd. 2019 0.02 9.36% Power Finance Corpn. Ltd. 2021 0.01 National Housing Bank 2019 0.01 9.9% Housing Development Finance Corpn. Ltd. 2021 0.01 9.9% Housing Development Finance Corpn. Ltd. 2021 0.01 9.9% Housing Development Finance Corpn. Ltd. 2021 0.01 8.6% NTPC Ltd. 2019 0.01 8.74% Mahindra Rural Housing Finance Ltd 2019 0.01 9.48% Rural Electrification Corpn. Ltd. 2021 0.01 9.44% Nural Electrification Corpn. Ltd. 2019 0.003 8.49% NTPC Ltd. 2025 0.002 9.04% Rural Electrification Corpn. Ltd. 2019 0.002 9.04% Direct Ltd. 2.53 9.040 2.53 9.050 2.53 9.040 2.53 9.051 2.122 100.11	 8.93% Power Grid Corpn. Of India Ltd. 2029 8.93% Power Grid Corpn. Of India Ltd. 2028 8.93% Power Grid Corpn. Of India Ltd. 2027 8.93% Power Grid Corpn. Of India Ltd. 2026 8.93% Power Grid Corpn. Of India Ltd. 2024 8.93% Power Grid Corpn. Of India Ltd. 2023 8.93% Power Grid Corpn. Of India Ltd. 2022 8.83% Power Grid Corpn. Of India Ltd. 2021 8.93% Power Grid Corpn. Of India Ltd. 2020 8.93% Power Grid Corpn. Of India Ltd. 2019 8.93% Power Grid Corpn. Of India Ltd. 2018 8.6% LIC Housing Finance Ltd. 2018 9.65% Cholamandalam Investment And Finance Co. Ltd. 2018 	0.03 0.02 0.02 0.02 0.02 0.02 0.02 0.02
9.25% Power Grid Corpn. Of India Ltd. 2019 0.02 9.36% Power Finance Corpn. Ltd. 2021 0.01 National Housing Bank 2019 0.01 NABARD 2018 0.01 9.9% Housing Development Finance Corpn. Ltd. 2021 0.01 8.65% NTPC Ltd. 2019 0.01 10.5% AU Small Finance Bank Limited 2019 0.01 9.4% Mahindra Rural Housing Finance Ltd 2019 0.01 9.4% Maral Electrification Corpn. Ltd. 2021 0.01 9.4% Rural Electrification Corpn. Ltd. 2019 0.000 8.49% NTPC Ltd. 2025 0.000 8.49% NTPC Ltd. 2025 0.000 8.49% NTPC Ltd. 2025 0.000 8.49% Power Grid Corpn. 0f India Ltd. 2023 0.000 Equity 34.0 HDFC Bank Ltd. 2.59 Reliance Industries Ltd. 2.29 Housing Development Finance Corpn. Ltd. 2.12 ITC Ltd. 1.77 Larsen & Toubro Ltd. 1.57 ICICI Bank Ltd. 1.49 </td <td> 8.93% Power Grid Corpn. Of India Ltd. 2029 8.93% Power Grid Corpn. Of India Ltd. 2028 8.93% Power Grid Corpn. Of India Ltd. 2027 8.93% Power Grid Corpn. Of India Ltd. 2026 8.93% Power Grid Corpn. Of India Ltd. 2024 8.93% Power Grid Corpn. Of India Ltd. 2023 8.93% Power Grid Corpn. Of India Ltd. 2022 8.85% Tata Sons Ltd. 2023 8.93% Power Grid Corpn. Of India Ltd. 2021 8.93% Power Grid Corpn. Of India Ltd. 2021 8.93% Power Grid Corpn. Of India Ltd. 2021 8.93% Power Grid Corpn. Of India Ltd. 2020 8.93% Power Grid Corpn. Of India Ltd. 2019 8.93% Power Grid Corpn. Of India Ltd. 2019 8.93% Power Grid Corpn. Of India Ltd. 2018 8.6% LIC Housing Finance Ltd. 2018 9.65% Cholamandalam Investment And Finance Co. Ltd. 2018 </td> <td>0.03 0.02 0.02 0.02 0.02 0.02 0.02 0.02</td>	 8.93% Power Grid Corpn. Of India Ltd. 2029 8.93% Power Grid Corpn. Of India Ltd. 2028 8.93% Power Grid Corpn. Of India Ltd. 2027 8.93% Power Grid Corpn. Of India Ltd. 2026 8.93% Power Grid Corpn. Of India Ltd. 2024 8.93% Power Grid Corpn. Of India Ltd. 2023 8.93% Power Grid Corpn. Of India Ltd. 2022 8.85% Tata Sons Ltd. 2023 8.93% Power Grid Corpn. Of India Ltd. 2021 8.93% Power Grid Corpn. Of India Ltd. 2021 8.93% Power Grid Corpn. Of India Ltd. 2021 8.93% Power Grid Corpn. Of India Ltd. 2020 8.93% Power Grid Corpn. Of India Ltd. 2019 8.93% Power Grid Corpn. Of India Ltd. 2019 8.93% Power Grid Corpn. Of India Ltd. 2018 8.6% LIC Housing Finance Ltd. 2018 9.65% Cholamandalam Investment And Finance Co. Ltd. 2018 	0.03 0.02 0.02 0.02 0.02 0.02 0.02 0.02
9.36% Power Finance Corpn. Ltd. 2021 0.01 National Housing Bank 2019 0.01 NABARD 2018 0.01 9.9% Housing Development Finance Corpn. Ltd. 2021 0.01 8.65% NTPC Ltd. 2019 0.01 10.5% AU Small Finance Bank Limited 2019 0.01 8.74% Mahindra Rural Housing Finance Ltd 2019 0.01 9.48% Rural Electrification Corpn. Ltd. 2021 0.01 9.48% Rural Electrification Corpn. Ltd. 2019 0.002 8.49% NTPC Ltd. 2025 0.002 8.49% Norre Ctd. 2025 0.002 8.49% Norre Ctd. 2025 0.002 8.49% Norre Ctd. 2025 0.002 8.49 Power Grid Corpn. Of India Ltd. 2023 0.007 Equity 34.0 HDFC Bank Ltd. 2.53 Reliance Industries Ltd. 2.29 Housing Development Finance Corpn. Ltd. 2.12 ITC Ltd. 1.77 Larsen & Toubro Ltd. 1.57 ICICI Bank Ltd. 1.49	 8.93% Power Grid Corpn. Of India Ltd. 2029 8.93% Power Grid Corpn. Of India Ltd. 2028 8.93% Power Grid Corpn. Of India Ltd. 2027 8.93% Power Grid Corpn. Of India Ltd. 2026 8.93% Power Grid Corpn. Of India Ltd. 2024 8.93% Power Grid Corpn. Of India Ltd. 2023 8.93% Power Grid Corpn. Of India Ltd. 2022 8.85% Tata Sons Ltd. 2023 8.93% Power Grid Corpn. Of India Ltd. 2021 8.93% Power Grid Corpn. Of India Ltd. 2021 8.93% Power Grid Corpn. Of India Ltd. 2021 8.93% Power Grid Corpn. Of India Ltd. 2020 8.93% Power Grid Corpn. Of India Ltd. 2019 8.93% Power Grid Corpn. Of India Ltd. 2019 8.93% Power Grid Corpn. Of India Ltd. 2018 8.6% LIC Housing Finance Ltd. 2018 9.65% Cholamandalam Investment And Finance Co. Ltd. 2018 8.49% L&T Infra Debt Fund Limited 2025 	0.03 0.02 0.02 0.02 0.02 0.02 0.02 0.02
National Housing Bank 2019 0.01 NABARD 2018 0.01 9.9% Housing Development Finance Corpn. Ltd. 2021 0.01 19.9% Housing Development Finance Corpn. Ltd. 2021 0.01 10.5% AU Small Finance Bank Limited 2019 0.01 8.65% NTPC Ltd. 2019 0.01 9.48% Rural Electrification Corpn. Ltd. 2021 0.01 9.48% Rural Electrification Corpn. Ltd. 2019 0.003 8.49% NTPC Ltd. 2025 0.002 8.49% Power Grid Corpn. Of India Ltd. 2023 0.002 9.400 2.53 9.001 2.53 9.021 2.12 100 Ltd. 1.77 Larsen & Toubro Ltd. 1.57 10 CICI Bank Ltd.	 8.93% Power Grid Corpn. Of India Ltd. 2029 8.93% Power Grid Corpn. Of India Ltd. 2028 8.93% Power Grid Corpn. Of India Ltd. 2027 8.93% Power Grid Corpn. Of India Ltd. 2026 8.93% Power Grid Corpn. Of India Ltd. 2024 8.93% Power Grid Corpn. Of India Ltd. 2023 8.93% Power Grid Corpn. Of India Ltd. 2022 8.85% Tata Sons Ltd. 2023 8.93% Power Grid Corpn. Of India Ltd. 2021 8.93% Power Grid Corpn. Of India Ltd. 2021 8.93% Power Grid Corpn. Of India Ltd. 2021 8.93% Power Grid Corpn. Of India Ltd. 2020 8.93% Power Grid Corpn. Of India Ltd. 2019 8.93% Power Grid Corpn. Of India Ltd. 2019 8.93% Power Grid Corpn. Of India Ltd. 2019 8.93% Power Grid Corpn. Of India Ltd. 2018 8.6% LIC Housing Finance Ltd. 2018 9.65% Cholamandalam Investment And Finance Co. Ltd. 2018 8.49% L&T Infra Debt Fund Limited 2025 10.1% Power Grid Corpn. Of India Ltd. 2021 	0.03 0.02 0.02 0.02 0.02 0.02 0.02 0.02
NABARD 2018 0.01 9.9% Housing Development Finance Corpn. Ltd. 2021 0.01 8.65% NTPC Ltd. 2019 0.01 10.5% AU Small Finance Bank Limited 2019 0.01 8.74% Mahindra Rural Housing Finance Ltd 2019 0.01 9.48% Rural Electrification Corpn. Ltd. 2021 0.01 9.48% Rural Electrification Corpn. Ltd. 2019 0.000 8.49% NTPC Ltd. 2025 0.007 Bequity 34.0 HDFC Bank Ltd. 2.53 Reliance Industries Ltd. 2.25 Housing Development Finance Corpn. Ltd. 2.12 ITC Ltd. 1.77 Larsen & Toubro Ltd. 1.57 ICICI Bank Ltd. 1.49	8.93% Power Grid Corpn. 0f India Ltd. 2029 8.93% Power Grid Corpn. 0f India Ltd. 2027 8.93% Power Grid Corpn. 0f India Ltd. 2027 8.93% Power Grid Corpn. 0f India Ltd. 2027 8.93% Power Grid Corpn. 0f India Ltd. 2026 8.93% Power Grid Corpn. 0f India Ltd. 2024 8.93% Power Grid Corpn. 0f India Ltd. 2023 8.93% Power Grid Corpn. 0f India Ltd. 2022 8.85% Tata Sons Ltd. 2023 8.93% Power Grid Corpn. 0f India Ltd. 2021 8.93% Power Grid Corpn. 0f India Ltd. 2021 8.93% Power Grid Corpn. 0f India Ltd. 2020 8.93% Power Grid Corpn. 0f India Ltd. 2019 8.93% Power Grid Corpn. 0f India Ltd. 2019 8.93% Power Grid Corpn. 0f India Ltd. 2019 8.93% Power Grid Corpn. 0f India Ltd. 2018 8.6% LIC Housing Finance Ltd. 2018 9.65% Cholamandalam Investment And Finance Co. Ltd. 2018 8.49% 8.49% LT Infra Debt Fund Limited 2025 10.1% Power Grid Corpn. 0f India Ltd. 2021 9.25% Power Grid Corpn. 0f India Ltd. 2019	0.03 0.02 0.02 0.02 0.02 0.02 0.02 0.02
9.9% Housing Development Finance Corpn. Ltd. 2021 0.01 8.65% NTPC Ltd. 2019 0.01 10.5% AU Small Finance Bank Limited 2019 0.01 8.74% Mahindra Rural Housing Finance Ltd 2019 0.01 9.48% Rural Electrification Corpn. Ltd. 2021 0.01 9.48% Rural Electrification Corpn. Ltd. 2019 0.000 8.49% NTPC Ltd. 2025 0.000 8.49% Dever Grid Corpn. 0f India Ltd. 2023 0.001 HDFC Bank Ltd. 2.53 Reliance Industries Ltd. 2.29 Housing Development Finance Corpn. Ltd. 2.12 ITC Ltd. 1.77 Larsen & Toubro Ltd. 1.57 ICICI Bank Ltd. 1.49	8.93% Power Grid Corpn. 0f India Ltd. 2029 8.93% Power Grid Corpn. 0f India Ltd. 2028 8.93% Power Grid Corpn. 0f India Ltd. 2027 8.93% Power Grid Corpn. 0f India Ltd. 2027 8.93% Power Grid Corpn. 0f India Ltd. 2026 8.93% Power Grid Corpn. 0f India Ltd. 2024 8.93% Power Grid Corpn. 0f India Ltd. 2023 8.93% Power Grid Corpn. 0f India Ltd. 2022 8.85% Tata Sons Ltd. 2023 8.93% Power Grid Corpn. 0f India Ltd. 2021 8.93% Power Grid Corpn. 0f India Ltd. 2021 8.93% Power Grid Corpn. 0f India Ltd. 2021 8.93% Power Grid Corpn. 0f India Ltd. 2019 8.93% Power Grid Corpn. 0f India Ltd. 2019 8.93% Power Grid Corpn. 0f India Ltd. 2019 8.93% Power Grid Corpn. 0f India Ltd. 2018 8.6% LIC Housing Finance Ltd. 2018 9.65% Cholamandalam Investment And Finance Co. Ltd. 2018 2025 10.1% Power Grid Corpn. 0f India Ltd. 2021 9.25% Power Grid Corpn. 0f India Ltd. 2021 9.25% Power Grid Corpn. 0f India Ltd. 2	0.03 0.02 0.02 0.02 0.02 0.02 0.02 0.02
9.9% Housing Development Finance Corpn. Ltd. 2021 0.01 8.65% NTPC Ltd. 2019 0.01 10.5% AU Small Finance Bank Limited 2019 0.01 8.74% Mahindra Rural Housing Finance Ltd 2019 0.01 9.48% Rural Electrification Corpn. Ltd. 2021 0.01 9.48% Rural Electrification Corpn. Ltd. 2019 0.000 8.49% NTPC Ltd. 2025 0.000 8.49% Dever Grid Corpn. 0f India Ltd. 2023 0.001 HDFC Bank Ltd. 2.53 Reliance Industries Ltd. 2.29 Housing Development Finance Corpn. Ltd. 2.12 ITC Ltd. 1.77 Larsen & Toubro Ltd. 1.57 ICICI Bank Ltd. 1.49	8.93% Power Grid Corpn. 0f India Ltd. 2029 8.93% Power Grid Corpn. 0f India Ltd. 2028 8.93% Power Grid Corpn. 0f India Ltd. 2027 8.93% Power Grid Corpn. 0f India Ltd. 2027 8.93% Power Grid Corpn. 0f India Ltd. 2026 8.93% Power Grid Corpn. 0f India Ltd. 2024 8.93% Power Grid Corpn. 0f India Ltd. 2023 8.93% Power Grid Corpn. 0f India Ltd. 2022 8.85% Tata Sons Ltd. 2023 8.93% Power Grid Corpn. 0f India Ltd. 2021 8.93% Power Grid Corpn. 0f India Ltd. 2021 8.93% Power Grid Corpn. 0f India Ltd. 2021 8.93% Power Grid Corpn. 0f India Ltd. 2019 8.93% Power Grid Corpn. 0f India Ltd. 2019 8.93% Power Grid Corpn. 0f India Ltd. 2019 8.93% Power Grid Corpn. 0f India Ltd. 2018 8.6% LIC Housing Finance Ltd. 2018 9.65% Cholamandalam Investment And Finance Co. Ltd. 2018 2025 10.1% Power Grid Corpn. 0f India Ltd. 2021 9.25% Power Grid Corpn. 0f India Ltd. 2021 9.25% Power Grid Corpn. 0f India Ltd. 2	0.03 0.02 0.02 0.02 0.02 0.02 0.02 0.02
8.65% NTPC Ltd. 2019 0.01 10.5% AU Small Finance Bank Limited 2019 0.01 8.74% Mahindra Rural Housing Finance Ltd 2019 0.01 9.48% Rural Electrification Corpn. Ltd. 2021 0.01 9.04% Rural Electrification Corpn. Ltd. 2019 0.000 8.49% NTPC Ltd. 2025 0.000 8.49% NTPC Ltd. 2023 0.001 Equity 34.0 34.0 HDFC Bank Ltd. 2.29 4.0001 Reliance Industries Ltd. 2.29 4.021 HOLTC Ld. 1.77 Larsen & Toubro Ltd. 1.57 ICICI Bank Ltd. 1.49 1.49	 8.93% Power Grid Corpn. Of India Ltd. 2029 8.93% Power Grid Corpn. Of India Ltd. 2028 8.93% Power Grid Corpn. Of India Ltd. 2027 8.93% Power Grid Corpn. Of India Ltd. 2026 8.93% Power Grid Corpn. Of India Ltd. 2026 8.93% Power Grid Corpn. Of India Ltd. 2024 8.93% Power Grid Corpn. Of India Ltd. 2022 8.83% Power Grid Corpn. Of India Ltd. 2022 8.93% Power Grid Corpn. Of India Ltd. 2021 8.93% Power Grid Corpn. Of India Ltd. 2021 8.93% Power Grid Corpn. Of India Ltd. 2020 8.93% Power Grid Corpn. Of India Ltd. 2020 8.93% Power Grid Corpn. Of India Ltd. 2019 8.93% Power Grid Corpn. Of India Ltd. 2019 8.93% Power Grid Corpn. Of India Ltd. 2018 8.65% Cholamandalam Investment And Finance Co. Ltd. 2018 8.49% L&T Infra Debt Fund Limited 2025 10.1% Power Grid Corpn. Of India Ltd. 2021 9.25% Power Grid Corpn. Of India Ltd. 2021 9.36% Power Grid Corpn. 07 India Ltd. 2021 9.36% Power Grid Corpn. 07 India Ltd. 2021 	0.03 0.02 0.02 0.02 0.02 0.02 0.02 0.02
10.5% AU Small Finance Bank Limited 2019 0.01 8.74% Mahindra Rural Housing Finance Ltd 2019 0.01 9.48% Rural Electrification Corpn. Ltd. 2021 0.01 9.04% Rural Electrification Corpn. Ltd. 2019 0.003 8.49% NTPC Ltd. 2025 0.000 8.49% Power Grid Corpn. 0f India Ltd. 2023 0.000 Equity 34.0 HDFC Bank Ltd. 2.53 Reliance Industries Ltd. 2.29 Housing Development Finance Corpn. Ltd. 2.12 ITC Ltd. 1.77 Larsen & Toubro Ltd. 1.57 ICICI Bank Ltd. 1.49	 8.93% Power Grid Corpn. Of India Ltd. 2029 8.93% Power Grid Corpn. Of India Ltd. 2027 8.93% Power Grid Corpn. Of India Ltd. 2027 8.93% Power Grid Corpn. Of India Ltd. 2026 8.93% Power Grid Corpn. Of India Ltd. 2024 8.93% Power Grid Corpn. Of India Ltd. 2023 8.93% Power Grid Corpn. Of India Ltd. 2022 8.85% Tata Sons Ltd. 2023 8.93% Power Grid Corpn. Of India Ltd. 2021 8.93% Power Grid Corpn. Of India Ltd. 2021 8.93% Power Grid Corpn. Of India Ltd. 2020 8.93% Power Grid Corpn. Of India Ltd. 2020 8.93% Power Grid Corpn. Of India Ltd. 2019 8.93% Power Grid Corpn. Of India Ltd. 2019 8.93% Power Grid Corpn. Of India Ltd. 2019 8.95% Cholamandalam Investment And Finance Co. Ltd. 2018 8.49% L&T Infra Debt Fund Limited 2025 10.1% Power Grid Corpn. Of India Ltd. 2021 9.25% Power Grid Corpn. Of India Ltd. 2021 9.25% Power Grid Corpn. Of India Ltd. 2021 9.36% Power Grid Corpn. 07 India Ltd. 2021 9.36% Power Finance Corpn. Ltd. 2021 	0.03 0.02 0.02 0.02 0.02 0.02 0.02 0.02
8.74% Mahindra Rural Housing Finance Ltd 2019 0.01 9.48% Rural Electrification Corpn. Ltd. 2021 0.01 9.04% Rural Electrification Corpn. Ltd. 2019 0.002 8.49% NTPC Ltd. 2025 0.002 8.49% Power Grid Corpn. Of India Ltd. 2023 0.002 8.4% Power Grid Corpn. Of India Ltd. 2023 0.002 Reliance Industries Ltd. 2.53 Reliance Industries Ltd. 2.12 ITC Ltd. 1.77 Larsen & Toubro Ltd. 1.57 ICICI Bank Ltd. 1.49	8.93% Power Grid Corpn. Of India Ltd. 2029 8.93% Power Grid Corpn. Of India Ltd. 2028 8.93% Power Grid Corpn. Of India Ltd. 2027 8.93% Power Grid Corpn. Of India Ltd. 2027 8.93% Power Grid Corpn. Of India Ltd. 2026 8.93% Power Grid Corpn. Of India Ltd. 2024 8.93% Power Grid Corpn. Of India Ltd. 2023 8.93% Power Grid Corpn. Of India Ltd. 2023 8.93% Power Grid Corpn. Of India Ltd. 2022 8.83% Power Grid Corpn. Of India Ltd. 2021 8.93% Power Grid Corpn. Of India Ltd. 2020 8.93% Power Grid Corpn. Of India Ltd. 2020 8.93% Power Grid Corpn. Of India Ltd. 2019 8.93% Power Grid Corpn. Of India Ltd. 2018 8.6% LIC Housing Finance Ltd. 2018 9.65% Cholamandalam Investment And Finance Co. Ltd. 2018 8.49% L&T Infra Debt Fund Limited 2025 10.1% Power Grid Corpn. Of India Ltd. 2021 9.25% Power Grid Corpn. Of India Ltd. 2019 9.36% Power Finance Corpn. Ltd. 2021 National Housing Bank 2019 NABARD 2018 9.9% Housing Development Finance Corpn. Ltd. 2021	0.03 0.02 0.02 0.02 0.02 0.02 0.02 0.02
9.48% Rural Electrification Corpn. Ltd. 2021 0.01 9.04% Rural Electrification Corpn. Ltd. 2019 0.000 8.49% NTPC Ltd. 2025 0.000 8.49% NTPC Ltd. 2025 0.000 8.49% NTPC Ltd. 2025 0.000 8.49% NTPC Ltd. 2023 0.000 Equity 34.0 HDFC Bank Ltd. 2.53 Reliance Industries Ltd. 2.29 HOUSing Development Finance Corpn. Ltd. 2.12 ITC Ltd. 1.77 Larsen & Toubro Ltd. 1.57 ICICI Bank Ltd. 1.49	8.93% Power Grid Corpn. 0f India Ltd. 2029 8.93% Power Grid Corpn. 0f India Ltd. 2028 8.93% Power Grid Corpn. 0f India Ltd. 2027 8.93% Power Grid Corpn. 0f India Ltd. 2027 8.93% Power Grid Corpn. 0f India Ltd. 2026 8.93% Power Grid Corpn. 0f India Ltd. 2024 8.93% Power Grid Corpn. 0f India Ltd. 2023 8.93% Power Grid Corpn. 0f India Ltd. 2022 8.85% Tata Sons Ltd. 2023 8.93% Power Grid Corpn. 0f India Ltd. 2021 8.93% Power Grid Corpn. 0f India Ltd. 2020 8.93% Power Grid Corpn. 0f India Ltd. 2020 8.93% Power Grid Corpn. 0f India Ltd. 2019 8.93% Power Grid Corpn. 0f India Ltd. 2019 8.93% Power Grid Corpn. 0f India Ltd. 2019 8.93% Power Grid Corpn. 0f India Ltd. 2018 8.6% LlC Housing Finance Ltd. 2018 9.65% Cholamandalam Investment And Finance Co. Ltd. 2018 8.49% L& Infra Debt Fund Limited 2025 10.1% Power Grid Corpn. 0f India Ltd. 2021 9.25% Power Grid Corpn. 0f India Ltd. 2019 9.36% Power Grid Corpn. 0f India Ltd. 2021 9.36% </td <td>0.03 0.02 0.02 0.02 0.02 0.02 0.02 0.02</td>	0.03 0.02 0.02 0.02 0.02 0.02 0.02 0.02
9.48% Rural Electrification Corpn. Ltd. 2021 0.01 9.04% Rural Electrification Corpn. Ltd. 2019 0.000 8.49% NTPC Ltd. 2025 0.000 8.49% NTPC Ltd. 2025 0.000 8.49% NTPC Ltd. 2025 0.000 8.49% NTPC Ltd. 2023 0.000 Equity 34.0 HDFC Bank Ltd. 2.53 Reliance Industries Ltd. 2.29 HOUSing Development Finance Corpn. Ltd. 2.12 ITC Ltd. 1.77 Larsen & Toubro Ltd. 1.57 ICICI Bank Ltd. 1.49	 8.93% Power Grid Corpn. Of India Ltd. 2029 8.93% Power Grid Corpn. Of India Ltd. 2028 8.93% Power Grid Corpn. Of India Ltd. 2027 8.93% Power Grid Corpn. Of India Ltd. 2026 8.93% Power Grid Corpn. Of India Ltd. 2026 8.93% Power Grid Corpn. Of India Ltd. 2024 8.93% Power Grid Corpn. Of India Ltd. 2023 8.93% Power Grid Corpn. Of India Ltd. 2022 8.85% Tata Sons Ltd. 2023 8.93% Power Grid Corpn. Of India Ltd. 2021 8.93% Power Grid Corpn. Of India Ltd. 2021 8.93% Power Grid Corpn. Of India Ltd. 2020 8.93% Power Grid Corpn. Of India Ltd. 2020 8.93% Power Grid Corpn. Of India Ltd. 2019 8.93% Power Grid Corpn. Of India Ltd. 2019 8.93% Power Grid Corpn. Of India Ltd. 2018 8.6% LIC Housing Finance Ltd. 2018 9.65% Cholamandalam Investment And Finance Co. Ltd. 2018 8.49% L&T Infra Debt Fund Limited 2025 10.1% Power Grid Corpn. Of India Ltd. 2021 9.25% Power Grid Corpn. Of India Ltd. 2019 9.36% Power Grid Corpn. Of India Ltd. 2019 9.36% Power Grid Corpn. Of India Ltd. 2021 9.96% Power Grid Corpn. Of India Ltd. 2021 9.96% Power Grid Corpn. Of India Ltd. 2021 9.96% Power Grid Corpn. Df India Ltd. 2021 9.36% Power Grid Corpn. Ltd. 2021 9.45% Housing Bank 2019 NABARD 2018 9.99% Housing Development Finance Corpn. Ltd. 2021 8.65% NTPC Ltd. 2019 10.5% AU Small Finance Bank Limited 2019 	0.03 0.02 0.02 0.02 0.02 0.02 0.02 0.02
9.04% Rural Electrification Corpn. Ltd. 2019 0.003 8.49% NTPC Ltd. 2025 0.002 8.49% NTPC Ltd. 2025 0.002 8.4% Power Grid Corpn. Of India Ltd. 2023 0.007 Equity 34.0 HDFC Bank Ltd. Reliance Industries Ltd. 2.29 Housing Development Finance Corpn. Ltd. 2.12 ITC Ltd. 1.77 Larsen & Toubro Ltd. 1.57 ICICI Bank Ltd. 1.49	 8.93% Power Grid Corpn. Of India Ltd. 2029 8.93% Power Grid Corpn. Of India Ltd. 2028 8.93% Power Grid Corpn. Of India Ltd. 2027 8.93% Power Grid Corpn. Of India Ltd. 2026 8.93% Power Grid Corpn. Of India Ltd. 2026 8.93% Power Grid Corpn. Of India Ltd. 2024 8.93% Power Grid Corpn. Of India Ltd. 2023 8.93% Power Grid Corpn. Of India Ltd. 2022 8.83% Power Grid Corpn. Of India Ltd. 2021 8.93% Power Grid Corpn. Of India Ltd. 2021 8.93% Power Grid Corpn. Of India Ltd. 2020 8.93% Power Grid Corpn. Of India Ltd. 2020 8.93% Power Grid Corpn. Of India Ltd. 2020 8.93% Power Grid Corpn. Of India Ltd. 2019 8.93% Power Grid Corpn. Of India Ltd. 2019 8.93% Power Grid Corpn. Of India Ltd. 2018 8.6% LIC Housing Finance Ltd. 2018 9.65% Cholamandalam Investment And Finance Co. Ltd. 2018 8.49% L&T Infra Debt Fund Limited 2025 10.1% Power Grid Corpn. Of India Ltd. 2021 9.25% Power Grid Corpn. Of India Ltd. 2019 9.36% Power Grid Corpn. Of India Ltd. 2021 9.95% Power Grid Corpn. Of India Ltd. 2021 9.96% Power Grid Corpn. Of India Ltd. 2021 9.96% Power Grid Corpn. Of India Ltd. 2021 9.96% Power Grid Corpn. Df India Ltd. 2021 9.96% Power Grid Corpn. Ltd. 2021 9.96% NTPC Ltd. 2019 10.5% AU Small Finance Bank Limited 2019 	0.03 0.02 0.02 0.02 0.02 0.02 0.02 0.02
8.49% NTPC Ltd. 2025 0.002 8.4% Power Grid Corpn. Of India Ltd. 2023 0.007 Equity 34.0 HDFC Bank Ltd. 2.53 Reliance Industries Ltd. 2.29 Housing Development Finance Corpn. Ltd. 2.12 ITC Ltd. 1.77 Larsen & Toubro Ltd. 1.57 ICICI Bank Ltd. 1.49	 8.93% Power Grid Corpn. Of India Ltd. 2029 8.93% Power Grid Corpn. Of India Ltd. 2028 8.93% Power Grid Corpn. Of India Ltd. 2027 8.93% Power Grid Corpn. Of India Ltd. 2026 8.93% Power Grid Corpn. Of India Ltd. 2026 8.93% Power Grid Corpn. Of India Ltd. 2024 8.93% Power Grid Corpn. Of India Ltd. 2023 8.93% Power Grid Corpn. Of India Ltd. 2022 8.83% Power Grid Corpn. Of India Ltd. 2021 8.93% Power Grid Corpn. Of India Ltd. 2021 8.93% Power Grid Corpn. Of India Ltd. 2020 8.93% Power Grid Corpn. Of India Ltd. 2020 8.93% Power Grid Corpn. Of India Ltd. 2020 8.93% Power Grid Corpn. Of India Ltd. 2019 8.93% Power Grid Corpn. Of India Ltd. 2019 8.93% Power Grid Corpn. Of India Ltd. 2018 8.65% Cholamandalam Investment And Finance Co. Ltd. 2018 8.49% L&T Infra Debt Fund Limited 2025 10.1% Power Grid Corpn. Of India Ltd. 2021 9.25% Power Grid Corpn. Of India Ltd. 2021 9.36% Power Grid Corpn. 0f India Ltd. 2021 9.36% Power Finance Corpn. Ltd. 2021 9.36% Answer Grid Corpn. 0f India Ltd. 2021 9.36% Power Finance Corpn. Ltd. 2021 9.36% Answer Grid Corpn. 0f India Ltd. 2021 <l< td=""><td>0.03 0.02 0.02 0.02 0.02 0.02 0.02 0.02</td></l<>	0.03 0.02 0.02 0.02 0.02 0.02 0.02 0.02
8.4% Power Grid Corpn. Of India Ltd. 2023 0.001 Equity 34.0 HDFC Bank Ltd. 2.53 Reliance Industries Ltd. 2.29 Housing Development Finance Corpn. Ltd. 2.12 ITC Ltd. 1.77 Larsen & Toubro Ltd. 1.57 ICICI Bank Ltd. 1.49	 8.93% Power Grid Corpn. Of India Ltd. 2029 8.93% Power Grid Corpn. Of India Ltd. 2027 8.93% Power Grid Corpn. Of India Ltd. 2027 8.93% Power Grid Corpn. Of India Ltd. 2026 8.93% Power Grid Corpn. Of India Ltd. 2026 8.93% Power Grid Corpn. Of India Ltd. 2024 8.93% Power Grid Corpn. Of India Ltd. 2023 8.93% Power Grid Corpn. Of India Ltd. 2022 8.85% Tata Sons Ltd. 2023 8.93% Power Grid Corpn. Of India Ltd. 2021 8.93% Power Grid Corpn. Of India Ltd. 2021 8.93% Power Grid Corpn. Of India Ltd. 2020 8.93% Power Grid Corpn. Of India Ltd. 2019 8.93% Power Grid Corpn. Of India Ltd. 2019 8.93% Power Grid Corpn. Of India Ltd. 2019 8.95% Cholamandalam Investment And Finance Co. Ltd. 2018 8.49% L&T Infra Debt Fund Limited 2025 10.1% Power Grid Corpn. Of India Ltd. 2021 9.25% Power Grid Corpn. Of India Ltd. 2021 9.36% Power Finance Corpn. Ltd. 2021 National Housing Bank 2019 NABARD 2018 9.9% Housing Development Finance Corpn. Ltd. 2021 8.74% Mahindra Rural Housing Finance Ltd 2019 8.74% Mahindra Rural Housing Finance Ltd 2019 9.48% Rural Electrification Corpn. Ltd. 2021 	0.03 0.02 0.02 0.02 0.02 0.02 0.02 0.02
Equity34.0HDFC Bank Ltd.2.53Reliance Industries Ltd.2.29Housing Development Finance Corpn. Ltd.2.12ITC Ltd.1.77Larsen & Toubro Ltd.1.57ICICI Bank Ltd.1.49	 8.93% Power Grid Corpn. Of India Ltd. 2029 8.93% Power Grid Corpn. Of India Ltd. 2028 8.93% Power Grid Corpn. Of India Ltd. 2027 8.93% Power Grid Corpn. Of India Ltd. 2027 8.93% Power Grid Corpn. Of India Ltd. 2026 8.93% Power Grid Corpn. Of India Ltd. 2024 8.93% Power Grid Corpn. Of India Ltd. 2023 8.93% Power Grid Corpn. Of India Ltd. 2022 8.85% Tata Sons Ltd. 2023 8.93% Power Grid Corpn. Of India Ltd. 2020 8.93% Power Grid Corpn. Of India Ltd. 2019 8.93% Power Grid Corpn. Of India Ltd. 2019 8.93% Power Grid Corpn. Of India Ltd. 2019 8.95% Cholamandalam Investment And Finance Ltd. 2018 8.49% L&T Infra Debt Fund Limited 2025 10.1% Power Grid Corpn. Of India Ltd. 2021 9.25% Power Grid Corpn. Of India Ltd. 2021 9.36% Power Finance Corpn. Ltd. 2021 National Housing Bank 2019 NABARD 2018 9.9% Housing Development Finance Corpn. Ltd. 2021 8.74% Mahindra Rural Housing Finance Ltd 2019 8.74% Mahindra Rural Housing Finance Ltd. 2019 9.44% Rural Electrification Corpn. Ltd. 2021 9.04% Rural Electrification Corpn. Ltd. 2019 	0.03 0.02 0.02 0.02 0.02 0.02 0.02 0.02
Equity34.0HDFC Bank Ltd.2.53Reliance Industries Ltd.2.29Housing Development Finance Corpn. Ltd.2.12ITC Ltd.1.77Larsen & Toubro Ltd.1.57ICICI Bank Ltd.1.49	8.93% Power Grid Corpn. Of India Ltd. 2029 8.93% Power Grid Corpn. Of India Ltd. 2028 8.93% Power Grid Corpn. Of India Ltd. 2027 8.93% Power Grid Corpn. Of India Ltd. 2027 8.93% Power Grid Corpn. Of India Ltd. 2026 8.93% Power Grid Corpn. Of India Ltd. 2024 8.93% Power Grid Corpn. Of India Ltd. 2023 8.93% Power Grid Corpn. Of India Ltd. 2023 8.93% Power Grid Corpn. Of India Ltd. 2022 8.85% Tata Sons Ltd. 2023 8.93% Power Grid Corpn. Of India Ltd. 2020 8.93% Power Grid Corpn. Of India Ltd. 2020 8.93% Power Grid Corpn. Of India Ltd. 2020 8.93% Power Grid Corpn. Of India Ltd. 2019 8.93% LET Infra Debt Fund Limited 2025 10.1% Power Grid Corpn. Of India Ltd. 2021 9.25% Power Grid Corpn. Of India Ltd. 2021 9.25% Power Grid Corpn. Of India Ltd. 2021 9.25% Power Grid Corpn. Of India Ltd. 2021 9.36% Power Grid Corpn. Of India Ltd. 2021 9.36% Power Grid Corpn. Of India Ltd. 2021 9.36% Power Grid Corpn. Ltd. 2021 9.36% Nousing Development Finance Corpn. Lt	0.03 0.02 0.02 0.02 0.02 0.02 0.02 0.02
HDFC Bank Ltd. 2.53 Reliance Industries Ltd. 2.29 Housing Development Finance Corpn. Ltd. 2.12 ITC Ltd. 1.77 Larsen & Toubro Ltd. 1.57 ICICI Bank Ltd. 1.49	8.93% Power Grid Corpn. Of India Ltd. 2029 8.93% Power Grid Corpn. Of India Ltd. 2028 8.93% Power Grid Corpn. Of India Ltd. 2027 8.93% Power Grid Corpn. Of India Ltd. 2027 8.93% Power Grid Corpn. Of India Ltd. 2026 8.93% Power Grid Corpn. Of India Ltd. 2024 8.93% Power Grid Corpn. Of India Ltd. 2023 8.93% Power Grid Corpn. Of India Ltd. 2023 8.93% Power Grid Corpn. Of India Ltd. 2022 8.85% Tata Sons Ltd. 2023 8.93% Power Grid Corpn. Of India Ltd. 2020 8.93% Power Grid Corpn. Of India Ltd. 2020 8.93% Power Grid Corpn. Of India Ltd. 2020 8.93% Power Grid Corpn. Of India Ltd. 2019 8.93% LET Infra Debt Fund Limited 2025 10.1% Power Grid Corpn. Of India Ltd. 2021 9.25% Power Grid Corpn. Of India Ltd. 2021 9.25% Power Grid Corpn. Of India Ltd. 2021 9.25% Power Grid Corpn. Of India Ltd. 2021 9.36% Power Grid Corpn. Of India Ltd. 2021 9.36% Power Grid Corpn. Of India Ltd. 2021 9.36% Power Grid Corpn. Ltd. 2021 9.36% Nousing Development Finance Corpn. Lt	0.03 0.02 0.02 0.02 0.02 0.02 0.02 0.02
HDFC Bank Ltd. 2.53 Reliance Industries Ltd. 2.29 Housing Development Finance Corpn. Ltd. 2.12 ITC Ltd. 1.77 Larsen & Toubro Ltd. 1.57 ICICI Bank Ltd. 1.49	 8.93% Power Grid Corpn. Of India Ltd. 2029 8.93% Power Grid Corpn. Of India Ltd. 2028 8.93% Power Grid Corpn. Of India Ltd. 2027 8.93% Power Grid Corpn. Of India Ltd. 2027 8.93% Power Grid Corpn. Of India Ltd. 2024 8.93% Power Grid Corpn. Of India Ltd. 2024 8.93% Power Grid Corpn. Of India Ltd. 2023 8.93% Power Grid Corpn. Of India Ltd. 2022 8.85% Tata Sons Ltd. 2023 8.93% Power Grid Corpn. Of India Ltd. 2021 8.93% Power Grid Corpn. Of India Ltd. 2020 8.93% Power Grid Corpn. Of India Ltd. 2020 8.93% Power Grid Corpn. Of India Ltd. 2019 8.95% Cholamandalam Investment And Finance Co. Ltd. 2018 8.65% Cholamandalam Investment And Finance Co. Ltd. 2018 9.65% Power Grid Corpn. Of India Ltd. 2021 9.25% Power Grid Corpn. Of India Ltd. 2021 9.26% Power Grid Corpn. Of India Ltd. 2021 9.36% Power Grid Corpn. Of India Ltd. 2021 9.36% Power Grid Corpn. Of India Ltd. 2021 9.36% Power Finance Corpn. Ltd. 2021 9.48% Mahindra Rural Housing Finance Ltd 2019 8.74% Mahindra Rural Housing Finance Ltd. 2019 9.44% Rural Electrification Corpn. Ltd. 2021 9.04% Rural Electrification Corpn. Ltd. 2021 9.04% Rural Electrification Corpn. Ltd. 2023 	0.03 0.02 0.02 0.02 0.02 0.02 0.02 0.02
Reliance Industries Ltd. 2.29 Housing Development Finance Corpn. Ltd. 2.12 ITC Ltd. 1.77 Larsen & Toubro Ltd. 1.57 ICICI Bank Ltd. 1.49	 8.93% Power Grid Corpn. Of India Ltd. 2029 8.93% Power Grid Corpn. Of India Ltd. 2028 8.93% Power Grid Corpn. Of India Ltd. 2027 8.93% Power Grid Corpn. Of India Ltd. 2027 8.93% Power Grid Corpn. Of India Ltd. 2024 8.93% Power Grid Corpn. Of India Ltd. 2024 8.93% Power Grid Corpn. Of India Ltd. 2023 8.93% Power Grid Corpn. Of India Ltd. 2022 8.85% Tata Sons Ltd. 2023 8.93% Power Grid Corpn. Of India Ltd. 2021 8.93% Power Grid Corpn. Of India Ltd. 2020 8.93% Power Grid Corpn. Of India Ltd. 2020 8.93% Power Grid Corpn. Of India Ltd. 2019 8.95% Cholamandalam Investment And Finance Co. Ltd. 2018 8.65% Cholamandalam Investment And Finance Co. Ltd. 2018 9.65% Power Grid Corpn. Of India Ltd. 2021 9.25% Power Grid Corpn. Of India Ltd. 2021 9.26% Power Grid Corpn. Of India Ltd. 2021 9.36% Power Grid Corpn. Of India Ltd. 2021 9.36% Power Grid Corpn. Of India Ltd. 2021 9.36% Power Finance Corpn. Ltd. 2021 9.48% Mahindra Rural Housing Finance Ltd 2019 8.74% Mahindra Rural Housing Finance Ltd. 2019 9.44% Rural Electrification Corpn. Ltd. 2021 9.04% Rural Electrification Corpn. Ltd. 2021 9.04% Rural Electrification Corpn. Ltd. 2023 	0.03 0.02 0.02 0.02 0.02 0.02 0.02 0.02
Housing Development Finance Corpn. Ltd. 2.12 ITC Ltd. 1.77 Larsen & Toubro Ltd. 1.57 ICICI Bank Ltd. 1.49	8.93% Power Grid Corpn. Of India Ltd. 2029 8.93% Power Grid Corpn. Of India Ltd. 2027 8.93% Power Grid Corpn. Of India Ltd. 2027 8.93% Power Grid Corpn. Of India Ltd. 2026 8.93% Power Grid Corpn. Of India Ltd. 2026 8.93% Power Grid Corpn. Of India Ltd. 2024 8.93% Power Grid Corpn. Of India Ltd. 2023 8.93% Power Grid Corpn. Of India Ltd. 2022 8.83% Power Grid Corpn. Of India Ltd. 2021 8.93% Power Grid Corpn. Of India Ltd. 2021 8.93% Power Grid Corpn. Of India Ltd. 2020 8.93% Power Grid Corpn. Of India Ltd. 2020 8.93% Power Grid Corpn. Of India Ltd. 2019 8.95% Cholamandalam Investment And Finance Co. Ltd. 2018 8.49% L&T Infra Debt Fund Limited 2025 10.1% Power Grid Corpn. Of India Ltd. 2021 9.25% Power Grid Corpn. Of India Ltd. 2021 9.36% Power Finance Corpn. Ltd. 2021 National Housing Bank 2019 NABARD 2018 9.9% Housing Development Finance Corpn. Ltd. 2021 8.74% Mahindra Rural Housing Finance Ltd 2019 8.74% Mahindra Rural Housing Finance Ltd 2019 8.74% Mahindra Rural Housing Finance Ltd 20	0.03 0.02 0.02 0.02 0.02 0.02 0.02 0.02
Housing Development Finance Corpn. Ltd. 2.12 ITC Ltd. 1.77 Larsen & Toubro Ltd. 1.57 ICICI Bank Ltd. 1.49	8.93% Power Grid Corpn. Of India Ltd. 2029 8.93% Power Grid Corpn. Of India Ltd. 2027 8.93% Power Grid Corpn. Of India Ltd. 2027 8.93% Power Grid Corpn. Of India Ltd. 2027 8.93% Power Grid Corpn. Of India Ltd. 2026 8.93% Power Grid Corpn. Of India Ltd. 2024 8.93% Power Grid Corpn. Of India Ltd. 2023 8.93% Power Grid Corpn. Of India Ltd. 2022 8.85% Tata Sons Ltd. 2023 8.93% Power Grid Corpn. Of India Ltd. 2021 8.93% Power Grid Corpn. Of India Ltd. 2020 8.93% Power Grid Corpn. Of India Ltd. 2020 8.93% Power Grid Corpn. Of India Ltd. 2020 8.93% Power Grid Corpn. Of India Ltd. 2019 9.65% Cholamandalam Investment And Finance Co. Ltd. 2018 8.49% L&T Infra Debt Fund Limited 2025 10.1% Power Grid Corpn. Of India Ltd. 2021 9.36% Power Finance Corpn. Ltd. 2021 9.36% Power Finance Corpn. Ltd. 2021 9.36% Power Finance Corpn. Ltd. 2021 9.9% Housing Development Finance Corpn. Ltd. 2021 8.74% Mahindra Rural Housing Finance Ltd 2019 8.74% Mahindra Rural Housing Finance Ltd. 2019 8.74% Mahindra Rural Hou	0.03 0.02 0.02 0.02 0.02 0.02 0.02 0.02
ITC Ltd. 1.77 Larsen & Toubro Ltd. 1.57 ICICI Bank Ltd. 1.49	8.93% Power Grid Corpn. Of India Ltd. 2029 8.93% Power Grid Corpn. Of India Ltd. 2027 8.93% Power Grid Corpn. Of India Ltd. 2027 8.93% Power Grid Corpn. Of India Ltd. 2027 8.93% Power Grid Corpn. Of India Ltd. 2026 8.93% Power Grid Corpn. Of India Ltd. 2024 8.93% Power Grid Corpn. Of India Ltd. 2023 8.93% Power Grid Corpn. Of India Ltd. 2022 8.85% Tata Sons Ltd. 2023 8.93% Power Grid Corpn. Of India Ltd. 2021 8.93% Power Grid Corpn. Of India Ltd. 2020 8.93% Power Grid Corpn. Of India Ltd. 2020 8.93% Power Grid Corpn. Of India Ltd. 2020 8.93% Power Grid Corpn. Of India Ltd. 2019 8.93% Power Grid Corpn. Of India Ltd. 2019 8.93% Power Grid Corpn. Of India Ltd. 2019 8.95% Cholamandalam Investment And Finance Co. Ltd. 2018 8.65% Cholamandalam Investment And Finance Co. Ltd. 2018 8.49% L&T Infra Debt Fund Limited 2025 10.1% Power Grid Corpn. Of India Ltd. 2021 9.36% Power Finance Corpn. Ltd. 2021 9.36% Power Finance Corpn. Ltd. 2021 9.36% Power Finance Corpn. Ltd. 2021 9.9% Housing Development Finance Corpn. Ltd. 2021 8.74% Mahindra Rural Housing Finance Ltd 2019 8.74% Mahindra Rural Housing Finance Ltd 2019 8.74% Mahin	0.03 0.02 0.02 0.02 0.02 0.02 0.02 0.02
Larsen & Toubro Ltd.1.57ICICI Bank Ltd.1.49	8.93% Power Grid Corpn. Of India Ltd. 2029 8.93% Power Grid Corpn. Of India Ltd. 2027 8.93% Power Grid Corpn. Of India Ltd. 2027 8.93% Power Grid Corpn. Of India Ltd. 2027 8.93% Power Grid Corpn. Of India Ltd. 2026 8.93% Power Grid Corpn. Of India Ltd. 2024 8.93% Power Grid Corpn. Of India Ltd. 2023 8.93% Power Grid Corpn. Of India Ltd. 2022 8.85% Tata Sons Ltd. 2023 8.93% Power Grid Corpn. Of India Ltd. 2020 8.93% Power Grid Corpn. Of India Ltd. 2020 8.93% Power Grid Corpn. Of India Ltd. 2020 8.93% Power Grid Corpn. Of India Ltd. 2019 8.95% Cholamandalam Investment And Finance Co. Ltd. 2018 8.49% L&T Infra Debt Fund Limited 2025 10.1% Power Grid Corpn. Of India Ltd. 2021 9.25% Power Grid Corpn. Of India Ltd. 2021 9.36% Power Finance Corpn. Ltd. 2021 National Housing Bank 2019 NABARD 2018 9.9% Housing Development Finance Corpn. Ltd. 2021 9.46% Rural Electrification Corpn. Ltd. 2019 9.49% NTPC Ltd. 2025	0.03 0.02 0.02 0.02 0.02 0.02 0.02 0.02
ICICI Bank Ltd. 1.49	8.93% Power Grid Corpn. Of India Ltd. 2029 8.93% Power Grid Corpn. Of India Ltd. 2028 8.93% Power Grid Corpn. Of India Ltd. 2027 8.93% Power Grid Corpn. Of India Ltd. 2026 8.93% Power Grid Corpn. Of India Ltd. 2026 8.93% Power Grid Corpn. Of India Ltd. 2026 8.93% Power Grid Corpn. Of India Ltd. 2021 8.93% Power Grid Corpn. Of India Ltd. 2022 8.93% Power Grid Corpn. Of India Ltd. 2021 8.93% Power Grid Corpn. Of India Ltd. 2020 8.93% Power Grid Corpn. Of India Ltd. 2019 8.93% Power Grid Corpn. Of India Ltd. 2019 8.95% Cholamandalam Investment And Finance Co. Ltd. 2018 8.49% L&T Infra Debt Fund Limited 2025 10.1% Power Grid Corpn. Of India Ltd. 2021 9.25% Power Grid Corpn. Of India Ltd. 2021 9.25% Power Grid Corpn. Of India Ltd. 2021 9.25% Power Grid Corpn. Utd. 2021 9.25% Power Grid Corpn. Utd. 2021 9.25% Power Grid Corpn. Utd. 2021 9.36% Power Finance Corpn. Ltd. 2021 9.45% NTPC Ltd. 2019 10.5% AU Small Finance Bank Limited 2019 8.49% NTPC Ltd. 2025	0.03 0.02 0.02 0.02 0.02 0.02 0.02 0.02
ICICI Bank Ltd. 1.49	8.93% Power Grid Corpn. Of India Ltd. 2029 8.93% Power Grid Corpn. Of India Ltd. 2028 8.93% Power Grid Corpn. Of India Ltd. 2027 8.93% Power Grid Corpn. Of India Ltd. 2026 8.93% Power Grid Corpn. Of India Ltd. 2026 8.93% Power Grid Corpn. Of India Ltd. 2026 8.93% Power Grid Corpn. Of India Ltd. 2021 8.93% Power Grid Corpn. Of India Ltd. 2022 8.93% Power Grid Corpn. Of India Ltd. 2021 8.93% Power Grid Corpn. Of India Ltd. 2020 8.93% Power Grid Corpn. Of India Ltd. 2019 8.93% Power Grid Corpn. Of India Ltd. 2019 8.95% Cholamandalam Investment And Finance Co. Ltd. 2018 8.49% L&T Infra Debt Fund Limited 2025 10.1% Power Grid Corpn. Of India Ltd. 2021 9.25% Power Grid Corpn. Of India Ltd. 2021 9.25% Power Grid Corpn. Of India Ltd. 2021 9.25% Power Grid Corpn. Utd. 2021 9.25% Power Grid Corpn. Utd. 2021 9.25% Power Grid Corpn. Utd. 2021 9.36% Power Finance Corpn. Ltd. 2021 9.45% NTPC Ltd. 2019 10.5% AU Small Finance Bank Limited 2019 8.49% NTPC Ltd. 2025	0.03 0.02 0.02 0.02 0.02 0.02 0.02 0.02
	8.93% Power Grid Corpn. Of India Ltd. 2029 8.93% Power Grid Corpn. Of India Ltd. 2027 8.93% Power Grid Corpn. Of India Ltd. 2027 8.93% Power Grid Corpn. Of India Ltd. 2026 8.93% Power Grid Corpn. Of India Ltd. 2026 8.93% Power Grid Corpn. Of India Ltd. 2026 8.93% Power Grid Corpn. Of India Ltd. 2021 8.93% Power Grid Corpn. Of India Ltd. 2022 8.83% Power Grid Corpn. Of India Ltd. 2021 8.93% Power Grid Corpn. Of India Ltd. 2021 8.93% Power Grid Corpn. Of India Ltd. 2020 8.93% Power Grid Corpn. Of India Ltd. 2020 8.93% Power Grid Corpn. Of India Ltd. 2019 8.93% Power Grid Corpn. Of India Ltd. 2019 8.93% Power Grid Corpn. Of India Ltd. 2018 8.65% Cholamandalam Investment And Finance Co. Ltd. 2018 8.49% L&T Infra Debt Fund Limited 2025 10.1% Power Grid Corpn. Of India Ltd. 2021 9.25% Power Grid Corpn. Of India Ltd. 2021 9.36% Power Finance Corpn. Ltd. 2021 9.36% Power Finance Corpn. Ltd. 2021 9.36% Power Finance Corpn. Ltd. 2021 9.486 Naral Electrification Corpn. Ltd. 2021 9.486% Naral Electrification Corpn. Ltd. 2021 9.48% Rural Electrification Corpn. Ltd. 2021 9.48% Nower Grid Corpn. Of India Ltd. 2023	0.03 0.02 0.02 0.02 0.02 0.02 0.02 0.02
Maruti Suzuki India Ltd. 1.22	8.93% Power Grid Corpn. Of India Ltd. 2029 8.93% Power Grid Corpn. Of India Ltd. 2027 8.93% Power Grid Corpn. Of India Ltd. 2027 8.93% Power Grid Corpn. Of India Ltd. 2026 8.93% Power Grid Corpn. Of India Ltd. 2026 8.93% Power Grid Corpn. Of India Ltd. 2024 8.93% Power Grid Corpn. Of India Ltd. 2022 8.85% Tata Sons Ltd. 2023 8.93% Power Grid Corpn. Of India Ltd. 2021 8.93% Power Grid Corpn. Of India Ltd. 2021 8.93% Power Grid Corpn. Of India Ltd. 2020 8.93% Power Grid Corpn. Of India Ltd. 2020 8.93% Power Grid Corpn. Of India Ltd. 2019 8.93% Power Grid Corpn. Of India Ltd. 2019 8.93% Power Grid Corpn. Of India Ltd. 2018 8.65% Cholamandalam Investment And Finance Co. Ltd. 2018 8.49% L&T Infra Debt Fund Limited 2025 10.1% Power Grid Corpn. Of India Ltd. 2021 9.35% Power Finance Corpn. Ltd. 2021 9.35% Power Finance Corpn. Utd. 2021 National Housing Bank 2019 NABARD 2018 9.9% Housing Development Finance Corpn. Ltd. 2021 9.48% Rural Electrification Corpn. Ltd. 2021 9.48% Rural Electrification Corpn. Ltd. 2021 9.48% Rural Electrification Corpn. Ltd. 2021 9.44% Nahindra Rural Housing Finance Ltd 2019 9.44% Rural Electrification Corpn. Ltd. 2021 9.44% Nural Electrification Corpn. Ltd. 2021 9.44% Nural Electrification Corpn. Ltd. 2021 9.44% Rural Electrification Corpn. Ltd. 2021 9.44% Power Grid Corpn. 0f India Ltd. 2023 Equity HDFC Bank Ltd. Reliance Industries Ltd. Housing Development Finance Corpn. Ltd. ITC Ltd. Larsen & Toubro Ltd.	0.03 0.02 0.02 0.02 0.02 0.02 0.02 0.02
	8.93% Power Grid Corpn. Of India Ltd. 2029 8.93% Power Grid Corpn. Of India Ltd. 2027 8.93% Power Grid Corpn. Of India Ltd. 2027 8.93% Power Grid Corpn. Of India Ltd. 2026 8.93% Power Grid Corpn. Of India Ltd. 2024 8.93% Power Grid Corpn. Of India Ltd. 2023 8.93% Power Grid Corpn. Of India Ltd. 2022 8.85% Tata Sons Ltd. 2023 8.93% Power Grid Corpn. Of India Ltd. 2021 8.93% Power Grid Corpn. Of India Ltd. 2021 8.93% Power Grid Corpn. Of India Ltd. 2020 8.93% Power Grid Corpn. Of India Ltd. 2020 8.93% Power Grid Corpn. Of India Ltd. 2019 8.93% Power Grid Corpn. Of India Ltd. 2019 8.95% Cholamandalam Investment And Finance Co. Ltd. 2018 8.49% L&T Infra Debt Fund Limited 2025 10.1% Power Grid Corpn. Of India Ltd. 2021 9.25% Power Grid Corpn. Of India Ltd. 2021 9.36% Mower Finance Corpn. Ltd. 2021 9.36% Mower Finance Corpn. Ltd. 2021 9.36% Mower Grid Corpn. Of India Ltd. 2021 9.36% Mower Grid Corpn. Of India Ltd. 2021 9.36% Norer Finance Corpn. Ltd. 2021 9.36% Mohindra Rural Housing Finance Ltd 2019 8.49% Mahindra Rural Housing Finance Ltd 2019 9.48% Rural Electrification Corpn. Ltd. 2021 9.44% Rural Electrification Corpn. Ltd. 2021 9.44% Rural Electrification Corpn. Ltd. 2021 9.44% Rural Electrification Corpn. Ltd. 2023 Equity HDFC Bank Ltd. Reliance Industries Ltd. Housing Development Finance Corpn. Ltd. ICICLI Bank Ltd.	0.03 0.02 0.02 0.02 0.02 0.02 0.02 0.02
Infosys Ltd. 1.18	8.93% Power Grid Corpn. Of India Ltd. 2029 8.93% Power Grid Corpn. Of India Ltd. 2028 8.93% Power Grid Corpn. Of India Ltd. 2027 8.93% Power Grid Corpn. Of India Ltd. 2026 8.93% Power Grid Corpn. Of India Ltd. 2024 8.93% Power Grid Corpn. Of India Ltd. 2023 8.93% Power Grid Corpn. Of India Ltd. 2022 8.85% Tata Sons Ltd. 2023 8.93% Power Grid Corpn. Of India Ltd. 2021 8.93% Power Grid Corpn. Of India Ltd. 2020 8.93% Power Grid Corpn. Of India Ltd. 2020 8.93% Power Grid Corpn. Of India Ltd. 2019 8.93% Power Grid Corpn. Of India Ltd. 2019 8.93% Power Grid Corpn. Of India Ltd. 2019 8.95% Cholamandalam Investment And Finance Co. Ltd. 2018 8.49% L&T Infra Debt Fund Limited 2025 10.1% Power Grid Corpn. Of India Ltd. 2021 9.25% Power Grid Corpn. Of India Ltd. 2021 9.36% Power Finance Corpn. Ltd. 2021 9.48% Rural Housing Finance Ltd. 2019 8.74% Mahindra Rural Housing Finance Ltd. 2019 9.44% Rural Electrification Corpn. Ltd. 2021 9.04% Rural Electrification Corpn. Ltd. 2021 9.04% Rural Electrification Corpn. Ltd. 2021 9.04% Rural Electrification Corpn. Ltd. 2023 Equity HDFC Bank Ltd. Reliance Industries Ltd. Housing Development Finance Corpn. Ltd. ITC Ltd. Larsen & Toubro Ltd. ICCI Bank Ltd. Maruti Suzuki India Ltd.	0.03 0.02 0.02 0.02 0.02 0.02 0.02 0.02

Bharti Airtel Ltd.	0.88
GAIL (India) Ltd.	0.88
Mahindra & Mahindra Ltd.	0.86
Zee Entertainment Enterprises Ltd.	0.81
Tata Motors Ltd.	0.76
State Bank of India	0.70
Sun Pharmaceutical Inds. Ltd.	0.64
Sunteck Realty Limited	0.64
Petronet LNG Ltd.	0.56
Lakshmi Vilas Bank Ltd.	0.53
NTPC Ltd.	0.53
Hindustan Petroleum Corpn. Ltd. Vedanta Limited	0.51
Engineers India Ltd.	0.48
MRF Ltd.	0.44
Tata Chemicals Ltd.	0.42
Hindustan Unilever Ltd.	0.39
Dr. Reddys Laboratories Ltd.	0.38
Tata Consultancy Services Ltd.	0.37
Dixon Technologies (India) Ltd	0.37
Ambuja Cements Ltd.	0.37
Welspun India Limited	0.37
Dabur India Ltd.	0.36
Grasim Industries Ltd.	0.36
Tata Steel Ltd.	0.36
Delta Corp Ltd.	0.35
Future Retail Limited	0.35
Indian Oil Corpn. Ltd.	0.34
Bharat Forge Ltd.	0.34
RBL Bank Limited	0.34
Yes Bank Ltd.	0.32
Persistent Systems Ltd.	0.30
Ujjivan Financial Services Ltd	0.28
Bajaj Finance Ltd.	0.27
Hindalco Industries Ltd.	0.27
Aurobindo Pharma Ltd.	0.27
Kotak Mahindra Bank Ltd.	0.26
NBCC India Limited	0.25
IndusInd Bank Ltd.	0.24
Music Broadcast Limited	0.24
Kalpataru Power Transmission Ltd.	0.24
Karur Vysya Bank Ltd. Indian Energy Exchange Limited	0.23
Interglobe Aviation Limited	0.20
Mphasis Ltd.	0.20
Asian Hotels (East) Ltd.	0.18
	0.18
Dharat Electronics Ltd.	
Bharat Electronics Ltd. S.P. Apparels Limited	0.16
S.P. Apparels Limited Federal Bank Ltd.	0.16 0.16
S.P. Apparels Limited	
S.P. Apparels Limited Federal Bank Ltd.	0.16
S.P. Apparels Limited Federal Bank Ltd. Cyient Limited	0.16 0.12
S.P. Apparels Limited Federal Bank Ltd. Cyient Limited Aditya Birla Capital Limited	0.16 0.12 0.09
S.P. Apparels Limited Federal Bank Ltd. Cyient Limited Aditya Birla Capital Limited 6% Zee Telefilms 2022 Praxis Home Retail Limited	0.16 0.12 0.09 0.03 0.00
S.P. Apparels Limited Federal Bank Ltd. Cyient Limited Aditya Birla Capital Limited 6% Zee Telefilms 2022 Praxis Home Retail Limited MMI, Deposits, CBL0 & Others	0.16 0.12 0.09 0.03 0.00 6.19
S.P. Apparels Limited Federal Bank Ltd. Cyient Limited Aditya Birla Capital Limited 6% Zee Telefilms 2022 Praxis Home Retail Limited MMI, Deposits, CBL0 & Others Aditya Birla Sun Life Mutual Fund	0.16 0.09 0.03 0.00 6.19 2.57
S.P. Apparels Limited Federal Bank Ltd. Cyient Limited Aditya Birla Capital Limited 6% Zee Telefilms 2022 Praxis Home Retail Limited MMI, Deposits, CBL0 & Others Aditya Birla Sun Life Mutual Fund Goldman Sachs Mutual Fund	0.16 0.12 0.09 0.03 0.00 6.19 2.57 1.06
S.P. Apparels Limited Federal Bank Ltd. Cyient Limited Aditya Birla Capital Limited 6% Zee Telefilms 2022 Praxis Home Retail Limited MMI, Deposits, CBLO & Others Aditya Birla Sun Life Mutual Fund Goldman Sachs Mutual Fund Ujjivan Financial Services Ltd 2018	0.16 0.12 0.09 0.03 0.00 6.19 2.57 1.06 0.20
S.P. Apparels Limited Federal Bank Ltd. Cyient Limited Aditya Birla Capital Limited 6% Zee Telefilms 2022 Praxis Home Retail Limited MMI, Deposits, CBL0 & Others Aditya Birla Sun Life Mutual Fund Goldman Sachs Mutual Fund	0.16 0.12 0.09 0.03 0.00 6.19 2.57 1.06
S.P. Apparels Limited Federal Bank Ltd. Cyient Limited Aditya Birla Capital Limited 6% Zee Telefilms 2022 Praxis Home Retail Limited MMI, Deposits, CBL0 & Others Aditya Birla Sun Life Mutual Fund Goldman Sachs Mutual Fund Ujjivan Financial Services Ltd 2018 UTI Mutual Fund	0.16 0.12 0.09 0.03 0.00 6.19 2.57 1.06 0.20 0.16
S.P. Apparels Limited Federal Bank Ltd. Cyient Limited Aditya Birla Capital Limited 6% Zee Telefilms 2022 Praxis Home Retail Limited MMI, Deposits, CBLO & Others Aditya Birla Sun Life Mutual Fund Goldman Sachs Mutual Fund Ujjivan Financial Services Ltd 2018 UTI Mutual Fund 9.2% Axis Bank Ltd. 2019	0.16 0.12 0.09 0.03 0.00 6.19 2.57 1.06 0.20 0.16 0.15
S.P. Apparels Limited Federal Bank Ltd. Cyient Limited Aditya Birla Capital Limited 6% Zee Telefilms 2022 Praxis Home Retail Limited MMI, Deposits, CBLO & Others Aditya Birla Sun Life Mutual Fund Goldman Sachs Mutual Fund Ujjivan Financial Services Ltd 2018 UTI Mutual Fund 9.2% Axis Bank Ltd. 2019 9.5% Canara Bank 2019	0.16 0.12 0.09 0.03 0.00 6.19 2.57 1.06 0.20 0.16 0.15 0.07
S.P. Apparels Limited Federal Bank Ltd. Cyient Limited Aditya Birla Capital Limited 6% Zee Telefilms 2022 Praxis Home Retail Limited MMI, Deposits, CBLO & Others Aditya Birla Sun Life Mutual Fund Goldman Sachs Mutual Fund Ujjivan Financial Services Ltd 2018 UTI Mutual Fund 9.2% Axis Bank Ltd. 2019 9.5% Canara Bank 2019 Indiabulls Mutual Fund	0.16 0.12 0.09 0.03 0.00 6.19 2.57 1.06 0.20 0.16 0.15 0.07 0.01
S.P. Apparels Limited Federal Bank Ltd. Cyient Limited Aditya Birla Capital Limited 6% Zee Telefilms 2022 Praxis Home Retail Limited MMI, Deposits, CBLO & Others Aditya Birla Sun Life Mutual Fund Goldman Sachs Mutual Fund Ujjivan Financial Services Ltd 2018 UTI Mutual Fund 9.2% Axis Bank Ltd. 2019 9.5% Canara Bank 2019 Indiabulls Mutual Fund Tata Mutual Fund	0.16 0.12 0.09 0.03 0.00 6.19 2.57 1.06 0.20 0.16 0.15 0.07 0.01
S.P. Apparels Limited Federal Bank Ltd. Cyient Limited Aditya Birla Capital Limited 6% Zee Telefilms 2022 Praxis Home Retail Limited MMI, Deposits, CBLO & Others Aditya Birla Sun Life Mutual Fund Goldman Sachs Mutual Fund Ujjivan Financial Services Ltd 2018 UTI Mutual Fund 9.2% Axis Bank Ltd. 2019 9.5% Canara Bank 2019 Indiabulls Mutual Fund Tata Mutual Fund Kotak MF	0.16 0.12 0.09 0.03 0.00 6.19 2.57 1.06 0.20 0.16 0.15 0.07 0.01 0.01
S.P. Apparels Limited Federal Bank Ltd. Cyient Limited Aditya Birla Capital Limited 6% Zee Telefilms 2022 Praxis Home Retail Limited MMI, Deposits, CBLO & Others Aditya Birla Sun Life Mutual Fund Goldman Sachs Mutual Fund Ujivan Financial Services Ltd 2018 UTI Mutual Fund 9.2% Axis Bank Ltd. 2019 9.5% Canara Bank 2019 Indiabulls Mutual Fund Tata Mutual Fund Kotak MF 9.75% State Bank Of Bikaner And Jaipur 2019	0.16 0.12 0.03 0.00 6.19 2.57 1.06 0.20 0.16 0.15 0.07 0.01 0.01 0.01

	Creator Fund
	Government Securities
9.23%	Government of India 2043
8.28%	Government of India 2027
8.33%	Government of India 2026
7.88%	Government of India 2030

1.90

19.93

4.72

2.65

2.13

2.07 1.98

1.08

0.92

0.87

Cash & Cash Equivalent

6.97% Government of India 2026 8.6% Government of India 2028

7.59% Government of India 2026

8.24% Government of India 2027

Aditya Birla Sun Life Insurance Company Limited	aditvahirlasunlifeinsurance.com
Autya Dinta Juli Life insulance company Linniceu	auityabii lasuitii eirisulaitee.com

8.13% Government of India 2022	0.68
8.28% Government of India 2032	0.64
8.83% Government of India 2041	0.57
8.2% Government of India 2025	0.42
8.3% Government of India 2040	0.41
8.79% Government of India 2021	0.32
8.2% Government of India 2022	0.28
8.08% Government of India 2022	0.21
Corporate Debt	25.73
9.4% Rural Electrification Corpn. Ltd. 2021	3.85
8.75% Housing Development Finance Corpn. Ltd. 2021 8.29% Mahanagar Telephone Nigam Ltd. 2024	2.09
8.51% India Infradebt Ltd 2021	1.46
8.5% Repco Home Finance Ltd 2019	1.40
11% Power Finance Corpn. Ltd. 2018	1.14
8.85% Axis Bank Ltd. 2024	1.06
8.85% Bajaj Finance Ltd. 2021	1.05
8.72% Kotak Mahindra Bank Ltd. 2022	1.05
8.5% NHPC Ltd. 2023	1.04
8.12% Export Import Bank Of India 2031	1.03
8.45% Indian Railway Finance Corpn. Ltd. 2018	1.02
7.55% Tube Investments Of India Ltd. 2020	1.00
8.9% Steel Authority Of India Ltd. 2019	0.91
9.39% Power Finance Corpn. Ltd. 2024	0.77
8.12% ONGC Mangalore Petrochemicals Limited 2019	0.71
8.4% Larsen & Toubro Ltd. 2020	0.62
9.39% Power Finance Corpn. Ltd. 2029	0.56
10.6% Indian Railway Finance Corpn. Ltd. 2018	0.52
9.95% Tata Motors Ltd. 2020 8.48% LIC Housing Finance Ltd. 2026	0.42
8.74% Mahindra Rural Housing Finance Ltd 2019	0.42
7.9% Nirma Ltd. 2020	0.41
8.95% Power Finance Corpn. Ltd. 2018	0.40
9.05% Sundaram Finance Ltd. 2018	0.24
8.85% Power Grid Corpn. Of India Ltd. 2022	0.21
9.75% Tata Motors Ltd. 2020	0.06
8.5% Indiabulls Housing Finance Ltd 2020	0.04
Equity	47.21
HDFC Bank Ltd.	3.08
Maruti Suzuki India Ltd.	2.49
Housing Development Finance Corpn. Ltd.	
housing bevelopment i mance corpri. Etu.	2.48
ITC Ltd.	2.48 2.27
ITC Ltd. Reliance Industries Ltd.	2.27 2.26
ITC Ltd. Reliance Industries Ltd. GAIL (India) Ltd.	2.27 2.26 1.49
ITC Ltd. Reliance Industries Ltd. GAIL (India) Ltd. Infosys Ltd.	2.27 2.26 1.49 1.44
ITC Ltd. Reliance Industries Ltd. GAIL (India) Ltd. Infosys Ltd. Kotak Mahindra Bank Ltd.	2.27 2.26 1.49 1.44 1.29
ITC Ltd. Reliance Industries Ltd. GAIL (India) Ltd. Infosys Ltd. Kotak Mahindra Bank Ltd. ICICI Bank Ltd.	2.27 2.26 1.49 1.44 1.29 1.28
ITC Ltd. Reliance Industries Ltd. GALL (India) Ltd. Infosys Ltd. Kotak Mahindra Bank Ltd. ICICI Bank Ltd. Yes Bank Ltd.	2.27 2.26 1.49 1.44 1.29 1.28 1.19
ITC Ltd. Reliance Industries Ltd. GAIL (India) Ltd. Infosys Ltd. Kotak Mahindra Bank Ltd. ICICI Bank Ltd. Yes Bank Ltd. IndusInd Bank Ltd.	2.27 2.26 1.49 1.44 1.29 1.28 1.19 1.15
ITC Ltd. Reliance Industries Ltd. GAIL (India) Ltd. Infosys Ltd. Kotak Mahindra Bank Ltd. ICICI Bank Ltd. ICICI Bank Ltd. IndusInd Bank Ltd. Larsen & Toubro Ltd.	2.27 2.26 1.49 1.44 1.29 1.28 1.19 1.15 1.07
ITC Ltd. Reliance Industries Ltd. GAIL (India) Ltd. Infosys Ltd. Kotak Mahindra Bank Ltd. ICICI Bank Ltd. ICICI Bank Ltd. IndusInd Bank Ltd. Larsen & Toubro Ltd. NBCC India Limited	2.27 2.26 1.49 1.44 1.29 1.28 1.19 1.15 1.07 1.05
ITC Ltd. Reliance Industries Ltd. GAIL (India) Ltd. Infosys Ltd. Kotak Mahindra Bank Ltd. ICICI Bank Ltd. ICICI Bank Ltd. IndusInd Bank Ltd. Larsen & Toubro Ltd.	2.27 2.26 1.49 1.29 1.28 1.19 1.15 1.07 1.05 1.04
ITC Ltd. Reliance Industries Ltd. GAIL (India) Ltd. Infosys Ltd. Kotak Mahindra Bank Ltd. ICICI Bank Ltd. Ves Bank Ltd. IndusInd Bank Ltd. Larsen & Toubro Ltd. NBCC India Limited Mahindra & Mahindra Ltd.	2.27 2.26 1.49 1.44 1.29 1.28 1.19 1.15 1.07 1.05
ITC Ltd. Reliance Industries Ltd. GAIL (India) Ltd. Infosys Ltd. Kotak Mahindra Bank Ltd. ICICI Bank Ltd. ICICI Bank Ltd. Yes Bank Ltd. IndusInd Bank Ltd. Larsen & Toubro Ltd. NBCC India Limited Mahindra & Mahindra Ltd. UPL Limited	2.27 2.26 1.49 1.44 1.29 1.28 1.19 1.15 1.07 1.05 1.04 0.99
ITC Ltd. Reliance Industries Ltd. GALL (India) Ltd. Infosys Ltd. Kotak Mahindra Bank Ltd. ICICI Bank Ltd. ICICI Bank Ltd. Yes Bank Ltd. IndusInd Bank Ltd. Larsen & Toubro Ltd. NBCC India Limited Mahindra & Mahindra Ltd. UPL Limited Idea Cellular Ltd.	2.27 2.26 1.49 1.44 1.29 1.28 1.19 1.15 1.07 1.05 1.04 0.99 0.97
ITC Ltd. Reliance Industries Ltd. GAIL (India) Ltd. Infosys Ltd. Kotak Mahindra Bank Ltd. ICICI Bank Ltd. ICICI Bank Ltd. IndusInd Bank Ltd. Larsen & Toubro Ltd. NBCC India Limited Mahindra & Mahindra Ltd. UPL Limited Idea Cellular Ltd. Delta Corp Ltd. Sun Pharmaceutical Inds. Ltd. Escorts Limited	2.27 2.26 1.49 1.44 1.29 1.28 1.19 1.15 1.07 1.05 1.04 0.99 0.97 0.96
ITC Ltd. Reliance Industries Ltd. GAIL (India) Ltd. Infosys Ltd. Kotak Mahindra Bank Ltd. ICICI Bank Ltd. ICICI Bank Ltd. Yes Bank Ltd. IndusInd Bank Ltd. Larsen & Toubro Ltd. NBCC India Limited Mahindra & Mahindra Ltd. UPL Limited Idea Cellular Ltd. Delta Corp Ltd. Sun Pharmaceutical Inds. Ltd. Escorts Limited State Bank of India	2.27 2.26 1.49 1.44 1.29 1.15 1.07 1.05 1.04 0.99 0.97 0.96 0.93 0.91 0.81
ITC Ltd. Reliance Industries Ltd. GAIL (India) Ltd. Infosys Ltd. Kotak Mahindra Bank Ltd. ICICI Bank Ltd. ICICI Bank Ltd. IndusInd Bank Ltd. Larsen & Toubro Ltd. NBCC India Limited Mahindra & Mahindra Ltd. UPL Limited Idea Cellular Ltd. Delta Corp Ltd. Sun Pharmaceutical Inds. Ltd. Escorts Limited State Bank of India Raymond Ltd.	2.27 2.26 1.49 1.28 1.19 1.28 1.19 1.15 1.07 1.05 1.04 0.99 0.97 0.96 0.93 0.91 0.81 0.79
ITC Ltd. Reliance Industries Ltd. GAIL (India) Ltd. Infosys Ltd. Kotak Mahindra Bank Ltd. ICIC Bank Ltd. ICIC Bank Ltd. IndusInd Bank Ltd. Larsen & Toubro Ltd. NBCC India Limited Mahindra & Mahindra Ltd. UPL Limited Idea Cellular Ltd. Delta Corp Ltd. Sun Pharmaceutical Inds. Ltd. Escorts Limited State Bank of India Raymond Ltd. Petronet LNG Ltd.	2.27 2.26 1.49 1.28 1.19 1.28 1.19 1.15 1.07 1.05 1.04 0.99 0.97 0.96 0.93 0.91 0.81 0.79 0.77
ITC Ltd. Reliance Industries Ltd. GAIL (India) Ltd. Infosys Ltd. Kotak Mahindra Bank Ltd. ICIC Bank Ltd. ICIC Bank Ltd. IndusInd Bank Ltd. Larsen & Toubro Ltd. NBCC India Limited Mahindra & Mahindra Ltd. UPL Limited Idea Cellular Ltd. Delta Corp Ltd. Sun Pharmaceutical Inds. Ltd. Escorts Limited State Bank of India Raymond Ltd. Petronet LNG Ltd. ICICI Prudential Life Insurance Company Limited	2.27 2.26 1.49 1.44 1.29 1.28 1.19 1.15 1.07 1.05 1.04 0.99 0.97 0.96 0.93 0.91 0.81 0.77 0.68
ITC Ltd. Reliance Industries Ltd. GAIL (India) Ltd. Infosys Ltd. Kotak Mahindra Bank Ltd. ICICI Bank Ltd. ICICI Bank Ltd. IndusInd Bank Ltd. Larsen & Toubro Ltd. NBCC India Limited Mahindra & Mahindra Ltd. UPL Limited Idea Cellular Ltd. Delta Corp Ltd. Sun Pharmaceutical Inds. Ltd. Escorts Limited State Bank of India Raymond Ltd. Petronet LNG Ltd. ICICI Prudential Life Insurance Company Limited Dixon Technologies (India) Ltd	2.27 2.26 1.49 1.44 1.29 1.28 1.19 1.15 1.07 1.05 1.04 0.99 0.99 0.99 0.96 0.93 0.91 0.81 0.79 0.79 0.68 0.67
ITC Ltd. Reliance Industries Ltd. GAIL (India) Ltd. Infosys Ltd. Kotak Mahindra Bank Ltd. ICICI Bank Ltd. ICICI Bank Ltd. IndusInd Bank Ltd. Larsen & Toubro Ltd. NBCC India Limited Mahindra & Mahindra Ltd. UPL Limited Idea Cellular Ltd. Delta Corp Ltd. Sun Pharmaceutical Inds. Ltd. Escorts Limited State Bank of India Raymond Ltd. Petronet LNG Ltd. ICICI Prudential Life Insurance Company Limited Dixon Technologies (India) Ltd DCB Bank Limited	2.27 2.26 1.49 1.44 1.29 1.15 1.07 1.05 1.07 0.99 0.97 0.96 0.93 0.91 0.81 0.79 0.77 0.66
ITC Ltd. Reliance Industries Ltd. GAIL (India) Ltd. Infosys Ltd. Kotak Mahindra Bank Ltd. ICICI Bank Ltd. ICICI Bank Ltd. Yes Bank Ltd. IndusInd Bank Ltd. Larsen & Toubro Ltd. NBCC India Limited Mahindra & Mahindra Ltd. UPL Limited Idea Cellular Ltd. Delta Corp Ltd. Sun Pharmaceutical Inds. Ltd. Escorts Limited State Bank of India Raymond Ltd. Petronet LNG Ltd. ICICI Prudential Life Insurance Company Limited Dixon Technologies (India) Ltd DCB Bank Limited	2.27 2.26 1.49 1.28 1.19 1.28 1.19 1.15 1.07 1.05 1.04 0.99 0.97 0.96 0.93 0.91 0.81 0.79 0.77 0.66 0.66
ITC Ltd. Reliance Industries Ltd. GAIL (India) Ltd. Infosys Ltd. Kotak Mahindra Bank Ltd. ICICI Bank Ltd. ICICI Bank Ltd. IndusInd Bank Ltd. Larsen & Toubro Ltd. NBCC India Limited Mahindra & Mahindra Ltd. UPL Limited Idea Cellular Ltd. Delta Corp Ltd. Sun Pharmaceutical Inds. Ltd. Escorts Limited State Bank of India Raymond Ltd. Petronet LNG Ltd. ICICI Prudential Life Insurance Company Limited Dixon Technologies (India) Ltd DCB Bank Limited	2.27 2.26 1.49 1.44 1.29 1.15 1.07 1.05 1.07 0.99 0.97 0.96 0.93 0.91 0.81 0.79 0.77 0.66
ITC Ltd. Reliance Industries Ltd. GAIL (India) Ltd. Infosys Ltd. Kotak Mahindra Bank Ltd. ICIC Bank Ltd. ICIC Bank Ltd. IndusInd Bank Ltd. Larsen & Toubro Ltd. NBCC India Limited Mahindra & Mahindra Ltd. UPL Limited Idea Cellular Ltd. Delta Corp Ltd. Sun Pharmaceutical Inds. Ltd. Escorts Limited State Bank of India Raymond Ltd. Petronet LNG Ltd. ICICI Prudential Life Insurance Company Limited Dixon Technologies (India) Ltd. DCB Bank Limited	2.27 2.26 1.49 1.28 1.19 1.28 1.19 1.15 1.07 1.05 1.04 0.99 0.97 0.96 0.93 0.91 0.81 0.79 0.77 0.68 0.66 0.66 0.65
ITC Ltd. Reliance Industries Ltd. GAIL (India) Ltd. Infosys Ltd. Kotak Mahindra Bank Ltd. ICICI Bank Ltd. ICICI Bank Ltd. IndusInd Bank Ltd. Larsen & Toubro Ltd. NBCC India Limited Mahindra & Mahindra Ltd. UPL Limited Idea Cellular Ltd. Delta Corp Ltd. Sun Pharmaceutical Inds. Ltd. Escorts Limited State Bank of India Raymond Ltd. Petronet LNG Ltd. ICICI Prudentia Life Insurance Company Limited Dixon Technologies (India) Ltd DCB Bank Limited Hindustan Petroleum Corpn. Ltd. Future Retail Limited	2.27 2.26 1.49 1.28 1.19 1.28 1.19 1.07 1.05 1.04 0.99 0.97 0.96 0.93 0.91 0.81 0.77 0.68 0.67 0.66 0.66 0.65
ITC Ltd. Reliance Industries Ltd. GAIL (India) Ltd. Infosys Ltd. Kotak Mahindra Bank Ltd. ICICI Bank Ltd. ICICI Bank Ltd. Yes Bank Ltd. IndusInd Bank Ltd. Larsen & Toubro Ltd. NBCC India Limited Mahindra & Mahindra Ltd. UPL Limited Idea Cellular Ltd. Delta Corp Ltd. Sun Pharmaceutical Inds. Ltd. Escorts Limited State Bank of India Raymond Ltd. Petronet LNG Ltd. ICICI Prudential Life Insurance Company Limited Dixon Technologies (India) Ltd DEB Bank Limited Hindustan Petroleum Corpn. Ltd. Future Retail Limited Sun Tv Network Ltd. Bajaj Finserv Ltd.	2.27 2.26 1.49 1.28 1.19 1.15 1.07 1.05 1.04 0.99 0.97 0.96 0.93 0.91 0.81 0.79 0.77 0.68 0.67 0.66 0.65 0.61
ITC Ltd. Reliance Industries Ltd. GAIL (India) Ltd. Infosys Ltd. Kotak Mahindra Bank Ltd. ICICI Bank Ltd. ICICI Bank Ltd. Yes Bank Ltd. IndusInd Bank Ltd. Larsen & Toubro Ltd. NBCC India Limited Mahindra & Mahindra Ltd. UPL Limited Idea Cellular Ltd. UPL Limited Idea Cellular Ltd. Delta Corp Ltd. Sun Pharmaceutical Inds. Ltd. Escorts Limited State Bank of India Raymond Ltd. Petronet LNG Ltd. ICICI Prudential Life Insurance Company Limited Dixon Technologies (India) Ltd DCB Bank Limited Hindustan Petroleum Corpn. Ltd. Future Retail Limited Sun Tv Network Ltd. Bajaj Finserv Ltd. Container Corpn. Of India Ltd.	2.27 2.26 1.49 1.28 1.19 1.15 1.07 1.05 1.04 0.99 0.97 0.96 0.93 0.91 0.81 0.79 0.77 0.66 0.66 0.66 0.65 0.65
ITC Ltd. Reliance Industries Ltd. GAIL (India) Ltd. Infosys Ltd. Kotak Mahindra Bank Ltd. ICICI Bank Ltd. ICICI Bank Ltd. ICICI Bank Ltd. Yes Bank Ltd. IndusInd Bank Ltd. Larsen & Toubro Ltd. NBCC India Limited Mahindra & Mahindra Ltd. UPL Limited Idea Cellular Ltd. Delta Corp Ltd. Sun Pharmaceutical Inds. Ltd. Escorts Limited State Bank of India Raymond Ltd. Petronet LNG Ltd. ICICI Prudential Life Insurance Company Limited Dixon Technologies (India) Ltd DCB Bank Limited Hindustan Petroleum Corpn. Ltd. Future Retail Limited Sun Tv Network Ltd. Bajaj Finserv Ltd. Container Corpn. Of India Ltd. S.P. Apparels Limited	2.27 2.26 1.49 1.28 1.19 1.28 1.07 1.05 1.04 0.99 0.97 0.96 0.93 0.91 0.81 0.79 0.77 0.66 0.66 0.66 0.665 0.661 0.661 0.655 0.54
ITC Ltd. Reliance Industries Ltd. GAIL (India) Ltd. Infosys Ltd. Kotak Mahindra Bank Ltd. ICIC Bank Ltd. ICIC Bank Ltd. ICIC Bank Ltd. Larsen & Toubro Ltd. NBCC India Limited Mahindra & Mahindra Ltd. UPL Limited Idea Cellular Ltd. Delta Corp Ltd. Sun Pharmaceutical Inds. Ltd. Escorts Limited State Bank of India Raymond Ltd. Petronet LNG Ltd. ICICI Prudential Life Insurance Company Limited Dixon Technologies (India) Ltd DCB Bank Limited Hindustan Petroleum Corpn. Ltd. Future Retail Limited Sun Tv Network Ltd. Bajaj Finserv Ltd. Container Corpn. Of India Ltd. S.P. Apparels Limited Gujarat State Petronet Ltd. Chennai Petroleum Corporation Limited Tata Motors Ltd.	2.27 2.26 1.49 1.28 1.19 1.28 1.19 1.07 1.05 1.04 0.99 0.97 0.96 0.93 0.91 0.93 0.91 0.77 0.68 0.66 0.66 0.66 0.665 0.661 0.60 0.555 0.54 0.54
ITC Ltd. Reliance Industries Ltd. GAIL (India) Ltd. Infosys Ltd. Kotak Mahindra Bank Ltd. ICICI Bank Ltd. ICICI Bank Ltd. IdusInd Bank Ltd. Larsen & Toubro Ltd. NBCC India Limited Mahindra & Mahindra Ltd. UPL Limited Idea Cellular Ltd. UPL Limited Idea Cellular Ltd. Delta Corp Ltd. Sun Pharmaceutical Inds. Ltd. Escorts Limited State Bank of India Raymond Ltd. Petronet LNG Ltd. ICICI Prudential Life Insurance Company Limited Dixon Technologies (India) Ltd DCB Bank Limited Hindustan Petroleum Corpn. Ltd. Future Retail Limited Sun Tv Network Ltd. Bajaj Finserv Ltd. Container Corpn. 0f India Ltd. S.P. Apparels Limited Indian Oil Corpn. Ltd. Indian Oil Corpn. Ltd.	2.27 2.26 1.49 1.44 1.29 1.15 1.07 1.05 1.04 0.99 0.97 0.96 0.93 0.91 0.81 0.79 0.77 0.66 0.66 0.66 0.65 0.65 0.65 0.65 0.55 0.5
ITC Ltd. Reliance Industries Ltd. GAIL (India) Ltd. Infosys Ltd. Kotak Mahindra Bank Ltd. ICICI Bank Ltd. ICICI Bank Ltd. IndusInd Bank Ltd. Larsen & Toubro Ltd. NBCC India Limited Mahindra & Mahindra Ltd. UPL Limited Idea Cellular Ltd. Delta Corp Ltd. Sun Pharmaceutical Inds. Ltd. Escorts Limited State Bank of India Raymond Ltd. Petronet LMG Ltd. ICICI Prudential Life Insurance Company Limited Dixon Technologies (India) Ltd DCB Bank Limited Hindustan Petroleum Corpn. Ltd. Future Retail Limited Sun Tv Network Ltd. Esparts Limited Gujarat State Petronet Ltd. Chennai Petroleum Corporation Limited Tata Motors Ltd. Zee Entertainment Enterprises Ltd.	2.27 2.26 1.49 1.28 1.19 1.15 1.07 1.05 1.04 0.99 0.97 0.96 0.93 0.91 0.81 0.79 0.77 0.66 0.66 0.66 0.66 0.665 0.661 0.60 0.55 0.54 0.54 0.54
ITC Ltd. Reliance Industries Ltd. GAIL (India) Ltd. Infosys Ltd. Kotak Mahindra Bank Ltd. ICICI Bank Ltd. ICICI Bank Ltd. ICICI Bank Ltd. Yes Bank Ltd. IndusInd Bank Ltd. Larsen & Toubro Ltd. NBCC India Limited Mahindra & Mahindra Ltd. UPL Limited Idea Cellular Ltd. Delta Corp Ltd. Sun Pharmaceutical Inds. Ltd. Escorts Limited State Bank of India Raymond Ltd. Petronet LNG Ltd. ICICI Prudential Life Insurance Company Limited Dixon Technologies (India) Ltd DCB Bank Limited Hindustan Petroleum Corpn. Ltd. Future Retail Limited Sun Tv Network Ltd. Bajaj Finserv Ltd. Container Corpn. Of India Ltd. S.P. Apparels Limited Gujarat State Petronet Ltd. Chennai Petroleum Corporation Limited Tata Motors Ltd. Indian Oil Corpn. Ltd. Zee Entertainment Enterprises Ltd. Indraprastha Gas Ltd.	2.27 2.26 1.49 1.28 1.19 1.28 1.07 1.05 1.04 0.99 0.97 0.96 0.93 0.97 0.96 0.93 0.93 0.93 0.93 0.93 0.93 0.93 0.93
ITC Ltd. Reliance Industries Ltd. GAIL (India) Ltd. Infosys Ltd. Kotak Mahindra Bank Ltd. ICICI Bank Ltd. ICICI Bank Ltd. Yes Bank Ltd. IndusInd Bank Ltd. Larsen & Toubro Ltd. NBCC India Limited Mahindra & Mahindra Ltd. UPL Limited Idea Cellular Ltd. Delta Corp Ltd. Sun Pharmaceutical Inds. Ltd. Escorts Limited State Bank of India Raymond Ltd. Petronet LNG Ltd. ICICI Prudential Life Insurance Company Limited Dixon Technologies (India) Ltd DCB Bank Limited Hindustan Petroleum Corpn. Ltd. Future Retail Limited Sun Tv Network Ltd. Bajaj Finserv Ltd. Container Corpn. Of India Ltd. S.P. Apparels Limited Gujarat State Petronet Ltd. Chennai Petroleum Corporation Limited Tata Motors Ltd. Zee Entertainment Enterprises Ltd. Indragrastha Gas Ltd. Dewan Housing Finance Corporation Limited	2.27 2.26 1.49 1.28 1.19 1.28 1.19 1.15 1.07 1.05 1.04 0.99 0.97 0.96 0.93 0.91 0.81 0.79 0.77 0.66 0.65 0.66 0.65 0.66 0.65 0.65 0.64 0.55 0.54 0.52 0.50 0.50 0.50 0.50
ITC Ltd. Reliance Industries Ltd. GAIL (India) Ltd. Infosys Ltd. Kotak Mahindra Bank Ltd. ICICI Bank Ltd. ICICI Bank Ltd. ICICI Bank Ltd. Yes Bank Ltd. IndusInd Bank Ltd. Larsen & Toubro Ltd. NBCC India Limited Mahindra & Mahindra Ltd. UPL Limited Idea Cellular Ltd. Delta Corp Ltd. Sun Pharmaceutical Inds. Ltd. Escorts Limited State Bank of India Raymond Ltd. Petronet LNG Ltd. ICICI Prudential Life Insurance Company Limited Dixon Technologies (India) Ltd DCB Bank Limited Hindustan Petroleum Corpn. Ltd. Future Retail Limited Sun Tv Network Ltd. Bajaj Finserv Ltd. Container Corpn. Of India Ltd. S.P. Apparels Limited Gujarat State Petronet Ltd. Chennai Petroleum Corporation Limited Tata Motors Ltd. Indian Oil Corpn. Ltd. Zee Entertainment Enterprises Ltd. Indraprastha Gas Ltd.	2.27 2.26 1.49 1.28 1.19 1.28 1.07 1.05 1.04 0.99 0.97 0.96 0.93 0.97 0.96 0.93 0.93 0.93 0.93 0.93 0.93 0.93 0.93

Fortis Healthcare	0.40
Dr. Reddys Laboratories Ltd.	0.39
Bajaj Electricals Ltd.	0.39
Aurobindo Pharma Ltd.	0.38
Persistent Systems Ltd.	0.34
Ujjivan Financial Services Ltd	0.34
MOIL Ltd	0.34
Cadila Healthcare Ltd.	0.33
Maharashtra Seamless Ltd.	0.32
Grasim Industries Ltd.	0.30
Steel Authority Of India Ltd.	0.29
Gujarat State Fertilizers & Chemicals Ltd	0.28
Apollo Tyres Ltd.	0.25
HCL Technologies Ltd.	0.24
Majesco Limited	0.24
Siemens Ltd.	0.22
Deepak Nitrite	0.20
India Cements Ltd.	0.19
Sonata Software Ltd	0.19
Reliance Capital Ltd.	0.18
Aditya Birla Capital Limited	0.07
6% Zee Telefilms 2022	0.03
Reliance Home Finance Limited	0.03
Praxis Home Retail Limited	0.00
MMI, Deposits, CBLO & Others	7.12
Aditya Birla Sun Life Mutual Fund	2.23
UTI Mutual Fund	1.17
Kotak MF	1.16
Indiabulls Mutual Fund	0.99
Cash & Cash Equivalent	1.58

Magnifier Fund

Government Securities	6.17
Government of India 2018	4.29
Government of India 2018	1.31
Government of India 2018	0.26
Government of India 2018	0.26
8.24% Government of India 2018	0.05
Corporate Debt	2.22
8.58% Housing Development Finance Corpn. Ltd. 2018	0.45
9.8% Indiabulls Housing Finance Ltd 2018	0.43
8.6% Kotak Mahindra Prime Ltd. 2018	0.34
8.96% Hero Fincorp Ltd 2018	0.27
	0.18
9.43% Indian Railway Finance Corpn. Ltd. 2018 9.81% Power Finance Corpn. Ltd. 2018	0.18
9.81% Power Finance Corpn. Ltd. 2018 NABARD 2018	0.15
8.9% Power Finance Corpn. Ltd. 2018	0.15
8.95% Power Finance Corpn. Ltd. 2018	0.14
8.6% LIC Housing Finance Ltd. 2018	0.07
11% Power Finance Corpn. Ltd. 2018	0.05
8.6% Steel Authority Of India Ltd. 2019	0.02
Equity	86.70
HDFC Bank Ltd.	5.99
Reliance Industries Ltd.	5.77
Housing Development Finance Corpn. Ltd.	5.19
ITC Ltd.	4.68
ICICI Bank Ltd.	4.15
Larsen & Toubro Ltd.	3.84
Maruti Suzuki India Ltd.	3.13
Infosys Ltd.	2.89
Tata Motors Ltd.	2.31
Bharti Airtel Ltd.	2.18
GAIL (India) Ltd.	2.14
Mahindra & Mahindra Ltd.	2.06
Zee Entertainment Enterprises Ltd.	1.78
State Bank of India	1.70
Sun Pharmaceutical Inds. Ltd.	1.61
Sunteck Realty Limited	1.49
Yes Bank Ltd.	1.45
Future Retail Limited	1.33
Hindustan Petroleum Corpn. Ltd.	1.27
Vedanta Limited	1.16
Engineers India Ltd.	1.14
Petronet LNG Ltd.	1.12
NTPC Ltd.	1.12
MRF Ltd.	

Tata Chemicals Ltd.	1.02
Dr. Reddys Laboratories Ltd.	0.94
Tata Consultancy Services Ltd.	0.92
Hindustan Unilever Ltd.	0.92
Tata Steel Ltd.	0.91
Dabur India Ltd.	0.90
Ambuja Cements Ltd.	0.89
GE Power India Limited	0.88
Grasim Industries Ltd.	0.87
Kalpataru Power Transmission Ltd.	0.87
Delta Corp Ltd.	0.85
Dixon Technologies (India) Ltd	0.83
Bharat Forge Ltd.	0.83
Indian Oil Corpn. Ltd.	0.82
Persistent Systems Ltd.	0.79
Mphasis Ltd.	0.75
Welspun India Limited	0.69
Bajaj Finance Ltd.	0.69
Oil India Ltd.	0.69
Aurobindo Pharma Ltd.	0.68
IndusInd Bank Ltd.	0.67
Hindalco Industries Ltd.	0.67
Majesco Limited	0.64
NBCC India Limited	0.62
Ujjivan Financial Services Ltd	0.61
HDFC Standard Life Insurance Company Limited	0.60
Shriram Transport Finance Co. Ltd.	0.53
ManpasanDBeverages Limited	0.48
Interglobe Aviation Limited	0.47
Mahindra And Mahindra Financial Services Ltd.	0.46
Mahindra Logistics Limited Navkar Corporation Limited	0.45
Axis Bank Ltd.	0.45
Bharat Electronics Ltd.	0.43
UPL Limited	0.44
ICICI Prudential Life Insurance Company Limited	0.39
Bajaj Electricals Ltd.	0.35
Cyient Limited	0.26
Aditya Birla Capital Limited	0.19
Kotak Mahindra Bank Ltd.	0.12
6% Zee Telefilms 2022	0.09
Praxis Home Retail Limited	0.000
MMI, Deposits, CBLO & Others	4.91
Goldman Sachs Mutual Fund	2.65
Aditya Birla Sun Life Mutual Fund	2.02

UTI Mutual Fund
Cash & Cash Equivalent

Maximiser Fund

0.09

0.15

Equity	97.81
HDFC Bank Ltd.	7.81
Reliance Industries Ltd.	5.22
ITC Ltd.	4.58
ICICI Bank Ltd.	4.46
Larsen & Toubro Ltd.	3.62
Housing Development Finance Corpn. Ltd.	3.23
State Bank of India	2.94
Maruti Suzuki India Ltd.	2.73
Bharti Airtel Ltd.	2.40
GAIL (India) Ltd.	2.35
Infosys Ltd.	2.04
Mahindra & Mahindra Ltd.	1.98
Zee Entertainment Enterprises Ltd.	1.81
Nestle India Ltd.	1.48
Tata Motors Ltd.	1.43
Sun Pharmaceutical Inds. Ltd.	1.36
UPL Limited	1.33
Future Retail Limited	1.31
Vedanta Limited	1.28
Engineers India Ltd.	1.22
GE Power India Limited	1.16
Bajaj Electricals Ltd.	1.12
Shoppers Stop Ltd.	1.09
Kalpataru Power Transmission Ltd.	1.09
KEC International Ltd.	1.07
Dr. Reddys Laboratories Ltd.	1.07
Delta Corp Ltd.	1.04
Mphasis Ltd.	1.03
Ultratech Cement Ltd.	1.03

Hindustan Unilever Ltd.	1.02
ITD Cementation India Limited	1.01
Tata Chemicals Ltd.	1.00
Kotak Mahindra Bank Ltd.	1.00
Grasim Industries Ltd.	1.00
MRF Ltd.	0.98
NTPC Ltd.	0.97
HCL Technologies Ltd.	0.96
Cadila Healthcare Ltd.	0.95
Sanofi India Limited.	0.95
Tata Communications Ltd.	0.93
Indian Oil Corpn. Ltd.	0.92
Sterlite Technologies Limited	0.91
Hindustan Petroleum Corpn. Ltd.	0.91
Escorts Limited	0.89
Bharat Electronics Ltd.	0.87
Hindalco Industries Ltd.	0.87
Persistent Systems Ltd.	0.85
Bajaj Finance Ltd.	0.85
Interglobe Aviation Limited	0.83
Idea Cellular Ltd.	0.80
Tata Steel Ltd.	0.77
National Aluminium Co. Ltd.	0.77
Aurobindo Pharma Ltd.	0.76
Blue Star Ltd.	0.75
Deepak Nitrite	0.73
PNB Housing Finance Limited	0.69
Steel Authority Of India Ltd.	0.61
Lakshmi Vilas Bank Ltd.	0.61
Divis Laboratories Ltd.	0.59
Shriram Transport Finance Co. Ltd.	0.59
NBCC India Limited	0.58
Petronet LNG Ltd.	0.54
Raymond Ltd.	0.53
HDFC Standard Life Insurance Company Limited	0.51
Mahindra Logistics Limited	0.51
Navkar Corporation Limited	0.50
Punjab National Bank	0.50
SBI Life Insurance Company Limited	0.50
Ambuja Cements Ltd.	0.49
Ujjivan Financial Services Ltd	0.48
LIC Housing Finance Ltd.	0.47
Narayana Hrudayalaya Limited	0.45
Majesco Limited	0.44
Cyient Limited	0.33
Aditya Birla Capital Limited	0.21
6% Zee Telefilms 2022	0.12
Capacite Infraprojects Ltd	0.01
IDFC Bank Limited	0.00
Praxis Home Retail Limited	0.00
MMI, Deposits, CBLO & Others	2.19
Goldman Sachs Mutual Fund	1.99
Aditya Birla Sun Life Mutual Fund	0.21
Cash & Cash Equivalent	-0.01

Maximiser Guaranteed Fund

Equity	98.55
HDFC Bank Ltd.	8.11
Reliance Industries Ltd.	5.71
Infosys Ltd.	4.67
ITC Ltd.	4.09
ICICI Bank Ltd.	3.92
Larsen & Toubro Ltd.	3.88
State Bank of India	3.84
GAIL (India) Ltd.	3.69
Mahindra & Mahindra Ltd.	3.55
Bharti Airtel Ltd.	3.41
Tata Communications Ltd.	3.24
Kotak Mahindra Bank Ltd.	2.71
Raymond Ltd.	2.42
Maruti Suzuki India Ltd.	2.17
Sun Pharmaceutical Inds. Ltd.	1.98
Engineers India Ltd.	1.97
Hindustan Unilever Ltd.	1.68
Tata Consultancy Services Ltd.	1.65
Zee Entertainment Enterprises Ltd.	1.63
Hindustan Petroleum Corpn. Ltd.	1.61
Tata Motors Ltd.	1.60

Figures in percentage (%)

UPL Limited	1.56
Nestle India Ltd.	1.54
Hindalco Industries Ltd.	1.54
Grasim Industries Ltd.	1.51
Indian Oil Corpn. Ltd.	1.48
KEC International Ltd.	1.44
Deepak Nitrite	1.39
L&T Finance Holdings Ltd	1.21
Bajaj Electricals Ltd.	1.20
Housing Development Finance Corpn. Ltd.	1.15
Sterlite Technologies Limited	1.11
GE Power India Limited	1.06
SBI Life Insurance Company Limited	1.04
Mahindra Logistics Limited	1.04
Future Retail Limited	1.01
ITD Cementation India Limited	1.01
Ultratech Cement Ltd.	1.00
Blue Star Ltd.	0.98
Rural Electrification Corpn. Ltd.	0.97
Cadila Healthcare Ltd.	0.97
Ambuja Cements Ltd.	0.94
Tata Chemicals Ltd.	0.91
Petronet LNG Ltd.	0.90
Aurobindo Pharma Ltd.	0.88
IndusInd Bank Ltd.	0.87
Dr. Reddys Laboratories Ltd.	0.80
LIC Housing Finance Ltd.	0.62
Ujjivan Financial Services Ltd	0.55
Aditya Birla Capital Limited	0.33
Praxis Home Retail Limited	0.00
MMI, Deposits, CBL0 & Others	1.45
Clearing Corporation Of India Ltd. 2018	1.01
Cash & Cash Equivalent	0.44

Super 20 Fund

Equity	99.20
HDFC Bank Ltd.	9.37
Reliance Industries Ltd.	8.60
ITC Ltd.	7.74
ICICI Bank Ltd.	7.21
Larsen & Toubro Ltd.	6.36
Infosys Ltd.	6.21
GAIL (India) Ltd.	5.61
Maruti Suzuki India Ltd.	5.10
Nestle India Ltd.	5.09
Zee Entertainment Enterprises Ltd.	4.35
State Bank of India	4.10
Housing Development Finance Corpn. Ltd.	3.98
Bharti Airtel Ltd.	3.68
UPL Limited	3.67
Mahindra & Mahindra Ltd.	3.37
Dr. Reddys Laboratories Ltd.	3.23
Hindustan Unilever Ltd.	3.22
Tata Consultancy Services Ltd.	3.18
Cadila Healthcare Ltd.	2.78
NTPC Ltd.	2.34
MMI, Deposits, CBLO & Others	0.80
Aditya Birla Sun Life Mutual Fund	0.67
Cash & Cash Equivalent	0.13

Multiplier Fund	
Equity	95.44
Bajaj Electricals Ltd.	3.47
Yes Bank Ltd.	3.26
Future Retail Limited	2.76
Deepak Nitrite	2.74
Dixon Technologies (India) Ltd	2.63
IndusInd Bank Ltd.	2.57
Raymond Ltd.	2.29
Sunteck Realty Limited	2.25
Bajaj Finance Ltd.	2.23
Steel Authority Of India Ltd.	2.16
Zee Entertainment Enterprises Ltd.	1.88
Maharashtra Seamless Ltd.	1.85

UPL Limited	1.80
Chennai Petroleum Corporation Limited	1.79
Indraprastha Gas Ltd.	1.78
Idea Cellular Ltd.	1.77
Nestle India Ltd.	1.72
Hindustan Petroleum Corpn. Ltd.	1.64
Delta Corp Ltd. Dalmia Bharat Limited	1.63
IFB Industries	1.56 1.55
NBCC India Limited	1.54
Cadila Healthcare Ltd.	1.54
Persistent Systems Ltd.	1.46
Astral Poly Technik Limited	1.46
Sonata Software Ltd	1.43
Majesco Limited	1.40
Finolex Cables	1.39
KEC International Ltd.	1.39
Petronet LNG Ltd.	1.38
Container Corpn. Of India Ltd.	1.36
MRF Ltd.	1.36
PSP Projects	1.29
Aurobindo Pharma Ltd.	1.26
ManpasanDBeverages Limited	1.26
Khadim India Limited	1.19
PI Industries Limited	1.13
Century Plyboards (India) Limited	1.12
Sun Tv Network Ltd.	1.11
S.P. Apparels Limited	1.10
Escorts Limited	1.08
Sun Pharmaceutical Inds. Ltd.	1.06
DCB Bank Limited	1.05
GAIL (India) Ltd.	1.02
Bajaj Finserv Ltd.	1.02
Gujjarat Alkalies And Chemicals Ltd	1.01
GE Power India Limited	1.01
Bharat Electronics Ltd.	1.01
Tech Mahindra Ltd.	1.00 0.97
Berger Paints India Ltd. L&T Finance Holdings Ltd	0.97
Shankara Building Products Ltd	0.96
JK Lakshmi Cement Ltd.	0.95
Somany Ceramics Limited	0.93
Gujarat State Petronet Ltd.	0.93
Magma Fincorp Ltd.	0.91
AIA Engineering Ltd.	0.89
Dewan Housing Finance Corporation Limited	0.88
Navkar Corporation Limited	0.83
Icici Prudential Life Insurance Company Limited	0.81
Shriram Transport Finance Co. Ltd.	0.78
Siemens Ltd.	0.72
Lakshmi Vilas Bank Ltd.	0.71
India Cements Ltd.	0.65
KPIT Technologies Limited	0.63
KNR Constructions Limited	0.60
Kalpataru Power Transmission Ltd.	0.53
Indian Oil Corpn. Ltd.	0.45
Ujjivan Financial Services Ltd	0.40
HIL Ltd	0.21
Praxis Home Retail Limited	0.000
MMI, Deposits, CBL0 & Others	4.56

MMI, Deposits, CBLO & Others	4.56
Aditya Birla Sun Life Mutual Fund	1.79
UTI Mutual Fund	1.33
Kotak MF	0.94
Indiabulls Mutual Fund	0.44
Tata Mutual Fund	0.40
Cash & Cash Equivalent	-0.35

Pure Equity Fund

Equity	91.12
Reliance Industries Ltd.	6.31
Larsen & Toubro Ltd.	3.41
Bajaj Electricals Ltd.	2.75
Maruti Suzuki India Ltd.	2.66
Navkar Corporation Limited	2.65
PI Industries Limited	2.28
GAIL (India) Ltd.	2.22
Rallis India Ltd.	2.17
Nestle India Ltd.	2.11
Future Retail Limited	2.03

ManpasanDBeverages Limited	1.99
Kalpataru Power Transmission Ltd.	1.95
PSP Projects	1.84
MRF Ltd.	1.83
Hindustan Unilever Ltd.	1.82
ACC Ltd.	1.77
Castrol India Ltd.	1.75
GE Power India Limited	1.73
Britannia Industries Ltd.	1.69
Chennai Petroleum Corporation Limited	1.68
Indian Oil Corpn. Ltd.	1.66
UPL Limited	1.64
Petronet LNG Ltd.	1.60
Indraprastha Gas Ltd.	1.59
Bajaj Corp Ltd.	1.59
Exide Industries Ltd.	1.33
	1.35
Hero Motocorp Limited Bharat Electronics Ltd.	1.33
Techno Electric & Engineering Co Ltd	1.30
FAG Bearings India Ltd.	1.29
Mahindra & Mahindra Ltd.	1.27
Colgate-Palmolive (India) Ltd.	1.22
Gujarat State Fertilizers & Chemicals Ltd	1.21
Persistent Systems Ltd.	1.18
Eicher Motors Ltd.	1.16
Cyient Limited	1.12
KPIT Technologies Limited	1.11
Ambuja Cements Ltd.	1.10
Asian Paints Ltd.	1.06
Sanofi India Limited.	1.04
Grasim Industries Ltd.	1.01
KNR Constructions Limited	1.00
Tata Chemicals Ltd.	1.00
V-Mart Retail Ltd	0.98
Mangalam Cement Ltd.	0.96
Dr. Reddys Laboratories Ltd.	0.95
Majesco Limited	0.94
Sun Pharmaceutical Inds. Ltd.	0.94
JK Lakshmi Cement Ltd.	0.89
Crisil Ltd.	0.87
NBCC India Limited	0.87
Tata Consultancy Services Ltd.	0.84
Mphasis Ltd.	0.80
Container Corpn. Of India Ltd.	0.77
AIA Engineering Ltd.	0.73
Mahanagar Gas Ltd	0.67
Shree Cement Ltd.	0.67
Narayana Hrudayalaya Limited	0.64
Siemens Ltd.	0.63
Cipla Ltd.	0.59
Aurobindo Pharma Ltd.	0.58
Motherson Sumi Systems Ltd.	0.54
Oil And Natural Gas Corpn. Ltd.	0.30
Praxis Home Retail Limited	0.00
MMI, Deposits, CBLO & Others	8.88
Clearing Corporation Of India Ltd. 2018	9.69
Cash & Cash Equivalent	-0.8

Value & Momentum Fund

Equity	91.11
Sonata Software Ltd	5.30
Bajaj Corp Ltd.	5.00
NLC India Limited	4.15
National Aluminium Co. Ltd.	3.65
Oil India Ltd.	3.35
Procter & Gamble Hygiene and Health Care Ltd.	3.27
NHPC Ltd.	3.23
SJVN Limited	3.13
Indiabulls Housing Finance Ltd	3.04
Oracle Financial Services Software Ltd.	2.95
Oil And Natural Gas Corpn. Ltd.	2.91
Hindustan Petroleum Corpn. Ltd.	2.78
BSE Limited	2.54
PTC India Ltd.	2.41
Akzo Nobel India	2.38
DB Corp Ltd.	2.28
Bharti Infratel Ltd	2.26

Figures in percentage (%)

Rural Electrification Corpn. Ltd.	2.24
Bharat Petroleum Corpn. Ltd.	2.21
HCL Technologies Ltd.	2.19
Mphasis Ltd.	2.18
Vedanta Limited	2.10
Karnataka Bank Ltd.	1.95
Greaves Cotton Ltd.	1.91
Indraprastha Medical Corporation Limited	1.83
Gujarat Industries Power Company Limited	1.75
Coal India Ltd	1.57
Hero Motocorp Limited	1.53
Hindustan Zinc Ltd.	1.44
Indian Oil Corpn. Ltd.	1.38
Gujarat Pipavav Port Ltd.	1.33
Chennai Petroleum Corporation Limited	1.30
NTPC Ltd.	1.13
Rswm Ltd	1.03
Interglobe Aviation Limited	1.00
SQS India BFSI Ltd.	0.90
Mangalore Refinery And Petrochemicals Limited	0.89
Accelya Kale Solutions Limited	0.89
NMDC Ltd	0.88
Infosys Ltd.	0.80
Gandhi Special Tubes	0.79
PTC India Financial Services	0.68
Gateway Distriparks Ltd.	0.60
MMI Demosite CDI 0 9 Others	8.89
MMI, Deposits, CBLO & Others	
Aditya Birla Sun Life Mutual Fund	3.00
Clearing Corporation Of India Ltd. 2018	2.59
UTI Mutual Fund	1.02
Tata Mutual Fund	0.98
Kotak MF	0.88
Indiabulls Mutual Fund	0.17
Cash & Cash Equivalent	0.25

Capped Nifty Index Fund

Equity	90.03
Reliance Industries Ltd.	8.71
Infosys Ltd.	6.21
HDFC Bank Ltd.	6.20
ITC Ltd.	5.82
Housing Development Finance Corpn. Ltd.	3.94
Larsen & Toubro Ltd.	3.80
Tata Consultancy Services Ltd.	3.73
Maruti Suzuki India Ltd.	3.21
ICICI Bank Ltd.	2.92
Hindustan Unilever Ltd.	2.44
Tata Motors Ltd.	2.09
Kotak Mahindra Bank Ltd.	1.93
Bharti Airtel Ltd.	1.79
Mahindra & Mahindra Ltd.	1.75
State Bank of India	1.68
Sun Pharmaceutical Inds. Ltd.	1.58
Vedanta Limited	1.50
Oil And Natural Gas Corpn. Ltd.	1.49
Axis Bank Ltd.	1.49
HCL Technologies Ltd.	1.37
Asian Paints Ltd.	1.31
Tata Steel Ltd.	1.26
Hero Motocorp Limited	1.25
IndusInd Bank Ltd.	1.21
Bajaj Auto Ltd.	1.20
Ultratech Cement Ltd.	1.17
NTPC Ltd.	1.11
Power Grid Corpn. Of India Ltd.	1.10
Bharat Petroleum Corpn. Ltd.	1.07
Wipro Ltd.	1.03
Eicher Motors Ltd.	1.01
Indian Oil Corpn. Ltd.	1.00
Hindalco Industries Ltd.	0.95
Coal India Ltd	0.90
Zee Entertainment Enterprises Ltd.	0.85
GAIL (India) Ltd.	0.84
Cipla Ltd.	0.82
Yes Bank Ltd.	0.82
Adani Ports And Special Economic Zone Ltd	0.82
Hindustan Petroleum Corpn. Ltd.	0.79
Dr. Reddys Laboratories Ltd.	0.73

UPL Limited	0.71
Tech Mahindra Ltd.	0.67
Bharti Infratel Ltd	0.67
Bajaj Finance Ltd.	0.59
Lupin Ltd.	0.56
Indiabulls Housing Finance Ltd	0.56
Ambuja Cements Ltd.	0.56
Bosch Ltd.	0.45
Aurobindo Pharma Ltd.	0.37
MMI, Deposits, CBLO & Others	9.97
Clearing Corporation Of India Ltd. 2018	9.84
Cash & Cash Equivalent	0.13

Asset Allocation Fund

Asset Allocation Fund	
Government Securities	22.71
9.16% State Government Of Rajasthan 2028	6.85
8.17% Government of India 2044	6.59
7.8% Government of India 2020	6.43
8.24% Government of India 2033	1.46
8.28% Government of India 2032	1.11
7.88% Government of India 2030	0.26
Corporate Debt	21.29
7.89% Can Fin Homes Ltd. 2022	6.34
Tata Motors Finance td. 2019	4.00
8.5% Indiabulls Housing Finance Ltd 2020	3.60
8.05% Repco Home Finance Ltd 2020	2.51
8.4% Power Grid Corpn. Of India Ltd. 2030	1.57
8.4% Nuclear Power Corpn. Of India Ltd. 2026	1.31
8.45% Housing Development Finance Corpn. Ltd. 2026	1.30
8.32% Power Grid Corpn. Of India Ltd. 2030	0.65
	1
Equity	37.27
HDFC Bank Ltd.	3.30
Reliance Industries Ltd.	2.30
ITC Ltd.	1.86
Housing Development Finance Corpn. Ltd.	1.80
Larsen & Toubro Ltd.	1.38
ICICI Bank Ltd.	1.36
State Bank of India	1.32
Infosys Ltd.	1.18
Maruti Suzuki India Ltd.	1.10
Kotak Mahindra Bank Ltd. Tata Motors Ltd.	1.00
Raymond Ltd.	0.91
Hindustan Unilever Ltd.	0.80
Bajaj Finance Ltd.	0.75
Deepak Nitrite	0.70
Sonata Software Ltd	0.61
GAIL (India) Ltd.	0.59
Indian Oil Corpn. Ltd.	0.58
Nestle India Ltd.	0.57
Coal India Ltd	0.55
Petronet LNG Ltd.	0.52
Mahindra & Mahindra Ltd.	0.51
Motherson Sumi Systems Ltd.	0.50
Britannia Industries Ltd.	0.50
PI Industries Limited	0.49
ACC Ltd.	0.48
Tata Consultancy Services Ltd.	0.48
Asian Paints Ltd.	0.46
Bajaj Electricals Ltd.	0.46
Kalpataru Power Transmission Ltd. Dr. Reddys Laboratories Ltd.	0.44
Dr. Reddys Laboratories Ltd. Sun Pharmaceutical Inds. Ltd.	0.43
Gujarat State Fertilizers & Chemicals Ltd	0.42
Exide Industries Ltd.	0.41
Blue Star Ltd.	0.39
Rallis India Ltd.	0.38
Zee Entertainment Enterprises Ltd.	0.37
Navkar Corporation Limited	0.37
Mphasis Ltd.	0.36
Hindustan Petroleum Corpn. Ltd.	0.35
PSP Projects	0.35
Cyient Limited	0.34
Ambuja Cements Ltd.	0.34
Techno Electric & Engineering Co Ltd	0.34
RBL Bank Limited	0.34
NOE DUM EMILEU	0.33

IndusInd Bank Ltd.	0.31
Hero Motocorp Limited	0.30
Tata Chemicals Ltd.	0.29
Bajaj Corp Ltd.	0.29
NTPC Ltd.	0.29
Colgate-Palmolive (India) Ltd.	0.27
Cipla Ltd.	0.26
Aurobindo Pharma Ltd.	0.26
HCL Technologies Ltd.	0.24
Eicher Motors Ltd.	0.23
UPL Limited	0.22
Crisil Ltd.	0.18
Mangalam Cement Ltd.	0.18
MMI, Deposits, CBL0 & Others	18.74
Clearing Corporation Of India Ltd. 2018	9.92
Aditya Birla Sun Life Mutual Fund	3.44
Tata Mutual Fund	1.42

Platinum 1

1.41

1.40 1.16

1.03

0.87

0.84

0.71

0.69

0.57

0.56

0.55

Kotak MF

UTI Mutual Fund

Cash & Cash Equivalent

Platinum 1	
Government Securities	9.40
Government of India 2018	4.23
8.24% Government of India 2018	2.84
7.83% Government of India 2018	2.31
5.69% Government of India 2018	0.01
8.27% Government of India 2020	0.002
Corporate Debt	36.23
9.3% Power Grid Corpn. Of India Ltd. 2018	6.16
9.05% Sundaram Finance Ltd. 2018	4.74
9.43% Indian Railway Finance Corpn. Ltd. 2018	4.33
8.3% NABARD 2018	3.23
8.71% HDB Financial Services Ltd 2018	2.16
8.39% Gruh Finance Ltd. 2018	2.16
8.34% LIC Housing Finance Ltd. 2018	2.15
11.25% Power Finance Corpn. Ltd. 2018	1.99
10.85% Rural Electrification Corpn. Ltd. 2018	1.49
8.95% Power Finance Corpn. Ltd. 2018	1.29
9.81% Power Finance Corpn. Ltd. 2018	1.05
NABARD 2018	0.93
9.3% Indiabulls Housing Finance Ltd 2018	0.86
8.6% LIC Housing Finance Ltd. 2018	0.86
8.58% Housing Development Finance Corpn. Ltd. 2018	0.86
10.85% Rural Electrification Corpn. Ltd. 2018	0.79
9.18% Housing Development Finance Corpn. Ltd. 2018	0.47
9.25% Power Grid Corpn. Of India Ltd. 2018	0.44
8.73% LIC Housing Finance Ltd. 2018	0.22
9.4% Housing Development Finance Corpn. Ltd. 2019	
Equity	44.38
HDFC Bank Ltd.	3.70
Reliance Industries Ltd.	3.67
ITC Ltd.	3.19
Housing Development Finance Corpn. Ltd.	2.65
Larsen & Toubro Ltd.	2.57
ICICI Bank Ltd.	2.23
Infosys Ltd.	2.08
Maruti Suzuki India Ltd.	2.05
Bharti Airtel Ltd.	1.56
Tata Motors Ltd.	1.55
Tata Consultancy Services Ltd.	1.51
Kotak Mahindra Bank Ltd.	1.43
Sun Pharmaceutical Inds. Ltd. Mahindra & Mahindra Ltd.	1.41
GAIL (India) Ltd.	1.37
Zee Entertainment Enterprises Ltd.	1.09
NTPC Ltd.	1.09
State Bank of India	1.07
	1.03

Figures in percentage (%)

Bajaj Auto Ltd.	0.52
Lakshmi Vilas Bank Ltd.	0.50
Ambuja Cements Ltd.	0.49
Idea Cellular Ltd.	0.48
Asian Paints Ltd.	0.47
Lupin Ltd.	0.39
Aditya Birla Capital Limited	0.12
6% Zee Telefilms 2022	0.07
MMI, Deposits, CBLO & Others	10.00
8.5% Bank Of Baroda 2018	3.46
Aditya Birla Sun Life Mutual Fund	2.77
Fullerton India Credit Co. Ltd. 2018	0.92
Cash & Cash Equivalent	2.85

Platinum Plus 2 Fund

Government Securities	1.38
7.83% Government of India 2018	0.75
5.69% Government of India 2018	0.48
8.24% Government of India 2018	0.15

Corporate Debt	45.40
NABARD 2019	7.26
National Housing Bank 2018	6.93
9.7% Power Finance Corpn. Ltd. 2018	4.86
8.55% Indian Railway Finance Corpn. Ltd. 2019	2.29
7.57% Ultratech Cement Ltd. 2019	2.27
9.35% Power Grid Corpn. Of India Ltd. 2018	1.95
LIC Housing Finance Ltd. 2018	1.70
9.65% Housing Development Finance Corpn. Ltd. 2019	1.23
10.6% Indian Railway Finance Corpn. Ltd. 2018	1.16
9.63% LIC Housing Finance Ltd. 2019	1.16
9.63% Export Import Bank Of India 2018	1.15
8.85% Axis Finance Limited 2019	1.15
8.71% HDB Financial Services Ltd 2018	1.14
8.49% NHPC1td. 2018	1.14
8.8% Power Grid Corpn. Of India Ltd. 2018	1.14
8.5% HDB Financial Services Ltd 2018	1.14
11.25% Power Finance Corpn. Ltd. 2018	1.01
9.15% Larsen & Toubro Ltd. 2019	0.85
NABARD 2019	0.82
9.81% Power Finance Corpn. Ltd. 2018	0.81
9.25% Power Grid Corpn. Of India Ltd. 2020	0.71
9.25% Power Grid Corpn. Of India Ltd. 2018	0.69
9.63% Rural Electrification Corpn. Ltd. 2019	0.44
9% Export Import Bank Of India 2019	0.44
7.93% Power Grid Corpn. Of India Ltd. 2019	0.39
NABARD 2019	0.35
10.85% Rural Electrification Corpn. Ltd. 2018	0.26
10.75% Reliance Industries Ltd. 2018	0.21
9.04% Rural Electrification Corpn. Ltd. 2019	0.12
8.37% NABARD 2020	0.12
8.65% Rural Electrification Corpn. Ltd. 2019	0.11
8.81% HDB Financial Services Ltd 2018	0.11
NABARD 2019	0.10
9.4% Housing Development Finance Corpn. Ltd. 2019	0.07
9.3% Power Grid Corpn. Of India Ltd. 2018	0.06
11% Power Finance Corpn. Ltd. 2018	0.05
10.7% HDFC Bank Ltd. 2018	0.02
Equity	46.16
HDFC Bank Ltd.	3.86

Equity	46.16
HDFC Bank Ltd.	3.86
Reliance Industries Ltd.	3.72
Housing Development Finance Corpn. Ltd.	3.51
ITC Ltd.	3.21
Larsen & Toubro Ltd.	2.59
ICICI Bank Ltd.	2.45
Maruti Suzuki India Ltd.	2.11
Infosys Ltd.	2.09
Bharti Airtel Ltd.	1.59
Tata Motors Ltd.	1.56
Tata Consultancy Services Ltd.	1.52
State Bank of India	1.46
Kotak Mahindra Bank Ltd.	1.45
Sun Pharmaceutical Inds. Ltd.	1.42
Mahindra & Mahindra Ltd.	1.38
GAIL (India) Ltd.	1.37
NTPC Ltd.	1.11

HCL Technologies Ltd.

Hindustan Unilever Ltd.

Yes Bank Ltd.

IndusInd Bank Ltd.

Bajaj Finance Ltd.

Grasim Industries Ltd.

Oil And Natural Gas Corpn. Ltd.

Hindustan Petroleum Corpn. Ltd.

Zee Entertainment Enterprises Ltd.	1.10
HCL Technologies Ltd.	1.08
Hindustan Unilever Ltd.	0.89
Yes Bank Ltd.	0.73
IndusInd Bank Ltd.	0.70
Hindustan Petroleum Corpn. Ltd.	0.67
Lakshmi Vilas Bank Ltd.	0.66
Bajaj Finance Ltd.	0.57
Oil And Natural Gas Corpn. Ltd.	0.55
Bajaj Auto Ltd.	0.54
Idea Cellular Ltd.	0.51
Ambuja Cements Ltd.	0.50
Asian Paints Ltd.	0.49
Lupin Ltd.	0.40
Grasim Industries Ltd.	0.23
6% Zee Telefilms 2022	0.07
Aditya Birla Capital Limited	0.05
MMI, Deposits, CBLO & Others	7.06
8.5% Corporation Bank 2018	3.89
Aditya Birla Sun Life Mutual Fund	0.61
UTI Mutual Fund	0.39
Kotak MF	0.35
	1.82

Platinum Plus 3 Fund 0.63 **Government Securities** 5.64% Government of India 2019 0.25 6.9% Government of India 2019 0.18 7.8% Government of India 2020 0.11 6.05% Government of India 2019 0.09 44.70 Corporate Debt National Housing Bank 2019 443 8.97% LIC Housing Finance Ltd. 2019 2.98 8.65% NTPC Ltd. 2019 2.95 8.2% Small Industries Development Bank Of India 2018 2.93 7.57% Ultratech Cement Ltd. 2019 2.91 NABARD 2019 2.40 9.39% Power Finance Corpn. Ltd. 2019 2.19 9.43% Tata Sons Ltd. 2019 1.99 1.98 8.85% Power Grid Corpn. Of India Ltd. 2019 8.6% Indian Railway Finance Corpn. Ltd. 2019 1.97 8.76% Power Finance Corpn. Ltd. 2019 1.78 9.44% LIC Housing Finance Ltd. 2019 1.70 9.35% Power Grid Corpn. Of India Ltd. 2019 1.60 NABARD 2019 1.13 NABARD 2019 1.09 9.63% Rural Electrification Corpn. Ltd. 2019 1.05 9.81% Power Finance Corpn. Ltd. 2018 0.99 8.19% Indian Railway Finance Corpn. Ltd. 2019 0.98 8.39% Gruh Finance Ltd. 2018 0.98 NABARD 2018 0.96 7.93% Power Grid Corpn. Of India Ltd. 2019 0.64 NABARD 2019 0.61 9.51% LIC Housing Finance Ltd. 2019 0.60 9.3% Power Grid Corpn. Of India Ltd. 2019 0.50 8.64% Power Grid Corpn. Of India Ltd. 2019 0.49 8.68% Aditya Birla Nuvo Ltd. 2020 0.42 9.95% State Bank of India 2026 0.41 8.4% Power Grid Corpn. Of India Ltd. 2019 0.39 9.25% Power Grid Corpn. Of India Ltd. 2019 0.30 9.25% Power Grid Corpn. Of India Ltd. 2018 0.20 9.15% Larsen & Toubro Ltd. 2019 0.20 8.64% Power Grid Corpn. Of India Ltd. 2018 0.20 8.3% NABARD 2018 0.19 9% Export Import Bank Of India 2019 0.18 8.95% LIC Housing Finance Ltd. 2020 0.12 9% Indiabulls Housing Finance Ltd 2019 0.10 9.35% Power Grid Corpn. Of India Ltd. 2018 0.06 9.44% Power Finance Corpn. Ltd. 2021 0 04 9.45% State Bank of India 2026 0.02 11.25% Power Finance Corpn. Ltd. 2018 0.02 9.32% Power Finance Corpn. Ltd. 2019 0.02 45.80 Equity HDFC Bank Ltd. 3.75 Reliance Industries Ltd. 3.65 Housing Development Finance Corpn. Ltd. 3.52

Larsen & Toubro Ltd. 2.53 ICICI Bank Ltd. 2.41 Maruti Suzuki India Ltd. 2.04 Ihorsys Ltd. 2.04 Bharti Airtel Ltd. 1.55 Tata Motors Ltd. 1.52 Tata Consultancy Services Ltd. 1.49 State Bank of India 1.43 Kotak Mahindra Bank Ltd. 1.40 Sun Pharmaceutical Inds. Ltd. 1.39 Mahindra & Mahindra Ltd. 1.35 GAIL (India) Ltd. 1.34 NTPC Ltd. 1.10 HCL Technologies Ltd. 0.99 Industan Unilever Ltd. 0.92 Hindustan Unilever Ltd. 0.65 Bajaj Finance Ltd. 0.65 Bajaj Finance Ltd. 0.56 Oil And Natural Gas Corpn. Ltd. 0.54 Bajaj Auto Ltd. 0.51 Marbuja Cereents Ltd. 0.47 Lupin Ltd. 0.47 Mupi Deposits, CBLO & Others 8.88 9% Corporation Bank 2019 1.94 Kotak MF 1.52 Tata Mutual Fund 1.52 <th>ITC Ltd.</th> <th>3.14</th>	ITC Ltd.	3.14
Maruti Suzuki India Ltd. 2.04 Infosys Ltd. 2.04 Bharti Airtel Ltd. 1.55 Tata Motors Ltd. 1.52 Tata Consultancy Services Ltd. 1.49 State Bank of India 1.43 Kotak Mahindra Bank Ltd. 1.39 Mahindra & Mahindra Ltd. 1.39 Mahindra & Mahindra Ltd. 1.35 GAL (India) Ltd. 1.34 NTPC Ltd. 1.09 Zee Entertainment Enterprises Ltd. 1.08 Yes Bank Ltd. 0.99 Industan Bank Ltd. 0.92 Hindustan Unilever Ltd. 0.65 Bajaj Finance Ltd. 0.65 Bajaj Auto Ltd. 0.56 Oil And Natural Gas Corpn. Ltd. 0.51 Ambuja Cements Ltd. 0.47 Lupin Ltd. 0.47 Lupin Ltd. 0.47 Muty Birla Sank 2019 1.94 Kotak MF 1.52 Tata Mutual Fund 1.52 Tata Mutual Fund 1.52 Tata Mutual Fund 1.52 Tata M	Larsen & Toubro Ltd.	
Infosys Ltd. 2.04 Bharti Airtel Ltd. 1.55 Tata Motors Ltd. 1.52 Tata Consultancy Services Ltd. 1.49 State Bank of India 1.43 Kotak Mahindra Bank Ltd. 1.40 Sun Pharmaceutical Inds. Ltd. 1.39 Mahindra & Mahindra Ltd. 1.35 GAL (India) Ltd. 1.34 NTPC Ltd. 1.09 PC rechnologies Ltd. 1.09 Zee Entertainment Enterprises Ltd. 0.99 Industan Bank Ltd. 0.92 Hindustan Unilever Ltd. 0.90 Hindustan Petroleum Corpn. Ltd. 0.65 Lakshmi Vilas Bank Ltd. 0.55 Dajaj Finance Ltd. 0.56 Oil And Natural Gas Corpn. Ltd. 0.51 Armbuja Cements Ltd. 0.44 Grasim Industries Ltd. 0.47 Lupin Ltd. 0.41 Grasim Industries Ltd. 0.22 6% Zee Telefilms 2022 0.13 Aditya Birla Capital Limited 0.05 MMI, Deposits, CBLO & Others 8.88 9%	ICICI Bank Ltd.	2.41
Infosys Ltd. 2.04 Bharti Airtel Ltd. 1.55 Tata Motors Ltd. 1.52 Tata Consultancy Services Ltd. 1.43 State Bank of India 1.43 Kotak Mahindra Bank Ltd. 1.43 State Bank of India 1.43 Kotak Mahindra Bank Ltd. 1.39 Mahindra & Mahindra Ltd. 1.35 GAL (India) Ltd. 1.34 NTPC Ltd. 1.09 HCL Technologies Ltd. 1.09 Zee Entertainment Enterprises Ltd. 0.99 Industan Unilever Ltd. 0.92 Hindustan Unilever Ltd. 0.65 Lakshmi Vilas Bank Ltd. 0.65 Baja Finance Ltd. 0.56 Oil And Natural Gas Corpn. Ltd. 0.51 Armbuja Cements Ltd. 0.44 Grasim Industries Ltd. 0.47 Lupin Ltd. 0.47 Lupin Ltd. 0.52 MMI, Deposits, CBLO & Others 8.88 9% Corporation Bank 2019 1.94 Kotak MF 1.52 Tata Mutual Fund 1.52 </td <td>Maruti Suzuki India Ltd.</td> <td>2.04</td>	Maruti Suzuki India Ltd.	2.04
Bharti Airtel Ltd. 1.55 Tata Motors Ltd. 1.52 Tata Consultancy Services Ltd. 1.49 State Bank of India 1.43 Kotak Mahindra Bank Ltd. 1.40 Sun Pharmaceutical Inds. Ltd. 1.39 Mahindra & Mahindra Ltd. 1.35 GAIL (India) Ltd. 1.34 NTPC Ltd. 1.09 HCL Technologies Ltd. 1.09 Zee Entertainment Enterprises Ltd. 0.99 IndusInd Bank Ltd. 0.91 IndusInd Bank Ltd. 0.92 Hindustan Unilever Ltd. 0.90 Hindustan Petroleum Corpn. Ltd. 0.65 Lakshmi Vilas Bank Ltd. 0.55 Bajaj Finance Ltd. 0.54 Bajaj Auto Ltd. 0.53 Idea Cellular Ltd. 0.47 Lupin Ltd. 0.41 Grasim Industries Ltd. 0.42 6% Zee Telefilms 2022 0.13 Aditya Birla Capital Limited 0.05 MMI, Deposits, CBLO & Others 8.88 9% Corporation Bank 2019 1.94 Kotak MF </td <td>Infosys td.</td> <td></td>	Infosys td.	
Tata Motors Ltd. 1.52 Tata Consultancy Services Ltd. 1.49 State Bank of India 1.43 Kotak Mahindra Bank Ltd. 1.40 Sun Pharmaceutical Inds. Ltd. 1.35 GAL (India) Ltd. 1.35 GAL (India) Ltd. 1.35 GAL (India) Ltd. 1.34 NTPC Ltd. 1.10 HCL Technologies Ltd. 1.09 Zee Entertainment Enterprises Ltd. 0.99 IndusInd Bank Ltd. 0.99 IndusInd Bank Ltd. 0.99 Hindustan Vinilever Ltd. 0.90 Hindustan Petroleum Corpn. Ltd. 0.65 Lakshmi Vilas Bank Ltd. 0.55 Dil And Natural Gas Corpn. Ltd. 0.54 Bajaj Finance Ltd. 0.51 Armbuja Cements Ltd. 0.41 Grasim Industries Ltd. 0.42 Giw Zee Telefilms 2022 0.13 Aditya Birla Capital Limited 0.055 MMI Deposits, CBLO & Others 8.88 9% Corporation Bank 2019 1.94 Kotak MF 1.52 Tata Mutual Fund 0.52 Orfloa Ltd. 2018		1.55
Tata Consultancy Services Ltd.1.49State Bank of India1.43Kotak Mahindra Bank Ltd.1.40Sun Pharmaceutical Inds. Ltd.1.39Mahindra & Mahindra Ltd.1.35GAIL (India) Ltd.1.34NTPC Ltd.1.10HCL Technologies Ltd.1.09Zee Entertainment Enterprises Ltd.1.08Yes Bank Ltd.0.99Industan Unilever Ltd.0.65Lakshmi Vilas Bank Ltd.0.65Lakshmi Vilas Bank Ltd.0.56Dij Antural Gas Corpn. Ltd.0.54Bajaj Finance Ltd.0.51Armbuja Cements Ltd.0.441Grasim Industries Ltd.0.47Lupin Ltd.0.421Grasim Industries Ltd.0.22Midustan Petroleum Corpn. Ltd.0.54Bajaj Auto Ltd.0.51Armbuja Cements Ltd.0.47Lupin Ltd.0.411Grasim Industries Ltd.0.22G% Zee Telefilms 20220.13Aditya Birla Capital Limited0.05MMI, Deposits, CBLO & Others8.889% Corporation Bank 20191.94Kotak MF1.52Tata Mutual Fund0.69Clearing Corporation Of India Ltd. 20180.299.75% State Bank Of Bikaner And Jajpur 20190.199.75% State Bank Of Bikaner And Jajpur 20190.199.75% State Bank Of Bikaner And Jajpur 20190.019.75% State Bank Of Bikaner And Jajpur 20190.01		
State Bank of India 1.43 Kotak Mahindra Bank Ltd. 1.40 Sun Pharmaceutical Inds. Ltd. 1.39 Mahindra & Mahindra Ltd. 1.35 GAIL (India) Ltd. 1.34 NTPC Ltd. 1.10 HCL Technologies Ltd. 1.09 Zee Entertainment Enterprises Ltd. 1.08 Yes Bank Ltd. 0.99 Industan Unilever Ltd. 0.60 Hindustan Petroleum Corpn. Ltd. 0.65 Bajaj Finance Ltd. 0.55 Bajaj Finance Ltd. 0.51 Jida Cellular Ltd. 0.53 Idea Cellular Ltd. 0.44 Asian Paints Ltd. 0.47 Lupin Ltd. 0.47 Lupin Ltd. 0.47 Mult, Deposits, CBLO & Others 8.88 9% Corporation Bank 2019 1.94 Kotak MF 1.52 Tata Mutual Fund 1.52 Tata Mutual Fund 0.69 Clearing Corporation Of India Ltd. 2018 0.29 9.75% State Bank Of Bikaner And Jajpur 2019 0.19 9.75% State Bank Of B	Tata Consultancy Services Ltd.	
Sun Pharmaceutical Inds. Ltd. 1.39 Mahindra & Mahindra Ltd. 1.35 GAIL (India) Ltd. 1.34 NTPC Ltd. 1.09 Yes Bank Ltd. 1.09 Zee Entertainment Enterprises Ltd. 0.99 IndusInd Bank Ltd. 0.91 IndusInd Bank Ltd. 0.92 Hindustan Unilever Ltd. 0.90 Hindustan Unilever Ltd. 0.65 Lakshmi Vilas Bank Ltd. 0.65 Bajaj Finance Ltd. 0.56 Oil And Natural Gas Corpn. Ltd. 0.51 Arbian Paints Ltd. 0.53 Idea Cellular Ltd. 0.47 Lupin Ltd. 0.41 Grasim Industries Ltd. 0.42 6% Zee Telefilms 2022 0.13 Aditya Birla Capital Limited 0.05 MMI, Deposits, CBLO & Others 8.88 9% Corporation Bank 2019 1.94 Kotak MF 1.57 UTI Mutual Fund 1.52 Tata Mutual Fund 0.69 Clearing Corporation Of India Ltd. 2018 0.29 9.75% State Bank Of B	,	
Mahindra & Mahindra Ltd. 1.35 GAIL (India) Ltd. 1.34 NTPC Ltd. 1.10 HCL Technologies Ltd. 1.09 Zee Entertainment Enterprises Ltd. 1.08 Yes Bank Ltd. 0.99 IndusInd Bank Ltd. 0.92 Hindustan Unilever Ltd. 0.92 Hindustan Unilever Ltd. 0.92 Hindustan Unilever Ltd. 0.65 Lakshmi Vilas Bank Ltd. 0.65 Bajaj Finance Ltd. 0.56 Oil And Natural Gas Corpn. Ltd. 0.54 Mabing Auto Ltd. 0.53 Idea Cellular Ltd. 0.51 Armbuja Cements Ltd. 0.41 Grasm Industries Ltd. 0.42 Mity Birla Sapital Limited 0.05 MMI. Deposits, CBLO & Others 8.88 9% Corporation Bank 2019 1.94 Kotak MF 1.57 UTI Mutual Fund 1.52 Tata Mutual Fund 0.69 Clearing Corporation Of India Ltd. 2018 0.29 9.75% State Bank Of Bikaner And Jajpur 2019 0.19 <	Kotak Mahindra Bank Ltd.	1.40
Mahindra & Mahindra Ltd. 1.35 GAIL (India) Ltd. 1.34 NTPC Ltd. 1.10 HCL Technologies Ltd. 1.09 Zee Entertainment Enterprises Ltd. 1.08 Yes Bank Ltd. 0.99 IndusInd Bank Ltd. 0.92 Hindustan Unilever Ltd. 0.92 Hindustan Unilever Ltd. 0.65 Lakshmi Vilas Bank Ltd. 0.65 Bajaj Finance Ltd. 0.56 Oil And Natural Gas Corpn. Ltd. 0.56 Oil And Natural Gas Corpn. Ltd. 0.51 Ambuja Cements Ltd. 0.53 Idea Cellular Ltd. 0.41 Grasm Industries Ltd. 0.42 Mity Birla Capital Limited 0.05 MMI, Deposits, CBLO & Others 8.88 9% Corporation Bank 2019 1.94 Kotak MF 1.57 UTI Mutual Fund 1.52 Tata Mutual Fund 0.69 Clearing Corporation Of India Ltd. 2018 0.29 9.75% State Bank Of Bikaner And Jajpur 2019 0.19 9.75% State Bank Of Bikaner And Jajpur 2019 0.19	Sun Pharmaceutical Inds. Ltd.	1.39
NTPC Ltd. 1.10 HCL Technologies Ltd. 1.09 Zee Entertainment Enterprises Ltd. 1.08 Yes Bank Ltd. 0.99 IndusInd Bank Ltd. 0.92 Hindustan Unilever Ltd. 0.90 Hindustan Petroleum Corpn. Ltd. 0.65 Bajaj Finance Ltd. 0.56 Dil And Natural Gas Corpn. Ltd. 0.54 Bajaj Auto Ltd. 0.53 Idea Cellular Ltd. 0.51 Armbuja Cements Ltd. 0.47 Lupin Ltd. 0.41 Grasim Industries Ltd. 0.22 6% Zee Telefilms 2022 0.13 Aditya Birla Capital Limited 0.055 MMI, Deposits, CBLO & Others 8.88 9% Corporation Bank 2019 1.94 Kotak MF 1.57 UTI Mutual Fund 1.52 Tata Mutual Fund 0.69 Clearing Corporation Of India Ltd. 2018 0.29 9.75% State Bank Of Bikaner And Jajpur 2019 0.19 9.75% State Bank Of Bikaner And Jajpur 2019 0.19 9.75% State Bank Of Bikaner And Jajpur 2019 <	Mahindra & Mahindra Ltd.	
NTPC Ltd. 1.10 HCL Technologies Ltd. 1.09 Zee Entertainment Enterprises Ltd. 1.08 Yes Bank Ltd. 0.99 IndusInd Bank Ltd. 0.92 Hindustan Unilever Ltd. 0.90 Hindustan Petroleum Corpn. Ltd. 0.65 Lakshmi Vilas Bank Ltd. 0.65 Bajaj Finance Ltd. 0.56 Dil And Natural Gas Corpn. Ltd. 0.54 Bajaj Auto Ltd. 0.53 Idea Cellular Ltd. 0.51 Armbuja Cements Ltd. 0.44 Orasim Industries Ltd. 0.47 Lupin Ltd. 0.22 6% Zee Telefilms 2022 0.13 Aditya Birla Capital Limited 0.05 MMI, Deposits, CBLO & Others 8.88 9% Corporation Bank 2019 1.94 Kotak MF 1.52 Tata Mutual Fund 1.52 Tata Mutual Fund 0.69 Clearing Corporation Of India Ltd. 2018 0.29 9.75% State Bank Of Bikaner And Jajpur 2019 0.19 9.75% State Bank Of Bikaner And Jajpur 2019 0.19 <td>GAIL (India) Ltd.</td> <td>1.34</td>	GAIL (India) Ltd.	1.34
Zee Entertainment Enterprises Ltd. 1.08 Yes Bank Ltd. 0.99 Induslnd Bank Ltd. 0.92 Hindustan Unilever Ltd. 0.90 Hindustan Petroleum Corpn. Ltd. 0.65 Bajaj Finance Ltd. 0.56 Oil And Natural Gas Corpn. Ltd. 0.54 Bajaj Finance Ltd. 0.51 Ambuja Cements Ltd. 0.53 Idea Cellular Ltd. 0.48 Asian Paints Ltd. 0.47 Lupin Ltd. 0.41 Grasim Industries Ltd. 0.42 6% Zee Telefilms 2022 0.13 Aditya Birla Capital Limited 0.05 MMI, Deposits, CBLO & Others 8.88 9% Corporation Bank 2019 1.94 Kotak MF 1.52 Tata Mutual Fund 1.52 Tata Mutual Fund 0.69 Clearing Corporation Of India Ltd. 2018 0.29 9.75% State Bank Of Bikaner And Jajpur 2019 0.19 9.75% State Bank Of Bikaner And Jajpur 2019 0.19 9.75% State Bank Of Bikaner And Jajpur 2019 0.01 9.75% State Bank Of Bikane		1.10
Zee Entertainment Enterprises Ltd. 1.08 Yes Bank Ltd. 0.99 Induslnd Bank Ltd. 0.92 Hindustan Unilever Ltd. 0.90 Hindustan Petroleum Corpn. Ltd. 0.65 Bajaj Finance Ltd. 0.56 Oil And Natural Gas Corpn. Ltd. 0.54 Bajaj Finance Ltd. 0.51 Ambuja Cements Ltd. 0.53 Idea Cellular Ltd. 0.48 Asian Paints Ltd. 0.47 Lupin Ltd. 0.41 Grasim Industries Ltd. 0.42 6% Zee Telefilms 2022 0.13 Aditya Birla Capital Limited 0.05 MMI, Deposits, CBLO & Others 8.88 9% Corporation Bank 2019 1.94 Kotak MF 1.52 Tata Mutual Fund 1.52 Tata Mutual Fund 0.69 Clearing Corporation Of India Ltd. 2018 0.29 9.75% State Bank Of Bikaner And Jajpur 2019 0.19 9.75% State Bank Of Bikaner And Jajpur 2019 0.19 9.75% State Bank Of Bikaner And Jajpur 2019 0.01 9.75% State Bank Of Bikane	HCL Technologies Ltd.	1.09
Yes Bank Ltd. 0.99 IndusInd Bank Ltd. 0.92 Hindustan Unilever Ltd. 0.90 Hindustan Petroleum Corpn. Ltd. 0.65 Bajai Finance Ltd. 0.56 Bajai Finance Ltd. 0.56 Oil And Natural Gas Corpn. Ltd. 0.51 Adapta Ltd. 0.53 Idea Cellular Ltd. 0.51 Ambuja Cements Ltd. 0.47 Lupin Ltd. 0.47 Lupin Ltd. 0.22 6% Zee Telefilms 2022 0.13 Aditya Birla Capital Limited 0.05 MMI, Deposits, CBLO & Others 8.88 9% Corporation Bank 2019 1.94 Kotak MF 1.52 Tata Mutual Fund 1.52 Tata Mutual Fund 0.69 Clearing Corporation Of India Ltd. 2018 0.29 9.75% State Bank Of Bikaner And Jajpur 2019 0.19 9.75% State Bank Of Bikaner And Jajpur 2019 0.19 9.75% State Bank Of Bikaner And Jajpur 2019 0.03 9.75% State Bank Of Bikaner And Jajpur 2019 0.19 9.75% State Bank Of Bikaner And Jaj	0	
IndusInd Bank Ltd. 0.92 Hindustan Unilever Ltd. 0.90 Hindustan Petroleum Corpn. Ltd. 0.65 Lakshmi Vilas Bank Ltd. 0.65 Bajaj Finance Ltd. 0.56 Oil And Natural Gas Corpn. Ltd. 0.54 Bajaj Auto Ltd. 0.53 Idea Cellular Ltd. 0.51 Ambuja Cements Ltd. 0.48 Asian Paints Ltd. 0.47 Lupin Ltd. 0.41 Grasim Industries Ltd. 0.42 6% Zee Telefilms 2022 0.13 Aditya Birla Capital Limited 0.05 MMI, Deposits, CBLO & Others 8.88 9% Corporation Bank 2019 1.94 Kotak MF 1.57 UTI Mutual Fund 1.52 Tata Mutual Fund 0.69 Clearing Corporation Of India Ltd. 2018 0.29 9.75% State Bank Of Bikaner And Jajpur 2019 0.19 9.75% State Bank Of Bikaner And Jajpur 2019 0.19 9.75% State Bank Of Bikaner And Jajpur 2019 0.19 9.75% State Bank Of Bikaner And Jajpur 2019 0.19 9.75% State		0.99
Hindustan Unilever Ltd. 0.90 Hindustan Petroleum Corpn. Ltd. 0.65 Lakshmi Vilas Bank Ltd. 0.65 Bajaj Finance Ltd. 0.56 Oil And Natural Gas Corpn. Ltd. 0.56 Bajaj Auto Ltd. 0.53 Idea Cellular Ltd. 0.51 Ambuja Cements Ltd. 0.48 Asian Paints Ltd. 0.41 Grasim Industries Ltd. 0.42 Grasim Industries Ltd. 0.22 6% Zee Telefilms 2022 0.13 Aditya Birla Capital Limited 0.05 MMI, Deposits, CBLO & Others 8.88 9% Corporation Bank 2019 1.94 Kotak MF 1.57 UTI Mutual Fund 1.52 Tata Mutual Fund 0.69 Clearing Corporation Of India Ltd. 2018 0.29 9.75% State Bank Of Bikaner And Jajpur 2019 0.19 9.75% State Bank Of Bikaner And Jajpur 2019 0.19 9.75% State Bank Of Bikaner And Jajpur 2019 0.19 9.75% State Bank Of Bikaner And Jajpur 2019 0.19 9.75% State Bank Of Bikaner And Jajpur 2019 0.19 <		
Hindustan Petroleum Corpn. Ltd. 0.65 Lakshmi Vilas Bank Ltd. 0.65 Bajaj Finance Ltd. 0.56 Dil And Natural Gas Corpn. Ltd. 0.54 Bajaj Auto Ltd. 0.51 Jada Callular Ltd. 0.51 Arnbuja Cements Ltd. 0.48 Asian Paints Ltd. 0.41 Grasim Industries Ltd. 0.42 G% Zee Telefilms 2022 0.13 Aditya Birla Capital Limited 0.05 MMI, Deposits, CBLO & Others 8.88 9% Corporation Bank 2019 1.94 Kotak MF 1.57 UTI Mutual Fund 1.52 Tata Mutual Fund 0.69 Clearing Corporation Of India Ltd. 2018 0.29 9.75% State Bank Of Bikaner And Jajpur 2019 0.19 9.75% State Bank Of Bikaner And Jajpur 2019 0.19 9.75% State Bank Of Bikaner And Jajpur 2019 0.19 9.75% State Bank Of Bikaner And Jajpur 2019 0.19 9.75% State Bank Of Bikaner And Jajpur 2019 0.19 9.75% State Bank Of Bikaner And Jajpur 2019 0.19 9.75% State Bank Of Bikaner And Ja	Hindustan Unilever I td.	
Lakshmi Vilas Bank Ltd. 0.65 Bajaj Finance Ltd. 0.56 Oil And Natural Gas Corpn. Ltd. 0.54 Bajaj Auto Ltd. 0.53 Idea Cellular Ltd. 0.51 Ambuja Cements Ltd. 0.48 Asian Paints Ltd. 0.47 Lupin Ltd. 0.41 Grasim Industries Ltd. 0.22 6% Zee Telefilms 2022 0.13 Aditya Birla Capital Limited 0.05 MMI, Deposits, CBLO & Others 8.88 9% Corporation Bank 2019 1.94 Kotak MF 1.57 UTI Mutual Fund 1.52 Tata Mutual Fund 0.69 Clearing Corporation Of India Ltd. 2018 0.29 9.75% State Bank Of Bikaner And Jajpur 2019 0.19 9.75% State Bank Of Bikaner And Jajpur 2019 0.19 9.75% State Bank Of Bikaner And Jajpur 2019 0.19 9.75% State Bank Of Bikaner And Jajpur 2019 0.19 9.75% State Bank Of Bikaner And Jajpur 2019 0.19 9.75% State Bank Of Bikaner And Jajpur 2019 0.19 9.75% State Bank Of Bikaner And Jajpur 2019		
Bajaj Finance Ltd. 0.56 Oil And Natural Gas Corpn. Ltd. 0.54 Bajaj Auto Ltd. 0.53 Idea Cellular Ltd. 0.53 Ambuja Cements Ltd. 0.48 Asian Paints Ltd. 0.47 Lupin Ltd. 0.47 Grasim Industries Ltd. 0.42 6% Zee Telefilms 2022 0.13 Aditya Birla Capital Limited 0.05 MMI, Deposits, CBLO & Others 8.88 9% Corporation Bank 2019 1.94 Kotak MF 1.52 Tata Mutual Fund 1.52 Tata Mutual Fund 0.69 Clearing Corporation 0f India Ltd. 2018 0.29 9.75% State Bank 0f Bikaner And Jajpur 2019 0.19 9.75% State Bank 0f Bikaner And Jajpur 2019 0.19 9.75% State Bank 0f Bikaner And Jajpur 2019 0.19 9.75% State Bank 0f Bikaner And Jajpur 2019 0.19 9.75% State Bank 0f Bikaner And Jajpur 2019 0.19 9.75% State Bank 0f Bikaner And Jajpur 2019 0.19 9.75% State Bank 0f Bikaner And Jajpur 2019 0.19 9.75% State Bank 0f Bikaner And Jaj		
0ii And Natural Gas Corpn. Ltd. 0.54 Bajaj Auto Ltd. 0.53 Idea Cellular Ltd. 0.51 Ambuja Cements Ltd. 0.48 Asian Paints Ltd. 0.47 Lupin Ltd. 0.41 Grasim Industries Ltd. 0.42 6% Zee Telefilms 2022 0.13 Aditya Birla Capital Limited 0.05 MMI, Deposits, CBLO & Others 8.88 9% Corporation Bank 2019 1.94 Kotak MF 1.57 Tata Mutual Fund 1.52 Tata Mutual Fund 0.69 Clearing Corporation Of India Ltd. 2018 0.29 9.75% State Bank Of Bikaner And Jajpur 2019 0.19 9.75% State Bank Of Bikaner And Jajpur 2019 0.19 9.75% State Bank Of Bikaner And Jajpur 2019 0.19 9.75% State Bank Of Bikaner And Jajpur 2019 0.19 9.75% State Bank Of Bikaner And Jajpur 2019 0.19 9.75% State Bank Of Bikaner And Jajpur 2019 0.19 9.75% State Bank Of Bikaner And Jajpur 2019 0.19 9.75% State Bank Of Bikaner And Jajpur 2019 0.19 9.75% Stat	Baiai Finance Ltd.	0.56
Bajaj Auto Ltd. 0.53 Idea Cellular Ltd. 0.51 Ambuja Cements Ltd. 0.48 Asian Paints Ltd. 0.47 Lupin Ltd. 0.41 Grasim Industries Ltd. 0.22 6% Zee Telefilms 2022 0.13 Aditya Birla Capital Limited 0.05 MMI, Deposits, CBL0 & Others 8.88 9% Corporation Bank 2019 1.94 Kotak MF 1.57 UTI Mutual Fund 1.52 Tata Mutual Fund 0.69 Clearing Corporation Of India Ltd. 2018 0.29 9.75% State Bank Of Bikaner And Jaipur 2019 0.19 9.75% State Bank Of Bikaner And Jaipur 2019 0.19 9.75% State Bank Of Bikaner And Jaipur 2019 0.19 9.75% State Bank Of Bikaner And Jaipur 2019 0.19 9.75% State Bank Of Bikaner And Jaipur 2019 0.19 9.75% State Bank Of Bikaner And Jaipur 2019 0.19 9.75% State Bank Of Bikaner And Jaipur 2019 0.19 9.75% State Bank Of Bikaner And Jaipur 2019 0.19 9.75% State Bank Of Bikaner And Jaipur 2019 0.19 <td< td=""><td></td><td></td></td<>		
Ambuja Cements Ltd. 0.48 Asian Paints Ltd. 0.47 Lupin Ltd. 0.41 Grasim Industries Ltd. 0.22 6% Zee Telefilms 2022 0.13 Aditya Birla Capital Limited 0.05 MMI, Deposits, CBLO & Others 8.88 9% Corporation Bank 2019 1.94 Kotak MF 1.57 UTI Mutual Fund 1.52 Tata Mutual Fund 0.69 Clearing Corporation Of India Ltd. 2018 0.29 9.75% State Bank Of Bikaner And Jajpur 2019 0.19 9.75% State Bank Of Bikaner And Jajpur 2019 0.19 9.75% State Bank Of Bikaner And Jajpur 2019 0.19 9.75% State Bank Of Bikaner And Jajpur 2019 0.19 9.75% State Bank Of Bikaner And Jajpur 2019 0.19 9.75% State Bank Of Bikaner And Jajpur 2019 0.19	•	0.53
Asian Paints Ltd. 0.47 Lupin Ltd. 0.41 Grasim Industries Ltd. 0.22 6% Zee Telefilms 2022 0.13 Aditya Birla Capital Limited 0.05 MMI, Deposits, CBLO & Others 8.88 9% Corporation Bank 2019 1.94 Kotak MF 1.57 UTI Mutual Fund 1.52 Tata Mutual Fund 0.69 Clearing Corporation 0f India Ltd. 2018 0.29 9.75% State Bank 0f Bikaner And Jajpur 2019 0.19 9.75% State Bank 0f Bikaner And Jajpur 2019 0.19 9.75% State Bank 0f Bikaner And Jajpur 2019 0.19 9.75% State Bank 0f Bikaner And Jajpur 2019 0.19 9.75% State Bank 0f Bikaner And Jajpur 2019 0.19 9.75% State Bank 0f Bikaner And Jajpur 2019 0.19 9.75% State Bank 0f Bikaner And Jajpur 2019 0.19 9.75% State Bank 0f Bikaner And Jajpur 2019 0.19 9.75% State Bank 0f Bikaner And Jajpur 2019 0.01	Idea Cellular Ltd.	0.51
Lupin Ltd. 0.41 Grasim Industries Ltd. 0.22 6% Zee Telefilms 2022 0.13 Aditya Birla Capital Limited 0.05 MMI, Deposits, CBL0 & Others 8.88 9% Corporation Bank 2019 1.94 Kotak MF 1.57 UTI Mutual Fund 1.52 Tata Mutual Fund 0.69 Clearing Corporation Of India Ltd. 2018 0.29 9.75% State Bank 0f Bikaner And Jajpur 2019 0.19 9.75% State Bank 0f Bikaner And Jajpur 2019 0.19 9.75% State Bank 0f Bikaner And Jajpur 2019 0.19 9.75% State Bank 0f Bikaner And Jajpur 2019 0.19 9.75% State Bank 0f Bikaner And Jajpur 2019 0.19 9.75% State Bank 0f Bikaner And Jajpur 2019 0.19 9.75% State Bank 0f Bikaner And Jajpur 2019 0.01	Ambuja Cements Ltd.	0.48
Grasim Industries Ltd. 0.22 6% Zee Telefilms 2022 0.13 Aditya Birla Capital Limited 0.05 MMI, Deposits, CBL0 & Others 8.88 9% Corporation Bank 2019 1.94 Kotak MF 1.57 UTI Mutual Fund 1.52 Tata Mutual Fund 0.69 Clearing Corporation Of India Ltd. 2018 0.29 9.75% State Bank Of Bikaner And Jaipur 2019 0.19 9.75% State Bank Of Bikaner And Jaipur 2019 0.19 9.75% State Bank Of Bikaner And Jaipur 2019 0.19 9.75% State Bank Of Bikaner And Jaipur 2019 0.19 9.75% State Bank Of Bikaner And Jaipur 2019 0.19 Aditya Birla Sun Life Mutual Fund 0.03 9.75% State Bank Of Bikaner And Jaipur 2019 0.01	Asian Paints Ltd.	0.47
6% Zee Telefilms 2022 0.13 Aditya Birla Capital Limited 0.05 MMI, Deposits, CBL0 & Others 8.88 9% Corporation Bank 2019 1.94 Kotak MF 1.57 UTI Mutual Fund 1.52 Tata Mutual Fund 0.69 Clearing Corporation Of India Ltd. 2018 0.29 9.75% State Bank Of Bikaner And Jaipur 2019 0.19 9.75% State Bank Of Bikaner And Jaipur 2019 0.19 Aditya Birla Sun Life Mutual Fund 0.03 9.75% State Bank Of Bikaner And Jaipur 2019 0.19	Lupin Ltd.	0.41
Aditya Birla Capital Limited 0.05 MMI, Deposits, CBL0 & Others 8.88 9% Corporation Bank 2019 1.94 Kotak MF 1.57 UTI Mutual Fund 1.52 Tata Mutual Fund 0.69 Clearing Corporation Of India Ltd. 2018 0.29 9.75% State Bank Of Bikaner And Jaipur 2019 0.19 9.75% State Bank Of Bikaner And Jaipur 2019 0.19 9.75% State Bank Of Bikaner And Jaipur 2019 0.19 9.75% State Bank Of Bikaner And Jaipur 2019 0.19 9.75% State Bank Of Bikaner And Jaipur 2019 0.19 9.75% State Bank Of Bikaner And Jaipur 2019 0.19 9.75% State Bank Of Bikaner And Jaipur 2019 0.01	Grasim Industries Ltd.	0.22
MMI, Deposits, CBLO & Others 8.88 9% Corporation Bank 2019 1.94 Kotak MF 1.57 UTI Mutual Fund 1.52 Tata Mutual Fund 0.69 Clearing Corporation Of India Ltd. 2018 0.29 9.75% State Bank Of Bikaner And Jaipur 2019 0.19 9.75% State Bank Of Bikaner And Jaipur 2019 0.19 9.75% State Bank Of Bikaner And Jaipur 2019 0.19 9.75% State Bank Of Bikaner And Jaipur 2019 0.19 9.75% State Bank Of Bikaner And Jaipur 2019 0.19 9.75% State Bank Of Bikaner And Jaipur 2019 0.19 9.75% State Bank Of Bikaner And Jaipur 2019 0.01	6% Zee Telefilms 2022	0.13
9% Corporation Bank 2019 1.94 Kotak MF 1.57 UTI Mutual Fund 1.52 Tata Mutual Fund 0.69 Clearing Corporation Of India Ltd. 2018 0.29 9.75% State Bank Of Bikaner And Jaipur 2019 0.19 9.75% State Bank Of Bikaner And Jaipur 2019 0.19 9.75% State Bank Of Bikaner And Jaipur 2019 0.19 Aditya Birla Sun Life Mutual Fund 0.03 9.75% State Bank Of Bikaner And Jaipur 2019 0.01	Aditya Birla Capital Limited	0.05
9% Corporation Bank 2019 1.94 Kotak MF 1.57 UTI Mutual Fund 1.52 Tata Mutual Fund 0.69 Clearing Corporation Of India Ltd. 2018 0.29 9.75% State Bank Of Bikaner And Jaipur 2019 0.19 9.75% State Bank Of Bikaner And Jaipur 2019 0.19 9.75% State Bank Of Bikaner And Jaipur 2019 0.19 Aditya Birla Sun Life Mutual Fund 0.03 9.75% State Bank Of Bikaner And Jaipur 2019 0.01	MMI. Deposits. CBLO & Others	8.88
Kotak MF 1.57 UTI Mutual Fund 1.52 Tata Mutual Fund 0.69 Clearing Corporation Of India Ltd. 2018 0.29 9.75% State Bank Of Bikaner And Jaipur 2019 0.19 9.75% State Bank Of Bikaner And Jaipur 2019 0.19 9.75% State Bank Of Bikaner And Jaipur 2019 0.19 Aditya Birla Sun Life Mutual Fund 0.03 9.75% State Bank Of Bikaner And Jaipur 2019 0.01		
UTI Mutual Fund 1.52 Tata Mutual Fund 0.69 Clearing Corporation Of India Ltd. 2018 0.29 9.75% State Bank Of Bikaner And Jaipur 2019 0.19 9.75% State Bank Of Bikaner And Jaipur 2019 0.19 9.75% State Bank Of Bikaner And Jaipur 2019 0.19 9.75% State Bank Of Bikaner And Jaipur 2019 0.19 9.75% State Bank Of Bikaner And Jaipur 2019 0.19 9.75% State Bank Of Bikaner And Jaipur 2019 0.03 9.75% State Bank Of Bikaner And Jaipur 2019 0.01		
Tata Mutual Fund 0.69 Clearing Corporation Of India Ltd. 2018 0.29 9.75% State Bank Of Bikaner And Jaipur 2019 0.19 9.75% State Bank Of Bikaner And Jaipur 2019 0.19 9.75% State Bank Of Bikaner And Jaipur 2019 0.19 9.75% State Bank Of Bikaner And Jaipur 2019 0.19 9.75% State Bank Of Bikaner And Jaipur 2019 0.19 9.75% State Bank Of Bikaner And Jaipur 2019 0.03 9.75% State Bank Of Bikaner And Jaipur 2019 0.01		
Clearing Corporation Of India Ltd. 2018 0.29 9.75% State Bank Of Bikaner And Jaipur 2019 0.19 9.75% State Bank Of Bikaner And Jaipur 2019 0.19 9.75% State Bank Of Bikaner And Jaipur 2019 0.19 9.75% State Bank Of Bikaner And Jaipur 2019 0.19 9.75% State Bank Of Bikaner And Jaipur 2019 0.19 Aditya Birla Sun Life Mutual Fund 0.03 9.75% State Bank Of Bikaner And Jaipur 2019 0.01		
9.75% State Bank Of Bikaner And Jaipur 2019 0.19 9.75% State Bank Of Bikaner And Jaipur 2019 0.19 9.75% State Bank Of Bikaner And Jaipur 2019 0.19 9.75% State Bank Of Bikaner And Jaipur 2019 0.19 9.75% State Bank Of Bikaner And Jaipur 2019 0.19 Aditya Birla Sun Life Mutual Fund 0.03 9.75% 9.75% State Bank Of Bikaner And Jaipur 2019 0.01		
9.75% State Bank Of Bikaner And Jaipur 2019 0.19 9.75% State Bank Of Bikaner And Jaipur 2019 0.19 Aditya Birla Sun Life Mutual Fund 0.03 9.75% State Bank Of Bikaner And Jaipur 2019 0.01		
9.75% State Bank Of Bikaner And Jaipur 2019 0.19 Aditya Birla Sun Life Mutual Fund 0.03 9.75% State Bank Of Bikaner And Jaipur 2019 0.01		0.19
Aditya Birla Sun Life Mutual Fund 0.03 9.75% State Bank 0f Bikaner And Jaipur 2019 0.01		
9.75% State Bank Of Bikaner And Jaipur 2019 0.01		
2.20	Cash & Cash Equivalent	2.26

Platinum Plus 4 Fund

Government Securities	1.51
8.19% Government of India 2020	1.34
8.24% Government of India 2018	0.18
Corporate Debt	46.06
9.04% Rural Electrification Corpn. Ltd. 2019	5.34
9.32% Power Finance Corpn. Ltd. 2019	5.25
9.05% Petronet LNG Ltd. 2019	5.06
NABARD 2019	4.85
9.4% Housing Development Finance Corpn. Ltd. 2019	4.02
8.68% Aditya Birla Nuvo Ltd. 2020	3.28
8.93% Power Grid Corpn. Of India Ltd. 2019	2.67
8.37% NABARD 2020	2.65
9.63% Rural Electrification Corpn. Ltd. 2019	2.53
8.68% LIC Housing Finance Ltd. 2020	2.40
9.39% Power Finance Corpn. Ltd. 2019	2.14
8.49% NHPC Ltd. 2019	1.33
8.8% Larsen & Toubro Ltd. 2020	1.10
9.15% Larsen & Toubro Ltd. 2019	1.03
9.95% State Bank of India 2026	0.56
9.2% Power Grid Corpn. Of India Ltd. 2020	0.54
8.64% Indian Railway Finance Corpn. Ltd. 2021	0.49
8.85% NHPC Ltd. 2019	0.37
8.7% Power Finance Corpn. Ltd. 2020	0.27
8.96% Power Finance Corpn. Ltd. 2019	0.19
Equity	45.20
HDFC Bank Ltd.	3.70
Reliance Industries Ltd.	3.60
Housing Development Finance Corpn. Ltd.	3.51
ITC Ltd.	3.09
Larsen & Toubro Ltd.	2.49
ICICI Bank Ltd.	2.38

Maruti Suzuki India Ltd.	2.02
Infosys Ltd. Bharti Airtel Ltd.	2.02
Tata Motors Ltd.	1.50
Tata Consultancy Services Ltd.	1.47
State Bank of India	1.41
Kotak Mahindra Bank Ltd.	1.39
Sun Pharmaceutical Inds. Ltd.	1.37
Mahindra & Mahindra Ltd. GAIL (India) Ltd.	1.33
NTPC Ltd.	1.09
HCL Technologies Ltd.	1.08
Zee Entertainment Enterprises Ltd.	1.06
Yes Bank Ltd.	0.98
Hindustan Unilever Ltd.	0.90
IndusInd Bank Ltd.	0.80
Hindustan Petroleum Corpn. Ltd. Lakshmi Vilas Bank Ltd.	0.64
Bajaj Finance Ltd.	0.55
Bajaj Auto Ltd.	0.53
Oil And Natural Gas Corpn. Ltd.	0.53
Idea Cellular Ltd.	0.51
Ambuja Cements Ltd.	0.48
Asian Paints Ltd. Lupin Ltd.	0.47
Grasim Industries Ltd.	0.40
6% Zee Telefilms 2022	0.22
Aditya Birla Capital Limited	0.05
MMI, Deposits, CBL0 & Others	7.22
9% Corporation Bank 2019	2.61
Kotak MF	1.20
Clearing Corporation Of India Ltd. 2018 8.75% Bank Of Baroda 2019	0.28
Aditya Birla Sun Life Mutual Fund	0.20
UTI Mutual Fund	0.18
Cash & Cash Equivalent	2.50
Platinum Premier Fund	
Government Securities	7.06
C 25% C	
6.35% Government of India 2020	3.26
7.8% Government of India 2020	3.26 2.35
7.8% Government of India 2020 8.19% Government of India 2020	2.35 0.93
7.8% Government of India 2020	2.35 0.93 0.52
7.8% Government of India 2020 8.19% Government of India 2020 8.15% Government of India 2022 Corporate Debt	2.35 0.93 0.52 42.96
7.8% Government of India 2020 8.19% Government of India 2020 8.15% Government of India 2022 Corporate Debt Housing Development Finance Corpn. Ltd. 2020	2.35 0.93 0.52 42.96 5.28
7.8% Government of India 2020 8.19% Government of India 2020 8.15% Government of India 2022 Corporate Debt Housing Development Finance Corpn. Ltd. 2020 8.18% NABARD 2020	2.35 0.93 0.52 42.96 5.28 5.09
7.8% Government of India 2020 8.19% Government of India 2020 8.15% Government of India 2022 Corporate Debt Housing Development Finance Corpn. Ltd. 2020 8.18% NABARD 2020 8.37% NABARD 2020	2.35 0.93 0.52 42.96 5.28 5.09 4.85
7.8% Government of India 2020 8.19% Government of India 2020 8.15% Government of India 2022 Corporate Debt Housing Development Finance Corpn. Ltd. 2020 8.18% NABARD 2020	2.35 0.93 0.52 42.96 5.28 5.09
7.8% Government of India 2020 8.19% Government of India 2020 8.15% Government of India 2022 Corporate Debt Housing Development Finance Corpn. Ltd. 2020 8.18% NABARD 2020 8.37% NABARD 2020 8.68% Aditya Birla Nuvo Ltd. 2020	2.35 0.93 0.52 42.96 5.28 5.09 4.85 3.39
7.8% Government of India 2020 8.19% Government of India 2020 8.15% Government of India 2022 Corporate Debt Housing Development Finance Corpn. Ltd. 2020 8.18% NABARD 2020 8.37% NABARD 2020 8.68% Aditya Birla Nuvo Ltd. 2020 8.97% Tata Sons Ltd. 2020	2.35 0.93 0.52 42.96 5.28 5.09 4.85 3.39 3.11
7.8% Government of India 2020 8.19% Government of India 2020 8.15% Government of India 2022 Corporate Debt Housing Development Finance Corpn. Ltd. 2020 8.18% NABARD 2020 8.37% NABARD 2020 8.68% Aditya Birla Nuvo Ltd. 2020 8.97% Tata Sons Ltd. 2020 8.95% Larsen & Toubro Ltd. 2020 8.97% Power Finance Corpn. Ltd. 2020 7.93% Power Grid Corpn. Of India Ltd. 2020	2.35 0.93 0.52 42.96 5.28 5.09 4.85 3.39 3.11 3.11 3.09 3.04
7.8% Government of India 2020 8.19% Government of India 2020 8.15% Government of India 2022 Corporate Debt Housing Development Finance Corpn. Ltd. 2020 8.18% NABARD 2020 8.37% NABARD 2020 8.68% Aditya Birla Nuvo Ltd. 2020 8.97% Tata Sons Ltd. 2020 8.95% Larsen & Toubro Ltd. 2020 8.7% Power Finance Corpn. Ltd. 2020 7.93% Power Grid Corpn. 0f India Ltd. 2020 9.3% Power Grid Corpn. 0f India Ltd. 2020	2.35 0.93 0.52 42.96 5.28 5.09 4.85 3.39 3.11 3.11 3.09 3.04 2.09
7.8% Government of India 2020 8.19% Government of India 2020 8.15% Government of India 2022 Corporate Debt Housing Development Finance Corpn. Ltd. 2020 8.18% NABARD 2020 8.37% NABARD 2020 8.68% Aditya Birla Nuvo Ltd. 2020 8.68% Aditya Birla Nuvo Ltd. 2020 8.95% Larsen & Toubro Ltd. 2020 8.7% Power Finance Corpn. Ltd. 2020 9.3% Power Grid Corpn. 0f India Ltd. 2020 9.3% Rural Electrification Corpn. Ltd. 2020	2.35 0.93 0.52 42.96 5.28 5.09 4.85 3.39 3.11 3.11 3.11 3.09 3.04 2.09 2.06
 7.8% Government of India 2020 8.19% Government of India 2020 8.15% Government of India 2022 Corporate Debt Housing Development Finance Corpn. Ltd. 2020 8.18% NABARD 2020 8.37% NABARD 2020 8.68% Aditya Birla Nuvo Ltd. 2020 8.97% Tata Sons Ltd. 2020 8.97% Larsen & Toubro Ltd. 2020 8.7% Power Finance Corpn. Ltd. 2020 9.3% Power Grid Corpn. 0f India Ltd. 2020 8.87% Rural Electrification Corpn. Ltd. 2020 8.55% India Infradebt Ltd 2020 	2.35 0.93 0.52 42.96 5.28 5.09 4.85 3.39 3.11 3.11 3.09 3.04 2.09 2.06 2.05
7.8% Government of India 2020 8.19% Government of India 2020 8.15% Government of India 2022 Corporate Debt Housing Development Finance Corpn. Ltd. 2020 8.13% NABARD 2020 8.37% NABARD 2020 8.68% Aditya Birla Nuvo Ltd. 2020 8.97% Tata Sons Ltd. 2020 8.97% Tata Sons Ltd. 2020 8.97% Larsen & Toubro Ltd. 2020 8.97% Power Grid Corpn. Of India Ltd. 2020 9.3% Power Grid Corpn. Of India Ltd. 2020 9.3% Power Grid Corpn. Of India Ltd. 2020 8.85% India Infradebt Ltd 2020 Rural Electrification Corpn. Ltd. 2020	2.35 0.93 0.52 42.96 5.28 5.09 4.85 3.39 3.11 3.11 3.09 3.04 2.06 2.05 1.11
 7.8% Government of India 2020 8.19% Government of India 2020 8.15% Government of India 2022 Corporate Debt Housing Development Finance Corpn. Ltd. 2020 8.18% NABARD 2020 8.37% NABARD 2020 8.68% Aditya Birla Nuvo Ltd. 2020 8.97% Tata Sons Ltd. 2020 8.97% Larsen & Toubro Ltd. 2020 8.7% Power Finance Corpn. Ltd. 2020 9.3% Power Grid Corpn. 0f India Ltd. 2020 8.87% Rural Electrification Corpn. Ltd. 2020 8.55% India Infradebt Ltd 2020 	2.35 0.93 0.52 42.96 5.28 5.09 4.85 3.39 3.11 3.11 3.09 3.04 2.09 2.06 2.05
7.8% Government of India 2020 8.19% Government of India 2020 8.15% Government of India 2022 Corporate Debt Housing Development Finance Corpn. Ltd. 2020 8.17% NABARD 2020 8.37% NABARD 2020 8.68% Aditya Birla Nuvo Ltd. 2020 8.97% Tata Sons Ltd. 2020 8.95% Larsen & Toubro Ltd. 2020 8.95% Larsen & Toubro Ltd. 2020 7.93% Power Grid Corpn. Of India Ltd. 2020 9.3% Power Grid Corpn. Of India Ltd. 2020 8.55% India Infradebt Ltd 2020 8.55% India Infradebt Ltd 2020 8.55% India Infradebt Ltd. 2020 8.59% Tata Sons Ltd. 2020	2.35 0.93 0.52 42.96 5.28 5.09 4.85 3.39 3.11 3.11 3.09 3.04 2.09 2.06 2.05 1.11 1.04
 7.8% Government of India 2020 8.19% Government of India 2020 8.15% Government of India 2022 Corporate Debt Housing Development Finance Corpn. Ltd. 2020 8.18% NABARD 2020 8.37% NABARD 2020 8.37% NABARD 2020 8.68% Aditya Birla Nuvo Ltd. 2020 8.95% Larsen & Toubro Ltd. 2020 8.95% Larsen & Toubro Ltd. 2020 9.3% Power Grid Corpn. Of India Ltd. 2020 9.3% Power Grid Corpn. Of India Ltd. 2020 8.87% Rural Electrification Corpn. Ltd. 2020 8.87% Naral Electrification Corpn. Ltd. 2020 8.55% India Infradett Ltd 2020 8.78% NTPC Ltd. 2020 8.55% Indian Railway Finance Corpn. Ltd. 2020 8.75% Reliance Industries Ltd. 2020 	2.35 0.93 0.52 42.96 5.28 5.09 4.85 3.39 3.11 3.11 3.09 3.04 2.06 2.05 1.11 1.04 1.03
 7.8% Government of India 2020 8.19% Government of India 2020 8.15% Government of India 2022 Corporate Debt Housing Development Finance Corpn. Ltd. 2020 8.18% NABARD 2020 8.37% NABARD 2020 8.37% NABARD 2020 8.68% Aditya Birla Nuvo Ltd. 2020 8.97% Tata Sons Ltd. 2020 8.95% Larsen & Toubro Ltd. 2020 8.7% Power Finance Corpn. Ltd. 2020 9.3% Power Grid Corpn. Of India Ltd. 2020 8.55% India Infradebt Ltd 2020 8.55% India Infradebt Ltd 2020 8.55% India Railway Finance Corpn. Ltd. 2020 8.55% India Railway Finance Corpn. Ltd. 2020 8.55% India Railway Finance Corpn. Ltd. 2020 8.55% Reliance Industries Ltd. 2020 8.55% Bijaj Finance Ltd. 2020 	2.35 0.93 0.52 42.96 5.28 5.09 4.85 3.39 3.11 3.11 3.09 3.04 2.06 2.05 1.11 1.04 1.03 1.03 0.82 0.41
 7.8% Government of India 2020 8.19% Government of India 2020 8.15% Government of India 2022 Corporate Debt Housing Development Finance Corpn. Ltd. 2020 8.87% NABARD 2020 8.68% Aditya Birla Nuvo Ltd. 2020 8.97% Tata Sons Ltd. 2020 8.95% Larsen & Toubro Ltd. 2020 8.95% India Infradetb Ltd 2020 8.85% India Infradetb Ltd 2020 8.95% India Infradetb Ltd 2020 8.95% India Railway Finance Corpn. Ltd. 2020 8.55% India Railway Finance Corpn. Ltd. 2020 8.55% India Railway Finance Corpn. Ltd. 2020 8.55% India Railway Finance Lozo 8.55% Bajaj Finance Ltd. 2020 9.2% Power Grid Corpn. 0f India Ltd. 2020 	2.35 0.93 0.52 42.96 5.28 5.09 4.85 3.39 3.11 3.11 3.09 3.04 2.06 2.05 1.11 1.04 1.03 1.03 1.03 1.03 2.042 0.41 0.21
 7.8% Government of India 2020 8.19% Government of India 2020 8.15% Government of India 2022 Corporate Debt Housing Development Finance Corpn. Ltd. 2020 8.18% NABARD 2020 8.37% NABARD 2020 8.37% NABARD 2020 8.68% Aditya Birla Nuvo Ltd. 2020 8.95% Larsen & Toubro Ltd. 2020 8.95% Larsen & Toubro Ltd. 2020 9.3% Power Grid Corpn. Of India Ltd. 2020 9.3% Power Grid Corpn. Of India Ltd. 2020 8.87% Rural Electrification Corpn. Ltd. 2020 8.85% India Infradett Ltd 2020 8.75% Indian Railway Finance Corpn. Ltd. 2020 8.55% Bajaj Finance Ltd. 2020 8.95% Bajaj Finance Ltd. 2020 8.95% Bajaj Finance Ltd. 2020 8.95% Power Grid Corpn. 0 India Ltd. 2020 8.95% NTPC Ltd. 2020 8.95% NTPC Ltd. 2020 8.95% NTPC Ltd. 2020 	2.35 0.93 0.52 42.96 5.28 5.09 4.85 3.39 3.11 3.11 3.09 3.04 2.06 2.05 1.11 1.04 1.03 1.03 0.82 0.41 0.21 0.21 0.21 0.21
7.8% Government of India 2020 8.19% Government of India 2020 8.15% Government of India 2022 Corporate Debt Housing Development Finance Corpn. Ltd. 2020 8.18% NABARD 2020 8.37% NABARD 2020 8.37% NABARD 2020 8.85% Larsen & Toubro Ltd. 2020 8.95% Larsen & Toubro Ltd. 2020 8.37% Power Finance Corpn. Ltd. 2020 9.3% Power Grid Corpn. Of India Ltd. 2020 9.3% Power Grid Corpn. Of India Ltd. 2020 8.87% Rural Electrification Corpn. Ltd. 2020 8.87% Rural Electrification Corpn. Ltd. 2020 8.85% India Infradebt Ltd 2020 8.85% India Infradebt Ltd 2020 8.85% India Infradebt Ltd 2020 8.85% India Infradebt Ltd. 2020 8.55% Indian Railway Finance Corpn. Ltd. 2020 8.55% Indian Railway Finance Corpn. Ltd. 2020 8.55% Bajaj Finance Ltd. 2020 8.95% Bajaj Finance Ltd. 2020 8.95% Power Grid Corpn. 0f India Ltd. 2020 8.95% NTPC Ltd. 2020 8.49% NTPC Ltd. 2025 Equity	2.35 0.93 0.52 42.96 5.28 5.09 4.85 3.39 3.11 3.11 3.09 2.06 2.05 1.11 1.03 1.03 0.82 0.41 0.21 0.13 41.61
 7.8% Government of India 2020 8.19% Government of India 2020 8.15% Government of India 2022 Corporate Debt Housing Development Finance Corpn. Ltd. 2020 8.16% NABARD 2020 8.37% NABARD 2020 8.68% Aditya Birla Nuvo Ltd. 2020 8.97% Tata Sons Ltd. 2020 8.95% Larsen & Toubro Ltd. 2020 8.95% Larsen & Toubro Ltd. 2020 8.7% Power Grid Corpn. Of India Ltd. 2020 8.55% India Infradebt Ltd 2020 8.55% India Infradebt Ltd 2020 8.55% India Infradebt Ltd 2020 8.55% India Railway Finance Corpn. Ltd. 2020 8.55% India Railway Finance Corpn. Ltd. 2020 8.55% Indian Railway Finance Lozo 8.55% Indian Corpn. 01 India Ltd. 2020 8.55% Indian Railway Finance Corpn. Ltd. 2020 8.55% Indian Railway Finance Ltd. 2020 8.55% Nettiance Industries Ltd. 2020 8.55% Noter Corpn. 01 India Ltd. 2020 8.55% Indian Railway Finance Corpn. Ltd. 2020 8.55% Indian Railway Finance Ltd. 2020 8.55% Noter Corpn. 01 India Ltd. 2020 8.55% Noter Corpn. 01 India Ltd. 2020 8.55% Indian Railway Finance Corpn. 100 9.2% Power Grid Corpn. 01 India Ltd. 2020 8.49% NTPC Ltd. 2025 Equity HDFC Bank Ltd. 	2.35 0.93 0.52 42.96 5.28 5.09 4.85 3.39 3.11 3.11 3.09 3.04 2.06 2.05 1.11 1.04 1.03 1.03 0.82 0.41 0.21 0.13 41.61 3.38
7.8% Government of India 2020 8.19% Government of India 2020 8.15% Government of India 2022 Corporate Debt Housing Development Finance Corpn. Ltd. 2020 8.17% NABARD 2020 8.37% NABARD 2020 8.68% Aditya Birla Nuvo Ltd. 2020 8.97% Tata Sons Ltd. 2020 8.95% Larsen & Toubro Ltd. 2020 8.95% Larsen & Toubro Ltd. 2020 8.7% Power Grid Corpn. Of India Ltd. 2020 9.3% Power Grid Corpn. Of India Ltd. 2020 8.55% India Infradebt Ltd 2020 8.55% India Infradebt Ltd 2020 8.55% India Infradebt Ltd 2020 8.55% Indian Railway Finance Corpn. Ltd. 2020 8.55% Indian Railway Finance Lorpn. Ltd. 2020 8.55% Indian Railway Finance Ltd. 20	2.35 0.93 0.52 42.96 5.28 5.09 4.85 3.39 3.11 3.11 3.09 3.04 2.09 2.06 2.05 1.11 1.04 1.03 1.03 0.82 0.41 0.21 0.13 41.61 3.38 3.27
7.8% Government of India 2020 8.19% Government of India 2020 8.15% Government of India 2022 Corporate Debt Housing Development Finance Corpn. Ltd. 2020 8.17% NABARD 2020 8.37% NABARD 2020 8.68% Aditya Birla Nuvo Ltd. 2020 8.97% Tata Sons Ltd. 2020 8.97% Tata Sons Ltd. 2020 8.97% Tata Sons Ltd. 2020 8.7% Power Grid Corpn. Of India Ltd. 2020 9.3% Power Grid Corpn. Of India Ltd. 2020 8.55% India Infradebt Ltd 2020 8.55% India Infradebt Ltd 2020 8.55% India Infradebt Ltd 2020 8.55% India Railway Finance Corpn. Ltd. 2020 8.55% India Railway Finance Corpn. Ltd. 2020 8.55% Indian Railway Finance Lorpn. Ltd. 2020 8.55% Indian Railway Finance Ltd. 2020 8.25% Power Grid Corpn. 0f India Ltd. 2020 8.49% NTPC Ltd. 2025 Equity HDFC Bank Ltd.	2.35 0.93 0.52 42.96 5.28 5.09 4.85 3.39 3.11 3.11 3.09 2.06 2.05 1.11 1.04 1.03 1.03 0.82 0.41 1.03 1.03 0.82 0.41 0.13 41.61 3.38 3.27 3.14
7.8% Government of India 2020 8.19% Government of India 2020 8.15% Government of India 2022 Corporate Debt Housing Development Finance Corpn. Ltd. 2020 8.18% NABARD 2020 8.37% NABARD 2020 8.68% Aditya Birla Nuvo Ltd. 2020 8.97% Tata Sons Ltd. 2020 8.97% Tata Sons Ltd. 2020 8.7% Power Grid Corpn. Of India Ltd. 2020 9.3% Power Grid Corpn. Of India Ltd. 2020 9.3% Power Grid Corpn. Of India Ltd. 2020 8.55% India Infradebt Ltd 2020 8.55% India Infradebt Ltd 2020 8.78% NTPC Ltd. 2020 8.75% Reliance Industries Ltd. 2020 8.75% Reliance Industries Ltd. 2020 8.75% Reliance Industries Ltd. 2020 8.75% NTPC Ltd. 2020 8.75% Reliance Industries Ltd. 2020 8.92% Power Grid Corpn. Of India Ltd. 2020 8.95% India Railway Finance Corpn. Ltd. 2020 8.95% Bajaj Finance Ltd. 2020 8.95% NTPC Ltd. 2020 8.95% India Railway Finance Corpn. Ltd. 2020 8.95% India Railway Finance Corpn. Ltd. 2020 8.95% India Railway Finance Corpn. Ltd. 2020 8.95% NTPC Ltd. 2020 8.95% Ltd. 2020 8.95% NTPC Ltd. 2020 8.95% India Ltd. 2020 8.95%	2.35 0.93 0.52 42.96 5.28 5.09 4.85 3.39 3.11 3.11 3.09 3.04 2.09 2.06 2.05 1.11 1.04 1.03 1.03 0.82 0.41 0.21 0.13 41.61 3.38 3.27
7.8% Government of India 2020 8.19% Government of India 2020 8.15% Government of India 2022 Corporate Debt Housing Development Finance Corpn. Ltd. 2020 8.13% NABARD 2020 8.37% NABARD 2020 8.68% Aditya Birla Nuvo Ltd. 2020 8.97% Tata Sons Ltd. 2020 8.97% Tata Sons Ltd. 2020 8.95% Larsen & Toubro Ltd. 2020 8.7% Power Grid Corpn. Of India Ltd. 2020 9.3% Power Grid Corpn. Of India Ltd. 2020 8.55% India Infradebt Ltd 2020 8.55% India Infradebt Ltd 2020 8.55% India Infradebt Ltd 2020 8.75% Reliance Industries Ltd. 2020 8.49% NTPC Ltd. 2025 Equity HDFC Bank Ltd. Reliance Industries Ltd. Housing Development Finance Corpn. Ltd. ITC Ltd. Larsen & Toubro Ltd. ICICI Bank Ltd.	2.35 0.93 0.52 42.96 5.28 5.09 4.85 3.39 3.11 3.11 3.09 3.04 2.09 2.06 2.05 1.11 1.04 1.03 1.03 0.82 0.41 0.21 0.13 41.61 3.327 3.14 2.81
7.8% Government of India 2020 8.19% Government of India 2020 8.15% Government of India 2022 Corporate Debt Housing Development Finance Corpn. Ltd. 2020 8.17% NABARD 2020 8.37% NABARD 2020 8.37% NABARD 2020 8.68% Aditya Birla Nuvo Ltd. 2020 8.95% Larsen & Toubro Ltd. 2020 8.95% Larsen & Toubro Ltd. 2020 8.7% Power Grid Corpn. Of India Ltd. 2020 9.3% Power Grid Corpn. Of India Ltd. 2020 8.55% India Infradebt Ltd 2020 8.55% India Infradebt Ltd 2020 8.55% India Railway Finance Corpn. Ltd. 2020 8.55% India Railway Finance Corpn. Ltd. 2020 8.55% India Railway Finance Corpn. Ltd. 2020 8.55% Indian Railway Finance Row Tuby India Ltd. 2020 8.55% Indian Railway Finance Row T	2.35 0.93 0.52 42.96 5.28 5.09 4.85 3.39 3.11 3.11 3.09 3.04 2.09 2.06 2.05 1.11 1.04 1.03 1.03 0.82 0.41 0.21 0.13 41.61 3.38 3.27 3.14 2.81 2.81 2.81 2.81 2.81 2.81 2.81 2.81
7.8% Government of India 2020 8.19% Government of India 2020 8.15% Government of India 2022 Corporate Debt Housing Development Finance Corpn. Ltd. 2020 8.17% NABARD 2020 8.37% NABARD 2020 8.37% NABARD 2020 8.97% Tata Sons Ltd. 2020 8.97% Tata Sons Ltd. 2020 8.95% Larsen & Toubro Ltd. 2020 7.93% Power Grid Corpn. Of India Ltd. 2020 9.3% Power Grid Corpn. Of India Ltd. 2020 8.87% Rural Electrification Corpn. Ltd. 2020 8.55% India Infradebt Ltd 2020 8.78% NTPC Ltd. 2020 8.78% NTPC Ltd. 2020 8.75% Reliance Industries Ltd. 2020 8.75% Reliance Industries Ltd. 2020 8.75% Reliance Industries Ltd. 2020 8.95% Sajaj Finance Ltd. 2020 8.95% Bajaj Finance Ltd. 2020 8.95% Bajaj Finance Ltd. 2020 8.95% Reliance Industries Ltd. 2020 8.49% NTPC Ltd. 2025 Equity HDFC Bank Ltd. Reliance Industries Ltd. Housing Development Finance Corpn. Ltd. 11 CICI Bank Ltd. Infosys Ltd.	2.35 0.93 0.52 42.96 5.28 5.09 4.85 3.39 3.11 3.11 3.09 3.04 2.06 2.05 1.11 1.04 1.03 1.03 0.82 0.41 0.21 0.13 41.61 3.38 3.27 3.14 2.26 2.16 2.16 1.88 1.83
7.8% Government of India 2020 8.19% Government of India 2020 8.15% Government of India 2022 Corporate Debt Housing Development Finance Corpn. Ltd. 2020 8.18% NABARD 2020 8.37% NABARD 2020 8.68% Aditya Birla Nuvo Ltd. 2020 8.97% Tata Sons Ltd. 2020 8.95% Larsen & Toubro Ltd. 2020 7.93% Power Grid Corpn. Of India Ltd. 2020 9.3% Power Grid Corpn. Of India Ltd. 2020 8.7% Rural Electrification Corpn. Ltd. 2020 8.7% Nural Electrification Corpn. Ltd. 2020 8.7% Nural Electrification Corpn. Ltd. 2020 8.7% Nural Electrification Corpn. Ltd. 2020 8.75% India Infradebt Ltd 2020 8.75% India Infradebt Ltd 2020 8.75% Indian Railway Finance Corpn. Ltd. 2020 8.75% Reliance Industries Ltd. 2020 8.75% Reliance Industries Ltd. 2020 8.49% NTPC Ltd. 2025 Equity HDFC Bank Ltd. Reliance Industries Ltd. Housing Development Finance Corpn. Ltd. ITC Ltd. Larsen & Toubro Ltd. ICICI Bank Ltd. Maruti Suzuki India Ltd. Infosys Ltd. Bharti Airtel Ltd.	2.35 0.93 0.52 42.96 5.28 5.09 4.85 3.39 3.11 3.11 3.09 3.04 2.06 2.05 1.11 1.04 1.03 0.82 0.41 0.23 0.41 0.23 1.03 0.82 0.41 0.13 41.61 3.38 3.27 3.14 2.26 2.16 1.83 1.83 1.41
7.8% Government of India 2020 8.19% Government of India 2020 8.15% Government of India 2022 Corporate Debt Housing Development Finance Corpn. Ltd. 2020 8.18% NABARD 2020 8.37% NABARD 2020 8.68% Aditya Birla Nuvo Ltd. 2020 8.97% Tata Sons Ltd. 2020 8.97% Tata Sons Ltd. 2020 8.97% Power Grid Corpn. 0f India Ltd. 2020 9.3% Power Grid Corpn. 0f India Ltd. 2020 8.7% Naral Electrification Corpn. Ltd. 2020 8.55% India Infradebt Ltd 2020 8.78% NTPC Ltd. 2020 8.78% NTPC Ltd. 2020 8.78% NTPC Ltd. 2020 8.75% Reliance Industries Ltd. 2020 8.75% Reliance Industries Ltd. 2020 8.95% Bajaj Finance Ltd. 2020 8.49% NTPC Ltd. 2025 Equity HDFC Bank Ltd. Reliance Industries Ltd. Housing Development Finance Corpn. Ltd. ITC Ltd. Larsen & Toubro Ltd. ICICI Bank Ltd. Maruti Suzuki India Ltd. Infosys Ltd. <td>2.35 0.93 0.52 42.96 5.28 5.09 4.85 3.39 3.11 3.11 3.09 3.04 2.06 2.05 1.11 1.04 1.03 1.03 0.82 0.41 0.21 0.13 41.61 3.38 3.27 3.14 2.26 2.16 2.16 1.88 1.83</td>	2.35 0.93 0.52 42.96 5.28 5.09 4.85 3.39 3.11 3.11 3.09 3.04 2.06 2.05 1.11 1.04 1.03 1.03 0.82 0.41 0.21 0.13 41.61 3.38 3.27 3.14 2.26 2.16 2.16 1.88 1.83
7.8% Government of India 2020 8.19% Government of India 2020 8.15% Government of India 2022 Corporate Debt Housing Development Finance Corpn. Ltd. 2020 8.37% NABARD 2020 8.87% NABARD 2020 8.86% Aditya Birla Nuvo Ltd. 2020 8.97% Tata Sons Ltd. 2020 8.97% Tata Sons Ltd. 2020 8.97% Power Grid Corpn. Of India Ltd. 2020 9.3% Power Grid Corpn. Of India Ltd. 2020 8.87% Rural Electrification Corpn. Ltd. 2020 8.87% Nural Electrification Corpn. Ltd. 2020 8.87% Nural Electrification Corpn. Ltd. 2020 8.55% India Infradebt Ltd 2020 8.55% India Railway Finance Corpn. Ltd. 2020 8.55% Reliance Industries Ltd. 2020 8.55% Netiance Industries Ltd. 2020 8.49% NTPC Ltd. 2025 Equity HDFC Bank Ltd. Reliance Industries Ltd. Housing Development Finance Corpn. Ltd. ITC Ltd. Larsen & Toubro Ltd. ICICI Bank Ltd. Maruti Suzuki India Ltd. Infosys Ltd. Bharti Airtel Ltd. Tata Motors Ltd.	2.35 0.93 0.52 42.96 5.28 5.09 4.85 3.39 3.11 3.11 3.09 3.04 2.09 2.06 2.05 1.11 1.04 1.03 1.03 0.82 0.41 0.21 0.13 41.61 3.38 3.27 3.14 2.26 2.16 1.88 1.83 1.41 1.36

Sun Pharmaceutical Inds. Ltd.	1.24
Mahindra & Mahindra Ltd.	1.20
GAIL (India) Ltd.	1.20
HCL Technologies Ltd.	1.02
NTPC Ltd.	0.98
Zee Entertainment Enterprises Ltd.	0.96
IndusInd Bank Ltd.	0.89
Hindustan Unilever Ltd.	0.88
Yes Bank Ltd.	0.88
Hindustan Petroleum Corpn. Ltd.	0.60
Lakshmi Vilas Bank Ltd.	0.58
Bajaj Auto Ltd.	0.53
Asian Paints Ltd.	0.53
Bajaj Finance Ltd.	0.50
Oil And Natural Gas Corpn. Ltd.	0.48
Idea Cellular Ltd.	0.46
Ambuja Cements Ltd.	0.43
Lupin Ltd.	0.40
Grasim Industries Ltd.	0.22
6% Zee Telefilms 2022	0.19
Aditya Birla Capital Limited	0.05
MMI, Deposits, CBLO & Others	8.37
9% Corporation Bank 2020	3.02
UTI Mutual Fund	1.09
Clearing Corporation Of India Ltd. 2018	1.08
Kotak MF	0.09
Cash & Cash Equivalent	3.10
cash a cash Equivalent	3.10

Platinum Advantage Fund

Platinum Advantage Fund	
Government Securities	22.34
8.12% Government of India 2020	15.20
8.27% Government of India 2020	3.06
7.8% Government of India 2020	1.40
7.8% Government of India 2021	1.34
8.43% State Government Of Kerala 2020	0.67
8.42% State Government Of Andhra Pradesh 2020	0.67
Corporate Debt	40.45
8.35% LIC Housing Finance Ltd. 2020	3.61
8.93% Power Grid Corpn. Of India Ltd. 2020	3.39
8.85% Power Grid Corpn. Of India Ltd. 2020	3.39
8.78% Power Finance Corpn. Ltd. 2020	3.38
8.67% LIC Housing Finance Ltd. 2020	3.37
8.4% Larsen & Toubro Ltd. 2020	3.35
Rural Electrification Corpn. Ltd. 2020	2.88
7.5% ICICI Home Finance Co. Ltd. 2020	2.62
8.88% LIC Housing Finance Ltd. 2020	2.03
8.18% NTPC Ltd. 2020	2.00
8.49% NHPC Ltd. 2020	1.75
8.8% Rural Electrification Corpn. Ltd. 2020	1.35
6.95% Reliance Industries Ltd. 2020	1.29
Housing Development Finance Corpn. Ltd. 2020	0.86
9.1% Tata Sons Ltd. 2020	0.68
8.95% Housing Development Finance Corpn. Ltd. 2020	0.68
8.9% Housing Development Finance Corpn. Ltd. 2020	0.68
8.5% NHPC Ltd. 2020	0.67
7.17% Reliance Industries Ltd. 2022	0.51
8.95% LIC Housing Finance Ltd. 2020	0.46
9.15% Larsen & Toubro Ltd. 2019	0.41
8.37% NABARD 2020	0.21
9.9% Housing Development Finance Corpn. Ltd. 2021	0.17
9.2% Power Grid Corpn. Of India Ltd. 2020	0.14
8.8% Larsen & Toubro Ltd. 2020	0.13
8.36% Power Finance Corpn. Ltd. 2020	0.13
8.49% NTPC Ltd. 2025	0.12
8.5% Indian Railway Finance Corpn. Ltd. 2020	0.09
8.55% Tata Sons Ltd. 2020	0.04
8.75% Reliance Industries Ltd. 2020	0.03
Equity	35.61
HDFC Bank Ltd.	2.78
Reliance Industries Ltd.	2.72
Housing Development Finance Corpn. Ltd.	2.60
ITC Ltd.	2.34
Larsen & Toubro Ltd.	1.83
ICICI Bank Ltd.	1.80
Maruti Suzuki India Ltd.	1.80
Infosys Ltd.	1.71
Tata Consultancy Services Ltd.	1.23
Tata Motors Ltd.	1.23
Tata Muturs LLO.	1.41

Kotak Mahindra Bank Ltd.	1.18
State Bank of India	1.14
GAIL (India) Ltd.	1.08
Mahindra & Mahindra Ltd.	1.07
Sun Pharmaceutical Inds. Ltd.	1.06
Bharti Airtel Ltd.	1.02
HCL Technologies Ltd.	0.89
Zee Entertainment Enterprises Ltd.	0.86
NTPC Ltd.	0.77
Yes Bank Ltd.	0.73
Bajaj Auto Ltd.	0.65
Asian Paints Ltd.	0.64
Hindustan Petroleum Corpn. Ltd.	0.56
Lakshmi Vilas Bank Ltd.	0.51
Lupin Ltd.	0.48
Bajaj Finance Ltd.	0.46
Oil And Natural Gas Corpn. Ltd.	0.43
Idea Cellular Ltd.	0.43
IndusInd Bank Ltd.	0.41
Hindustan Unilever Ltd.	0.41
Ambuja Cements Ltd.	0.39
Grasim Industries Ltd.	0.28
6% Zee Telefilms 2022	0.08
Aditya Birla Capital Limited	0.06
MMI, Deposits, CBLO & Others	1.59
Aditya Birla Sun Life Mutual Fund	0.65
Cash & Cash Equivalent	0.95
Titanium 1 Fund	
Government Securities	4.03
7.8% Government of India 2020	4.03
Corporate Debt	27.62
9.25% Power Grid Corpn. Of India Ltd. 2019	7.93
9.4% Housing Development Finance Corpn. Ltd. 2019	6.33
8.7% Power Finance Corpn. Ltd. 2020	4.32
8.55% Tata Sons Ltd. 2020	3.54
8.76% Power Finance Corpn. Ltd. 2019	3.53
8.37% NABARD 2020	1.96
Equity	57.21
HDFC Bank Ltd.	4.85
Reliance Industries Ltd.	4.70
ITC Ltd.	4.01
Larsen & Toubro Ltd.	3.24
Housing Development Finance Corpn. Ltd.	3.24

HDFC Bank Ltd.	4.85
Reliance Industries Ltd.	4.70
ITC Ltd.	4.01
Larsen & Toubro Ltd.	3.24
Housing Development Finance Corpn. Ltd.	3.24
ICICI Bank Ltd.	3.12
Maruti Suzuki India Ltd.	2.66
Infosys Ltd.	2.60
Bharti Airtel Ltd.	1.99
Tata Motors Ltd.	1.94
Tata Consultancy Services Ltd.	1.90
State Bank of India	1.82
Kotak Mahindra Bank Ltd.	1.82
Sun Pharmaceutical Inds. Ltd.	1.78
Mahindra & Mahindra Ltd.	1.72
GAIL (India) Ltd.	1.70
Zee Entertainment Enterprises Ltd.	1.38
NTPC Ltd.	1.37
HCL Technologies Ltd.	1.36
Yes Bank Ltd.	1.29
Hindustan Unilever Ltd.	1.12
IndusInd Bank Ltd.	0.88
Lakshmi Vilas Bank Ltd.	0.84
Hindustan Petroleum Corpn. Ltd.	0.83
Bajaj Finance Ltd.	0.72
Oil And Natural Gas Corpn. Ltd.	0.69
Bajaj Auto Ltd.	0.69
Idea Cellular Ltd.	0.63
Asian Paints Ltd.	0.62
Ambuja Cements Ltd.	0.62
Lupin Ltd.	0.52
Grasim Industries Ltd.	0.29
6% Zee Telefilms 2022	0.20
Aditya Birla Capital Limited	0.06
MMI, Deposits, CBLO & Others	11.15
Clearing Corporation Of India Ltd. 2018	7.80
Aditya Birla Sun Life Mutual Fund	2.42

Figures in percentage (%)

HDFC Bank Ltd.5.17Reliance Industries Ltd.4.97Housing Development Finance Corpn. Ltd.4.54ITC Ltd.4.28Larsen & Toubro Ltd.3.45ICICI Bank Ltd.3.29Infosys Ltd.2.80Maruti Suzuki India Ltd.2.78Bharti Airtel Ltd.2.13Tata Motors Ltd.2.02State Bank of India1.95Kotak Mahindra Bank Ltd.1.93Sun Pharmaceutical Inds. Ltd.1.83GAIL (India) Ltd.1.83Zee Entertainment Enterprises Ltd.1.42Yes Bank Ltd.1.32Hindustan Unilever Ltd.1.18Industan Unilever Ltd.1.18Industan Petroleum Corpn. Ltd.0.90Bajaj Finance Ltd.0.75Oil And Natural Gas Corpn. Ltd.0.74Bajaj Auto Ltd.0.71	Cash & Cash Equivalent	0.92
8.27% Government of India 2020 14.75 7.8% Government of India 2020 8.03 Corporate Debt 13.14 8.49% NHPC Ltd. 2020 7.32 8.37% NABARD 2020 5.82 Equity 61.84 HDFC Bank Ltd. 5.17 Reliance Industries Ltd. 4.97 Housing Development Finance Corpn. Ltd. 4.54 LTC Ltd. 4.28 Larsen & Toubro Ltd. 3.45 ICICI Bank Ltd. 2.80 Maruti Suzuki India Ltd. 2.78 Bharti Airtel Ltd. 2.13 Tata Motors Ltd. 2.07 Tata Consultancy Services Ltd. 2.02 State Bank of India 1.93 Kotak Mahindra Bank Ltd. 1.90 Mahindra & Mahindra Ltd. 1.90 Mahindra & Mahindra Ltd. 1.83 Zee Entertainment Enterprises Ltd. 1.47 NTPC Ltd. 1.42 Yes Bank Ltd. 1.32 Hindustan Unilever Ltd. 1.18 Industan Bank Ltd. 0.90 La	Titanium 2 Fund	
8.27% Government of India 2020 14.75 7.8% Government of India 2020 8.03 Corporate Debt 13.14 8.49% NHPC Ltd. 2020 7.32 8.37% NABARD 2020 5.82 Equity 61.84 HDFC Bank Ltd. 5.17 Reliance Industries Ltd. 4.97 Housing Development Finance Corpn. Ltd. 4.54 ITC Ltd. 4.28 Larsen & Toubro Ltd. 3.45 ICICI Bank Ltd. 2.80 Maruti Suzuki India Ltd. 2.78 Bharti Airtel Ltd. 2.13 Tata Motors Ltd. 2.07 Tata Consultancy Services Ltd. 2.02 State Bank of India 1.93 Kotak Mahindra Bank Ltd. 1.90 Mahindra & Mahindra Ltd. 1.93 Zee Entertainment Enterprises Ltd. 1.47 NTPC Ltd. 1.42 Yes Bank Ltd. 1.32 Hindustan Unilever Ltd. 1.18 Industan Bank Ltd. 0.90 Lassenk Dak Ltd. 0.91 Mahindra &	Government Securities	22.79
7.8% Government of India 2020 8.03 Corporate Debt 13.14 8.49% NHPC Ltd. 2020 7.32 8.37% NABARD 2020 5.82 Equity 61.89 HDFC Bank Ltd. 5.17 Reliance Industries Ltd. 4.97 Housing Development Finance Corpn. Ltd. 4.54 LTC Ltd. 4.28 Larsen & Toubro Ltd. 3.45 ICICI Bank Ltd. 2.80 Maruti Suzuki India Ltd. 2.80 Maruti Suzuki India Ltd. 2.80 Maruti Suzuki India Ltd. 2.13 Tata Motors Ltd. 2.07 Tata Motors Ltd. 2.02 State Bank of India 1.95 Kotak Mahindra Bank Ltd. 1.90 Mahindra & Mahindra Ltd. 1.90 Mahindra & Mahindra Ltd. 1.83 Zee Entertainment Enterprises Ltd. 1.47 NTPC Ltd. 1.42 Yes Bank Ltd. 1.32 Hindustan Unilever Ltd. 1.18 Industan Detroleum Corpn. Ltd. 0.90 Laja Finance Ltd. 0.75 Oil And Natural Gas Corpn		
Corporate Debt 13.1/ 8.49% NHPC Ltd. 2020 7.32 8.37% NABARD 2020 5.82 Equity 61.83 HDFC Bank Ltd. 5.17 Reliance Industries Ltd. 4.97 Housing Development Finance Corpn. Ltd. 4.54 ITC Ltd. 4.28 Larsen & Toubro Ltd. 3.45 ICICI Bank Ltd. 3.29 Infosys Ltd. 2.80 Maruti Suzuki India Ltd. 2.78 Bharti Airtel Ltd. 2.13 Tata Motors Ltd. 2.07 Tata Consultancy Services Ltd. 2.07 Tata Consultancy Services Ltd. 2.07 State Bank of India 1.93 Sun Pharmaceutical Inds. Ltd. 1.93 Sun Pharmaceutical Inds. Ltd. 1.90 Mahindra Bank Ltd. 1.83 GAIL (India) Ltd. 1.46 HCL Technologies Ltd. 1.42 Yes Bank Ltd. 1.32 Hindustan Unilever Ltd. 1.18 Industan Unilever Ltd. 1.18 Industan Bank Ltd. 0.90		
8.49% NHPC Ltd. 2020 7.32 8.37% NABARD 2020 5.82 Equity 61.83 HDFC Bank Ltd. 5.17 Reliance Industries Ltd. 4.97 Housing Development Finance Corpn. Ltd. 4.54 ITC Ltd. 4.28 Larsen & Toubro Ltd. 3.45 ICICI Bank Ltd. 3.29 Infosys Ltd. 2.80 Maruti Suzuki India Ltd. 2.78 Bharti Airtel Ltd. 2.13 Tata Motors Ltd. 2.07 Tata Consultancy Services Ltd. 2.07 State Bank of India 1.93 Sun Pharmaceutical Inds. Ltd. 1.93 Sun Pharmaceutical Inds. Ltd. 1.90 Mahindra Bank Ltd. 1.83 GAIL (India) Ltd. 1.83 GAIL (India) Ltd. 1.46 HCL Technologies Ltd. 1.42 Yes Bank Ltd. 1.32 Hindustan Unilever Ltd. 1.18 Industan Unilever Ltd. 1.18 Industan Bank Ltd. 0.90 Bajaj Finance Ltd.		
8.37% NABARD 2020 5.82 Equity 61.83 HDFC Bank Ltd. 5.17 Reliance Industries Ltd. 4.97 Housing Development Finance Corpn. Ltd. 4.54 ITC Ltd. 4.28 Larsen & Toubro Ltd. 3.45 ICICI Bank Ltd. 3.29 Infosys Ltd. 2.80 Maruti Suzuki India Ltd. 2.78 Bharti Airtel Ltd. 2.13 Tata Motors Ltd. 2.07 Tata Consultancy Services Ltd. 2.07 State Bank of India 1.93 Sun Pharmaceutical Inds. Ltd. 1.93 Sun Pharmaceutical Inds. Ltd. 1.90 Mahindra Bank Ltd. 1.83 GAIL (India) Ltd. 1.46 HCL Technologies Ltd. 1.47 Yes Bank Ltd. 1.32 Hindustan Unilever Ltd. 1.18 Industan Unilever Ltd. 1.18 Industan Petroleum Corpn. Ltd. 0.90 Bajaj Finance Ltd. 0.75 Oil And Natural Gas Corpn. Ltd. 0.74 Bajaj Auto Ltd. 0.71		
Equity61.83HDFC Bank Ltd.5.17Reliance Industries Ltd.4.97Housing Development Finance Corpn. Ltd.4.54ITC Ltd.4.28Larsen & Toubro Ltd.3.45ICICI Bank Ltd.3.29Infosys Ltd.2.80Maruti Suzuki India Ltd.2.78Bharti Airtel Ltd.2.13Tata Motors Ltd.2.07Tata Consultancy Services Ltd.2.02State Bank of India1.93Sun Pharmaceutical Inds. Ltd.1.93GAIL (India) Ltd.1.83Zee Entertainment Enterprises Ltd.1.42Yes Bank Ltd.1.32Hindustan Unilever Ltd.1.18Industan Unilever Ltd.0.94Hindustan Petroleum Corpn. Ltd.0.90Laksmiv Vilas Bank Ltd.0.75Oil And Natural Gas Corpn. Ltd.0.74Bajaj Auto Ltd.0.74		
HDFC Bank Ltd.5.17Reliance Industries Ltd.4.97Housing Development Finance Corpn. Ltd.4.54ITC Ltd.4.28Larsen & Toubro Ltd.3.45ICICI Bank Ltd.2.29Infosys Ltd.2.80Maruti Suzuki India Ltd.2.78Bharti Airtel Ltd.2.13Tata Motors Ltd.2.02State Bank of India1.95Kotak Mahindra Bank Ltd.1.93Sun Pharmaceutical Inds. Ltd.1.83GAIL (India) Ltd.1.83Zee Entertainment Enterprises Ltd.1.42Yes Bank Ltd.1.32Hindustan Unilever Ltd.1.32Hindustan Unilever Ltd.1.32Hindustan Petroleum Corpn. Ltd.0.90Bajaj Finance Ltd.0.75Oil And Natural Gas Corpn. Ltd.0.71Bajaj Auto Ltd.0.71	8.37% NABARD 2020	5.82
Reliance Industries Ltd. 4.97 Housing Development Finance Corpn. Ltd. 4.54 ITC Ltd. 4.28 Larsen & Toubro Ltd. 3.45 ICICI Bank Ltd. 3.29 Infosys Ltd. 2.80 Maruti Suzuki India Ltd. 2.78 Bharti Airtel Ltd. 2.13 Tata Motors Ltd. 2.07 Tata Consultancy Services Ltd. 2.07 State Bank of India 1.93 Sun Pharmaceutical Inds. Ltd. 1.93 Sun Pharmaceutical Inds. Ltd. 1.90 Mahindra Bank Ltd. 1.83 GAIL (India) Ltd. 1.83 GAIL (India) Ltd. 1.83 JZee Entertainment Enterprises Ltd. 1.47 NTPC Ltd. 1.46 HCL Technologies Ltd. 1.42 Yes Bank Ltd. 1.32 Hindustan Unilever Ltd. 1.18 Industan Bank Ltd. 0.90 Bajaj Finance Ltd. 0.75 Oil And Natural Gas Corpn. Ltd. 0.74 Bajaj Auto Ltd. 0.71		61.85
Housing Development Finance Corpn. Ltd. 4.54 ITC Ltd. 4.28 Larsen & Toubro Ltd. 3.45 ICICI Bank Ltd. 3.29 Infosys Ltd. 2.80 Maruti Suzuki India Ltd. 2.78 Bharti Airtel Ltd. 2.13 Tata Motors Ltd. 2.07 Tata Consultancy Services Ltd. 2.07 State Bank of India 1.93 Sun Pharmaceutical Inds. Ltd. 1.93 Sun Pharmaceutical Inds. Ltd. 1.83 GAIL (India) Ltd. 1.83 GAIL (India) Ltd. 1.83 GAIL (India) Ltd. 1.47 NTPC Ltd. 1.46 Hindustan Unilever Ltd. 1.18 Industan Unilever Ltd. 1.18 Industan Petroleum Corpn. Ltd. 0.90 Bajaj Finance Ltd. 0.75 Oil And Natural Gas Corpn. Ltd. 0.74 Bajaj Auto Ltd. 0.71		
ITC Ltd. 4.28 Larsen & Toubro Ltd. 3.45 ICICI Bank Ltd. 3.29 Infosys Ltd. 2.80 Maruti Suzuki India Ltd. 2.78 Bharti Airtel Ltd. 2.13 Tata Motors Ltd. 2.07 Tata Consultancy Services Ltd. 2.02 State Bank of India 1.93 Sour Pharmaceutical Inds. Ltd. 1.93 Sour Pharmaceutical Inds. Ltd. 1.83 GAIL (India) Ltd. 1.83 Zee Entertainment Enterprises Ltd. 1.47 NTPC Ltd. 1.42 Yes Bank Ltd. 1.32 Hindustan Unilever Ltd. 1.18 Industan Petroleum Corpn. Ltd. 0.90 Lakshmi Vilas Bank Ltd. 0.75 Oil And Natural Gas Corpn. Ltd. 0.74 Bajaj Auto Ltd. 0.74		
Larsen & Toubro Ltd. 3.45 ICICI Bank Ltd. 3.29 Infosys Ltd. 2.80 Maruti Suzuki India Ltd. 2.78 Bharti Airtel Ltd. 2.13 Tata Motors Ltd. 2.07 Tata Consultancy Services Ltd. 2.02 State Bank of India 1.95 Kotak Mahindra Bank Ltd. 1.93 Sun Pharmaceutical Inds. Ltd. 1.90 Mahindra & Mahindra Ltd. 1.83 GAIL (India) Ltd. 1.83 Zee Entertainment Enterprises Ltd. 1.47 NTPC Ltd. 1.46 HCL Technologies Ltd. 1.42 Yes Bank Ltd. 0.94 Hindustan Unilever Ltd. 1.18 Industan Petroleum Corpn. Ltd. 0.90 Lakshmi Vilas Bank Ltd. 0.90 Bajaj Finance Ltd. 0.75 Oil And Natural Gas Corpn. Ltd. 0.74 Bajaj Auto Ltd. 0.71		
ICICI Bank Ltd. 3.29 Infosys Ltd. 2.80 Maruti Suzuki India Ltd. 2.78 Bharti Airtel Ltd. 2.13 Tata Motors Ltd. 2.07 Tata Consultancy Services Ltd. 2.02 State Bank of India 1.95 Kotak Mahindra Bank Ltd. 1.93 Sun Pharmaceutical Inds. Ltd. 1.90 Mahindra & Mahindra Ltd. 1.83 GAIL (India) Ltd. 1.83 Zee Entertainment Enterprises Ltd. 1.47 NTPC Ltd. 1.46 HCL Technologies Ltd. 1.42 Yes Bank Ltd. 1.32 Hindustan Unilever Ltd. 1.18 IndusInd Bank Ltd. 0.90 Baja Jinance Ltd. 0.75 Oil And Natural Gas Corpn. Ltd. 0.74 Bajaj Juto Ltd. 0.74		
Infosys Ltd. 2.80 Maruti Suzuki India Ltd. 2.78 Bharti Airtel Ltd. 2.13 Tata Motors Ltd. 2.07 Tata Motors Ltd. 2.07 Tata Motors Ltd. 2.02 State Bank of India 1.95 Kotak Mahindra Bank Ltd. 1.93 Sun Pharmaceutical Inds. Ltd. 1.90 Mahindra & Mahindra Ltd. 1.83 GAIL (India) Ltd. 1.83 Zee Entertainment Enterprises Ltd. 1.47 NTPC Ltd. 1.46 HCL Technologies Ltd. 1.42 Yes Bank Ltd. 1.32 Hindustan Unilever Ltd. 1.18 IndusInd Bank Ltd. 0.94 Hindustan Petroleum Corpn. Ltd. 0.90 Bajaj Finance Ltd. 0.75 Oil And Natural Gas Corpn. Ltd. 0.74 Bajaj Jinance Ltd. 0.74		
Maruti Suzuki India Ltd. 2.78 Bharti Airtel Ltd. 2.13 Tata Motors Ltd. 2.07 Tata Consultancy Services Ltd. 2.07 State Bank of India 1.95 Kotak Mahindra Bank Ltd. 1.93 Sun Pharmaceutical Inds. Ltd. 1.90 Mahindra & Mahindra Ltd. 1.83 GAIL (India) Ltd. 1.83 Zee Entertainment Enterprises Ltd. 1.47 NTPC Ltd. 1.46 Hindustan Unilever Ltd. 1.18 Industan Unilever Ltd. 1.18 Industan Petroleum Corpn. Ltd. 0.90 Bajaj Finance Ltd. 0.75 Oil And Natural Gas Corpn. Ltd. 0.74 Bajaj Auto Ltd. 0.71		
Bharti Airtel Ltd. 2.13 Tata Motors Ltd. 2.07 Tata Consultancy Services Ltd. 2.02 State Bank of India 1.95 Kotak Mahindra Bank Ltd. 1.93 Sun Pharmaceutical Inds. Ltd. 1.90 Mahindra & Mahindra Ltd. 1.83 GAIL (India) Ltd. 1.83 Zee Entertainment Enterprises Ltd. 1.47 NTPC Ltd. 1.46 Hic Technologies Ltd. 1.42 Yes Bank Ltd. 1.32 Hindustan Unilever Ltd. 1.18 Industan Bank Ltd. 0.94 Hindustan Petroleum Corpn. Ltd. 0.90 Bajaj Finance Ltd. 0.75 Oil And Natural Gas Corpn. Ltd. 0.74		
Tata Motors Ltd. 2.07 Tata Consultancy Services Ltd. 2.02 State Bank of India 1.95 Kotak Mahindra Bank Ltd. 1.93 Sun Pharmaceutical Inds. Ltd. 1.90 Mahindra & Mahindra Ltd. 1.83 GAIL (India) Ltd. 1.83 Zee Entertainment Enterprises Ltd. 1.47 NTPC Ltd. 1.46 HCL Technologies Ltd. 1.42 Yes Bank Ltd. 1.32 Hindustan Unilever Ltd. 1.18 Industan Bank Ltd. 0.94 Hindustan Petroleum Corpn. Ltd. 0.90 Bajaj Finance Ltd. 0.75 Oil And Natural Gas Corpn. Ltd. 0.74 Bajaj Auto Ltd. 0.71		
Tata Consultancy Services Ltd. 2.02 State Bank of India 1.95 Kotak Mahindra Bank Ltd. 1.93 Sun Pharmaceutical Inds. Ltd. 1.90 Mahindra & Mahindra Ltd. 1.83 GAIL (India) Ltd. 1.83 Zee Entertainment Enterprises Ltd. 1.47 NTPC Ltd. 1.46 HCL Technologies Ltd. 1.32 Hindustan Unilever Ltd. 1.18 IndusInd Bank Ltd. 0.94 Hindustan Petroleum Corpn. Ltd. 0.90 Bajaj Finance Ltd. 0.75 Oil And Natural Gas Corpn. Ltd. 0.74 Bajaj Auto Ltd. 0.71		
State Bank of India 1.95 Kotak Mahindra Bank Ltd. 1.93 Sun Pharmaceutical Inds. Ltd. 1.90 Mahindra & Mahindra Ltd. 1.83 GAIL (India) Ltd. 1.83 Zee Entertainment Enterprises Ltd. 1.47 NTPC Ltd. 1.46 HCL Technologies Ltd. 1.42 Yes Bank Ltd. 1.32 Hindustan Unilever Ltd. 1.18 IndusInd Bank Ltd. 0.94 Hindustan Petroleum Corpn. Ltd. 0.90 Bajaj Finance Ltd. 0.75 Oil And Natural Gas Corpn. Ltd. 0.74 Bajaj Auto Ltd. 0.71		
Kotak Mahindra Bank Ltd. 1.93 Sun Pharmaceutical Inds. Ltd. 1.90 Mahindra & Mahindra Ltd. 1.83 GAIL (India) Ltd. 1.83 Zee Entertainment Enterprises Ltd. 1.47 NTPC Ltd. 1.46 HCL Technologies Ltd. 1.42 Yes Bank Ltd. 1.32 Hindustan Unilever Ltd. 1.18 IndusInd Bank Ltd. 0.94 Hindustan Petroleum Corpn. Ltd. 0.90 Bajaj Finance Ltd. 0.75 Oil And Natural Gas Corpn. Ltd. 0.74 Bajaj Auto Ltd. 0.71		
Sun Pharmaceutical Inds. Ltd. 1.90 Mahindra & Mahindra Ltd. 1.83 GAIL (India) Ltd. 1.83 Zee Entertainment Enterprises Ltd. 1.47 NTPC Ltd. 1.46 HCL Technologies Ltd. 1.42 Yes Bank Ltd. 1.32 Hindustan Unilever Ltd. 1.18 Industnd Bank Ltd. 0.94 Hindustan Petroleum Corpn. Ltd. 0.90 Bajaj Finance Ltd. 0.75 Oil And Natural Gas Corpn. Ltd. 0.74 Bajaj Auto Ltd. 0.71		
Mahindra & Mahindra Ltd. 1.83 GAIL (India) Ltd. 1.83 Zee Entertainment Enterprises Ltd. 1.47 NTPC Ltd. 1.46 HCL Technologies Ltd. 1.42 Yes Bank Ltd. 1.32 Hindustan Unilever Ltd. 1.18 Industnd Bank Ltd. 0.94 Hindustan Petroleum Corpn. Ltd. 0.90 Lakshmi Vilas Bank Ltd. 0.90 Bajaj Finance Ltd. 0.75 Oil And Natural Gas Corpn. Ltd. 0.74 Bajaj Auto Ltd. 0.71		
GAIL (India) Ltd. 1.83 Zee Entertainment Enterprises Ltd. 1.47 NTPC Ltd. 1.46 HCL Technologies Ltd. 1.42 Yes Bank Ltd. 1.32 Hindustan Unilever Ltd. 1.18 IndusInd Bank Ltd. 0.94 Hindustan Petroleum Corpn. Ltd. 0.90 Bajaj Finance Ltd. 0.75 Oil And Natural Gas Corpn. Ltd. 0.74 Bajaj Auto Ltd. 0.71		
Zee Entertainment Enterprises Ltd. 1.47 NTPC Ltd. 1.46 HCL Technologies Ltd. 1.42 Yes Bank Ltd. 1.32 Hindustan Unilever Ltd. 1.18 Induslnd Bank Ltd. 0.94 Hindustan Petroleum Corpn. Ltd. 0.90 Lakshmi Vilas Bank Ltd. 0.90 Bajaj Finance Ltd. 0.75 Oil And Natural Gas Corpn. Ltd. 0.74 Bajaj Auto Ltd. 0.71		
NTPC Ltd. 1.46 HCL Technologies Ltd. 1.42 Yes Bank Ltd. 1.32 Hindustan Unilever Ltd. 1.18 Induslnd Bank Ltd. 0.94 Hindustan Petroleum Corpn. Ltd. 0.90 Lakshmi Vilas Bank Ltd. 0.90 Bajaj Finance Ltd. 0.75 Oil And Natural Gas Corpn. Ltd. 0.74 Bajaj Auto Ltd. 0.71		
HCL Technologies Ltd. 1.42 Yes Bank Ltd. 1.32 Hindustan Unilever Ltd. 1.18 IndusInd Bank Ltd. 0.94 Hindustan Petroleum Corpn. Ltd. 0.90 Lakshmi Vilas Bank Ltd. 0.90 Bajaj Finance Ltd. 0.75 Oil And Natural Gas Corpn. Ltd. 0.74 Bajaj Auto Ltd. 0.71	· · · · · · · · · · · · · · · · · · ·	
Yes Bank Ltd. 1.32 Hindustan Unilever Ltd. 1.18 IndusInd Bank Ltd. 0.94 Hindustan Petroleum Corpn. Ltd. 0.90 Lakshmi Vilas Bank Ltd. 0.90 Bajaj Finance Ltd. 0.75 Oil And Natural Gas Corpn. Ltd. 0.74 Bajaj jauto Ltd. 0.71		
Hindustan Unilever Ltd. 1.18 Industan Bank Ltd. 0.94 Hindustan Petroleum Corpn. Ltd. 0.90 Lakshmi Vilas Bank Ltd. 0.90 Bajaj Finance Ltd. 0.75 Oil And Natural Gas Corpn. Ltd. 0.74 Bajaj Auto Ltd. 0.71		
IndusInd Bank Ltd. 0.94 Hindustan Petroleum Corpn. Ltd. 0.90 Lakshmi Vilas Bank Ltd. 0.90 Bajaj Finance Ltd. 0.75 Oil And Natural Gas Corpn. Ltd. 0.74 Bajaj Auto Ltd. 0.71		
Hindustan Petroleum Corpn. Ltd. 0.90 Lakshmi Vilas Bank Ltd. 0.90 Bajaj Finance Ltd. 0.75 Oil And Natural Gas Corpn. Ltd. 0.74 Bajaj Auto Ltd. 0.71		
Lakshmi Vilas Bank Ltd. 0.90 Bajaj Finance Ltd. 0.75 Oil And Natural Gas Corpn. Ltd. 0.74 Bajaj Auto Ltd. 0.71		
Bajaj Finance Ltd. 0.75 Oil And Natural Gas Corpn. Ltd. 0.74 Bajaj Auto Ltd. 0.71		
Oil And Natural Gas Corpn. Ltd. 0.74 Bajaj Auto Ltd. 0.71		
Bajaj Auto Ltd. 0.71		
Ambuja Cements Ltd 0.66		
	Ambuja Cements Ltd.	0.66
Idea Cellular Ltd. 0.65		
Asian Paints Ltd. 0.65		
Lupin Ltd. 0.54		
Grasim Industries Ltd. 0.32		
6% Zee Telefilms 2022 0.22		
Aditya Birla Capital Limited 0.07	Aditya Birla Capital Limited	0.07
MMI, Deposits, CBLO & Others 2.22		2.22
Aditya Birla Sun Life Mutual Fund 1.53	Aditya Birla Sun Life Mutual Fund	1.53
Cash & Cash Equivalent 0.69	Cash & Cash Equivalent	0.69

Titanium 3 Fund

Government Securities	10.43
8.27% Government of India 2020	10.43
Corporate Debt	15.05
8.95% LIC Housing Finance Ltd. 2020	9.08
8.37% NABARD 2020	5.96
Equity	67.10
HDFC Bank Ltd.	5.59
Reliance Industries Ltd.	5.35
ITC Ltd.	4.70
Housing Development Finance Corpn. Ltd.	4.69
Larsen & Toubro Ltd.	3.78
ICICI Bank Ltd.	3.54
Maruti Suzuki India Ltd.	3.42
Infosys Ltd.	3.03
Bharti Airtel Ltd.	2.39
Tata Motors Ltd.	2.28
Tata Consultancy Services Ltd.	2.22
Sun Pharmaceutical Inds. Ltd.	2.09
Kotak Mahindra Bank Ltd.	2.08
Mahindra & Mahindra Ltd.	2.00
HCL Technologies Ltd.	1.66
NTPC Ltd.	1.64
GAIL (India) Ltd.	1.64
Zee Entertainment Enterprises Ltd.	1.62
State Bank of India	1.58
Yes Bank Ltd.	1.50

Hindustan Unilever Ltd.	1.41
IndusInd Bank Ltd.	1.06
Hindustan Petroleum Corpn. Ltd.	1.02
Bajaj Auto Ltd.	0.87
Bajaj Finance Ltd.	0.82
Oil And Natural Gas Corpn. Ltd.	0.81
Lakshmi Vilas Bank Ltd.	0.80
Idea Cellular Ltd.	0.79
Asian Paints Ltd.	0.73
Ambuja Cements Ltd. Lupin Ltd.	0.73
Grasim Industries Ltd.	0.39
6% Zee Telefilms 2022	0.18
Aditya Birla Capital Limited	0.09
	1
MMI, Deposits, CBLO & Others	7.42
Aditya Birla Sun Life Mutual Fund	2.07
Clearing Corporation Of India Ltd. 2018 Tata Mutual Fund	2.05
UTI Mutual Fund	0.78
Kotak MF	0.78
Cash & Cash Equivalent	0.60
	0.00
Foresight Fund - SP	
Government Securities	12.48
7.8% Government of India 2021	8.84
8.79% Government of India 2021	2.28
8.66% State Government Of Andhra Pradesh 2021	1.36
Corporate Debt	40.72
9.36% Power Finance Corpn. Ltd. 2021	6.91
8.54% NHPC Ltd. 2021	6.74
8.44% Rural Electrification Corpn. Ltd. 2021	6.72
8.93% Power Grid Corpn. Of India Ltd. 2021	6.13
8.6% India Infradebt Ltd 2021	5.66
9.57% Indian Railway Finance Corpn. Ltd. 2021	4.18
9.15% Export Import Bank Of India 2021	2.74
7.17% Reliance Industries Ltd. 2022	1.28
7.17% Reliance Industries Ltd. 2022 8.33% NTPC Ltd. 2021	1.28 0.27
7.17% Reliance Industries Ltd. 2022	
7.17% Reliance Industries Ltd. 2022 8.33% NTPC Ltd. 2021	0.27 0.09
7.17% Reliance Industries Ltd. 2022 8.33% NTPC Ltd. 2021 8.49% NTPC Ltd. 2025	0.27 0.09
7.17% Reliance Industries Ltd. 2022 8.33% NTPC Ltd. 2021 8.49% NTPC Ltd. 2025 Equity HDFC Bank Ltd. Housing Development Finance Corpn. Ltd.	0.27 0.09 40.73
7.17% Reliance Industries Ltd. 2022 8.33% NTPC Ltd. 2021 8.49% NTPC Ltd. 2025 Equity HDFC Bank Ltd. Housing Development Finance Corpn. Ltd. Reliance Industries Ltd.	0.27 0.09 40.73 3.52 3.19 3.10
7.17% Reliance Industries Ltd. 2022 8.33% NTPC Ltd. 2021 8.49% NTPC Ltd. 2025 Equity HDFC Bank Ltd. Housing Development Finance Corpn. Ltd. Reliance Industries Ltd. ITC Ltd.	0.27 0.09 40.73 3.52 3.19 3.10 2.62
7.17% Reliance Industries Ltd. 2022 8.33% NTPC Ltd. 2021 8.49% NTPC Ltd. 2025 Equity HDFC Bank Ltd. Housing Development Finance Corpn. Ltd. Reliance Industries Ltd. ITC Ltd. Larsen & Toubro Ltd.	0.27 0.09 40.73 3.52 3.19 3.10 2.62 2.05
7.17% Reliance Industries Ltd. 2022 8.33% NTPC Ltd. 2021 8.49% NTPC Ltd. 2025 Equity HDFC Bank Ltd. Housing Development Finance Corpn. Ltd. Reliance Industries Ltd. ITC Ltd. Larsen & Toubro Ltd. ICICI Bank Ltd.	0.27 0.09 40.73 3.52 3.19 3.10 2.62 2.05 2.05
7.17% Reliance Industries Ltd. 2022 8.33% NTPC Ltd. 2021 8.49% NTPC Ltd. 2025 Equity HDFC Bank Ltd. Housing Development Finance Corpn. Ltd. Reliance Industries Ltd. ITC Ltd. Larsen & Toubro Ltd. ICICI Bank Ltd. Maruti Suzuki India Ltd.	0.27 0.09 40.73 3.52 3.19 3.10 2.62 2.05 2.05 1.93
7.17% Reliance Industries Ltd. 2022 8.33% NTPC Ltd. 2021 8.49% NTPC Ltd. 2025 Equity HDFC Bank Ltd. Housing Development Finance Corpn. Ltd. Reliance Industries Ltd. ITC Ltd. Larsen & Toubro Ltd. ICICI Bank Ltd. Maruti Suzuki India Ltd. Infosys Ltd.	0.27 0.09 40.73 3.52 3.19 3.10 2.62 2.05 2.05 2.05 1.93 1.92
7.17% Reliance Industries Ltd. 2022 8.33% NTPC Ltd. 2021 8.49% NTPC Ltd. 2025 Equity HDFC Bank Ltd. Housing Development Finance Corpn. Ltd. Reliance Industries Ltd. ITC Ltd. Larsen & Toubro Ltd. ICICI Bank Ltd. Maruti Suzuki India Ltd. Infosys Ltd. Tata Consultancy Services Ltd.	0.27 0.09 40.7 3.52 3.19 3.10 2.62 2.05 2.05 1.93 1.92 1.38
7.17% Reliance Industries Ltd. 2022 8.33% NTPC Ltd. 2021 8.49% NTPC Ltd. 2025 Equity HDFC Bank Ltd. Housing Development Finance Corpn. Ltd. Reliance Industries Ltd. ITC Ltd. Larsen & Toubro Ltd. ICICI Bank Ltd. Maruti Suzuki India Ltd. Infosys Ltd. Tata Consultancy Services Ltd. Tata Motors Ltd.	0.27 0.09 40.73 3.52 3.19 3.10 2.62 2.05 2.05 1.93 1.92 1.38 1.36
7.17% Reliance Industries Ltd. 2022 8.33% NTPC Ltd. 2021 8.49% NTPC Ltd. 2025 Equity HDFC Bank Ltd. Housing Development Finance Corpn. Ltd. Reliance Industries Ltd. ITC Ltd. Larsen & Toubro Ltd. ICICI Bank Ltd. Maruti Suzuki India Ltd. Infosys Ltd. Tata Consultancy Services Ltd. Tata Motors Ltd. Kotak Mahindra Bank Ltd.	0.27 0.09 40.7: 3.52 3.19 3.10 2.62 2.05 2.05 1.93 1.92 1.38 1.36 1.32
7.17% Reliance Industries Ltd. 2022 8.33% NTPC Ltd. 2021 8.49% NTPC Ltd. 2025 Equity HDFC Bank Ltd. Housing Development Finance Corpn. Ltd. Reliance Industries Ltd. ITC Ltd. Larsen & Toubro Ltd. ICICI Bank Ltd. Maruti Suzuki India Ltd. Infosys Ltd. Tata Consultancy Services Ltd. Tata Motors Ltd.	0.27 0.09 40.7: 3.52 3.19 3.10 2.62 2.05 2.05 1.93 1.92 1.38 1.36 1.32
7.17% Reliance Industries Ltd. 2022 8.33% NTPC Ltd. 2021 8.49% NTPC Ltd. 2025 Equity HDFC Bank Ltd. Housing Development Finance Corpn. Ltd. Reliance Industries Ltd. ITC Ltd. Larsen & Toubro Ltd. ICICI Bank Ltd. Maruti Suzuki India Ltd. Infosys Ltd. Tata Consultancy Services Ltd. Tata Motors Ltd. Kotak Mahindra Bank Ltd. State Bank of India	0.27 0.09 40.7: 3.52 3.19 3.10 2.62 2.05 2.05 2.05 2.05 1.93 1.92 1.38 1.36 1.32 1.28
7.17% Reliance Industries Ltd. 2022 8.33% NTPC Ltd. 2021 8.49% NTPC Ltd. 2025 Equity HDFC Bank Ltd. Housing Development Finance Corpn. Ltd. Reliance Industries Ltd. ITC Ltd. Larsen & Toubro Ltd. ICICI Bank Ltd. CICI Bank Ltd. Maruti Suzuki India Ltd. Infosys Ltd. Tata Motors Ltd. Tata Motors Ltd. Kotak Mahindra Bank Ltd. State Bank of India GAIL (India) Ltd. Mahindra & Mahindra Ltd.	0.27 0.09 40.7: 3.52 3.19 3.10 2.62 2.05 2.05 1.93 1.92 1.38 1.36 1.32 1.28 1.21
7.17% Reliance Industries Ltd. 2022 8.33% NTPC Ltd. 2021 8.49% NTPC Ltd. 2025 Equity HDFC Bank Ltd. Housing Development Finance Corpn. Ltd. Reliance Industries Ltd. ITC Ltd. Larsen & Toubro Ltd. ICICI Bank Ltd. Maruti Suzuki India Ltd. Infosys Ltd. Tata Consultancy Services Ltd. Tata Motors Ltd. Kotak Mahindra Bank Ltd. State Bank of India GAIL (India) Ltd. Mahindra & Mahindra Ltd. Sun Pharmaceutical Inds. Ltd. Bharti Airtel Ltd.	0.27 0.09 40.7: 3.52 3.19 3.10 2.62 2.05 2.05 1.93 1.92 1.38 1.36 1.32 1.28 1.21 1.20 1.18
7.17% Reliance Industries Ltd. 2022 8.33% NTPC Ltd. 2021 8.49% NTPC Ltd. 2025 Equity HDFC Bank Ltd. Housing Development Finance Corpn. Ltd. Reliance Industries Ltd. ITC Ltd. Larsen & Toubro Ltd. ICICI Bank Ltd. Maruti Suzuki India Ltd. Infosys Ltd. Tata Motors Ltd. Tata Motors Ltd. Kotak Mahindra Bank Ltd. State Bank of India GAIL (India) Ltd. Mahindra & Mahindra Ltd. Sun Pharmaceutical Inds. Ltd. Bharti Airtel Ltd.	0.27 0.09 40.7: 3.52 3.19 3.10 2.62 2.05 2.05 2.05 1.93 1.92 1.38 1.36 1.32 1.28 1.21 1.20 1.18 1.111
7.17% Reliance Industries Ltd. 2022 8.33% NTPC Ltd. 2021 8.49% NTPC Ltd. 2025 Equity HDFC Bank Ltd. Housing Development Finance Corpn. Ltd. Reliance Industries Ltd. ITC Ltd. Larsen & Toubro Ltd. ITC Ltd. Larsen & Toubro Ltd. ICICI Bank Ltd. Maruti Suzuki India Ltd. Infoşys Ltd. Tata Motors Ltd. Kotak Mahindra Bank Ltd. State Bank of India GAIL (India) Ltd. Mahindra & Mahindra Ltd. Sun Pharmaceutical Inds. Ltd. Bharti Airtel Ltd. NTPC Ltd. Zee Entertainment Enterprises Ltd.	0.27 0.09 40.7: 3.52 2.05 2.05 2.05 1.93 1.92 1.38 1.36 1.32 1.22 1.28 1.21 1.20 1.18 1.11
7.17% Reliance Industries Ltd. 2022 8.33% NTPC Ltd. 2021 8.49% NTPC Ltd. 2025 Equity HDFC Bank Ltd. Housing Development Finance Corpn. Ltd. Reliance Industries Ltd. ITC Ltd. Larsen & Toubro Ltd. ICICI Bank Ltd. Maruti Suzuki India Ltd. Infosys Ltd. Tata Motors Ltd. Kotak Mahindra Bank Ltd. State Bank of India GAIL (India) Ltd. Mahindra & Mahindra Ltd. Sun Pharmaceutical Inds. Ltd. Bharti Airtel Ltd. NTPC Ltd. Zee Entertainment Enterprises Ltd. HCL Technologies Ltd.	0.27 0.09 40.7: 3.52 3.19 3.10 2.62 2.05 2.05 2.05 1.93 1.92 1.38 1.36 1.32 1.28 1.21 1.20 1.18 1.11 1.00 9.96 0.95
7.17% Reliance Industries Ltd. 2022 8.33% NTPC Ltd. 2021 8.49% NTPC Ltd. 2025 Equity HDFC Bank Ltd. Housing Development Finance Corpn. Ltd. Reliance Industries Ltd. ITC Ltd. Larsen & Toubro Ltd. (ICIC Bank Ltd. (ICIC Bank Ltd. Maruti Suzuki India Ltd. Infosys Ltd. Tata Motors Ltd. Tata Motors Ltd. Kotak Mahindra Bank Ltd. State Bank of India GALL (India) Ltd. Mahindra & Mahindra Ltd. Sun Pharmaceutical Inds. Ltd. Bharti Airtel Ltd. NTPC Ltd. Zee Entertainment Enterprises Ltd. HCL Technologies Ltd. Yes Bank Ltd.	0.27 0.09 40.7: 3.52 2.05 2.05 2.05 2.05 1.93 1.92 1.38 1.36 1.32 1.28 1.21 1.20 1.18 1.21 1.20 1.18 1.21 0.96 0.95 0.78
7.17% Reliance Industries Ltd. 2022 8.33% NTPC Ltd. 2021 8.49% NTPC Ltd. 2025 Equity HDFC Bank Ltd. Housing Development Finance Corpn. Ltd. Reliance Industries Ltd. ITC Ltd. Larsen & Toubro Ltd. ICICI Bank Ltd. Maruti Suzuki India Ltd. Infosys Ltd. Tata Consultancy Services Ltd. Tata Consultancy Services Ltd. Tata Motors Ltd. Kotak Mahindra Bank Ltd. State Bank of India GAIL (India) Ltd. Mahindra & Mahindra Ltd. Sun Pharmaceutical Inds. Ltd. Bharti Airtel Ltd. NTPC Ltd. Zee Entertainment Enterprises Ltd. HCL Technologies Ltd. Yes Bank Ltd.	0.27 0.09 40.7: 3.52 2.05 2.05 2.05 1.93 1.92 1.38 1.32 1.28 1.21 1.20 1.18 1.21 1.20 1.18 1.21 1.20 1.18 1.21 2.05 2.05 2.05 2.05 2.05 2.05 2.05 2.05
7.17% Reliance Industries Ltd. 2022 8.33% NTPC Ltd. 2021 8.49% NTPC Ltd. 2025 Equity HDFC Bank Ltd. Housing Development Finance Corpn. Ltd. Reliance Industries Ltd. ITC Ltd. Larsen & Toubro Ltd. ICICI Bank Ltd. Maruti Suzuki India Ltd. Infosys Ltd. Tata Motors Ltd. Kotak Mahindra Bank Ltd. State Bank of India GAIL (India) Ltd. Mahindra & Mahindra Ltd. State Bank India Ltd. Mahindra & Mahindra Ltd. State Bank India Ltd. Banti Airtel Ltd. MTPC Ltd. Zee Entertainment Enterprises Ltd. HCL Technologies Ltd. Yes Bank Ltd. Hindustan Unilever Ltd. Bajaj Auto Ltd.	0.27 0.09 40.7: 3.52 2.05 2.05 2.05 1.93 1.92 1.38 1.36 1.32 1.28 1.21 1.20 1.18 1.11 1.03 0.96 0.95 0.78 0.74
7.17% Reliance Industries Ltd. 2022 8.33% NTPC Ltd. 2021 8.49% NTPC Ltd. 2025 Equity HDFC Bank Ltd. Housing Development Finance Corpn. Ltd. Reliance Industries Ltd. ITC Ltd. Larsen & Toubro Ltd. ITC Ltd. Larsen & Toubro Ltd. ICICI Bank Ltd. Maruti Suzuki India Ltd. Infosys Ltd. Tata Consultancy Services Ltd. Tata Motors Ltd. Kotak Mahindra Bank Ltd. State Bank of India GAIL (India) Ltd. Mahindra & Mahindra Ltd. State Bank of India GAIL (India) Ltd. Bharti Airtel Ltd. NTPC Ltd. Zee Entertainment Enterprises Ltd. HCL Technologies Ltd. Yes Bank Ltd. Hindustan Unilever Ltd. Bajaj Auto Ltd. Asian Paints Ltd.	0.27 0.09 40.7: 3.52 3.19 3.10 2.65 2.05 2.05 2.05 1.93 1.92 1.38 1.32 1.28 1.22 1.28 1.21 1.20 1.18 1.11 1.00 5.078 0.95 0.78 0.74 0.68 0.066
7.17% Reliance Industries Ltd. 2022 8.33% NTPC Ltd. 2021 8.49% NTPC Ltd. 2025 Equity HDFC Bank Ltd. Housing Development Finance Corpn. Ltd. Reliance Industries Ltd. ITC Ltd. Larsen & Toubro Ltd. ITC Ltd. Larsen & Toubro Ltd. ICICI Bank Ltd. Maruti Suzuki India Ltd. Infosys Ltd. Tata Consultancy Services Ltd. Tata Motors Ltd. Kotak Mahindra Bank Ltd. State Bank of India GAIL (India) Ltd. Mahindra & Mahindra Ltd. State Bank of India GAIL (India) Ltd. Bharti Airtel Ltd. NTPC Ltd. Zee Entertainment Enterprises Ltd. HCL Technologies Ltd. Yes Bank Ltd. Hindustan Unilever Ltd. Bajaj Auto Ltd. Asian Paints Ltd.	0.27 0.09 40.7: 3.52 3.19 3.10 2.62 2.05 2.05 2.05 1.93 1.92 1.38 1.36 1.32 1.28 1.21 1.20 1.18
7.17% Reliance Industries Ltd. 2022 8.33% NTPC Ltd. 2021 8.49% NTPC Ltd. 2025 Equity HDFC Bank Ltd. Housing Development Finance Corpn. Ltd. Reliance Industries Ltd. ITC Ltd. Larsen & Toubro Ltd. ICICI Bank Ltd. Maruti Suzuki India Ltd. Infosys Ltd. Tata Consultancy Services Ltd. Tata Consultancy Services Ltd. Tata Motors Ltd. Kotak Mahindra Bank Ltd. State Bank of India GAIL (India) Ltd. Mahindra & Mahindra Ltd. Sun Pharmaceutical Inds. Ltd. Bharti Airtel Ltd. NTPC Ltd. Zee Entertainment Enterprises Ltd. HCL Technologies Ltd. Yes Bank Ltd. Hindustan Unilever Ltd. Bajaj Auto Ltd. Asian Paints Ltd. Hindustan Petroleum Corpn. Ltd. Lakshmi Vilas Bank Ltd. Bajaj Finance Ltd.	0.27 0.09 40.73 3.52 2.05 2.05 2.05 1.93 1.92 1.38 1.32 1.28 1.21 1.20 1.18 1.21 1.20 0.95 0.78 0.74 0.666 0.62
7.17% Reliance Industries Ltd. 2022 8.33% NTPC Ltd. 2021 8.49% NTPC Ltd. 2025 Equity HDFC Bank Ltd. Housing Development Finance Corpn. Ltd. Reliance Industries Ltd. ITC Ltd. Larsen & Toubro Ltd. Larsen & Toubro Ltd. ICICI Bank Ltd. Martti Suzuki India Ltd. Infosys Ltd. Tata Consultancy Services Ltd. Tata Motors Ltd. Kotak Mahindra Bank Ltd. State Bank of India GAIL (India) Ltd. Mahindra & Mahindra Ltd. State Bank of India GAIL (India) Ltd. Mahindra & Mahindra Ltd. State Bank of India GAIL (India) Ltd. Mahindra & Mahindra Ltd. State Bank India Ltd. Bharti Airtel Ltd. NTPC Ltd. Zee Entertainment Enterprises Ltd. HCL Technologies Ltd. Yes Bank Ltd. Hindustan Unilever Ltd. Bajaj Auto Ltd. Asian Paints Ltd. Hindustan Petroleum Corpn. Ltd. Lakshmi Vilas Bank Ltd. Bajaj Finance Ltd. Lupin Ltd.	0.27 0.09 40.73 3.52 2.05 2.05 2.05 1.93 1.92 1.38 1.36 1.32 1.28 1.21 1.20 1.18 1.21 1.20 1.18 1.21 1.20 1.28 0.95 0.95 0.78 0.74 0.68 0.662 0.52 0.51
7.17% Reliance Industries Ltd. 2022 8.33% NTPC Ltd. 2021 8.49% NTPC Ltd. 2025 Equity HDFC Bank Ltd. Housing Development Finance Corpn. Ltd. Reliance Industries Ltd. ITC Ltd. Larsen & Toubro Ltd. ICICI Bank Ltd. Maruti Suzuki India Ltd. Infosys Ltd. Tata Motors Ltd. Kotak Mahindra Bank Ltd. State Bank of India GAIL (India) Ltd. Mahindra & Mahindra Ltd. State Bank of India GAIL (India) Ltd. Mahindra & Mahindra Ltd. Sun Pharmaceutical Inds. Ltd. Bharti Airtel Ltd. NTPC Ltd. Zee Entertainment Enterprises Ltd. HCL Technologies Ltd. Yes Bank Ltd. Hindustan Unilever Ltd. Bajaj Auto Ltd. Asian Paints Ltd. Hindustan Petroleum Corpn. Ltd. Lakshmi Vilas Bank Ltd. Bajaj Finance Ltd. Lupin Ltd. Dil And Natural Gas Corpn. Ltd.	0.27 0.09 40.7: 3.52 2.05 2.05 2.05 1.93 1.92 1.38 1.32 1.28 1.21 1.20 1.18 1.11 1.00 0.95 0.78 0.74 0.68 0.66 0.62 0.59 0.52 0.51 0.48
7.17% Reliance Industries Ltd. 2022 8.33% NTPC Ltd. 2021 8.49% NTPC Ltd. 2025 Equity HDFC Bank Ltd. Housing Development Finance Corpn. Ltd. Reliance Industries Ltd. ITC Ltd. Larsen & Toubro Ltd. ITC Ltd. Larsen & Toubro Ltd. ICICI Bank Ltd. Maruti Suzuki India Ltd. Infosys Ltd. Tata Consultancy Services Ltd. Tata Motors Ltd. Kotak Mahindra Bank Ltd. State Bank of India GAIL (India) Ltd. Mahindra & Mahindra Ltd. State Bank of India GAIL (India) Ltd. Mahindra & Mahindra Ltd. Sun Pharmaceutical Inds. Ltd. Bharti Airtel Ltd. NTPC Ltd. Zee Entertainment Enterprises Ltd. HCL Technologies Ltd. Yes Bank Ltd. Hindustan Unilever Ltd. Bajaj Auto Ltd. Asian Paints Ltd. Hindustan Petroleum Corpn. Ltd. Lakshmi Vilas Bank Ltd. Baja Finance Ltd. Lupin Ltd. Oi And Natural Gas Corpn. Ltd. Idea Cellular Ltd.	0.27 0.09 40.73 3.52 2.05 2.05 2.05 1.93 1.92 1.38 1.32 1.28 1.21 1.20 1.18 1.32 1.28 1.21 1.20 0.95 0.78 0.74 0.68 0.66 0.652 0.52 0.51 0.52
7.17% Reliance Industries Ltd. 2022 8.33% NTPC Ltd. 2021 8.49% NTPC Ltd. 2025 Equity HDFC Bank Ltd. Housing Development Finance Corpn. Ltd. Reliance Industries Ltd. ITC Ltd. Larsen & Toubro Ltd. ICICI Bank Ltd. ICICI Bank Ltd. ICICI Bank Ltd. ICICI Bank Ltd. ICICI Bank Ltd. Infosys Ltd. Tata Consultancy Services Ltd. Tata Motors Ltd. Kotak Mahindra Bank Ltd. State Bank of India GAIL (India) Ltd. Mahindra & Mahindra Ltd. State Bank of India GAIL (India) Ltd. Mahindra & Mahindra Ltd. State Bank of India GAIL (India) Ltd. Mahindra & Mahindra Ltd. Sun Pharmaceutical Inds. Ltd. Bharti Airtel Ltd. NTPC Ltd. Zee Entertainment Enterprises Ltd. HCL Technologies Ltd. Yes Bank Ltd. Hindustan Unilever Ltd. Bajaj Auto Ltd. Asian Paints Ltd. Hindustan Petroleum Corpn. Ltd. Lakshmi Vilas Bank Ltd. Bajaj Finance Ltd. Lupin Ltd. Dil And Natural Gas Corpn. Ltd. Idea Cellular Ltd. Indusland Bank Ltd.	0.27 0.09 40.7: 3.52 3.19 3.10 2.62 2.05 1.93 1.92 1.38 1.36 1.32 1.28 1.21 1.20 1.18 1.21 1.20 1.18 1.21 1.20 0.95 0.95 0.78 0.74 0.68 0.662 0.59 0.52 0.51 0.44 0.44
7.17% Reliance Industries Ltd. 2022 8.33% NTPC Ltd. 2021 8.49% NTPC Ltd. 2025 Equity HDFC Bank Ltd. Housing Development Finance Corpn. Ltd. Reliance Industries Ltd. ITC Ltd. Larsen & Toubro Ltd. ICICI Bank Ltd. Maruti Suzuki India Ltd. Infosys Ltd. Tata Consultancy Services Ltd. Tata Consultancy Services Ltd. Tata Motors Ltd. Kotak Mahindra Bank Ltd. State Bank of India GAIL (India) Ltd. Mahindra & Mahindra Ltd. Sun Pharmaceutical Inds. Ltd. Bharti Airtel Ltd. NTPC Ltd. Zee Entertainment Enterprises Ltd. HCL Technologies Ltd. Yes Bank Ltd. Hindustan Unilever Ltd. Bajaj Auto Ltd. Asian Paints Ltd. Hindustan Petroleum Corpn. Ltd. Lakshmi Vilas Bank Ltd. Bajaj Finance Ltd. Lupin Ltd. Oil And Natural Gas Corpn. Ltd. Idea Cellular Ltd. Industal Bank Ltd. Ambuja Cements Ltd.	0.27 0.09 40.73 3.52 2.05 2.05 2.05 1.93 1.92 1.38 1.36 1.32 1.28 1.21 1.20 1.18 1.21 1.20 1.18 1.21 1.20 1.18 0.96 0.95 0.74 0.68 0.65 0.652 0.52 0.51 0.48 0.44 0.44
7.17% Reliance Industries Ltd. 2022 8.33% NTPC Ltd. 2021 8.49% NTPC Ltd. 2025 Equity HDFC Bank Ltd. Housing Development Finance Corpn. Ltd. Reliance Industries Ltd. ITC Ltd. Larsen & Toubro Ltd. ICIC Bank Ltd. Maruti Suzuki India Ltd. Infosys Ltd. Tata Motors Ltd. Kotak Mahindra Bank Ltd. State Bank of India GAIL (India) Ltd. Mahindra & Mahindra Ltd. State Bank of India GAIL (India) Ltd. Mahindra & Mahindra Ltd. State Bank of India GAIL (India) Ltd. Mahindra & Mahindra Ltd. Sun Pharmaceutical Inds. Ltd. Bharti Airtel Ltd. NTPC Ltd. Zee Entertainment Enterprises Ltd. HCL Technologies Ltd. Yes Bank Ltd. Hindustan Unilever Ltd. Bajaj Auto Ltd. Asian Paints Ltd. Hindustan Petroleum Corpn. Ltd. Lakshmi Vilas Bank Ltd. Dil And Natural Gas Corpn. Ltd. Idea Cellular Ltd. Induslnd Bank Ltd. Ambuja Cements Ltd. Grasim Industries Ltd.	0.27 0.09 40.73 3.52 2.05 2.05 2.05 1.93 1.92 1.38 1.36 1.36 1.32 1.28 1.21 1.20 1.18 1.11 1.03 0.96 0.95 0.78 0.78 0.68 0.66 0.62 0.59 0.52 0.51 0.48 0.44 0.43 0.30
7.17% Reliance Industries Ltd. 2022 8.33% NTPC Ltd. 2021 8.49% NTPC Ltd. 2025 Equity HDFC Bank Ltd. Housing Development Finance Corpn. Ltd. Reliance Industries Ltd. ITC Ltd. Larsen & Toubro Ltd. ICL Bank Ltd. Maruti Suzuki India Ltd. Infosys Ltd. Tata Consultancy Services Ltd. Tata Motors Ltd. Kotak Mahindra Bank Ltd. State Bank of India GAIL (India) Ltd. Mahindra & Mahindra Ltd. State Bank of India GAIL (India) Ltd. Baharti Airtel Ltd. Mahindra & Mahindra Ltd. Sun Pharmaceutical Inds. Ltd. Bharti Airtel Ltd. NTPC Ltd. Zee Entertainment Enterprises Ltd. HCL Technologies Ltd. Yes Bank Ltd. Hindustan Unilever Ltd. Bajaj Auto Ltd. Asian Paints Ltd. Hindustan Petroleum Corpn. Ltd. Lakshmi Vilas Bank Ltd. Dil And Natural Gas Corpn. Ltd. Idea Cellular Ltd. Industan Bank Ltd. Mahuja Cements Ltd. Grasim Industries Ltd. Gw Zee Telefilms 2022	0.27 0.09 40.7: 3.52 3.19 3.10 2.65 2.05 2.05 1.93 1.92 1.38 1.32 1.28 1.21 1.20 1.18 1.11 1.20 1.18 0.96 0.95 0.78 0.74 0.68 0.66 0.62 0.59 0.52 0.51 0.44 0.44 0.44 0.43 0.30 0.012
7.17% Reliance Industries Ltd. 2022 8.33% NTPC Ltd. 2021 8.49% NTPC Ltd. 2025 Equity HDFC Bank Ltd. Housing Development Finance Corpn. Ltd. Reliance Industries Ltd. ITC Ltd. Larsen & Toubro Ltd. ICIC Bank Ltd. Maruti Suzuki India Ltd. Infosys Ltd. Tata Consultancy Services Ltd. Tata Consultancy Services Ltd. Tata Motors Ltd. Kotak Mahindra Bank Ltd. State Bank of India GAIL (India) Ltd. Mahindra & Mahindra Ltd. State Bank of India GAIL (India) Ltd. Mahindra & Mahindra Ltd. State Bank of India GAIL (India) Ltd. Mahindra & Mahindra Ltd. State Bank Jtd. Mahindra & Mahindra Ltd. Barti Airtel Ltd. NTPC Ltd. Zee Entertainment Enterprises Ltd. HCL Technologies Ltd. Yes Bank Ltd. Hindustan Unilever Ltd. Bajaj Auto Ltd. Asian Paints Ltd. Hindustan Petroleum Corpn. Ltd. Lakshmi Vilas Bank Ltd. Bajaj Finance Ltd. Lupin Ltd. Oil And Natural Gas Corpn. Ltd. Idea Cellular Ltd. Indusland Bank Ltd. Arabuja Cements Ltd. Grasim Industries Ltd. Grasim Industries Ltd. Gw Zee Telefilms 2022 Aditya Birla Capital Limited	0.27 0.09 40.7: 3.52 2.05 2.05 2.05 1.93 1.92 1.38 1.36 1.32 1.28 1.22 1.28 1.36 1.32 1.28 1.32 1.28 1.36 0.95 0.95 0.95 0.78 0.95 0.78 0.66 0.62 0.59 0.52 0.51 0.44 0.68 0.64 0.65 0.59 0.52 0.51 0.44 0.68
7.17% Reliance Industries Ltd. 2022 8.33% NTPC Ltd. 2021 8.49% NTPC Ltd. 2025 Equity HDFC Bank Ltd. Housing Development Finance Corpn. Ltd. Reliance Industries Ltd. ITC Ltd. Larsen & Toubro Ltd. ICIC Bank Ltd. Maruti Suzuki India Ltd. Infosys Ltd. Tata Consultancy Services Ltd. Tata Consultancy Services Ltd. Tata Motors Ltd. Kotak Mahindra Bank Ltd. State Bank of India GAIL (India) Ltd. Mahindra & Mahindra Ltd. State Bank Itd. Mahindra & Mahindra Ltd. State Bank Ltd. Barti Airtel Ltd. NTPC Ltd. Zee Entertainment Enterprises Ltd. HCL Technologies Ltd. Yes Bank Ltd. Hindustan Unilever Ltd. Bajaj Finance Ltd. Lakshmi Vilas Bank Ltd. Bajaj Finance Ltd. Lupin Ltd. Dil And Natural Gas Corpn. Ltd. Idea Cellular Ltd. Induslnd Bank Ltd. Ambuja Cements Ltd. Grasim Industries Ltd. Grasim Industries Ltd. Grasim Industries Ltd. Gw Zee Telefilms 2022 Aditya Birla Capital Limited MMI, Deposits, CBL0 & Others	0.27 0.09 40.7: 3.52 2.05 2.05 2.05 1.93 1.92 1.38 1.32 1.28 1.21 1.20 1.18 1.11 1.03 0.96 0.95 0.78 0.74 0.68 0.66 0.62 0.59 0.52 0.51 0.44 0.63 0.44 0.63 0.30 0.30 0.30 0.30 0.44 0.45 0.45
7.17% Reliance Industries Ltd. 2022 8.33% NTPC Ltd. 2021 8.49% NTPC Ltd. 2025 Equity HDFC Bank Ltd. Housing Development Finance Corpn. Ltd. Reliance Industries Ltd. ITC Ltd. Larsen & Toubro Ltd. ICIC Bank Ltd. Maruti Suzuki India Ltd. Infosys Ltd. Tata Consultancy Services Ltd. Tata Consultancy Services Ltd. Tata Motors Ltd. Kotak Mahindra Bank Ltd. State Bank of India GAIL (India) Ltd. Mahindra & Mahindra Ltd. State Bank of India GAIL (India) Ltd. Mahindra & Mahindra Ltd. State Bank of India GAIL (India) Ltd. Mahindra & Mahindra Ltd. State Bank Jtd. Mahindra & Mahindra Ltd. Barti Airtel Ltd. NTPC Ltd. Zee Entertainment Enterprises Ltd. HCL Technologies Ltd. Yes Bank Ltd. Hindustan Unilever Ltd. Bajaj Auto Ltd. Asian Paints Ltd. Hindustan Petroleum Corpn. Ltd. Lakshmi Vilas Bank Ltd. Bajaj Finance Ltd. Lupin Ltd. Oil And Natural Gas Corpn. Ltd. Idea Cellular Ltd. Indusland Bank Ltd. Arabuja Cements Ltd. Grasim Industries Ltd. Grasim Industries Ltd. Gw Zee Telefilms 2022 Aditya Birla Capital Limited	0.27 0.09 40.73 3.52 2.05 2.05 2.05 1.93 1.92 1.38 1.36 1.32 1.28 1.21 1.20 1.18 1.21 1.20 1.18 1.21 1.20 1.18 0.96 0.95 0.74 0.68 0.65 0.652 0.52 0.51 0.48 0.44 0.44

Cash & Cash Equivalent	1.75
Foresight Fund - FP	
Government Securities	18.15
7.8% Government of India 2021	9.01
8.79% Government of India 2021 7.94% Government of India 2021	3.44
8.66% State Government Of Andhra Pradesh 2021	1.02
6.65% Government of India 2023	0.51
8.56% State Government Of Andhra Pradesh 2021 7.8% Government of India 2020	0.42
10.25% Government of India 2021	0.21
8.15% Government of India 2022 8.24% Government of India 2018	0.19
6.35% Government of India 2020	0.13
6.05% Government of India 2019	0.11
8.12% Government of India 2020 6.9% Government of India 2019	0.11
8.2% Government of India 2023	0.10
8.13% Government of India 2022	0.06
8.2% Government of India 2022 8.27% Government of India 2020	0.05
8.19% Government of India 2020	0.04
8.08% Government of India 2022	0.04
5.64% Government of India 2019 5.69% Government of India 2018	0.04
8.83% Government of India 2023	0.02
8.35% Government of India 2022	0.000
7.16% Government of India 2023	0.000
Corporate Debt	41.02
9.57% Indian Railway Finance Corpn. Ltd. 2021 8.33% NTPC Ltd. 2021	3.67
8.44% Rural Electrification Corpn. Ltd. 2021	1.68
8.55% Power Finance Corpn. Ltd. 2021	1.65
8.54% NHPC Ltd. 2021 9.61% Power Finance Corpn. Ltd. 2021	1.48
9.75% Larsen & Toubro Ltd. 2022	1.10
7.5% Power Finance Corpn. Ltd. 2021	1.02
9.48% Rural Electrification Corpn. Ltd. 2021 9.9% Housing Development Finance Corpn. Ltd. 2021	0.89
9.3% Export Import Bank Of India 2022	0.87
8.49% NHPC Ltd. 2021	0.84
Rural Electrification Corpn. Ltd. 2020 7.6% Tata Sons Ltd. 2021	0.83
7.6% Axis Bank Ltd. 2023	0.82
9.25% Power Grid Corpn. Of India Ltd. 2018	0.67
9.9% Housing Development Finance Corpn. Ltd. 2021 9.6% LIC Housing Finance Ltd. 2021	0.66
9.4% Rural Electrification Corpn. Ltd. 2021	0.65
8.1% NTPC Ltd. 2021	0.63
9.36% Power Finance Corpn. Ltd. 2021	0.47
9.15% Export Import Bank 0f India 2022 National Housing Bank 2019	0.46
8.93% Power Grid Corpn. Of India Ltd. 2021	0.45
9.95% Indian Railway Finance Corpn. Ltd. 2022	0.45
9.3% LIC Housing Finance Ltd. 2022 9.25% Power Grid Corpn. 0f India Ltd. 2021	0.44
9.15% Export Import Bank Of India 2021	0.43
9.35% Power Grid Corpn. Of India Ltd. 2020	0.43
8.84% Power Grid Corpn. 0f India Ltd. 2021 8.5% NHPC Ltd. 2021	0.43
8.2% Power Grid Corpn. Of India Ltd. 2022	0.42
7.66% LIC Housing Finance Ltd. 2021	0.41
8.4% Larsen & Toubro Ltd. 2020 8.68% Aditya Birla Nuvo Ltd. 2020	0.40
9% Export Import Bank Of India 2019	0.37
8.55% Tata Sons Ltd. 2020	0.37
9.74% Tata Sons Ltd. 2024 9.95% State Bank of India 2026	0.36
8.64% Indian Railway Finance Corpn. Ltd. 2021	0.35
8.84% Power Grid Corpn. Of India Ltd. 2018	0.33
9.02% Rural Electrification Corpn. Ltd. 2022 8.49% NHPC Ltd. 2020	0.28
8.37% NABARD 2020	0.23
9.39% Rural Electrification Corpn. Ltd. 2019	0.23
9.18% Nuclear Power Corpn. Of India Ltd. 2025 9.95% Food Corporation Of India 2022	0.22
9.25% Power Grid Corpn. Of India Ltd. 2022	0.22
9.64% Power Grid Corpn. Of India Ltd. 2021	0.22

		(/0)
1.75	9.81% Power Finance Corpn. Ltd. 2018	0.22
1.7 5	9.1% L&T Shipbuilding Ltd 2023	0.22
	9.27% Indian Railway Finance Corpn. Ltd. 2021	0.22
18.15	9.04% Export Import Bank Of India 2022	0.22
9.01	9.3% Power Grid Corpn. Of India Ltd. 2021	0.22
3.44	8.85% Tata Sons Ltd. 2023	0.22
2.00	9.18% Power Finance Corpn. Ltd. 2021	0.21
1.02	8.85% Power Grid Corpn. Of India Ltd. 2022 9.15% Export Import Bank Of India 2021	0.21
0.51	9.15% Export Import Bank Of India 2021	0.21
0.42	8.85% Power Grid Corpn. Of India Ltd. 2021	0.21
0.29	8.9% LIC Housing Finance Ltd. 2020	0.21
0.21	8.5% NHPC Ltd. 2022	0.21
0.19	8.85% NHPC Ltd. 2020	0.21
0.17	8.4% Power Grid Corpn. Of India Ltd. 2021	0.21
0.13	8.5% Indian Railway Finance Corpn. Ltd. 2020	0.21
0.11	7.93% Power Grid Corpn. Of India Ltd. 2022	0.21
0.10	7.58% PNB Housing Finance Limited 2021	0.21
0.10	7.5% ICICI Home Finance Co. Ltd. 2020	0.21
0.06	7.17% Reliance Industries Ltd. 2022 6.99% Ultratech Cement Ltd. 2021	0.20
0.05	9.35% Power Grid Corpn. Of India Ltd. 2021	0.20
0.05	8.36% Power Finance Corpn. Ltd. 2020	0.19
0.04	9.35% Rural Electrification Corpn. Ltd. 2020	0.17
0.04	9.2% Power Finance Corpn. Ltd. 2021	0.13
0.04	8.85% NHPC Ltd. 2019	0.13
0.03	9.15% Export Import Bank Of India 2021	0.13
0.02	9.3% Power Grid Corpn. Of India Ltd. 2019	0.11
0.000	10.6% Indian Railway Finance Corpn. Ltd. 2018	0.10
	8.4% Power Grid Corpn. Of India Ltd. 2023	0.10
1.02	10.1% Power Grid Corpn. Of India Ltd. 2021	0.10
3.67	8.95% LIC Housing Finance Ltd. 2020	0.09
2.09	8.7% Power Finance Corpn. Ltd. 2020	0.09
1.68	9.25% LIC Housing Finance Ltd. 2022 9.25% Power Grid Corpn. Of India Ltd. 2019	0.09
1.65 1.48	9.35% Power Grid Corpn. Of India Ltd. 2019	0.08
1.11	8.82% Power Finance Corpn. Ltd. 2020	0.08
1.10	9.15% Larsen & Toubro Ltd. 2019	0.08
1.02	7.63% PNB Housing Finance Limited 2020	0.08
0.89	8.7% Power Finance Corpn. Ltd. 2020	0.08
0.88	9.63% Rural Electrification Corpn. Ltd. 2019	0.08
0.87	9.29% LIC Housing Finance Ltd. 2024	0.07
0.84	8.37% Rural Electrification Corpn. Ltd. 2020	0.06
0.83	9.45% State Bank of India 2026	0.06
0.82	9.5% Housing Development Finance Corpn. Ltd. 2022 9.35% Power Grid Corpn. Of India Ltd. 2018	0.06
0.67	11.95% Housing Development Finance Corpn. Ltd. 2018	0.03
0.66	9.2% Power Grid Corpn. Of India Ltd. 2020	0.04
0.65	11.25% Power Finance Corpn. Ltd. 2018	0.04
0.65	8.35% LIC Housing Finance Ltd. 2020	0.04
0.63	8.65% Rural Electrification Corpn. Ltd. 2019	0.04
0.47	8.49% NTPC Ltd. 2025	0.03
0.46	8.75% Reliance Industries Ltd. 2020	0.03
0.45	8.58% Housing Development Finance Corpn. Ltd. 2018	0.03
0.45	8.49% L&T Infra Debt Fund Limited 2025 9.3% Power Grid Corpn. 0f India Ltd. 2018	0.03
0.45	8.6% India Infradebt Ltd 2021	0.03
0.44	9.34% Rural Electrification Corpn. Ltd. 2024	0.03
0.43	10% HDB Financial Services Ltd 2019	0.02
0.43	8.96% Power Finance Corpn. Ltd. 2019	0.02
0.43	10.85% Rural Electrification Corpn. Ltd. 2018	0.02
0.42	7.74% Indian Railway Finance Corpn. Ltd. 2020	0.02
0.42	8.6% LIC Housing Finance Ltd. 2018	0.02
0.41	8.64% Power Grid Corpn. Of India Ltd. 2018	0.02
0.40	9.32% Power Finance Corpn. Ltd. 2019 9.04% Rural Electrification Corpn. Ltd. 2019	0.01
0.38	8.95% Power Finance Corpn. Ltd. 2018	0.01
	9.75% Rural Electrification Corpn. Ltd. 2021	0.004
	10.7% HDFC Bank Ltd. 2018	0.004
0.37	8.76% Power Finance Corpn. Ltd. 2019	0.004
0.37	0.70% FOWER FINANCE COLDIN. LLU. 2019	0.004
0.37 0.36 0.35	8.12% ONGC Mangalore Petrochemicals Limited 2019	
0.37 0.36 0.35 0.35 0.33	8.12% ONGC Mangalore Petrochemicals Limited 2019	37.49
0.37 0.36 0.35 0.35 0.33 0.28	8.12% ONGC Mangalore Petrochemicals Limited 2019 Equity	37.49
0.37 0.36 0.35 0.35 0.33 0.28 0.27	8.12% ONGC Mangalore Petrochemicals Limited 2019 Equity HDFC Bank Ltd.	3.20
0.37 0.36 0.35 0.35 0.33 0.28 0.27 0.23	8.12% ONGC Mangalore Petrochemicals Limited 2019 Equity	
0.37 0.36 0.35 0.35 0.33 0.28 0.27 0.23 0.23	8.12% ONGC Mangalore Petrochemicals Limited 2019 Equity HDFC Bank Ltd. Housing Development Finance Corpn. Ltd.	3.20 2.94
0.37 0.36 0.35 0.35 0.33 0.28 0.27 0.23 0.23 0.22	8.12% ONGC Mangalore Petrochemicals Limited 2019 Equity HDFC Bank Ltd. Housing Development Finance Corpn. Ltd. Reliance Industries Ltd.	3.20 2.94 2.84
0.37 0.36 0.35 0.35 0.33 0.28 0.27 0.23 0.23	8.12% ONGC Mangalore Petrochemicals Limited 2019 Equity HDFC Bank Ltd. Housing Development Finance Corpn. Ltd. Reliance Industries Ltd. ITC Ltd.	3.20 2.94 2.84 2.42

Infosys Ltd. 1.7 Bharti Airtel Ltd. 1.3 Tata Consultancy Services Ltd. 1.2 Tata Motors Ltd. 1.2 Kotak Mahindra Bank Ltd. 1.2 State Bank of India 1.1 Sun Pharmaceutical Inds. Ltd. 1.1 GAIL (India) Ltd. 1.1 Mahindra & Mahindra Ltd. 1.1 Zee Entertainment Enterprises Ltd. 0.9
Tata Consultancy Services Ltd. 1.2 Tata Motors Ltd. 1.2 Kotak Mahindra Bank Ltd. 1.2 State Bank of India 1.1 Sun Pharmaceutical Inds. Ltd. 1.1 GAIL (India) Ltd. 1.1 Mahindra & Mahindra Ltd. 1.1
Tata Motors Ltd. 1.2 Kotak Mahindra Bank Ltd. 1.2 State Bank of India 1.1 Sun Pharmaceutical Inds. Ltd. 1.1 GAIL (India) Ltd. 1.1 Mahindra & Mahindra Ltd. 1.1
Kotak Mahindra Bank Ltd. 1.2 State Bank of India 1.1 Sun Pharmaceutical Inds. Ltd. 1.1 GAIL (India) Ltd. 1.1 Mahindra & Mahindra Ltd. 1.1
State Bank of India 1.1 Sun Pharmaceutical Inds. Ltd. 1.1 GAIL (India) Ltd. 1.1 Mahindra & Mahindra Ltd. 1.1
Sun Pharmaceutical Inds. Ltd. 1.1 GAIL (India) Ltd. 1.1 Mahindra & Mahindra Ltd. 1.1
GAIL (India) Ltd. 1.1 Mahindra & Mahindra Ltd. 1.1
Mahindra & Mahindra Ltd. 1.1
Zee Entertainment Enterprises Ltd 0.9
HCL Technologies Ltd. 0.8
NTPC Ltd. 0.7
Yes Bank Ltd. 0.7
Hindustan Unilever Ltd. 0.5
Bajaj Auto Ltd. 0.5
Hindustan Petroleum Corpn. Ltd. 0.5
Lakshmi Vilas Bank Ltd. 0.5
Asian Paints Ltd. 0.5
Idea Cellular Ltd. 0.5
Bajaj Finance Ltd. 0.4
Oil And Natural Gas Corpn. Ltd. 0.4
IndusInd Bank Ltd. 0.4
Lupin Ltd. 0.4
Ambuja Cements Ltd. 0.4
Grasim Industries Ltd. 0.2
Aditya Birla Capital Limited 0.0
6% Zee Telefilms 2022 0.0
MMI, Deposits, CBLO & Others 3.3
8.5% Corporation Bank 2019 0.8
7.05% DCB Bank Limited 2018 0.4
Aditya Birla Sun Life Mutual Fund 0.2
Cash & Cash Equivalent 1.8

Pension Nourish Fund

Government Securities	32.89
8.33% Government of India 2026	16.25
8.28% Government of India 2027	6.49
8.3% Government of India 2040	5.47
7.59% Government of India 2026	4.68
Corporate Debt	51.91
8.4% Nuclear Power Corpn. Of India Ltd. 2028	9.74
9.04% Rural Electrification Corpn. Ltd. 2019	9.52
8.12% ONGC Mangalore Petrochemicals Limited 2019	9.37
9.95% Food Corporation Of India 2022	5.57
9.37% Power Finance Corpn. Ltd. 2024	4.46
10.7% Indian Railway Finance Corpn. Ltd. 2023	3.53
8.9% Steel Authority Of India Ltd. 2019	3.10
9.74% Tata Sons Ltd. 2024	2.26
9.15% Export Import Bank Of India 2022	2.18
9.36% Power Finance Corpn. Ltd. 2021	2.18
8.49% NTPC Ltd. 2025	0.01
Equity	9.79
HDFC Bank Ltd.	0.82
Reliance Industries Ltd.	0.74
Housing Development Finance Corpn. Ltd.	0.49
Larsen & Toubro Ltd.	0.33
ICICI Bank Ltd.	0.32
Infosys Ltd.	0.31
Maruti Suzuki India Ltd.	0.27
Tata Motors Ltd.	0.27
State Bank of India	0.26
Sun Pharmaceutical Inds. Ltd.	0.24
Bharti Airtel Ltd.	0.22
HCL Technologies Ltd.	0.22
Delta Corp Ltd.	0.21
Idea Cellular Ltd.	0.19
Kotak Mahindra Bank Ltd.	0.19
NBCC India Limited	0.17
Mahindra & Mahindra Ltd.	0.17
Bajaj Finance Ltd.	0.16
Deepak Nitrite	0.16
Muthoot Finance Ltd.	0.16
Indian Oil Corpn. Ltd.	0.16
Hindustan Petroleum Corpn. Ltd.	0.15
GAIL (India) Ltd.	0.14
Kalpataru Power Transmission Ltd.	0.14
Sonata Software Ltd	0.14

ITD Cementation India Limited	0.14
Yes Bank Ltd.	0.13
Escorts Limited	0.13
Future Retail Limited	0.13
Himatsingka Seide Limited	0.12
DCB Bank Limited	0.11
Persistent Systems Ltd.	0.11
ManpasanDBeverages Limited	0.11
Dabur India Ltd.	0.10
KPIT Technologies Limited	0.10
Zee Entertainment Enterprises Ltd.	0.10
IndusInd Bank Ltd.	0.10
RBL Bank Limited	0.10
Britannia Industries Ltd.	0.10
Future Lifestyle Fashions Limited	0.10
Magma Fincorp Ltd.	0.09
Khadim India Limited	0.09
Prestige Estates Ltd	0.09
Aurobindo Pharma Ltd.	0.08
S.P. Apparels Limited	0.08
Cyient Limited	0.07
Maharashtra Seamless Ltd.	0.07
Petronet LNG Ltd.	0.06
NTPC Ltd.	0.06
Bharat Electronics Ltd.	0.06
Shriram Transport Finance Co. Ltd.	0.06
CEAT Ltd.	0.06
Ujjivan Financial Services Ltd	0.06
Berger Paints India Ltd.	0.06
Arvind Limited	0.06
UPL Limited	0.06
JK Lakshmi Cement Ltd.	0.05
Navkar Corporation Limited	0.05
L&T Finance Holdings Ltd	0.05
Dr. Reddys Laboratories Ltd.	0.05
Majesco Limited	0.05
ICICI Prudential Life Insurance Company Limited Gujjarat Alkalies And Chemicals Ltd	0.05
6% Zee Telefilms 2022	0.05
Praxis Home Retail Limited	0.02
MMI, Deposits, CBL0 & Others	5.41
Aditya Birla Sun Life Mutual Fund	2.12
Cash & Cash Equivalent	3.29
Pension Growth Fund	
Government Securities	18.72

Government Securities	18.72
6.79% Government of India 2029	7.95
8.83% Government of India 2041	4.12
7.5% Government of India 2034	2.74
8.24% Government of India 2033	1.95
8.83% Government of India 2023	0.99
8.3% Government of India 2042	0.98
Corporate Debt	42.90
7.52% NHPC Ltd. 2023	8.76
9.37% Power Finance Corpn. Ltd. 2024	7.98
9.24% LIC Housing Finance Ltd. 2024	7.94
8.9% Steel Authority Of India Ltd. 2019	7.38
8.46% Housing Development Finance Corpn. Ltd. 2026	3.82
7.89% Can Fin Homes Ltd. 2022	2.60
8.3% Rural Electrification Corpn. Ltd. 2025	2.26
8.7% Power Finance Corpn. Ltd. 2025	1.16
9.7% L&T Infra Debt Fund Limited 2024	1.01
Equity	20.10
HDFC Bank Ltd.	1.97
Reliance Industries Ltd.	1.62
Larsen & Toubro Ltd.	1.36
Housing Development Finance Corpn. Ltd.	1.23
ICICI Bank Ltd.	0.91
ITC Ltd.	0.88
Infosys Ltd.	0.87
Maruti Suzuki India Ltd.	0.83
State Bank of India	0.58
IndusInd Bank Ltd.	0.57
Zee Entertainment Enterprises Ltd.	0.56
Tata Motors Ltd.	0.53
Finolex Cables	0.53
Kotak Mahindra Bank Ltd.	0.52

Hindustan Unilever Ltd.	0.48
GAIL (India) Ltd.	0.48
Engineers India Ltd.	0.47
Ultratech Cement Ltd.	0.43
Delta Corp Ltd.	0.40
Bharti Airtel Ltd.	0.39
UPL Limited	0.34
Mahindra & Mahindra Ltd.	0.33
NTPC Ltd.	0.33
Pidilite Industries Ltd.	0.30
Ramkrishna Forgings Limited	0.28
NMDC Ltd	0.25
Sun Pharmaceutical Inds. Ltd.	0.25
Petronet LNG Ltd.	0.23
Berger Paints India Ltd.	0.23
MOIL Ltd	0.22
Tata Consultancy Services Ltd.	0.22
Fortis Healthcare	0.21
Tech Mahindra Ltd.	0.21
Grasim Industries Ltd. Nestle India Ltd.	0.21
Yes Bank Ltd.	0.20
Aurobindo Pharma Ltd.	0.20
Deepak Nitrite	0.15
Multi Commodity Exchange Of India Ltd.	0.13
Aditya Birla Capital Limited	0.02
6% Zee Telefilms 2022	0.03
	1
MMI, Deposits, CBLO & Others	18.2
9.75% State Bank Of Bikaner And Jaipur 2019 Tata Mutual Fund	3.65
Tata Mutual Fund Kotak MF	2.19
Aditya Birla Sun Life Mutual Fund	2.03
UTI Mutual Fund	1.80
Clearing Corporation Of India Ltd. 2018	1.11
Cash & Cash Equivalent	5.35
Pension Enrich Fund	
Government Securities	23.2
Government Securities 8.28% Government of India 2027	
8.28% Government of India 2027	8.97 6.91
8.28% Government of India 2027 7.59% Government of India 2026 8.3% Government of India 2042 9.15% Government of India 2024	8.97 6.91 4.37 1.49
8.28% Government of India 2027 7.59% Government of India 2026 8.3% Government of India 2042	8.97 6.91 4.37 1.49
8.28% Government of India 2027 7.59% Government of India 2026 8.3% Government of India 2042 9.15% Government of India 2024 8.6% Government of India 2028	8.97 6.91 4.37 1.49 1.46
8.28% Government of India 2027 7.59% Government of India 2026 8.3% Government of India 2042 9.15% Government of India 2024 8.6% Government of India 2028 Corporate Debt	8.97 6.91 4.37 1.49 1.46 38.2
8.28% Government of India 2027 7.59% Government of India 2026 8.3% Government of India 2042 9.15% Government of India 2024 8.6% Government of India 2028	8.97 6.91 4.37 1.49 1.46 38.2 7.45
8.28% Government of India 2027 7.59% Government of India 2026 8.3% Government of India 2042 9.15% Government of India 2024 8.6% Government of India 2028 Corporate Debt 9.25% Power Grid Corpn. Of India Ltd. 2027	8.97 6.91 4.37 1.49 1.46 38.2 7.45
8.28% Government of India 2027 7.59% Government of India 2026 8.3% Government of India 2042 9.15% Government of India 2024 8.6% Government of India 2028 Corporate Debt 9.25% Power Grid Corpn. Of India Ltd. 2027 9.2% Cholamandalam Investment And	8.97 6.91 4.37 1.49 1.46 38.2 7.45 5.07
8.28% Government of India 2027 7.59% Government of India 2026 8.3% Government of India 2042 9.15% Government of India 2024 8.6% Government of India 2028 Corporate Debt 9.25% Power Grid Corpn. Of India Ltd. 2027 9.2% Cholamandalam Investment And Finance Co. Ltd. 2019	8.97 6.91 4.37 1.49 1.46 38.2 7.45 5.07 3.35
8.28% Government of India 2027 7.59% Government of India 2026 8.3% Government of India 2042 9.15% Government of India 2024 8.6% Government of India 2028 Corporate Debt 9.25% Power Grid Corpn. Of India Ltd. 2027 9.2% Cholamandalam Investment And Finance Co. Ltd. 2019 8.12% Export Import Bank Of India 2031 9.95% Food Corporation Of India 2022 9.55% Hindalco Industries Ltd. 2022	8.97 6.91 4.37 1.49 1.46 38.2 7.45 5.07 3.35 2.22 2.14
8.28% Government of India 2027 7.59% Government of India 2026 8.3% Government of India 2042 9.15% Government of India 2024 8.6% Government of India 2028 Corporate Debt 9.25% Power Grid Corpn. Of India Ltd. 2027 9.2% Cholamandalam Investment And Finance Co. Ltd. 2019 8.12% Export Import Bank Of India 2031 9.95% Food Corporation Of India 2022 9.55% Hindalco Industries Ltd. 2022 8.9% Steel Authority Of India Ltd. 2019	8.97 6.91 4.37 1.49 1.46 38.2 7.45 5.07 3.35 2.22 2.14 2.05
8.28% Government of India 2027 7.59% Government of India 2026 8.3% Government of India 2024 9.15% Government of India 2024 8.6% Government of India 2028 Corporate Debt 9.25% Power Grid Corpn. Of India Ltd. 2027 9.2% Cholamandalam Investment And Finance Co. Ltd. 2019 8.12% Export Import Bank Of India 2031 9.95% Food Corporation Of India 2022 9.55% Hindalco Industries Ltd. 2022 8.9% Steel Authority Of India Ltd. 2019 9.18% Housing Development Finance Corpn. Ltd. 2018	8.97 6.91 4.37 1.49 1.46 38.2 7.45 5.07 3.35 2.22 2.14 2.05 1.92
8.28% Government of India 2027 7.59% Government of India 2026 8.3% Government of India 2042 9.15% Government of India 2024 8.6% Government of India 2028 Corporate Debt 9.25% Power Grid Corpn. Of India Ltd. 2027 9.2% Cholamandalam Investment And Finance Co. Ltd. 2019 8.12% Export Import Bank Of India 2021 9.55% Food Corporation Of India 2022 9.55% Hindalco Industries Ltd. 2022 8.9% Steel Authority Of India Ltd. 2019 9.18% Housing Development Finance Corpn. Ltd. 2018 9.81% Power Finance Corpn. Ltd. 2018	8.97 6.91 4.37 1.49 1.46 38.2 7.45 5.07 3.35 2.22 2.14 2.05 1.92 1.88
8.28% Government of India 2027 7.59% Government of India 2026 8.3% Government of India 2042 9.15% Government of India 2024 8.6% Government of India 2028 Corporate Debt 9.25% Power Grid Corpn. Of India Ltd. 2027 9.2% Cholamandalam Investment And Finance Co. Ltd. 2019 8.12% Export Import Bank Of India 2031 9.95% Food Corporation Of India 2022 9.55% Hindalco Industries Ltd. 2022 8.9% Steel Authority Of India Ltd. 2019 9.18% Housing Development Finance Corpn. Ltd. 2018 8.18% Power Finance Corpn. Ltd. 2018 8.74% Mahindra Rural Housing Finance Ltd 2019	8.97 6.91 4.37 1.49 1.46 38.2 7.45 5.07 3.35 2.22 2.14 2.05 1.92 1.88 1.74
 8.28% Government of India 2027 7.59% Government of India 2026 8.3% Government of India 2042 9.15% Government of India 2024 8.6% Government of India 2028 Corporate Debt 9.25% Power Grid Corpn. Of India Ltd. 2027 9.2% Cholamandalam Investment And Finance Co. Ltd. 2019 8.12% Export Import Bank Of India 2031 9.95% Food Corporation Of India 2022 9.55% Hindalco Industries Ltd. 2022 8.9% Steel Authority Of India Ltd. 2019 9.18% Housing Development Finance Corpn. Ltd. 2018 9.874% Mahindra Rural Housing Finance Ltd 2019 9.37% Power Finance Corpn. Ltd. 2024 	8.97 6.91 4.37 1.49 1.46 38.2 7.45 5.07 3.35 2.22 2.14 2.05 1.92 1.88 1.74 1.48
 8.28% Government of India 2027 7.59% Government of India 2026 8.3% Government of India 2024 9.15% Government of India 2024 8.6% Government of India 2028 Corporate Debt 9.25% Power Grid Corpn. Of India Ltd. 2027 9.2% Cholamandalam Investment And Finance Co. Ltd. 2019 8.12% Export Import Bank Of India 2031 9.95% Food Corporation Of India 2022 9.55% Hindalco Industries Ltd. 2022 8.9% Steel Authority Of India Ltd. 2019 9.18% Housing Development Finance Corpn. Ltd. 2018 8.74% Mahindra Rural Housing Finance Ltd 2019 9.37% Power Finance Corpn. Ltd. 2024 8.4% Larsen & Toubro Ltd. 2020 	8.97 6.91 4.37 1.49 1.46 38.2 7.45 5.07 3.35 2.22 2.14 2.05 1.92 1.88 1.74 1.48
 8.28% Government of India 2027 7.59% Government of India 2026 8.3% Government of India 2024 9.15% Government of India 2024 8.6% Government of India 2028 Corporate Debt 9.25% Power Grid Corpn. Of India Ltd. 2027 9.29% Cholamandalam Investment And Finance Co. Ltd. 2019 8.12% Export Import Bank Of India 2031 9.95% Food Corporation Of India 2022 9.55% Hindalco Industries Ltd. 2022 8.9% Steel Authority Of India Ltd. 2019 9.18% Housing Development Finance Corpn. Ltd. 2018 8.74% Mahindra Rural Housing Finance Ltd 2019 9.37% Power Finance Corpn. Ltd. 2024 8.4% Larsen & Toubro Ltd. 2020 8.05% NTPC Ltd. 2026 	8.97 6.91 4.37 1.49 1.46 38.2 7.45 5.07 3.35 2.22 2.14 2.05 1.92 1.88 1.74 1.48 1.74 1.48
 8.28% Government of India 2027 7.59% Government of India 2046 8.3% Government of India 2042 9.15% Government of India 2024 8.6% Government of India 2028 Corporate Debt 9.25% Power Grid Corpn. 0f India Ltd. 2027 9.2% Cholamandalam Investment And Finance Co. Ltd. 2019 8.12% Export Import Bank 0f India 2031 9.95% Food Corporation 0f India 2022 9.55% Hindalco Industries Ltd. 2019 9.18% Housing Development Finance Corpn. Ltd. 2018 9.81% Power Finance Corpn. Ltd. 2018 9.81% Power Finance Corpn. Ltd. 2018 9.37% Nower Finance Corpn. Ltd. 2024 8.4% Larsen & Toubro Ltd. 2020 8.05% NTPC Ltd. 2026 10.7% Indian Railway Finance Corpn. Ltd. 2023 	8.97 6.91 4.37 1.49 1.46 38.2 7.45 5.07 3.35 2.22 2.14 2.05 1.92 1.88 1.74 1.48 1.40 1.38 1.17
 8.28% Government of India 2027 7.59% Government of India 2026 8.3% Government of India 2042 9.15% Government of India 2024 8.6% Government of India 2028 Corporate Debt 9.25% Power Grid Corpn. Of India Ltd. 2027 9.2% Cholamandalam Investment And Finance Co. Ltd. 2019 8.12% Export Import Bank Of India 2031 9.95% Food Corporation Of India 2022 9.55% Hindalco Industries Ltd. 2022 8.9% Steel Authority Of India Ltd. 2019 9.18% Housing Development Finance Corpn. Ltd. 2018 9.81% Power Finance Corpn. Ltd. 2018 9.87% Nahindra Rural Housing Finance Ltd 2019 9.37% Power Finance Corpn. Ltd. 2024 8.4% Larsen & Toubro Ltd. 2020 8.05% NTPC Ltd. 2026 10.7% Indian Railway Finance Corpn. Ltd. 2023 9.02% Rural Electrification Corpn. Ltd. 2022 	8.97 6.91 4.37 1.49 1.46 38.2 7.45 5.07 3.35 2.22 2.14 2.05 1.92 1.88 1.74 1.48 1.40 1.48 1.47 0.87
 8.28% Government of India 2027 7.59% Government of India 2026 8.3% Government of India 2042 9.15% Government of India 2024 8.6% Government of India 2028 Corporate Debt 9.25% Power Grid Corpn. Of India Ltd. 2027 9.2% Cholamandalam Investment And Finance Co. Ltd. 2019 8.12% Export Import Bank Of India 2021 9.55% Hindalco Industries Ltd. 2022 9.55% Hindalco Industries Ltd. 2019 9.18% Housing Development Finance Corpn. Ltd. 2018 9.81% Power Finance Corpn. Ltd. 2018 8.74% Mahindra Rural Housing Finance Ltd 2019 9.37% Power Finance Corpn. Ltd. 2024 8.4% Larsen & Toubro Ltd. 2020 8.05% NTPC Ltd. 2026 10.7% India Railway Finance Corpn. Ltd. 2023 9.02% Rural Electrification Corpn. Ltd. 2022 9.15% Export Import Bank Of India 2022 	8.97 6.91 4.37 1.49 1.46 38.2 7.45 5.07 3.35 2.22 2.14 2.05 1.92 1.88 1.74 1.48 1.40 1.38 1.74 0.87 0.72
 8.28% Government of India 2027 7.59% Government of India 2026 8.3% Government of India 2042 9.15% Government of India 2024 8.6% Government of India 2028 Corporate Debt 9.25% Power Grid Corpn. Of India Ltd. 2027 9.2% Cholamandalam Investment And Finance Co. Ltd. 2019 8.12% Export Import Bank Of India 2031 9.95% Food Corporation Of India 2022 9.55% Hindalco Industries Ltd. 2022 8.9% Steel Authority Of India Ltd. 2019 9.18% Housing Development Finance Corpn. Ltd. 2018 8.74% Mahindra Rural Housing Finance Ltd 2019 9.37% Power Finance Corpn. Ltd. 2024 8.4% Larsen & Toubro Ltd. 2020 8.05% NTPC Ltd. 2026 10.7% India Railway Finance Corpn. Ltd. 2023 9.02% Rural Electrification Corpn. Ltd. 2022 9.15% Export Import Bank Of India 2022 8.4% L&T Infra Debt Fund Limited 2025 	8.97 6.91 4.37 1.49 1.46 38.2 7.45 5.07 3.35 2.22 2.14 2.05 1.92 1.88 1.74 1.48 1.74 1.48 1.77 0.87 0.72 0.71
 8.28% Government of India 2027 7.59% Government of India 2026 8.3% Government of India 2042 9.15% Government of India 2024 8.6% Government of India 2024 8.6% Government of India 2028 Corporate Debt 9.25% Power Grid Corpn. Of India Ltd. 2027 9.2% Cholarnandalam Investment And Finance Co. Ltd. 2019 8.12% Export Import Bank Of India 2031 9.95% Food Corporation Of India 2022 9.55% Hindalco Industries Ltd. 2022 8.9% Steel Authority Of India Ltd. 2019 9.18% Housing Development Finance Corpn. Ltd. 2018 9.81% Power Finance Corpn. Ltd. 2018 9.87% Mahindra Rural Housing Finance Ltd 2019 9.37% Power Finance Corpn. Ltd. 2024 8.4% Larsen & Toubro Ltd. 2020 8.05% NTPC Ltd. 2026 10.7% Indian Railway Finance Corpn. Ltd. 2023 9.02% Rural Electrification Corpn. Ltd. 2022 9.15% Export Import Bank Of India 2022 9.15% Export Import Bank Of India 2022 9.15% Export Import Bank Of India 2024 8.4% L&T Infra Debt Fund Limited 2025 8.72% Kotak Mahindra Bank Ltd. 2022 	8.97 6.91 4.37 1.49 38.2 7.45 5.07 3.35 2.22 2.14 2.05 1.92 1.88 1.74 1.88 1.74 1.88 1.70 0.71 0.71
 8.28% Government of India 2027 7.59% Government of India 2042 8.3% Government of India 2042 9.15% Government of India 2024 8.6% Government of India 2028 Corporate Debt 9.25% Power Grid Corpn. 0f India Ltd. 2027 9.2% Cholamandalam Investment And Finance Co. Ltd. 2019 8.12% Export Import Bank 0f India 2031 9.95% Food Corporation 0f India 2022 9.55% Hindalco Industries Ltd. 2019 9.18% Housing Development Finance Corpn. Ltd. 2018 9.81% Power Finance Corpn. Ltd. 2019 9.37% Power Finance Corpn. Ltd. 2018 8.74% Mahindra Rural Housing Finance Ltd 2019 9.37% Power Finance Corpn. Ltd. 2022 8.05% NTPC Ltd. 2026 10.7% Indian Railway Finance Corpn. Ltd. 2022 9.02% Rural Electrification Corpn. Ltd. 2022 9.15% Export Import Bank 0f India 2022 8.49% LaT Infra Debt Fund Limited 2025 8.72% Kotak Mahindra Bank Ltd. 2022 8.13% Power Grid Corpn. 0f India Ltd. 2022 	8.97 6.91 4.37 1.49 38.2 7.45 5.07 3.35 2.22 2.14 2.05 1.92 1.88 1.74 1.88 1.74 0.87 0.72 0.71 0.71 0.70
 8.28% Government of India 2027 7.59% Government of India 2026 8.3% Government of India 2042 9.15% Government of India 2024 8.6% Government of India 2028 Corporate Debt 9.25% Power Grid Corpn. Of India Ltd. 2027 9.2% Cholarnandalam Investment And Finance Co. Ltd. 2019 8.12% Export Import Bank Of India 2031 9.95% Food Corporation Of India 2022 9.55% Hindalco Industries Ltd. 2022 8.9% Steel Authority Of India Ltd. 2019 9.18% Housing Development Finance Corpn. Ltd. 2018 9.81% Power Finance Corpn. Ltd. 2018 9.87% Mahindra Rural Housing Finance Ltd 2019 9.37% Power Finance Corpn. Ltd. 2024 8.4% Larsen & Toubro Ltd. 2020 8.05% NTPC Ltd. 2026 10.7% Indian Railway Finance Corpn. Ltd. 2023 9.02% Rural Electrification Corpn. Ltd. 2022 9.15% Export Import Bank Of India 2022 9.15% Export Import Bank Of India 2022 9.15% Kotak Mahindra Bank Ltd. 2022 	8.97 6.91 4.37 1.49 38.2 7.45 5.07 3.35 2.22 2.14 2.05 1.92 1.88 1.74 1.48 1.74 1.48 1.77 0.87 0.72 0.71 0.71 0.70 0.69
 8.28% Government of India 2027 7.59% Government of India 2042 8.3% Government of India 2042 9.15% Government of India 2024 8.6% Government of India 2028 Corporate Debt 9.25% Power Grid Corpn. 0f India Ltd. 2027 9.2% Cholamandalam Investment And Finance Co. Ltd. 2019 8.12% Export Import Bank 0f India 2031 9.95% Food Corporation 0f India 2022 9.55% Hindalco Industries Ltd. 2019 9.18% Housing Development Finance Corpn. Ltd. 2018 9.81% Power Finance Corpn. Ltd. 2019 9.18% Housing Development Finance Ltd 2019 9.37% Power Finance Corpn. Ltd. 2018 8.74% Mahindra Rural Housing Finance Ltd 2019 9.37% Power Finance Corpn. Ltd. 2022 8.05% NTPC Ltd. 2026 10.7% Indian Railway Finance Corpn. Ltd. 2022 9.15% Export Import Bank 0f India 2022 8.49% Lasten & Toubro Ltd. 2020 8.05% NTPC Ltd. 2026 10.7% Indian Railway Finance Corpn. Ltd. 2022 8.49% Last Infra Debt Fund Limited 2025 8.72% Kotak Mahindra Bank Ltd. 2022 8.5% Repco Home Finance Ltd 2019 9.7% LaT Infra Debt Fund Limited 2024 	8.97 6.91 4.37 1.49 1.46 38.2 7.45 5.07 3.35 2.22 2.14 2.05 1.92 1.88 1.74 1.48 1.74 1.48 1.77 0.72 0.71 0.71 0.70 0.69 0.56
8.28% Government of India 2027 7.59% Government of India 2042 8.3% Government of India 2042 9.15% Government of India 2024 8.6% Government of India 2024 8.6% Government of India 2028 Corporate Debt 9.25% Power Grid Corpn. 0f India Ltd. 2027 9.2% Cholamandalam Investment And Finance Co. Ltd. 2019 8.12% Export Import Bank 0f India 2031 9.95% Food Corporation 0f India 2022 9.55% Hindalco Industries Ltd. 2022 8.9% Steel Authority 0f India Ltd. 2019 9.18% Housing Development Finance Corpn. Ltd. 2018 9.81% Power Finance Corpn. Ltd. 2018 9.81% Power Finance Corpn. Ltd. 2018 9.87% Mahindra Rural Housing Finance Ltd 2019 9.37% Power Finance Corpn. Ltd. 2024 8.4% Larsen & Toubro Ltd. 2020 8.05% NTPC Ltd. 2026 10.7% Indian Railway Finance Corpn. Ltd. 2022 9.15% Export Import Bank 0f India 2022 8.49% L&T Infra Debt Fund Limited 2025 8.72% Kotak Mahindra Bank Ltd. 2022 8.13% Power Grid Corpn. 0f India Ltd. 2022 8.5% Repco Home Finance Ltd 2019 9.7% L&T Infra Debt Fund Limited 2024 8.5% Repco Home Finance Ltd 2019 9.7% L&T Infra Debt Fund Limited 2024 8.5% Repco Home Finance Ltd 2019 9.7% L&T Infra Debt Fund Limited 2024 8.5% Repco Home Finance Ltd 2019 9.7% L&T Infra Debt Fund Limited 2024 8.5% Repco Home Finance Ltd 2019 9.7% L&T Infra Debt Fund Limited 2024 8.5% Repco Home Finance Ltd 2019 9.7% L&T Infra Debt Fund Limited 2024 8.5% Repco Home Finance Ltd 2019 9.7% L&T Infra Debt Fund Limited 2024 8.5% Repco Home Finance Ltd 2019 9.7% L&T Infra Debt Fund Limited 2024 8.5% Repco Home Finance Ltd 2019 9.7% L&T Infra Debt Fund Limited 2024 8.5% Repco Home Finance Ltd 2019 9.7% L&T Infra Debt Fund Limited 2024 8.5% Repco Home Finance Ltd 2019 9.7% L&T Infra Debt Fund Limited 2024 8.5% Repco Home Finance Ltd 2019 9.7% L&T Infra Debt Fund Limited 2024 8.5% Repco Home Finance Ltd 2019 9.7% L&T Infra Debt Fund Limited 2024 8.5% Repco Home Finance Ltd 2019 9.7% L&T Infra Debt Fund Limited 2024 8.5% Repco Home Finance Ltd 2019 9.7% L&T Infra Debt Fund Limited 2024 8.5% Repco Ho	8.97 6.91 4.37 1.49 38.2 7.45 5.07 3.35 2.22 2.14 2.05 1.92 1.88 1.78 1.48 1.40 1.38 1.70 0.71 0.72 0.71 0.70 0.69 0.56 34.7
8.28% Government of India 2027 7.59% Government of India 2026 8.3% Government of India 2042 9.15% Government of India 2024 8.6% Government of India 2024 8.6% Government of India 2028 Corporate Debt 9.25% Power Grid Corpn. 0f India Ltd. 2027 9.2% Cholamandalam Investment And Finance Co. Ltd. 2019 8.12% Export Import Bank 0f India 2031 9.95% Food Corporation 0f India 2031 9.95% Food Corporation 0f India 2022 9.55% Hindalco Industries Ltd. 2022 8.9% Steel Authority 0f India Ltd. 2019 9.18% Housing Development Finance Corpn. Ltd. 2018 9.81% Power Finance Corpn. Ltd. 2018 9.81% Power Finance Corpn. Ltd. 2018 9.87% Mahindra Rural Housing Finance Ltd 2019 9.37% Power Finance Corpn. Ltd. 2024 8.4% Larsen & Toubro Ltd. 2020 8.05% NTPC Ltd. 2026 10.7% Indian Railway Finance Corpn. Ltd. 2022 9.15% Export Import Bank 0f India 2022 8.49% L&T Infra Debt Fund Limited 2025 8.72% Kotak Mahindra Bank Ltd. 2022 8.5% Repco Home Finance Ltd 2019 9.7% L&T Infra Debt Fund Limited 2024 Equity HDFC Bank Ltd.	8.97 6.91 4.37 1.49 1.46 38.2 7.45 5.07 3.35 2.22 2.14 2.05 1.92 1.88 1.74 1.48 1.74 1.48 1.77 0.72 0.71 0.71 0.71 0.70 0.69 0.56 34.7 2.19
8.28% Government of India 2027 7.59% Government of India 2026 8.3% Government of India 2042 9.15% Government of India 2024 8.6% Government of India 2024 8.6% Government of India 2028 Corporate Debt 9.25% Power Grid Corpn. Of India Ltd. 2027 9.2% Cholamandalam Investment And Finance Co. Ltd. 2019 8.12% Export Import Bank Of India 2031 9.95% Food Corporation Of India 2022 9.55% Hindalco Industries Ltd. 2022 9.55% Hindalco Industries Ltd. 2019 9.37% Housing Development Finance Corpn. Ltd. 2018 9.81% Power Finance Corpn. Ltd. 2018 9.81% Power Finance Corpn. Ltd. 2018 9.87% Mahindra Rural Housing Finance Ltd 2019 9.37% Power Finance Corpn. Ltd. 2024 8.4% Larsen & Toubro Ltd. 2020 8.05% NTPC Ltd. 2026 10.7% India Railway Finance Corpn. Ltd. 2022 9.15% Export Import Bank Of India 2022 8.43% L&T Infra Debt Fund Limited 2025 8.72% Kotak Mahindra Bank Ltd. 2022 8.13% Power Grid Corpn. Of India Ltd. 2022 8.5% Repco Home Finance Ltd 2019 9.7% L&T Infra Debt Fund Limited 2024 Equity HDFC Bank Ltd. Maruti Suzuki India Ltd.	8.97 6.91 4.37 1.49 1.46 38.2 7.45 5.07 3.35 2.22 2.14 2.05 1.92 1.88 1.74 1.48 1.40 1.38 1.17 0.87 0.72 0.71 0.700 0.69 0.56 34.7 2.19 1.75
8.28% Government of India 2027 7.59% Government of India 2026 8.3% Government of India 2042 9.15% Government of India 2024 8.6% Government of India 2024 8.6% Government of India 2028 Corporate Debt 9.25% Power Grid Corpn. 0f India Ltd. 2027 9.2% Cholamandalam Investment And Finance Co. Ltd. 2019 8.12% Export Import Bank 0f India 2031 9.95% Food Corporation 0f India 2031 9.95% Food Corporation 0f India 2022 9.55% Hindalco Industries Ltd. 2022 8.9% Steel Authority 0f India Ltd. 2019 9.18% Housing Development Finance Corpn. Ltd. 2018 9.81% Power Finance Corpn. Ltd. 2018 9.81% Power Finance Corpn. Ltd. 2018 9.87% Mahindra Rural Housing Finance Ltd 2019 9.37% Power Finance Corpn. Ltd. 2024 8.4% Larsen & Toubro Ltd. 2020 8.05% NTPC Ltd. 2026 10.7% Indian Railway Finance Corpn. Ltd. 2022 9.15% Kotak Mahindra Bank Df India 2022 8.49% L&T Infra Debt Fund Limited 2025 8.72% Kotak Mahindra Bank Ltd. 2022 8.5% Repco Home Finance Ltd 2019 9.7% L&T Infra Debt Fund Limited 2024 Equity HDFC Bank Ltd.	8.97 6.91 4.37 1.49 38.2 7.45 5.07 3.35 2.22 2.14 2.05 1.92 1.88 1.74 1.48 1.40 1.38 1.17 0.87 0.72 0.71 0.70 0.69 0.56 34.7 2.19 1.75 1.72
8.28% Government of India 2027 7.59% Government of India 2026 8.3% Government of India 2042 9.15% Government of India 2024 8.6% Government of India 2024 8.6% Government of India 2028 Corporate Debt 9.25% Power Grid Corpn. Of India Ltd. 2027 9.2% Cholamandalam Investment And Finance Co. Ltd. 2019 8.12% Export Import Bank Of India 2031 9.95% Food Corporation Of India 2022 9.55% Hindalco Industries Ltd. 2022 8.9% Steel Authority Of India Ltd. 2019 9.18% Housing Development Finance Corpn. Ltd. 2018 8.74% Mahindra Rural Housing Finance Ltd 2019 9.37% Power Finance Corpn. Ltd. 2021 8.05% NTPC Ltd. 2020 8.05% NTPC Ltd. 2020 8.05% NTPC Ltd. 2022 9.15% Export Import Bank Of India 2022 9.15% Kotak Mahindra Bank Ltd. 2022 9.15% Kotak Mahindra Bank Ltd. 2022 8.13% Power Grid Corpn. Of India Ltd. 2022 8.5% Repco Home Finance Ltd 2019 9.7% L&T Infra Debt Fund Limited 2025 8.5% Repco Home Finance Ltd 2019 9.7% L&T Infra Debt Fund Limited 2024 Equity HDFC Bank Ltd. Housing Development Finance Corpn. Ltd. 2024	8.97 6.91 4.37 1.49 38.2 7.45 5.07 3.35 2.22 2.14 2.05 1.92 1.88 1.74 1.48 1.40 1.38 1.77 0.71 0.71 0.71 0.71 0.72 0.699 0.566 34.7 1.72 1.62
8.28% Government of India 2027 7.59% Government of India 2026 8.3% Government of India 2042 9.15% Government of India 2024 8.6% Government of India 2024 8.6% Government of India 2028 Corporate Debt 9.25% Power Grid Corpn. Of India Ltd. 2027 9.2% Cholamandalam Investment And Finance Co. Ltd. 2019 8.12% Export Import Bank Of India 2021 9.5% Food Corporation Of India 2022 9.55% Hindalco Industries Ltd. 2022 8.9% Steel Authority Of India Ltd. 2019 9.18% Housing Development Finance Corpn. Ltd. 2018 9.37% Power Finance Corpn. Ltd. 2018 8.74% Mahindra Rural Housing Finance Ltd 2019 9.37% Power Finance Corpn. Ltd. 2024 8.4% Larsen & Toubro Ltd. 2020 8.05% NTPC Ltd. 2026 10.7% India Railway Finance Corpn. Ltd. 2022 9.15% Export Import Bank Of India 2022 8.43% L&T Infra Debt Fund Limited 2025 8.72% Kotak Mahindra Bank Ltd. 2022 8.13% Power Grid Corpn. Of India Ltd. 2019 9.7% L&T Infra Debt Fund Limited 2024 Equity HDFC Bank Ltd. Maruti Suzuki India Ltd.	8.97 6.91 4.37 1.49 38.2 7.45 5.07 3.35 2.22 2.14 2.05 1.92 1.88 1.74 1.48 1.40 1.38 1.77 0.72 0.71 0.72 0.71 0.70 0.56 34.7 1.75 1.72 1.62
 8.28% Government of India 2027 7.59% Government of India 2026 8.3% Government of India 2042 9.15% Government of India 2024 8.6% Government of India 2028 Corporate Debt 9.25% Power Grid Corpn. Of India Ltd. 2027 9.2% Cholamandalam Investment And Finance Co. Ltd. 2019 8.12% Export Import Bank Of India 2031 9.95% Food Corporation Of India 2022 9.55% Hindalco Industries Ltd. 2022 8.9% Steel Authority Of India Ltd. 2019 9.81% Power Finance Corpn. Ltd. 2018 8.74% Mahindra Rural Housing Finance Ltd 2019 9.37% Power Finance Corpn. Ltd. 2024 8.4% Larsen & Toubro Ltd. 2020 8.05% NTPC Ltd. 2026 10.7% Indian Railway Finance Corpn. Ltd. 2022 9.15% Export Import Bank Of India 2022 8.4% Karsen & Toubro Ltd. 2020 8.05% NTPC Ltd. 2026 9.15% Kotak Mahindra Bank Ltd. 2022 8.13% Power Grid Corpn. Of India Ltd. 2019 9.7% Kotak Mahindra Bank Ltd. 2022 8.5% Repco Home Finance Ltd 2019 9.7% L&T Infra Debt Fund Limited 2025 8.72% Kotak Mahindra Bank Ltd. 2022 8.5% Repco Home Finance Ltd 2019 9.7% L&T Infra Debt Fund Limited 2024 Equity HDFC Bank Ltd. Housing Development Finance Corpn. Ltd. ITC Ltd. Reliance Industries Ltd. 	8.97 6.91 4.37 1.49 38.2 7.45 5.07 3.35 2.22 2.14 2.05 1.92 1.88 1.74 1.48 1.48 1.49 1.48 1.48 1.70 0.71 0.71 0.71 0.71 0.70 0.69 0.56 34.7 2.19 1.75 1.72 1.62 1.62 1.162
8.28% Government of India 2027 7.59% Government of India 2042 8.3% Government of India 2042 9.15% Government of India 2024 8.6% Government of India 2024 8.6% Government of India 2028 Corporate Debt 9.25% Power Grid Corpn. 0f India Ltd. 2027 9.2% Cholamandalam Investment And Finance Co. Ltd. 2019 8.12% Export Import Bank 0f India 2031 9.95% Food Corporation 0f India 2032 9.55% Hindalco Industries Ltd. 2022 8.9% Steel Authority 0f India Ltd. 2019 9.18% Housing Development Finance Corpn. Ltd. 2018 9.81% Power Finance Corpn. Ltd. 2018 9.37% Power Finance Corpn. Ltd. 2024 8.4% Larsen & Toubro Ltd. 2020 8.05% NTPC Ltd. 2020 8.05% NTPC Ltd. 2026 10.7% Indian Railway Finance Corpn. Ltd. 2022 8.49% L&T Infra Debt Fund Limited 2025 8.72% Kotak Mahindra Bank Ltd. 2022 8.13% Power Grid Corpn. 0f India Ltd. 2022 8.5% Repco Home Finance Ltd 2019 9.7% L&T Infra Debt Fund Limited 2024 Equity HDFC Bank Ltd. Maruti Suzuki India Ltd. Housing Development Finance Corpn. Ltd. ITC Ltd. Infosys Ltd.	8.97 6.91 4.37 1.49 1.46 38.2 7.45 5.07 3.35 2.22 1.46 1.22 1.88 1.74 1.48 1.40 1.38 1.77 0.72 0.71 0.71 0.70 0.69 0.56 34.7 1.75 1.72 1.62 1.162 1.162
8.28% Government of India 2027 7.59% Government of India 2026 8.3% Government of India 2042 9.15% Government of India 2024 8.6% Government of India 2024 8.6% Government of India 2028 Corporate Debt 9.25% Power Grid Corpn. 0f India Ltd. 2027 9.2% Cholamandalam Investment And Finance Co. Ltd. 2019 8.12% Export Import Bank 0f India 2031 9.95% Food Corporation 0f India 2022 9.55% Hindalco Industries Ltd. 2022 8.9% Steel Authority 0f India Ltd. 2019 9.37% Haindalco Industries Ltd. 2019 9.37% Hower Finance Corpn. Ltd. 2018 9.81% Power Finance Corpn. Ltd. 2018 9.874% Mahindra Rural Housing Finance Ltd 2019 9.37% Power Finance Corpn. Ltd. 2024 8.4% Larsen & Toubro Ltd. 2020 8.05% NTPC Ltd. 2026 10.7% Indian Railway Finance Corpn. Ltd. 2022 9.15% Export Import Bank 0f India 2022 9.15% Kotak Mahindra Bank Ltd. Housing Development Finance Corpn. Ltd. 2022 8.72% Kotak Mahindra Bank Ltd. Kotak Mahindra Bank Ltd.	8.97 6.91 4.37 1.49 1.49 38.2 7.45 5.07 3.35 2.22 2.14 2.05 1.92 1.88 1.74 1.48 1.40 1.38 1.17 0.87 0.72 0.71 0.70 0.69 0.56 34.7 2.19 1.75 1.72 1.62 1.13 1.13
8.28% Government of India 2027 7.59% Government of India 2042 8.3% Government of India 2042 9.15% Government of India 2024 8.6% Government of India 2024 8.6% Government of India 2028 Corporate Debt 9.25% Power Grid Corpn. 0f India Ltd. 2027 9.2% Cholamandalam Investment And Finance Co. Ltd. 2019 8.12% Export Import Bank 0f India 2031 9.95% Food Corporation 0f India 2032 9.55% Hindalco Industries Ltd. 2022 8.9% Steel Authority 0f India Ltd. 2019 9.18% Housing Development Finance Corpn. Ltd. 2018 9.81% Power Finance Corpn. Ltd. 2018 9.37% Power Finance Corpn. Ltd. 2024 8.4% Larsen & Toubro Ltd. 2020 8.05% NTPC Ltd. 2020 8.05% NTPC Ltd. 2026 10.7% Indian Railway Finance Corpn. Ltd. 2022 8.49% L&T Infra Debt Fund Limited 2025 8.72% Kotak Mahindra Bank Ltd. 2022 8.13% Power Grid Corpn. 0f India Ltd. 2022 8.5% Repco Home Finance Ltd 2019 9.7% L&T Infra Debt Fund Limited 2024 Equity HDFC Bank Ltd. Maruti Suzuki India Ltd. Housing Development Finance Corpn. Ltd. ITC Ltd. Infosys Ltd.	23.2 8.97 6.91 4.37 1.49 1.46 38.2 7.45 5.07 3.35 2.22 2.14 2.05 1.92 1.88 1.74 1.48 1.40 1.38 1.74 1.48 1.17 0.72 0.71 0.71 0.71 0.72 0.71 0.71 0.72 0.71 0.72 0.71 0.72 0.71 0.72 0.71 0.72 0.71 0.72 0.71 0.72 0.71 0.72 0.71 0.72 0.71 0.72 0.71 0.72 0.71 0.72 0.71 0.72 0.71 0.72 0.71 0.72 0.71 0.72 0.71 0.72 0.71 0.71 0.72 0.71 0.72 0.71 0.71 0.72 0.71 0.71 0.72 0.71 0.71 0.72 0.71 0.71 0.72 0.71 0.71 0.72 0.71 0.71 0.72 0.71 0.72 0.71 0.72 0.71 0.72 0.71 0.72 0.71 0.72 0.71 0.72 0.71 0.72 0.71 0.72 0.71 0.72 0.71 0.72 0.71 0.72 0.71 0.71 0.72 0.71 0.71 0.72 0.71 0.71 0.72 0.71 0.71 0.72 0.71 0.71 0.72 0.71 0.71 0.72 0.71 0.71 0.72 0.71 0.71 0.72 0.71 0.72 0.71 0.71 0.72 0.71 0.72 0.71 0.72 0.71 0.72 0.72 0.71 0.72 0.72 0.71 0.72 0.72 0.71 0.72 0.72 0.72 0.71 0.72 0.72 0.71 0.72 0.72 0.71 0.72 0.72 0.72 0.71 0.72 0.72 0.72 0.72 0.71 0.72 0.72 0.72 0.72 0.71 0.72 0.72 0.72 0.72 0.72 0.72 0.72 0.72
8.28% Government of India 2027 7.59% Government of India 2026 8.3% Government of India 2042 9.15% Government of India 2024 8.6% Government of India 2024 8.6% Government of India 2028 Corporate Debt 9.25% Power Grid Corpn. Of India Ltd. 2027 9.2% Cholamandalam Investment And Finance Co. Ltd. 2019 8.12% Export Import Bank Of India 2031 9.95% Food Corporation Of India 2022 9.55% Hindalco Industries Ltd. 2022 8.9% Steel Authority Of India Ltd. 2019 9.18% Housing Development Finance Corpn. Ltd. 2018 9.31% Power Finance Corpn. Ltd. 2018 9.37% Power Finance Corpn. Ltd. 2018 9.37% Power Finance Corpn. Ltd. 2018 8.74% Mahindra Rural Housing Finance Ltd 2019 9.37% Power Finance Corpn. Ltd. 2024 8.4% Larsen & Toubro Ltd. 2020 8.05% NTPC Ltd. 2026 10.7% Indian Railway Finance Corpn. Ltd. 2022 9.15% Export Import Bank Of India 2022 8.43% L&T Infra Debt Fund Limited 2025 8.72% Kotak Mahindra Bank Ltd. 2022 8.13% Power Grid Corpn. Of India Ltd. 2022 8.5% Repco Home Finance Ltd 2019 9.7% L&T Infra Debt Fund Limited 2024 Equity HDFC Bank Ltd. Maruti Suzuki India Ltd. Housing Development Finance Corpn. Ltd. ITC Ltd. Reliance Industries Ltd. Infosys Ltd. Kotak Mahindra Bank Ltd. GAIL (India) Ltd.	8.97 6.91 4.37 1.49 38.2 7.45 5.07 3.35 2.22 2.14 2.05 1.92 1.88 1.74 1.48 1.48 1.49 1.48 1.48 1.70 0.71 0.71 0.71 0.71 0.70 0.69 0.56 34.7 2.19 1.75 1.72 1.62 1.62 1.162

IndusInd Bank Ltd.	0.82
Larsen & Toubro Ltd.	0.77
Sun Pharmaceutical Inds. Ltd.	0.75
Mahindra & Mahindra Ltd.	0.75
Delta Corp Ltd.	0.70
Idea Cellular Ltd.	0.68
Escorts Limited	0.65
ITD Cementation India Limited	0.64
State Bank of India	0.62
Petronet LNG Ltd.	0.61
Raymond Ltd.	0.60
UPL Limited	0.51
DCB Bank Limited	0.51
Dixon Technologies (India) Ltd	0.48
Hindustan Petroleum Corpn. Ltd.	0.47
Icici Prudential Life Insurance Company Limited	0.47
Future Retail Limited	0.46
Bajaj Finserv Ltd.	0.43
Sun Tv Network Ltd.	0.43
Chennai Petroleum Corporation Limited	0.43
S.P. Apparels Limited	0.41
Container Corpn. Of India Ltd.	0.40
Gujarat State Petronet Ltd.	0.39
Tata Motors Ltd.	0.37
Indian Oil Corpn. Ltd.	0.37
Indraprastha Gas Ltd.	0.37
Zee Entertainment Enterprises Ltd.	0.35
Dewan Housing Finance Corporation Limited	0.34
Sonata Software Ltd	0.34
Khadim India Limited	0.34
Dalmia Bharat Limited	0.32
Bharti Airtel Ltd. Bajaj Electricals Ltd.	0.30
	0.29
Fortis Healthcare	
Dr. Reddys Laboratories Ltd.	0.28
Aurobindo Pharma Ltd.	0.27
Grasim Industries Ltd.	0.26
Ujjivan Financial Services Ltd	0.25
MOIL Ltd	0.24
Cadila Healthcare Ltd.	0.23
Maharashtra Seamless Ltd.	0.23
Steel Authority Of India Ltd.	0.20
Gujarat State Fertilizers & Chemicals Ltd	0.20
Apollo Tyres Ltd.	0.18
Majesco Limited	0.17
Siemens Ltd.	0.16
Deepak Nitrite	0.15
India Cements Ltd.	0.14
Reliance Capital Ltd.	0.13
Vedanta Limited	0.08
Aditya Birla Capital Limited	0.06
6% Zee Telefilms 2022	0.04
Reliance Home Finance Limited	0.02
Praxis Home Retail Limited	0.000
MMI, Deposits, CBLO & Others	3.80
Aditya Birla Sun Life Mutual Fund	0.60
UTI Mutual Fund	0.37
Kotak MF	0.13
Cash & Cash Equivalent	2.71
cuarra cuarr Equivaterit	2./ 1

For any service related queries, please contact us:

(1800 270 7000

care.lifeinsurance@adityabirlacapital.com

adityabirlasunlifeinsurance.com

Aditya Birla Sun Life Insurance Company Limited

(Formerly known as Birla Sun Life Insurance Company Limited) Write to us at: Customer Service, Aditya Birla Sun Life Insurance Company Limited, G Corp Tech Park, 6th Floor, Kasar Wadavali, Ghodbunder Road, Thane - 400601. Registered office: Aditya Birla Sun Life Insurance Company Limited, One Indiabulls Centre, Tower 1,

 16th Floor, Jupiter Mill Compound, 841, Senapati Bapat Marg, Elphinstone Road, Mumbai - 400 013

 Tel. No. +91 22 6723 9100 | CIN: U999999MH2000PLC128110 | Reg. No. 109



adityabirlacapital.com

All Rights Reserved. No part of this publication may be reproduced or transmitted in any form or by any means, electronic or mechanical, including photocopy, recording or any information storage and retrieval system, without permission in writing from Aditya Birla Sun Life Insurance Company Limited.