Individual fund factsheet

February 2017





Index

Birla Sun Life Insurance

Market Outlook	Pg 1
Fund Management Details	Pg 4
Investment Performance	Pg 5
Liquid Plus	Pg 6
Assure Fund	Pg 7
Income Advantage Fund	Pg 8
Income Advantage Guaranteed Fund	Pg 9
Protector Fund	Pg 10
Builder Fund	Pg 11
Balancer Fund	Pg 12
Enhancer Fund	Pg 13
Creator Fund	Pg 14
Magnifier Fund	Pg 15
Maximiser Fund	Pg 16
Maximiser Guaranteed Fund	Pg 17
Super 20 Fund	Pg 18
Multiplier Fund	Pg 19
Pure Equity Fund	Pg 20
Value & Momentum Fund	Pg 21
Asset Allocation Fund	Pg 22
Capped Nifty Index Fund	Pg 23
Platinum Plus I Fund	Pg 24
Platinum Plus II Fund	Pg 25
Platinum Plus III Fund	Pg 26
Platinum Plus IV Fund	Pg 27
Platinum Premier Fund	Pg 28
Platinum Advantage Fund	Pg 29
Foresight Single Pay Fund	Pg 30
Foresight 5 Pay Fund	Pg 31
Titanium I Fund	Pg 32
Titanium II Fund	Pg 33
Titanium III Fund	Pg 34
Pension Nourish Fund	Pg 35
Pension Growth Fund	Pg 36
Pension Enrich Fund	Pg 37
Annexure	Pg 38

Market Update



Economy Review

The Union Budget unveiled earlier in February had laid emphasis on rural & social spending, improving consumption by reducing taxes and adhering to the fiscal consolidation path. Markets reacted positively to the budget primarily due to its adherance to the fiscal consolidation path. However, RBI surprised in their monetary policy review meet by changing their stance from "accommodative" to "neutral" signalling the end of the two year easing cycle. RBI also kept the key rates unchanged in the monetary policy meeting.

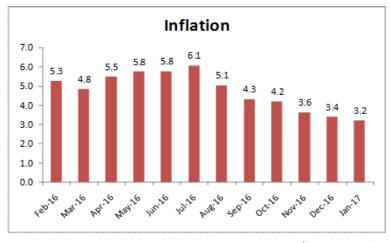
Voting for the state of Punjab, Goa and Uttarakhand concluded in the month of February. Voting for Manipur will be taking place in March. Five phases on voting has concluded in Uttar Pradesh in February and remaining two phases will be taking place in March. Results for all the five states are to be announced on 11th March. These elections are crucial for the ruling party at the centre as it is happening after demonetisation.

Market gained momentum due to various positive announcements by companies in the month –

- 1. Commercial launch of Reliance Jio and its prime membership program
- 2. Share buyback announced by Tata Consultancy Services (TCS)
- 3. Buying by FIIs in to HDFC Bank post opening of limits by RBI
- 4. Better than expected corporate result for the third guarter of FY17

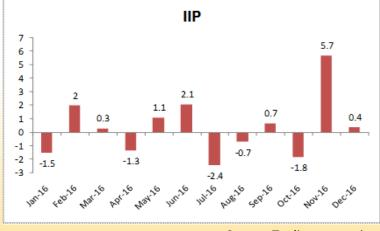
Domestic macro economic data was mixed.

Inflation (CPI) for January-2017 was recorded at 3.2 per cent, lower than 3.4 per cent for the month of December-2016. This was the lowest in the last 5 years. The decrease in inflation was led by lower food prices.



Source: Tradingeconomics

On the economy front, IIP for December-16 decreased to 0.4 per cent compared to 5.4 per cent in November-16.



Source: Tradingeconomics

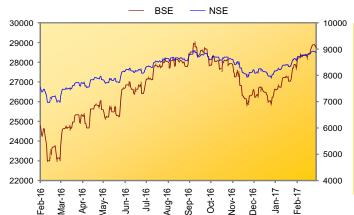
Market Update



Outlook for Equities

Sensex gained around 4% in the month of February. FIIs turned net buyers in the month. They bought \$1.5bn in the month. Domestic institutions remained net buyers for the month. They bought \$98mn in January.

At a 15.8 multiple of FY18 earnings, markets are trading below their 15 year average. Investors in equity funds can expect significant gains in long-term with higher growth in corporate earnings.

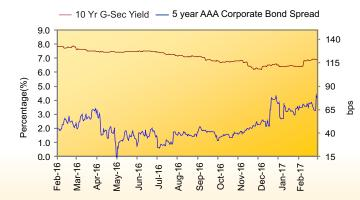


INDEX	28-Feb-17	31-Jan-17	% Change		
Nifty	8879.60	8561.30	3.72%		
Sensex	28743.32	27655.96 3.93%			
BSE 100	9190.73	8831.71	4.07%		
Dow Jones	20812.24	19864.09	4.77%		
Nikkei	19118.99	19041.34	0.41%		
Hang Seng	23740.73	23360.78	1.63%		
Nasdaq	5825.44	5614.79	3.75%		

Outlook for Debt

The 10 year government bond yield moved from 6.43 per cent to 6.9 per cent in the month. The correction in yields was primarily due to change of RBI's stance.

We expect the 10 year G-sec yield to be in the range of 6.75 per cent to 7 per cent in the near term. The corporate bond yields are expected to maintain a spread of 50 to 70 basis points on the upward side.



Key Indices	28-Feb-17	31-Jan-17	% Change
10 year G-Sec	6.87%	6.41%	6.70%
5 Year G-Sec	6.80%	6.52%	4.12%
91 Day T Bill	6.10%	6.20%	-1.64%
364 day T-Bill	6.21%	6.17%	0.64%
Call Rates	5.94%	6.00%	-1.01%

Fund Management Details



Debt Fund	SFIN No	Fund Manager
Liquid Plus	ULIF02807/10/11BSLLIQPLUS109	Mr. Ajit Kumar PPB
Assure Fund	ULIF01008/07/05BSLIASSURE109	Mr. Ajit Kumar PPB
Income Advantage Fund	ULIF01507/08/08BSLIINCADV109	Mr. Ajit Kumar PPB
Income Advantage Guaranteed Fund	ULIF03127/08/13BSLIINADGT109	Mr. Ajit Kumar PPB

Balanced Fund	SFIN No	Fund Manager					
	SI IIV IVO	Equity	Debt				
Protector Fund	ULIF00313/03/01BSLPROTECT109	Mr. Dhrumil Shah	Mr. Ajit Kumar PPB				
Builder Fund	ULIF00113/03/01BSLBUILDER109	Mr. Dhrumil Shah	Mr. Ajit Kumar PPB				
Balancer Fund	ULIF00931/05/05BSLBALANCE109	Mr. Sumit Poddar	Mr. Ajit Kumar PPB				
Enhancer Fund	ULIF00213/03/01BSLENHANCE109	Mr. Sameer Mistry	Mr. Ajit Kumar PPB				
Creator Fund	ULIF00704/02/04BSLCREATOR109	Mr. Dhrumil Shah	Mr. Ajit Kumar PPB				

Equity Fund	SFIN No	Fund Manager				
Equity I und	OF IN THE	Equity	Debt			
Magnifier Fund	ULIF00826/06/04BSLIIMAGNI109	Mr. Dhrumil Shah	Mr. Ajit Kumar PPB			
Maximiser Fund	ULIF01101/06/07BSLIINMAXI109	Mr. Sameer Mistry	-			
Maximiser Guaranteed Fund	ULIF03027/08/13BSLIMAXGT109	Mr. Sameer Mistry	-			
Super 20 Fund	ULIF01723/06/09BSLSUPER20109	Mr. Sameer Mistry	-			
Multiplier Fund	ULIF01217/10/07BSLINMULTI109	Mr. Dhrumil Shah	-			
Pure Equity Fund	ULIF02707/10/11BSLIPUREEQ109	Mr. Trilok Agarwal	-			
Value & Momentum Fund	ULIF02907/10/11BSLIVALUEM109	Mr. Sumit poddar	-			
Capped Nifty Index Fund	ULIF03530/10/14BSLICNFIDX109	Mr. Trilok Agarwal	-			

Asset allocation fund	SFIN No	Fund Manager				
	OF INVINO	Equity	Debt			
Asset Allocation Fund	ULIF03430/10/14BSLIASTALC109	Mr. Trilok Agarwal	Mr. Ajit Kumar PPB			

Pension Funds	SFIN No	Fund Manager				
	Of his iso	Equity	Debt			
Pension Nourish Fund	ULIF00604/03/03BSLNOURISH109	Mr. Sumit Poddar	Mr. Ajit Kumar PPB			
Pension Growth Fund	ULIF00504/03/03BSLIGROWTH109	Mr. Sumit Poddar	Mr. Ajit Kumar PPB			
Pension Enrich Fund	ULIF00404/03/03BSLIENRICH109	Mr. Dhrumil Shah	Mr. Ajit Kumar PPB			

Guaranteed NAV Funds	SFIN No	Fund Manager				
Cuaranteca NAV Tunus	Of IIV IVO	Equity	Debt			
Platinum Plus I Fund	ULIF01325/02/08BSLIIPLAT1109	Mr. Sumit Poddar	Mr. Ajit Kumar PPB			
Platinum Plus II Fund	ULIF01425/02/08BSLIIPLAT2109	Mr. Trilok Agarwal	Mr. Ajit Kumar PPB			
Platinum Plus III Fund	ULIF01628/04/09BSLIIPLAT3109	Mr. Trilok Agarwal	Mr. Ajit Kumar PPB			
Platinum Plus IV Fund	ULIF01816/09/09BSLIIPLAT4109	Mr. Trilok Agarwal	Mr. Ajit Kumar PPB			
Platinum Premier Fund	ULIF02203/02/10BSLPLATPR1109	Mr. Sumit Poddar	Mr. Ajit Kumar PPB			
Platinum Advantage Fund	ULIF02408/09/10BSLPLATADV109	Mr. Sumit Poddar	Mr. Ajit Kumar PPB			
Foresight Single Pay Fund	ULIF02610/02/11BSLFSITSP1109	Mr. Dhrumil Shah	Mr. Ajit Kumar PPB			
Foresight 5 Pay Fund	ULIF02510/02/11BSLFSIT5P1109	Mr. Dhrumil Shah	Mr. Ajit Kumar PPB			
Titanium I Fund	ULIF01911/12/09BSLITITAN1109	Mr. Sumit Poddar	Mr. Ajit Kumar PPB			
Titanium II Fund	ULIF02011/12/09BSLITITAN2109	Mr. Sumit Poddar	Mr. Ajit Kumar PPB			
Titanium III Fund	ULIF02111/12/09BSLITITAN3109	Mr. Sumit Poddar	Mr. Ajit Kumar PPB			

Fund Manager	No. of Funds Managed										
	Debt Fund	Balanced Fund	Equity Fund	Asset allocation fund	Guaranteed NAV Fund	Pension Fund					
Mr. Ajit Kumar PPB	4	5	1	1	11	3					
Mr. Dhrumil Shah	-	3	2	-	2	1					
Mr. Sumit Poddar	-	1	1	-	6	2					
Mr. Sameer Mistry	-	1	3	-	-	-					
Mr. Trilok Agarwal	-	-	2	1	3	-					

Performance at a glance as on 28th February 2017



Individual Fu	ınds												F	igures in pe	rcentage (%										
Returns	Period	Liqu Plu		ΒN	1	Assure	E	3M		ome ntage	BN	/I A	Income dvantage uaranteed	Protector	ВМ										
	1 month	0.51	I	0.4	4	0.13	-0	.15	-2	.32	-1.	32	-1.48	-0.88	-0.98										
Absolute	3 months	1.67	7	1.2	7	0.89	0.	38	-3	.29	-1.	38	-2.10	-1.08	-0.72										
6 month	6 months	3.47	7	2.7	2	3.46	3.	23	1.	86	2.7	79	2.24	2.72	2.69										
	1 Year	7.34	1	6.2	0	8.56	8.	33	11	.76	9.5	56	10.61	13.38	11.76										
	2 Years	7.46	6	6.5	0	8.07	7.	62	8.	04	7.7	77	7.90	7.82	7.27										
	3 Years	7.80)	6.9	8	8.61	8.	22	10).57	9.4	17	10.06	11.34	9.92										
CAGR	4 Years	7.97	7	7.2	5	8.60	8.	01	8.	82	7.9	95	-	9.49	8.41										
	5 Years	-		-		8.88		07	9.	18	8.	14	-	9.48	8.45										
	Since Inception	7.84	1	7.3	7	9.10	7.	15	10).45	7.7	79	9.88	8.66	7.60										
Returns	Period	Builder	В	M	Balanc	er B	M	Enh	ancer	ВМ	M	Creator	BM	Magnifie	r BM										
	1 month	-0.31	-0	.41	-0.08	-0	.15	0.	57	0.1	4	1.73	1.28	4.32	3.41										
A la a a la da	3 months	-0.04	0.	.27	0.26	0.	70	1.3	37	1.2	0	3.17	3.22	8.35	6.95										
Absolute	6 months	3.26	2.	.58	2.32	2.	37	2.9	93	2.3	1	3.50	2.03	4.25	1.38										
	1 Year	16.35	13	.53 16.01		13.53 16.0		13.53		13.53 16		3.53 16.		3.53 16.0		6.01 14.		16	6.84	14.9	99	23.33	18.57	29.79	24.48
	2 Years	8.46	6.	.60	0 7.26		96	6.8	87	5.6	2	6.10	4.20	4.00	0.99										
	3 Years	12.82	10).26	12.53		.11	11	.72	10.2	26	14.13	10.82	15.09	11.22										
CAGR	4 Years	10.96	8.	.78	10.69	8.	66	10).12	8.8	3	12.25	9.46	13.79	10.32										
	5 Years	10.78	8.	.68	10.57	7 8.	48	9.8	84	8.5	8	11.48	8.94	12.53	9.23										
	Since Inception	10.46	8.	.50	10.20	8.	14	11	.38	9.4	3	12.40	9.45	13.14	12.38										
Returns	Period	Maximiser	ВМ	Maxi	miser anteed Su	iper 20	ВМ	Multip	olier	ВМ	Pure Equity	Valu Mome		M Asset Allocatio											

Returns	Period	Maximiser	ВМ	Maximiser Guaranteed	Super 20	ВМ	Multiplier	ВМ	Pure Equity	Value Momentum	ВМ	Asset Allocation	Capped Nifty Index
Absolute	1 month	4.87	3.59	4.66	4.87	3.47	5.51	6.15	5.75	4.98	3.59	1.54	3.41
	3 months	9.04	7.29	7.24	8.24	6.81	9.27	9.24	9.41	12.66	7.29	3.39	7.49
	6 months	3.23	1.29	1.11	3.09	0.52	6.43	6.10	4.05	13.31	1.29	4.24	0.88
	1 Year	33.95	25.63	27.47	30.18	21.32	45.90	36.66	32.11	54.17	25.63	27.58	26.81
	2 Years	1.99	0.30	2.48	0.82	-1.62	15.06	10.11	8.88	13.37	0.30	-	-
	3 Years	15.43	11.62	12.77	11.99	8.98	30.71	24.38	23.77	28.06	11.62	-	-
CAGR	4 Years	13.69	10.59	-	12.50	9.28	24.85	18.55	20.99	19.28	10.59	-	-
	5 Years	12.13	9.37	-	11.43	8.41	20.91	14.02	-	-	-	-	-
	Since Inception	9.24	7.01	12.84	11.33	8.12	12.12	7.44	18.98	17.17	10.29	13.82	8.88

Fund Name			SFIN				
T did ivallic	Weightage	Index	Weightage	Index	Weightage	Index	OI IIV
Liquid Plus	-	-	-	-	100%	Crisil Liquid Fund Index	ULIF02807/10/11BSLLIQPLUS109
Assure	-	-	100%	Crisil Short Term Bond Fund Index	-	-	ULIF01008/07/05BSLIASSURE109
Income Advantage	-	-	80%	Crisil Composite Bond Fund Index	20%	Crisil Liquid Fund Index	ULIF01507/08/08BSLIINCADV109
Income Advantage Guaranteed	-	-	-	-	-	-	ULIF03127/08/13BSLIINADGT109
Protector	10%	BSE 100	80%	Crisil Composite Bond Fund Index	10%	Crisil Liquid Fund Index	ULIF00313/03/01BSLPROTECT109
Builder	20%	BSE 100	70%	Crisil Composite Bond Fund Index	10%	Crisil Liquid Fund Index	ULIF00113/03/01BSLBUILDER109
Balancer	25%	BSE 100	65%	Crisil Composite Bond Fund Index	10%	Crisil Liquid Fund Index	ULIF00931/05/05BSLBALANCE109
Enhancer	30%	BSE 100	60%	Crisil Composite Bond Fund Index	10%	Crisil Liquid Fund Index	ULIF00213/03/01BSLENHANCE109
Creator	50%	BSE 100	40%	Crisil Composite Bond Fund Index	10%	Crisil Liquid Fund Index	ULIF00704/02/04BSLCREATOR109
Magnifier	85%	BSE 100	-	-	15%	Crisil Liquid Fund Index	ULIF00826/06/04BSLIIMAGNI109
Maximiser	90%	BSE 100	-	-	10%	Crisil Liquid Fund Index	ULIF01101/06/07BSLIINMAXI109
Maximiser Guaranteed	-	-	-	-	-	-	ULIF03027/08/13BSLIMAXGT109
Super 20	90%	BSE Sensex	-	-	10%	Crisil Liquid Fund Index	ULIF01723/06/09BSLSUPER20109
Multiplier	90%	Nifty Free Float Midcap 100	-	-	10%	Crisil Liquid Fund Index	ULIF01217/10/07BSLINMULTI109
Pure Equity	-	-	-	-	-	-	ULIF02707/10/11BSLIPUREEQ109
Value & Momentum	90%	BSE 100	-	-	10%	Crisil Liquid Fund Index	ULIF02907/10/11BSLIVALUEM109
Asset Allocation	-	-	-	-	-	-	ULIF03430/10/14BSLIASTALC109
Capped Nifty Index	-	-	-	-	-	-	ULIF03530/10/14BSLICNFIDX109

Disclaimer:
This document is issued by BSLI. While all reasonable care has been taken in preparing this document, no responsibility or liability is accepted for errors of fact or for any opinion expressed herein. This document is for information purposes only. It does not constitute any offer, recommendation or solicitation to any person to enter into any transaction or adopt any investment strategy, nor does it constitute any prediction of likely future movements in NAVs. Past performance is not necessarily indicative of future performance. We have reviewed the report, and in so far as it includes current or historical information, it is believed to be reliable though its accuracy or completeness cannot be Neither Birla Sun Life Insurance Company Limited, nor any person connected with it, accepts any liability arising from the use of this document. You are advised to make your own independent judgment with respect to any matter contained herein. The investment risk in investment portfolio is borne by the policyholder. The name of the funds do not in any way indicate their quality, future prospects or returns. The premium paid in unit linked life insurance policies are subject to investment risk associated with expital markets and the unit price of the units may go up or down based on the performance of investment fund and factors influencing the capital market and the policyholder is responsible for his/her decisions Insurance is the subject matter of solicitation.

BEWARE OF SPURIOUS PHONE CALLS AND FICTITIOUS/FRAUDULENT OFFERS: IRDA clarifies to public that IRDA or its officials do not involve inactivities like sale of any kind of insurance or financial products nor invest premiums. IRDA does not announce any bonus. Public receiving such phone calls are requested to lodge a police complaint along with details of phone call, number.

Performance at a glance as on 28th February 2017



Guaranteed Nav Funds Figures in percentage (9						ures in percentage (%)
Returns	Period	Platinum Plus	Platinum Plus II	Platinum Plus III	Platinum Plus IV	Platinum Premier
	1 month	1.48	1.49	1.42	1.27	1.36
Absolute	3 months	3.11	3.11	2.97	2.77	2.91
Absolute	6 months	2.56	2.60	2.57	2.46	2.31
	1 Year	12.72	13.58	14.45	15.15	15.45
	2 Years	4.02	3.07	2.75	2.39	1.59
	3 Years	12.46	12.83	12.94	13.09	13.06
CAGR	4 Years	11.13	11.45	11.51	11.55	11.61
	5 Years	10.27	10.35	10.53	10.49	10.58
	Since Inception	6.92	11.99	9.38	8.15	8.52

Returns	Period	Platinum Advantage	Foresight - Single Pay	Foresight - 5 Pay	Titanium I	Titanium II	Titanium III
	1 month	1.55	1.56	1.08	1.67	1.67	2.01
Absolute	3 months	3.11	3.22	2.36	3.34	3.31	3.84
Absolute	6 months	2.07	2.06	2.23	2.04	1.74	1.79
	1 Year	16.23	17.74	15.64	15.95	16.30	18.03
	2 Years	1.27	1.30	2.98	2.77	2.15	2.59
	3 Years	13.44	12.48	11.63	13.37	13.04	12.01
CAGR	4 Years	12.61	11.87	10.01	12.05	11.82	11.00
	5 Years	11.54	11.00	9.36	11.18	10.84	10.19
	Since Inception	7.28	8.82	7.42	8.62	8.50	7.10

Figures in percentage (%) **Pension Funds**

Returns	Period	Pension - Nourish	ВМ	Pension Growth	ВМ	Pension - Enrich	BM
Absolute 3 mo 6 mo	1 month	-1.11	-0.98	-0.35	-0.41	0.62	0.42
	3 months	-1.08	-0.72	-0.21	0.27	1.52	1.70
	6 months	2.64	2.69	2.93	2.58	3.62	2.24
	1 Year	13.12	11.76	16.72	13.53	20.51	15.88
	2 Years	7.82	7.27	8.13	6.60	8.14	5.27
	3 Years	11.44	9.92	12.43	10.26	14.26	10.41
CAGR	4 Years	9.41	8.41	10.71	8.78	11.84	8.99
	5 Years	9.37	8.45	10.41	8.68	11.29	8.68
	Since Inception	8.50	7.57	10.36	8.67	11.83	10.08

Fund Name			SFIN				
T dila ivallie	Weightage	Index	Weightage	Index	Weightage	Index	OI IIV
Platinum Plus I	-	-	-	-	-	-	ULIF01325/02/08BSLIIPLAT1109
Platinum Plus II	-	-	-	-	-	-	ULIF01425/02/08BSLIIPLAT2109
Platinum Plus III	-	-	-	-	-	-	ULIF01628/04/09BSLIIPLAT3109
Platinum Plus IV	-	-	-	-	-	-	ULIF01816/09/09BSLIIPLAT4109
Platinum Premier	-	-	-	-	-	-	ULIF02203/02/10BSLPLATPR1109
Platinum Advantage	-	-	-	-	-	-	ULIF02408/09/10BSLPLATADV109
Foresight - Single Pay	-	-	-	-	-	-	ULIF02610/02/11BSLFSITSP1109
Foresight - 5 Pay	-	-	-	-	-	-	ULIF02510/02/11BSLFSIT5P1109
Titanium I	-	-	-	-	-	-	ULIF01911/12/09BSLITITAN1109
Titanium II	-	-	-	-	-	-	ULIF02011/12/09BSLITITAN2109
Titanium III	-	-	-	-	-	-	ULIF02111/12/09BSLITITAN3109
Pension Nourish	10%	BSE 100	80%	Crisil Composite Bond Fund Index	10%	Crisil Liquid Fund Index	ULIF00604/03/03BSLNOURISH109
Pension Growth	20%	BSE 100	70%	Crisil Composite Bond Fund Index	10%	Crisil Liquid Fund Index	ULIF00504/03/03BSLIGROWTH109
Pension Enrich	35%	BSE 100	55%	Crisil Composite Bond Fund Index	10%	Crisil Liquid Fund Index	ULIF00404/03/03BSLIENRICH109

Disclaimer:

This document is issued by BSLI. While all reasonable care has been taken in preparing this document, no responsibility or liability is accepted for errors of fact or for any opinion expressed herein. This document is for information purposes only. It does not constitute any offer, recommendation or solicitation to any person to enter into any transaction or adopt any investment strategy, nor does it constitute any prediction of likely future movements in NAVs. Past performance is not necessarily indicative of future performance. We have reviewed the report, and in so far as it includes current or historical information, it is believed to be reliable though its accuracy or completeness cannot be guaranteed. Neither Birla Sun Life Insurance Company Limited, nor any person connected with it, accepts any liability arising from the use of this document. You are advised to make your own independent judgment with respect to any matter contained herein. The investment risk in investment portfolio is borne by the policyholder. The name of the funds do not in any way indicate their quality, future prospects or returns. The premium paid in unit linked life insurance policies are subject to investment risk associated with capital markets and the unit price of the units may go up or down based on the performance of investment fund and factors influencing the capital market and the policyholder is responsible for his/her decisions Insurance is the subject matter of solicitation.

BEWARE OF SPURIOUS PHONE CALLS AND FICTITIOUS/FRAUDULENT OFFERS: IRDA clarifies to public that IRDA or its officials do not involve inactivities like sale of any kind of insurance or financial products nor invest premiums. IRDA does not announce any bonus. Public receiving such phone calls are requested to lodge a police complaint along with details of phone call, number.

Liquid Plus

SFIN No.ULIF02807/10/11BSLLIQPLUS109



About The Fund Date of Inception: 09-Mar-12

OBJECTIVE: To provide superior risk-adjusted returns with low volatility at a high level of safety and liquidity through investments in high quality short term fixed income instruments – upto one year maturity.

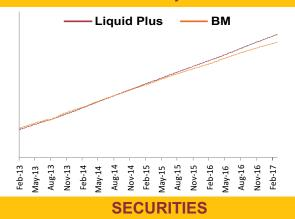
STRATEGY: Fund will invest in high quality short-term fixed income instruments – upto one year maturity. The endeavour will be to optimize returns while providing liquidity and safety with very low risk profile.

NAV as on 28th February 2017: ₹ 14.5635

BENCHMARK: Crisil Liquid Fund Index

Asset held as on 28th February 2017: ₹ 85.19 Cr

FUND MANAGER: Mr. Ajit Kumar PPB



CORPORATE DEBT

8.8% ICICI Home Finance Co. Ltd. 20179.6% Housing Development Finance Corpn. Ltd. 2017

MMI, Deposits, CBLO & Others

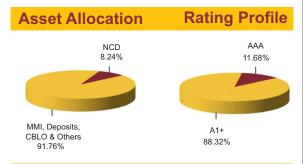
Holding

8.24%

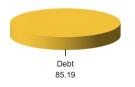
4.70%

3.54%

91.76%



AUM (in Cr)



Maturity (in years)

0.21

Yield to Maturity

7.49%

Maturity Profile

Less than 2 years

Fund Update:

The average maturity of the fund has slightly decreased to 0.21 years from 0.27 years on a MOM basis.

Liquid plus fund continues to be predominantly invested in highest rated fixed income instruments.

Assure Fund

SFIN No.ULIF01008/07/05BSLIASSURE109



About The Fund Date of Inception: 12-Sep-05

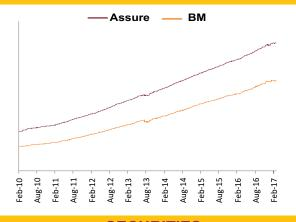
OBJECTIVE: To provide capital conservation at a high level of safety and liquidity through judicious investments in high quality short-term debt. STRATEGY: To generate better return with low level of risk through investment into fixed interest securities having short-term maturity profile.

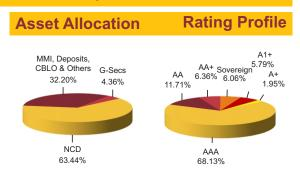
NAV as on 28th February 2017: ₹ 27.1443

BENCHMARK: Crisil Short Term Bond Fund Index

Asset held as on 28th February 2017: ₹ 183.67 Cr

FUND MANAGER: Mr. Ajit Kumar PPB





SECURITIES

Government Securities

9.2% Government Of India 2030

Holding

4.36%

4.36%

CORPORATE DEBT

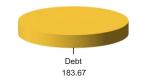
9.81% Power Finance Corpn. Ltd. 2018 8.12% ONGC Mangalore Petrochemicals Ltd 2019 8.37% Rural Electrification Corpn. Ltd. 2020 8.4% Power Grid Corpn. Of India Ltd. 2020 8.4% Larsen And Toubro Ltd. 2020 8.5% NHPC Ltd. 2019 8.13% Power Grid Corpn. Of India Ltd. 2020 9.13% Cholamandalam Investment And Finance Co. Ltd. 2019 8.85% Axis Finance Ltd 2019 8.95% Power Finance Corpn. Ltd. 2018 Other Corporate Debt

63.44%

5.27% 3.33% 2.82% 2.82% 2.81% 2.81% 2.79% 2.78% 2.78% 2.77% 32.46%

32.20%

AUM (in Cr)

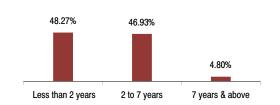


Modified Duration 1.86

Maturity (in years) 2.63

Yield to Maturity 7.81%

Maturity Profile



MMI, Deposits, CBLO & Others

Fund Update:

The average maturity of the fund has increased to 2.63 years from 1.93 years on a MOM basis.

Assure fund continues to be predominantly invested in highest rated fixed income instruments.

Income Advantage Fund

SFIN No.ULIF01507/08/08BSLIINCADV109



Date of Inception: 22-Aug-08 **About The Fund**

OBJECTIVE: To provide capital preservation and regular income, at a high level of safety over a medium term horizon by investing in high quality debt instruments.

STRATEGY: To actively manage the fund by building a portfolio of fixed income instruments with medium term duration. The fund will invest in government securities, high rated corporate bonds, high quality money market instruments and other fixed income securities. The quality of the assets purchased would aim to minimize the credit risk and liquidity risk of the portfolio. The fund will maintain reasonable level of liquidity.

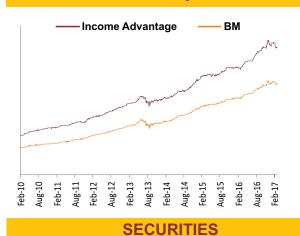
NAV as on 28th February 2017: ₹ 23.3378

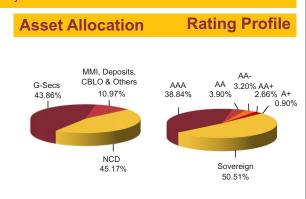
BENCHMARK: Crisil Composite Bond Fund Index & Crisil Liquid Fund Index

AUM (in Cr)

Asset held as on 28th February 2017: ₹ 629.17 Cr

FUND MANAGER: Mr. Ajit Kumar PPB



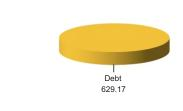


GOVERNMENT SECURITIES

6.97%	Government Of India	2026
7.59%	Government Of India	2029
7.61%	Government Of India	2030
8.17%	Government Of India	2044
8.24%	Government Of India	2033
8.21%	State Government Of	Rajasthan 2026
6.57%	Government Of India	2033
8.13%	Government Of India	2045
6.62%	Government Of India	2051
8.83%	Government Of India	2041
Other (Government Securities	







Modified Duration	6.37

Maturity (in years)



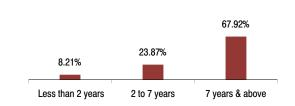
10.98

CORPORATE DEBT

CONFORATE DEDT
8.05% NTPC Ltd. 2026
8.85% Tata Capital Financial Services Ltd 2019
8.12% ONGC Mangalore Petrochemicals Ltd 2019
9.6% Hindalco Industries Ltd. 2022
8.72% Kotak Mahindra Bank Ltd. 2022
8.75% Housing Development Finance Corpn. Ltd. 2021
8.45% Housing Development Finance Corpn. Ltd. 2026
8.2% Power Grid Corpn. Of India Ltd. 2025
9.13% Cholamandalam Investment And Finance Co. Ltd. 2019
9.55% Hindalco Industries Ltd. 2022
Other Corporate Debt

45.17%
2.44%
2.43%
1.94%
1.67%
1.65%
1.64%
1.64%
1.63%
1.30%
1.25%
27.58%
10.97%

Maturity Profile



MMI, Deposits, CBLO & Others

Fund Update:

Exposure to G-secs has decreased to 43.86% from 51.06% and MMI has increased to 10.97% from 4.47% on a MOM basis.

Income Advantage fund continues to be predominantly invested in highest rated fixed income instruments.

Income Advantage Guaranteed Fund

SFIN No.ULIF03127/08/13BSLIINADGT109



About The Fund Date of Inception: 01-Jan-14

OBJECTIVE: To provide capital preservation and regular income, at a high level of safety over a medium term horizon by investing in high quality debt instruments.

STRATEGY: To actively manage the fund by building a portfolio of fixed income instruments with medium term duration. The fund will invest in government securities, high rated corporate bonds, high quality money market instruments and other fixed income securities. The quality of the assets purchased would aim to minimize the credit risk and liquidity risk of the portfolio. The fund will maintain reasonable level of liquidity.


NAV as on 28th February 2017: ₹ 13.4686

Asset held as on 28th February 2017: ₹ 106.94 Cr

MMI, Deposits, CBLO & Others

FUND MANAGER: Mr. Ajit Kumar PPB

SECURITIES	Holding
GOVERNMENT SECURITIES	31.51%
7.35% Government Of India 2024	9.47%
7.61% Government Of India 2030	4.80%
7.59% Government Of India 2029	4.28%
8.83% Government Of India 2041	4.22%
8.79% Government Of India 2021	3.41%
8.6% Government Of India 2028	2.03%
8.13% Government Of India 2045	1.99%
8.3% Government Of India 2040	1.00%
8.17% Government Of India 2044	0.30%
CORPORATE DEBT	56.89%
CORPORATE DEBT 8.12% Export Import Bank Of India 2031	56.89% 4.81%
8.12% Export Import Bank Of India 2031	4.81%
8.12% Export Import Bank Of India 2031 8.5% Repco Home Finance Ltd 2019	4.81% 4.67%
8.12% Export Import Bank Of India 2031 8.5% Repco Home Finance Ltd 2019 8.14% Nuclear Power Corpn. Of India Ltd. 2026	4.81% 4.67% 3.88%
8.12% Export Import Bank Of India 2031 8.5% Repco Home Finance Ltd 2019 8.14% Nuclear Power Corpn. Of India Ltd. 2026 8.13% Power Grid Corpn. Of India Ltd. 2022	4.81% 4.67% 3.88% 3.84%
8.12% Export Import Bank Of India 2031 8.5% Repco Home Finance Ltd 2019 8.14% Nuclear Power Corpn. Of India Ltd. 2026 8.13% Power Grid Corpn. Of India Ltd. 2022 9.2% Cholamandalam Investment And Finance Co. Ltd. 2019	4.81% 4.67% 3.88% 3.84% 3.83%
8.12% Export Import Bank Of India 2031 8.5% Repco Home Finance Ltd 2019 8.14% Nuclear Power Corpn. Of India Ltd. 2026 8.13% Power Grid Corpn. Of India Ltd. 2022 9.2% Cholamandalam Investment And Finance Co. Ltd. 2019 8.72% Kotak Mahindra Bank Ltd. 2022	4.81% 4.67% 3.88% 3.84% 3.83% 2.92%
8.12% Export Import Bank Of India 2031 8.5% Repco Home Finance Ltd 2019 8.14% Nuclear Power Corpn. Of India Ltd. 2026 8.13% Power Grid Corpn. Of India Ltd. 2022 9.2% Cholamandalam Investment And Finance Co. Ltd. 2019 8.72% Kotak Mahindra Bank Ltd. 2022 9.13% Cholamandalam Investment And Finance Co. Ltd. 2019	4.81% 4.67% 3.88% 3.84% 3.83% 2.92% 2.87%
8.12% Export Import Bank Of India 2031 8.5% Repco Home Finance Ltd 2019 8.14% Nuclear Power Corpn. Of India Ltd. 2026 8.13% Power Grid Corpn. Of India Ltd. 2022 9.2% Cholamandalam Investment And Finance Co. Ltd. 2019 8.72% Kotak Mahindra Bank Ltd. 2022 9.13% Cholamandalam Investment And Finance Co. Ltd. 2019 8.5% NHPC Ltd. 2030	4.81% 4.67% 3.88% 3.84% 3.83% 2.92% 2.87% 2.47%
8.12% Export Import Bank Of India 2031 8.5% Repco Home Finance Ltd 2019 8.14% Nuclear Power Corpn. Of India Ltd. 2026 8.13% Power Grid Corpn. Of India Ltd. 2022 9.2% Cholamandalam Investment And Finance Co. Ltd. 2019 8.72% Kotak Mahindra Bank Ltd. 2022 9.13% Cholamandalam Investment And Finance Co. Ltd. 2019 8.5% NHPC Ltd. 2030 9.25% Power Grid Corpn. Of India Ltd. 2027	4.81% 4.67% 3.88% 3.84% 3.83% 2.92% 2.87% 2.47% 2.06%





Debt 106.94



Maturity Profile 49.77% 38.66% Less than 2 years 2 to 7 years 7 years & above

Fund Update:

Exposure to G-secs has increased to 31.51% from 28.13% and MMI has decreased to 11.60% from 14.89% on a MOM basis.

Income Advantage Guaranteed fund continues to be predominantly invested in highest rated fixed income instruments.

11.60%



About The Fund

Date of Inception: 22-Mar-01

OBJECTIVE: To generate consistent returns through active management of a fixed income portfolio and focus on creating a long-term equity portfolio, which will enhance the yield of the composite portfolio with minimum risk appetite.

STRATEGY: To invest in fixed income securities with marginal exposure to equity up to 10% at low level of risk. This investment fund is suitable for those who want to preserve their capital and earn a steady return on investment through higher exposure to debt securities.


NAV as on 28th February 2017: ₹ 37.6295


BENCHMARK: BSE 100, Crisil Composite Bond Fund Index & Crisil Liquid Fund Index

Asset held as on 28th February 2017: ₹ 413.02 Cr

FUND MANAGER: Mr. Dhrumil Shah (Equity), Mr. Ajit Kumar PPB (Debt)







SECURITIES

Holding

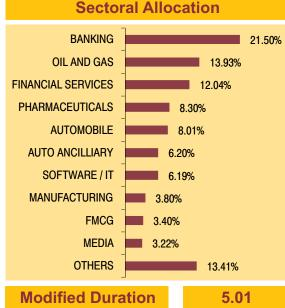
GOVE

ERNMENT SECURITIES	35.37%
. 051 11 0000	2 = 22/

7.88%	Government Of India 2030
7.59%	Government Of India 2029
7.59%	Government Of India 2026
8.33%	Government Of India 2026
9.23%	Government Of India 2043
8.28%	Government Of India 2027
8.24%	Government Of India 2027
7.5% (Government Of India 2034
7.95%	Government Of India 2032
8.6% (Government Of India 2028

Other Government Securities





CORPORATE DEBT

2% Tata Steel Ltd. 2022 9.57% Indian Railway Finance Corpn. Ltd. 2021 10.85% Rural Electrification Corpn. Ltd. 2018 8.9% Steel Authority Of India Ltd. 2019 8.51% India Infradebt Ltd 2021 8.7% Sundaram Finance Ltd. 2017 9.25% Power Grid Corpn. Of India Ltd. 2027 9.61% Power Finance Corpn. Ltd. 2021 9.25% Power Grid Corpn. Of India Ltd. 2021 9.4% Rural Electrification Corpn. Ltd. 2021 Other Corporate Debt

51.54%
3.14%
2.63%
2.30%
1.94%
1.73%
1.54%
1.33%
1.30%
1.30%
1.30%
33.04%



Yield to Maturity

7.58%

EQUITY

ICICI Bank Ltd. Indusind Bank Ltd. Reliance Industries Ltd.

Infosys Ltd.

Hindustan Petroleum Corpn. Ltd.

Maruti Suzuki India Ltd. Housing Development Finance Corpn. Ltd.

Larsen And Toubro Ltd. Kotak Mahindra Bank Ltd.

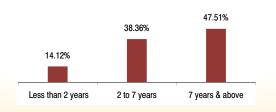
HDFC Bank Ltd. Other Equity

MMI, Deposits, CBLO & Others

9.64%

0.41% 0.40% 0.39% 0.37% 0.36% 0.34% 0.29% 0.28% 0.28% 0.27% 6.26%

Maturity Profile



Fund Update:

Exposure to G-secs has decreased to 35.37% from 36.31% and MMI has slightly increased to 3.44% from 3.12% on a MOM basis.

Protector fund continues to be predominantly invested in highest rated fixed income instruments.

3.44%



Date of Inception: 22-Mar-01

About The Fund

OBJECTIVE: To build capital and generate better returns at moderate level of risk, over a medium or long-term period through a balance of investments in equity and debt.

STRATEGY: To generate better returns with moderate level of risk through active management of a fixed income portfolio and focus on creating a long-term equity portfolio, which will enhance the yield of the composite portfolio with low level of risk appetite.

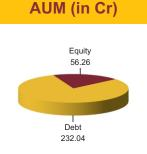
NAV as on 28th February 2017: ₹ 48.8595

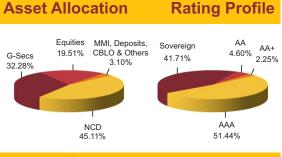
BENCHMARK: BSE 100, Crisil Composite Bond Fund Index & Crisil Liquid Fund Index

Asset held as on 28th February 2017: ₹ 288.30 Cr

FUND MANAGER: Mr. Dhrumil Shah (Equity), Mr. Ajit Kumar PPB (Debt)







SECURITIES GOVERNMENT SECURITIES 8.28% Government Of India 2027

0.2070	Government of mala	2021
7.59%	Government Of India	2026
8.17%	Government Of India	2044
7.88%	Government Of India	2030
7.61%	Government Of India	2030
8.32%	Government Of India	2032
6.97%	Government Of India	2026
8.79%	Government Of India	2021
7.95%	Government Of India	2032
8.3% (Government Of India 2	2040

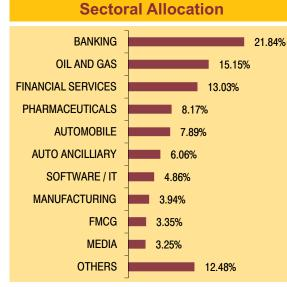
Other Government Securities



9.25% Power Grid Corpn. Of India Ltd. 2027
8.65% Rural Electrification Corpn. Ltd. 2019
9.81% Power Finance Corpn. Ltd. 2018
8.5% Indian Railway Finance Corpn. Ltd. 2020
8.85% Axis Bank Ltd. 2024
8.5% NHPC Ltd. 2022
8.12% Export Import Bank Of India 2031
8.65% India Infradebt Ltd 2020
8.042% Bajaj Finance Ltd. 2021
Other Comments Debt



32.28%
5.97%
5.39%
3.69%
3.59%
3.56%
2.89%
1.75%
1.68%
1.53%
1.21%
1.01%
45.11%
2.400/



CURPURATE DEBT	45.11%
8.76% HDB Financial Services Ltd 2017	3.49%
9.25% Power Grid Corpn. Of India Ltd. 2027	3.05%
8.65% Rural Electrification Corpn. Ltd. 2019	2.93%
9.81% Power Finance Corpn. Ltd. 2018	2.89%
8.5% Indian Railway Finance Corpn. Ltd. 2020	1.92%
8.85% Axis Bank Ltd. 2024	1.81%
8.5% NHPC Ltd. 2022	1.81%
8.12% Export Import Bank Of India 2031	1.78%
8.65% India Infradebt Ltd 2020	1.77%
8.042% Bajaj Finance Ltd. 2021	1.75%
Other Corporate Debt	21.92%






Maturity Profile

Yield to Maturity

7.43%

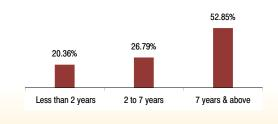
4.99

EQUITY



MMI, Deposits, CBLO & Others

19.51%



Fund Update:

Exposure to NCD has increased to 45.11% from 44.28% and MMI has increased to 3.10% from 2.83% on a MOM basis.

Builder fund continues to be predominantly invested in highest rated fixed income instruments.

3.10%

Balancer Fund

SFIN No.ULIF00931/05/05BSLBALANCE109



Date of Inception: 18-Jul-05 **About The Fund**

OBJECTIVE: The objective of this investment fund is to achieve value creation of the policyholder at an average risk level over medium to longterm period.

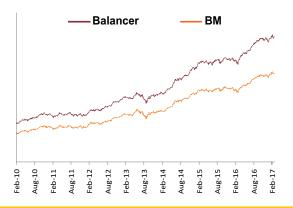
STRATEGY: The strategy is to invest predominantly in debt securities with an additional exposure to equity, maintaining medium term duration profile of the portfolio.

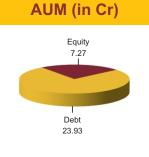
NAV as on 28th February 2017: ₹ 30.9140

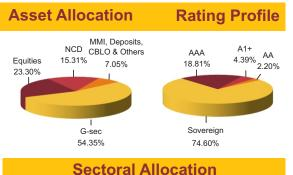
BENCHMARK: BSE 100, Crisil Composite Bond Fund Index & Crisil Liquid Fund Index

Asset held as on 28th February 2017: ₹ 31.21 Cr

FUND MANAGER: Mr. Sumit Poddar (Equity), Mr. Ajit Kumar (Debt)








SECURITIES

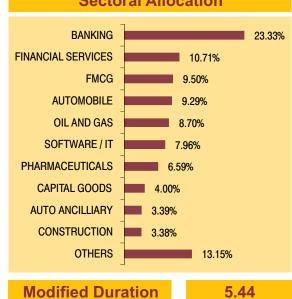
GOVERNMENT SECURITIES 54.35%

8.17% Government Of India 2044
8.33% Government Of India 2026
8.97% Government Of India 2030
8.2% Government Of India 2022
8.6% Government Of India 2028
5.64% Government Of India 2019
7.95% Government Of India 2032
7.46% Government Of India 2017
8.32% Government Of India 2032
8.3% Government Of India 2042

Other Government Securities




Holding



CORPORATE DEBT

9% Export Import Bank Of India 2019
9.39% Power Finance Corpn. Ltd. 2019
9.47% Power Grid Corpn. Of India Ltd. 2022
9.35% Power Grid Corpn. Of India Ltd. 2021
8.9% Steel Authority Of India Ltd. 2019
10.85% Rural Electrification Corpn. Ltd. 2018
9.36% Power Finance Corpn. Ltd. 2021





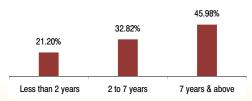
Yield to Maturity

Equity	
HDFC Bank Ltd.	
ITC Ltd.	
ICICI Bank Ltd.	
Housing Development Finance Corpn. Ltd.	
Reliance Industries Ltd.	
Infosys Ltd.	
Kotak Mahindra Bank Ltd.	
Larsen And Toubro Ltd.	
S.P. Apparels Limited	
Sun Pharmaceutical Inds. Ltd.	
Other Equity	





7.20%



MMI, Deposits, CBLO & Others

Fund Update:

Exposure to equities has slightly decreased to 23.30% from 23.94% and MMI has decreased to 7.05% from 9.49% on a MOM basis.

Balancer fund continues to be predominantly invested in highest rated fixed income instruments.

SFIN No.ULIF00213/03/01BSLENHANCE109



About The Fund Date of Inception: 22-Mar-01


OBJECTIVE: To grow capital through enhanced returns over a medium to long-term period through investments in equity and debt instruments, thereby providing a good balance between risk and return. It is suitable for individuals seeking, higher returns with a balanced equity-debt exposure.

STRATEGY: To earn capital appreciation by maintaining a diversified equity portfolio and seek to earn regular returns on the fixed income portfolio by active management resulting in wealth creation for policy owners.

NAV as on 28th February 2017: ₹ 55.7573

BENCHMARK: BSE 100, Crisil Composite Bond Fund Index & Crisil Liquid Fund Index

Asset held as on 28th February 2017: ₹ 6890.80 Cr FUND MANAGER: Mr. Sameer Mistry (Equity), Mr. Ajit Kumar PPB (Debt)



GOVERNMENT SECURITIES 25.15% 9.23% Government Of India 2043 3.31%

8.6%	Government Of India 2	2028
9.2% (Government Of India 2	2030
8.83%	Government Of India	2023
8.17%	Government Of India	2044
7.88%	Government Of India	2030
7.95%	Government Of India	2032
8.26%	Government Of India	2027
8.13%	Government Of India	2045
0 000/		

8.28% Government Of India 2032 Other Government Securities

CODD	ODATE	DEDT
CORP	ORATE	DERI

SECURITIES

2% Tata Steel Ltd. 2022
10.75% Reliance Industries Ltd. 2018
9.05% State Bank Of India 2020
7.23% Power Finance Corpn. Ltd. 2027
9.1% State Bank Of Mysore 2019
9.48% Rural Electrification Corpn. Ltd. 2021
8.55% Indian Railway Finance Corpn. Ltd. 2019
7.5% Apollo Tyres Ltd. 2023
10.85% Punjab National Bank 2023
9.02% Rural Electrification Corpn. Ltd. 2022
Other Corporate Debt

Equity	
=9411	/

HDFC Bank Ltd.
Infosys Ltd.
Reliance Industries Ltd.
Larsen And Toubro Ltd.
ICICI Bank Ltd.
Maruti Suzuki India Ltd.
Housing Development Finance Corpn. Ltd.
Tata Motors Ltd.
Kotak Mahindra Bank Ltd.
Other Equity

ITC Ltd.

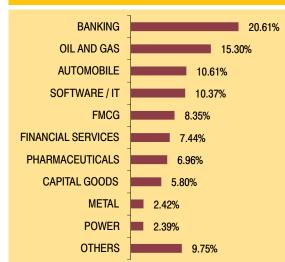
MMI, Deposits, CBLO & Others

Holding

25.15%
3.31%
2.94%
2.26%
1.87%
1.49%
1.28%
1.24%
0.99%
0.95%
0.74%
8.09%
34.31%
0.97%

34.31%
0.97%
0.84%
0.71%
0.56%
0.45%
0.44%
0.44%
0.42%
0.41%
0.39%
28.67%
04.400/

28.67%
31.12%
2.23% 2.11% 2.11% 2.11% 1.45% 1.32% 1.27% 1.13% 0.98% 0.99%
15.50%
9.42%



Modified Duration

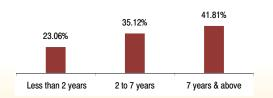
Maturity (in years)

5.24 8.80

Yield to Maturity

7.54%

Maturity Profile



Fund Update:

Exposure to equities has increased to 31.12% from 29.65% and MMI has slightly increased to 9.42% from 9.31% on a MOM basis.

Enhancer fund continues to be predominantly invested in highest rated fixed income instruments.

Creator Fund

Indusind Bank Ltd.

Maruti Suzuki India Ltd.

Larsen And Toubro Ltd.

HDFC Bank Ltd.

Other Equity

Kotak Mahindra Bank Ltd.

Hindustan Petroleum Corpn. Ltd.

Housing Development Finance Corpn. Ltd.

MMI, Deposits, CBLO & Others

SFIN No.ULIF00704/02/04BSLCREATOR109

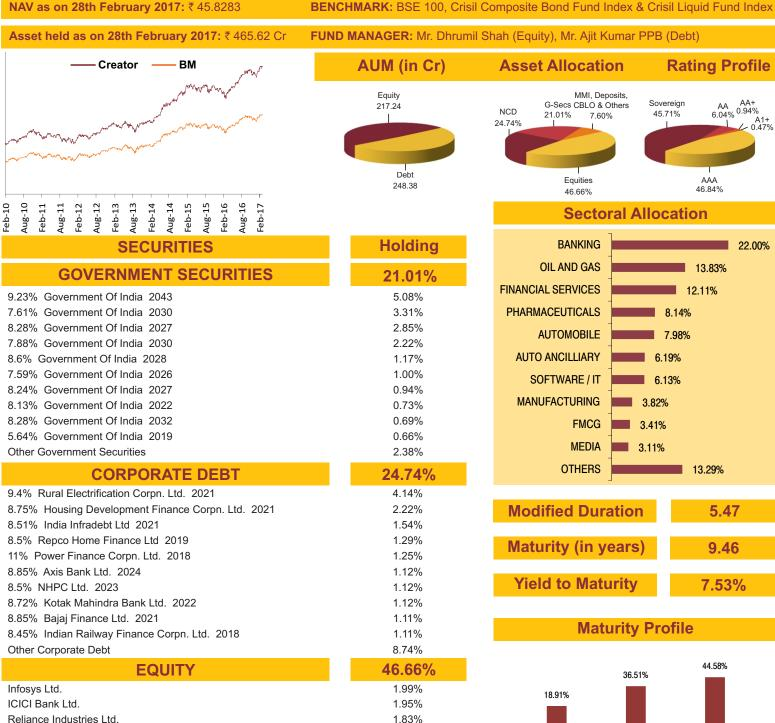


Date of Inception: 23-Feb-04 **About The Fund**

OBJECTIVE: To achieve optimum balance between growth and stability to provide long-term capital appreciation with balanced level of risk by investing in fixed income securities and high quality equity security. This fund option is for those who are willing to take average to high level of risk to earn attractive returns over a long period of time.

STRATEGY: To invest into fixed income securities & maintaining diversified equity portfolio along with active fund management of the policyholder's wealth in long run.

NAV as on 28th February 2017: ₹ 45.8283



1.81%

1.72%

1.63%

1.55%

1.45%

1.40%

1.32% 30.00%

7.60%

14

Fund Update:

Less than 2 years

Exposure to equities has decreased to 46.66% from 48.98% and MMI has increased to 7.60% from 4.08% on a MOM basis.

2 to 7 years

7 years & above

Creator fund continues to be predominantly invested in large cap stocks and maintains a well diversified portfolio with investments made across various sectors.



Date of Inception: 12-Aug-04 **About The Fund**

OBJECTIVE: To maximize wealth by actively managing a diversified equity portfolio.

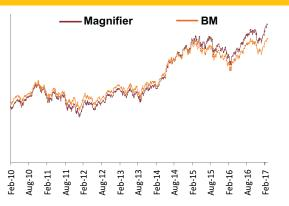
STRATEGY: To invest in high quality equity security to provide long-term capital appreciation with high level of risk. This fund is suitable for those who want to have wealth maximization over long-term period with equity market dynamics.


NAV as on 28th February 2017: ₹ 47.1421

BENCHMARK: BSE 100 & Crisil Liquid Fund Index

Asset held as on 28th February 2017: ₹ 1074.04 Cr

FUND MANAGER: Mr. Dhrumil Shah (Equity), Mr. Ajit Kumar PPB (Debt)





SECURITIES GOVERNMENT SECURITIES

Government Of India 2017 Government Of India 2017 Government Of India 2018 7.49% Government Of India 2017 7.46% Government Of India 2017

CORPORATE DEBT

9.6% Housing Development Finance Corpn. Ltd. 2017 8.64% Power Grid Corpn. Of India Ltd. 2017 8.99% Tata Capital Financial Services Limited 2017

EQUITY

ITC Ltd. Reliance Industries Ltd. Infosvs Ltd. HDFC Bank Ltd. Larsen And Toubro Ltd. Maruti Suzuki India I td. ICICI Bank I td. Housing Development Finance Corpn. Ltd. Tata Motors Ltd. Kotak Mahindra Bank Ltd.

Other Equity

MMI, Deposits, CBLO & Others

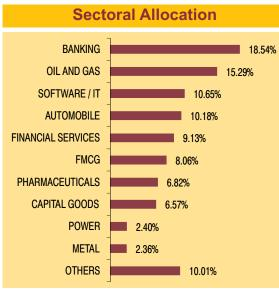
6.94% 2.28% 2.28% 2.21% 0.15% 0.01% 0.35% 0.19% 0.09% 0.07% 81.49% 5.64% 5.41% 5.33% 4.60% 3.60% 3.14% 2.96% 2.91% 2.52%

2.21%

43.17%

11.23%

Holding



Maturity (in years 0.29 Yield to Maturity 6.08%

Maturity Profile

100.00% Less than 2 years

Fund Update:

Exposure to equities has increased to 81.49% from 79.58% and MMI has decreased to 11.23% from 18.94% a MOM basis

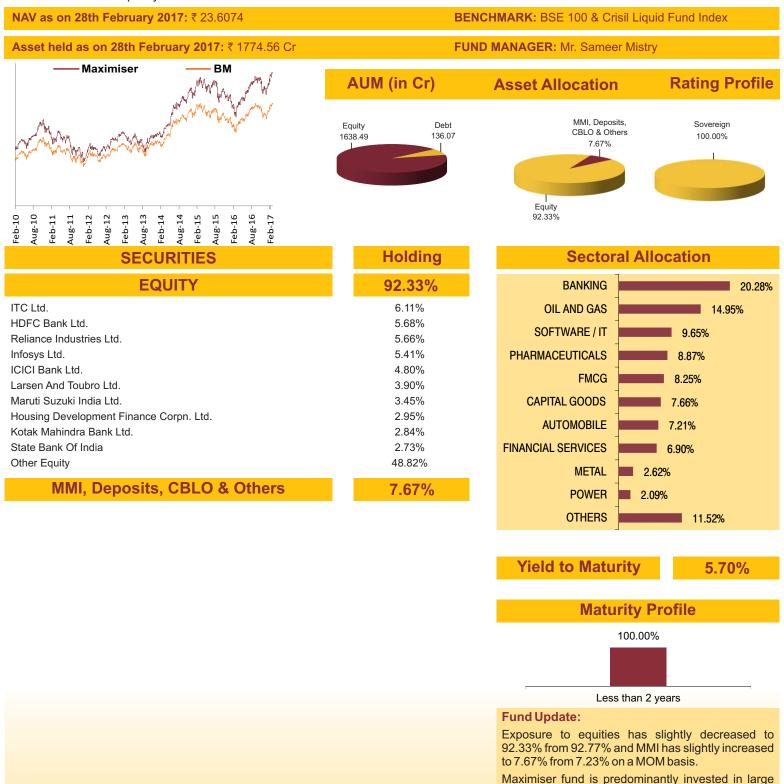
Magnifier fund continues to be predominantly invested in large cap stocks and maintains a well diversified portfolio with investments made across various sectors.



About The Fund Date of Inception: 12-Jun-07

OBJECTIVE: To provide long term capital appreciation by actively managing a well-diversified equity portfolio of fundamentally strong blue chip companies. Further, the fund seeks to provide a cushion against the sudden volatility in the equities through some investments in short-term money market instruments.

STRATEGY: To build and actively manage a well-diversified equity portfolio of value and growth driven stocks by following a research focused investment approach. While appreciating the high risk associated with equities, the fund would attempt to maximize the risk-return pay off for the long-term advantage of the policyholders. The fund will also explore the option of having exposure to quality mid cap stocks. The non-equity portion of the fund will be invested in good rated (P1/A1 & above) money market instruments and fixed deposits. The fund will also maintain a reasonable level of liquidity.



cap stocks and maintains a well diversified portfolio with investments made across various sectors.

Maximiser Guaranteed Fund

SFIN No.ULIF03027/08/13BSLIMAXGT109



Date of Inception: 01-Jan-14 **About The Fund**

OBJECTIVE: To provide long term capital appreciation by actively managing a well-diversified equity portfolio of fundamentally strong blue chip companies. Further, the fund seeks to provide a cushion against the sudden volatility in the equities through some investments in shortterm money market instruments.

STRATEGY: To build and actively manage a well-diversified equity portfolio of value and growth driven stocks by following a research focused investment approach. While appreciating the high risk associated with equities, the fund would attempt to maximise the risk-return pay off for the long-term advantage of the policyholders. The fund will also explore the option of having exposure to quality mid-cap stocks. The non-equity portion of the fund will be invested in good rated (P1/A1 & above) money market instruments and fixed deposits. The fund will also maintain a reasonable level of liquidity.

NAV as on 28th February 2017: ₹ 14.6516

Asset held as on 28th February 2017: ₹ 5.33 Cr

Holding

FUND MANAGER: Mr. Sameer Mistry

SECURITIES

CORPORATE DEBT

8.49% NTPC Ltd. 2025

0.04%

0.04%

91.27%

7.42% 5.92% 5.68% 5.39% 4.88% 4.66% 4.42% 4.22% 3.99% 3.49%

41.20% 8.69%

EQUITY

HDFC Bank Ltd. ICICI Bank Ltd.

ITC Ltd.

Reliance Industries Ltd.

Tata Communications Ltd.

State Bank Of India

Infosys Ltd.

Larsen And Toubro Ltd.

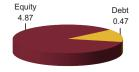
GAIL (India) Ltd.

Kotak Mahindra Bank Ltd.

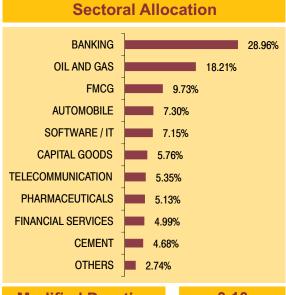
Other Equity

MMI, Deposits, CBLO & Others

AUM (in Cr)

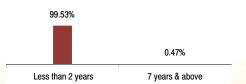


Rating Profile Asset Allocation MMI, Deposits, CBLO & Others AAA 8.69% NCD 1.39% 0.04% Sovereign Equity 98.61%



Modified Duration 0.10 **Maturity (in years)** 0.11 **Yield to Maturity** 5.73%

Maturity Profile



Fund Update:

Exposure to equities has increased to 91.27% from 85.39% and MMI has decreased to 8.69% from 14.57% on a MOM basis.

Maximiser Guaranteed fund is predominantly invested in large cap stocks and maintains a well diversified portfolio with investments made across various sectors.

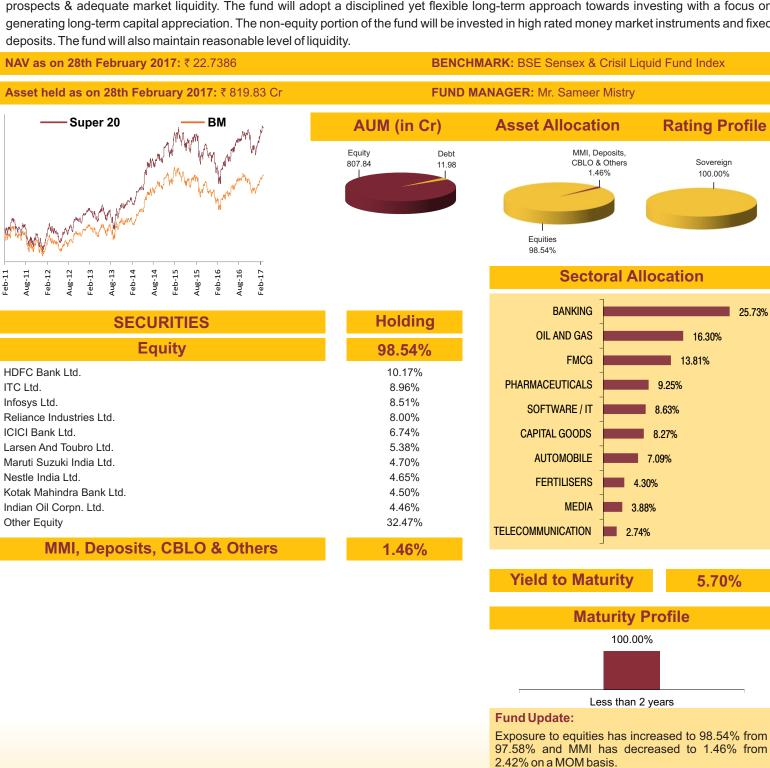


Super 20 fund is predominantly invested in large cap stocks and maintains a concentrated portfolio.

About The Fund Date of Inception: 06-Jul-09

OBJECTIVE: To generate long-term capital appreciation for policyholders by making investments in fundamentally strong and liquid large cap companies.

STRATEGY: To build and actively manage an equity portfolio of 20 fundamentally strong large cap stocks in terms of market capitalization by following an in-depth research-focused investment approach. The fund will attempt to adequately diversify across sectors. The fund will invest in companies having financial strength, robust, efficient & visionary management, enjoying competitive advantage along with good growth prospects & adequate market liquidity. The fund will adopt a disciplined yet flexible long-term approach towards investing with a focus on generating long-term capital appreciation. The non-equity portion of the fund will be invested in high rated money market instruments and fixed deposits. The fund will also maintain reasonable level of liquidity.





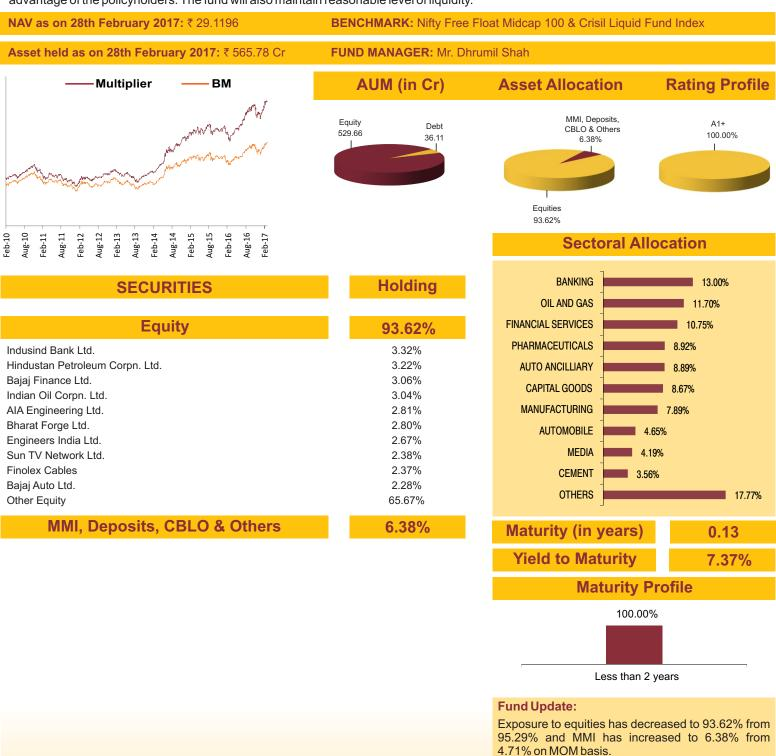
Multiplier fund is predominantly invested in high quality mid cap stocks and maintains a well diversified portfolio with investments made across

various sectors.

About The Fund Date of Inception: 30-Oct-07

OBJECTIVE: To provide long-term wealth maximization by actively managing a well-diversified equity portfolio, predominantly comprising of companies whose market capitalisation is close to Rs. 1000 crores and above.

STRATEGY: To build and actively manage a well-diversified equity portfolio of value and growth driven stocks by following a research driven investment approach. The investments would be predominantly made in mid-cap stocks, with an option to invest 30% in large-cap stocks as well. While appreciating the high risk associated with equities, the fund would attempt to maximize the risk-return pay-off for the long-term advantage of the policyholders. The fund will also maintain reasonable level of liquidity.





Date of Inception: 09-Mar-12 **About The Fund**

OBJECTIVE: To provide long-term wealth creation by actively managing portfolio through investment in selective businesses. Fund will not invest in businesses that provide goods or services in gambling, lottery /contests, animal produce, liquor, tobacco, entertainment like films or hotels, banks and financial institutions.

STRATEGY: To build and actively manage a well-diversified equity portfolio of value and growth driven fundamentally strong companies by following a research-focused investment approach. Equity investments in companies will be made in strict compliance with the objective of the fund. The fund will not invest in banks and financial institutions and companies whose interest income exceeds 3% of total revenues. Investment in leveraged-firms is restrained on the provision that heavily indebted companies ought to serve a considerable amount of their revenue in interest payments.

NAV as on 28th February 2017: ₹ 23.7542

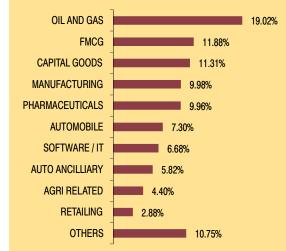
Asset held as on 28th February 2017: ₹ 81.82 Cr

FUND MANAGER: Mr. Trilok Agarwal

SECURITIES	Holding
Equity	95.11%
Reliance Industries Ltd.	5.84%
Indian Oil Corpn. Ltd.	3.85%
GAIL (India) Ltd.	3.42%
Nestle India Ltd.	3.33%
Maruti Suzuki India Ltd.	3.21%
Larsen And Toubro Ltd.	3.11%
NIIT Ltd.	2.84%
V-Mart Retail Ltd	2.74%
S.P. Apparels Limited	2.61%
Rallis India Ltd.	2.38%
Other Equity	61.77%
MMI, Deposits, CBLO & Others	4.89%

Rating Profile Asset Allocation MMI, Deposits, CBLO & Others 4.89% Sovereign 100.00% Equity 95.11% Sectoral Allocation

OIL AND GAS 19.02% **FMCG CAPITAL GOODS** 11.31% MANUFACTURING 9 98% **PHARMACEUTICALS** 9.96% **AUTOMOBILE** 7.30% SOFTWARE / IT 6.68% **AUTO ANCILLIARY** 5.82% AGRI RELATED 4.40% RETAILING 2.88%



Yield to Maturity

5.70%

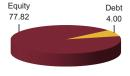


Fund Update:

Exposure to equities has increased to 95.11% from 92.55% and MMI has decreased to 4.89% from 7.45% on a MOM basis.

Pure Equity fund maintains a diversified portfolio across various sectors excluding Media, Financial and Liquor sector.

AUM (in Cr)



Value & Momentum Fund

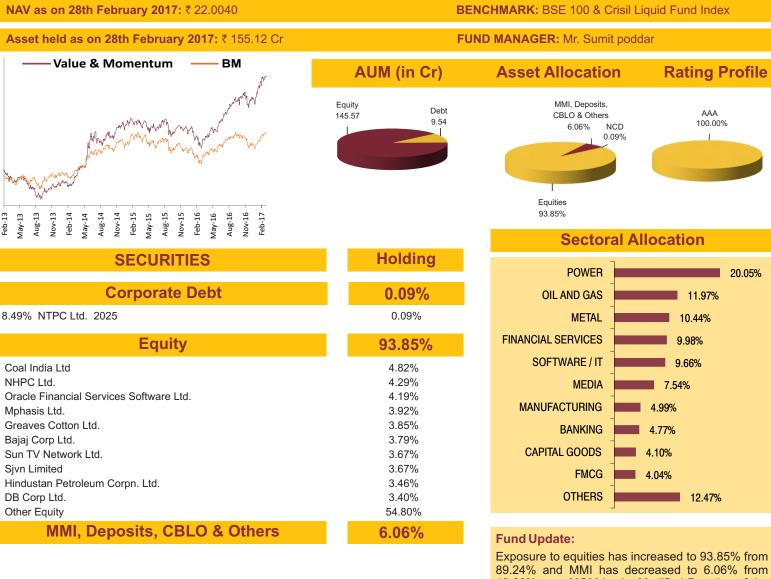
SFIN No.ULIF02907/10/11BSLIVALUEM109



Date of Inception: 09-Mar-12 **About The Fund**

OBJECTIVE: To provide long-term wealth maximization by managing a well-diversified equity portfolio predominantly comprising of deep value stocks with strong price and earnings momentum.

STRATEGY: To build and manage a well-diversified equity portfolio of value and momentum driven stocks by following a prudent mix of qualitative and quantitative investment factors. This strategy has outperformed the broader market indices over long-term. The fund would seek to identify companies, which have attractive business fundamentals, competent management and prospects of robust future growth and are yet available at a discount to their intrinsic value and display good momentum. The fund will also maintain reasonable levels of liquidity.



10.66% on a MOM basis. Modified Duration of the fund is 7.00

Value & Momentum fund is predominantly invested in quality midcap stocks complying with value criteria.

Asset Allocation Fund

SFIN No.ULIF03430/10/14BSLIASTALC109



About The Fund Date of Inception: 24-Sept-15

OBJECTIVE: To provide capital appreciation by investing in a suitable mix of cash, debt and equities. The investment strategy will involve a flexible policy for allocating assets among equities, bonds and cash.

STRATEGY: To appropriately allocate money between equity, debt and money market instruments, to take advantage of the movement of asset prices resulting from changing financial and economic conditions.

NAV as on 28th February 2017: ₹ 12.0387

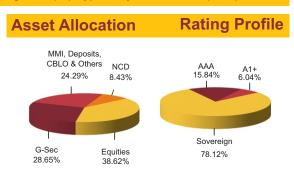
Asset held as on 28th February 2017: ₹ 45.84 Cr

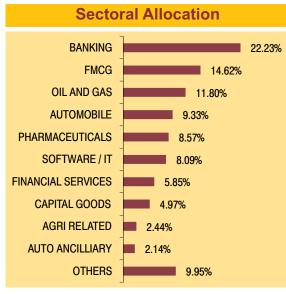
FUND MANAGER: Mr. Trilok Agarwal (Equity), Mr. Ajit Kumar PPB (Debt)

SECURITIES	Holding
GOVERNMENT SECURITIES	28.65%
 9.16% State Government Of Rajasthan 2028 8.17% Government Of India 2044 8.24% Government Of India 2033 8.28% Government Of India 2032 7.88% Government Of India 2030 	12.07% 11.60% 2.57% 1.96% 0.45%
CORPORATE DEBT	8.43%
 8.4% Power Grid Corpn. Of India Ltd. 2030 8.4% Nuclear Power Corpn. Of India Ltd. 2026 8.45% Housing Development Finance Corpn. Ltd. 2026 8.32% Power Grid Corpn. Of India Ltd. 2030 	2.74% 2.31% 2.25% 1.14%
EQUITY	38.62%

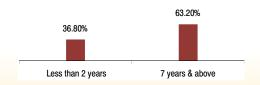
HDFC Bank Ltd. 2.85% Reliance Industries Ltd. 2.25% ITC Ltd. 2.21% Infosys Ltd. 1.98% ICICI Bank Ltd. 1.89% Kotak Mahindra Bank Ltd. 1.37% Larsen And Toubro Ltd. 1.33% Maruti Suzuki India Ltd. 1.16% State Bank Of India 1.15% Housing Development Finance Corpn. Ltd. 1.13% Other Equity 21.29% MMI, Deposits, CBLO & Others 24.29%

AUM (in Cr) Equity 17.71 Debt





Modified Duration	5.96	
Maturity (in years)	11.97	
Yield to Maturity	7.14%	
Maturity Profile		



Fund Update:

Exposure to equities has decreased to 38.62% from 54.42% and MMI has increased to 24.29% from 17.22% on a MOM basis.

Asset Allocation fund continues to be predominantly invested in large cap stocks and highest rated fixed income instruments.

Capped Nifty Index Fund

SFIN No.ULIF03530/10/14BSLICNFIDX109



Date of Inception: 24-Sep-15 **About The Fund**

OBJECTIVE: To provide capital appreciation by investing in a portfolio of equity shares that form part of a capped nifty Index

STRATEGY: To invest in all the equity shares that form part of the Capped Nifty in the same proportion as the Capped Nifty. The Capped Nifty Index will have all 50 companies that form part of Nifty index and will be rebalanced on a quarterly basis. The index composition will change with every change in the price of Nifty constituents. Rebalancing to meet the capping requirements will be done on a quarterly basis.

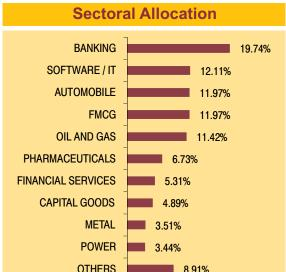
NAV as on 28th February 2017: ₹ 11.2961

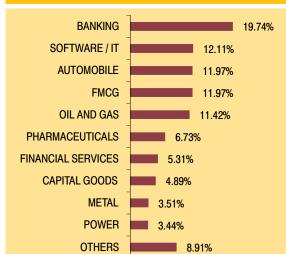
Asset held as on 28th February 2017: ₹ 28.35 Cr

FUND MANAGER: Mr. Trilok Agarwal

Holding SECURITIES Equity 94.24% ITC Ltd. 7.61% Reliance Industries Ltd. 6.98% HDFC Bank Ltd. 6.38% Infosys Ltd. 5.25% Housing Development Finance Corpn. Ltd. 5.00% Larsen And Toubro Ltd. 4.11% ICICI Bank Ltd. 3.73% Tata Consultancy Services Ltd. 3.35% Tata Motors Ltd. 3.33% Maruti Suzuki India Ltd. 2.64% Other Equity 45.85% MMI, Deposits, CBLO & Others 5.76%

Rating Profile Asset Allocation MMI, Deposits, Sovereian CBLO & Others 100.00% 5.76% Equities 94.24%





Yield to Maturity

5.70%

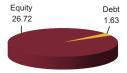


Fund Update:

Exposure to equities has decreased to 94.24% from 96.86% and MMI has increased to 5.76% from 3.14% on a MOM basis.

Capped Nifty Index fund continues to be invested in all equity shares forming part of the nifty index.

AUM (in Cr)



Platinum Plus I Fund

SFIN No.ULIF01325/02/08BSLIIPLAT1109



Date of Inception: 17-Mar-08 **About The Fund**

OBJECTIVE: To optimize the participation in an actively managed well diversified equity portfolio of fundamentally strong blue chip companies while using debt instruments & derivatives to lock ☐ incapital appreciations.

STRATEGY: The strategy of the fund is to have an optimum mix of equities & fixed income instruments, with up to 100% exposure in both equities & fixed income assets & up to 40% in Money Market Instruments. The equity investment strategy will revolve around building and actively managing a welldiversified equity portfolio of value & growth driven fundamentally strong blue chip companies by following a research focused investment approach. On the fixed income side, investments will be made in government securities, high rated corporate bonds and money market instruments. At inception, 80% □100% of the assets will be invested in equities. However, subsequently and particularly in case of a market decline, the assets may be more heavily reallocated in debt. instruments and money market funds. As a result, the future returns of Platinum Plus Fund IV may be lower than those of the equity market.

NAV as on 28th February 2017: ₹ 18.2169

ITC Ltd.

Infosys Ltd.

Other Equity

ICICI Bank Ltd.

State Bank Of India

Reliance Industries Ltd.

Larsen And Toubro Ltd

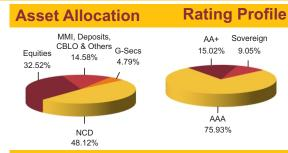
Asset held as on 28th February 2017: ₹ 255.13 Cr

FUND MANAGER: Mr. Sumit Poddar (Equity), Mr. Ajit Kumar (Debt)

SECURITIES Holding GOVERNMENT SECURITIES 4.79% 8.24% Government Of India 2018 2.64% 7.83% Government Of India 2018 2.14% 0.01% 5.69% Government Of India 2018 CORPORATE DEBT 48.12% National Bank For Agri. And Rural Development 2017 7.21% 9.05% Sundaram Finance Ltd. 2018 5.96% 9.3% Power Grid Corpn. Of India Ltd. 2018 5.75% 9.43% Indian Railway Finance Corpn. Ltd. 2018 4.04% 8.95% Power Finance Corpn. Ltd. 2018 3.60% 8.3% National Bank For Agri. And Rural Development 2018 3.59% 8.71% HDB Financial Services Ltd 2018 1.99% 8.39% Gruh Finance Ltd. 2018 1.99% 8.96% Hero Fincorp Ltd 2018 1.98% 8.34% LIC Housing Finance Ltd. 2018 1.98% 10.03% Other Corporate Debt **Equity** HDFC Bank Ltd. 2.80%














Fund Update:

Exposure to equities has increased to 32.52% from 29.07% and MMI has slightly decreased to 14.58% from 14.72% on a MOM basis.

Less than 2 years

Platinum Plus I fund continues to be predominantly invested in large cap stocks and highest rated fixed income instruments.

Platinum Plus II Fund

SFIN No.ULIF01425/02/08BSLIIPLAT2109



About The Fund Date of Inception: 08-Sep-08

OBJECTIVE: To optimize the participation in an actively managed well diversified equity portfolio of fundamentally strong blue chip companies while using debt instruments & derivatives to lock incapital appreciations.

STRATEGY: To have an optimum mix of equities & fixed income instruments, with up to 100% exposure in both equities & fixed income assets & up to 40% in Money Market Instruments (MMI). At inception, 80%-100% of investible amount to be invested in equities with dynamic rebalancing of asset allocation thereafter. Utmost thrust to be laid on building a good quality portfolio. The fund would be managed within internal & regulatory guidelines

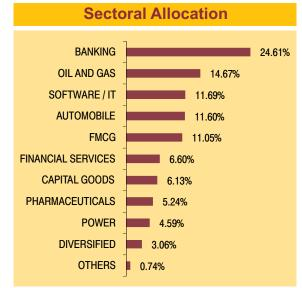
NAV as on **28th February 2017**: ₹ 26.1307

Asset held as on 28th February 2017: ₹ 483.28 Cr

FUND MANAGER: Mr. Trilok Agarwal (Equity), Mr. Ajit Kumar PPB (Debt)

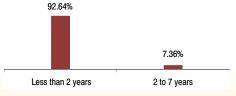
Holding **SECURITIES GOVERNMENT SECURITIES** 3.68% 5.69% Government Of India 2018 1.46% 6.05% Government Of India 2019 0.82% 7.83% Government Of India 2018 0.70% 6.05% Government Of India 2019 0.51% 8.24% Government Of India 2018 0.19% 49.70% CORPORATE DEBT National Bank For Agri. And Rural Development 2019 6.29% National Housing Bank 2018 6.02% 9.7% Power Finance Corpn. Ltd. 2018 4.53% National Bank For Agri. And Rural Development 2018 3.29% 8.55% Indian Railway Finance Corpn. Ltd. 2019 2.13% 8.93% Power Grid Corpn. Of India Ltd. 2018 2.13% 7.57% Ultratech Cement Ltd. 2019 2.09% 9.35% Power Grid Corpn. Of India Ltd. 2018 1.82% 9.43% Indian Railway Finance Corpn. Ltd. 2018 1.73% 1.65% 10.85% Rural Electrification Corpn. Ltd. 2018 Other Corporate Debt 18.01% Equity 35.01% HDFC Bank Ltd. 2.97% ITC Ltd. 2.74% Reliance Industries Ltd. 2.71% Housing Development Finance Corpn. Ltd. 2.31% Larsen And Toubro Ltd. 2.15% Infosys Ltd. 1.96% ICICI Bank Ltd. 1.73% State Bank Of India 1.64%













Exposure to equities has increased to 35.01% from 31.48% and MMI has decreased to 11.61% from 12.84% on a MOM basis.

Platinum Plus II fund continues to be predominantly invested in large cap stocks and highest rated fixed income instruments.

AUM (in Cr)

MMI, Deposits, CBLO & Others

Kotak Mahindra Bank Ltd.

Other Equity

Sun Pharmaceutical Inds. Ltd.



1.32%

1.27%

14.21%

11.61%

Platinum Plus III Fund

SFIN No. ULIF01628/04/09BSLIIPLAT3109



Date of Inception: 15-May-09 **About The Fund**

OBJECTIVE: To optimize the participation in an actively managed well-diversified equity portfolio of fundamentally strong blue chip companies while using debt instruments and derivatives to lockin capital appreciations. The use of derivatives will be for hedging purposes & and as approved by the IRDA.

STRATEGY: To have an optimum mix of equities & fixed income instruments, with up to 100% exposure in both equities & fixed income assets & up to 40% in Money Market Instruments (MMI). At inception, 80%-100% of investible amount to be invested in equities with dynamic rebalancing of asset allocation thereafter. Utmost thrust to be laid on building a good quality portfolio. The fund would be managed within internal & regulatory guidelines

NAV as on 28th February 2017: ₹ 20.1163

Asset held as on 28th February 2017: ₹ 549.61 Cr

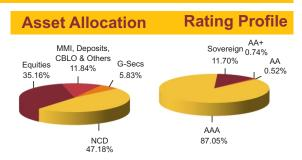
FUND MANAGER: Mr. Trilok Agarwal (Equity), Mr. Ajit Kumar PPB (Debt)

SECURITIES Holding **GOVERNMENT SECURITIES** 5.83% 6.9% Government Of India 2019 4.29% 6.05% Government Of India 2019 1.08% 5.64% Government Of India 2019 0.23% 6.05% Government Of India 2019 0.13% 7.8% Government Of India 2020 0.10% CORPORATE DEBT 47.18% 8.33% Indian Railway Finance Corpn. Ltd. 2019 4.11% National Housing Bank 2019 3.96% 8.97% LIC Housing Finance Ltd. 2019 3.38% 8.65% NTPC Ltd. 2019 2.81% 8.2% Small Industries Development Bank Of India 2018 2.78% 2.75% 7.57% Ultratech Cement Ltd. 2019 National Bank For Agri. And Rural Development 2019 2.14% 9.39% Power Finance Corpn. Ltd. 2019 2.10% 8.85% Power Grid Corpn. Of India Ltd. 2019 1.90% 8.6% Indian Railway Finance Corpn. Ltd. 2019 1.89% Other Corporate Debt

Equity 35.16% HDFC Bank Ltd. 2.92% Reliance Industries Ltd. 2.68% 2.68% ITC Ltd. Housing Development Finance Corpn. Ltd. 2.27% Larsen And Toubro Ltd. 2.11% Infosys Ltd. 1.93% ICICI Bank Ltd. 1.71% Kotak Mahindra Bank Ltd. 1.65% State Bank Of India 1.61% Sun Pharmaceutical Inds. Ltd. 1.28% Other Equity 14.30%

Debt 356.39















Exposure to equities has increased to 35.16% from 30.97% and MMI has been decreased to 11.84% from 14.48% on a MOM basis.

Platinum Plus III fund continues to be predominantly invested in large cap stocks and highest rated fixed income instruments.

26

Platinum Plus IV Fund

SFIN No.ULIF01816/09/09BSLIIPLAT4109



Date of Inception: 15-Sep-09 **About The Fund**

OBJECTIVE: To optimize the participation in an actively managed well diversified equity portfolio of fundamentally strong blue chip companies while using debt instruments & derivatives to lock-in capital appreciations

STRATEGY: To have an optimum mix of equities & fixed income instruments, with up to 100% exposure in both equities & fixed income assets & up to 40% in Money Market Instruments (MMI). At inception, 80%-100% of investible amount to be invested in equities with dynamic rebalancing of asset allocation thereafter. Utmost thrust to be laid on building a good quality portfolio. The fund would be managed within internal & regulatory guidelines

10.14%

6.34%

1.86%

1.21%

0.48%

0.25%

48.63%

5.09%

5.01%

4.79%

4.31%

3.96%

3.80%

3.67%

2.54%

2.52%

2.25%

NAV as on 28th February 2017: ₹ 17.9449

HDFC Bank Ltd.

Reliance Industries Ltd.

Larsen And Toubro Ltd.

ITC I td

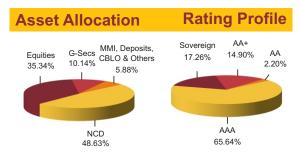
Asset held as on 28th February 2017: ₹ 410.36 Cr


FUND MANAGER: Mr. Trilok Agarwal (Equity), Mr. Ajit Kumar PPB (Debt)

Holding SECURITIES GOVERNMENT SECURITIES 8.19% Government Of India 2020 6.9% Government Of India 2019 6.35% Government Of India 2020 6.05% Government Of India 2019 8.24% Government Of India 2018 CORPORATE DEBT 9.04% Rural Electrification Corpn. Ltd. 2019 9.32% Power Finance Corpn. Ltd. 2019 9.05% Petronet LNG Ltd. 2019 National Bank For Agri. And Rural Development 2019 8.68% Aditya Birla Nuvo Ltd. 2020 9.4% Housing Development Finance Corpn. Ltd. 2019 9.63% Rural Electrification Corpn. Ltd. 2019 8.93% Power Grid Corpn. Of India Ltd. 2019 8.37% National Bank For Agri. And Rural Development 2020 8.68% LIC Housing Finance Ltd. 2020 Other Corporate Debt

10.67% Equity 35.34% 2.96% 2.70% 2.68% Housing Development Finance Corpn. Ltd. 2.27% 2.10%

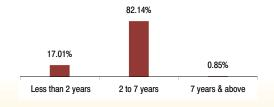








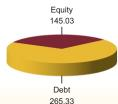
Maturity Profile



Fund Update:

Exposure to equities has increased to 35.34% from 31.25% and MMI has decreased to 5.88% from 6.93% on a MOM basis.

Platinum Plus IV fund is continues to be predominantly invested in large cap stocks and highest rated fixed income instruments.



Platinum Premier Fund

SFIN No.ULIF02203/02/10BSLPLATPR1109



About The Fund Date of Inception: 15-Feb-10

OBJECTIVE: To optimise the participation in an actively managed well-diversified equity portfolio of fundamentally strong blue chip companies while using debt instruments and derivatives to lock-in capital appreciations. The use of derivatives will be for hedging purposes only and as approved by the IRDA.

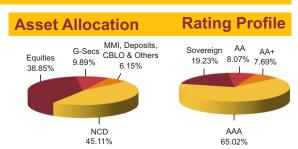
STRATEGY: To dynamically manage the allocation between equities and fixed income instruments, while using derivatives when necessary and for hedging purposes only. The equity investment strategy will revolve around building and actively managing a well-diversified equity portfolio of value & growth driven fundamentally strong blue chip companies by following a research-focused investment approach. On the fixed income side, investments will be made in government securities, high rated corporate bonds and money market instruments.

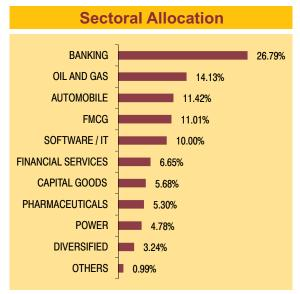
NAV as on 28th February 2017: ₹ 17.7849

Asset held as on 28th February 2017: ₹ 563.89 Cr

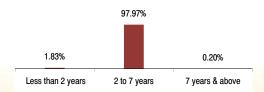
FUND MANAGER: Mr. Sumit Poddar (Equity), Mr. Ajit Kumar PPB (Debt)

SECURITIES Holding **GOVERNMENT SECURITIES** 9.89% 6.35% Government Of India 2020 4.64% 8.19% Government Of India 2020 3.60% 7.8% Government Of India 2020 1.18% 8.15% Government Of India 2022 0.47% CORPORATE DEBT 45.11% 5.80% 8.37% National Bank For Agri. And Rural Development 2020 8.18% National Bank For Agri. And Rural Development 2020 4.56% Housing Development Finance Corpn. Ltd. 2020 4.37% 8.68% Aditya Birla Nuvo Ltd. 2020 3.93% 8.3% Steel Authority Of India Ltd. 2020 3.59% 8.95% Larsen And Toubro Ltd. 2020 2.78% 8.7% Power Finance Corpn. Ltd. 2020 2.77% 8.97% Tata Sons Ltd. 2020 2.75% 7.93% Power Grid Corpn. Of India Ltd. 2020 2.72% 9.3% Power Grid Corpn. Of India Ltd. 2020 1.88% 9.96% Other Corporate Debt **Equity** 38.85% HDFC Bank Ltd 3.45% ITC I td. 3.08% Reliance Industries Ltd. 2.88% Housing Development Finance Corpn. Ltd. 2.59% Larsen And Toubro Ltd. 2.21% Infosys Ltd. 2.05% Kotak Mahindra Bank Ltd. 1.90%





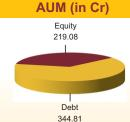






Exposure to equities has increased to 38.85% from 35.58% and MMI has slightly decreased to 6.15% from 6.46% on a MOM basis.

Platinum Premier fund continues to be predominantly invested in large cap stocks and highest rated fixed income instruments.



MMI, Deposits, CBLO & Others

ICICI Bank Ltd.

Other Equity

State Bank Of India

Sun Pharmaceutical Inds. Ltd.

1.82%

1.79%

1.49%

15.60%

6.15%

Platinum Advantage Fund

SFIN No.ULIF02408/09/10BSLPLATADV109



About The Fund Date of Inception: 20-Sep-10

OBJECTIVE: To optimize the participation in an actively managed well-diversified equity portfolio of fundamentally strong blue chip companies while using debt instruments and derivatives to lock-in capital appreciations. The use of derivatives will be for hedgingpurposes only and as approved by the IRDA.

STRATEGY: To dynamically manage the allocation between equities and fixed income instruments, while using derivatives when necessary and for hedging purposes only. The equity investment strategy will revolve around building and actively managing awell-diversified equity portfolio of value & growth driven fundamentally strong blue-chipcompanies by following a research-focused investment approach. On the fixed income side, investments will be made in government securities, high rated corporate bonds and money market instruments.

NAV as on 28th February 2017: ₹ 15.7311

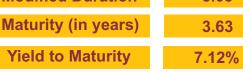
Asset held as on 28th February 2017: ₹ 894.12 Cr

FUND MANAGER: Mr. Sumit Poddar (Equity), Mr. Ajit Kumar PPB (Debt)

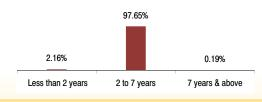
Holding SECURITIES GOVERNMENT SECURITIES 19.33% 8.12% Government Of India 2020 15.53% 8.27% Government Of India 2020 2.64% 0.58% 8.43% State Government Of Kerala 2020 8.42% State Government Of Andhra Pradesh 2020 0.58% CORPORATE DEBT 33.59% 8.35% LIC Housing Finance Ltd. 2020 4.00% 8.93% Power Grid Corpn. Of India Ltd. 2020 2.95% 8.85% Power Grid Corpn. Of India Ltd. 2020 2.94% 8.78% Power Finance Corpn. Ltd. 2020 2.93% 8.4% Larsen And Toubro Ltd. 2020 2.89% 8.67% LIC Housing Finance Ltd. 2020 2.88% Rural Electrification Corpn. Ltd. 2020 2.33% 8.88% LIC Housing Finance Ltd. 2020 1.74% 8.18% NTPC Ltd. 2020 1.73% 8.49% NHPC Ltd. 2020 1.52% 7.68% Other Corporate Debt **Equity** 45.12% HDFC Bank Ltd. 3.91% ITC I td. 3.56% 3.37% Reliance Industries Ltd. Housing Development Finance Corpn. Ltd. 2.99% Larsen And Toubro Ltd. 2.59% Infosys Ltd. 2.36% Kotak Mahindra Bank Ltd. 2.22% ICICI Bank Ltd. 2.13% State Bank Of India 2.10% Sun Pharmaceutical Inds. Ltd. 1.75% Other Equity 18.13% MMI, Deposits, CBLO & Others 1.96%







Maturity Profile



Fund Update:

Exposure to equities has increased to 45.12% from 41.02% and MMI has slightly increased to 1.96% from 1.26% on a MOM basis.

Platinum advantage fund continues to be predominantly invested in large cap stocks and highest rated fixed income instruments.

Debt 490.66

AUM (in Cr)

403.46

Foresight Single Pay Fund

SFIN No.ULIF02610/02/11BSLFSITSP1109



About The Fund Date of Inception: 22-Feb-11

OBJECTIVE: To optimise the participation in an actively managed well-diversified equity portfolio of fundamentally strong blue chip companies while using debt instruments and derivatives tolock-in capital appreciations. The use of derivatives will be for hedging purposes only and as approved by the IRDA.

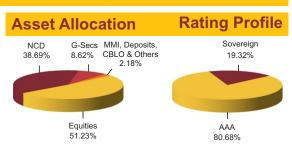
STRATEGY: To optimise the participation in an actively managed well-diversified equity portfolio of fundamentally strong blue chip companies while using debt instruments and derivatives to lock-in capital appreciations. The use of derivatives will be for hedging purposes only and as approved by the IRDA.

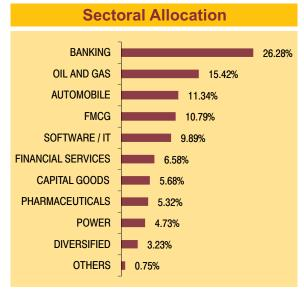
NAV as on 28th February 2017: ₹ 16.6399

Asset held as on 28th February 2017: ₹ 82.05 Cr

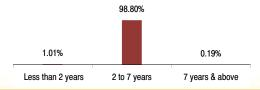
FUND MANAGER: Mr. Dhrumil Shah (Equity), Mr. Ajit Kumar (Debt)

SECURITIES	Holding
GOVERNMENT SECURITIES	8.62%
7.8% Government Of India 2021	5.17%
8.79% Government Of India 2021	2.16%
8.66% State Government Of Andhra Pradesh 2021	1.28%
CORPORATE DEBT	37.98%
9.36% Power Finance Corpn. Ltd. 2021	6.50%
8.54% NHPC Ltd. 2021	6.37%
8.44% Rural Electrification Corpn. Ltd. 2021	6.33%
8.93% Power Grid Corpn. Of India Ltd. 2021	5.80%
8.6% India Infradebt Ltd 2021	5.46%
9.57% Indian Railway Finance Corpn. Ltd. 2021	3.97%
9.15% Export Import Bank Of India 2021	2.58%
8.33% NTPC Ltd. 2021	0.88%
8.49% NTPC Ltd. 2025	0.09%
Equity	51.23%
HDFC Bank Ltd.	4.33%
ITC Ltd.	3.96%
Reliance Industries Ltd.	3.80%
Housing Development Finance Corpn. Ltd.	3.37%
Larsen And Toubro Ltd.	2.91%
Infosys Ltd.	2.65%
Kotak Mahindra Bank Ltd.	2.47%
ICICI Bank Ltd.	2.41%
State Bank Of India	2.36%
Sun Pharmaceutical Inds. Ltd.	1.99%
Other Equity	20.98%









AUM (in Cr)

MMI, Deposits, CBLO & Others



Fund Update:

Exposure to equities has increased to 51.23% from 43.43% and MMI has decreased to 2.18% from 2.98% on a MOM basis.

Foresight single pay fund continues to be predominantly invested in large cap stocks and highest rated fixed income instruments.

2.18%

Foresight 5 Pay Fund

SFIN No.ULIF02510/02/11BSLFSIT5P1109



About The Fund Date of Inception: 22-Feb-11

OBJECTIVE: To optimise the participation in an actively managed well-diversified equity portfolio of fundamentally strong blue chip companies while using debt instruments and derivatives tolock-in capital appreciations. The use of derivatives will be for hedging purposes only and as approved by the IRDA.

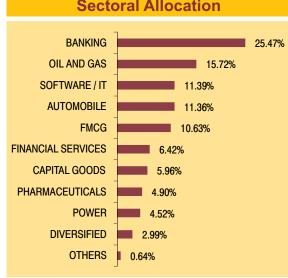
STRATEGY: To optimise the participation in an actively managed well-diversified equity portfolio of fundamentally strong blue chip companies while using debt instruments and derivatives to lock-in capital appreciations. The use of derivatives will be for hedging purposes only and as approved by the IRDA.

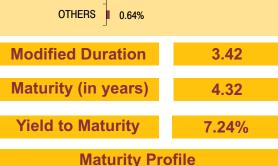
NAV as on 28th February 2017: ₹ 15.3898

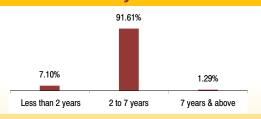
FUND MANAGER: Mr. Dhrumil Shah (Equity), Mr. Ajit Kumar PPB (Debt)

NAV as on Zoth February 2017: ₹ 15.5696			
Asset held as on 28th February 2017: ₹ 2571.11 Cr	FUND MANAGER: Mr.		
SECURITIES	Holding		
GOVERNMENT SECURITIES	18.71%		
7.8% Government Of India 2021 8.79% Government Of India 2021 7.94% Government Of India 2021 8.66% State Government Of Andhra Pradesh 2021 6.65% Government Of India 2023 8.56% State Government Of Andhra Pradesh 2021 7.8% Government Of India 2020 10.25% Government Of India 2021 8.15% Government Of India 2022 8.24% Government Of India 2018 Other Government Securities	9.20% 4.37% 1.51% 0.98% 0.49% 0.41% 0.28% 0.21% 0.19% 0.17% 0.91%		
CORPORATE DEBT	39.09%		
9.57% Indian Railway Finance Corpn. Ltd. 2021 8.33% NTPC Ltd. 2021 8.44% Rural Electrification Corpn. Ltd. 2021 8.55% Power Finance Corpn. Ltd. 2021 8.54% NHPC Ltd. 2021 9.75% Larsen And Toubro Ltd. 2022 7.5% Power Finance Corpn. Ltd. 2021 9.61% Power Finance Corpn. Ltd. 2021 9.48% Rural Electrification Corpn. Ltd. 2021 9.3% Export Import Bank Of India 2022 Other Corporate Debt	3.55% 1.98% 1.62% 1.58% 1.42% 1.06% 0.97% 0.90% 0.86% 0.84% 24.33%		
Equity	39.24%		
HDFC Bank Ltd. Reliance Industries Ltd. ITC Ltd. Housing Development Finance Corpn. Ltd. Larsen And Toubro Ltd. Infosys Ltd. ICICI Bank Ltd. Kotak Mahindra Bank Ltd. State Bank Of India Sun Pharmaceutical Inds. Ltd. Other Equity	3.12% 2.97% 2.94% 2.52% 2.34% 2.14% 1.88% 1.80% 1.79% 1.40%		

2.97% 32.36% 0.04% 0.0	Asset	Allocation	Rating Profile
39.09% 39.24% 67.58%	NCD 39.09%	18.71% CBLO & Others 2.97%	32.36% AA+ AA 0.04% 0.01%







MMI, Deposits, CBLO & Others





Fund Update:

Exposure to equities has increased to 39.24% from 35.09% and MMI has slightly increased to 2.97% from 2.59% a MOM basis.

Foresight 5 pay fund continues to be predominantly invested in large cap stocks and highest rated fixed income instruments.

2.97%



About The Fund Date of Inception: 16-Dec-09

OBJECTIVE: To optimize the participation in an actively managed well-diversified equity portfolio of fundamentally strong blue chip companies which using debt instruments and derivatives to ensure capital protection after five years. The use of derivatives will be for hedging purposes only and as approved by the IRDA.

STRATEGY: To dynamically manage the allocation between equities and fixed income instruments, while using derivatives when necessary and for hedging purposes only. The equity investment strategy will revolve around building and actively managing a well-diversified equity portfolio of value & growth driven fundamentally strong blue chip companies by following a research-focused investment approach. On the fixed income side, investments will be made in government securities, high rated corporate bonds and money market instruments.

NAV as on 28th February 2017: ₹ 18.1518

Asset held as on 28th February 2017: ₹ 28.03 Cr

FUND MANAGER: Mr. Sumit Poddar (Equity), Mr. Ajit Kumar (Debt)

SECURITIES Holding **GOVERNMENT SECURITIES** 5.25% 7.8% Government Of India 2020 5.25% CORPORATE DEBT 44.74% 8.7% Power Finance Corpn. Ltd. 2020 9.25% 9.25% Power Grid Corpn. Of India Ltd. 2019 7.53% 9.4% Housing Development Finance Corpn. Ltd. 2019 7.41% 8.6% Steel Authority Of India Ltd. 2019 7.27% 8.55% Tata Sons Ltd. 2020 4.01% 8.76% Power Finance Corpn. Ltd. 2019 3.70% 8.37% Natio % 9.63% Rural %


onal Bank For Agri. And Rural Development 2020	3.69%
l Electrification Corpn. Ltd. 2019	1.87%
Equity	45.98%
Ltd.	3.86%
	3.51%
	0.400/

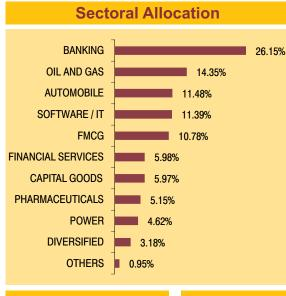
ITC Ltd. % Reliance Industries Ltd. 3.48% Housing Development Finance Corpn. Ltd. 2.75% Larsen And Toubro Ltd. 2.74% Infosys Ltd. 2.51% ICICI Bank Ltd. 2.22% Kotak Mahindra Bank Ltd. 2.18% State Bank Of India 2.11% Sun Pharmaceutical Inds. Ltd. 1.72% Other Equity 18.89% MMI, Deposits, CBLO & Others 4.03%

AUM (in Cr)

HDFC Bank





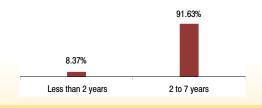




Yield to Maturity

7.28%

Maturity Profile



Fund Update:

Exposure to equities has increased to 45.98% from 40.31% and MMI has decreased to 4.03% from 9.53% on a MOM basis.

Titanium I fund continues to be predominantly invested in large cap stocks and highest rated fixed income instruments.



About The Fund Date of Inception: 16-Mar-10

OBJECTIVE: To optimize the participation in an actively managed well-diversified equity portfolio of fundamentally strong blue chip companies which using debt instruments and derivatives to ensure capital protection after five years. The use of derivatives will be for hedging purposes only and as approved by the IRDA.

STRATEGY: To dynamically manage the allocation between equities and fixed incomeinstruments, while using derivatives when necessary and for hedging purposes only. The equity investment strategy will revolve around building and actively managing a well-diversified equity portfolio of value & growth driven fundamentally strong bluechip companies by following a research-focused investment approach. On the fixed income side, investments will be made in government securities, high rated corporate bonds and money market instruments.

NAV as on 28th February 2017: ₹ 17.6440

Asset held as on 28th February 2017: ₹ 7.50 Cr

FUND MANAGER: Mr. Sumit Poddar (Equity), Mr. Ajit Kumar (Debt)

SECURITIES

GOVERNMENT SECURITIES

8.27% Government Of India 2020 7.8% Government Of India 2020

CORPORATE DEBT

8.37% National Bank For Agri. And Rural Development 2020

8.49% NHPC Ltd. 2020

8.75% Reliance Industries Ltd. 2020

Equity

HDFC Bank Ltd.

ITC Ltd.

Reliance Industries Ltd.

Housing Development Finance Corpn. Ltd.

Larsen And Toubro Ltd.

Infosys Ltd.

ICICI Bank Ltd.

Kotak Mahindra Bank Ltd.

State Bank Of India

Sun Pharmaceutical Inds. Ltd.

Other Equity

MMI, Deposits, CBLO & Others

AUM (in Cr)



Holding

21.56%

13.98% 7.57%

22.17%

9.66% 6.95%

5.55%

48.87%

4.09% 3.72% 3.64% 3.10% 2.86% 2.62% 2.31%

> 2.31% 2.21%

1.86% 20.15%

7.41%

Asset Allocation Rating Profile NCD G-Secs CBLO & Others 7.41% Equities 48.87% Rating Profile SOVEREIGN 49.61% AAA 50.39%





Modified Duration

Maturity (in years)

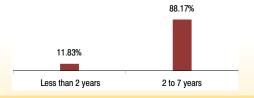
3.30

Yield to Maturity

6.86%

2.76

Maturity Profile



Fund Update:

Exposure to equities has increased to 48.87% from 43.56% and MMI has decreased to 7.41% from 11.99% on a MOM basis.

Titanium II fund continues to be predominantly invested in large cap stocks and highest rated fixed income instruments.

Titanium III Fund

SFIN No.ULIF02111/12/09BSLITITAN3109



Date of Inception: 16-Jun-10 **About The Fund**

OBJECTIVE: To optimize the participation in an actively managed well-diversified equity portfolio of fundamentally strong blue chip companies which using debt instruments and derivatives to ensure capital protection after five years. The use of derivatives will be for hedging purposes only and as approved by the IRDA.

STRATEGY: To dynamically manage the allocation between equities and fixed income instruments, while using derivatives when necessary and for hedging purposes only. The equity investment strategy will revolve around building and actively managing a well-diversified equity portfolio of value & growth driven fundamentally strong bluechip companies by following a research-focused investment approach. On the fixed income side, investments will be made in government securities, high rated corporate bonds and money market instruments.


NAV as on 28th February 2017: ₹ 15.8440

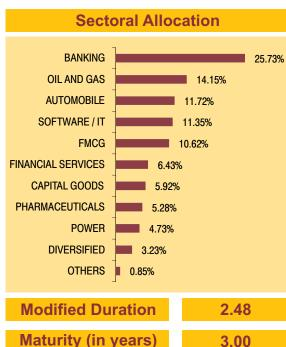
FUND MANAGER: Mr. Sumit Poddar (Equity), Mr. Ajit Kumar (Debt)

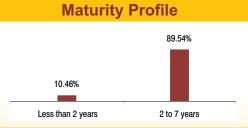
Asset held as on 28th February 2017: ₹ 3.69 Cr **Holding SECURITIES GOVERNMENT SECURITIES** 14.21% 8.27% Government Of India 2020 14.21% **CORPORATE DEBT** 25.21% 8.42% 8.95% LIC Housing Finance Ltd. 2020 5.64% 8.75% Reliance Industries Ltd. 2020 5.61% 8.37% National Bank For Agri. And Rural Development 2020 8.55% 5.54% 04%

8.55% Tata Sons Ltd. 2020	5.54%
Equity	54.04%
HDFC Bank Ltd. ITC Ltd. Reliance Industries Ltd. Housing Development Finance Corpn. Ltd. Larsen And Toubro Ltd. Infosys Ltd. Kotak Mahindra Bank Ltd. ICICI Bank Ltd. State Bank Of India Maruti Suzuki India Ltd. Other Equity	4.59% 4.07% 4.03% 3.47% 3.20% 2.92% 2.58% 2.58% 2.46% 2.09%
MMI, Deposits, CBLO & Others	6.54%

AUM (in Cr) Equity 1.99 Debt







7.00%

Fund Update:

Yield to Maturity

Exposure to equities has increased to 54.04% from 48.11% and MMI has decreased to 6.54% from 12.03% on a MOM basis.

Titanium III fund continues to be predominantly invested in large cap stocks and highest rated fixed income instruments.

Pension Nourish Fund

SFIN No.ULIF00604/03/03BSLNOURISH109



About The Fund

Date of Inception: 12-Mar-03

OBJECTIVE: The objective of this Investment Fund Option is to generate consistent returns through active management of fixed income portfolio and focus on creating long-term equity portfolio, which will enhance yield of composite portfolio with minimum risk.

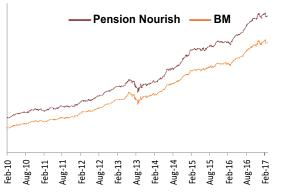
STRATEGY: To invest in fixed income securities with marginal exposure to equity up to 10% at low level of risk. This product is suitable for those who want to preserve their capital and earn steady return on investment through higher exposure to debt securities.


NAV as on 28th February 2017: ₹ 31.2731


BENCHMARK: BSE 100, Crisil Composite Bond Fund Index & Crisil Liquid Fund Index

Asset held as on 28th February 2017: ₹ 10.91 Cr

FUND MANAGER: Mr. Sumit Poddar (Equity), Mr. Ajit Kumar PPB (Debt)







SECURITIES

Holding

GOVERNMENT SECURITIES

CORPORATE DEBT

Equity

8.33% Government Of India 2026

8.28% Government Of India 2027

8.3% Government Of India 2040

7.59% Government Of India 2026

8.4% Nuclear Power Corpn. Of India Ltd. 2028

10.7% Indian Railway Finance Corpn. Ltd. 2023

8.12% ONGC Mangalore Petrochemicals Limited 2019

9.04% Rural Electrification Corpn. Ltd. 2019

9.95% Food Corporation Of India 2022

9.37% Power Finance Corpn. Ltd. 2024

8.9% Steel Authority Of India Ltd. 2019

9.15% Export Import Bank Of India 2022

Housing Development Finance Corpn. Ltd.

9.36% Power Finance Corpn. Ltd. 2021

9.74% Tata Sons Ltd. 2024

Other Corporate Debt

Kotak Mahindra Bank Ltd.

Sun Pharmaceutical Inds. Ltd.

Reliance Industries Ltd.

Larsen And Toubro Ltd.

S.P. Apparels Limited

HDFC Bank Ltd.

ICICI Bank Ltd.

Infosvs Ltd.

Other Equity

ITC Ltd.

36.58%

14.73% 9.71%

7.38%

4.75%

49.51%

9.70%

9.58% 9.34%

5.06%

3.98%

3.20%

2.75%

1.98% 1.97%

1.95%

0.01%

9.32%

0.73% 0.58%

0.47%

0.43%

0.41%

0.40% 0.39%

0.37% 0.29%

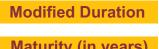
0.25%

5.00%

4.59%

Sectoral Allocation





5.39

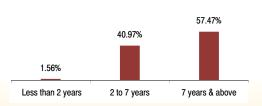
Maturity (in years)

8.49

Yield to Maturity

7.43%

Maturity Profile



MMI, Deposits, CBLO & Others

Fund Update:

Exposure to equities has slightly decreased to 9.32% from 9.85% and MMI has increased to 4.59% from 3.46% on a MOM basis.

Pension nourish fund continues to be predominantly invested in highest rated fixed income instruments.

Pension Growth Fund

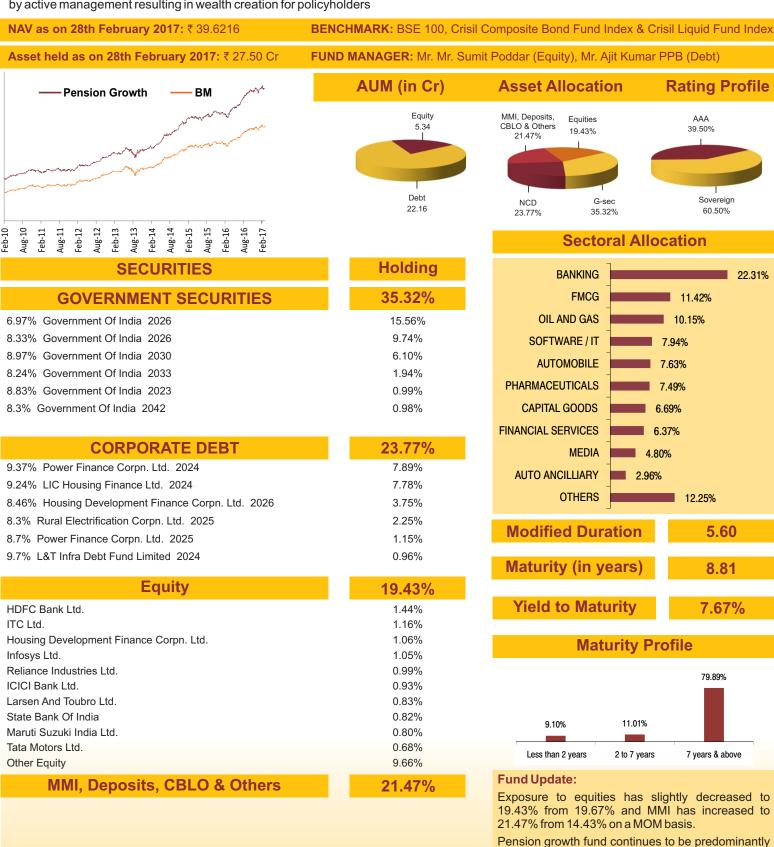
SFIN No.ULIF00504/03/03BSLIGROWTH109



About The Fund Date of Inception: 18-Mar-03

OBJECTIVE: This Investment Fund Option helps you grow your capital through enhanced returns over a medium to long term period through investments in equity and debt instruments, thereby providing a good balance between risk and return. This Investment Fund Option is suitable for those who want to earn a higher return on investment through balanced exposure to equity and debt securities.

STRATEGY: To earn capital appreciation by maintaining diversified equity portfolio and seek to earn regular return on the fixed income portfolio by active management resulting in wealth creation for policyholders



invested in highest rated fixed income instruments.

Pension Enrich Fund

SFIN No.ULIF00404/03/03BSLIENRICH109



Date of Inception: 12-Mar-03 **About The Fund**

OBJECTIVE: This Investment Fund Option helps build your capital and generate better returns at moderate level of risk, over a medium or long-term period through a proper balance of investment in equity and debt.

STRATEGY: To generate better return with moderate level of risk through active management of fixed income portfolio and focus on creating a long-term equity portfolio, which will enhance yield of the composite portfolio with low level of risk.

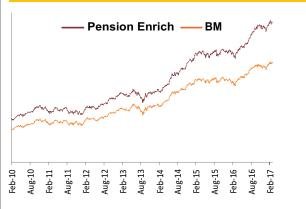
NAV as on 28th February 2017: ₹ 47.7140

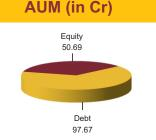
BENCHMARK: BSE 100, Crisil Composite Bond Fund Index & Crisil Liquid Fund Index

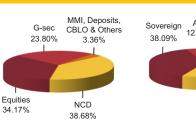
Asset Allocation

Asset held as on 28th February 2017: ₹ 148.36 Cr

FUND MANAGER: Mr. Dhrumil Shah (Equity), Mr. Ajit Kumar PPB (Debt)







AA-12.59% 3.39% 3.26% AAA 42.66%

Rating Profile

SECURITIES

GOVERNMENT SECURITIES

CORPORATE DEBT

9.2% Cholamandalam Investment And Finance Co. Ltd. 2019

9.18% Housing Development Finance Corpn. Ltd. 2018

8.74% Mahindra Rural Housing Finance Ltd 2019

8.28% Government Of India 2027 7.59% Government Of India 2026 8.3% Government Of India 2042

9.15% Government Of India 2024

9.25% Power Grid Corpn. Of India Ltd. 2027

8.12% Export Import Bank Of India 2031

9.95% Food Corporation Of India 2022

8.9% Steel Authority Of India Ltd. 2019

9.81% Power Finance Corpn. Ltd. 2018

9.37% Power Finance Corpn. Ltd. 2024

9.55% Hindalco Industries Ltd. 2022

8.6% Government Of India 2028

Holding

23.80% 8.93%

> 6.99% 4.93%

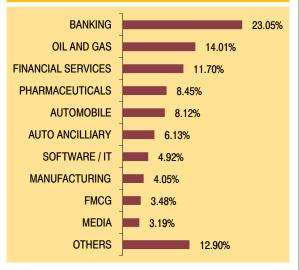
1.49% 1.46%

38.68%

7.42% 5.17% 3 47% 2.23% 2.12% 2.06% 2.04% 2.02% 1.89% 1.46%

Maturity (in years)

Yield to Maturity



Sectoral Allocation

Modified Duration 5.33 8.73

7.64%

Equity

Infosys Ltd. ICICI Bank Ltd. Indusind Bank Ltd.

Reliance Industries Ltd.

Other Corporate Debt

Hindustan Petroleum Corpn. Ltd.

Kotak Mahindra Bank Ltd.

HDFC Bank Ltd.

Maruti Suzuki India Ltd.

Larsen And Toubro Ltd.

Housing Development Finance Corpn. Ltd.

Other Equity

MMI, Deposits, CBLO & Others

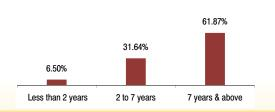
34.17%

8.80%

1.46% 1.44% 1.36% 1.35% 1.26% 1.20% 1.20% 1.20% 1.03% 0.91% 21.75%

3.36%

Maturity Profile



Fund Update:

Exposure to equities has slightly decreased to 34.17% from 34.74% and MMI has increased to 3.36% from 2.89% on a MOM basis.

Pension enrich fund continues to be predominantly invested in large cap stocks and highest rated fixed income instruments.

Figures in percentage(%)

8% Axis Bank Ltd. 2017



g p			madianee	
			0.070/ P. od Flod (Footbee Occase) 144, 0000	0.50
Birla Liquid Plus Fund	HDFC MF	1.18	8.37% Rural Electrification Corpn. Ltd. 2020	0.58
Corporate Debt 8.2	Birla Sun Life Mutual Fund	1.15	8.95% HDFC Bank Ltd. 2022	0.56
The second secon		1.05 0.94	9.74% Tata Sons Ltd. 2024	0.52
8.8% ICICI Home Finance Co. Ltd. 2017 4. 9.6% Housing Development Finance Corpn. Ltd. 2017 3.		0.94	8.87% Export Import Bank Of India 2022	0.51
MMI, Deposits, CBLO & Others 91.7		0.54	8.4% Power Grid Corpn. Of India Ltd. 2030	0.50
	0.750/ .01-1- D1- 01 D'1 4 -1-1-1 0040	0.54	8.2% Power Finance Corpn. Ltd. 2025	0.49
Bharat Financial Inclusion Ltd 2017 9.	0.75% State Penk Of Pikaner And Jainur 2019	0.54	9.37% Power Finance Corpn. Ltd. 2024	0.34
State Bank Of Hyderabad 2017 8.	9 75% State Bank Of Bikaner And Jainur 2018	0.54	9.45% LIC Housing Finance Ltd. 2022	0.34
L&T Infrastructure Finance Ltd. 2017 6.8	9 9.75% State Bank Of Bikaner And Jaipur 2019	0.54	9.25% LIC Housing Finance Ltd. 2022	0.34
Tata Motors Ltd. 2017 6.8	9 9.75% State Bank Of Bikaner And Jaipur 2020	0.54	8.85% Axis Bank Ltd. 2024	0.33
L&T Fincorp Ltd 2017 6.3	9 9.75% State Bank Of Bikaner And Jaipur 2018	0.54	9.5% Housing Development Finance Corpn. Ltd. 2	022 0.17
8.05% DCB Bank Limited 2017 5.8	7 9.75% State Bank Of Bikaner And Jaipur 2018	0.54	10.1% Power Grid Corpn. Of India Ltd. 2022	0.11
7.25% HDFC Bank Ltd. 2017 5.	7 9.75% State Bank Of Bikaner And Jaipur 2018	0.54	2% Tata Steel Ltd. 2022	0.08
Indusind Bank Ltd. 2017 5	9.75% State Bank Of Bikaner And Jaipur 2018	0.54	MMI, Deposits, CBLO & Others	10.97
Can Fin Homes Ltd. 2017 4.	9.75% State Bank Of Bikaner And Jaipur 2018	0.54	Clearing Corporation Of India Ltd. 2017	2.24
7.9% Axis Bank Ltd. 2017 3.	9.75% State Bank Of Rikaner And Jainur 2019	0.54	Kotak MF	1.91
Canara Bank 2017 3.	Cash & Cash Equivalent	9.09	HDFC MF	1.91
	Distriction of Advantage Found	ı		
Corporation Bank 2017 3.			UTI Mutual Fund	1.91
Kotak Mahindra Invsts. Ltd. 2017 3.4	Government Securities	43.86	Cash & Cash Equivalent	3.01
Birla Sun Life Mutual Fund 2.5	0		Birla Income Advantage Guarante	ed
HDFC MF 2		9.60		
Cholamandalam Investment And Finance Co. Ltd. 2017 2.	7.59% Government Of India 2029 7.61% Government Of India 2030	5.74 5.72	Government Securities	31.51
UTI Mutual Fund 1.6	8 8.17% Government Of India 2030	5.72 4.75	7.35% Government Of India 2024	9.47
Equitas Finance Limited 2017 1.		4.75 4.40	7.61% Government Of India 2024 7.61% Government Of India 2030	4.80
7.9% Axis Bank Ltd. 2017 1.	6.24 % Government Of India 2033	4.40	7.59% Government Of India 2029	4.80
8% Axis Bank Ltd. 2017 1.	0.2176 Clate Covernment of Rajastian 2020	3.70	8.83% Government of India 2029	4.20
8% Axis Bank Ltd. 2017 1.		2.19	8.79% Government Of India 2021	3.41
HDB Financial Services Ltd 2017 1.		1.46	8.6% Government Of India 2028	2.03
	9 939/ Covernment Of India 2044	0.90	8.13% Government Of India 2045	1.99
7.4% Corporation Bank 2017 1.	8 97% Government Of India 2030	0.53	8.3% Government Of India 2040	1.00
7.65% Corporation Bank 2017 1.	8.3% Government Of India 2040	0.51	8.17% Government Of India 2044	0.30
HDFC Bank Ltd. 2017 0.3	9 8.28% Government Of India 2027	0.25		
Cash & Cash Equivalent 1.4		45.47	Corporate Debt	56.89
	Corporate Debt	45.17	8.12% Export Import Bank Of India 2031	4.81
	8.05% NTPC Ltd. 2026	2.44	8.5% Repco Home Finance Ltd 2019	4.67
Divis Assure Fund	8.85% Tata Capital Financial Services Limited 20			3.88
Birla Assure Fund	- I am a second and		8.14% Nuclear Power Corpn. Of India Ltd. 2026	2.04
	8.12% ONGC Mangalore Petrochemicals Limited	2019 1.94	8.13% Power Grid Corpn. Of India Ltd. 2022	3.84
Government Securities 4.3	8.12% ONGC Mangalore Petrochemicals Limited 9.6% Hindalco Industries Ltd. 2022		8.13% Power Grid Corpn. Of India Ltd. 20229.2% Cholamandalam Investment And	
	8.12% ONGC Mangalore Petrochemicals Limited 9.6% Hindalco Industries Ltd. 2022	2019 1.94	8.13% Power Grid Corpn. Of India Ltd. 2022 9.2% Cholamandalam Investment And Finance Co. Ltd. 2019	3.83
Government Securities 4.3	8.12% ONGC Mangalore Petrochemicals Limited 9.6% Hindalco Industries Ltd. 2022 8.72% Kotak Mahindra Bank Ltd. 2022	2019 1.94 1.67 1.65	8.13% Power Grid Corpn. Of India Ltd. 20229.2% Cholamandalam Investment And Finance Co. Ltd. 20198.72% Kotak Mahindra Bank Ltd. 2022	
Government Securities 4.3 9.2% Government Of India 2030 4.3	8.12% ONGC Mangalore Petrochemicals Limited 9.6% Hindalco Industries Ltd. 2022 8.72% Kotak Mahindra Bank Ltd. 2022 8.75% Housing Development Finance Corpn. Ltd.	2019 1.94 1.67 1.65 2021 1.64	 8.13% Power Grid Corpn. Of India Ltd. 2022 9.2% Cholamandalam Investment And Finance Co. Ltd. 2019 8.72% Kotak Mahindra Bank Ltd. 2022 9.13% Cholamandalam Investment And 	3.83 2.92
Government Securities 4.3 9.2% Government Of India 2030 4.3 Corporate Debt 63.4	8.12% ONGC Mangalore Petrochemicals Limited 9.6% Hindalco Industries Ltd. 2022 8.72% Kotak Mahindra Bank Ltd. 2022 8.75% Housing Development Finance Corpn. Ltd. 7 8.45% Housing Development Finance Corpn. Ltd.	2019 1.94 1.67 1.65 2021 1.64	 8.13% Power Grid Corpn. Of India Ltd. 2022 9.2% Cholamandalam Investment And Finance Co. Ltd. 2019 8.72% Kotak Mahindra Bank Ltd. 2022 9.13% Cholamandalam Investment And Finance Co. Ltd. 2019 	3.83 2.92 2.87
Government Securities 4.3 9.2% Government Of India 2030 4.3 Corporate Debt 63.4 9.81% Power Finance Corpn. Ltd. 2018 5.3	8.12% ONGC Mangalore Petrochemicals Limited 9.6% Hindalco Industries Ltd. 2022 8.72% Kotak Mahindra Bank Ltd. 2022 8.75% Housing Development Finance Corpn. Ltd. 7 8.45% Housing Development Finance Corpn. Ltd. 8.2% Power Grid Corpn. Of India Ltd. 2025	2019 1.94 1.67 1.65 2021 1.64 2026 1.64	8.13% Power Grid Corpn. Of India Ltd. 2022 9.2% Cholamandalam Investment And Finance Co. Ltd. 2019 8.72% Kotak Mahindra Bank Ltd. 2022 9.13% Cholamandalam Investment And Finance Co. Ltd. 2019 8.5% NHPC Ltd. 2030	3.83 2.92 2.87 2.47
Government Securities 4.3 9.2% Government Of India 2030 4.3 Corporate Debt 63.4 9.81% Power Finance Corpn. Ltd. 2018 5. 8.12% ONGC Mangalore Petrochemicals Limited 2019 3.3	8.12% ONGC Mangalore Petrochemicals Limited 9.6% Hindalco Industries Ltd. 2022 8.72% Kotak Mahindra Bank Ltd. 2022 8.75% Housing Development Finance Corpn. Ltd. 8.45% Housing Development Finance Corpn. Ltd. 8.2% Power Grid Corpn. Of India Ltd. 2025 9.13% Cholamandalam Investment And	2019 1.94 1.67 1.65 2021 1.64 2026 1.64 1.63	 8.13% Power Grid Corpn. Of India Ltd. 2022 9.2% Cholamandalam Investment And Finance Co. Ltd. 2019 8.72% Kotak Mahindra Bank Ltd. 2022 9.13% Cholamandalam Investment And Finance Co. Ltd. 2019 8.5% NHPC Ltd. 2030 9.25% Power Grid Corpn. Of India Ltd. 2027 	3.83 2.92 2.87 2.47 2.06
Government Securities 4.3 9.2% Government Of India 2030 4.3 Corporate Debt 63.4 9.81% Power Finance Corpn. Ltd. 2018 5.3 8.12% ONGC Mangalore Petrochemicals Limited 2019 3.3 8.37% Rural Electrification Corpn. Ltd. 2020 2.3	8.12% ONGC Mangalore Petrochemicals Limited 9.6% Hindalco Industries Ltd. 2022 8.72% Kotak Mahindra Bank Ltd. 2022 8.75% Housing Development Finance Corpn. Ltd. 8.45% Housing Development Finance Corpn. Ltd. 8.2% Power Grid Corpn. Of India Ltd. 2025 9.13% Cholamandalam Investment And Finance Co. Ltd. 2019	2019 1.94 1.67 1.65 2021 1.64 2026 1.64 1.63	8.13% Power Grid Corpn. Of India Ltd. 2022 9.2% Cholamandalam Investment And Finance Co. Ltd. 2019 8.72% Kotak Mahindra Bank Ltd. 2022 9.13% Cholamandalam Investment And Finance Co. Ltd. 2019 8.5% NHPC Ltd. 2030 9.25% Power Grid Corpn. Of India Ltd. 2027 9.4% Rural Electrification Corpn. Ltd. 2021	3.83 2.92 2.87 2.47 2.06 2.00
Government Securities 4.3 9.2% Government Of India 2030 4.3	8.12% ONGC Mangalore Petrochemicals Limited 9.6% Hindalco Industries Ltd. 2022 8.72% Kotak Mahindra Bank Ltd. 2022 8.75% Housing Development Finance Corpn. Ltd. 7 8.45% Housing Development Finance Corpn. Ltd. 8.2% Power Grid Corpn. Of India Ltd. 2025 9.13% Cholamandalam Investment And Finance Co. Ltd. 2019 9.55% Hindalco Industries Ltd. 2022 8.83% Expert Import Bank Of India 2023	2019 1.94 1.67 1.65 2021 1.64 2026 1.64 1.63 1.30 1.25	 8.13% Power Grid Corpn. Of India Ltd. 2022 9.2% Cholamandalam Investment And Finance Co. Ltd. 2019 8.72% Kotak Mahindra Bank Ltd. 2022 9.13% Cholamandalam Investment And Finance Co. Ltd. 2019 8.5% NHPC Ltd. 2030 9.25% Power Grid Corpn. Of India Ltd. 2027 9.4% Rural Electrification Corpn. Ltd. 2021 10.5% AU Financiers (India) Limited 2019 	3.83 2.92 2.87 2.47 2.06 2.00 1.93
Government Securities 4.3 9.2% Government Of India 2030 4.3	8.12% ONGC Mangalore Petrochemicals Limited 9.6% Hindalco Industries Ltd. 2022 8.72% Kotak Mahindra Bank Ltd. 2022 8.75% Housing Development Finance Corpn. Ltd. 8.45% Housing Development Finance Corpn. Ltd. 8.2% Power Grid Corpn. Of India Ltd. 2025 9.13% Cholamandalam Investment And Finance Co. Ltd. 2019 9.55% Hindalco Industries Ltd. 2022 8.83% Export Import Bank Of India 2023	2019 1.94 1.67 1.65 2021 1.64 2026 1.64 1.63 1.30 1.25 1.17	8.13% Power Grid Corpn. Of India Ltd. 2022 9.2% Cholamandalam Investment And Finance Co. Ltd. 2019 8.72% Kotak Mahindra Bank Ltd. 2022 9.13% Cholamandalam Investment And Finance Co. Ltd. 2019 8.5% NHPC Ltd. 2030 9.25% Power Grid Corpn. Of India Ltd. 2027 9.4% Rural Electrification Corpn. Ltd. 2021	3.83 2.92 2.87 2.47 2.06 2.00
Government Securities 4.3	8.12% ONGC Mangalore Petrochemicals Limited 9.6% Hindalco Industries Ltd. 2022 8.72% Kotak Mahindra Bank Ltd. 2022 8.75% Housing Development Finance Corpn. Ltd. 7 8.45% Housing Development Finance Corpn. Ltd. 8.2% Power Grid Corpn. Of India Ltd. 2025 9.13% Cholamandalam Investment And Finance Co. Ltd. 2019 9.55% Hindalco Industries Ltd. 2022 8.83% Export Import Bank Of India 2023 6.99% Ultratech Cement Ltd. 2021	2019 1.94 1.67 1.65 2021 1.64 2026 1.64 1.63 1.30 1.25 1.17 0.93	8.13% Power Grid Corpn. Of India Ltd. 2022 9.2% Cholamandalam Investment And Finance Co. Ltd. 2019 8.72% Kotak Mahindra Bank Ltd. 2022 9.13% Cholamandalam Investment And Finance Co. Ltd. 2019 8.5% NHPC Ltd. 2030 9.25% Power Grid Corpn. Of India Ltd. 2027 9.4% Rural Electrification Corpn. Ltd. 2021 10.5% AU Financiers (India) Limited 2019 8.2% Power Finance Corpn. Ltd. 2025	3.83 2.92 2.87 2.47 2.06 2.00 1.93 1.91
Government Securities 4.3	8.12% ONGC Mangalore Petrochemicals Limited 9.6% Hindalco Industries Ltd. 2022 8.72% Kotak Mahindra Bank Ltd. 2022 8.75% Housing Development Finance Corpn. Ltd. 7 8.45% Housing Development Finance Corpn. Ltd. 8.2% Power Grid Corpn. Of India Ltd. 2025 9.13% Cholamandalam Investment And Finance Co. Ltd. 2019 9.55% Hindalco Industries Ltd. 2022 8.83% Export Import Bank Of India 2023 6.99% Ultratech Cement Ltd. 2021 9.34% Rural Electrification Corpn. Ltd. 2024	2019 1.94 1.67 1.65 2021 1.64 2026 1.64 1.63 1.30 1.25 1.17 0.93 0.86	8.13% Power Grid Corpn. Of India Ltd. 2022 9.2% Cholamandalam Investment And Finance Co. Ltd. 2019 8.72% Kotak Mahindra Bank Ltd. 2022 9.13% Cholamandalam Investment And Finance Co. Ltd. 2019 8.5% NHPC Ltd. 2030 9.25% Power Grid Corpn. Of India Ltd. 2027 9.4% Rural Electrification Corpn. Ltd. 2021 10.5% AU Financiers (India) Limited 2019 8.2% Power Finance Corpn. Ltd. 2025 8.74% Mahindra Rural Housing Finance Ltd. 2019	3.83 2.92 2.87 2.47 2.06 2.00 1.93 1.91 1.89
Government Securities 4.3	8.12% ONGC Mangalore Petrochemicals Limited 9.6% Hindalco Industries Ltd. 2022 8.72% Kotak Mahindra Bank Ltd. 2022 8.75% Housing Development Finance Corpn. Ltd. 7 8.45% Housing Development Finance Corpn. Ltd. 8.2% Power Grid Corpn. Of India Ltd. 2025 9.13% Cholamandalam Investment And Finance Co. Ltd. 2019 9.55% Hindalco Industries Ltd. 2022 8.83% Export Import Bank Of India 2023 6.99% Ultratech Cement Ltd. 2021 9.34% Rural Electrification Corpn. Ltd. 2024 8.85% NHPC Ltd. 2026	2019 1.94 1.67 1.65 2021 1.64 2026 1.64 1.63 1.30 1.25 1.17 0.93 0.86 0.85	8.13% Power Grid Corpn. Of India Ltd. 2022 9.2% Cholamandalam Investment And Finance Co. Ltd. 2019 8.72% Kotak Mahindra Bank Ltd. 2022 9.13% Cholamandalam Investment And Finance Co. Ltd. 2019 8.5% NHPC Ltd. 2030 9.25% Power Grid Corpn. Of India Ltd. 2027 9.4% Rural Electrification Corpn. Ltd. 2021 10.5% AU Financiers (India) Limited 2019 8.2% Power Finance Corpn. Ltd. 2025 8.74% Mahindra Rural Housing Finance Ltd 2019 8.8% ICICI Home Finance Co. Ltd. 2017	3.83 2.92 2.87 2.47 2.06 2.00 1.93 1.91 1.89 1.87
Government Securities 4.3	8.12% ONGC Mangalore Petrochemicals Limited 9.6% Hindalco Industries Ltd. 2022 8.72% Kotak Mahindra Bank Ltd. 2022 8.75% Housing Development Finance Corpn. Ltd. 8.45% Housing Development Finance Corpn. Ltd. 8.2% Power Grid Corpn. Of India Ltd. 2025 9.13% Cholamandalam Investment And Finance Co. Ltd. 2019 9.55% Hindalco Industries Ltd. 2022 8.83% Export Import Bank Of India 2023 6.99% Ultratech Cement Ltd. 2021 9.34% Rural Electrification Corpn. Ltd. 2024 8.85% NHPC Ltd. 2026 8.93% Power Grid Corpn. Of India Ltd. 2025	2019 1.94 1.67 1.65 2021 1.64 2026 1.64 1.63 1.30 1.25 1.17 0.93 0.86 0.85 0.85	8.13% Power Grid Corpn. Of India Ltd. 2022 9.2% Cholamandalam Investment And Finance Co. Ltd. 2019 8.72% Kotak Mahindra Bank Ltd. 2022 9.13% Cholamandalam Investment And Finance Co. Ltd. 2019 8.5% NHPC Ltd. 2030 9.25% Power Grid Corpn. Of India Ltd. 2027 9.4% Rural Electrification Corpn. Ltd. 2021 10.5% AU Financiers (India) Limited 2019 8.2% Power Finance Corpn. Ltd. 2025 8.74% Mahindra Rural Housing Finance Ltd 2019 8.8% ICICI Home Finance Co. Ltd. 2017 8.14% Nuclear Power Corpn. Of India Ltd. 2027	3.83 2.92 2.87 2.47 2.06 2.00 1.93 1.91 1.89 1.87
Government Securities 4.3	8.12% ONGC Mangalore Petrochemicals Limited 9.6% Hindalco Industries Ltd. 2022 8.72% Kotak Mahindra Bank Ltd. 2022 8.75% Housing Development Finance Corpn. Ltd. 8.45% Housing Development Finance Corpn. Ltd. 8.2% Power Grid Corpn. Of India Ltd. 2025 9.13% Cholamandalam Investment And Finance Co. Ltd. 2019 9.55% Hindalco Industries Ltd. 2022 8.83% Export Import Bank Of India 2023 6.99% Ultratech Cement Ltd. 2021 9.34% Rural Electrification Corpn. Ltd. 2024 8.85% NHPC Ltd. 2026 8.93% Power Grid Corpn. Of India Ltd. 2025 8.4% Nuclear Power Corpn. Of India Ltd. 2029	2019 1.94 1.67 1.65 2021 1.64 2026 1.64 1.63 1.30 1.25 1.17 0.93 0.86 0.85	8.13% Power Grid Corpn. Of India Ltd. 2022 9.2% Cholamandalam Investment And Finance Co. Ltd. 2019 8.72% Kotak Mahindra Bank Ltd. 2022 9.13% Cholamandalam Investment And Finance Co. Ltd. 2019 8.5% NHPC Ltd. 2030 9.25% Power Grid Corpn. Of India Ltd. 2027 9.4% Rural Electrification Corpn. Ltd. 2021 10.5% AU Financiers (India) Limited 2019 8.2% Power Finance Corpn. Ltd. 2025 8.74% Mahindra Rural Housing Finance Ltd 2019 8.8% ICICI Home Finance Co. Ltd. 2017 8.14% Nuclear Power Corpn. Of India Ltd. 2027 9.36% Power Finance Corpn. Ltd. 2021	3.83 2.92 2.87 2.47 2.06 2.00 1.93 1.91 1.89 1.87 1.45
Government Securities 4.3	8.12% ONGC Mangalore Petrochemicals Limited 9.6% Hindalco Industries Ltd. 2022 8.72% Kotak Mahindra Bank Ltd. 2022 8.75% Housing Development Finance Corpn. Ltd. 7 8.45% Housing Development Finance Corpn. Ltd. 8.2% Power Grid Corpn. Of India Ltd. 2025 9.13% Cholamandalam Investment And Finance Co. Ltd. 2019 9.55% Hindalco Industries Ltd. 2022 8.83% Export Import Bank Of India 2023 6.99% Ultratech Cement Ltd. 2021 9.34% Rural Electrification Corpn. Ltd. 2024 8.85% NHPC Ltd. 2026 8.93% Power Grid Corpn. Of India Ltd. 2025 8.4% Nuclear Power Corpn. Of India Ltd. 2029 9.25% Reliance Jio Infocomm Limited 2024	2019 1.94 1.67 1.65 2021 1.64 2026 1.64 1.63 1.30 1.25 1.17 0.93 0.86 0.85 0.85	8.13% Power Grid Corpn. Of India Ltd. 2022 9.2% Cholamandalam Investment And Finance Co. Ltd. 2019 8.72% Kotak Mahindra Bank Ltd. 2022 9.13% Cholamandalam Investment And Finance Co. Ltd. 2019 8.5% NHPC Ltd. 2030 9.25% Power Grid Corpn. Of India Ltd. 2027 9.4% Rural Electrification Corpn. Ltd. 2021 10.5% AU Financiers (India) Limited 2019 8.2% Power Finance Corpn. Ltd. 2025 8.74% Mahindra Rural Housing Finance Ltd 2019 8.8% ICICI Home Finance Co. Ltd. 2017 8.14% Nuclear Power Corpn. Of India Ltd. 2027 9.36% Power Finance Corpn. Ltd. 2021	3.83 2.92 2.87 2.47 2.06 2.00 1.93 1.91 1.89 1.87 1.45 1.00
Government Securities 4.3	8.12% ONGC Mangalore Petrochemicals Limited 9.6% Hindalco Industries Ltd. 2022 8.72% Kotak Mahindra Bank Ltd. 2022 8.75% Housing Development Finance Corpn. Ltd. 7 8.45% Housing Development Finance Corpn. Ltd. 8.2% Power Grid Corpn. Of India Ltd. 2025 9.13% Cholamandalam Investment And Finance Co. Ltd. 2019 9.55% Hindalco Industries Ltd. 2022 8.83% Export Import Bank Of India 2023 6.99% Ultratech Cement Ltd. 2021 9.34% Rural Electrification Corpn. Ltd. 2024 8.85% NHPC Ltd. 2026 8.93% Power Grid Corpn. Of India Ltd. 2025 8.4% Nuclear Power Corpn. Of India Ltd. 2029 9.25% Reliance Jio Infocomm Limited 2024 8.5% NHPC Ltd. 2026	2019 1.94 1.67 1.65 2021 1.64 2026 1.64 1.63 1.30 1.25 1.17 0.93 0.86 0.85 0.85	8.13% Power Grid Corpn. Of India Ltd. 2022 9.2% Cholamandalam Investment And Finance Co. Ltd. 2019 8.72% Kotak Mahindra Bank Ltd. 2022 9.13% Cholamandalam Investment And Finance Co. Ltd. 2019 8.5% NHPC Ltd. 2030 9.25% Power Grid Corpn. Of India Ltd. 2027 9.4% Rural Electrification Corpn. Ltd. 2021 10.5% AU Financiers (India) Limited 2019 8.2% Power Finance Corpn. Ltd. 2025 8.74% Mahindra Rural Housing Finance Ltd 2019 8.8% ICICI Home Finance Co. Ltd. 2017 8.14% Nuclear Power Corpn. Of India Ltd. 2027 9.36% Power Finance Corpn. Ltd. 2021 9.25% Reliance Jio Infocomm Limited 2024 8.84% Power Finance Corpn. Ltd. 2023	3.83 2.92 2.87 2.47 2.06 2.00 1.93 1.91 1.89 1.87 1.45 1.00 0.99 0.98
Government Securities 4.3	8.12% ONGC Mangalore Petrochemicals Limited 9.6% Hindalco Industries Ltd. 2022 8.72% Kotak Mahindra Bank Ltd. 2022 8.75% Housing Development Finance Corpn. Ltd. 78.45% Housing Development Finance Corpn. Ltd. 8.2% Power Grid Corpn. Of India Ltd. 2025 9.13% Cholamandalam Investment And Finance Co. Ltd. 2019 9.55% Hindalco Industries Ltd. 2022 8.83% Export Import Bank Of India 2023 6.99% Ultratech Cement Ltd. 2021 9.34% Rural Electrification Corpn. Ltd. 2024 8.85% NHPC Ltd. 2026 8.93% Power Grid Corpn. Of India Ltd. 2029 9.25% Reliance Jio Infocomm Limited 2024 8.5% NHPC Ltd. 2026	2019 1.94 1.67 1.65 2021 1.64 2026 1.64 1.63 1.30 1.25 1.17 0.93 0.86 0.85 0.85 0.84	8.13% Power Grid Corpn. Of India Ltd. 2022 9.2% Cholamandalam Investment And Finance Co. Ltd. 2019 8.72% Kotak Mahindra Bank Ltd. 2022 9.13% Cholamandalam Investment And Finance Co. Ltd. 2019 8.5% NHPC Ltd. 2030 9.25% Power Grid Corpn. Of India Ltd. 2027 9.4% Rural Electrification Corpn. Ltd. 2021 10.5% AU Financiers (India) Limited 2019 8.2% Power Finance Corpn. Ltd. 2025 8.74% Mahindra Rural Housing Finance Ltd 2019 8.8% ICICI Home Finance Co. Ltd. 2017 8.14% Nuclear Power Corpn. Of India Ltd. 2027 9.36% Power Finance Corpn. Ltd. 2021 9.25% Reliance Jio Infocomm Limited 2024 8.84% Power Finance Corpn. Ltd. 2023 8.85% Axis Bank Ltd. 2024	3.83 2.92 2.87 2.47 2.06 2.00 1.93 1.91 1.89 1.87 1.45 1.00 0.99 0.98
Government Securities 4.3	8.12% ONGC Mangalore Petrochemicals Limited 9.6% Hindalco Industries Ltd. 2022 8.72% Kotak Mahindra Bank Ltd. 2022 8.75% Housing Development Finance Corpn. Ltd. 78.45% Housing Development Finance Corpn. Ltd. 8.2% Power Grid Corpn. Of India Ltd. 2025 9.13% Cholamandalam Investment And Finance Co. Ltd. 2019 9.55% Hindalco Industries Ltd. 2022 8.83% Export Import Bank Of India 2023 6.99% Ultratech Cement Ltd. 2021 9.34% Rural Electrification Corpn. Ltd. 2024 8.85% NHPC Ltd. 2026 8.93% Power Grid Corpn. Of India Ltd. 2029 9.25% Reliance Jio Infocomm Limited 2024 8.5% NHPC Ltd. 2026	2019 1.94 1.67 1.65 2021 1.64 2026 1.64 1.63 1.30 1.25 1.17 0.93 0.86 0.85 0.85 0.84 0.84	8.13% Power Grid Corpn. Of India Ltd. 2022 9.2% Cholamandalam Investment And Finance Co. Ltd. 2019 8.72% Kotak Mahindra Bank Ltd. 2022 9.13% Cholamandalam Investment And Finance Co. Ltd. 2019 8.5% NHPC Ltd. 2030 9.25% Power Grid Corpn. Of India Ltd. 2027 9.4% Rural Electrification Corpn. Ltd. 2021 10.5% AU Financiers (India) Limited 2019 8.2% Power Finance Corpn. Ltd. 2025 8.74% Mahindra Rural Housing Finance Ltd 2019 8.8% ICICI Home Finance Co. Ltd. 2017 8.14% Nuclear Power Corpn. Of India Ltd. 2027 9.36% Power Finance Corpn. Ltd. 2021 9.25% Reliance Jio Infocomm Limited 2024 8.84% Power Finance Corpn. Ltd. 2023 8.85% Axis Bank Ltd. 2024 9.44% LIC Housing Finance Ltd. 2019	3.83 2.92 2.87 2.47 2.06 2.00 1.93 1.91 1.89 1.87 1.45 1.00 0.99 0.98 0.98 0.97 0.97
Government Securities 4.3	8.12% ONGC Mangalore Petrochemicals Limited 9.6% Hindalco Industries Ltd. 2022 8.72% Kotak Mahindra Bank Ltd. 2022 8.75% Housing Development Finance Corpn. Ltd. 8.45% Housing Development Finance Corpn. Ltd. 8.2% Power Grid Corpn. Of India Ltd. 2025 9.13% Cholamandalam Investment And Finance Co. Ltd. 2019 9.55% Hindalco Industries Ltd. 2022 8.83% Export Import Bank Of India 2023 6.99% Ultratech Cement Ltd. 2021 9.34% Rural Electrification Corpn. Ltd. 2024 8.85% NHPC Ltd. 2026 8.93% Power Grid Corpn. Of India Ltd. 2025 8.4% Nuclear Power Corpn. Of India Ltd. 2029 9.25% Reliance Jio Infocomm Limited 2024 8.5% NHPC Ltd. 2026 8.4% Power Grid Corpn. Of India Ltd. 2029 8.65% Power Finance Corpn. Ltd. 2029	2019 1.94 1.67 1.65 2021 1.64 2026 1.64 1.63 1.30 1.25 1.17 0.93 0.86 0.85 0.85 0.84 0.84	8.13% Power Grid Corpn. Of India Ltd. 2022 9.2% Cholamandalam Investment And Finance Co. Ltd. 2019 8.72% Kotak Mahindra Bank Ltd. 2022 9.13% Cholamandalam Investment And Finance Co. Ltd. 2019 8.5% NHPC Ltd. 2030 9.25% Power Grid Corpn. Of India Ltd. 2027 9.4% Rural Electrification Corpn. Ltd. 2021 10.5% AU Financiers (India) Limited 2019 8.2% Power Finance Corpn. Ltd. 2025 8.74% Mahindra Rural Housing Finance Ltd 2019 8.8% ICICI Home Finance Co. Ltd. 2017 8.14% Nuclear Power Corpn. Of India Ltd. 2027 9.36% Power Finance Corpn. Ltd. 2021 9.25% Reliance Jio Infocomm Limited 2024 8.84% Power Finance Corpn. Ltd. 2023 8.85% Axis Bank Ltd. 2024 9.44% LIC Housing Finance Ltd. 2019 8.37% NABARD 2020	3.83 2.92 2.87 2.47 2.06 2.00 1.93 1.91 1.89 1.87 1.45 1.00 0.99 0.98 0.98 0.97 0.97
Government Securities 4.3	8.12% ONGC Mangalore Petrochemicals Limited 9.6% Hindalco Industries Ltd. 2022 8.72% Kotak Mahindra Bank Ltd. 2022 8.75% Housing Development Finance Corpn. Ltd. 8.45% Housing Development Finance Corpn. Ltd. 8.2% Power Grid Corpn. Of India Ltd. 2025 9.13% Cholamandalam Investment And Finance Co. Ltd. 2019 9.55% Hindalco Industries Ltd. 2022 8.83% Export Import Bank Of India 2023 6.99% Ultratech Cement Ltd. 2021 9.34% Rural Electrification Corpn. Ltd. 2024 8.85% NHPC Ltd. 2026 8.93% Power Grid Corpn. Of India Ltd. 2025 8.4% Nuclear Power Corpn. Of India Ltd. 2029 9.25% Reliance Jio Infocomm Limited 2024 8.5% NHPC Ltd. 2026 8.4% Power Grid Corpn. Of India Ltd. 2029 8.65% Power Finance Corpn. Ltd. 2029 8.65% Power Finance Corpn. Ltd. 2024	2019 1.94 1.67 1.65 2021 1.64 2026 1.64 1.63 1.30 1.25 1.17 0.93 0.86 0.85 0.85 0.84 0.84 0.84	8.13% Power Grid Corpn. Of India Ltd. 2022 9.2% Cholamandalam Investment And Finance Co. Ltd. 2019 8.72% Kotak Mahindra Bank Ltd. 2022 9.13% Cholamandalam Investment And Finance Co. Ltd. 2019 8.5% NHPC Ltd. 2030 9.25% Power Grid Corpn. Of India Ltd. 2027 9.4% Rural Electrification Corpn. Ltd. 2021 10.5% AU Financiers (India) Limited 2019 8.2% Power Finance Corpn. Ltd. 2025 8.74% Mahindra Rural Housing Finance Ltd 2019 8.8% ICICI Home Finance Co. Ltd. 2017 8.14% Nuclear Power Corpn. Of India Ltd. 2027 9.36% Power Finance Corpn. Ltd. 2021 9.25% Reliance Jio Infocomm Limited 2024 8.84% Power Finance Corpn. Ltd. 2023 8.85% Axis Bank Ltd. 2024 9.44% LIC Housing Finance Ltd. 2019 8.37% NABARD 2020 8.4% Larsen & Toubro Ltd. 2020 8.51% India Infradebt Ltd. 2021 9% Indiabulls Housing Finance Ltd. 2019	3.83 2.92 2.87 2.47 2.06 2.00 1.93 1.91 1.89 1.87 1.45 1.00 0.99 0.98 0.98 0.98 0.97 0.97 0.97
Government Securities 4.3	8.12% ONGC Mangalore Petrochemicals Limited 9.6% Hindalco Industries Ltd. 2022 8.72% Kotak Mahindra Bank Ltd. 2022 8.75% Housing Development Finance Corpn. Ltd. 8.45% Housing Development Finance Corpn. Ltd. 8.2% Power Grid Corpn. Of India Ltd. 2025 9.13% Cholamandalam Investment And Finance Co. Ltd. 2019 9.55% Hindalco Industries Ltd. 2022 8.83% Export Import Bank Of India 2023 6.99% Ultratech Cement Ltd. 2021 9.34% Rural Electrification Corpn. Ltd. 2024 8.85% NHPC Ltd. 2026 8.93% Power Grid Corpn. Of India Ltd. 2025 8.4% Nuclear Power Corpn. Of India Ltd. 2029 9.25% Reliance Jio Infocomm Limited 2024 8.5% NHPC Ltd. 2026 8.4% Power Grid Corpn. Of India Ltd. 2029 8.65% Power Finance Corpn. Ltd. 2024 8.5% NHPC Ltd. 2026 8.4% Power Grid Corpn. Of India Ltd. 2029 8.65% Power Finance Corpn. Ltd. 2024 8.5% NHPC Ltd. 2025 8.4% Power Grid Corpn. Of India Ltd. 2029	2019 1.94 1.67 1.65 2021 1.64 2026 1.64 1.63 1.30 1.25 1.17 0.93 0.86 0.85 0.85 0.84 0.84 0.84 0.83 0.83 0.83 0.83	8.13% Power Grid Corpn. Of India Ltd. 2022 9.2% Cholamandalam Investment And Finance Co. Ltd. 2019 8.72% Kotak Mahindra Bank Ltd. 2022 9.13% Cholamandalam Investment And Finance Co. Ltd. 2019 8.5% NHPC Ltd. 2030 9.25% Power Grid Corpn. Of India Ltd. 2027 9.4% Rural Electrification Corpn. Ltd. 2021 10.5% AU Financiers (India) Limited 2019 8.2% Power Finance Corpn. Ltd. 2025 8.74% Mahindra Rural Housing Finance Ltd 2019 8.8% ICICI Home Finance Co. Ltd. 2017 8.14% Nuclear Power Corpn. Of India Ltd. 2027 9.36% Power Finance Corpn. Ltd. 2021 9.25% Reliance Jio Infocomm Limited 2024 8.84% Power Finance Corpn. Ltd. 2023 8.85% Axis Bank Ltd. 2024 9.44% LIC Housing Finance Ltd. 2019 8.37% NABARD 2020 8.4% Larsen & Toubro Ltd. 2020 8.51% India Infradebt Ltd. 2021 9% Indiabulls Housing Finance Ltd. 2019 8.49% L&T Infra Debt Fund Limited 2025	3.83 2.92 2.87 2.47 2.06 2.00 1.93 1.91 1.89 1.87 1.45 1.00 0.99 0.98 0.98 0.97 0.97 0.97 0.97
Government Securities 4.3	8.12% ONGC Mangalore Petrochemicals Limited 9.6% Hindalco Industries Ltd. 2022 8.72% Kotak Mahindra Bank Ltd. 2022 8.75% Housing Development Finance Corpn. Ltd. 8.45% Housing Development Finance Corpn. Ltd. 8.2% Power Grid Corpn. Of India Ltd. 2025 9.13% Cholamandalam Investment And Finance Co. Ltd. 2019 9.55% Hindalco Industries Ltd. 2022 8.83% Export Import Bank Of India 2023 6.99% Ultratech Cement Ltd. 2021 9.34% Rural Electrification Corpn. Ltd. 2024 8.85% NHPC Ltd. 2026 8.93% Power Grid Corpn. Of India Ltd. 2025 8.4% Nuclear Power Corpn. Of India Ltd. 2029 9.25% Reliance Jio Infocomm Limited 2024 8.5% NHPC Ltd. 2026 8.4% Power Grid Corpn. Of India Ltd. 2029 8.65% Power Finance Corpn. Ltd. 2024 8.5% NHPC Ltd. 2026 8.4% Power Grid Corpn. Of India Ltd. 2029 8.65% Power Finance Corpn. Ltd. 2024 8.5% NHPC Ltd. 2025 8.4% Power Grid Corpn. Of India Ltd. 2028 8.4% Power Grid Corpn. Of India Ltd. 2028 8.4% Power Grid Corpn. Of India Ltd. 2028	2019 1.94 1.67 1.65 2021 1.64 2026 1.64 1.63 1.30 1.25 1.17 0.93 0.86 0.85 0.85 0.84 0.84 0.84 0.83 0.83 0.83 0.83 0.83	8.13% Power Grid Corpn. Of India Ltd. 2022 9.2% Cholamandalam Investment And Finance Co. Ltd. 2019 8.72% Kotak Mahindra Bank Ltd. 2022 9.13% Cholamandalam Investment And Finance Co. Ltd. 2019 8.5% NHPC Ltd. 2030 9.25% Power Grid Corpn. Of India Ltd. 2027 9.4% Rural Electrification Corpn. Ltd. 2021 10.5% AU Financiers (India) Limited 2019 8.2% Power Finance Corpn. Ltd. 2025 8.74% Mahindra Rural Housing Finance Ltd 2019 8.8% ICICI Home Finance Co. Ltd. 2017 8.14% Nuclear Power Corpn. Of India Ltd. 2027 9.36% Power Finance Corpn. Ltd. 2021 9.25% Reliance Jio Infocomm Limited 2024 8.84% Power Finance Corpn. Ltd. 2023 8.85% Axis Bank Ltd. 2024 9.44% LIC Housing Finance Ltd. 2019 8.37% NABARD 2020 8.4% Larsen & Toubro Ltd. 2020 8.51% India Infradebt Ltd. 2021 9% Indiabulls Housing Finance Ltd. 2019 8.49% L&T Infra Debt Fund Limited 2025 9.23% LIC Housing Finance Ltd. 2022	3.83 2.92 2.87 2.47 2.06 2.00 1.93 1.91 1.89 1.87 1.45 1.00 0.99 0.98 0.98 0.97 0.97 0.97 0.97 0.96 0.94 0.92 0.69
Government Securities 4.3	8.12% ONGC Mangalore Petrochemicals Limited 9.6% Hindalco Industries Ltd. 2022 8.72% Kotak Mahindra Bank Ltd. 2022 8.75% Housing Development Finance Corpn. Ltd. 78.45% Housing Development Finance Corpn. Ltd. 8.2% Power Grid Corpn. Of India Ltd. 2025 9.13% Cholamandalam Investment And Finance Co. Ltd. 2019 9.55% Hindalco Industries Ltd. 2022 8.83% Export Import Bank Of India 2023 6.99% Ultratech Cement Ltd. 2021 9.34% Rural Electrification Corpn. Ltd. 2024 8.85% NHPC Ltd. 2026 8.93% Power Grid Corpn. Of India Ltd. 2025 8.4% Nuclear Power Corpn. Of India Ltd. 2029 9.25% Reliance Jio Infocomm Limited 2024 8.5% NHPC Ltd. 2026 8.4% Power Grid Corpn. Of India Ltd. 2029 8.65% Power Finance Corpn. Ltd. 2024 8.5% NHPC Ltd. 2025 8.4% Power Grid Corpn. Of India Ltd. 2028	2019 1.94 1.67 1.65 2021 1.64 2026 1.64 1.63 1.30 1.25 1.17 0.93 0.86 0.85 0.85 0.84 0.84 0.84 0.83 0.83 0.83 0.83 0.83	8.13% Power Grid Corpn. Of India Ltd. 2022 9.2% Cholamandalam Investment And Finance Co. Ltd. 2019 8.72% Kotak Mahindra Bank Ltd. 2022 9.13% Cholamandalam Investment And Finance Co. Ltd. 2019 8.5% NHPC Ltd. 2030 9.25% Power Grid Corpn. Of India Ltd. 2027 9.4% Rural Electrification Corpn. Ltd. 2021 10.5% AU Financiers (India) Limited 2019 8.2% Power Finance Corpn. Ltd. 2025 8.74% Mahindra Rural Housing Finance Ltd 2019 8.8% ICICI Home Finance Co. Ltd. 2017 8.14% Nuclear Power Corpn. Of India Ltd. 2027 9.36% Power Finance Corpn. Ltd. 2021 9.25% Reliance Jio Infocomm Limited 2024 8.84% Power Finance Corpn. Ltd. 2023 8.85% Axis Bank Ltd. 2024 9.44% LIC Housing Finance Ltd. 2019 8.37% NABARD 2020 8.4% Larsen & Toubro Ltd. 2020 9.51% India Infradebt Ltd 2021 9% Indiabulls Housing Finance Ltd 2019 8.49% L&T Infra Debt Fund Limited 2025 9.23% LIC Housing Finance Ltd. 2022	3.83 2.92 2.87 2.47 2.06 2.00 1.93 1.91 1.89 1.87 1.45 1.00 0.99 0.98 0.98 0.97 0.97 0.97 0.97 0.96 0.94 0.92 0.69 0.68
Government Securities 4.3	8.12% ONGC Mangalore Petrochemicals Limited 9.6% Hindalco Industries Ltd. 2022 8.72% Kotak Mahindra Bank Ltd. 2022 8.75% Housing Development Finance Corpn. Ltd. 8.45% Housing Development Finance Corpn. Ltd. 8.2% Power Grid Corpn. Of India Ltd. 2025 9.13% Cholamandalam Investment And Finance Co. Ltd. 2019 9.55% Hindalco Industries Ltd. 2022 8.83% Export Import Bank Of India 2023 6.99% Ultratech Cement Ltd. 2021 9.34% Rural Electrification Corpn. Ltd. 2024 8.85% NHPC Ltd. 2026 8.93% Power Grid Corpn. Of India Ltd. 2025 8.4% Nuclear Power Corpn. Of India Ltd. 2029 9.25% Reliance Jio Infocomm Limited 2024 8.5% NHPC Ltd. 2026 8.4% Power Grid Corpn. Of India Ltd. 2029 8.65% Power Finance Corpn. Ltd. 2024 8.5% NHPC Ltd. 2026 8.4% Power Grid Corpn. Of India Ltd. 2029 8.65% Power Finance Corpn. Ltd. 2024 8.5% NHPC Ltd. 2025 8.4% Power Grid Corpn. Of India Ltd. 2028 8.4% Power Grid Corpn. Of India Ltd. 2026 8.4% Power Grid Corpn. Of India Ltd. 2026	2019 1.94 1.67 1.65 2021 1.64 2026 1.64 1.63 1.30 1.25 1.17 0.93 0.86 0.85 0.85 0.84 0.84 0.84 0.83 0.83 0.83 0.83 0.83 0.83 0.83	8.13% Power Grid Corpn. Of India Ltd. 2022 9.2% Cholamandalam Investment And Finance Co. Ltd. 2019 8.72% Kotak Mahindra Bank Ltd. 2022 9.13% Cholamandalam Investment And Finance Co. Ltd. 2019 8.5% NHPC Ltd. 2030 9.25% Power Grid Corpn. Of India Ltd. 2027 9.4% Rural Electrification Corpn. Ltd. 2021 10.5% AU Financiers (India) Limited 2019 8.2% Power Finance Corpn. Ltd. 2025 8.74% Mahindra Rural Housing Finance Ltd 2019 8.8% ICICI Home Finance Co. Ltd. 2017 8.14% Nuclear Power Corpn. Of India Ltd. 2027 9.36% Power Finance Corpn. Ltd. 2021 9.25% Reliance Jio Infocomm Limited 2024 8.84% Power Finance Corpn. Ltd. 2023 8.85% Axis Bank Ltd. 2024 9.44% LIC Housing Finance Ltd. 2019 8.37% NABARD 2020 8.4% Larsen & Toubro Ltd. 2020 8.51% India Infradebt Ltd 2021 9% Indiabulls Housing Finance Ltd 2019 8.94% L&T Infra Debt Fund Limited 2025 9.23% LIC Housing Finance Ltd. 2022 9.81% Power Finance Corpn. Ltd. 2018 10.7% Indian Railway Finance Corpn. Ltd. 2023	3.83 2.92 2.87 2.47 2.06 2.00 1.93 1.91 1.89 1.87 1.45 1.00 0.99 0.98 0.97 0.97 0.97 0.97 0.96 0.94 0.92 0.69 0.68
Government Securities 4.3	8.12% ONGC Mangalore Petrochemicals Limited 9.6% Hindalco Industries Ltd. 2022 8.72% Kotak Mahindra Bank Ltd. 2022 8.75% Housing Development Finance Corpn. Ltd. 8.45% Housing Development Finance Corpn. Ltd. 8.2% Power Grid Corpn. Of India Ltd. 2025 9.13% Cholamandalam Investment And Finance Co. Ltd. 2019 9.55% Hindalco Industries Ltd. 2022 8.83% Export Import Bank Of India 2023 6.99% Ultratech Cement Ltd. 2021 9.34% Rural Electrification Corpn. Ltd. 2024 8.85% NHPC Ltd. 2026 8.93% Power Grid Corpn. Of India Ltd. 2025 8.4% Nuclear Power Corpn. Of India Ltd. 2029 9.25% Reliance Jio Infocomm Limited 2024 8.5% NHPC Ltd. 2026 8.4% Power Grid Corpn. Of India Ltd. 2029 8.65% Power Finance Corpn. Ltd. 2024 8.5% NHPC Ltd. 2026 8.4% Power Grid Corpn. Of India Ltd. 2029 8.65% Power Finance Corpn. Ltd. 2024 8.5% NHPC Ltd. 2025 8.4% Power Grid Corpn. Of India Ltd. 2028 8.4% Power Grid Corpn. Of India Ltd. 2028 8.4% Power Grid Corpn. Of India Ltd. 2028 8.4% Power Grid Corpn. Of India Ltd. 2027 8.44% Housing Development Finance Corpn. Ltd. 10.5% AU Financiers (India) Limited 2019	2019 1.94 1.67 1.65 2021 1.64 2026 1.64 1.63 1.30 1.25 1.17 0.93 0.86 0.85 0.85 0.84 0.84 0.84 0.83 0.83 0.83 0.83 0.83 0.83 0.83 0.83 0.83	8.13% Power Grid Corpn. Of India Ltd. 2022 9.2% Cholamandalam Investment And Finance Co. Ltd. 2019 8.72% Kotak Mahindra Bank Ltd. 2022 9.13% Cholamandalam Investment And Finance Co. Ltd. 2019 8.5% NHPC Ltd. 2030 9.25% Power Grid Corpn. Of India Ltd. 2027 9.4% Rural Electrification Corpn. Ltd. 2021 10.5% AU Financiers (India) Limited 2019 8.2% Power Finance Corpn. Ltd. 2025 8.74% Mahindra Rural Housing Finance Ltd 2019 8.8% ICICI Home Finance Co. Ltd. 2017 8.14% Nuclear Power Corpn. Of India Ltd. 2027 9.36% Power Finance Corpn. Ltd. 2021 9.25% Reliance Jio Infocomm Limited 2024 8.84% Power Finance Corpn. Ltd. 2021 9.25% Reliance Jio Infocomm Limited 2024 8.84% Power Finance Corpn. Ltd. 2023 8.85% Axis Bank Ltd. 2024 9.44% LIC Housing Finance Ltd. 2019 8.37% NABARD 2020 8.4% Larsen & Toubro Ltd. 2020 8.51% India Infradebt Ltd 2021 9% Indiabulls Housing Finance Ltd 2019 8.29% L&T Infra Debt Fund Limited 2025 9.23% LIC Housing Finance Ltd. 2022 9.81% Power Finance Corpn. Ltd. 2018 10.7% Indian Railway Finance Corpn. Ltd. 2023 9.48% Rural Electrification Corpn. Ltd. 2021	3.83 2.92 2.87 2.47 2.06 2.00 1.93 1.89 1.87 1.45 1.00 0.99 0.98 0.97 0.97 0.97 0.97 0.96 0.94 0.92 0.69 0.68 0.55 0.50
Government Securities 4.3	8.12% ONGC Mangalore Petrochemicals Limited 9.6% Hindalco Industries Ltd. 2022 8.72% Kotak Mahindra Bank Ltd. 2022 8.75% Housing Development Finance Corpn. Ltd. 8.45% Housing Development Finance Corpn. Ltd. 8.2% Power Grid Corpn. Of India Ltd. 2025 9.13% Cholamandalam Investment And Finance Co. Ltd. 2019 9.55% Hindalco Industries Ltd. 2022 8.83% Export Import Bank Of India 2023 6.99% Ultratech Cement Ltd. 2021 9.34% Rural Electrification Corpn. Ltd. 2024 8.85% NHPC Ltd. 2026 8.93% Power Grid Corpn. Of India Ltd. 2025 8.4% Nuclear Power Corpn. Of India Ltd. 2029 9.25% Reliance Jio Infocomm Limited 2024 8.5% NHPC Ltd. 2026 8.4% Power Grid Corpn. Of India Ltd. 2029 8.65% Power Finance Corpn. Ltd. 2024 8.5% NHPC Ltd. 2026 8.4% Power Grid Corpn. Of India Ltd. 2029 8.65% Power Finance Corpn. Itd. 2024 8.5% NHPC Ltd. 2025 8.4% Power Grid Corpn. Of India Ltd. 2028 8.4% Power Grid Corpn. Of India Ltd. 2028 8.4% Power Grid Corpn. Of India Ltd. 2026 8.4% Power Grid Corpn. Of India Ltd. 2027 8.44% Housing Development Finance Corpn. Ltd. 10.5% AU Financiers (India) Limited 2019 9.39% Power Finance Corpn. Ltd. 2029	2019 1.94 1.67 1.65 2021 1.64 2026 1.64 1.63 1.30 1.25 1.17 0.93 0.86 0.85 0.85 0.84 0.84 0.84 0.83 0.83 0.83 0.83 0.83 0.83 0.83 0.83 0.83 0.83 0.83 0.83	8.13% Power Grid Corpn. Of India Ltd. 2022 9.2% Cholamandalam Investment And Finance Co. Ltd. 2019 8.72% Kotak Mahindra Bank Ltd. 2022 9.13% Cholamandalam Investment And Finance Co. Ltd. 2019 8.5% NHPC Ltd. 2030 9.25% Power Grid Corpn. Of India Ltd. 2027 9.4% Rural Electrification Corpn. Ltd. 2021 10.5% AU Financiers (India) Limited 2019 8.2% Power Finance Corpn. Ltd. 2025 8.74% Mahindra Rural Housing Finance Ltd 2019 8.8% ICICI Home Finance Co. Ltd. 2017 8.14% Nuclear Power Corpn. Of India Ltd. 2027 9.36% Power Finance Corpn. Ltd. 2021 9.25% Reliance Jio Infocomm Limited 2024 8.84% Power Finance Corpn. Ltd. 2023 8.85% Axis Bank Ltd. 2024 9.44% LIC Housing Finance Ltd. 2019 8.37% NABARD 2020 8.4% Larsen & Toubro Ltd. 2020 8.51% India Infradebt Ltd 2021 9% Indiabulls Housing Finance Ltd 2019 8.49% L&T Infra Debt Fund Limited 2025 9.23% LIC Housing Finance Ltd. 2022 9.81% Power Finance Corpn. Ltd. 2021 9.81% Power Finance Corpn. Ltd. 2023 9.48% Rural Electrification Corpn. Ltd. 2021 8.7% Power Grid Corpn. Of India Ltd. 2023	3.83 2.92 2.87 2.47 2.06 2.00 1.93 1.91 1.89 1.87 1.45 1.00 0.99 0.98 0.97 0.97 0.97 0.97 0.96 0.94 0.92 0.69 0.68 0.55 0.50 0.49
Government Securities 4.3	8.12% ONGC Mangalore Petrochemicals Limited 9.6% Hindalco Industries Ltd. 2022 8.72% Kotak Mahindra Bank Ltd. 2022 8.75% Housing Development Finance Corpn. Ltd. 8.45% Housing Development Finance Corpn. Ltd. 8.2% Power Grid Corpn. Of India Ltd. 2025 9.13% Cholamandalam Investment And Finance Co. Ltd. 2019 9.55% Hindalco Industries Ltd. 2022 8.83% Export Import Bank Of India 2023 6.99% Ultratech Cement Ltd. 2021 9.34% Rural Electrification Corpn. Ltd. 2024 8.85% NHPC Ltd. 2026 8.93% Power Grid Corpn. Of India Ltd. 2025 8.4% Nuclear Power Corpn. Of India Ltd. 2029 9.25% Reliance Jio Infocomm Limited 2024 8.5% NHPC Ltd. 2026 8.4% Power Grid Corpn. Of India Ltd. 2029 8.65% Power Finance Corpn. Ltd. 2024 8.5% NHPC Ltd. 2026 8.4% Power Grid Corpn. Of India Ltd. 2029 8.65% Power Finance Corpn. Itd. 2024 8.5% NHPC Ltd. 2025 8.4% Power Grid Corpn. Of India Ltd. 2028 8.4% Power Grid Corpn. Of India Ltd. 2028 8.4% Power Grid Corpn. Of India Ltd. 2027 8.44% Housing Development Finance Corpn. Ltd. 10.5% AU Financiers (India) Limited 2019 9.39% Power Grid Corpn. Of India Ltd. 2029 8.13% Power Grid Corpn. Of India Ltd. 2029	2019 1.94 1.67 1.65 2021 1.64 2026 1.64 1.63 1.30 1.25 1.17 0.93 0.86 0.85 0.85 0.84 0.84 0.84 0.83 0.83 0.83 0.83 0.83 0.83 0.83 0.83 0.83 0.83 0.83 0.83 0.83 0.83 0.83 0.83 0.83 0.83 0.83 0.83 0.83 0.83 0.83 0.83	8.13% Power Grid Corpn. Of India Ltd. 2022 9.2% Cholamandalam Investment And Finance Co. Ltd. 2019 8.72% Kotak Mahindra Bank Ltd. 2022 9.13% Cholamandalam Investment And Finance Co. Ltd. 2019 8.5% NHPC Ltd. 2030 9.25% Power Grid Corpn. Of India Ltd. 2027 9.4% Rural Electrification Corpn. Ltd. 2021 10.5% AU Financiers (India) Limited 2019 8.2% Power Finance Corpn. Ltd. 2025 8.74% Mahindra Rural Housing Finance Ltd 2019 8.8% ICICI Home Finance Co. Ltd. 2017 8.14% Nuclear Power Corpn. Of India Ltd. 2027 9.36% Power Finance Corpn. Ltd. 2021 9.25% Reliance Jio Infocomm Limited 2024 8.84% Power Finance Corpn. Ltd. 2023 8.85% Axis Bank Ltd. 2024 9.44% LIC Housing Finance Ltd. 2019 8.37% NABARD 2020 8.4% Larsen & Toubro Ltd. 2020 8.51% India Infradebt Ltd 2021 9% Indiabulls Housing Finance Ltd 2019 8.49% L&T Infra Debt Fund Limited 2025 9.23% LIC Housing Finance Ltd. 2022 9.81% Power Finance Corpn. Ltd. 2023 9.48% Rural Electrification Corpn. Ltd. 2021 8.7% Power Grid Corpn. Of India Ltd. 2023 9.04% Rural Electrification Corpn. Ltd. 2023	3.83 2.92 2.87 2.47 2.06 2.00 1.93 1.91 1.89 1.87 1.45 1.00 0.99 0.98 0.97 0.97 0.97 0.97 0.96 0.94 0.92 0.69 0.68 0.55 0.50 0.49 0.49
Government Securities 4.3	8.12% ONGC Mangalore Petrochemicals Limited 9.6% Hindalco Industries Ltd. 2022 8.72% Kotak Mahindra Bank Ltd. 2022 8.75% Housing Development Finance Corpn. Ltd. 8.45% Housing Development Finance Corpn. Ltd. 8.2% Power Grid Corpn. Of India Ltd. 2025 9.13% Cholamandalam Investment And Finance Co. Ltd. 2019 9.55% Hindalco Industries Ltd. 2022 8.83% Export Import Bank Of India 2023 6.99% Ultratech Cement Ltd. 2021 9.34% Rural Electrification Corpn. Ltd. 2024 8.85% NHPC Ltd. 2026 8.93% Power Grid Corpn. Of India Ltd. 2025 8.4% Nuclear Power Corpn. Of India Ltd. 2029 9.25% Reliance Jio Infocomm Limited 2024 8.5% NHPC Ltd. 2026 8.4% Power Grid Corpn. Of India Ltd. 2029 8.65% Power Finance Corpn. Ltd. 2024 8.5% NHPC Ltd. 2026 8.4% Power Grid Corpn. Of India Ltd. 2029 8.65% Power Finance Corpn. Itd. 2024 8.5% NHPC Ltd. 2025 8.4% Power Grid Corpn. Of India Ltd. 2028 8.4% Power Grid Corpn. Of India Ltd. 2028 8.4% Power Grid Corpn. Of India Ltd. 2027 8.44% Housing Development Finance Corpn. Ltd. 10.5% AU Financiers (India) Limited 2019 9.39% Power Grid Corpn. Of India Ltd. 2029 8.13% Power Grid Corpn. Of India Ltd. 2029 8.13% Power Grid Corpn. Of India Ltd. 2021 8.65% India Infradebt Ltd. 2026	2019 1.94 1.67 1.65 2021 1.64 2026 1.64 1.63 1.30 1.25 1.17 0.93 0.86 0.85 0.85 0.84 0.84 0.84 0.83 0.83 0.83 0.83 0.83 0.83 0.83 0.83 0.83 0.83 0.83 0.83	8.13% Power Grid Corpn. Of India Ltd. 2022 9.2% Cholamandalam Investment And Finance Co. Ltd. 2019 8.72% Kotak Mahindra Bank Ltd. 2022 9.13% Cholamandalam Investment And Finance Co. Ltd. 2019 8.5% NHPC Ltd. 2030 9.25% Power Grid Corpn. Of India Ltd. 2027 9.4% Rural Electrification Corpn. Ltd. 2021 10.5% AU Financiers (India) Limited 2019 8.2% Power Finance Corpn. Ltd. 2025 8.74% Mahindra Rural Housing Finance Ltd 2019 8.8% ICICI Home Finance Co. Ltd. 2017 8.14% Nuclear Power Corpn. Of India Ltd. 2027 9.36% Power Finance Corpn. Ltd. 2021 9.25% Reliance Jio Infocomm Limited 2024 8.84% Power Finance Corpn. Ltd. 2023 8.85% Axis Bank Ltd. 2024 9.44% LIC Housing Finance Ltd. 2019 8.37% NABARD 2020 8.4% Larsen & Toubro Ltd. 2020 8.51% India Infradebt Ltd 2021 9% Indiabulls Housing Finance Ltd 2019 8.49% L&T Infra Debt Fund Limited 2025 9.23% LIC Housing Finance Ltd. 2021 9.81% Power Finance Corpn. Ltd. 2018 10.7% Indian Railway Finance Corpn. Ltd. 2023 9.48% Rural Electrification Corpn. Ltd. 2021 8.7% Power Grid Corpn. Of India Ltd. 2023 9.04% Rural Electrification Corpn. Ltd. 2021 8.85% NHPC Ltd. 2019	3.83 2.92 2.87 2.47 2.06 2.00 1.93 1.91 1.89 1.87 1.45 1.00 0.99 0.98 0.97 0.97 0.97 0.97 0.96 0.94 0.92 0.69 0.68 0.55 0.50 0.49 0.49
Government Securities 4.3	8.12% ONGC Mangalore Petrochemicals Limited 9.6% Hindalco Industries Ltd. 2022 8.72% Kotak Mahindra Bank Ltd. 2022 8.75% Housing Development Finance Corpn. Ltd. 8.45% Housing Development Finance Corpn. Ltd. 8.2% Power Grid Corpn. Of India Ltd. 2025 9.13% Cholamandalam Investment And Finance Co. Ltd. 2019 9.55% Hindalco Industries Ltd. 2022 8.83% Export Import Bank Of India 2023 6.99% Ultratech Cement Ltd. 2021 9.34% Rural Electrification Corpn. Ltd. 2024 8.85% NHPC Ltd. 2026 8.93% Power Grid Corpn. Of India Ltd. 2025 8.4% Nuclear Power Corpn. Of India Ltd. 2029 9.25% Reliance Jio Infocomm Limited 2024 8.5% NHPC Ltd. 2026 8.4% Power Grid Corpn. Of India Ltd. 2029 8.65% Power Finance Corpn. Ltd. 2024 8.5% NHPC Ltd. 2026 8.4% Power Grid Corpn. Of India Ltd. 2029 8.65% Power Finance Corpn. Ltd. 2024 8.5% NHPC Ltd. 2025 8.4% Power Grid Corpn. Of India Ltd. 2028 8.4% Power Grid Corpn. Of India Ltd. 2028 8.4% Power Grid Corpn. Of India Ltd. 2027 8.44% Housing Development Finance Corpn. Ltd. 10.5% AU Financiers (India) Limited 2019 9.39% Power Grid Corpn. Of India Ltd. 2029 8.13% Power Grid Corpn. Of India Ltd. 2021 8.65% India Infradebt Ltd 2026 9.2% Cholamandalam Investment And	2019 1.94 1.67 1.65 2021 1.64 2026 1.64 1.63 1.30 1.25 1.17 0.93 0.86 0.85 0.84 0.84 0.84 0.83 0.83 0.83 0.83 0.83 0.83 0.83 0.83 0.83 0.83 0.83 0.83 0.83 0.83 0.83 0.83 0.83 0.83 0.83 0.83 0.83 0.83 0.83 0.83 0.83 0.83 0.83 0.83 0.83 0.83 0.83 0.83 0.83 0.83 0.83 0.83 0.83 0.83 0.83 0.83 0.83 0.83 0.83 0.83 0.83 0.83 0.83 0.83 0.83 0.83 0.83 0.83 0.83 0.83 0.83 0.83 0.83 0.83 0.83 0.83 0.83 0.83 0.83 0.83 0.83 0.83 0.83 0.83 0.83 0.83 0.83 0.83 0.83 0.83 0.83 0.83 0.83 0.83 0.83 0.83 0.83 0.83 0.83 0.83 0.83 0.83 0.83 0.83 0.83 0.83 0.83 0.83 0.83 0.83 0.83 0.83 0.83 0.83 0.83 0.83 0.83 0.82 0.82 0.81 0.81	8.13% Power Grid Corpn. Of India Ltd. 2022 9.2% Cholamandalam Investment And Finance Co. Ltd. 2019 8.72% Kotak Mahindra Bank Ltd. 2022 9.13% Cholamandalam Investment And Finance Co. Ltd. 2019 8.5% NHPC Ltd. 2030 9.25% Power Grid Corpn. Of India Ltd. 2027 9.4% Rural Electrification Corpn. Ltd. 2021 10.5% AU Financiers (India) Limited 2019 8.2% Power Finance Corpn. Ltd. 2025 8.74% Mahindra Rural Housing Finance Ltd 2019 8.8% ICICI Home Finance Co. Ltd. 2017 8.14% Nuclear Power Corpn. Of India Ltd. 2027 9.36% Power Finance Corpn. Ltd. 2021 9.25% Reliance Jio Infocomm Limited 2024 8.84% Power Finance Corpn. Ltd. 2023 8.85% Axis Bank Ltd. 2024 9.44% LIC Housing Finance Ltd. 2019 8.37% NABARD 2020 8.4% Larsen & Toubro Ltd. 2020 8.51% India Infradebt Ltd 2021 9% Indiabulls Housing Finance Ltd 2019 8.49% L&T Infra Debt Fund Limited 2025 9.23% LIC Housing Finance Ltd. 2018 10.7% Indian Railway Finance Corpn. Ltd. 2018 10.7% Indian Railway Finance Corpn. Ltd. 2023 9.48% Rural Electrification Corpn. Ltd. 2023 9.04% Rural Electrification Corpn. Ltd. 2023 9.04% Rural Electrification Corpn. Ltd. 2019 8.85% NHPC Ltd. 2019 7.93% Power Grid Corpn. Of India Ltd. 2028	3.83 2.92 2.87 2.47 2.06 2.00 1.93 1.91 1.89 1.87 1.45 1.00 0.99 0.98 0.98 0.97 0.97 0.97 0.97 0.96 0.94 0.92 0.69 0.68 0.55 0.50 0.49 0.49 0.49
Government Securities 4.3	8.12% ONGC Mangalore Petrochemicals Limited 9.6% Hindalco Industries Ltd. 2022 8.72% Kotak Mahindra Bank Ltd. 2022 8.75% Housing Development Finance Corpn. Ltd. 8.45% Housing Development Finance Corpn. Ltd. 8.2% Power Grid Corpn. Of India Ltd. 2025 9.13% Cholamandalam Investment And Finance Co. Ltd. 2019 9.55% Hindalco Industries Ltd. 2022 8.83% Export Import Bank Of India 2023 6.99% Ultratech Cement Ltd. 2021 9.34% Rural Electrification Corpn. Ltd. 2024 8.85% NHPC Ltd. 2026 8.93% Power Grid Corpn. Of India Ltd. 2025 8.4% Nuclear Power Corpn. Of India Ltd. 2029 9.25% Reliance Jio Infocomm Limited 2024 8.5% NHPC Ltd. 2026 8.4% Power Grid Corpn. Of India Ltd. 2029 8.65% Power Finance Corpn. Ltd. 2029 8.65% Power Finance Corpn. Ltd. 2024 8.5% NHPC Ltd. 2025 8.4% Power Grid Corpn. Of India Ltd. 2028 8.4% Power Grid Corpn. Of India Ltd. 2028 8.4% Power Grid Corpn. Of India Ltd. 2027 8.44% Housing Development Finance Corpn. Ltd. 10.5% AU Financiers (India) Limited 2019 9.39% Power Grid Corpn. Of India Ltd. 2029 8.13% Power Grid Corpn. Of India Ltd. 2021 8.65% India Infradebt Ltd 2026 9.2% Cholamandalam Investment And Finance Co. Ltd. 2023	2019 1.94 1.67 1.65 2021 1.64 2026 1.64 1.63 1.30 1.25 1.17 0.93 0.86 0.85 0.85 0.84 0.84 0.84 0.83 0.83 0.83 0.83 0.83 0.83 0.83 0.83 0.83 0.83 0.83 0.83	8.13% Power Grid Corpn. Of India Ltd. 2022 9.2% Cholamandalam Investment And Finance Co. Ltd. 2019 8.72% Kotak Mahindra Bank Ltd. 2022 9.13% Cholamandalam Investment And Finance Co. Ltd. 2019 8.5% NHPC Ltd. 2030 9.25% Power Grid Corpn. Of India Ltd. 2027 9.4% Rural Electrification Corpn. Ltd. 2021 10.5% AU Financiers (India) Limited 2019 8.2% Power Finance Corpn. Ltd. 2025 8.74% Mahindra Rural Housing Finance Ltd 2019 8.8% ICICI Home Finance Co. Ltd. 2017 8.14% Nuclear Power Corpn. Of India Ltd. 2027 9.36% Power Finance Corpn. Ltd. 2021 9.25% Reliance Jio Infocomm Limited 2024 8.84% Power Finance Corpn. Ltd. 2023 8.85% Axis Bank Ltd. 2024 9.44% LIC Housing Finance Ltd. 2019 8.37% NABARD 2020 8.4% Larsen & Toubro Ltd. 2020 8.51% India Infradebt Ltd 2021 9% Indiabulls Housing Finance Ltd 2019 8.49% L&T Infra Debt Fund Limited 2025 9.23% LIC Housing Finance Ltd. 2018 10.7% Indian Railway Finance Corpn. Ltd. 2023 9.48% Rural Electrification Corpn. Ltd. 2021 8.7% Power Grid Corpn. Of India Ltd. 2023 9.04% Rural Electrification Corpn. Ltd. 2019 8.85% NHPC Ltd. 2019 7.93% Power Grid Corpn. Of India Ltd. 2028 7.6% Axis Bank Ltd. 2023	3.83 2.92 2.87 2.47 2.06 2.00 1.93 1.91 1.89 1.87 1.45 1.00 0.99 0.98 0.97 0.97 0.97 0.97 0.96 0.94 0.92 0.69 0.68 0.55 0.50 0.49 0.49 0.49 0.49
Government Securities 4.3	8.12% ONGC Mangalore Petrochemicals Limited 9.6% Hindalco Industries Ltd. 2022 8.72% Kotak Mahindra Bank Ltd. 2022 8.75% Housing Development Finance Corpn. Ltd. 8.45% Housing Development Finance Corpn. Ltd. 8.2% Power Grid Corpn. Of India Ltd. 2025 9.13% Cholamandalam Investment And Finance Co. Ltd. 2019 9.55% Hindalco Industries Ltd. 2022 8.83% Export Import Bank Of India 2023 6.99% Ultratech Cement Ltd. 2021 9.34% Rural Electrification Corpn. Ltd. 2024 8.85% NHPC Ltd. 2026 8.93% Power Grid Corpn. Of India Ltd. 2025 8.4% Nuclear Power Corpn. Of India Ltd. 2029 9.25% Reliance Jio Infocomm Limited 2024 8.5% NHPC Ltd. 2026 8.4% Power Grid Corpn. Of India Ltd. 2029 8.65% Power Finance Corpn. Ltd. 2029 8.65% NHPC Ltd. 2026 8.4% Power Grid Corpn. Of India Ltd. 2028 8.4% Power Grid Corpn. Of India Ltd. 2027 8.44% Housing Development Finance Corpn. Ltd. 10.5% AU Financiers (India) Limited 2019 9.39% Power Grid Corpn. Of India Ltd. 2029 8.13% Power Grid Corpn. Of India Ltd. 2029 8.13% Power Grid Corpn. Of India Ltd. 2029 8.13% Power Grid Corpn. Of India Ltd. 2021 8.65% India Infradebt Ltd 2026 9.2% Cholamandalam Investment And Finance Co. Ltd. 2023 8.5% Power Briggers Ltd. 2010	2019 1.94 1.67 1.65 2021 1.64 2026 1.64 1.63 1.30 1.25 1.17 0.93 0.86 0.85 0.84 0.84 0.84 0.83 0.83 0.83 0.83 0.83 0.83 0.83 0.83 0.83 0.83 0.83 0.83 0.83 0.83 0.83 0.83 0.83 0.83 0.83 0.83 0.83 0.83 0.83 0.83 0.83 0.83 0.83 0.83 0.83 0.83 0.83 0.83 0.83 0.83 0.83 0.83 0.83 0.83 0.83 0.83 0.83 0.83 0.83 0.83 0.83 0.83 0.83 0.83 0.83 0.83 0.83 0.83 0.83 0.83 0.83 0.83 0.83 0.83 0.83 0.83 0.83 0.83 0.83 0.83 0.83 0.83 0.83 0.83 0.83 0.83 0.83 0.83 0.83 0.83 0.83 0.83 0.83 0.83 0.83 0.83 0.83 0.83 0.83 0.83 0.83 0.83 0.83 0.83 0.83 0.83 0.83 0.83 0.83 0.83 0.83 0.83 0.83 0.83 0.83 0.83 0.83 0.82 0.82 0.81 0.81	8.13% Power Grid Corpn. Of India Ltd. 2022 9.2% Cholamandalam Investment And Finance Co. Ltd. 2019 8.72% Kotak Mahindra Bank Ltd. 2022 9.13% Cholamandalam Investment And Finance Co. Ltd. 2019 8.5% NHPC Ltd. 2030 9.25% Power Grid Corpn. Of India Ltd. 2027 9.4% Rural Electrification Corpn. Ltd. 2021 10.5% AU Financiers (India) Limited 2019 8.2% Power Finance Corpn. Ltd. 2025 8.74% Mahindra Rural Housing Finance Ltd 2019 8.8% ICICI Home Finance Co. Ltd. 2017 8.14% Nuclear Power Corpn. Of India Ltd. 2027 9.36% Power Finance Corpn. Ltd. 2021 9.25% Reliance Jio Infocomm Limited 2024 8.84% Power Finance Corpn. Ltd. 2023 8.85% Axis Bank Ltd. 2024 9.44% LIC Housing Finance Ltd. 2019 8.37% NABARD 2020 8.4% Larsen & Toubro Ltd. 2020 8.51% India Infradebt Ltd 2021 9% Indiabulls Housing Finance Ltd 2019 8.49% L&T Infra Debt Fund Limited 2025 9.23% LIC Housing Finance Corpn. Ltd. 2021 9.81% Power Finance Corpn. Ltd. 2021 9.81% Power Finance Corpn. Ltd. 2021 9.81% Power Finance Corpn. Ltd. 2021 9.84% Rural Electrification Corpn. Ltd. 2023 9.48% Rural Electrification Corpn. Ltd. 2021 8.85% NHPC Ltd. 2019 7.93% Power Grid Corpn. Of India Ltd. 2028 7.6% Axis Bank Ltd. 2023 MMII, Deposits, CBLO & Others	3.83 2.92 2.87 2.47 2.06 2.00 1.93 1.91 1.89 1.87 1.45 1.00 0.99 0.98 0.97 0.97 0.97 0.97 0.96 0.94 0.92 0.69 0.68 0.55 0.50 0.49 0.49 0.49 0.49 0.49
Government Securities 4.3	8.12% ONGC Mangalore Petrochemicals Limited 9.6% Hindalco Industries Ltd. 2022 8.72% Kotak Mahindra Bank Ltd. 2022 8.75% Housing Development Finance Corpn. Ltd. 8.45% Housing Development Finance Corpn. Ltd. 8.2% Power Grid Corpn. Of India Ltd. 2025 9.13% Cholamandalam Investment And Finance Co. Ltd. 2019 9.55% Hindalco Industries Ltd. 2022 8.83% Export Import Bank Of India 2023 6.99% Ultratech Cement Ltd. 2021 9.34% Rural Electrification Corpn. Ltd. 2024 8.85% NHPC Ltd. 2026 8.93% Power Grid Corpn. Of India Ltd. 2025 8.4% Nuclear Power Corpn. Of India Ltd. 2029 9.25% Reliance Jio Infocomm Limited 2024 8.5% NHPC Ltd. 2026 8.4% Power Grid Corpn. Of India Ltd. 2029 8.65% Power Finance Corpn. Ltd. 2024 8.5% NHPC Ltd. 2026 8.4% Power Grid Corpn. Of India Ltd. 2029 8.65% Power Finance Corpn. Ltd. 2024 8.5% NHPC Ltd. 2025 8.4% Power Grid Corpn. Of India Ltd. 2028 8.4% Power Grid Corpn. Of India Ltd. 2027 8.44% Housing Development Finance Corpn. Ltd. 10.5% AU Financiers (India) Limited 2019 9.39% Power Grid Corpn. Of India Ltd. 2029 8.13% Power Grid Corpn. Of India Ltd. 2021 8.65% India Infradebt Ltd 2026 9.2% Cholamandalam Investment And Finance Co. Ltd. 2023 8.5% Repco Home Finance Ltd 2019	2019 1.94 1.67 1.65 2021 1.64 2026 1.64 1.63 1.30 1.25 1.17 0.93 0.86 0.85 0.85 0.84 0.84 0.84 0.83 0.83 0.83 0.83 0.83 0.83 0.83 0.83 0.83 0.83 0.83 0.83	8.13% Power Grid Corpn. Of India Ltd. 2022 9.2% Cholamandalam Investment And Finance Co. Ltd. 2019 8.72% Kotak Mahindra Bank Ltd. 2022 9.13% Cholamandalam Investment And Finance Co. Ltd. 2019 8.5% NHPC Ltd. 2030 9.25% Power Grid Corpn. Of India Ltd. 2027 9.4% Rural Electrification Corpn. Ltd. 2021 10.5% AU Financiers (India) Limited 2019 8.2% Power Finance Corpn. Ltd. 2025 8.74% Mahindra Rural Housing Finance Ltd 2019 8.8% ICICI Home Finance Co. Ltd. 2017 8.14% Nuclear Power Corpn. Of India Ltd. 2027 9.36% Power Finance Corpn. Ltd. 2021 9.25% Reliance Jio Infocomm Limited 2024 8.84% Power Finance Corpn. Ltd. 2023 8.85% Axis Bank Ltd. 2024 9.44% LIC Housing Finance Ltd. 2019 8.37% NABARD 2020 8.4% Larsen & Toubro Ltd. 2020 8.51% India Infradebt Ltd 2021 9% Indiabulls Housing Finance Ltd 2019 8.49% L&T Infra Debt Fund Limited 2025 9.23% LIC Housing Finance Ltd. 2028 9.23% LIC Housing Finance Corpn. Ltd. 2021 9.81% Power Finance Corpn. Ltd. 2018 10.7% Indian Railway Finance Corpn. Ltd. 2023 9.48% Rural Electrification Corpn. Ltd. 2021 8.7% Power Grid Corpn. Of India Ltd. 2023 9.04% Rural Electrification Corpn. Ltd. 2019 8.85% NHPC Ltd. 2019 7.93% Power Grid Corpn. Of India Ltd. 2028 7.6% Axis Bank Ltd. 2023 MMII, Deposits, CBLO & Others HDFC MF	3.83 2.92 2.87 2.47 2.06 2.00 1.93 1.91 1.89 1.87 1.45 1.00 0.99 0.98 0.98 0.97 0.97 0.97 0.97 0.96 0.94 0.92 0.69 0.68 0.55 0.50 0.49 0.49 0.48 0.47 0.46 11.60 2.00
Government Securities 4.3	8.12% ONGC Mangalore Petrochemicals Limited 9.6% Hindalco Industries Ltd. 2022 8.72% Kotak Mahindra Bank Ltd. 2022 8.75% Housing Development Finance Corpn. Ltd. 8.45% Housing Development Finance Corpn. Ltd. 8.2% Power Grid Corpn. Of India Ltd. 2025 9.13% Cholamandalam Investment And Finance Co. Ltd. 2019 9.55% Hindalco Industries Ltd. 2022 8.83% Export Import Bank Of India 2023 6.99% Ultratech Cement Ltd. 2021 9.34% Rural Electrification Corpn. Ltd. 2024 8.85% NHPC Ltd. 2026 8.93% Power Grid Corpn. Of India Ltd. 2025 8.4% Nuclear Power Corpn. Of India Ltd. 2029 9.25% Reliance Jio Infocomm Limited 2024 8.5% NHPC Ltd. 2026 8.4% Power Grid Corpn. Of India Ltd. 2029 8.65% Power Finance Corpn. Ltd. 2024 8.5% NHPC Ltd. 2026 8.4% Power Grid Corpn. Of India Ltd. 2029 8.65% Power Finance Corpn. Ltd. 2024 8.5% NHPC Ltd. 2025 8.4% Power Grid Corpn. Of India Ltd. 2028 8.4% Power Grid Corpn. Of India Ltd. 2028 8.4% Power Grid Corpn. Of India Ltd. 2027 8.44% Housing Development Finance Corpn. Ltd. 10.5% AU Financiers (India) Limited 2019 9.39% Power Finance Corpn. Ltd. 2029 8.13% Power Grid Corpn. Of India Ltd. 2021 8.65% India Infradebt Ltd 2026 9.2% Cholamandalam Investment And Finance Co. Ltd. 2023 8.5% Repco Home Finance Ltd 2019 8.49% L&T Infra Debt Fund Limited 2025	2019 1.94 1.67 1.65 2021 1.64 2026 1.64 1.63 1.30 1.25 1.17 0.93 0.86 0.85 0.84 0.84 0.84 0.83 0.83 0.83 0.83 0.83 0.83 0.83 0.83 0.83 0.83 0.83 0.83 0.83 0.83 0.83 0.83 0.83 0.83 0.83 0.83 0.83 0.83 0.83 0.83 0.83 0.83 0.83 0.83 0.83 0.83 0.83 0.83 0.83 0.83 0.83 0.83 0.83 0.83 0.83 0.83 0.83 0.83 0.83 0.83 0.83 0.83 0.83 0.83 0.83 0.83 0.83 0.83 0.83 0.83 0.83 0.83 0.83 0.83 0.83 0.83 0.83 0.83 0.83 0.83 0.83 0.83 0.83 0.83 0.83 0.83 0.83 0.83 0.83 0.83 0.83 0.83 0.83 0.83 0.83 0.83 0.83 0.83 0.83 0.83 0.82 0.82 0.82 0.81 0.81 0.81	8.13% Power Grid Corpn. Of India Ltd. 2022 9.2% Cholamandalam Investment And Finance Co. Ltd. 2019 8.72% Kotak Mahindra Bank Ltd. 2022 9.13% Cholamandalam Investment And Finance Co. Ltd. 2019 8.5% NHPC Ltd. 2030 9.25% Power Grid Corpn. Of India Ltd. 2027 9.4% Rural Electrification Corpn. Ltd. 2021 10.5% AU Financiers (India) Limited 2019 8.2% Power Finance Corpn. Ltd. 2025 8.74% Mahindra Rural Housing Finance Ltd 2019 8.8% ICICI Home Finance Co. Ltd. 2017 8.14% Nuclear Power Corpn. Of India Ltd. 2027 9.36% Power Finance Corpn. Ltd. 2021 9.25% Reliance Jio Infocomm Limited 2024 8.84% Power Finance Corpn. Ltd. 2023 8.85% Axis Bank Ltd. 2024 9.44% LIC Housing Finance Ltd. 2019 8.37% NABARD 2020 8.4% Larsen & Toubro Ltd. 2020 8.51% India Infradebt Ltd 2021 9% Indiabulls Housing Finance Ltd 2019 8.49% L&T Infra Debt Fund Limited 2025 9.23% LIC Housing Finance Ltd. 2018 10.7% Indian Railway Finance Corpn. Ltd. 2018 10.7% Indian Railway Finance Corpn. Ltd. 2023 9.48% Rural Electrification Corpn. Ltd. 2023 9.04% Rural Electrification Corpn. Ltd. 2023 9.04% Rural Electrification Corpn. Ltd. 2023 9.04% Rural Electrification Corpn. Ltd. 2028 7.6% Axis Bank Ltd. 2023 MMI, Deposits, CBLO & Others HDFC MF Kotak MF	3.83 2.92 2.87 2.47 2.06 2.00 1.93 1.91 1.89 1.87 1.45 1.00 0.99 0.98 0.98 0.97 0.97 0.97 0.96 0.94 0.92 0.69 0.68 0.55 0.50 0.49 0.49 0.48 0.47 0.46 11.60 2.00 1.97
Government Securities 9.2% Government Of India 2030 4.3	8.12% ONGC Mangalore Petrochemicals Limited 9.6% Hindalco Industries Ltd. 2022 8.72% Kotak Mahindra Bank Ltd. 2022 8.75% Housing Development Finance Corpn. Ltd. 8.45% Housing Development Finance Corpn. Ltd. 8.2% Power Grid Corpn. Of India Ltd. 2025 9.13% Cholamandalam Investment And Finance Co. Ltd. 2019 9.55% Hindalco Industries Ltd. 2022 8.83% Export Import Bank Of India 2023 6.99% Ultratech Cement Ltd. 2021 9.34% Rural Electrification Corpn. Ltd. 2024 8.85% NHPC Ltd. 2026 8.93% Power Grid Corpn. Of India Ltd. 2025 8.4% Nuclear Power Corpn. Of India Ltd. 2029 9.25% Reliance Jio Infocomm Limited 2024 8.5% NHPC Ltd. 2026 8.4% Power Grid Corpn. Of India Ltd. 2029 8.65% Power Finance Corpn. Ltd. 2029 8.65% Power Finance Corpn. Df India Ltd. 2029 8.65% Power Grid Corpn. Of India Ltd. 2028 8.4% Power Grid Corpn. Of India Ltd. 2026 8.4% Power Grid Corpn. Of India Ltd. 2027 8.44% Housing Development Finance Corpn. Ltd. 10.5% AU Financiers (India) Limited 2019 9.39% Power Grid Corpn. Of India Ltd. 2021 8.65% India Infradebt Ltd 2026 9.2% Cholamandalam Investment And Finance Co. Ltd. 2023 8.5% Repco Home Finance Ltd 2019 8.49% L&T Infra Debt Fund Limited 2025 7.6% Avis Rapk Ltd. 2023 7.6% Avis Rapk Ltd. 2023 7.6% Avis Rapk Ltd. 2023	2019 1.94 1.67 1.65 2021 1.64 2026 1.64 1.63 1.30 1.25 1.17 0.93 0.86 0.85 0.84 0.84 0.84 0.83 0.83 0.83 0.83 0.83 0.83 0.83 0.83	8.13% Power Grid Corpn. Of India Ltd. 2022 9.2% Cholamandalam Investment And Finance Co. Ltd. 2019 8.72% Kotak Mahindra Bank Ltd. 2022 9.13% Cholamandalam Investment And Finance Co. Ltd. 2019 8.5% NHPC Ltd. 2030 9.25% Power Grid Corpn. Of India Ltd. 2027 9.4% Rural Electrification Corpn. Ltd. 2021 10.5% AU Financiers (India) Limited 2019 8.2% Power Finance Corpn. Ltd. 2025 8.74% Mahindra Rural Housing Finance Ltd 2019 8.8% ICICI Home Finance Co. Ltd. 2017 8.14% Nuclear Power Corpn. Of India Ltd. 2027 9.36% Power Finance Corpn. Ltd. 2021 9.25% Reliance Jio Infocomm Limited 2024 8.84% Power Finance Corpn. Ltd. 2023 8.85% Axis Bank Ltd. 2024 9.44% LIC Housing Finance Ltd. 2019 8.37% NABARD 2020 8.4% Larsen & Toubro Ltd. 2020 8.51% India Infradebt Ltd. 2021 9% Indiabulls Housing Finance Ltd. 2019 8.49% L&T Infra Debt Fund Limited 2025 9.23% LIC Housing Finance Ltd. 2018 10.7% Indian Railway Finance Corpn. Ltd. 2018 10.7% Indian Railway Finance Corpn. Ltd. 2023 9.48% Rural Electrification Corpn. Ltd. 2023 9.48% Rural Electrification Corpn. Ltd. 2023 9.04% Rural Electrification Corpn. Ltd. 2023	3.83 2.92 2.87 2.47 2.06 2.00 1.93 1.91 1.89 1.87 1.45 1.00 0.99 0.98 0.97 0.97 0.97 0.97 0.96 0.94 0.92 0.69 0.68 0.55 0.50 0.49 0.49 0.48 0.47 0.46 11.60 2.00 1.97 1.50
Securities 4.3	8.12% ONGC Mangalore Petrochemicals Limited 9.6% Hindalco Industries Ltd. 2022 8.72% Kotak Mahindra Bank Ltd. 2022 8.75% Housing Development Finance Corpn. Ltd. 8.45% Housing Development Finance Corpn. Ltd. 8.2% Power Grid Corpn. Of India Ltd. 2025 9.13% Cholamandalam Investment And Finance Co. Ltd. 2019 9.55% Hindalco Industries Ltd. 2022 8.83% Export Import Bank Of India 2023 6.99% Ultratech Cement Ltd. 2021 9.34% Rural Electrification Corpn. Ltd. 2024 8.85% NHPC Ltd. 2026 8.93% Power Grid Corpn. Of India Ltd. 2025 8.4% Nuclear Power Corpn. Of India Ltd. 2029 9.25% Reliance Jio Infocomm Limited 2024 8.5% NHPC Ltd. 2026 8.4% Power Grid Corpn. Of India Ltd. 2029 8.65% Power Finance Corpn. Ltd. 2029 8.65% Power Finance Corpn. Df India Ltd. 2029 8.65% Power Grid Corpn. Of India Ltd. 2028 8.4% Power Grid Corpn. Of India Ltd. 2027 8.44% Housing Development Finance Corpn. Ltd. 10.5% AU Financiers (India) Limited 2019 9.39% Power Grid Corpn. Of India Ltd. 2021 8.65% India Infradebt Ltd 2026 9.2% Cholamandalam Investment And Finance Co. Ltd. 2023 8.5% Repco Home Finance Ltd 2019 8.49% L&T Infra Debt Fund Limited 2025 7.6% Axis Bank Ltd. 2023 7.6% Axis Bank Ltd. 2023 8.5% I IC Housing Finance Ltd. 2025	2019 1.94 1.67 1.65 2021 1.64 2026 1.64 1.63 1.30 1.25 1.17 0.93 0.86 0.85 0.84 0.84 0.84 0.83 0.83 0.83 0.83 0.83 0.83 0.83 0.83	8.13% Power Grid Corpn. Of India Ltd. 2022 9.2% Cholamandalam Investment And Finance Co. Ltd. 2019 8.72% Kotak Mahindra Bank Ltd. 2022 9.13% Cholamandalam Investment And Finance Co. Ltd. 2019 8.5% NHPC Ltd. 2030 9.25% Power Grid Corpn. Of India Ltd. 2027 9.4% Rural Electrification Corpn. Ltd. 2021 10.5% AU Financiers (India) Limited 2019 8.2% Power Finance Corpn. Ltd. 2025 8.74% Mahindra Rural Housing Finance Ltd 2019 8.8% ICICI Home Finance Co. Ltd. 2017 9.14% Nuclear Power Corpn. Of India Ltd. 2027 9.36% Power Finance Corpn. Ltd. 2021 9.25% Reliance Jio Infocomm Limited 2024 8.84% Power Finance Corpn. Ltd. 2023 8.85% Axis Bank Ltd. 2024 9.44% LIC Housing Finance Ltd. 2019 8.37% NABARD 2020 8.4% Larsen & Toubro Ltd. 2020 8.51% India Infradebt Ltd 2021 9% Indiabulls Housing Finance Ltd. 2019 8.99% L&T Infra Debt Fund Limited 2025 9.23% LIC Housing Finance Ltd. 2022 9.81% Power Finance Corpn. Ltd. 2018 10.7% Indian Railway Finance Corpn. Ltd. 2023 9.48% Rural Electrification Corpn. Ltd. 2021 8.7% Power Grid Corpn. Of India Ltd. 2023 9.04% Rural Electrification Corpn. Ltd. 2019 8.85% NHPC Ltd. 2019 7.93% Power Grid Corpn. Of India Ltd. 2028 7.6% Axis Bank Ltd. 2023 MMI, Deposits, CBLO & Others HDFC MF Kotak MF Birla Sun Life Mutual Fund Kotak Mahindra Invsts. Ltd. 2017	3.83 2.92 2.87 2.47 2.06 2.00 1.93 1.91 1.89 1.87 1.45 1.00 0.99 0.98 0.98 0.97 0.97 0.97 0.97 0.96 0.94 0.92 0.69 0.68 0.55 0.50 0.49 0.49 0.49 0.49 0.49 0.49 0.49 0.4
Government Securities 9.2% Government Of India 2030 4.3	8.12% ONGC Mangalore Petrochemicals Limited 9.6% Hindalco Industries Ltd. 2022 8.72% Kotak Mahindra Bank Ltd. 2022 8.75% Housing Development Finance Corpn. Ltd. 8.45% Housing Development Finance Corpn. Ltd. 8.2% Power Grid Corpn. Of India Ltd. 2025 9.13% Cholamandalam Investment And Finance Co. Ltd. 2019 9.55% Hindalco Industries Ltd. 2022 8.83% Export Import Bank Of India 2023 6.99% Ultratech Cement Ltd. 2021 9.34% Rural Electrification Corpn. Ltd. 2024 8.85% NHPC Ltd. 2026 8.93% Power Grid Corpn. Of India Ltd. 2025 8.4% Nuclear Power Corpn. Of India Ltd. 2029 9.25% Reliance Jio Infocomm Limited 2024 8.5% NHPC Ltd. 2026 8.4% Power Grid Corpn. Of India Ltd. 2029 8.65% Power Finance Corpn. Ltd. 2024 8.5% NHPC Ltd. 2026 8.4% Power Grid Corpn. Of India Ltd. 2029 8.65% Power Finance Corpn. Ltd. 2024 8.5% NHPC Ltd. 2025 8.4% Power Grid Corpn. Of India Ltd. 2028 8.4% Power Grid Corpn. Of India Ltd. 2028 8.4% Power Grid Corpn. Of India Ltd. 2028 8.4% Power Grid Corpn. Of India Ltd. 2027 8.44% Housing Development Finance Corpn. Ltd. 10.5% AU Financiers (India) Limited 2019 9.39% Power Grid Corpn. Of India Ltd. 2021 8.65% India Infradebt Ltd 2026 9.2% Cholamandalam Investment And Finance Co. Ltd. 2023 8.5% Repco Home Finance Ltd 2019 8.49% L&T Infra Debt Fund Limited 2025 7.6% ICICI Bank Ltd. 2023 8.5% LIC Housing Finance Ltd. 2025 8.5% LIC Housing Finance Ltd. 2025 8.5% LIC Housing Finance Ltd. 2025	2019 1.94 1.67 1.65 2021 1.64 2026 1.64 1.63 1.30 1.25 1.17 0.93 0.86 0.85 0.84 0.84 0.84 0.83 0.83 0.83 0.83 0.83 0.83 0.83 0.83	8.13% Power Grid Corpn. Of India Ltd. 2022 9.2% Cholamandalam Investment And Finance Co. Ltd. 2019 8.72% Kotak Mahindra Bank Ltd. 2022 9.13% Cholamandalam Investment And Finance Co. Ltd. 2019 8.5% NHPC Ltd. 2030 9.25% Power Grid Corpn. Of India Ltd. 2027 9.4% Rural Electrification Corpn. Ltd. 2021 10.5% AU Financiers (India) Limited 2019 8.2% Power Finance Corpn. Ltd. 2025 8.74% Mahindra Rural Housing Finance Ltd 2019 8.8% ICICI Home Finance Co. Ltd. 2017 8.14% Nuclear Power Corpn. Of India Ltd. 2027 9.36% Power Finance Corpn. Ltd. 2021 9.25% Reliance Jio Infocomm Limited 2024 8.84% Power Finance Corpn. Ltd. 2023 8.85% Axis Bank Ltd. 2024 9.44% LIC Housing Finance Ltd. 2019 8.37% NABARD 2020 8.4% Larsen & Toubro Ltd. 2020 8.51% India Infradebt Ltd. 2021 9% Indiabulls Housing Finance Ltd. 2019 8.49% L&T Infra Debt Fund Limited 2025 9.23% LIC Housing Finance Ltd. 2018 10.7% Indian Railway Finance Corpn. Ltd. 2018 10.7% Indian Railway Finance Corpn. Ltd. 2023 9.48% Rural Electrification Corpn. Ltd. 2023 9.48% Rural Electrification Corpn. Ltd. 2023 9.04% Rural Electrification Corpn. Ltd. 2023	3.83 2.92 2.87 2.47 2.06 2.00 1.93 1.91 1.89 1.87 1.45 1.00 0.99 0.98 0.97 0.97 0.97 0.97 0.96 0.94 0.92 0.69 0.68 0.55 0.50 0.49 0.49 0.48 0.47 0.46 11.60 2.00 1.97 1.50

9.75% Tata Motors Ltd. 2020

2.18

0.59

Figures in percentage(%)

8.19% Indian Railway Finance Corpn. Ltd. 2019

8.4% Power Grid Corpn. Of India Ltd. 2030

8.71% Can Fin Homes Ltd. 2018

8.95% HDFC Bank Ltd. 2022

0.25

0.25

0.25

0.20

8.32% Government Of India 2032

6.97% Government Of India 2026

8.79% Government Of India 2021

7.95% Government Of India 2032

2.89

1.75

1.68

Federal Bank Ltd.

NBCC India Limited

Bajaj Auto Ltd.

Zee Entertainment Enterprises Ltd.

Ujjivan Financial Services Ltd

0.35

0.34

0.32

0.32

0.31



Birla Protector Fund					
Government Securities	35.37	Equity	9.64	8.3% Government Of India 2040	1.21
7.88% Government Of India 2030	8.76	Infosys Ltd.	0.41	8.08% Government Of India 2022	0.91
7.59% Government Of India 2029	4.92	ICICI Bank Ltd.	0.40	7.8% Government Of India 2021	0.10
7.59% Government Of India 2026	3.76	Indusind Bank Ltd.	0.39 0.37	0 10 11	
8.33% Government Of India 2026	2.98	Reliance Industries Ltd. Hindustan Petroleum Corpn. Ltd.	0.37		45.11
9.23% Government Of India 2043	2.72	Maruti Suzuki India Ltd.	0.34	8.76% HDB Financial Services Ltd 2017	3.49
8.28% Government Of India 2027	1.92	Housing Development Finance Corpn. Ltd.	0.29	9.25% Power Grid Corpn. Of India Ltd. 2027	3.05
8.24% Government Of India 2027	1.88	Larsen & Toubro Ltd.	0.28	8.65% Rural Electrification Corpn. Ltd. 2019	2.93
7.5% Government Of India 2034	1.65	Kotak Mahindra Bank Ltd.	0.28	9.81% Power Finance Corpn. Ltd. 2018	2.89
7.95% Government Of India 2032	1.62	HDFC Bank Ltd. Bharat Forge Ltd.	0.27 0.25	8.5% Indian Railway Finance Corpn. Ltd. 2020	1.92
8.6% Government Of India 2028	1.31	Sun Pharmaceutical Inds. Ltd.	0.24	8.85% Axis Bank Ltd. 2024	1.81
8.3% Government Of India 2042	1.31	Tata Motors Ltd.	0.23	8.5% NHPC Ltd. 2022	1.81
8.83% Government Of India 2041	1.09	Cipla Ltd.	0.22	8.12% Export Import Bank Of India 2031	1.78
8.32% Government Of India 2032	0.91	Tata Chemicals Ltd.	0.22	8.65% India Infradebt Ltd 2020	1.77
8.13% Government Of India 2022	0.41	GAIL (India) Ltd. ITC Ltd.	0.22 0.22	8.042% Bajaj Finance Ltd. 2021	1.75
7.8% Government Of India 2020	0.10	L&T Finance Holdings Ltd	0.22	8.4% Larsen & Toubro Ltd. 2020	1.43
		Ujjivan Financial Services Ltd	0.20	8.45% Housing Development Finance Corpn. Ltd. 202	26 1.43
Corporate Debt	51.54	Axis Bank Ltd.	0.19	8.19% Indian Railway Finance Corpn. Ltd. 2019	1.42
2% Tata Steel Ltd. 2022	3.14 2.63	Zee Entertainment Enterprises Ltd.	0.17	8.9% Steel Authority Of India Ltd. 2019	1.39
9.57% Indian Railway Finance Corpn. Ltd. 2021 10.85% Rural Electrification Corpn. Ltd. 2018	2.83	Mahanagar Gas Ltd Federal Bank Ltd.	0.17 0.17	9.057% L&T Infrastructure Finance Ltd. 2017	1.04
8.9% Steel Authority Of India Ltd. 2019	1.94	NBCC India Limited	0.17	8.8% ICICI Home Finance Co. Ltd. 2017	1.04
8.51% India Infradebt Ltd 2021	1.73	Bajaj Auto Ltd.	0.16	8.5% Repco Home Finance Ltd 2019	1.04
8.7% Sundaram Finance Ltd. 2017	1.54	Petronet LNG Ltd.	0.15	9.39% Power Finance Corpn. Ltd. 2029	0.97
9.25% Power Grid Corpn. Of India Ltd. 2027	1.33	State Bank Of India	0.15	8.7% Power Finance Corpn. Ltd. 2020	0.94
9.61% Power Finance Corpn. Ltd. 2021	1.30	Tata Communications Ltd.	0.15	9.35% Rural Electrification Corpn. Ltd. 2022	0.93
9.25% Power Grid Corpn. Of India Ltd. 2021	1.30	Glenmark Pharmaceuticals Ltd.	0.15 0.14	9.35% Power Grid Corpn. Of India Ltd. 2018	0.90
9.4% Rural Electrification Corpn. Ltd. 2021	1.30	Gujarat Mineral Develpmenmt Corportaion Bosch Ltd.	0.14	· · · · · · · · · · · · · · · · · · ·	
8.88% Export Import Bank Of India 2022	1.28	S.P. Apparels Limited	0.13	8.84% Axis Finance Limited 2018	0.88
9.32% Power Finance Corpn. Ltd. 2019	1.27	Finolex Cables	0.13	10.85% Rural Electrification Corpn. Ltd. 2018	0.84
9.55% Hindalco Industries Ltd. 2022	1.27	Sun Tv Network Ltd.	0.13	9.95% Tata Motors Ltd. 2020	0.73
8.85% Axis Bank Ltd. 2024	1.27	India Cements Ltd.	0.12	8.72% Kotak Mahindra Bank Ltd. 2022	0.72
8.96% Power Finance Corpn. Ltd. 2019 8.5% NHPC Ltd. 2021	1.26 1.26	DCB Bank Limited Asian Paints Ltd.	0.11 0.11	8.48% LIC Housing Finance Ltd. 2026	0.72
8.85% Bajaj Finance Ltd. 2021	1.25	Bajaj Finance Ltd.	0.11	8.3% Rural Electrification Corpn. Ltd. 2025	0.71
8.45% Housing Development Finance Corpn. Ltd. 20		Chennai Petroleum Corporation Limited	0.11	8.64% Power Grid Corpn. Of India Ltd. 2018	0.71
8.76% HDB Financial Services Ltd 2017	1.22	MRF Ltd.	0.10	8.74% Mahindra Rural Housing Finance Ltd 2019	0.70
8.042% Bajaj Finance Ltd. 2021	1.22	Divis Laboratories Ltd.	0.10	9.39% Power Finance Corpn. Ltd. 2024	0.56
7.6% Axis Bank Ltd. 2023	1.07	Cholamandalam Investment And Finance Co. Ltd. Aurobindo Pharma Ltd.	0.09 0.08	9.7% Power Finance Corpn. Ltd. 2018	0.54
9.55% Hindalco Industries Ltd. 2022	1.04	Mahindra And Mahindra Financial Services Ltd.	0.08	9.61% Power Finance Corpn. Ltd. 2021	0.37
9.35% Rural Electrification Corpn. Ltd. 2022	1.01	Bharat Financial Inclusion Ltd	0.08	8.85% Power Grid Corpn. Of India Ltd. 2022	0.37
9.34% Rural Electrification Corpn. Ltd. 2024	1.00	Motherson Sumi Systems Ltd.	0.08	9.75% Tata Motors Ltd. 2020	0.37
9.057% L&T Infrastructure Finance Ltd. 2017	0.97	Indian Oil Corpn. Ltd.	0.07	8.12% ONGC Mangalore Petrochemicals Ltd 2019	0.35
9.95% Food Corporation Of India 2022	0.94	Persistent Systems Ltd.	0.07	8.49% L&T Infra Debt Fund Limited 2025	0.34
9.95% Tata Motors Ltd. 2020 8.05% NTPC Ltd. 2026	0.77 0.74	Grasim Industries Ltd. Oriental Bank Of Commerce	0.07 0.07	7.6% Housing Development Finance Corpn. Ltd. 2017	7 0.21
9.5% Housing Development Finance Corpn. Ltd. 20		Capital First Limited	0.07	11.95% HDFC Ltd. 2018	0.11
8.74% Mahindra Rural Housing Finance Ltd 2019	0.73	Tech Mahindra Ltd.	0.06	NABARD 2017	0.07
10.1% HDB Financial Services Ltd 2017	0.73	UPL Limited	0.06	9.74% Tata Sons Ltd. 2024	0.04
8.8% ICICI Home Finance Co. Ltd. 2017	0.73	Shoppers Stop Ltd.	0.06	8.6% Steel Authority Of India Ltd. 2019	0.04
8.5% Repco Home Finance Ltd 2019	0.73	RBL Bank Limited HCL Technologies Ltd.	0.06 0.05	Equity	19.51
10.85% Rural Electrification Corpn. Ltd. 2018	0.69	Hero Motocorp Limited	0.05	Infosys Ltd.	0.82
9.35% Power Grid Corpn. Of India Ltd. 2018	0.63	PTC India Financial Services	0.04	ICICI Bank Ltd.	0.79
8.84% Axis Finance Limited 2018	0.61	Sonata Software Ltd	0.03	Indusind Bank Ltd.	0.77
8.85% Power Grid Corpn. Of India Ltd. 2022 9.25% LIC Housing Finance Ltd. 2022	0.51	Amara Raja Batteries Limited	0.03	Reliance Industries Ltd.	0.74
9.25% LIC Housing Finance Ltd. 2022 8.72% Kotak Mahindra Bank Ltd. 2022	0.51 0.50	6% Zee Telefilms 2022	0.01	Hindustan Petroleum Corpn. Ltd. Maruti Suzuki India Ltd.	0.71 0.67
8.48% LIC Housing Finance Ltd. 2026	0.50	Ramkrishna Forgings Limited Indraprastha Gas Ltd.	0.003 0.001	Kotak Mahindra Bank Ltd.	0.66
9.65% Cholamandalam Investment And	0.00	MMI, Deposits, CBLO & Others	3.44	Housing Development Finance Corpn. Ltd.	0.61
Finance Co. Ltd. 2018	0.49	Birla Sun Life Mutual Fund	0.22	Larsen & Toubro Ltd.	0.57
9.57% LIC Housing Finance Ltd. 2017	0.49			HDFC Bank Ltd.	0.55
8.68% National Capital Region Planning Board 2020		Cash & Cash Equivalent	3.22	Bharat Forge Ltd. Sun Pharmaceutical Inds. Ltd.	0.50 0.48
8.8% Power Grid Corpn. Of India Ltd. 2019	0.44	Diale Delite Cond		Tata Motors Ltd.	0.46
9.7% Power Finance Corpn. Ltd. 2018	0.43	Birla Builder Fund		Cipla Ltd.	0.45
8.65% Rural Electrification Corpn. Ltd. 2020	0.40	Government Securities	32.28	Tata Chemicals Ltd.	0.44
8.7% Power Finance Corpn. Ltd. 2020	0.38	8.28% Government Of India 2027	5.97	GAIL (India) Ltd.	0.44
11% Power Finance Corpn. Ltd. 2018	0.28	7.59% Government Of India 2026	5.39	ITC Ltd.	0.43
9.75% Tata Motors Ltd. 2020 8.37% NABARD 2020	0.26 0.25	8.17% Government Of India 2044	3.69	L&T Finance Holdings Ltd Mahanagar Gas Ltd	0.41 0.40
8.3% Rural Electrification Corpn. Ltd. 2025	0.25	7.88% Government Of India 2030	3.59	Cholamandalam Investment And Finance Co. Ltd.	0.38
8.33% Indian Railway Finance Corpn. Ltd. 2019	0.25	7.61% Government Of India 2030	3.56	Axis Bank Ltd.	0.36
.,			0.00	Federal Bank I td	0.35

Birla Sun Life
Insurance

State Bank Of India	0.30	NIIT Ltd.	0.42	8.2% Government Of India 2024	0.01
Glenmark Pharmaceuticals Ltd.	0.30	ITD Cementation India Limited	0.41	7.8% Government Of India 2020	0.01
Finolex Cables	0.29	Indusind Bank Ltd.	0.40	10.7% Government Of India 2020	.000001
Gujarat Mineral Develpmenmt Corportaion	0.28	Shoppers Stop Ltd. Tata Communications Ltd.	0.39 0.37	Corporate Debt	34.31
Cairn India Ltd.	0.28	Bajaj Auto Ltd.	0.36	2% Tata Steel Ltd. 2022	0.97
Bosch Ltd.	0.27	Aurobindo Pharma Ltd.	0.35	10.75% Reliance Industries Ltd. 2018	0.84
S.P. Apparels Limited	0.27	Indian Oil Corpn. Ltd.	0.31	9.05% State Bank Of India 2020	0.71
Sun Tv Network Ltd.	0.25	India Cements Ltd.	0.30	7.23% Power Finance Corpn. Ltd. 2027	0.56
India Cements Ltd.	0.24	Britannia Industries Ltd.	0.29	9.1% State Bank Of Mysore 2019	0.45
Petronet LNG Ltd.	0.24	Muthoot Finance Ltd.	0.27	9.48% Rural Electrification Corpn. Ltd. 2021	0.44
ITD Cementation India Limited	0.23	Mahanagar Gas Ltd	0.26	8.55% Indian Railway Finance Corpn. Ltd. 2019	0.44
BSE Limited	0.23	Apollo Tyres Ltd.	0.25	7.5% Apollo Tyres Ltd. 2023	0.44
DCB Bank Limited	0.22	GAIL (India) Ltd. Glenmark Pharmaceuticals Ltd.	0.25 0.25	10.85% Punjab National Bank 2023	0.42
Asian Paints Ltd.	0.22	Cipla Ltd.	0.25		0.41
Bajaj Finance Ltd.	0.21	Tata Chemicals Ltd.	0.25	9.02% Rural Electrification Corpn. Ltd. 2022 9.15% Larsen & Toubro Ltd. 2020	0.38
Chennai Petroleum Corporation Limited	0.21	Jain Irrigation Systems Ltd.	0.24		
Divis Laboratories Ltd.	0.20	Nestle India Ltd.	0.24	8.95% Larsen & Toubro Ltd. 2020	0.38
MRF Ltd.	0.20	NBCC India Limited	0.24	9.02% Tata Motors Ltd. 2021	0.38
Aurobindo Pharma Ltd.	0.17	Pidilite Industries Ltd.	0.23	8.27% Rural Electrification Corpn. Ltd. 2025	0.37
Mahindra And Mahindra Financial Services Ltd.	0.17	Bosch Ltd.	0.22	8.525% LIC Housing Finance Ltd. 2020	0.37
Bharat Financial Inclusion Ltd	0.15	Teamlease Services Ltd	0.20	8.03% Power Finance Corpn. Ltd. 2026	0.37
Motherson Sumi Systems Ltd.	0.15	Bharat Forge Ltd.	0.19	8.15% Tata Steel Ltd. 2026	0.35
	0.13	Bharat Financial Inclusion Ltd	0.19	9.35% Rural Electrification Corpn. Ltd. 2022	0.34
Indian Oil Corpn. Ltd.		Sonata Software Ltd	0.16	9.75% Tata Motors Ltd. 2020	0.31
Oriental Bank Of Commerce	0.14	Hindustan Petroleum Corpn. Ltd. Tech Mahindra Ltd.	0.16 0.14	8.57% Rural Electrification Corpn. Ltd. 2024	0.30
Tech Mahindra Ltd.	0.12	Mphasis Ltd.	0.14	8.7% Power Finance Corpn. Ltd. 2020	0.30
Grasim Industries Ltd.	0.12	Sunteck Realty Limited	0.13	8.37% NABARD 2020	0.30
Shoppers Stop Ltd.	0.12	Motherson Sumi Systems Ltd.	0.13	9.9% Housing Development Finance Corpn. Ltd. 201	8 0.30
Sonata Software Ltd	0.12	HCL Technologies Ltd.	0.12	8.36% Power Finance Corpn. Ltd. 2020	0.30
RBL Bank Limited	0.11	6% Zee Telefilms 2022	0.03	10.7% Indian Railway Finance Corpn. Ltd. 2023	0.30
Hero Motocorp Limited	0.10			8.39% Housing Development Finance Corpn. Ltd. 20	19 0.29
PTC India Financial Services	0.08	MMI, Deposits, CBLO & Others	7.05	8.63% L&T Infra Debt Fund Limited 2026	0.29
Amara Raja Batteries Limited	0.05			11.95% Housing Development Finance Corpn. Ltd. 20	018 0.29
6% Zee Telefilms 2022	0.04	State Bank Of Hyderabad 2017	3.20	7.6% Tata Sons Ltd. 2021	0.29
Ramkrishna Forgings Limited	0.01	Birla Sun Life Mutual Fund	1.89 1.96	7.6% Axis Bank Ltd. 2023	0.28
		Cash & Cash Equivalent	1.96	9.55% Hindalco Industries Ltd. 2022	0.27
				9% Export Import Bank Of India 2019	0.27
MMI, Deposits, CBLO & Others	3.10			9.15% Larsen & Toubro Ltd. 2019	0.27
Birla Sun Life Mutual Fund	0.15	Birla Enhancer Fund		8.5% Indian Railway Finance Corpn. Ltd. 2020	0.26
	2.95		05.45	9.15% State Bank Of Patiala 2020	0.24
Cash & Cash Equivalent	2.95	Government Securities	25.15	9.25% LIC Housing Finance Ltd. 2023	0.24
		9.23% Government Of India 2043	3.31		
Pide Balance Found		8.6% Government Of India 2028	2.94	9.3% Housing Development Finance Corpn. Ltd. 202	0.23
Birla Balancer Fund		9.2% Government Of India 2030	2.26	8.78% Power Finance Corpn. Ltd. 2020 8.48% Power Finance Corpn. Ltd. 2024	0.23
		8.83% Government Of India 2023	1.87		
Government Securities	54.35	8.83% Government Of India 2023 8.17% Government Of India 2044	1.87 1.49	8.97% Tata Sons Ltd. 2020	0.22
				8.97% Tata Sons Ltd. 2020 8.65% India Infradebt Ltd 2020	0.22 0.22
8.17% Government Of India 2044	8.35	8.17% Government Of India 2044	1.49	8.97% Tata Sons Ltd. 2020 8.65% India Infradebt Ltd 2020 8.44% Can Fin Homes Ltd. 2018	0.22 0.22 0.22
8.17% Government Of India 2044 8.33% Government Of India 2026	8.35 6.87	8.17% Government Of India 2044 7.88% Government Of India 2030	1.49 1.28	8.97% Tata Sons Ltd. 20208.65% India Infradebt Ltd. 20208.44% Can Fin Homes Ltd. 20188.65% Power Finance Corpn. Ltd. 2024	0.22 0.22 0.22 0.22
8.17% Government Of India 2044 8.33% Government Of India 2026 8.97% Government Of India 2030	8.35 6.87 6.27	8.17% Government Of India 20447.88% Government Of India 20307.95% Government Of India 2032	1.49 1.28 1.24	 8.97% Tata Sons Ltd. 2020 8.65% India Infradebt Ltd. 2020 8.44% Can Fin Homes Ltd. 2018 8.65% Power Finance Corpn. Ltd. 2024 7.6% ICICI Bank Ltd. 2023 	0.22 0.22 0.22 0.22 0.21
8.17% Government Of India 2044 8.33% Government Of India 2026 8.97% Government Of India 2030 8.2% Government Of India 2022	8.35 6.87	8.17% Government Of India 20447.88% Government Of India 20307.95% Government Of India 20328.26% Government Of India 2027	1.49 1.28 1.24 0.99	 8.97% Tata Sons Ltd. 2020 8.65% India Infradebt Ltd. 2020 8.44% Can Fin Homes Ltd. 2018 8.65% Power Finance Corpn. Ltd. 2024 7.6% ICICI Bank Ltd. 2023 8.8% Power Grid Corpn. Of India Ltd. 2019 	0.22 0.22 0.22 0.22 0.21 0.21
8.17% Government Of India 2044 8.33% Government Of India 2026 8.97% Government Of India 2030	8.35 6.87 6.27 5.74	 8.17% Government Of India 2044 7.88% Government Of India 2030 7.95% Government Of India 2032 8.26% Government Of India 2027 8.13% Government Of India 2045 	1.49 1.28 1.24 0.99 0.95	8.97% Tata Sons Ltd. 2020 8.65% India Infradebt Ltd 2020 8.44% Can Fin Homes Ltd. 2018 8.65% Power Finance Corpn. Ltd. 2024 7.6% ICICI Bank Ltd. 2023 8.8% Power Grid Corpn. Of India Ltd. 2019 9.1% HDFC Bank Ltd. 2022	0.22 0.22 0.22 0.22 0.21 0.21 0.21
8.17% Government Of India 2044 8.33% Government Of India 2026 8.97% Government Of India 2030 8.2% Government Of India 2022 8.6% Government Of India 2028	8.35 6.87 6.27 5.74 5.22	 8.17% Government Of India 2044 7.88% Government Of India 2030 7.95% Government Of India 2032 8.26% Government Of India 2027 8.13% Government Of India 2045 8.28% Government Of India 2032 	1.49 1.28 1.24 0.99 0.95 0.74	 8.97% Tata Sons Ltd. 2020 8.65% India Infradebt Ltd 2020 8.44% Can Fin Homes Ltd. 2018 8.65% Power Finance Corpn. Ltd. 2024 7.6% ICICI Bank Ltd. 2023 8.8% Power Grid Corpn. Of India Ltd. 2019 9.1% HDFC Bank Ltd. 2022 8.58% Housing Development Finance Corpn. Ltd. 20 	0.22 0.22 0.22 0.22 0.21 0.21 0.21 18 0.20
8.17% Government Of India 2044 8.33% Government Of India 2026 8.97% Government Of India 2030 8.2% Government Of India 2022 8.6% Government Of India 2028 5.64% Government Of India 2019	8.35 6.87 6.27 5.74 5.22 3.00	8.17% Government Of India 2044 7.88% Government Of India 2030 7.95% Government Of India 2032 8.26% Government Of India 2027 8.13% Government Of India 2045 8.28% Government Of India 2032 8.24% Government Of India 2027	1.49 1.28 1.24 0.99 0.95 0.74 0.66	8.97% Tata Sons Ltd. 2020 8.65% India Infradebt Ltd 2020 8.44% Can Fin Homes Ltd. 2018 8.65% Power Finance Corpn. Ltd. 2024 7.6% ICICI Bank Ltd. 2023 8.8% Power Grid Corpn. Of India Ltd. 2019 9.1% HDFC Bank Ltd. 2022 8.58% Housing Development Finance Corpn. Ltd. 20 9.43% Indian Railway Finance Corpn. Ltd. 2018	0.22 0.22 0.22 0.21 0.21 0.21 0.21 18 0.20 0.19
8.17% Government Of India 2044 8.33% Government Of India 2026 8.97% Government Of India 2030 8.2% Government Of India 2022 8.6% Government Of India 2028 5.64% Government Of India 2019 7.95% Government Of India 2032 7.46% Government Of India 2017 8.32% Government Of India 2032	8.35 6.87 6.27 5.74 5.22 3.00 3.00	8.17% Government Of India 2044 7.88% Government Of India 2030 7.95% Government Of India 2032 8.26% Government Of India 2027 8.13% Government Of India 2045 8.28% Government Of India 2032 8.24% Government Of India 2027 7.06% Government Of India 2027	1.49 1.28 1.24 0.99 0.95 0.74 0.66 0.62	8.97% Tata Sons Ltd. 2020 8.65% India Infradebt Ltd 2020 8.44% Can Fin Homes Ltd. 2018 8.65% Power Finance Corpn. Ltd. 2024 7.6% ICICI Bank Ltd. 2023 8.8% Power Grid Corpn. Of India Ltd. 2019 9.1% HDFC Bank Ltd. 2022 8.58% Housing Development Finance Corpn. Ltd. 20 9.43% Indian Railway Finance Corpn. Ltd. 2018 8.9% Steel Authority Of India Ltd. 2019	0.22 0.22 0.22 0.21 0.21 0.21 18 0.20 0.19 0.19
8.17% Government Of India 2044 8.33% Government Of India 2026 8.97% Government Of India 2030 8.2% Government Of India 2022 8.6% Government Of India 2028 5.64% Government Of India 2019 7.95% Government Of India 2032 7.46% Government Of India 2017 8.32% Government Of India 2032 8.3% Government Of India 2042	8.35 6.87 6.27 5.74 5.22 3.00 3.00 2.42 2.06 1.73	8.17% Government Of India 2044 7.88% Government Of India 2030 7.95% Government Of India 2032 8.26% Government Of India 2027 8.13% Government Of India 2045 8.28% Government Of India 2032 8.24% Government Of India 2027 7.06% Government Of India 2046 8.28% Government Of India 2046	1.49 1.28 1.24 0.99 0.95 0.74 0.66 0.62	8.97% Tata Sons Ltd. 2020 8.65% India Infradebt Ltd 2020 8.44% Can Fin Homes Ltd. 2018 8.65% Power Finance Corpn. Ltd. 2024 7.6% ICICI Bank Ltd. 2023 8.8% Power Grid Corpn. Of India Ltd. 2019 9.1% HDFC Bank Ltd. 2022 8.58% Housing Development Finance Corpn. Ltd. 20 9.43% Indian Railway Finance Corpn. Ltd. 2018	0.22 0.22 0.22 0.21 0.21 0.21 0.21 118 0.20 0.19 0.19 0.18
8.17% Government Of India 2044 8.33% Government Of India 2026 8.97% Government Of India 2030 8.2% Government Of India 2022 8.6% Government Of India 2028 5.64% Government Of India 2019 7.95% Government Of India 2032 7.46% Government Of India 2017 8.32% Government Of India 2032 8.3% Government Of India 2042 8.79% Government Of India 2042	8.35 6.87 6.27 5.74 5.22 3.00 3.00 2.42 2.06 1.73 1.72	8.17% Government Of India 2044 7.88% Government Of India 2030 7.95% Government Of India 2032 8.26% Government Of India 2027 8.13% Government Of India 2045 8.28% Government Of India 2032 8.24% Government Of India 2027 7.06% Government Of India 2046 8.28% Government Of India 2047 8.3% Government Of India 2042	1.49 1.28 1.24 0.99 0.95 0.74 0.66 0.62 0.62	8.97% Tata Sons Ltd. 2020 8.65% India Infradebt Ltd 2020 8.44% Can Fin Homes Ltd. 2018 8.65% Power Finance Corpn. Ltd. 2024 7.6% ICICI Bank Ltd. 2023 8.8% Power Grid Corpn. Of India Ltd. 2019 9.1% HDFC Bank Ltd. 2022 8.58% Housing Development Finance Corpn. Ltd. 20 9.43% Indian Railway Finance Corpn. Ltd. 2018 8.9% Steel Authority Of India Ltd. 2019	0.22 0.22 0.22 0.21 0.21 0.21 0.21 18 0.20 0.19 0.19 0.18
8.17% Government Of India 2044 8.33% Government Of India 2026 8.97% Government Of India 2030 8.2% Government Of India 2022 8.6% Government Of India 2028 5.64% Government Of India 2019 7.95% Government Of India 2032 7.46% Government Of India 2017 8.32% Government Of India 2032 8.3% Government Of India 2032 8.79% Government Of India 2042 8.79% Government Of India 2021 8.15% Government Of India 2021	8.35 6.87 6.27 5.74 5.22 3.00 3.00 2.42 2.06 1.73 1.72	8.17% Government Of India 2044 7.88% Government Of India 2030 7.95% Government Of India 2032 8.26% Government Of India 2027 8.13% Government Of India 2045 8.28% Government Of India 2032 8.24% Government Of India 2027 7.06% Government Of India 2027 7.06% Government Of India 2027 8.28% Government Of India 2027 8.3% Government Of India 2042 8.15% Government Of India 2042	1.49 1.28 1.24 0.99 0.95 0.74 0.66 0.62 0.62 0.59	8.97% Tata Sons Ltd. 2020 8.65% India Infradebt Ltd 2020 8.44% Can Fin Homes Ltd. 2018 8.65% Power Finance Corpn. Ltd. 2024 7.6% ICICI Bank Ltd. 2023 8.8% Power Grid Corpn. Of India Ltd. 2019 9.1% HDFC Bank Ltd. 2022 8.58% Housing Development Finance Corpn. Ltd. 2019 9.43% Indian Railway Finance Corpn. Ltd. 2018 8.9% Steel Authority Of India Ltd. 2019 8.71% Can Fin Homes Ltd. 2018 9.1% State Bank Of India 2019 9.15% ICICI Bank Ltd. 2022	0.22 0.22 0.22 0.22 0.21 0.21 0.21 0.21
8.17% Government Of India 2044 8.33% Government Of India 2026 8.97% Government Of India 2030 8.2% Government Of India 2022 8.6% Government Of India 2028 5.64% Government Of India 2019 7.95% Government Of India 2019 7.95% Government Of India 2017 8.32% Government Of India 2032 8.3% Government Of India 2042 8.79% Government Of India 2021 8.15% Government Of India 2021 8.9% Government Of India 2022 6.9% Government Of India 2019	8.35 6.87 6.27 5.74 5.22 3.00 3.00 2.42 2.06 1.73 1.72 1.68 1.62	8.17% Government Of India 2044 7.88% Government Of India 2030 7.95% Government Of India 2032 8.26% Government Of India 2027 8.13% Government Of India 2045 8.28% Government Of India 2027 7.06% Government Of India 2027 7.06% Government Of India 2026 8.28% Government Of India 2027 8.3% Government Of India 2042 8.15% Government Of India 2022 8.2% Government Of India 2022	1.49 1.28 1.24 0.99 0.95 0.74 0.66 0.62 0.62 0.59 0.54	8.97% Tata Sons Ltd. 2020 8.65% India Infradebt Ltd 2020 8.44% Can Fin Homes Ltd. 2018 8.65% Power Finance Corpn. Ltd. 2024 7.6% ICICI Bank Ltd. 2023 8.8% Power Grid Corpn. Of India Ltd. 2019 9.1% HDFC Bank Ltd. 2022 8.58% Housing Development Finance Corpn. Ltd. 20 9.43% Indian Railway Finance Corpn. Ltd. 2018 8.9% Steel Authority Of India Ltd. 2019 8.71% Can Fin Homes Ltd. 2018 9.1% State Bank Of India 2019	0.22 0.22 0.22 0.21 0.21 0.21 0.21 18 0.20 0.19 0.19 0.18
8.17% Government Of India 2044 8.33% Government Of India 2026 8.97% Government Of India 2030 8.2% Government Of India 2022 8.6% Government Of India 2028 5.64% Government Of India 2019 7.95% Government Of India 2019 7.46% Government Of India 2032 7.46% Government Of India 2032 8.3% Government Of India 2042 8.79% Government Of India 2042 8.79% Government Of India 2021 8.15% Government Of India 2022 6.9% Government Of India 2019 7% Government Of India 2022	8.35 6.87 6.27 5.74 5.22 3.00 3.00 2.42 2.06 1.73 1.72 1.68 1.62 1.58	8.17% Government Of India 2044 7.88% Government Of India 2030 7.95% Government Of India 2032 8.26% Government Of India 2027 8.13% Government Of India 2045 8.28% Government Of India 2032 8.24% Government Of India 2027 7.06% Government Of India 2046 8.28% Government Of India 2027 8.3% Government Of India 2022 8.15% Government Of India 2022 8.2% Government Of India 2022 8.33% Government Of India 2025 8.33% Government Of India 2026	1.49 1.28 1.24 0.99 0.95 0.74 0.66 0.62 0.59 0.54 0.38	8.97% Tata Sons Ltd. 2020 8.65% India Infradebt Ltd 2020 8.44% Can Fin Homes Ltd. 2018 8.65% Power Finance Corpn. Ltd. 2024 7.6% ICICI Bank Ltd. 2023 8.8% Power Grid Corpn. Of India Ltd. 2019 9.1% HDFC Bank Ltd. 2022 8.58% Housing Development Finance Corpn. Ltd. 2019 9.43% Indian Railway Finance Corpn. Ltd. 2018 8.9% Steel Authority Of India Ltd. 2019 8.71% Can Fin Homes Ltd. 2018 9.1% State Bank Of India 2019 9.15% ICICI Bank Ltd. 2022	0.22 0.22 0.22 0.21 0.21 0.21 0.21 0.18 0.19 0.19 0.18 0.18
8.17% Government Of India 2044 8.33% Government Of India 2026 8.97% Government Of India 2030 8.2% Government Of India 2022 8.6% Government Of India 2028 5.64% Government Of India 2019 7.95% Government Of India 2032 7.46% Government Of India 2017 8.32% Government Of India 2032 8.3% Government Of India 2042 8.79% Government Of India 2021 8.15% Government Of India 2021 8.15% Government Of India 2022 6.9% Government Of India 2022 8.08% Government Of India 2022	8.35 6.87 6.27 5.74 5.22 3.00 3.00 2.42 2.06 1.73 1.72 1.68 1.62 1.58	8.17% Government Of India 2044 7.88% Government Of India 2030 7.95% Government Of India 2032 8.26% Government Of India 2027 8.13% Government Of India 2045 8.28% Government Of India 2032 8.24% Government Of India 2027 7.06% Government Of India 2027 7.06% Government Of India 2027 8.3% Government Of India 2042 8.15% Government Of India 2022 8.25% Government Of India 2022 8.33% Government Of India 2025 8.33% Government Of India 2026 7.59% Government Of India 2026	1.49 1.28 1.24 0.99 0.95 0.74 0.66 0.62 0.62 0.59 0.54 0.38 0.38	8.97% Tata Sons Ltd. 2020 8.65% India Infradebt Ltd 2020 8.44% Can Fin Homes Ltd. 2018 8.65% Power Finance Corpn. Ltd. 2024 7.6% ICICI Bank Ltd. 2023 8.8% Power Grid Corpn. Of India Ltd. 2019 9.1% HDFC Bank Ltd. 2022 8.58% Housing Development Finance Corpn. Ltd. 2019 9.43% Indian Railway Finance Corpn. Ltd. 2018 8.9% Steel Authority Of India Ltd. 2019 8.71% Can Fin Homes Ltd. 2018 9.1% State Bank Of India 2019 9.15% ICICI Bank Ltd. 2022 8.72% Kotak Mahindra Bank Ltd. 2022	0.22 0.22 0.22 0.21 0.21 0.21 18 0.20 0.19 0.19 0.18 0.18 0.18
8.17% Government Of India 2044 8.33% Government Of India 2026 8.97% Government Of India 2030 8.2% Government Of India 2022 8.6% Government Of India 2028 5.64% Government Of India 2019 7.95% Government Of India 2032 7.46% Government Of India 2017 8.32% Government Of India 2032 8.3% Government Of India 2042 8.79% Government Of India 2021 8.15% Government Of India 2021 8.15% Government Of India 2019 7% Government Of India 2019 7% Government Of India 2022 8.08% Government Of India 2022 8.88% Government Of India 2022	8.35 6.87 6.27 5.74 5.22 3.00 3.00 2.42 2.06 1.73 1.72 1.68 1.62 1.58 1.35 0.87	8.17% Government Of India 2044 7.88% Government Of India 2030 7.95% Government Of India 2032 8.26% Government Of India 2027 8.13% Government Of India 2045 8.28% Government Of India 2032 8.24% Government Of India 2027 7.06% Government Of India 2027 7.06% Government Of India 2027 8.3% Government Of India 2027 8.3% Government Of India 2042 8.15% Government Of India 2022 8.2% Government Of India 2025 8.33% Government Of India 2026 7.59% Government Of India 2026 8.22% State Government Of Punjab 2026	1.49 1.28 1.24 0.99 0.95 0.74 0.66 0.62 0.62 0.59 0.54 0.38 0.38	8.97% Tata Sons Ltd. 2020 8.65% India Infradebt Ltd 2020 8.44% Can Fin Homes Ltd. 2018 8.65% Power Finance Corpn. Ltd. 2024 7.6% ICICI Bank Ltd. 2023 8.8% Power Grid Corpn. Of India Ltd. 2019 9.1% HDFC Bank Ltd. 2022 8.58% Housing Development Finance Corpn. Ltd. 2019 9.43% Indian Railway Finance Corpn. Ltd. 2018 8.9% Steel Authority Of India Ltd. 2019 8.71% Can Fin Homes Ltd. 2018 9.1% State Bank Of India 2019 9.15% ICICI Bank Ltd. 2022 8.72% Kotak Mahindra Bank Ltd. 2022 8.93% Power Grid Corpn. Of India Ltd. 2025	0.22 0.22 0.22 0.21 0.21 0.21 18 0.20 0.19 0.19 0.18 0.18 0.18 0.18
8.17% Government Of India 2044 8.33% Government Of India 2026 8.97% Government Of India 2030 8.2% Government Of India 2022 8.6% Government Of India 2022 8.6% Government Of India 2019 7.95% Government Of India 2019 7.95% Government Of India 2032 7.46% Government Of India 2032 8.3% Government Of India 2042 8.79% Government Of India 2021 8.15% Government Of India 2021 8.15% Government Of India 2019 7% Government Of India 2019 7% Government Of India 2022 8.08% Government Of India 2022 8.83% Government Of India 2022 8.83% Government Of India 2023 8.28% Government Of India 2023	8.35 6.87 6.27 5.74 5.22 3.00 3.00 2.42 2.06 1.73 1.72 1.68 1.62 1.58 1.35 0.87 0.86	8.17% Government Of India 2044 7.88% Government Of India 2030 7.95% Government Of India 2032 8.26% Government Of India 2027 8.13% Government Of India 2045 8.28% Government Of India 2032 8.24% Government Of India 2027 7.06% Government Of India 2027 7.06% Government Of India 2027 8.3% Government Of India 2022 8.15% Government Of India 2022 8.2% Government Of India 2022 8.2% Government Of India 2026 7.59% Government Of India 2026 8.22% State Government Of India 2026 8.08% Government Of India 2022 6.97% Government Of India 2022 6.97% Government Of India 2026 8.2% Government Of India 2026 8.2% Government Of India 2026	1.49 1.28 1.24 0.99 0.95 0.74 0.66 0.62 0.62 0.59 0.54 0.38 0.38 0.38 0.37 0.37	8.97% Tata Sons Ltd. 2020 8.65% India Infradebt Ltd 2020 8.44% Can Fin Homes Ltd. 2018 8.65% Power Finance Corpn. Ltd. 2024 7.6% ICICI Bank Ltd. 2023 8.8% Power Grid Corpn. Of India Ltd. 2019 9.1% HDFC Bank Ltd. 2022 8.58% Housing Development Finance Corpn. Ltd. 2019 9.43% Indian Railway Finance Corpn. Ltd. 2018 8.9% Steel Authority Of India Ltd. 2019 8.71% Can Fin Homes Ltd. 2018 9.1% State Bank Of India 2019 9.15% ICICI Bank Ltd. 2022 8.72% Kotak Mahindra Bank Ltd. 2022 8.93% Power Grid Corpn. Of India Ltd. 2025 9.7% Tata Sons Ltd. 2022 9.18% Tata Sons Ltd. 2020 9.9% NABARD 2017	0.22 0.22 0.22 0.21 0.21 0.21 0.18 0.19 0.19 0.18 0.18 0.18 0.18 0.18
8.17% Government Of India 2044 8.33% Government Of India 2026 8.97% Government Of India 2030 8.2% Government Of India 2022 8.6% Government Of India 2022 8.6% Government Of India 2019 7.95% Government Of India 2019 7.95% Government Of India 2032 7.46% Government Of India 2032 8.3% Government Of India 2032 8.3% Government Of India 2042 8.79% Government Of India 2021 8.15% Government Of India 2022 6.9% Government Of India 2019 7% Government Of India 2019 7% Government Of India 2022 8.88% Government Of India 2022 8.88% Government Of India 2023 8.28% Government Of India 2032 Corporate Debt	8.35 6.87 6.27 5.74 5.22 3.00 3.00 2.42 2.06 1.73 1.72 1.68 1.62 1.58 1.35 0.87 0.86	8.17% Government Of India 2044 7.88% Government Of India 2030 7.95% Government Of India 2032 8.26% Government Of India 2027 8.13% Government Of India 2045 8.28% Government Of India 2032 8.24% Government Of India 2027 7.06% Government Of India 2027 7.06% Government Of India 2027 8.3% Government Of India 2022 8.2% Government Of India 2022 8.2% Government Of India 2022 8.2% Government Of India 2025 8.33% Government Of India 2026 7.59% Government Of India 2026 8.22% State Government Of Punjab 2026 8.22% State Government Of India 2022 6.97% Government Of India 2022	1.49 1.28 1.24 0.99 0.95 0.74 0.66 0.62 0.59 0.54 0.38 0.38 0.38 0.37 0.37	8.97% Tata Sons Ltd. 2020 8.65% India Infradebt Ltd 2020 8.44% Can Fin Homes Ltd. 2018 8.65% Power Finance Corpn. Ltd. 2024 7.6% ICICI Bank Ltd. 2023 8.8% Power Grid Corpn. Of India Ltd. 2019 9.1% HDFC Bank Ltd. 2022 8.58% Housing Development Finance Corpn. Ltd. 2018 9.43% Indian Railway Finance Corpn. Ltd. 2018 8.9% Steel Authority Of India Ltd. 2019 8.71% Can Fin Homes Ltd. 2018 9.1% State Bank Of India 2019 9.15% ICICI Bank Ltd. 2022 8.72% Kotak Mahindra Bank Ltd. 2022 8.93% Power Grid Corpn. Of India Ltd. 2025 9.7% Tata Sons Ltd. 2022 9.18% Tata Sons Ltd. 2020 9.9% NABARD 2017 8.7% Power Finance Corpn. Ltd. 2020	0.22 0.22 0.22 0.22 0.21 0.21 0.21 18 0.20 0.19 0.18 0.18 0.18 0.18 0.18 0.18
8.17% Government Of India 2044 8.33% Government Of India 2026 8.97% Government Of India 2030 8.2% Government Of India 2022 8.6% Government Of India 2022 8.6% Government Of India 2019 7.95% Government Of India 2019 7.95% Government Of India 2017 8.32% Government Of India 2032 8.3% Government Of India 2032 8.3% Government Of India 2021 8.15% Government Of India 2021 8.15% Government Of India 2022 8.9% Government Of India 2019 7% Government Of India 2022 8.08% Government Of India 2022 8.88% Government Of India 2022 8.88% Government Of India 2023 8.28% Government Of India 2032 Corporate Debt 9% Export Import Bank Of India 2019	8.35 6.87 6.27 5.74 5.22 3.00 3.00 2.42 2.06 1.73 1.72 1.68 1.62 1.58 1.35 0.87 0.86 15.31	8.17% Government Of India 2044 7.88% Government Of India 2030 7.95% Government Of India 2032 8.26% Government Of India 2027 8.13% Government Of India 2045 8.28% Government Of India 2032 8.24% Government Of India 2027 7.06% Government Of India 2027 7.06% Government Of India 2027 8.3% Government Of India 2022 8.15% Government Of India 2022 8.2% Government Of India 2022 8.2% Government Of India 2026 7.59% Government Of India 2026 8.22% State Government Of India 2026 8.08% Government Of India 2022 6.97% Government Of India 2022 6.97% Government Of India 2026 8.2% Government Of India 2026 8.2% Government Of India 2026	1.49 1.28 1.24 0.99 0.95 0.74 0.66 0.62 0.62 0.59 0.54 0.38 0.38 0.38 0.37 0.37 0.34 0.31 0.26 0.25	8.97% Tata Sons Ltd. 2020 8.65% India Infradebt Ltd 2020 8.44% Can Fin Homes Ltd. 2018 8.65% Power Finance Corpn. Ltd. 2024 7.6% ICICI Bank Ltd. 2023 8.8% Power Grid Corpn. Of India Ltd. 2019 9.1% HDFC Bank Ltd. 2022 8.58% Housing Development Finance Corpn. Ltd. 2019 9.43% Indian Railway Finance Corpn. Ltd. 2018 8.9% Steel Authority Of India Ltd. 2019 8.71% Can Fin Homes Ltd. 2018 9.1% State Bank Of India 2019 9.15% ICICI Bank Ltd. 2022 8.72% Kotak Mahindra Bank Ltd. 2022 8.93% Power Grid Corpn. Of India Ltd. 2025 9.7% Tata Sons Ltd. 2022 9.18% Tata Sons Ltd. 2020 9.9% NABARD 2017	0.22 0.22 0.22 0.21 0.21 0.21 0.18 0.19 0.19 0.18 0.18 0.18 0.18 0.18
8.17% Government Of India 2044 8.33% Government Of India 2026 8.97% Government Of India 2030 8.2% Government Of India 2022 8.6% Government Of India 2022 8.6% Government Of India 2019 7.95% Government Of India 2032 7.46% Government Of India 2017 8.32% Government Of India 2032 8.3% Government Of India 2042 8.79% Government Of India 2042 8.79% Government Of India 2021 8.15% Government Of India 2021 8.9% Government Of India 2022 8.9% Government Of India 2022 8.88% Government Of India 2032 Corporate Debt 9% Export Import Bank Of India 2019 9.39% Power Finance Corpn. Ltd. 2019	8.35 6.87 6.27 5.74 5.22 3.00 3.00 2.42 2.06 1.73 1.72 1.68 1.62 1.58 1.35 0.87 0.86 15.31 4.33 3.36	8.17% Government Of India 2044 7.88% Government Of India 2030 7.95% Government Of India 2032 8.26% Government Of India 2027 8.13% Government Of India 2045 8.28% Government Of India 2032 8.24% Government Of India 2027 7.06% Government Of India 2027 7.06% Government Of India 2027 8.3% Government Of India 2022 8.15% Government Of India 2022 8.2% Government Of India 2022 8.2% Government Of India 2026 7.59% Government Of India 2026 8.22% State Government Of Punjab 2026 8.08% Government Of India 2022 6.97% Government Of India 2022 6.97% Government Of India 2022 6.97% Government Of India 2022 6.2% Government Of India 2022 6.2% Government Of India 2022 6.4% Government Of India 2022 6.6% Government Of India 2022	1.49 1.28 1.24 0.99 0.95 0.74 0.66 0.62 0.59 0.54 0.38 0.38 0.38 0.37 0.37 0.34 0.31 0.26	8.97% Tata Sons Ltd. 2020 8.65% India Infradebt Ltd 2020 8.44% Can Fin Homes Ltd. 2018 8.65% Power Finance Corpn. Ltd. 2024 7.6% ICICI Bank Ltd. 2023 8.8% Power Grid Corpn. Of India Ltd. 2019 9.1% HDFC Bank Ltd. 2022 8.58% Housing Development Finance Corpn. Ltd. 2018 9.43% Indian Railway Finance Corpn. Ltd. 2018 8.9% Steel Authority Of India Ltd. 2019 8.71% Can Fin Homes Ltd. 2018 9.1% State Bank Of India 2019 9.15% ICICI Bank Ltd. 2022 8.72% Kotak Mahindra Bank Ltd. 2022 8.93% Power Grid Corpn. Of India Ltd. 2025 9.7% Tata Sons Ltd. 2022 9.18% Tata Sons Ltd. 2020 9.9% NABARD 2017 8.7% Power Finance Corpn. Ltd. 2020	0.22 0.22 0.22 0.21 0.21 0.21 18 0.20 0.19 0.18 0.18 0.18 0.18 0.18 0.17 0.17
8.17% Government Of India 2044 8.33% Government Of India 2026 8.97% Government Of India 2030 8.2% Government Of India 2022 8.6% Government Of India 2022 8.6% Government Of India 2019 7.95% Government Of India 2032 7.46% Government Of India 2032 7.46% Government Of India 2032 8.3% Government Of India 2042 8.79% Government Of India 2021 8.15% Government Of India 2021 8.15% Government Of India 2022 6.9% Government Of India 2022 8.08% Government Of India 2022 8.08% Government Of India 2022 8.28% Government Of India 2022 8.28% Government Of India 2023 8.28% Government Of India 2032 Corporate Debt 9% Export Import Bank Of India 2019 9.39% Power Finance Corpn. Ltd. 2019 9.47% Power Grid Corpn. Of India Ltd. 2022	8.35 6.87 6.27 5.74 5.22 3.00 3.00 2.42 2.06 1.73 1.72 1.68 1.62 1.58 1.35 0.87 0.86 15.31 4.33 3.36 2.60	8.17% Government Of India 2044 7.88% Government Of India 2030 7.95% Government Of India 2032 8.26% Government Of India 2027 8.13% Government Of India 2045 8.28% Government Of India 2032 8.24% Government Of India 2027 7.06% Government Of India 2027 7.06% Government Of India 2027 8.3% Government Of India 2022 8.2% Government Of India 2022 8.2% Government Of India 2022 8.2% Government Of India 2022 8.3% Government Of India 2026 7.59% Government Of India 2026 8.22% State Government Of India 2022 6.97% Government Of India 2022 6.97% Government Of India 2022 6.97% Government Of India 2022 5.64% Government Of India 2032 8.4% Government Of India 2032 8.4% Government Of India 2024 8.79% Government Of India 2021	1.49 1.28 1.24 0.99 0.95 0.74 0.66 0.62 0.62 0.59 0.54 0.38 0.38 0.38 0.37 0.37 0.34 0.31 0.26 0.25	8.97% Tata Sons Ltd. 2020 8.65% India Infradebt Ltd 2020 8.44% Can Fin Homes Ltd. 2018 8.65% Power Finance Corpn. Ltd. 2024 7.6% ICICI Bank Ltd. 2023 8.8% Power Grid Corpn. Of India Ltd. 2019 9.1% HDFC Bank Ltd. 2022 8.58% Housing Development Finance Corpn. Ltd. 2018 9.43% Indian Railway Finance Corpn. Ltd. 2018 8.9% Steel Authority Of India Ltd. 2019 8.71% Can Fin Homes Ltd. 2018 9.1% State Bank Of India 2019 9.15% ICICI Bank Ltd. 2022 8.72% Kotak Mahindra Bank Ltd. 2022 8.93% Power Grid Corpn. Of India Ltd. 2025 9.7% Tata Sons Ltd. 2020 9.99% NABARD 2017 8.7% Power Finance Corpn. Ltd. 2020 9.99% Tata Sons Ltd. 2024	0.22 0.22 0.22 0.21 0.21 0.21 18 0.20 0.19 0.18 0.18 0.18 0.18 0.18 0.18 0.17 0.17
8.17% Government Of India 2044 8.33% Government Of India 2026 8.97% Government Of India 2030 8.2% Government Of India 2022 8.6% Government Of India 2022 8.6% Government Of India 2019 7.95% Government Of India 2019 7.95% Government Of India 2017 8.32% Government Of India 2032 8.3% Government Of India 2032 8.3% Government Of India 2021 8.15% Government Of India 2021 8.15% Government Of India 2021 8.15% Government Of India 2022 6.9% Government Of India 2022 8.08% Government Of India 2022 8.08% Government Of India 2022 8.83% Government Of India 2022 8.83% Government Of India 2023 8.28% Government Of India 2023 8.28% Government Of India 2032 Corporate Debt 9% Export Import Bank Of India 2019 9.39% Power Finance Corpn. Ltd. 2019 9.47% Power Grid Corpn. Of India Ltd. 2022 9.35% Power Grid Corpn. Of India Ltd. 2021	8.35 6.87 6.27 5.74 5.22 3.00 3.00 2.42 2.06 1.73 1.72 1.68 1.62 1.58 1.35 0.87 0.86 15.31 4.33 3.36 2.60	8.17% Government Of India 2044 7.88% Government Of India 2030 7.95% Government Of India 2032 8.26% Government Of India 2027 8.13% Government Of India 2045 8.28% Government Of India 2032 8.24% Government Of India 2027 7.06% Government Of India 2027 7.06% Government Of India 2027 8.3% Government Of India 2022 8.15% Government Of India 2022 8.2% Government Of India 2022 8.2% Government Of India 2022 8.2% Government Of India 2026 7.59% Government Of India 2026 8.22% State Government Of India 2026 8.22% State Government Of India 2022 6.97% Government Of India 2022 6.97% Government Of India 2022 6.96% Government Of India 2022 6.97% Government Of India 2032 8.4% Government Of India 2024 8.79% Government Of India 2021 8.35% Government Of India 2021	1.49 1.28 1.24 0.99 0.95 0.74 0.66 0.62 0.59 0.54 0.38 0.38 0.37 0.37 0.37 0.34 0.31 0.26 0.25 0.23 0.20 0.19	8.97% Tata Sons Ltd. 2020 8.65% India Infradebt Ltd 2020 8.44% Can Fin Homes Ltd. 2018 8.65% Power Finance Corpn. Ltd. 2024 7.6% ICICI Bank Ltd. 2023 8.8% Power Grid Corpn. Of India Ltd. 2019 9.1% HDFC Bank Ltd. 2022 8.58% Housing Development Finance Corpn. Ltd. 2018 9.43% Indian Railway Finance Corpn. Ltd. 2018 8.9% Steel Authority Of India Ltd. 2019 8.71% Can Fin Homes Ltd. 2018 9.1% State Bank Of India 2019 9.15% ICICI Bank Ltd. 2022 8.72% Kotak Mahindra Bank Ltd. 2022 8.93% Power Grid Corpn. Of India Ltd. 2025 9.7% Tata Sons Ltd. 2020 9.9% NABARD 2017 8.7% Power Finance Corpn. Ltd. 2020 9.9% Tata Sons Ltd. 2024 9.35% Power Grid Corpn. Of India Ltd. 2020	0.22 0.22 0.22 0.21 0.21 0.21 18 0.20 0.19 0.18 0.18 0.18 0.18 0.18 0.17 0.17 0.17
8.17% Government Of India 2044 8.33% Government Of India 2026 8.97% Government Of India 2030 8.2% Government Of India 2022 8.6% Government Of India 2022 8.6% Government Of India 2028 5.64% Government Of India 2019 7.95% Government Of India 2017 8.32% Government Of India 2032 8.3% Government Of India 2032 8.3% Government Of India 2042 8.79% Government Of India 2021 8.15% Government Of India 2022 6.9% Government Of India 2019 7% Government Of India 2022 8.88% Government Of India 2022 8.88% Government Of India 2022 8.88% Government Of India 2023 8.28% Government Of India 2032 Corporate Debt 9% Export Import Bank Of India 2019 9.39% Power Finance Corpn. Ltd. 2019 9.47% Power Grid Corpn. Of India Ltd. 2022 9.35% Power Grid Corpn. Of India Ltd. 2021 8.9% Steel Authority Of India Ltd. 2019	8.35 6.87 6.27 5.74 5.22 3.00 3.00 2.42 2.06 1.73 1.72 1.68 1.62 1.58 1.35 0.87 0.86 15.31 4.33 3.36 2.60 1.72	8.17% Government Of India 2044 7.88% Government Of India 2030 7.95% Government Of India 2032 8.26% Government Of India 2027 8.13% Government Of India 2045 8.28% Government Of India 2032 8.24% Government Of India 2027 7.06% Government Of India 2027 7.06% Government Of India 2027 8.3% Government Of India 2022 8.2% Government Of India 2022 8.2% Government Of India 2022 8.2% Government Of India 2022 8.3% Government Of India 2026 7.59% Government Of India 2026 8.22% State Government Of India 2022 6.97% Government Of India 2022 6.97% Government Of India 2022 6.97% Government Of India 2022 5.64% Government Of India 2032 8.4% Government Of India 2032 8.4% Government Of India 2024 8.79% Government Of India 2021	1.49 1.28 1.24 0.99 0.95 0.74 0.66 0.62 0.59 0.54 0.38 0.38 0.37 0.37 0.37 0.34 0.31 0.26 0.25 0.23 0.20	8.97% Tata Sons Ltd. 2020 8.65% India Infradebt Ltd 2020 8.44% Can Fin Homes Ltd. 2018 8.65% Power Finance Corpn. Ltd. 2024 7.6% ICICI Bank Ltd. 2023 8.8% Power Grid Corpn. Of India Ltd. 2019 9.1% HDFC Bank Ltd. 2022 8.58% Housing Development Finance Corpn. Ltd. 2019 9.43% Indian Railway Finance Corpn. Ltd. 2018 8.9% Steel Authority Of India Ltd. 2019 8.71% Can Fin Homes Ltd. 2018 9.15% ICICI Bank Ltd. 2022 8.72% Kotak Mahindra Bank Ltd. 2022 8.72% Kotak Mahindra Bank Ltd. 2022 8.93% Power Grid Corpn. Of India Ltd. 2025 9.7% Tata Sons Ltd. 2022 9.18% Tata Sons Ltd. 2020 9.9% NABARD 2017 8.7% Power Finance Corpn. Ltd. 2020 9.9% Tata Sons Ltd. 2024 9.35% Power Grid Corpn. Of India Ltd. 2021 9.6% LIC Housing Finance Ltd. 2021	0.22 0.22 0.22 0.21 0.21 0.21 18 0.20 0.19 0.18 0.18 0.18 0.18 0.18 0.17 0.17 0.16 0.16 0.16 0.16
8.17% Government Of India 2044 8.33% Government Of India 2026 8.97% Government Of India 2030 8.2% Government Of India 2022 8.6% Government Of India 2022 8.6% Government Of India 2019 7.95% Government Of India 2019 7.95% Government Of India 2032 7.46% Government Of India 2032 8.3% Government Of India 2032 8.3% Government Of India 2021 8.15% Government Of India 2021 8.15% Government Of India 2022 8.9% Government Of India 2019 7% Government Of India 2022 8.88% Government Of India 2022 8.88% Government Of India 2022 8.88% Government Of India 2023 8.28% Government Of India 2032 Corporate Debt 9% Export Import Bank Of India 2019 9.39% Power Finance Corpn. Ltd. 2019 9.47% Power Grid Corpn. Of India Ltd. 2022 8.9% Steel Authority Of India Ltd. 2021 8.9% Steel Authority Of India Ltd. 2019	8.35 6.87 6.27 5.74 5.22 3.00 3.00 2.42 2.06 1.73 1.72 1.68 1.62 1.58 1.35 0.87 0.86 15.31 4.33 3.36 2.60 1.72 1.60 1.01	8.17% Government Of India 2044 7.88% Government Of India 2030 7.95% Government Of India 2032 8.26% Government Of India 2027 8.13% Government Of India 2045 8.28% Government Of India 2032 8.24% Government Of India 2027 7.06% Government Of India 2027 7.06% Government Of India 2027 8.3% Government Of India 2022 8.15% Government Of India 2022 8.2% Government Of India 2022 8.2% Government Of India 2022 8.2% Government Of India 2026 7.59% Government Of India 2026 8.22% State Government Of India 2026 8.22% State Government Of India 2022 6.97% Government Of India 2022 6.97% Government Of India 2022 6.96% Government Of India 2022 6.97% Government Of India 2032 8.4% Government Of India 2024 8.79% Government Of India 2021 8.35% Government Of India 2021	1.49 1.28 1.24 0.99 0.95 0.74 0.66 0.62 0.59 0.54 0.38 0.38 0.37 0.37 0.37 0.34 0.31 0.26 0.25 0.23 0.20 0.19	8.97% Tata Sons Ltd. 2020 8.65% India Infradebt Ltd 2020 8.44% Can Fin Homes Ltd. 2018 8.65% Power Finance Corpn. Ltd. 2024 7.6% ICICI Bank Ltd. 2023 8.8% Power Grid Corpn. Of India Ltd. 2019 9.1% HDFC Bank Ltd. 2022 8.58% Housing Development Finance Corpn. Ltd. 2019 9.43% Indian Railway Finance Corpn. Ltd. 2018 8.9% Steel Authority Of India Ltd. 2019 8.71% Can Fin Homes Ltd. 2018 9.15% ICICI Bank Ltd. 2022 8.72% Kotak Mahindra Bank Ltd. 2022 8.72% Kotak Mahindra Bank Ltd. 2022 8.93% Power Grid Corpn. Of India Ltd. 2025 9.7% Tata Sons Ltd. 2022 9.18% Tata Sons Ltd. 2020 9.9% NABARD 2017 8.7% Power Finance Corpn. Ltd. 2020 9.9% Tata Sons Ltd. 2024 9.35% Power Grid Corpn. Of India Ltd. 2021 9.6% LIC Housing Finance Ltd. 2021	0.22 0.22 0.22 0.21 0.21 0.21 18 0.20 0.19 0.18 0.18 0.18 0.18 0.18 0.17 0.17 0.16 0.16 0.16 0.15 0.15
8.17% Government Of India 2044 8.33% Government Of India 2026 8.97% Government Of India 2030 8.2% Government Of India 2022 8.6% Government Of India 2022 8.6% Government Of India 2019 7.95% Government Of India 2019 7.95% Government Of India 2017 8.32% Government Of India 2032 8.3% Government Of India 2032 8.3% Government Of India 2021 8.15% Government Of India 2021 8.15% Government Of India 2022 8.9% Government Of India 2022 8.88% Government Of India 2022 8.28%	8.35 6.87 6.27 5.74 5.22 3.00 3.00 2.42 2.06 1.73 1.72 1.68 1.62 1.58 1.35 0.87 0.86 15.31 4.33 3.36 2.60 1.72 1.60 1.01	8.17% Government Of India 2044 7.88% Government Of India 2030 7.95% Government Of India 2032 8.26% Government Of India 2027 8.13% Government Of India 2045 8.28% Government Of India 2032 8.24% Government Of India 2027 7.06% Government Of India 2027 7.06% Government Of India 2027 8.3% Government Of India 2022 8.15% Government Of India 2022 8.2% Government Of India 2022 8.2% Government Of India 2026 7.59% Government Of India 2026 8.22% State Government Of India 2026 8.28% Government Of India 2026 8.28% Government Of India 2022 6.97% Government Of India 2022 6.97% Government Of India 2022 5.64% Government Of India 2022 8.38% Government Of India 2022 6.97% Government Of India 2021 6.97% Government Of India 2022 7% Government Of India 2022	1.49 1.28 1.24 0.99 0.95 0.74 0.66 0.62 0.59 0.54 0.38 0.38 0.37 0.37 0.37 0.31 0.26 0.25 0.23 0.20 0.19 0.14	8.97% Tata Sons Ltd. 2020 8.65% India Infradebt Ltd 2020 8.44% Can Fin Homes Ltd. 2018 8.65% Power Finance Corpn. Ltd. 2024 7.6% ICICI Bank Ltd. 2023 8.8% Power Grid Corpn. Of India Ltd. 2019 9.1% HDFC Bank Ltd. 2022 8.58% Housing Development Finance Corpn. Ltd. 2018 9.43% Indian Railway Finance Corpn. Ltd. 2018 8.9% Steel Authority Of India Ltd. 2019 9.17% Can Fin Homes Ltd. 2018 9.1% State Bank Of India 2019 9.15% ICICI Bank Ltd. 2022 8.72% Kotak Mahindra Bank Ltd. 2022 8.73% Power Grid Corpn. Of India Ltd. 2025 9.7% Tata Sons Ltd. 2022 9.18% Tata Sons Ltd. 2022 9.18% Tata Sons Ltd. 2020 9.9% NABARD 2017 8.7% Power Finance Corpn. Ltd. 2020 9.9% Tata Sons Ltd. 2024 9.35% Power Grid Corpn. Of India Ltd. 2021 9.9% Tata Sons Ltd. 2024 9.35% Power Grid Corpn. Of India Ltd. 2021 9.9% Tata Motors Ltd. 2020 8.83% Export Import Bank Of India 2023	0.22 0.22 0.22 0.21 0.21 0.21 18 0.20 0.19 0.18 0.18 0.18 0.18 0.17 0.17 0.16 0.16 0.16 0.15 0.15
8.17% Government Of India 2044 8.33% Government Of India 2026 8.97% Government Of India 2030 8.2% Government Of India 2022 8.6% Government Of India 2022 8.6% Government Of India 2019 7.95% Government Of India 2019 7.95% Government Of India 2017 8.32% Government Of India 2017 8.32% Government Of India 2022 8.3% Government Of India 2022 8.79% Government Of India 2021 8.15% Government Of India 2022 8.9% Government Of India 2022 8.9% Government Of India 2022 8.83% Government Of India 2022 8.98% Government Of India 2023 8.2000 Fovernment Of India 2032 8.2000 Fovernment Of India 2032 8.2000 Fovernment Of India 2019 9.39% Power Finance Corpn. Ltd. 2019 9.47% Power Grid Corpn. Of India Ltd. 2021 8.9% Steel Authority Of India Ltd. 2021 8.9% Power Finance Corpn. Ltd. 2018 9.36% Power Finance Corpn. Ltd. 2018	8.35 6.87 6.27 5.74 5.22 3.00 3.00 2.42 2.06 1.73 1.72 1.68 1.62 1.58 1.35 0.87 0.86 15.31 4.33 3.36 2.60 1.72 1.60 1.01 0.68 23.30	8.17% Government Of India 2044 7.88% Government Of India 2030 7.95% Government Of India 2032 8.26% Government Of India 2027 8.13% Government Of India 2045 8.28% Government Of India 2032 8.24% Government Of India 2027 7.06% Government Of India 2027 7.06% Government Of India 2027 8.3% Government Of India 2022 8.15% Government Of India 2022 8.25% Government Of India 2022 8.26% Government Of India 2026 8.27% Government Of India 2026 8.28% Government Of India 2026 8.28% Government Of India 2026 8.29% Government Of India 2026 8.29% Government Of India 2022 8.39% Government Of India 2024 8.79% Government Of India 2024 8.79% Government Of India 2021 8.35% Government Of India 2022 7% Government Of India 2022 7% Government Of India 2022 8.83% Government Of India 2022	1.49 1.28 1.24 0.99 0.95 0.74 0.66 0.62 0.59 0.54 0.38 0.38 0.37 0.37 0.34 0.31 0.26 0.25 0.23 0.20 0.19 0.14 0.13	8.97% Tata Sons Ltd. 2020 8.65% India Infradebt Ltd 2020 8.44% Can Fin Homes Ltd. 2018 8.65% Power Finance Corpn. Ltd. 2024 7.6% ICICI Bank Ltd. 2023 8.8% Power Grid Corpn. Of India Ltd. 2019 9.1% HDFC Bank Ltd. 2022 8.58% Housing Development Finance Corpn. Ltd. 2018 9.43% Indian Railway Finance Corpn. Ltd. 2018 8.9% Steel Authority Of India Ltd. 2019 8.71% Can Fin Homes Ltd. 2018 9.1% State Bank Of India 2019 9.15% ICICI Bank Ltd. 2022 8.72% Kotak Mahindra Bank Ltd. 2022 8.93% Power Grid Corpn. Of India Ltd. 2025 9.7% Tata Sons Ltd. 2022 9.18% Tata Sons Ltd. 2020 9.9% NABARD 2017 8.7% Power Finance Corpn. Ltd. 2020 9.9% Tata Sons Ltd. 2024 9.35% Power Grid Corpn. Of India Ltd. 2021 9.6% LIC Housing Finance Ltd. 2021 9.6% LIC Housing Finance Ltd. 2021 9.9% Tata Motors Ltd. 2020 8.83% Export Import Bank Of India 2023 8.5% NHPC Ltd. 2029	0.22 0.22 0.22 0.21 0.21 0.21 18 0.20 0.19 0.18 0.18 0.18 0.18 0.18 0.17 0.16 0.16 0.16 0.15 0.15 0.15
8.17% Government Of India 2044 8.33% Government Of India 2026 8.97% Government Of India 2030 8.2% Government Of India 2022 8.6% Government Of India 2022 8.6% Government Of India 2019 7.95% Government Of India 2032 7.46% Government Of India 2032 7.46% Government Of India 2032 8.3% Government Of India 2042 8.79% Government Of India 2021 8.15% Government Of India 2021 8.15% Government Of India 2022 6.9% Government Of India 2022 8.88% Government Of India 2022 8.89% Fovernment Of India 2032 Corporate Debt 9% Export Import Bank Of India 2019 9.39% Power Finance Corpn. Ltd. 2019 9.47% Power Grid Corpn. Of India Ltd. 2022 9.35% Power Grid Corpn. Of India Ltd. 2021 8.9% Steel Authority Of India Ltd. 2019 10.85% Rural Electrification Corpn. Ltd. 2018 9.36% Power Finance Corpn. Ltd. 2021 Equity HDFC Bank Ltd.	8.35 6.87 6.27 5.74 5.22 3.00 3.00 2.42 2.06 1.73 1.72 1.68 1.62 1.58 1.35 0.87 0.86 15.31 4.33 3.36 2.60 1.72 1.60 1.01 0.68 23.30	8.17% Government Of India 2044 7.88% Government Of India 2030 7.95% Government Of India 2027 8.26% Government Of India 2027 8.13% Government Of India 2045 8.28% Government Of India 2032 8.24% Government Of India 2027 7.06% Government Of India 2027 7.06% Government Of India 2027 8.3% Government Of India 2022 8.2% Government Of India 2022 8.2% Government Of India 2022 8.2% Government Of India 2025 8.33% Government Of India 2026 7.59% Government Of India 2026 8.28% State Government Of Punjab 2026 8.29% Government Of India 2022 6.97% Government Of India 2022 6.97% Government Of India 2022 6.97% Government Of India 2022 8.2% Government Of India 2022 8.3% Government Of India 2021 8.35% Government Of India 2024 8.79% Government Of India 2021 8.35% Government Of India 2022 7% Government Of India 2022 8.83% Government Of India 2022 8.83% Government Of India 2021 8.24% Government Of India 2022 8.83% Government Of India 2021	1.49 1.28 1.24 0.99 0.95 0.74 0.66 0.62 0.59 0.54 0.38 0.38 0.37 0.37 0.37 0.34 0.21 0.26 0.25 0.23 0.20 0.19 0.14 0.13 0.12	8.97% Tata Sons Ltd. 2020 8.65% India Infradebt Ltd 2020 8.44% Can Fin Homes Ltd. 2018 8.65% Power Finance Corpn. Ltd. 2024 7.6% ICICI Bank Ltd. 2023 8.8% Power Grid Corpn. Of India Ltd. 2019 9.1% HDFC Bank Ltd. 2022 8.58% Housing Development Finance Corpn. Ltd. 2018 9.43% Indian Railway Finance Corpn. Ltd. 2018 8.9% Steel Authority Of India Ltd. 2019 8.71% Can Fin Homes Ltd. 2018 9.1% State Bank Of India 2019 9.15% ICICI Bank Ltd. 2022 8.72% Kotak Mahindra Bank Ltd. 2022 8.93% Power Grid Corpn. Of India Ltd. 2025 9.7% Tata Sons Ltd. 2022 9.18% Tata Sons Ltd. 2020 9.9% NABARD 2017 8.7% Power Finance Corpn. Ltd. 2020 9.9% Tata Sons Ltd. 2024 9.35% Power Grid Corpn. Of India Ltd. 2021 9.9% Tata Sons Ltd. 2024 9.35% Power Grid Corpn. Of India Ltd. 2021 9.9% Tata Sons Ltd. 2024 9.35% Power Grid Corpn. Of India Ltd. 2021 9.9% Tata Motors Ltd. 2020 9.83% Export Import Bank Of India 2023 8.5% NHPC Ltd. 2029 8.82% Rural Electrification Corpn. Ltd. 2023	0.22 0.22 0.22 0.21 0.21 0.21 18 0.20 0.19 0.18 0.18 0.18 0.18 0.18 0.18 0.16 0.16 0.16 0.15 0.15 0.15
8.17% Government Of India 2044 8.33% Government Of India 2026 8.97% Government Of India 2030 8.2% Government Of India 2022 8.6% Government Of India 2022 8.6% Government Of India 2019 7.95% Government Of India 2019 7.95% Government Of India 2032 7.46% Government Of India 2032 8.3% Government Of India 2032 8.3% Government Of India 2042 8.79% Government Of India 2021 8.15% Government Of India 2021 8.15% Government Of India 2022 6.9% Government Of India 2022 8.08% Government Of India 2022 8.08% Government Of India 2022 8.83% Government Of India 2022 8.83% Government Of India 2023 8.28% Government Of India 2023 8.28% Government Of India 2032 Corporate Debt 9% Export Import Bank Of India 2019 9.39% Power Finance Corpn. Ltd. 2019 9.47% Power Grid Corpn. Of India Ltd. 2022 9.35% Power Grid Corpn. Of India Ltd. 2021 8.9% Steel Authority Of India Ltd. 2019 10.85% Rural Electrification Corpn. Ltd. 2018 9.36% Power Finance Corpn. Ltd. 2021 Equity HDFC Bank Ltd. ITC Ltd.	8.35 6.87 6.27 5.74 5.22 3.00 3.00 2.42 2.06 1.73 1.72 1.68 1.62 1.58 1.35 0.87 0.86 15.31 4.33 3.36 2.60 1.72 1.60 1.01 0.68 23.30 1.83 1.45	8.17% Government Of India 2044 7.88% Government Of India 2030 7.95% Government Of India 2032 8.26% Government Of India 2027 8.13% Government Of India 2045 8.28% Government Of India 2032 8.24% Government Of India 2027 7.06% Government Of India 2027 7.06% Government Of India 2027 8.3% Government Of India 2022 8.2% Government Of India 2022 8.2% Government Of India 2022 8.2% Government Of India 2025 8.33% Government Of India 2026 7.59% Government Of India 2026 8.22% State Government Of Punjab 2026 8.22% State Government Of India 2022 6.97% Government Of India 2022 6.97% Government Of India 2022 6.97% Government Of India 2022 5.64% Government Of India 2022 5.64% Government Of India 2024 8.79% Government Of India 2021 8.35% Government Of India 2021 8.35% Government Of India 2021 8.35% Government Of India 2022 7% Government Of India 2022 8.83% Government Of India 2021 8.35% Government Of India 2021 8.35% Government Of India 2033 9.63% State Government Of Maharashtra 2024	1.49 1.28 1.24 0.99 0.95 0.74 0.66 0.62 0.59 0.54 0.38 0.38 0.37 0.37 0.37 0.34 0.31 0.26 0.25 0.23 0.20 0.19 0.14 0.13 0.12 0.12	8.97% Tata Sons Ltd. 2020 8.65% India Infradebt Ltd 2020 8.44% Can Fin Homes Ltd. 2018 8.65% Power Finance Corpn. Ltd. 2024 7.6% ICICI Bank Ltd. 2023 8.8% Power Grid Corpn. Of India Ltd. 2019 9.1% HDFC Bank Ltd. 2022 8.58% Housing Development Finance Corpn. Ltd. 2018 9.43% Indian Railway Finance Corpn. Ltd. 2018 8.9% Steel Authority Of India Ltd. 2019 8.71% Can Fin Homes Ltd. 2018 9.1% State Bank Of India 2019 9.15% ICICI Bank Ltd. 2022 8.72% Kotak Mahindra Bank Ltd. 2022 8.93% Power Grid Corpn. Of India Ltd. 2025 9.7% Tata Sons Ltd. 2022 9.18% Tata Sons Ltd. 2020 9.9% NABARD 2017 8.7% Power Finance Corpn. Ltd. 2020 9.9% Tata Sons Ltd. 2024 9.35% Power Grid Corpn. Of India Ltd. 2021 9.9% Tata Sons Ltd. 2024 9.35% Power Grid Corpn. Of India Ltd. 2021 9.9% Tata Motors Ltd. 2024 9.35% Power Grid Corpn. Of India Ltd. 2021 9.9% Tata Motors Ltd. 2020 8.83% Export Import Bank Of India 2023 8.5% NHPC Ltd. 2029 8.82% Rural Electrification Corpn. Ltd. 2023 8.5% NHPC Ltd. 2028 9.6% Hindalco Industries Ltd. 2022	0.22 0.22 0.22 0.21 0.21 0.21 18 0.20 0.19 0.18 0.18 0.18 0.18 0.17 0.17 0.16 0.16 0.15 0.15 0.15 0.15
8.17% Government Of India 2044 8.33% Government Of India 2026 8.97% Government Of India 2030 8.2% Government Of India 2022 8.6% Government Of India 2022 8.6% Government Of India 2019 7.95% Government Of India 2019 7.95% Government Of India 2032 7.46% Government Of India 2032 8.3% Government Of India 2032 8.3% Government Of India 2042 8.79% Government Of India 2021 8.15% Government Of India 2022 6.9% Government Of India 2022 6.9% Government Of India 2022 8.88% Government Of India 2032 Corporate Debt 9% Export Import Bank Of India 2019 9.39% Power Finance Corpn. Ltd. 2019 9.47% Power Grid Corpn. Of India Ltd. 2022 9.35% Power Grid Corpn. Of India Ltd. 2021 8.9% Steel Authority Of India Ltd. 2019 10.85% Rural Electrification Corpn. Ltd. 2018 9.36% Power Finance Corpn. Ltd. 2021 Equity HDFC Bank Ltd. ITC Ltd. ICICI Bank Ltd.	8.35 6.87 6.27 5.74 5.22 3.00 3.00 2.42 2.06 1.73 1.72 1.68 1.62 1.58 1.35 0.87 0.86 15.31 4.33 3.36 2.60 1.72 1.60 1.01 0.68 23.30 1.83 1.45 1.16	8.17% Government Of India 2044 7.88% Government Of India 2030 7.95% Government Of India 2032 8.26% Government Of India 2027 8.13% Government Of India 2045 8.28% Government Of India 2032 8.24% Government Of India 2027 7.06% Government Of India 2027 7.06% Government Of India 2027 8.3% Government Of India 2022 8.2% Government Of India 2022 8.2% Government Of India 2022 8.2% Government Of India 2026 7.59% Government Of India 2026 7.59% Government Of India 2026 8.22% State Government Of India 2026 8.22% Government Of India 2022 6.97% Government Of India 2022 6.97% Government Of India 2022 6.97% Government Of India 2022 5.64% Government Of India 2022 5.64% Government Of India 2032 8.4% Government Of India 2021 8.35% Government Of India 2021 8.35% Government Of India 2021 8.35% Government Of India 2022 7% Government Of India 2022 8.83% Government Of India 2033 9.63% State Government Of India 2033 9.63% State Government Of India 2023	1.49 1.28 1.24 0.99 0.95 0.74 0.66 0.62 0.62 0.59 0.54 0.38 0.38 0.37 0.37 0.37 0.34 0.31 0.26 0.25 0.23 0.20 0.19 0.14 0.13 0.12 0.12 0.12	8.97% Tata Sons Ltd. 2020 8.65% India Infradebt Ltd 2020 8.44% Can Fin Homes Ltd. 2018 8.65% Power Finance Corpn. Ltd. 2024 7.6% ICICI Bank Ltd. 2023 8.8% Power Grid Corpn. Of India Ltd. 2019 9.1% HDFC Bank Ltd. 2022 8.58% Housing Development Finance Corpn. Ltd. 2018 9.43% Indian Railway Finance Corpn. Ltd. 2018 8.9% Steel Authority Of India Ltd. 2019 9.17% Can Fin Homes Ltd. 2018 9.18 State Bank Of India 2019 9.15% ICICI Bank Ltd. 2022 8.72% Kotak Mahindra Bank Ltd. 2022 8.93% Power Grid Corpn. Of India Ltd. 2025 9.7% Tata Sons Ltd. 2022 9.18% Tata Sons Ltd. 2022 9.18% Tata Sons Ltd. 2020 9.9% NABARD 2017 8.7% Power Finance Corpn. Ltd. 2020 9.9% Tata Sons Ltd. 2024 9.35% Power Grid Corpn. Of India Ltd. 2021 9.9% Tata Motors Ltd. 2020 9.9% Tata Motors Ltd. 2020 8.83% Export Import Bank Of India 2023 8.5% NHPC Ltd. 2029 8.82% Rural Electrification Corpn. Ltd. 2023 9.5% State Bank Of Hyderabad 2020	0.22 0.22 0.22 0.21 0.21 0.21 0.19 0.18 0.18 0.18 0.18 0.17 0.17 0.16 0.16 0.15 0.15 0.15 0.15 0.15 0.15
8.17% Government Of India 2044 8.33% Government Of India 2026 8.97% Government Of India 2030 8.2% Government Of India 2022 8.6% Government Of India 2022 8.6% Government Of India 2019 7.95% Government Of India 2019 7.95% Government Of India 2017 8.32% Government Of India 2032 8.3% Government Of India 2042 8.79% Government Of India 2042 8.79% Government Of India 2021 8.15% Government Of India 2022 8.9% Government Of India 2022 8.9% Government Of India 2022 8.88% Government Of India 2023 8.28% Government Of India 2023 8.28% Government Of India 2023 8.28% Government Of India 2022 8.35% Power Findia 2019 9.39% Power Finance Corpn. Ltd. 2019 9.47% Power Grid Corpn. Of India Ltd. 2021 8.9% Steel Authority Of India Ltd. 2021 8.9% Steel Authority Of India Ltd. 2019 9.36% Power Finance Corpn. Ltd. 2018 9.36% Power Finance Corpn. Ltd. 2018 9.36% Power Finance Corpn. Ltd. 2011 Equity HDFC Bank Ltd. ITC Ltd. ICICI Bank Ltd. Housing Development Finance Corpn. Ltd.	8.35 6.87 6.27 5.74 5.22 3.00 3.00 2.42 2.06 1.73 1.72 1.68 1.62 1.58 1.35 0.87 0.86 15.31 4.33 3.36 2.60 1.72 1.60 1.01 0.68 23.30 1.83 1.45 1.16 1.07	8.17% Government Of India 2044 7.88% Government Of India 2030 7.95% Government Of India 2032 8.26% Government Of India 2027 8.13% Government Of India 2045 8.28% Government Of India 2027 7.06% Government Of India 2027 7.06% Government Of India 2027 7.06% Government Of India 2027 8.3% Government Of India 2022 8.15% Government Of India 2022 8.2% Government Of India 2022 8.2% Government Of India 2026 7.59% Government Of India 2026 8.22% State Government Of India 2026 8.22% State Government Of India 2026 8.28% Government Of India 2022 6.97% Government Of India 2022 6.97% Government Of India 2022 6.97% Government Of India 2022 5.64% Government Of India 2022 5.64% Government Of India 2024 8.37% Government Of India 2024 8.37% Government Of India 2021 8.35% Government Of India 2022 7.9% Government Of India 2022 8.38% Government Of India 2021 8.24% Government Of India 2023 7.94% Government Of India 2033 9.63% State Government Of India 2023 7.94% Government Of India 2023 7.94% Government Of India 2023	1.49 1.28 1.24 0.99 0.95 0.74 0.66 0.62 0.59 0.54 0.38 0.38 0.37 0.37 0.37 0.37 0.31 0.26 0.25 0.23 0.20 0.19 0.14 0.13 0.12 0.12 0.12 0.09	8.97% Tata Sons Ltd. 2020 8.65% India Infradebt Ltd 2020 8.44% Can Fin Homes Ltd. 2018 8.65% Power Finance Corpn. Ltd. 2024 7.6% ICICI Bank Ltd. 2023 8.8% Power Grid Corpn. Of India Ltd. 2019 9.1% HDFC Bank Ltd. 2022 8.58% Housing Development Finance Corpn. Ltd. 2018 8.9% Steel Authority Of India Ltd. 2019 8.71% Can Fin Homes Ltd. 2018 9.1% State Bank Of India 2019 9.15% ICICI Bank Ltd. 2022 8.72% Kotak Mahindra Bank Ltd. 2022 8.93% Power Grid Corpn. Of India Ltd. 2025 9.7% Tata Sons Ltd. 2022 9.18% Tata Sons Ltd. 2020 9.9% NABARD 2017 8.7% Power Finance Corpn. Ltd. 2020 9.9% Tata Sons Ltd. 2024 9.35% Power Grid Corpn. Of India Ltd. 2021 9.9% Tata Sons Ltd. 2024 9.35% Power Grid Corpn. Of India Ltd. 2021 9.9% Tata Sons Ltd. 2024 9.35% Power Grid Corpn. Of India Ltd. 2021 9.9% Tata Motors Ltd. 2020 8.83% Export Import Bank Of India 2023 8.5% NHPC Ltd. 2029 8.82% Rural Electrification Corpn. Ltd. 2023 8.5% NHPC Ltd. 2028 9.6% Hindalco Industries Ltd. 2022 9.05% State Bank Of Hyderabad 2020 8.78% NTPC Ltd. 2020	0.22 0.22 0.22 0.21 0.21 0.21 18 0.20 0.19 0.18 0.18 0.18 0.17 0.16 0.16 0.16 0.15 0.15 0.15 0.15 0.15 0.15
8.17% Government Of India 2044 8.33% Government Of India 2026 8.97% Government Of India 2030 8.2% Government Of India 2022 8.6% Government Of India 2022 8.6% Government Of India 2019 7.95% Government Of India 2032 7.46% Government Of India 2032 7.46% Government Of India 2032 8.3% Government Of India 2042 8.79% Government Of India 2022 8.79% Government Of India 2021 8.15% Government Of India 2021 8.15% Government Of India 2022 6.9% Government Of India 2022 8.88% Government Of India 2022 8.28% Government Of India 2022 8.28% Government Of India 2022 8.9% Export Import Bank Of India 2019 9.39% Power Finance Corpn. Ltd. 2019 9.47% Power Grid Corpn. Of India Ltd. 2022 9.35% Power Grid Corpn. Of India Ltd. 2011 9.85% Rural Electrification Corpn. Ltd. 2018 9.36% Power Finance Corpn. Ltd. 2018 9.36% Power Finance Corpn. Ltd. 2021 Equity HDFC Bank Ltd. ITC Ltd. ICICI Bank Ltd. Housing Development Finance Corpn. Ltd.	8.35 6.87 6.27 5.74 5.22 3.00 3.00 2.42 2.06 1.73 1.72 1.68 1.62 1.58 1.35 0.87 0.86 15.31 4.33 3.36 2.60 1.72 1.60 1.01 0.68 23.30 1.83 1.45 1.16 1.07 1.05	8.17% Government Of India 2044 7.88% Government Of India 2030 7.95% Government Of India 2027 8.26% Government Of India 2027 8.13% Government Of India 2045 8.28% Government Of India 2027 7.06% Government Of India 2027 7.06% Government Of India 2027 8.3% Government Of India 2027 8.3% Government Of India 2022 8.2% Government Of India 2022 8.2% Government Of India 2022 8.2% Government Of India 2026 7.59% Government Of India 2026 8.22% State Government Of India 2026 8.22% State Government Of India 2026 8.28% Government Of India 2022 8.2% Government Of India 2022 8.3% Government Of India 2024 8.79% Government Of India 2022 7% Government Of India 2022 7% Government Of India 2022 7% Government Of India 2022 8.83% Government Of India 2023 7.94% Government Of India 2023 7.94% Government Of India 2021 10.45% Government Of India 2021	1.49 1.28 1.24 0.99 0.95 0.74 0.66 0.62 0.59 0.54 0.38 0.38 0.37 0.37 0.34 0.31 0.26 0.25 0.23 0.20 0.19 0.14 0.13 0.12 0.12 0.12 0.09 0.08 0.07 0.06	8.97% Tata Sons Ltd. 2020 8.65% India Infradebt Ltd 2020 8.44% Can Fin Homes Ltd. 2018 8.65% Power Finance Corpn. Ltd. 2024 7.6% ICICI Bank Ltd. 2023 8.8% Power Grid Corpn. Of India Ltd. 2019 9.1% HDFC Bank Ltd. 2022 8.58% Housing Development Finance Corpn. Ltd. 2018 9.43% Indian Railway Finance Corpn. Ltd. 2018 8.9% Steel Authority Of India Ltd. 2019 8.71% Can Fin Homes Ltd. 2018 9.1% State Bank Of India 2019 9.15% ICICI Bank Ltd. 2022 8.72% Kotak Mahindra Bank Ltd. 2022 8.72% Kotak Mahindra Bank Ltd. 2022 8.93% Power Grid Corpn. Of India Ltd. 2025 9.7% Tata Sons Ltd. 2022 9.18% Tata Sons Ltd. 2020 9.9% NABARD 2017 8.7% Power Finance Corpn. Ltd. 2020 9.9% Tata Sons Ltd. 2024 9.35% Power Grid Corpn. Of India Ltd. 2021 9.6% LIC Housing Finance Ltd. 2021 9.6% LIC Housing Finance Ltd. 2021 9.83% Export Import Bank Of India 2023 8.5% NHPC Ltd. 2029 8.82% Rural Electrification Corpn. Ltd. 2023 8.5% NHPC Ltd. 2028 9.6% Hindalco Industries Ltd. 2022 9.05% State Bank Of Hyderabad 2020 8.78% NTPC Ltd. 2020	0.22 0.22 0.22 0.21 0.21 0.21 18 0.20 0.19 0.19 0.18 0.18 0.18 0.18 0.18 0.17 0.16 0.16 0.15 0.15 0.15 0.15 0.15 0.15 0.15
8.17% Government Of India 2044 8.33% Government Of India 2026 8.97% Government Of India 2030 8.2% Government Of India 2022 8.6% Government Of India 2022 8.6% Government Of India 2019 7.95% Government Of India 2019 7.95% Government Of India 2032 7.46% Government Of India 2032 8.3% Government Of India 2032 8.3% Government Of India 2042 8.79% Government Of India 2021 8.15% Government Of India 2021 8.15% Government Of India 2022 6.9% Government Of India 2022 8.08% Government Of India 2022 8.83% Government Of India 2022 8.83% Government Of India 2022 8.83% Government Of India 2023 8.28% Government Of India 2019 9.39% Power Finance Corpn. Ltd. 2019 9.47% Power Grid Corpn. Of India Ltd. 2022 9.35% Power Grid Corpn. Of India Ltd. 2021 8.9% Steel Authority Of India Ltd. 2019 10.85% Rural Electrification Corpn. Ltd. 2018 9.36% Power Finance Corpn. Ltd. 2018 9.36% Power Finance Corpn. Ltd. 2021 Equity HDFC Bank Ltd. ITC Ltd. ICICI Bank Ltd. Housing Development Finance Corpn. Ltd. Reliance Industries Ltd. Infosys Ltd.	8.35 6.87 6.27 5.74 5.22 3.00 3.00 2.42 2.06 1.73 1.72 1.68 1.62 1.58 1.35 0.87 0.86 15.31 4.33 3.36 2.60 1.72 1.60 1.01 0.68 23.30 1.83 1.45 1.16 1.07 1.05 1.03	8.17% Government Of India 2044 7.88% Government Of India 2030 7.95% Government Of India 2027 8.26% Government Of India 2027 8.13% Government Of India 2045 8.28% Government Of India 2032 8.24% Government Of India 2027 7.06% Government Of India 2027 7.06% Government Of India 2027 8.38% Government Of India 2022 8.28% Government Of India 2022 8.28% Government Of India 2022 8.29% Government Of India 2025 8.33% Government Of India 2026 7.59% Government Of India 2026 8.22% State Government Of Punjab 2026 8.29% Government Of India 2022 6.97% Government Of India 2022 6.97% Government Of India 2022 6.97% Government Of India 2022 8.29% Government Of India 2022 8.38% Government Of India 2022 8.379% Government Of India 2024 8.79% Government Of India 2024 8.79% Government Of India 2022 7% Government Of India 2022 8.83% Government Of India 2022 8.83% Government Of India 2021 8.24% Government Of India 2021 8.24% Government Of India 2033 9.63% State Government Of Maharashtra 2024 8.29% Government Of India 2023 7.94% Government Of India 2021 10.45% Government Of India 2018 8.19% Government Of India 2018	1.49 1.28 1.24 0.99 0.95 0.74 0.66 0.62 0.62 0.59 0.54 0.38 0.38 0.37 0.37 0.37 0.34 0.31 0.26 0.25 0.23 0.20 0.19 0.14 0.13 0.12 0.12 0.12 0.09 0.08 0.07	8.97% Tata Sons Ltd. 2020 8.65% India Infradebt Ltd 2020 8.44% Can Fin Homes Ltd. 2018 8.65% Power Finance Corpn. Ltd. 2024 7.6% ICICI Bank Ltd. 2023 8.8% Power Grid Corpn. Of India Ltd. 2019 9.1% HDFC Bank Ltd. 2022 8.58% Housing Development Finance Corpn. Ltd. 2018 9.43% Indian Railway Finance Corpn. Ltd. 2018 8.9% Steel Authority Of India Ltd. 2019 8.71% Can Fin Homes Ltd. 2018 9.1% State Bank Of India 2019 9.15% ICICI Bank Ltd. 2022 8.72% Kotak Mahindra Bank Ltd. 2022 8.93% Power Grid Corpn. Of India Ltd. 2025 9.7% Tata Sons Ltd. 2022 9.18% Tata Sons Ltd. 2020 9.99% NABARD 2017 8.7% Power Finance Corpn. Ltd. 2020 9.99% Tata Sons Ltd. 2024 9.35% Power Grid Corpn. Of India Ltd. 2021 9.9% Tata Sons Ltd. 2024 9.35% Power Grid Corpn. Of India Ltd. 2021 9.9% Tata Motors Ltd. 2020 9.83% Export Import Bank Of India 2023 8.5% NHPC Ltd. 2029 8.82% Rural Electrification Corpn. Ltd. 2023 8.5% NHPC Ltd. 2029 9.6% Hindalco Industries Ltd. 2022 9.05% State Bank Of Hyderabad 2020 8.78% NTPC Ltd. 2020 10.7% HDFC Bank Ltd. 2018 8.14% Nuclear Power Corpn. Of India Ltd. 2026	0.22 0.22 0.22 0.21 0.21 0.21 0.21 0.29 0.19 0.19 0.18 0.18 0.18 0.18 0.18 0.18 0.18 0.18
8.17% Government Of India 2044 8.33% Government Of India 2026 8.97% Government Of India 2030 8.2% Government Of India 2022 8.6% Government Of India 2022 8.6% Government Of India 2028 5.64% Government Of India 2019 7.95% Government Of India 2017 8.32% Government Of India 2032 8.3% Government Of India 2032 8.3% Government Of India 2021 8.15% Government Of India 2021 8.15% Government Of India 2022 6.9% Government Of India 2022 8.88% Government Of India 2032 Corporate Debt 9% Export Import Bank Of India 2019 9.39% Power Finance Corpn. Ltd. 2019 9.37% Power Grid Corpn. Of India Ltd. 2022 9.35% Power Grid Corpn. Of India Ltd. 2021 8.9% Steel Authority Of India Ltd. 2019 10.85% Rural Electrification Corpn. Ltd. 2018 9.36% Power Finance Corpn. Ltd. 2018 9.36% Power Finance Corpn. Ltd. 2021 Equity HDFC Bank Ltd. HOUSING DEVELORMENT LTD. HITC Ltd. ICICI Bank Ltd. Housing Development Finance Corpn. Ltd. Reliance Industries Ltd. Infosys Ltd. Kotak Mahindra Bank Ltd.	8.35 6.87 6.27 5.74 5.22 3.00 3.00 2.42 2.06 1.73 1.72 1.68 1.62 1.58 1.35 0.87 0.86 15.31 4.33 3.36 2.60 1.72 1.60 1.01 0.68 23.30 1.83 1.45 1.16 1.07 1.05 1.03 1.02	8.17% Government Of India 2044 7.88% Government Of India 2030 7.95% Government Of India 2032 8.26% Government Of India 2027 8.13% Government Of India 2045 8.28% Government Of India 2032 8.24% Government Of India 2027 7.06% Government Of India 2027 7.06% Government Of India 2027 8.3% Government Of India 2022 8.2% Government Of India 2022 8.2% Government Of India 2022 8.2% Government Of India 2025 8.33% Government Of India 2026 7.59% Government Of India 2026 7.59% Government Of India 2026 8.22% State Government Of Punjab 2026 8.22% State Government Of India 2022 6.97% Government Of India 2022 6.97% Government Of India 2022 5.64% Government Of India 2022 5.64% Government Of India 2022 8.38% Government Of India 2021 8.35% Government Of India 2023 7.94% Government Of India 2033 9.63% State Government Of Maharashtra 2024 8.2% Government Of India 2023 7.94% Government Of India 2023 7.94% Government Of India 2021 10.45% Government Of India 2020 10.18% Government Of India 2020	1.49 1.28 1.24 0.99 0.95 0.74 0.66 0.62 0.59 0.54 0.38 0.38 0.37 0.37 0.34 0.31 0.26 0.25 0.23 0.20 0.19 0.14 0.13 0.12 0.12 0.12 0.09 0.08 0.07 0.06	8.97% Tata Sons Ltd. 2020 8.65% India Infradebt Ltd 2020 8.44% Can Fin Homes Ltd. 2018 8.65% Power Finance Corpn. Ltd. 2024 7.6% ICICI Bank Ltd. 2023 8.8% Power Grid Corpn. Of India Ltd. 2019 9.1% HDFC Bank Ltd. 2022 8.58% Housing Development Finance Corpn. Ltd. 2018 9.43% Indian Railway Finance Corpn. Ltd. 2018 8.9% Steel Authority Of India Ltd. 2019 8.71% Can Fin Homes Ltd. 2018 9.1% State Bank Of India 2019 9.15% ICICI Bank Ltd. 2022 8.72% Kotak Mahindra Bank Ltd. 2022 8.93% Power Grid Corpn. Of India Ltd. 2025 9.7% Tata Sons Ltd. 2022 9.18% Tata Sons Ltd. 2020 9.9% NABARD 2017 8.7% Power Finance Corpn. Ltd. 2020 9.9% Tata Sons Ltd. 2024 9.35% Power Grid Corpn. Of India Ltd. 2021 9.6% LIC Housing Finance Ltd. 2021 9.9% Tata Motors Ltd. 2020 8.83% Export Import Bank Of India 2023 8.5% NHPC Ltd. 2029 8.82% Rural Electrification Corpn. Ltd. 2023 8.5% NHPC Ltd. 2028 9.6% Hindalco Industries Ltd. 2022 9.05% State Bank Of Hyderabad 2020 8.78% NTPC Ltd. 2020 10.7% HDFC Bank Ltd. 2018 8.14% Nuclear Power Corpn. Of India Ltd. 2026 8.32% Power Grid Corpn. Of India Ltd. 2026	0.22 0.22 0.22 0.21 0.21 0.21 0.21 0.19 0.19 0.18 0.18 0.18 0.18 0.17 0.16 0.16 0.15 0.15 0.15 0.15 0.15 0.15 0.15 0.15 0.15 0.15 0.15 0.15 0.15
8.17% Government Of India 2044 8.33% Government Of India 2026 8.97% Government Of India 2022 8.6% Government Of India 2022 8.6% Government Of India 2022 8.6% Government Of India 2019 7.95% Government Of India 2032 7.46% Government Of India 2032 7.46% Government Of India 2032 8.3% Government Of India 2042 8.79% Government Of India 2042 8.79% Government Of India 2021 8.15% Government Of India 2022 8.9% Government Of India 2022 8.9% Government Of India 2022 8.88% Government Of India 2022 8.9% Export Import Bank Of India 2019 9.39% Power Finance Corpn. Ltd. 2019 9.47% Power Grid Corpn. Of India Ltd. 2022 9.35% Power Grid Corpn. Of India Ltd. 2021 8.9% Steel Authority Of India Ltd. 2019 9.85% Rural Electrification Corpn. Ltd. 2018 9.36% Power Finance Corpn. Ltd. 2018 9.36% Power Finance Corpn. Ltd. 2018 10.85% Rural Electrification Corpn. Ltd. 2018	8.35 6.87 6.27 5.74 5.22 3.00 3.00 2.42 2.06 1.73 1.72 1.68 1.62 1.58 1.35 0.87 0.86 15.31 4.33 3.36 2.60 1.72 1.60 1.01 0.68 23.30 1.83 1.45 1.16 1.07 1.05 1.03 1.02 0.93	8.17% Government Of India 2044 7.88% Government Of India 2030 7.95% Government Of India 2032 8.26% Government Of India 2027 8.13% Government Of India 2045 8.28% Government Of India 2032 8.24% Government Of India 2027 7.06% Government Of India 2027 7.06% Government Of India 2027 8.3% Government Of India 2022 8.2% Government Of India 2026 7.59% Government Of India 2026 8.22% State Government Of India 2026 8.22% Government Of India 2022 6.97% Government Of India 2022 6.97% Government Of India 2022 6.97% Government Of India 2022 5.64% Government Of India 2022 5.64% Government Of India 2022 8.3% Government Of India 2021 8.35% Government Of India 2021 8.35% Government Of India 2021 8.35% Government Of India 2021 8.36% Government Of India 2021 8.37% Government Of India 2021 8.28% Government Of India 2021 8.29% Government Of India 2021 8.39% Government Of India 2020 8.39% Government Of India 2020	1.49 1.28 1.24 0.99 0.95 0.74 0.66 0.62 0.62 0.59 0.54 0.38 0.38 0.37 0.37 0.37 0.34 0.31 0.26 0.25 0.23 0.20 0.19 0.14 0.13 0.12 0.12 0.12 0.09 0.08 0.07 0.06 0.06	8.97% Tata Sons Ltd. 2020 8.65% India Infradebt Ltd 2020 8.44% Can Fin Homes Ltd. 2018 8.65% Power Finance Corpn. Ltd. 2024 7.6% ICICI Bank Ltd. 2023 8.8% Power Grid Corpn. Of India Ltd. 2019 9.1% HDFC Bank Ltd. 2022 8.58% Housing Development Finance Corpn. Ltd. 2018 9.43% Indian Railway Finance Corpn. Ltd. 2018 8.9% Steel Authority Of India Ltd. 2019 8.71% Can Fin Homes Ltd. 2018 9.1% State Bank Of India 2019 9.15% ICICI Bank Ltd. 2022 8.72% Kotak Mahindra Bank Ltd. 2022 8.93% Power Grid Corpn. Of India Ltd. 2025 9.7% Tata Sons Ltd. 2022 9.18% Tata Sons Ltd. 2020 9.9% NABARD 2017 8.7% Power Finance Corpn. Ltd. 2020 9.9% Tata Sons Ltd. 2024 9.35% Power Grid Corpn. Of India Ltd. 2021 9.6% LIC Housing Finance Ltd. 2021 9.6% LIC Housing Finance Ltd. 2021 9.9% Tata Motors Ltd. 2020 8.83% Export Import Bank Of India 2023 8.5% NHPC Ltd. 2029 8.82% Rural Electrification Corpn. Ltd. 2023 9.6% Hindalco Industries Ltd. 2022 9.05% State Bank Of Hyderabad 2020 8.78% NTPC Ltd. 2020 10.7% HDFC Bank Ltd. 2018 8.14% Nuclear Power Corpn. Of India Ltd. 2020 8.29% Mahanagar Telephone Nigam Ltd. 2024	0.22 0.22 0.22 0.21 0.21 0.21 18 0.20 0.19 0.18 0.18 0.18 0.18 0.18 0.17 0.17 0.16 0.16 0.15 0.15 0.15 0.15 0.15 0.15 0.15 0.15
8.17% Government Of India 2044 8.33% Government Of India 2026 8.97% Government Of India 2030 8.2% Government Of India 2022 8.6% Government Of India 2022 8.6% Government Of India 2028 5.64% Government Of India 2019 7.95% Government Of India 2017 8.32% Government Of India 2032 8.3% Government Of India 2032 8.3% Government Of India 2021 8.15% Government Of India 2021 8.15% Government Of India 2022 6.9% Government Of India 2022 8.88% Government Of India 2032 Corporate Debt 9% Export Import Bank Of India 2019 9.39% Power Finance Corpn. Ltd. 2019 9.37% Power Grid Corpn. Of India Ltd. 2022 9.35% Power Grid Corpn. Of India Ltd. 2021 8.9% Steel Authority Of India Ltd. 2019 10.85% Rural Electrification Corpn. Ltd. 2018 9.36% Power Finance Corpn. Ltd. 2018 9.36% Power Finance Corpn. Ltd. 2021 Equity HDFC Bank Ltd. HOUSING DEVELORMENT LTD. HITC Ltd. ICICI Bank Ltd. Housing Development Finance Corpn. Ltd. Reliance Industries Ltd. Infosys Ltd. Kotak Mahindra Bank Ltd.	8.35 6.87 6.27 5.74 5.22 3.00 3.00 2.42 2.06 1.73 1.72 1.68 1.62 1.58 1.35 0.87 0.86 15.31 4.33 3.36 2.60 1.72 1.60 1.01 0.68 23.30 1.83 1.45 1.16 1.07 1.05 1.03 1.02	8.17% Government Of India 2044 7.88% Government Of India 2030 7.95% Government Of India 2032 8.26% Government Of India 2027 8.13% Government Of India 2045 8.28% Government Of India 2027 7.06% Government Of India 2027 7.06% Government Of India 2027 7.06% Government Of India 2027 8.3% Government Of India 2022 8.15% Government Of India 2022 8.2% Government Of India 2022 8.2% Government Of India 2022 8.2% Government Of India 2026 7.59% Government Of India 2026 8.22% State Government Of India 2026 8.22% State Government Of India 2022 6.97% Government Of India 2022 6.97% Government Of India 2022 6.97% Government Of India 2022 5.64% Government Of India 2022 5.64% Government Of India 2022 8.4% Government Of India 2021 8.35% Government Of India 2021 8.35% Government Of India 2021 8.35% Government Of India 2022 7% Government Of India 2021 8.35% Government Of India 2021 8.24% Government Of India 2021 8.25% Government Of India 2021 8.26% Government Of India 2021 8.27% Government Of India 2021 8.28% Government Of India 2021 8.29% Government Of India 2020	1.49 1.28 1.24 0.99 0.95 0.74 0.66 0.62 0.59 0.54 0.38 0.38 0.37 0.37 0.37 0.34 0.31 0.26 0.25 0.23 0.20 0.19 0.14 0.13 0.12 0.12 0.12 0.12 0.09 0.08 0.07 0.06 0.06 0.05	8.97% Tata Sons Ltd. 2020 8.65% India Infradebt Ltd 2020 8.44% Can Fin Homes Ltd. 2018 8.65% Power Finance Corpn. Ltd. 2024 7.6% ICICI Bank Ltd. 2023 8.8% Power Grid Corpn. Of India Ltd. 2019 9.1% HDFC Bank Ltd. 2022 8.58% Housing Development Finance Corpn. Ltd. 2018 8.9% Steel Authority Of India Ltd. 2019 8.71% Can Fin Homes Ltd. 2018 9.1% State Bank Of India 2019 9.15% ICICI Bank Ltd. 2022 8.72% Kotak Mahindra Bank Ltd. 2022 8.72% Kotak Mahindra Bank Ltd. 2022 8.93% Power Grid Corpn. Of India Ltd. 2025 9.7% Tata Sons Ltd. 2022 9.18% Tata Sons Ltd. 2020 9.9% NABARD 2017 8.7% Power Finance Corpn. Ltd. 2020 9.9% Tata Sons Ltd. 2024 9.35% Power Grid Corpn. Of India Ltd. 2021 9.9% Tata Sons Ltd. 2024 9.35% Power Grid Corpn. Of India Ltd. 2021 9.9% Tata Motors Ltd. 2020 8.83% Export Import Bank Of India 2023 8.5% NHPC Ltd. 2029 8.82% Rural Electrification Corpn. Ltd. 2023 8.5% NHPC Ltd. 2028 9.6% Hindalco Industries Ltd. 2022 9.05% State Bank Of Hyderabad 2020 8.78% NTPC Ltd. 2020 10.7% HDFC Bank Ltd. 2018 8.14% Nuclear Power Corpn. Of India Ltd. 2026 8.32% Power Grid Corpn. Of India Ltd. 2026 8.32% Power Grid Corpn. Of India Ltd. 2020 8.29% Mahanagar Telephone Nigam Ltd. 2024 9.28% Export Import Bank Of India 2018	0.22 0.22 0.22 0.21 0.21 0.21 0.21 0.18 0.18 0.18 0.18 0.18 0.17 0.16 0.16 0.15 0.15 0.15 0.15 0.15 0.15 0.15 0.15
8.17% Government Of India 2044 8.33% Government Of India 2026 8.97% Government Of India 2030 8.2% Government Of India 2022 8.6% Government Of India 2022 8.6% Government Of India 2019 7.95% Government Of India 2019 7.95% Government Of India 2032 7.46% Government Of India 2032 8.3% Government Of India 2042 8.79% Government Of India 2021 8.15% Government Of India 2021 8.15% Government Of India 2022 6.9% Government Of India 2022 8.88% Government Of India 2022 8.98% Fovernment Of India 2022 8.98% Fovernment Of India 2022 8.98% Fovernment Of India 2019 9.39% Power Finance Corpn. Ltd. 2019 9.47% Power Grid Corpn. Of India Ltd. 2022 9.35% Power Grid Corpn. Of India Ltd. 2021 8.9% Steel Authority Of India Ltd. 2019 9.36% Power Finance Corpn. Ltd. 2018 9.36% Power Finance Corpn. Ltd. 2018 9.36% Power Finance Corpn. Ltd. 2021 Equity HDFC Bank Ltd. ITC Ltd. ICICI Bank Ltd. Housing Development Finance Corpn. Ltd. Reliance Industries Ltd. Infosys Ltd. Kotak Mahindra Bank Ltd. Larsen & Toubro Ltd. S.P. Apparels Limited	8.35 6.87 6.27 5.74 5.22 3.00 3.00 2.42 2.06 1.73 1.72 1.68 1.62 1.58 1.35 0.87 0.86 15.31 4.33 3.36 2.60 1.72 1.60 1.01 0.68 23.30 1.83 1.45 1.16 1.07 1.05 1.03 1.02 0.93 0.70	8.17% Government Of India 2044 7.88% Government Of India 2030 7.95% Government Of India 2032 8.26% Government Of India 2027 8.13% Government Of India 2045 8.28% Government Of India 2027 7.06% Government Of India 2027 7.06% Government Of India 2027 8.3% Government Of India 2022 8.3% Government Of India 2022 8.15% Government Of India 2022 8.2% Government Of India 2022 8.2% Government Of India 2026 7.59% Government Of India 2026 8.22% State Government Of India 2026 8.22% State Government Of India 2026 8.28% Government Of India 2022 6.97% Government Of India 2022 8.2% Government Of India 2022 8.2% Government Of India 2022 8.4% Government Of India 2024 8.79% Government Of India 2024 8.79% Government Of India 2021 8.35% Government Of India 2022 7% Government Of India 2022 8.83% Government Of India 2021 8.35% Government Of India 2021 8.24% Government Of India 2021 8.25% Government Of India 2021 8.26% Government Of India 2021 8.27% Government Of India 2021 8.28% Government Of India 2021 8.29% Government Of India 2020 8.29% Government Of India 2022 8.29% Government Of India 2020 8.29% Government Of India 2022 8.29% Government Of India 2020 8.29% Government Of India 2020	1.49 1.28 1.24 0.99 0.95 0.74 0.66 0.62 0.59 0.54 0.38 0.38 0.37 0.37 0.37 0.37 0.31 0.26 0.25 0.23 0.20 0.19 0.14 0.13 0.12 0.12 0.12 0.12 0.09 0.08 0.07 0.06 0.06 0.05 0.05	8.97% Tata Sons Ltd. 2020 8.65% India Infradebt Ltd 2020 8.44% Can Fin Homes Ltd. 2018 8.65% Power Finance Corpn. Ltd. 2024 7.6% ICICI Bank Ltd. 2023 8.8% Power Grid Corpn. Of India Ltd. 2019 9.1% HDFC Bank Ltd. 2022 8.58% Housing Development Finance Corpn. Ltd. 2018 8.9% Steel Authority Of India Ltd. 2019 9.1% Indian Railway Finance Corpn. Ltd. 2018 8.9% Steel Authority Of India Ltd. 2019 9.17% Can Fin Homes Ltd. 2018 9.1% State Bank Of India 2019 9.15% ICICI Bank Ltd. 2022 8.72% Kotak Mahindra Bank Ltd. 2022 8.73% Power Grid Corpn. Of India Ltd. 2025 9.7% Tata Sons Ltd. 2020 9.9% NABARD 2017 8.7% Power Finance Corpn. Ltd. 2020 9.9% NABARD 2017 8.7% Power Grid Corpn. Of India Ltd. 2021 9.9% Tata Sons Ltd. 2024 9.35% Power Grid Corpn. Of India Ltd. 2021 9.9% Tata Motors Ltd. 2020 8.83% Export Import Bank Of India 2023 8.5% NHPC Ltd. 2029 8.82% Rural Electrification Corpn. Ltd. 2023 8.5% NHPC Ltd. 2029 9.6% Hindalco Industries Ltd. 2022 9.05% State Bank Of Hyderabad 2020 8.78% NTPC Ltd. 2020 10.7% HDFC Bank Ltd. 2018 8.14% Nuclear Power Corpn. Of India Ltd. 2026 8.32% Power Grid Corpn. Of India Ltd. 2020 8.29% Mahanagar Telephone Nigam Ltd. 2024 9.28% Export Import Bank Of India 2018 8.32% Power Grid Corpn. Of India Ltd. 2024	0.22 0.22 0.22 0.21 0.21 0.21 0.21 18 0.20 0.19 0.18 0.18 0.18 0.18 0.17 0.16 0.16 0.15 0.15 0.15 0.15 0.15 0.15 0.15 0.15
8.17% Government Of India 2044 8.33% Government Of India 2026 8.97% Government Of India 2030 8.2% Government Of India 2022 8.6% Government Of India 2022 8.6% Government Of India 2019 7.95% Government Of India 2019 7.95% Government Of India 2032 7.46% Government Of India 2032 8.3% Government Of India 2032 8.3% Government Of India 2042 8.79% Government Of India 2021 8.15% Government Of India 2022 6.9% Government Of India 2022 6.9% Government Of India 2022 8.83% Government Of India 2022 8.88% Government Of India 2022 8.88% Government Of India 2023 8.28% Government Of India 2019 9.39% Power Finance Corpn. Ltd. 2019 9.47% Power Grid Corpn. Of India Ltd. 2022 9.35% Power Grid Corpn. Of India Ltd. 2021 8.9% Steel Authority Of India Ltd. 2019 10.85% Rural Electrification Corpn. Ltd. 2018 9.36% Power Finance Corpn. Ltd. 2018 9.36% Power Finance Corpn. Ltd. 2021 Equity HDFC Bank Ltd. ITC Ltd. ICICI Bank Ltd. Housing Development Finance Corpn. Ltd. Reliance Industries Ltd. Infosys Ltd. Kotak Mahindra Bank Ltd. Larsen & Toubro Ltd. S.P. Apparels Limited Sun Pharmaceutical Inds. Ltd.	8.35 6.87 6.27 5.74 5.22 3.00 3.00 2.42 2.06 1.73 1.72 1.68 1.62 1.58 1.35 0.87 0.86 15.31 4.33 3.36 2.60 1.72 1.60 1.01 0.68 23.30 1.83 1.45 1.16 1.07 1.05 1.03 1.02 0.93 0.70 0.69	8.17% Government Of India 2044 7.88% Government Of India 2030 7.95% Government Of India 2027 8.26% Government Of India 2027 8.13% Government Of India 2045 8.28% Government Of India 2032 8.24% Government Of India 2027 7.06% Government Of India 2027 7.06% Government Of India 2027 7.06% Government Of India 2022 8.28% Government Of India 2022 8.33% Government Of India 2022 8.29% Government Of India 2025 8.33% Government Of India 2025 8.33% Government Of India 2026 7.59% Government Of India 2026 8.22% State Government Of Punjab 2026 8.28% Government Of India 2022 6.97% Government Of India 2022 6.97% Government Of India 2022 8.28% Government Of India 2022 8.32% Government Of India 2022 8.35% Government Of India 2021 8.35% Government Of India 2024 8.79% Government Of India 2021 8.35% Government Of India 2021 8.35% Government Of India 2021 8.35% Government Of India 2021 8.24% Government Of India 2021 8.25% Government Of India 2021 8.26% Government Of India 2021 8.27% Government Of India 2021 8.28% Government Of India 2021 8.29% Government Of India 2020 8.29% Government Of India 2021 8.29% Government Of India 2021 8.29% Government Of India 2021	1.49 1.28 1.24 0.99 0.95 0.74 0.66 0.62 0.62 0.59 0.54 0.38 0.38 0.37 0.37 0.37 0.34 0.31 0.26 0.25 0.23 0.20 0.19 0.14 0.13 0.12 0.12 0.12 0.09 0.08 0.07 0.06 0.06 0.05 0.05	8.97% Tata Sons Ltd. 2020 8.65% India Infradebt Ltd 2020 8.44% Can Fin Homes Ltd. 2018 8.65% Power Finance Corpn. Ltd. 2024 7.6% ICICI Bank Ltd. 2023 8.8% Power Grid Corpn. Of India Ltd. 2019 9.1% HDFC Bank Ltd. 2022 8.58% Housing Development Finance Corpn. Ltd. 2018 9.43% Indian Railway Finance Corpn. Ltd. 2018 8.9% Steel Authority Of India Ltd. 2019 9.11% State Bank Of India 2019 9.15% ICICI Bank Ltd. 2022 8.72% Kotak Mahindra Bank Ltd. 2022 8.72% Kotak Mahindra Bank Ltd. 2022 8.73% Power Grid Corpn. Of India Ltd. 2025 9.7% Tata Sons Ltd. 2022 9.18% Tata Sons Ltd. 2020 9.9% NABARD 2017 8.7% Power Finance Corpn. Ltd. 2020 9.9% Tata Sons Ltd. 2024 9.35% Power Grid Corpn. Of India Ltd. 2021 9.6% LIC Housing Finance Ltd. 2021 9.6% LIC Housing Finance Ltd. 2021 9.83% Export Import Bank Of India 2023 8.5% NHPC Ltd. 2029 8.82% Rural Electrification Corpn. Ltd. 2023 8.5% NHPC Ltd. 2028 9.6% Hindalco Industries Ltd. 2022 9.05% State Bank Of Hyderabad 2020 8.78% NTPC Ltd. 2020 10.7% HDFC Bank Ltd. 2018 8.14% Nuclear Power Corpn. Of India Ltd. 2026 8.29% Mahanagar Telephone Nigam Ltd. 2024 9.28% Export Import Bank Of India 2018 8.32% Power Grid Corpn. Of India Ltd. 2020 8.29% Mahanagar Telephone Nigam Ltd. 2024 9.28% Export Import Bank Of India 2018 8.32% Power Grid Corpn. Of India Ltd. 2020	0.22 0.22 0.22 0.21 0.21 0.21 18 0.20 0.19 0.19 0.18 0.18 0.18 0.18 0.18 0.17 0.16 0.16 0.15 0.15 0.15 0.15 0.15 0.15 0.15 0.15
8.17% Government Of India 2044 8.33% Government Of India 2026 8.97% Government Of India 2022 8.6% Government Of India 2022 8.6% Government Of India 2022 8.6% Government Of India 2019 7.95% Government Of India 2019 7.95% Government Of India 2017 8.32% Government Of India 2017 8.32% Government Of India 2022 8.3% Government Of India 2022 8.79% Government Of India 2022 8.79% Government Of India 2022 8.9% Government Of India 2022 8.8% Government Of India 2022 8.2% Government Of India 2022 8.3% Government Of India 2022 8.3% Government Of India 2022 8.2% Government Of India 2022 8.3% Fower Finance Corpn. Ltd. 2019 9.39% Power Finance Corpn. Of India Ltd. 2021 8.9% Steel Authority Of India Ltd. 2019 10.85% Rural Electrification Corpn. Ltd. 2018 9.36% Power Finance Corpn. Ltd. 2018 9.36% Power Finance Corpn. Ltd. 2021 Equity HDFC Bank Ltd. ITC Ltd. ICICI Bank Ltd. Housing Development Finance Corpn. Ltd. Reliance Industries Ltd. Infosys Ltd. Kotak Mahindra Bank Ltd. Larsen & Toubro Ltd. S.P. Apparels Limited Sun Pharmaceutical Inds. Ltd. Mahindra And Mahindra Ltd.	8.35 6.87 6.27 5.74 5.22 3.00 3.00 2.42 2.06 1.73 1.72 1.68 1.62 1.58 1.35 0.87 0.86 15.31 4.33 3.36 2.60 1.72 1.60 1.01 0.68 23.30 1.83 1.45 1.16 1.07 1.05 1.03 1.02 0.93 0.70 0.69 0.69	8.17% Government Of India 2044 7.88% Government Of India 2030 7.95% Government Of India 2027 8.26% Government Of India 2027 8.13% Government Of India 2024 8.28% Government Of India 2027 7.06% Government Of India 2027 7.06% Government Of India 2027 7.06% Government Of India 2027 8.3% Government Of India 2022 8.2% Government Of India 2022 8.2% Government Of India 2022 8.2% Government Of India 2026 7.59% Government Of India 2026 7.59% Government Of India 2026 8.22% State Government Of Punjab 2026 8.22% State Government Of India 2022 6.97% Government Of India 2022 6.97% Government Of India 2022 6.97% Government Of India 2022 8.2% Government Of India 2022 8.3% Government Of India 2022 8.4% Government Of India 2021 8.35% Government Of India 2021 8.24% Government Of India 2023 7.94% Government Of India 2023 7.94% Government Of India 2023 7.94% Government Of India 2021 10.45% Government Of India 2020 10.18% Government Of India 2020 10.18% Government Of India 2024 8.13% Government Of India 2020 10.18% Government Of India 2024 8.13% Government Of India 2020 10.18% Government Of India 2024 8.13% Government Of India 2026 9.15% Government Of India 2024 8.13% Government Of India 2026 9.15% Government Of India 2021 7.46% Government Of India 2021 7.46% Government Of India 2021 7.46% Government Of India 2021	1.49 1.28 1.24 0.99 0.95 0.74 0.66 0.62 0.59 0.54 0.38 0.38 0.37 0.37 0.34 0.31 0.26 0.25 0.23 0.20 0.19 0.14 0.13 0.12 0.12 0.09 0.08 0.07 0.06 0.06 0.05 0.05 0.05	8.97% Tata Sons Ltd. 2020 8.65% India Infradebt Ltd 2020 8.44% Can Fin Homes Ltd. 2018 8.65% Power Finance Corpn. Ltd. 2024 7.6% ICICI Bank Ltd. 2023 8.8% Power Grid Corpn. Of India Ltd. 2019 9.1% HDFC Bank Ltd. 2022 8.58% Housing Development Finance Corpn. Ltd. 2018 9.43% Indian Railway Finance Corpn. Ltd. 2018 8.9% Steel Authority Of India Ltd. 2019 8.71% Can Fin Homes Ltd. 2018 9.1% State Bank Of India 2019 9.15% ICICI Bank Ltd. 2022 8.72% Kotak Mahindra Bank Ltd. 2022 8.93% Power Grid Corpn. Of India Ltd. 2025 9.7% Tata Sons Ltd. 2022 9.18% Tata Sons Ltd. 2020 9.9% NABARD 2017 8.7% Power Finance Corpn. Ltd. 2020 9.9% Tata Sons Ltd. 2024 9.35% Power Grid Corpn. Of India Ltd. 2021 9.9% Tata Motors Ltd. 2020 9.9% Tata Sons Ltd. 2020 9.9% Tata Motors Ltd. 2020 9.83% Export Import Bank Of India 2023 8.5% NHPC Ltd. 2029 8.82% Rural Electrification Corpn. Ltd. 2023 8.5% NHPC Ltd. 2029 9.05% State Bank Of Hyderabad 2020 8.78% NTPC Ltd. 2020 10.7% HDFC Bank Ltd. 2018 8.14% Nuclear Power Corpn. Of India Ltd. 2026 8.29% Mahanagar Telephone Nigam Ltd. 2024 9.28% Export Import Bank Of India 2018 8.32% Power Grid Corpn. Of India Ltd. 2020 8.29% Mahanagar Telephone Nigam Ltd. 2024 9.28% Export Import Bank Of India 2018 8.32% Power Grid Corpn. Of India Ltd. 2020 8.29% Mahanagar Telephone Nigam Ltd. 2024 9.28% Export Import Bank Of India 2018 8.32% Power Grid Corpn. Of India Ltd. 2020 8.29% Mahanagar Telephone Nigam Ltd. 2024 9.28% Export Import Bank Of India 2018 8.32% Power Grid Corpn. Of India Ltd. 2020 8.29% L&T Housing Finance 2020 8.3% Rural Electrification Corpn. Ltd. 2025	0.22 0.22 0.22 0.21 0.21 0.21 0.21 18 0.20 0.19 0.18 0.18 0.18 0.18 0.18 0.17 0.17 0.16 0.16 0.15 0.15 0.15 0.15 0.15 0.15 0.15 0.15
8.17% Government Of India 2044 8.33% Government Of India 2026 8.97% Government Of India 2030 8.2% Government Of India 2022 8.6% Government Of India 2022 8.6% Government Of India 2019 7.95% Government Of India 2019 7.95% Government Of India 2032 7.46% Government Of India 2032 8.3% Government Of India 2032 8.3% Government Of India 2042 8.79% Government Of India 2021 8.15% Government Of India 2021 8.15% Government Of India 2022 6.9% Government Of India 2022 8.08% Government Of India 2022 8.08% Government Of India 2022 8.08% Government Of India 2022 8.28% Government Of India 2023 8.28% Government Of India 2023 8.28% Government Of India 2023 8.28% Government Of India 2022 9.35% Power Finance Corpn. Ltd. 2019 9.47% Power Grid Corpn. Of India Ltd. 2022 9.35% Power Grid Corpn. Of India Ltd. 2021 8.9% Steel Authority Of India Ltd. 2019 10.85% Rural Electrification Corpn. Ltd. 2018 9.36% Power Finance Corpn. Ltd. 2018 9.36% Power Finance Corpn. Ltd. 2021 Equity HDFC Bank Ltd. ITC Ltd. ICICI Bank Ltd. Housing Development Finance Corpn. Ltd. Reliance Industries Ltd. Infosys Ltd. Kotak Mahindra Bank Ltd. Larsen & Toubro Ltd. S.P. Apparels Limited Sun Pharmaceutical Inds. Ltd. Mahindra And Mahindra Ltd. Tata Motors Ltd. Axis Bank Ltd. Ujjivan Financial Services Ltd	8.35 6.87 6.27 5.74 5.22 3.00 3.00 2.42 2.06 1.73 1.72 1.68 1.62 1.58 1.35 0.87 0.86 15.31 4.33 3.36 2.60 1.72 1.60 1.01 0.68 23.30 1.83 1.45 1.16 1.07 1.05 1.03 1.02 0.93 0.70 0.69 0.69 0.69 0.69 0.62 0.52 0.51	8.17% Government Of India 2044 7.88% Government Of India 2030 7.95% Government Of India 2032 8.26% Government Of India 2027 8.13% Government Of India 2045 8.28% Government Of India 2032 8.24% Government Of India 2027 7.06% Government Of India 2027 7.06% Government Of India 2027 8.3% Government Of India 2022 8.2% Government Of India 2022 8.2% Government Of India 2022 8.2% Government Of India 2026 7.59% Government Of India 2026 7.59% Government Of India 2026 8.22% State Government Of India 2022 6.97% Government Of India 2022 6.97% Government Of India 2022 6.97% Government Of India 2022 5.64% Government Of India 2022 5.64% Government Of India 2022 5.64% Government Of India 2022 8.35% Government Of India 2021 8.35% Government Of India 2021 8.35% Government Of India 2021 8.36% Government Of India 2021 8.28% Government Of India 2021 8.29% Government Of India 2023 7.94% Government Of India 2021 10.45% Government Of India 2020 10.18% Government Of India 2024 8.13% Government Of India 2020 10.18% Government Of India 2024 8.13% Government Of India 2024 8.13% Government Of India 2024 8.13% Government Of India 2021 10.45% Government Of India 2025 10.55% Government Of India 2021	1.49 1.28 1.24 0.99 0.95 0.74 0.66 0.62 0.59 0.54 0.38 0.38 0.37 0.37 0.34 0.31 0.26 0.25 0.23 0.20 0.19 0.14 0.13 0.12 0.12 0.09 0.08 0.07 0.06 0.05 0.05 0.05 0.05 0.05	8.97% Tata Sons Ltd. 2020 8.65% India Infradebt Ltd 2020 8.44% Can Fin Homes Ltd. 2018 8.65% Power Finance Corpn. Ltd. 2024 7.6% ICICI Bank Ltd. 2023 8.8% Power Grid Corpn. Of India Ltd. 2019 9.1% HDFC Bank Ltd. 2022 8.58% Housing Development Finance Corpn. Ltd. 2018 9.43% Indian Railway Finance Corpn. Ltd. 2018 8.9% Steel Authority Of India Ltd. 2019 8.71% Can Fin Homes Ltd. 2018 9.1% State Bank Of India 2019 9.15% ICICI Bank Ltd. 2022 8.72% Kotak Mahindra Bank Ltd. 2022 8.93% Power Grid Corpn. Of India Ltd. 2025 9.7% Tata Sons Ltd. 2022 9.18% Tata Sons Ltd. 2020 9.9% NABARD 2017 8.7% Power Finance Corpn. Ltd. 2020 9.9% Tata Sons Ltd. 2024 9.35% Power Grid Corpn. Of India Ltd. 2021 9.9% Tata Sons Ltd. 2024 9.35% Power Grid Corpn. Of India Ltd. 2021 9.9% Tata Motors Ltd. 2020 8.83% Export Import Bank Of India 2023 8.5% NHPC Ltd. 2029 8.82% Rural Electrification Corpn. Ltd. 2023 8.5% NHPC Ltd. 2029 9.6% Hindalco Industries Ltd. 2022 9.05% State Bank Of Hyderabad 2020 8.78% NTPC Ltd. 2020 10.7% HDFC Bank Ltd. 2018 8.14% Nuclear Power Corpn. Of India Ltd. 2026 8.32% Power Grid Corpn. Of India Ltd. 2024 9.28% Export Import Bank Of India Ltd. 2020 8.29% Mahanagar Telephone Nigam Ltd. 2024 9.28% Export Import Bank Of India Ltd. 2020 8.29% Mahanagar Telephone Nigam Ltd. 2024 9.28% Export Import Bank Of India Ltd. 2025 9.29% L&T Housing Finance 2020 8.3% Rural Electrification Corpn. Ltd. 2025 9.2% L&T Housing Finance 2020 8.3% Rural Electrification Corpn. Ltd. 2025 9.2% L&T Housing Finance 2020	0.22 0.22 0.22 0.21 0.21 0.21 0.21 18 0.20 0.19 0.18 0.18 0.18 0.18 0.18 0.17 0.16 0.16 0.15 0.15 0.15 0.15 0.15 0.15 0.15 0.15
8.17% Government Of India 2044 8.33% Government Of India 2026 8.97% Government Of India 2022 8.6% Government Of India 2022 8.6% Government Of India 2029 5.64% Government Of India 2019 7.95% Government Of India 2017 7.95% Government Of India 2017 8.32% Government Of India 2021 8.3% Government Of India 2022 8.3% Government Of India 2022 8.79% Government Of India 2021 8.15% Government Of India 2022 8.9% Government Of India 2022 8.88% Government Of India 2022 8.89% Government Of India 2022 8.9% Export Import Bank Of India 2019 9.39% Power Finance Corpn. Ltd. 2019 9.47% Power Grid Corpn. Of India Ltd. 2021 8.9% Steel Authority Of India Ltd. 2019 9.85% Rural Electrification Corpn. Ltd. 2018 9.36% Power Finance Corpn. Ltd. 2018	8.35 6.87 6.27 5.74 5.22 3.00 3.00 2.42 2.06 1.73 1.72 1.68 1.62 1.58 1.35 0.87 0.86 15.31 4.33 3.36 2.60 1.72 1.60 1.01 0.68 23.30 1.83 1.45 1.16 1.07 1.05 1.03 1.02 0.93 0.70 0.69 0.69 0.69 0.69 0.69 0.69 0.652 0.51 0.50	8.17% Government Of India 2044 7.88% Government Of India 2030 7.95% Government Of India 2032 8.26% Government Of India 2027 8.13% Government Of India 2045 8.28% Government Of India 2032 8.24% Government Of India 2027 7.06% Government Of India 2027 7.06% Government Of India 2027 8.3% Government Of India 2022 8.15% Government Of India 2022 8.2% Government Of India 2022 8.2% Government Of India 2026 7.59% Government Of India 2026 8.22% State Government Of India 2026 8.22% State Government Of India 2022 6.97% Government Of India 2022 6.8.2% Government Of India 2022 8.38% Government Of India 2022 8.4% Government Of India 2021 8.35% Government Of India 2021 8.24% Government Of India 2021 8.25% Government Of India 2021 9.45% Government Of India 2021 10.45% Government Of India 2020 10.18% Government Of India 2020 10.18% Government Of India 2022 6.05% Government Of India 2021 7.8% Government Of India 2021 7.8% Government Of India 2017 7.8% Government Of India 2017 7.8% Government Of India 2018 8.3% Government Of India 2021 6.25% Government Of India 2021	1.49 1.28 1.24 0.99 0.95 0.74 0.66 0.62 0.62 0.59 0.54 0.38 0.38 0.37 0.37 0.37 0.34 0.31 0.26 0.25 0.23 0.20 0.19 0.14 0.13 0.12 0.12 0.12 0.09 0.08 0.07 0.06 0.05 0.05 0.05 0.05 0.05 0.05 0.05	8.97% Tata Sons Ltd. 2020 8.65% India Infradebt Ltd 2020 8.44% Can Fin Homes Ltd. 2018 8.65% Power Finance Corpn. Ltd. 2024 7.6% ICICI Bank Ltd. 2023 8.8% Power Grid Corpn. Of India Ltd. 2019 9.1% HDFC Bank Ltd. 2022 8.58% Housing Development Finance Corpn. Ltd. 2018 9.43% Indian Railway Finance Corpn. Ltd. 2018 8.9% Steel Authority Of India Ltd. 2019 9.17% Can Fin Homes Ltd. 2018 9.18 State Bank Of India 2019 9.15% ICICI Bank Ltd. 2022 8.72% Kotak Mahindra Bank Ltd. 2022 8.93% Power Grid Corpn. Of India Ltd. 2025 9.7% Tata Sons Ltd. 2022 9.18% Tata Sons Ltd. 2020 9.9% NABARD 2017 8.7% Power Finance Corpn. Ltd. 2020 9.9% Tata Sons Ltd. 2024 9.35% Power Grid Corpn. Of India Ltd. 2021 9.6% LIC Housing Finance Ltd. 2021 9.9% Tata Motors Ltd. 2020 8.83% Export Import Bank Of India 2023 8.5% NHPC Ltd. 2029 8.82% Rural Electrification Corpn. Ltd. 2023 9.6% Hindalco Industries Ltd. 2022 9.05% State Bank Of Hyderabad 2020 8.78% NTPC Ltd. 2020 10.7% HDFC Bank Ltd. 2018 8.14% Nuclear Power Corpn. Of India Ltd. 2026 8.32% Power Grid Corpn. Of India Ltd. 2026 8.32% Power Grid Corpn. Of India Ltd. 2020 9.28% Export Import Bank Of India 2018 8.34% Nuclear Power Corpn. Of India Ltd. 2020 9.28% Export Import Bank Of India Ltd. 2020 9.28% Export Import Bank Of India Ltd. 2020 9.28% Export Import Bank Of India Ltd. 2020 9.29% Mahanagar Telephone Nigam Ltd. 2024 9.28% Export Import Bank Of India Ltd. 2025 9.29% L&T Housing Finance 2020 8.23% Rural Electrification Corpn. Ltd. 2025 9.29% Rural Electrification Corpn. Ltd. 2025	0.22 0.22 0.22 0.21 0.21 0.21 0.21 0.29 0.19 0.18 0.18 0.18 0.18 0.17 0.17 0.16 0.16 0.15 0.15 0.15 0.15 0.15 0.15 0.15 0.15
8.17% Government Of India 2044 8.33% Government Of India 2026 8.97% Government Of India 2022 8.6% Government Of India 2022 8.6% Government Of India 2019 7.95% Government Of India 2019 7.95% Government Of India 2032 7.46% Government Of India 2032 7.46% Government Of India 2032 8.3% Government Of India 2042 8.79% Government Of India 2042 8.79% Government Of India 2021 8.15% Government Of India 2022 6.9% Government Of India 2022 8.88% Government Of India 2022 8.89% Government Of India 2022 8.89% Government Of India 2022 8.89% Fover India 2032 Corporate Debt 9% Export Import Bank Of India 2019 9.39% Power Finance Corpn. Ltd. 2019 9.47% Power Grid Corpn. Of India Ltd. 2022 9.35% Power Grid Corpn. Of India Ltd. 2021 8.9% Steel Authority Of India Ltd. 2019 10.85% Rural Electrification Corpn. Ltd. 2018 9.36% Power Finance Corpn. Ltd. 2018 9.36% Power Finance Corpn. Ltd. 2021 Equity HDFC Bank Ltd. ITC Ltd. ICICI Bank Ltd. Housing Development Finance Corpn. Ltd. Reliance Industries Ltd. Infosys Ltd. Kotak Mahindra Bank Ltd. Larsen & Toubro Ltd. S.P. Apparels Limited Sun Pharmaceutical Inds. Ltd. Mahindra And Mahindra Ltd. Tata Motors Ltd. Axis Bank Ltd. Ujijivan Financial Services Ltd State Bank Of India Maruti Suzuki India Ltd.	8.35 6.87 6.27 5.74 5.22 3.00 3.00 2.42 2.06 1.73 1.72 1.68 1.62 1.58 1.35 0.87 0.86 15.31 4.33 3.36 2.60 1.72 1.60 1.01 0.68 23.30 1.83 1.45 1.16 1.07 1.05 1.03 1.02 0.93 0.70 0.69 0.69 0.69 0.69 0.69 0.62 0.52 0.51 0.50 0.49	8.17% Government Of India 2044 7.88% Government Of India 2030 7.95% Government Of India 2027 8.26% Government Of India 2027 8.13% Government Of India 2045 8.28% Government Of India 2027 7.06% Government Of India 2027 7.06% Government Of India 2027 7.06% Government Of India 2027 8.3% Government Of India 2022 8.15% Government Of India 2022 8.28% Government Of India 2022 8.29% Government Of India 2026 7.59% Government Of India 2026 8.22% State Government Of India 2026 8.22% State Government Of India 2026 8.22% Government Of India 2022 6.97% Government Of India 2022 6.97% Government Of India 2022 6.97% Government Of India 2022 6.8.2% Government Of India 2022 6.8.2% Government Of India 2022 7.564% Government Of India 2021 8.35% Government Of India 2021 8.24% Government Of India 2033 9.63% State Government Of India 2033 9.63% State Government Of India 2021 10.45% Government Of India 2020 10.18% Government Of India 2020 10.18% Government Of India 2020 10.18% Government Of India 2022 6.05% Government Of India 2022 6.05% Government Of India 2019 7.46% Government Of India 2019 7.46% Government Of India 2011 8.3% Government Of India 2021 6.25% Government Of India 2021 6.25% Government Of India 2018 8.3% Government Of India 2021 6.25% Government Of India 2021	1.49 1.28 1.24 0.99 0.95 0.74 0.66 0.62 0.59 0.54 0.38 0.38 0.37 0.37 0.37 0.37 0.31 0.26 0.25 0.23 0.20 0.19 0.14 0.13 0.12 0.12 0.12 0.09 0.08 0.07 0.06 0.05 0.05 0.05 0.05 0.05 0.05 0.04 0.03	8.97% Tata Sons Ltd. 2020 8.65% India Infradebt Ltd 2020 8.44% Can Fin Homes Ltd. 2018 8.65% Power Finance Corpn. Ltd. 2024 7.6% ICICI Bank Ltd. 2023 8.8% Power Grid Corpn. Of India Ltd. 2019 9.1% HDFC Bank Ltd. 2022 8.58% Housing Development Finance Corpn. Ltd. 2018 8.9% Steel Authority Of India Ltd. 2019 9.1% Indian Railway Finance Corpn. Ltd. 2018 8.9% Steel Authority Of India Ltd. 2019 8.71% Can Fin Homes Ltd. 2018 9.1% State Bank Of India 2019 9.15% ICICI Bank Ltd. 2022 8.72% Kotak Mahindra Bank Ltd. 2022 8.93% Power Grid Corpn. Of India Ltd. 2025 9.7% Tata Sons Ltd. 2020 9.9% NABARD 2017 8.7% Power Finance Corpn. Ltd. 2020 9.9% NABARD 2017 8.7% Power Grid Corpn. Of India Ltd. 2021 9.9% Tata Sons Ltd. 2024 9.35% Power Grid Corpn. Of India Ltd. 2021 9.9% Tata Motors Ltd. 2020 8.83% Export Import Bank Of India 2023 8.5% NHPC Ltd. 2029 8.82% Rural Electrification Corpn. Ltd. 2023 8.5% NHPC Ltd. 2029 9.6% State Bank Of Hyderabad 2020 8.78% NTPC Ltd. 2020 10.7% HDFC Bank Ltd. 2018 8.14% Nuclear Power Corpn. Of India Ltd. 2026 8.32% Power Grid Corpn. Of India Ltd. 2020 8.29% Mahanagar Telephone Nigam Ltd. 2024 9.28% Export Import Bank Of India 2018 8.32% Power Grid Corpn. Of India Ltd. 2025 9.2% L&T Housing Finance 2020 8.33% Rural Electrification Corpn. Ltd. 2025 9.29% L&T Housing Finance 2020 8.33% Rural Electrification Corpn. Ltd. 2025 9.29% Power Grid Corpn. Of India Ltd. 2025 9.29% Power Grid Corpn. Of India Ltd. 2025 9.29% Rural Electrification Corpn. Ltd. 2025	0.22 0.22 0.22 0.21 0.21 0.21 0.21 0.29 0.18 0.18 0.18 0.18 0.18 0.17 0.16 0.16 0.15 0.15 0.15 0.15 0.15 0.15 0.15 0.15
8.17% Government Of India 2044 8.33% Government Of India 2026 8.97% Government Of India 2022 8.6% Government Of India 2022 8.6% Government Of India 2022 8.6% Government Of India 2019 7.95% Government Of India 2019 7.95% Government Of India 2032 7.46% Government Of India 2032 8.3% Government Of India 2042 8.79% Government Of India 2042 8.79% Government Of India 2021 8.15% Government Of India 2021 8.15% Government Of India 2022 6.9% Government Of India 2022 8.88% Government Of India 2022 8.88% Government Of India 2022 8.88% Government Of India 2022 8.28% Government Of India 2022 8.28% Government Of India 2022 8.9% Fower India 2032 8.28% Government Of India 2022 8.9% Sovernment Of India 2022 8.9% Sovernment Of India 2022 8.9% Fower Finance Corpn. Ltd. 2019 9.39% Power Finance Corpn. Of India Ltd. 2022 9.35% Power Grid Corpn. Of India Ltd. 2021 8.9% Steel Authority Of India Ltd. 2018 8.36% Power Finance Corpn. Ltd. 2021 8.30% Romanda Ltd. 2021 8.30% Romanda Roman	8.35 6.87 6.27 5.74 5.22 3.00 3.00 2.42 2.06 1.73 1.72 1.68 1.62 1.58 1.35 0.87 0.86 15.31 4.33 3.36 2.60 1.72 1.60 1.01 0.68 23.30 1.83 1.45 1.16 1.07 1.05 1.03 1.02 0.93 0.70 0.69 0.69 0.62 0.52 0.51 0.50 0.49 0.47	8.17% Government Of India 2044 7.88% Government Of India 2030 7.95% Government Of India 2027 8.26% Government Of India 2027 8.13% Government Of India 2024 8.28% Government Of India 2032 8.24% Government Of India 2027 7.06% Government Of India 2027 7.06% Government Of India 2027 8.3% Government Of India 2022 8.3% Government Of India 2022 8.2% Government Of India 2022 8.2% Government Of India 2025 8.33% Government Of India 2026 7.59% Government Of India 2026 8.22% State Government Of Punjab 2026 8.22% State Government Of India 2022 6.97% Government Of India 2022 6.97% Government Of India 2022 5.64% Government Of India 2022 5.64% Government Of India 2021 8.35% Government Of India 2024 8.79% Government Of India 2024 8.79% Government Of India 2021 8.35% Government Of India 2021 8.35% Government Of India 2021 8.35% Government Of India 2021 8.24% Government Of India 2021 8.13% Government Of India 2021 8.13% Government Of India 2020 10.18% Government Of India 2021 8.13% Government Of India 2021 8.25% Government Of India 2021 8.25% Government Of India 2021 8.25% Government Of India 2021 8.33% Government Of India 2021 8.33% Government Of India 2021 8.34% Government Of India 2021 8.35% Government Of India 2021 8.36% Government Of India 2021 8.37% Government Of India 2021 8.38% Government Of India 2021 8.39% Government Of India 2021	1.49 1.28 1.24 0.99 0.95 0.74 0.66 0.62 0.62 0.59 0.54 0.38 0.38 0.37 0.37 0.37 0.34 0.31 0.26 0.25 0.23 0.20 0.19 0.14 0.13 0.12 0.12 0.12 0.09 0.08 0.07 0.06 0.06 0.05 0.05 0.05 0.05 0.05 0.05	8.97% Tata Sons Ltd. 2020 8.65% India Infradebt Ltd 2020 8.44% Can Fin Homes Ltd. 2018 8.65% Power Finance Corpn. Ltd. 2024 7.6% ICICI Bank Ltd. 2023 8.8% Power Grid Corpn. Of India Ltd. 2019 9.1% HDFC Bank Ltd. 2022 8.58% Housing Development Finance Corpn. Ltd. 2018 8.9% Steel Authority Of India Ltd. 2019 9.17% Can Fin Homes Ltd. 2018 9.18 State Bank Of India 2019 9.15% ICICI Bank Ltd. 2022 8.72% Kotak Mahindra Bank Ltd. 2022 8.72% Kotak Mahindra Bank Ltd. 2022 9.7% Tata Sons Ltd. 2020 9.9% NABARD 2017 8.7% Power Grid Corpn. Of India Ltd. 2025 9.9% NABARD 2017 8.7% Power Grid Corpn. Of India Ltd. 2021 9.9% Tata Sons Ltd. 2024 9.35% Power Grid Corpn. Of India Ltd. 2021 9.9% Tata Sons Ltd. 2024 9.35% Power Grid Corpn. Of India Ltd. 2021 9.9% Tata Motors Ltd. 2020 8.83% Export Import Bank Of India 2023 8.5% NHPC Ltd. 2029 8.82% Rural Electrification Corpn. Ltd. 2023 8.5% NHPC Ltd. 2029 9.6% State Bank Of Hyderabad 2020 8.78% NTPC Ltd. 2020 10.7% HDFC Bank Ltd. 2018 8.14% Nuclear Power Corpn. Of India Ltd. 2026 8.32% Power Grid Corpn. Of India Ltd. 2020 8.29% Mahanagar Telephone Nigam Ltd. 2024 9.28% Export Import Bank Of India 2018 8.32% Power Grid Corpn. Of India Ltd. 2026 8.32% Power Grid Corpn. Of India Ltd. 2025 9.2% L&T Housing Finance 2020 8.33% Rural Electrification Corpn. Ltd. 2025 9.2% L&T Housing Finance 2020 8.33% Rural Electrification Corpn. Ltd. 2025 9.2% L&T Housing Finance 2020 8.33% Rural Electrification Corpn. Ltd. 2025 9.2% L&T Housing Finance 2020 8.33% Rural Electrification Corpn. Ltd. 2025 9.2% L&T Housing Finance 2020 8.33% Rural Electrification Corpn. Ltd. 2025 9.2% L&T Housing Finance 2020 8.33% Rural Electrification Corpn. Ltd. 2025 9.2% L&T Housing Finance 2020	0.22 0.22 0.22 0.21 0.21 0.21 18 0.20 0.19 0.19 0.18 0.18 0.18 0.18 0.17 0.16 0.16 0.15 0.15 0.15 0.15 0.15 0.15 0.15 0.15
8.17% Government Of India 2044 8.33% Government Of India 2026 8.97% Government Of India 2022 8.6% Government Of India 2022 8.6% Government Of India 2019 7.95% Government Of India 2019 7.95% Government Of India 2032 7.46% Government Of India 2032 7.46% Government Of India 2032 8.3% Government Of India 2042 8.79% Government Of India 2042 8.79% Government Of India 2021 8.15% Government Of India 2022 6.9% Government Of India 2022 8.88% Government Of India 2022 8.89% Government Of India 2022 8.89% Government Of India 2022 8.89% Fover India 2032 Corporate Debt 9% Export Import Bank Of India 2019 9.39% Power Finance Corpn. Ltd. 2019 9.47% Power Grid Corpn. Of India Ltd. 2022 9.35% Power Grid Corpn. Of India Ltd. 2021 8.9% Steel Authority Of India Ltd. 2019 10.85% Rural Electrification Corpn. Ltd. 2018 9.36% Power Finance Corpn. Ltd. 2018 9.36% Power Finance Corpn. Ltd. 2021 Equity HDFC Bank Ltd. ITC Ltd. ICICI Bank Ltd. Housing Development Finance Corpn. Ltd. Reliance Industries Ltd. Infosys Ltd. Kotak Mahindra Bank Ltd. Larsen & Toubro Ltd. S.P. Apparels Limited Sun Pharmaceutical Inds. Ltd. Mahindra And Mahindra Ltd. Tata Motors Ltd. Axis Bank Ltd. Ujijivan Financial Services Ltd State Bank Of India Maruti Suzuki India Ltd.	8.35 6.87 6.27 5.74 5.22 3.00 3.00 2.42 2.06 1.73 1.72 1.68 1.62 1.58 1.35 0.87 0.86 15.31 4.33 3.36 2.60 1.72 1.60 1.01 0.68 23.30 1.83 1.45 1.16 1.07 1.05 1.03 1.02 0.93 0.70 0.69 0.69 0.69 0.69 0.69 0.62 0.52 0.51 0.50 0.49	8.17% Government Of India 2044 7.88% Government Of India 2030 7.95% Government Of India 2027 8.26% Government Of India 2027 8.13% Government Of India 2024 8.28% Government Of India 2027 7.06% Government Of India 2027 7.06% Government Of India 2027 7.06% Government Of India 2027 8.38% Government Of India 2022 8.28% Government Of India 2022 8.29% Government Of India 2022 8.29% Government Of India 2025 8.33% Government Of India 2026 7.59% Government Of India 2026 8.22% State Government Of India 2026 8.22% State Government Of India 2022 6.97% Government Of India 2022 8.29% Government Of India 2022 8.38% Government Of India 2022 8.479% Government Of India 2021 8.35% Government Of India 2021 8.35% Government Of India 2021 8.35% Government Of India 2021 8.36% Government Of India 2021 8.24% Government Of India 2023 7.94% Government Of India 2023 7.94% Government Of India 2023 7.94% Government Of India 2021 10.45% Government Of India 2020 10.18% Government Of India 2021 6.25% Government Of India 2021 6.25% Government Of India 2021 6.25% Government Of India 2019 7.46% Government Of India 2019 7.46% Government Of India 2021 6.25% Government Of India 2021 6.25% Government Of India 2018 8.3% Government Of India 2021 6.25% Government Of India 2023 6.24% Government Of India 2023	1.49 1.28 1.24 0.99 0.95 0.74 0.66 0.62 0.59 0.54 0.38 0.38 0.37 0.37 0.34 0.31 0.26 0.25 0.23 0.20 0.19 0.14 0.13 0.12 0.12 0.09 0.08 0.07 0.06 0.06 0.05 0.05 0.05 0.05 0.05 0.05	8.97% Tata Sons Ltd. 2020 8.65% India Infradebt Ltd 2020 8.44% Can Fin Homes Ltd. 2018 8.65% Power Finance Corpn. Ltd. 2024 7.6% ICICI Bank Ltd. 2023 8.8% Power Grid Corpn. Of India Ltd. 2019 9.1% HDFC Bank Ltd. 2022 8.58% Housing Development Finance Corpn. Ltd. 2018 8.9% Steel Authority Of India Ltd. 2019 9.1% Indian Railway Finance Corpn. Ltd. 2018 8.9% Steel Authority Of India Ltd. 2019 8.71% Can Fin Homes Ltd. 2018 9.1% State Bank Of India 2019 9.15% ICICI Bank Ltd. 2022 8.72% Kotak Mahindra Bank Ltd. 2022 8.93% Power Grid Corpn. Of India Ltd. 2025 9.7% Tata Sons Ltd. 2020 9.9% NABARD 2017 8.7% Power Finance Corpn. Ltd. 2020 9.9% NABARD 2017 8.7% Power Grid Corpn. Of India Ltd. 2021 9.9% Tata Sons Ltd. 2024 9.35% Power Grid Corpn. Of India Ltd. 2021 9.9% Tata Motors Ltd. 2020 8.83% Export Import Bank Of India 2023 8.5% NHPC Ltd. 2029 8.82% Rural Electrification Corpn. Ltd. 2023 8.5% NHPC Ltd. 2029 9.6% State Bank Of Hyderabad 2020 8.78% NTPC Ltd. 2020 10.7% HDFC Bank Ltd. 2018 8.14% Nuclear Power Corpn. Of India Ltd. 2026 8.32% Power Grid Corpn. Of India Ltd. 2020 8.29% Mahanagar Telephone Nigam Ltd. 2024 9.28% Export Import Bank Of India 2018 8.32% Power Grid Corpn. Of India Ltd. 2025 9.2% L&T Housing Finance 2020 8.33% Rural Electrification Corpn. Ltd. 2025 9.29% L&T Housing Finance 2020 8.33% Rural Electrification Corpn. Ltd. 2025 9.29% Power Grid Corpn. Of India Ltd. 2025 9.29% Power Grid Corpn. Of India Ltd. 2025 9.29% Rural Electrification Corpn. Ltd. 2025	0.22 0.22 0.22 0.21 0.21 0.21 0.21 0.29 0.18 0.18 0.18 0.18 0.18 0.17 0.16 0.16 0.15 0.15 0.15 0.15 0.15 0.15 0.15 0.15



9.8% State Bank Of Mysore 2017	0.15	9.25% Power Grid Corpn. Of India Ltd. 2020	0.07	9.65% Cholamandalam Investment And	
9.95% Tata Motors Ltd. 2020	0.15	7.93% Power Grid Corpn. Of India Ltd. 2026	0.07	Finance Co. Ltd. 2018	0.02
10.1% HDB Financial Services Ltd 2017	0.15	7.93% Power Grid Corpn. Of India Ltd. 2024	0.07	9.057% L&T Infrastructure Finance Ltd. 2017	0.02
8.9% Sundaram Finance Ltd. 2018	0.15	7.93% Power Grid Corpn. Of India Ltd. 2018	0.07	8.49% L&T Infra Debt Fund Limited 2025	0.02
9.75% Punjab National Bank 2017	0.15	7.93% Power Grid Corpn. Of India Ltd. 2027	0.07	10.1% Power Grid Corpn. Of India Ltd. 2021	0.02
9.4% Vedanta Limited 2022	0.15	7.93% Power Grid Corpn. Of India Ltd. 2025	0.07	9.25% Power Grid Corpn. Of India Ltd. 2019	0.02
8.96% Hero Fincorp Ltd 2018	0.15	10.4% Punjab National Bank 2017	0.07	9.5% Housing Development Finance Corpn. Ltd. 201	
8.35% Petronet LNG Ltd. 2018	0.15	· ·	0.07	9.36% Power Finance Corpn. Ltd. 2021	0.01
8.8% ICICI Home Finance Co. Ltd. 2017	0.15	9.33% NABARD 2017	0.07	National Housing Bank 2019	0.01
8.07% Energy Efficiency Services Limited 2021	0.14	8.99% Tata Capital Financial Services Limited 2017	0.07	NABARD 2017	0.01
9.7% Power Finance Corpn. Ltd. 2018	0.14	7.93% Power Grid Corpn. Of India Ltd. 2017	0.07	9.9% Housing Development Finance Corpn. Ltd. 202	
9.23% LIC Housing Finance Ltd. 2022	0.14	9.64% Power Grid Corpn. Of India Ltd. 2019	0.07	NABARD 2018	0.01
8.81% HDB Financial Services Ltd 2018	0.14	9.18% Housing Development Finance Corpn. Ltd. 2018		8.65% NTPC Ltd. 2019	0.01
8.95% HDFC Bank Ltd. 2022	0.14	10.6% Indian Railway Finance Corpn. Ltd. 2018	0.07	10.5% AU Financiers (India) Limited 2019	0.01
9.85% State Bank Of Bikaner And Jaipur 2018	0.14	7.25% Nuclear Power Corpn. Of India Ltd. 2027	0.07	9.25% Power Grid Corpn. Of India Ltd. 2017	0.01
9.44% Power Finance Corpn. Ltd. 2021	0.13	7.25% Nuclear Power Corpn. Of India Ltd. 2028	0.07	9.96% Power Finance Corpn. Ltd. 2017	0.01
9% Punjab National Bank 2019	0.13	7.25% Nuclear Power Corpn. Of India Ltd. 2029	0.07	9.04% Rural Electrification Corpn. Ltd. 2019	0.003
9.75% Rural Electrification Corpn. Ltd. 2021	0.13	7.25% Nuclear Power Corpn. Of India Ltd. 2030	0.07	8.4% Power Grid Corpn. Of India Ltd. 2023	0.002
9.45% LIC Housing Finance Ltd. 2022	0.12	9.95% State Bank Of Hyderabad 2018	0.07	8.7% Sundaram Finance Ltd. 2017	0.001
8.84% Power Grid Corpn. Of India Ltd. 2019	0.12	9.39% Rural Electrification Corpn. Ltd. 2019		Equity	31.12
8.68% National Capital Region Planning Board 2020	0.12 0.11	7.25% Nuclear Power Corpn. Of India Ltd. 2031	0.07	ITC Ltd.	2.23
8.14% Nuclear Power Corpn. Of India Ltd. 2027 8.13% Power Grid Corpn. Of India Ltd. 2026	0.11	8.32% Power Grid Corpn. Of India Ltd. 2030 10% HDB Financial Services Ltd 2019	0.07	HDFC Bank Ltd.	2.11
8.13% Power Grid Corpn. Of India Ltd. 2023	0.11	7.93% Power Grid Corpn. Of India Ltd. 2028	0.07	Infosys Ltd.	2.11
8.13% Power Grid Corpn. Of India Ltd. 2024	0.11	8% Mahindra Vehicle Manufacturers Limited 2017	0.07	Reliance Industries Ltd.	2.11
8.13% Power Grid Corpn. Of India Ltd. 2025	0.11	10.25% LIC Housing Finance Ltd. 2017	0.06	Larsen & Toubro Ltd.	1.45
9.3% Housing Development Finance Corpn. Ltd. 2017	0.11	11% Power Finance Corpn. Ltd. 2018	0.06	ICICI Bank Ltd.	1.32 1.27
10.85% Power Finance Corpn. Ltd. 2018	0.11	9.61% Power Finance Corpn. Ltd. 2021	0.06	Maruti Suzuki India Ltd. Housing Development Finance Corpn. Ltd.	1.13
9.78% State Bank Of Bikaner And Jaipur 2022	0.11	·	0.06	Tata Motors Ltd.	0.98
8.85% Axis Bank Ltd. 2024	0.11	8.4% Nuclear Power Corpn. Of India Ltd. 2028	0.06	Kotak Mahindra Bank Ltd.	0.90
9.35% State Bank Of Hyderabad 2023	0.10	9.25% LIC Housing Finance Ltd. 2022	0.06	GAIL (India) Ltd.	0.85
8.5% Repco Home Finance Ltd 2019	0.10	11.08% LIC Housing Finance Ltd. 2018	0.06	Sun Pharmaceutical Inds. Ltd.	0.80
NABARD 2018	0.10	9.25% Power Grid Corpn. Of India Ltd. 2018	0.06	State Bank Of India	0.76
9.39% Power Finance Corpn. Ltd. 2029	0.10	8.14% Nuclear Power Corpn. Of India Ltd. 2028	0.06	HCL Technologies Ltd.	0.72
7.6% Housing Development Finance Corpn. Ltd. 2017		10.32% Sundaram Finance Ltd. 2018	0.06	Indian Oil Corpn. Ltd.	0.70
8.46% Housing Development Finance Corpn. Ltd. 2026		9.35% Punjab National Bank 2023	0.06	Mahindra And Mahindra Ltd.	0.67
9.55% Hindalco Industries Ltd. 2022	0.08	9.95% State Bank Of Travancore 2018	0.06	Lakshmi Vilas Bank Ltd.	0.57
8.6% Power Finance Corpn. Ltd. 2019	0.08	8.9% Power Finance Corpn. Ltd. 2018	0.05	Tata Communications Ltd.	0.53 0.50
9.3% State Bank Of Patiala 2022	0.08	9% Canara Bank 2018	0.05	Bharat Forge Ltd. Grasim Industries Ltd.	0.50
9.25% Power Grid Corpn. Of India Ltd. 2027	0.08	9.15% Export Import Bank Of India 2022	0.05	Power Grid Corpn. Of India Ltd.	0.48
9.3% Power Grid Corpn. Of India Ltd. 2022	0.08	8.85% Power Grid Corpn. Of India Ltd. 2020	0.05	Aurobindo Pharma Ltd.	0.44
9.34% Housing Development Finance Corpn. Ltd. 2024	0.08	9.95% Food Corporation Of India 2022	0.05	Cholamandalam Investment And Finance Co. Ltd.	0.42
9.7% Power Finance Corpn. Ltd. 2021	0.08	9.68% Power Finance Corpn. Ltd. 2018	0.05	Hindustan Petroleum Corpn. Ltd.	0.42
9.71% Tata Sons Ltd. 2022	0.08	9.74% Tata Sons Ltd. 2024	0.05	Bajaj Auto Ltd.	0.38
9.67% Tata Sons Ltd. 2022	0.08	8.82% Power Finance Corpn. Ltd. 2020	0.05	Petronet LNG Ltd.	0.38
8.54% NHPC Ltd. 2029	0.08	8.55% Power Finance Corpn. Ltd. 2021	0.05	Zee Entertainment Enterprises Ltd.	0.37
9.15% Axis Bank Ltd. 2022	0.08	9.97% HDB Financial Services Ltd 2018	0.05	Bajaj Finance Ltd.	0.37
8.85% NHPC Ltd. 2023	0.08	9.05% Petronet LNG Ltd. 2019	0.05	Ujjivan Financial Services Ltd	0.37
8.54% NHPC Ltd. 2026	0.08	8.4% Nuclear Power Corpn. Of India Ltd. 2029	0.04	Hindustan Unilever Ltd. Engineers India Ltd.	0.37 0.35
8.4% Nuclear Power Corpn. Of India Ltd. 2026	0.08	11.15% Housing Development Finance Corpn. Ltd.2018	0.04	Glenmark Pharmaceuticals Ltd.	0.35
8.8% Power Grid Corpn. Of India Ltd. 2023	0.08	9.75% LIC Housing Finance Ltd. 2017	0.04	Cipla Ltd.	0.35
8.54% NHPC Ltd. 2028	0.08	8.5% NHPC Ltd. 2030	0.04	Tata Chemicals Ltd.	0.34
9.18% Power Finance Corpn. Ltd. 2021	0.08	8.13% Power Grid Corpn. Of India Ltd. 2022	0.04	Indusind Bank Ltd.	0.32
8.54% NHPC Ltd. 2027	0.08	8.13% Power Grid Corpn. Of India Ltd. 2031	0.04	Indraprastha Gas Ltd.	0.31
8.5% NHPC Ltd. 2026	0.08	8.13% Power Grid Corpn. Of India Ltd. 2029	0.04	Vedanta Limited	0.29
8.93% NTPC Ltd. 2021	0.08	8.13% Power Grid Corpn. Of India Ltd. 2020	0.04	Tech Mahindra Ltd.	0.28
8.54% NHPC Ltd. 2025	0.08	8.13% Power Grid Corpn. Of India Ltd. 2030	0.04	Tata Steel Ltd.	0.28
8.54% NHPC Ltd. 2024	0.08	8.13% Power Grid Corpn. Of India Ltd. 2021	0.04	NTPC Ltd.	0.27
8.54% Nuclear Power Corpn. Of India Ltd. 2023	0.08	8.13% Power Grid Corpn. Of India Ltd. 2028	0.04	Divis Laboratories Ltd. S.P. Apparels Limited	0.24 0.23
8.49% NHPC Ltd. 2024	0.08	8.13% Power Grid Corpn. Of India Ltd. 2027	0.04	DCB Bank Limited	0.23
8.54% NHPC Ltd. 2023	0.08	9.47% Power Grid Corpn. Of India Ltd. 2022	0.04	Welspun India Limited	0.20
8.54% NHPC Ltd. 2022	0.08	9.3% Power Grid Corpn. Of India Ltd. 2018	0.03	Coal India Ltd	0.19
8.54% NHPC Ltd. 2020	0.08	9.95% State Bank Of India 2026	0.03	NBCC India Limited	0.17
8.54% NHPC Ltd. 2021	0.08	9.45% State Bank Of India 2026	0.03	Bank Of Baroda	0.17
9.2% State Bank Of Hyderabad 2020	0.08	NABARD 2019	0.03	Asian Hotels (East) Ltd.	0.15
8.49% NHPC Ltd. 2022	0.08	9.57% Indian Railway Finance Corpn. Ltd. 2021	0.03	NIIT Ltd.	0.12
8.49% NHPC Ltd. 2023	0.08	9% Export Import Bank Of India 2022	0.03	Axis Bank Ltd.	0.06
8.64% Power Grid Corpn. Of India Ltd. 2020	0.08	8.87% Export Import Bank Of India 2022	0.03	6% Zee Telefilms 2022	0.03
8.6% Power Finance Corpn. Ltd. 2024	0.08	9.63% Rural Electrification Corpn. Ltd. 2019	0.03	BSE Limited	0.02
8.75% Reliance Industries Ltd. 2020	0.08	9.81% Power Finance Corpn. Ltd. 2018	0.03	MMI, Deposits, CBLO & Others	9.42
8.14% Nuclear Power Corpn. Of India Ltd. 2030	0.08	9.51% LIC Housing Finance Ltd. 2019	0.03	Birla Sun Life Mutual Fund	2.98
8.5% Nuclear Power Corpn. Of India Ltd. 2019 8.54% NHPC Ltd. 2019	0.08	8.64% Power Grid Corpn. Of India Ltd. 2017	0.03	Goldman Sachs Mutual Fund	1.44
	0.08	9.7% LIC Housing Finance Ltd. 2017	0.03	HDFC MF Kotak MF	0.97 0.75
8.6% Indian Railway Finance Corpn. Ltd. 2019 8.49% NHPC Ltd. 2019	0.08	8.93% Power Grid Corpp. Of India Ltd. 2029	0.02	Clearing Corporation Of India Ltd. 2017	0.75
9.15% Bank Of Baroda 2019	0.08	8.93% Power Grid Corpn. Of India Ltd. 2028	0.02	UTI Mutual Fund	0.26
8.12% Export Import Bank Of India 2031	0.08	8.93% Power Grid Corpn. Of India Ltd. 2027 8.93% Power Grid Corpn. Of India Ltd. 2026	0.02	8.05% DCB Bank Limited 2017	0.15
8.15% Power Grid Corpn. Of India Ltd. 2030	0.07	8.93% Power Grid Corpn. Of India Ltd. 2026 8.93% Power Grid Corpn. Of India Ltd. 2024	0.02	9.2% Axis Bank Ltd. 2019 9.5% Canara Bank 2019	0.15 0.07
8.15% Power Grid Corpn. Of India Ltd. 2000	0.07	8.93% Power Grid Corpn. Of India Ltd. 2024	0.02	HDFC Bank Ltd. 2017	0.07
8.54% NHPC Ltd. 2018	0.07	8.93% Power Grid Corpn. Of India Ltd. 2023	0.02	9.75% State Bank Of Bikaner And Jaipur 2019	0.01
8.15% Power Grid Corpn. Of India Ltd. 2025	0.07	8.93% Power Grid Corpn. Of India Ltd. 2022	0.02	7.4% Corporation Bank 2018	0.01
9.07% Rural Electrification Corpn. Ltd. 2018	0.07	8.93% Power Grid Corpn. Of India Ltd. 2021	0.02	9.11% Corporation Bank 2018 9.11% Corporation Bank 2018	0.01 0.01
9.5% Housing Development Finance Corpn. Ltd. 2017	0.07	8.93% Power Grid Corpn. Of India Ltd. 2019	0.02	9.11% Corporation Bank 2018	0.01
7.93% Power Grid Corpn. Of India Ltd. 2023	0.07	8.85% Tata Sons Ltd. 2023	0.02	Axis Bank Ltd. 2017	0.01
8.55% India Infradebt Ltd 2020	0.07	8.93% Power Grid Corpn. Of India Ltd. 2018	0.02	HDB Financial Services Ltd 2017	0.01
				Cash & Cash Equivalent	2.17

Figures in percentage(%)



A comment of India 2043 5.08 Canara Bank 2017 0.21 HDFC Bank Ltd Reliance Industries	
Capara Bank 2017 Capara Bank	02 22
Cash & Cash Equivalent Cash & Cash Equivalent Cash & Cash & Cash Equivalent Cash & Cash & Cash Equivalent Cash	92.33
8.28% Government Of India 2028 1.17 1.78% Government Of India 2028 1.17 1.08 1.17 1.08 1.17 1.08 1.17 1.08 1.17 1.08 1.17 1.08 1.17 1.08 1.17 1.08 1.17 1.08 1.17 1.08 1.17 1.08 1.17 1.08 1.17 1.08 1.17 1.08 1.17 1.08 1.17 1.08 1.17 1.08 1.17 1.08 1.17 1.08 1.17 1.08 1.17 1.08 1.17 1.08 1.17 1.08 1.17 1.08 1.17 1.08 1.17 1.08 1.17 1.08 1.17 1.08 1.17 1.08 1.17 1.08 1.17 1.08 1.17 1.08 1.17 1.18 1.18 1.18 1.18 1.18 1.18 1.18 1.18 1.18 1.18 1.18 1.18 1.18 1.18 1.18 1.18 1.18 1.18 1.18 1.18 1.18 1.18 1.18 1.18 1.18 1.18 1.18 1.18 1.18 1.18 1.18 1.18 1.18 1.18 1.18 1.18 1.18 1.18 1.18 1.18 1.18 1.18 1.18 1.18 1.18 1.18 1.18 1.18 1.18 1.18 1.18 1.18 1.18 1.18 1.18 1.18 1.18 1.18 1.18 1.18 1.18 1.18 1.18 1.18 1.18 1.18 1.18 1.18 1.18 1.18 1.18 1.18 1.18 1.18 1.18 1.18 1.18 1.18 1.18 1.18 1.18 1.18 1.18 1.18 1.18 1.18 1.18 1.18 1.18 1.18 1.18 1.18 1.18 1.18 1.18 1.18 1.18 1.18 1.18 1.18 1.18 1.18 1.18 1.18 1.18 1.18 1.18 1.18 1.18 1.18 1.18 1.18 1.18 1.18 1.18 1.18 1.18 1.18 1.18 1.18 1.18 1.18 1.18 1.18 1.18 1.18 1.18 1.18 1.18 1.18 1.18 1.18 1.18 1.18 1.18 1.18 1.18 1.18 1.18 1.18 1.18 1.18 1.18 1.18 1.18 1.18 1.18 1.18 1.18 1.18 1.18 1.18 1.18 1.18 1.18 1.18 1.18 1.18 1.18 1.18 1.18 1.18 1.18 1.18 1.18 1.18 1.18 1.18 1.18 1.18 1.18 1.18 1.18 1.18 1.18 1.18 1.18 1.18 1.18 1.18 1.18 1.18 1.18 1.18 1.18 1.18 1.18 1.18 1.18 1.18 1.18 1.18 1.18 1.18 1.18 1.18 1.18 1.18 1.18 1.18 1.18 1.18 1.18 1.18 1.18 1.18 1.18 1.18 1.18 1.18 1.18 1.18 1.18 1.18 1.18 1.18 1.18	6.11 5.68
1.7	5.66
Authority Covernment Of India 2026 1.00	5.41
Birla Magnifier Fund	4.80
8.13% Government Of India 2022 0.73 Government Securities 6.94 Kotak Mahindra Bank Ltd. Ko	3.90 3.45
8.28% Government Of India 2019 0.66 8.83% Government Of India 2019 0.66 8.83% Government Of India 2021 0.65 8.3% Government Of India 2025 0.45 8.79% Government Of India 2020 0.45 8.79% Government Of India 2021 0.35 8.79% Government Of India 2021 0.35 8.2% Government Of India 2021 0.35 8.2% Government Of India 2022 0.31 8.08% Government Of India 2022 0.33 8.08% Government Of India 2022 0.33 8.08% Government Of India 2022 0.34 8.75% Housing Development Finance Corpn. Ltd. 2021 1.54 8.55% Repco Home Finance Ltd 2019 1.25 8.85% Axis Bank Ltd. 2021 1.12 8.85% Axis Bank Ltd. 2023 1.12 8.85% Axis Bank Ltd. 2023 1.12 8.85% NHPC Ltd. 2023 1.12 8.85% Salaj Finance Ltd. 2011 1.11 8.85% Salaj Finance Ltd. 2021 1.11 8.85% Salaj Finance Corpn. Ltd. 2018 1.11 8.85% Salaj Finance Ctd. 2021 1.12 8.85% Salaj Finance Ctd. 2021 1.12 8.85% Salaj Finance Ctd. 2021 1.11 8.85% Salaj Finance Ctd. 2021 1.12 8.85% Salaj Finance Ctd. 2021 1.12 8.85% Salaj Finance Ctd. 2021 1.12 8.85% Salaj Finance Ctd. 2021 1.11 8.85% Salaj Finance Ctd. 2021 1.12 8.85% Salaj Finance Ctd. 2021 1.12 8.85% Salaj Finance Ctd. 2021 1.11 8.85% Salaj Finance Ctd. 2021 1.11 8.85% Salaj Finance Ctd. 2021 1.12 8.85% Salaj Finance Ctd. 2	2.95
8.83% Government Of India 2041 0.61 Government Of India 2017 2.28 Sun Pharmaceutical Inds. Ltd. Indian Oil Corpn. Ltd. 4.74% Government Of India 2017 2.28 Sun Pharmaceutical Inds. Ltd. Indian Oil Corpn. Ltd. 4.74% Government Of India 2017 0.15 GAIL (India) Ltd. 3.44% Carsen & Toubro Ltd. 2021 0.23 7.46% Government Of India 2017 0.15 GAIL (India) Ltd. 3.44% Carsen & Toubro Ltd. 2021 1.54 S.59% Gaig Finance Corpn. Ltd. 2021 1.12 S.59% Repco Imper Bank Clf. 2022 1.12 S.59% Baigi Finance Ltd. 2021 1.12 S.59% Baigi Finance Ltd. 2021 1.12 S.59% Steel Authority Of India Ltd. 2019 1.29 S.69% Steel Authority Of India Ltd. 2019 0.97 Steel Authority Of India Ltd. 2020 0.67 May Shore Finance Corpn. Ltd. 2021 0.68% India Corpn. 2028 0.66% Housing Development Finance Corpn. Ltd. 2019 0.97 Steel Authority Of India Ltd. 2020 0.67 May Shore Finance Corpn. Ltd. 2021 0.68% India Corpn. Ltd. 2022 0.65 May Shore Finance Corpn. Ltd. 2021 0.65 May Shore Finance Corpn. Ltd. 2022 0.66 May Shore Finance Corpn. Ltd. 2022 0.66 May Shore Finance Corpn. Ltd. 2020 0.67 May Shore Finance Corpn. Ltd. 2020 0.67 May Shore Finance Corpn. Ltd. 2021 0.68 May Finance Corpn. Ltd. 2020 0.67 May Shore Finance Corpn. Ltd. 2020 0.68 May Finance Corpn. Ltd. 2020 0.66 May Shore Finance Corpn. Ltd. 2020 0.67 May Shore Finance Corpn. Ltd. 2020 0.67 May Shore Finance Corpn. Ltd. 2020 0.68 May	2.84
8.2% Government Of India 2025 8.3% Government Of India 2024 8.3% Government Of India 2024 8.3% Government Of India 2024 8.2% Government Of India 2024 8.2% Government Of India 2021 8.2% Government Of India 2022 9.31 8.2% Government Of India 2022 9.31 8.2% Government Of India 2022 9.31 8.2% Government Of India 2022 9.34 8.2% Government Of India 2021 9.4% Rural Electrification Corpn. Ltd. 2021 8.7% Housing Development Finance Corpn. Ltd. 2021 8.5% Repco Home Finance Corpn. Ltd. 2021 8.5% Repco Home Finance Corpn. Ltd. 2018 8.5% Asis Bank Ltd. 2024 8.5% Asis Bank Ltd. 2024 8.5% NHPC Ltd. 2023 9.6% Housing Development Finance Corpn. Ltd. 2018 8.5% NHPC Ltd. 2023 9.6% Housing Development Finance Corpn. Ltd. 2017 9.6% Housing Development Finance Corpn. Ltd. 2018 9.6% Housing Development Finance Corpn. Ltd. 2017 9.6% Housing Development Finance Corpn. Ltd. 2017 9.6% Housing Development Finance Corpn. Ltd. 2018 9.6% Housing Development Finance Corpn. Ltd. 2017 9.6% Housing Development Finance Corpn. Ltd. 2018 9.6% Housing Development Finan	2.73
8.3% Government Of India 2040 0.44 8.79% Government Of India 2022 0.31 8.2% Government Of India 2022 0.31 8.0% Government Of India 2022 0.33 8.0% Government Of India 2017 0.01 8.0% Housing Development Finance Corpn. Ltd. 2017 0.09 8.0% Housing Development Finance Corpn. Ltd. 2018 0.05 8.0% Housing Development Finance Corpn.	2.59 2.41
8.2% Government Of India 2022 0.31 8.08% Government Of India 2022 0.23 8.08% Government Of India 2022 0.23 8.08% Government Of India 2022 0.23 8.08% Government Of India 2021 0.35 8.08% Government Of India 2017 0.01 8.08% Report Dept	2.26
Substract Corporate Debt Corporate	2.01
Second Corporate Debt Corporate De	1.77
9.4% Rural Electrification Corpn. Ltd. 2021 4.14 8.75% Housing Development Finance Corpn. Ltd. 2021 2.22 8.51% India Infradebt Ltd 2021 1.54 8.56% Repco Home Finance Ltd 2019 1.29 8.65% Repco Home Finance Corpn. Ltd. 2018 1.25 8.85% Axis Bank Ltd. 2024 1.12 8.72% Kotak Mahindra Bank Ltd. 2022 1.12 8.85% Bajaj Finance Ltd. 2021 1.11 8.45% Indian Railway Finance Corpn. Ltd. 2018 1.29 8.29% Tata Capital Financial Services Limited 2017 0.07 8.56% Housing Development Finance Corpn. Ltd. 2017 0.09 8.69% Power Finance Corpn. Ltd. 2018 0.07 8.69% Tata Capital Financial Services Limited 2017 0.07 8.69% Tata Chemicals Ltd. Tata Communications Ltd. Notes tle India Ltd. Hindustan Petroleum Corpn. Ltd. Hindustan Petroleum Corpn. Ltd. Grasim Industries Ltd. Hindustan Petroleum Corpn. Ltd. Aurobindo Pharma Ltd. Varobindo Pharma Ltd. See Entertainment Enterprises Ltd. Power Grid Corpn. Of India Ltd. See Entertainment Enterprises Ltd. Power Grid Corpn. Of India Ltd. See Entertainment Enterprises Ltd. Power Grid Corpn. Of India Ltd. See Entertainment Enterprises Ltd. Power Grid Corpn. Ltd. See Entertainment Enterprises Ltd. Indusind Bank Ltd. Indusind Bank Ltd. See Power India Limited Larsen & Toubro Ltd. 2020 0.67 8.4% Larsen & Toubro Ltd. 2020 0.67 8.6% Steel Authority Of India Ltd. 2017 0.07 8.5% Steel Authority Of India Ltd. 2019 0.07 8.9% Power Finance Corpn. Ltd. 2024 0.82 1.11 8.64% Power Grid Corpn. Ctd. 2024 0.82 1.11 8.65% Power Finance Corpn. Ltd. 2024 0.82 1.11 8.69% Tata Motors Ltd. 2020 0.65 1.11 8.69% Tata Motors Ltd. 2020 0.65 1.11 8.69% Tata Capital Financial Services Limited 2017 0.07 8.69% Tata Capital Finance Ltd. 2018 0.67 8.99% Tata Capital Financial Services Limited 2017 0.07 8.99% Total Power Grid Corpn. Ltd. 2017 0.07 8.99% Total Power Grid Corpn. Ltd. 2017 0.07 8.99% Total Power Grid	1.64 1.57
8.75% Housing Development Finance Corpn. Ltd. 2021 2.22 8.51% India Infradebt Ltd 2021 1.54 8.5% Repoc Home Finance Corpn. Ltd. 2018 1.25 8.5% Axis Bank Ltd. 2024 1.12 8.55% Axis Bank Ltd. 2024 1.12 8.55% NHPC Ltd. 2023 1.12 8.55% Rotak Mahindra Bank Ltd. 2022 1.12 8.12% ONGC Mangalore Petrochemicals Limited 2019 1.09 8.12% Steel Authority Of India Ltd. 2019 1.09 8.8% Ltd. 2020 1.09 8.8% Ltd. 2020 1.09 8.8% Ltd. 2020 1.09 8.8% Ltd. 2020 1.09 8.12% ONGC Mangalore Corpn. Ltd. 2019 1.09 8.2% Steel Authority Of India Ltd. 2020 1.09 8.8% Ltd. 20	1.55
8.5% Repco Home Finance Ltd 2019 1.29 8.64% Power Grid Corpn. Of India Ltd. 2017 0.09 11% Power Finance Corpn. Ltd. 2018 1.25 8.85% Axis Bank Ltd. 2024 1.12 8.72% Kotak Mahindra Bank Ltd. 2022 1.12 8.45% Indian Railway Finance Corpn. Ltd. 2018 8.12% Export Import Bank Of India 2031 1.10 8.12% ONGC Mangalore Petrochemicals Limited 2019 1.99 9.39% Power Finance Corpn. Ltd. 2019 0.97 8.99% Total Capital Finance Ltd. 2019 0.09 8.64% Power Grid Corpn. Of India Ltd. 2017 0.09 8.64% Power Grid Corpn. Of India Ltd. 2017 0.09 Glenmark Pharmaceuticals Ltd. Hindustan Petroleum Corpn. Ltd. 4.00 Aurobindo Pharma Ltd. 2026 Entertainment Enterprises Ltd. Power Grid Corpn. Of India Ltd. 2019 1.11 ITC Ltd. S. 5.64 8.64% Power Grid Corpn. Of India Ltd. 2017 0.09 8.99% Tata Capital Financial Services Limited 2017 0.09 8.14% Largen Railway Finance Corpn. Ltd. 2018 8.99% Tata Capital Financial Services Limited 2017 0.09 8.14% Largen Railway Finance Corpn. Ltd. 2019 0.97 8.75% HDFC Bank Ltd. 2020 0.67 8.75% HDFC Bank Ltd. 2022 0.65 10.6% Indian Railway Finance Corpn. Ltd. 2018 0.95% Tata Motors Ltd. 2020 0.45 8.48% LIC Housing Finance Ltd. 2018 0.45 8.48% LIC Housing Finance Ltd. 2019 0.43 8.75% HDFC Bank Ltd. 2020 0.44 8.75% Mahindra Bank Ltd. 2021 0.45 8.75% HDFC Bank Ltd. 2021 0.45 8.64% Power Grid Corpn. Of India Ltd. 2017 0.09 8.99% Tata Capital Financial Services Limited 2017 0.07 8.99% Tata Capital Financial Services Li	1.50
11% Power Finance Corpn. Ltd. 2018 1.25 8.85% Axis Bank Ltd. 2024 1.12 8.72% Kotak Mahindra Bank Ltd. 2022 1.12 8.85% Bajaj Finance Ltd. 2021 1.11 8.45% Indian Railway Finance Corpn. Ltd. 2018 1.10 8.12% ONGC Mangalore Petrochemicals Limited 2019 1.93% Power Finance Corpn. Ltd. 2024 0.82 8.9% Steel Authority Of India Ltd. 2019 0.97 8.9% Variety Office Bank Ltd. 2022 0.67 8.9% ICICI Home Finance Co. Ltd. 2017 0.64 8.9% ICICI Housing Finance Corpn. Ltd. 2018 0.43 8.4% LIC Housing Finance Ltd. 2026 0.44 8.4% Mahindra Rural Housing Finance Ltd. 2019 0.45 8.4% LIC Housing Finance Ltd. 2019 0.45 8.4% Mahindra Rural Housing Finance Ltd. 2019 0.45 8.4% Mahindra Rural Housing Finance Ltd. 2019 0.45 8.4% Mahindra Rural Housing Finance Ltd. 2019 0.45 8.4% Carsel Finance Corpn. Ltd. 2019 0.45 8.4% Mahindra Rural Housing Finance Ltd. 2019 0.45 8.4% Ltd Housing Finance Ltd. 2019 0.45 8.4% Ltd Housing Finance Ltd. 2019 0.45 8.4% Mahindra Rural Housing Finance Ltd. 2019 0.45 8.4% Ltd Housing Finance Ltd. 2	1.50
8.85% Axis Bank Ltd. 2024 8.5% NHPC Ltd. 2023 1.12 8.872% Kotak Mahindra Bank Ltd. 2022 1.13 8.45% Indian Railway Finance Corpn. Ltd. 2018 8.12% Export Import Bank Of India 2031 8.12% ONGC Mangalore Petrochemicals Limited 2019 8.9% Steel Authority Of India Ltd. 2019 9.39% Power Finance Corpn. Ltd. 2024 8.4% Larsen & Toubro Ltd. 2020 8.4% Larsen & Toubro Ltd. 2022 8.8% ICICI Home Finance Corpn. Ltd. 2018 9.39% Power Finance Corpn. Ltd. 2017 9.39% Power Finance Corpn. Ltd. 2020 8.8% ICICI Home Finance Corpn. Ltd. 2029 1.06% Indian Railway Finance Corpn. Ltd. 2029 1.06% Indian Railway Finance Corpn. Ltd. 2021 8.4% LIC Housing Finance Ltd. 2019 9.95% Tata Capital Financial Services Limited 2017 9.007 8.79% Tata Capital Financial Services Limited 2017 9.50% Tata Capital Financial Leduits 9.504 9.50% Tata Capital Financial Services Limited 2017 9.504 9.50% Tata Capi	1.44 1.41
8.72% Kotak Mahindra Bank Ltd. 2022 1.12 1.11 1.11 1.11 1.11 1.11 1.11 1.11 1.11 1.11 1.11 1.11 1.11 1.11 1.11 1.11 1.11 1.11 1.11 1.11 1.11 1.11 1.11 1.11 1.11 1.11 1.11 1.11 1.11 1.11 1.11 1.11 1.11 1.11 1.11 1.11 1.11 1.11 1.11 1.11 1.11 1.11 1.11 1.11 1.11 1.11 1.11 1.11 1.11 1.11 1.11 1.11 1.11 1.11 1.11 1.11 1.11 1.11 1.11 1.11 1.11 1.11 1.11 1.11 1.11 1.11 1.11 1.11 1.11 1.11 1.11 1.11 1.11 1.11 1.11 1.11 1.11 1.11 1.11 1.11 1.11 1.11 1.11 1.11 1.11 1.11 1.11 1.11 1.11 1.11 1.11 1.11 1.11 1.11 1.11 1.11 1.11 1.11 1.11 1.11 1.11 1.11 1.11 1.11 1.11 1.11 1.11 1.11 1.11 1.11 1.11 1.11 1.11 1.11 1.11 1.11 1.11 1.11 1.11 1.11 1.11 1.11 1.11 1.11 1.11 1.11 1.11 1.11 1.11 1.11 1.11 1.11 1.11 1.11 1.11 1.11 1.11 1.11 1.11 1.11 1.11 1.11 1.11 1.11 1.11 1.11 1.11 1.11 1.11 1.11 1.11 1.11 1.11 1.11 1.11 1.11 1.11 1.11 1.11 1.11 1.11 1.11 1.11 1.11 1.11 1.11 1.11 1.11 1.11 1.11 1.11 1.11 1.11 1.11 1.11 1.11 1.11 1.11 1.11 1.11 1.11 1.11 1.11 1.11 1.11 1.11 1.11 1.11 1.11 1.11 1.11 1.11 1.11 1.11 1.11 1.11 1.11 1.11 1.11 1.11 1.11 1.11 1.11 1.11 1.11 1.11 1.11 1.11 1.11 1.11 1.11 1.11 1.11 1.11 1.11 1.11 1.11 1.11 1.11 1.11 1.11 1.11 1.11 1.11 1.11 1.11 1.11 1.11 1.11 1.11 1.11 1.11 1.11 1.11 1.11 1.11 1.11 1.11 1.11 1.11 1.11 1.11 1.11 1.11 1.11 1.11 1.11 1.11 1.11 1.11 1.11 1.11 1.11 1.11 1.11 1.11 1.11 1.11 1.11 1.11 1.11 1.11 1.11 1.11 1.11 1.11 1.11 1.11 1.11 1.11 1.11 1.11 1.11 1.11 1.11 1.11 1.11 1.11 1.11 1.11 1.11 1.11 1.11 1.11 1.11 1.11 1.11	1.27
8.85% Bajaj Finance Ltd. 2021 1.11 8.45% Indian Railway Finance Corpn. Ltd. 2018 1.11 8.12% ONGC Mangalore Petrochemicals Limited 2019 1.99 8.9% Steel Authority Of India Ltd. 2019 0.97 8.9% Power Finance Corpn. Ltd. 2024 0.82 8.4% Larsen & Toubro Ltd. 2020 0.67 8.8% ICICI Home Finance Co. Ltd. 2017 0.64 9.39% Power Finance Corpn. Ltd. 2029 0.65 8.8% ICICI Home Finance Corpn. Ltd. 2029 0.65 8.8% ICICI Home Finance Corpn. Ltd. 2029 0.60 8.8% Tata Motors Ltd. 2020 0.45 8.4% LIC Housing Finance Ltd. 2018 0.57 9.95% Tata Motors Ltd. 2020 0.43 8.48% LIC Housing Finance Ltd. 2019 0.43 8.74% Mahindra Rural Housing Finance Ltd. 2019 0.43 8.75% Rain Finance Ltd. 2019 0.43 8.75% Rain Finance Corpn. Ltd. 2018 0.43 8.75% Rain Finance Ltd. 2019 0.43 8.75% Rain Finance Ltd. 2018 0.45 8.75% Rain Finance Ltd. 2019 0.43 8.75% Rain Finance Ltd. 2018 0.45 8.75% Rain Finance Ltd. 2019 0.43 8.75% Rain Finance Ltd. 2019 0	1.27
8.45% Indian Railway Finance Corpn. Ltd. 2018 1.11 ITC Ltd. 5.64 Bajaj Auto Ltd. 8.12% Export Import Bank Of India 2031 1.10 Reliance Industries Ltd. 5.41 Indusind Bank Ltd. 8.12% ONGC Mangalore Petrochemicals Limited 2019 1.09 Infosys Ltd. 5.33 Bharat Electronics Ltd. 8.9% Steel Authority Of India Ltd. 2019 0.97 0.97 4.60 Ge Power India Limited 9.39% Power Finance Corpn. Ltd. 2020 0.67 Maruti Suzuki India Ltd. 3.60 Petronet LNG Ltd. 8.4% LICI Home Finance Co. Ltd. 2017 0.64 Housing Development Finance Corpn. Ltd. 2.96 Indian Railway Finance Corpn. Ltd. 2029 1.65 9.95% Tata Motors Ltd. 2020 0.45 Kotak Mahindra Bank Ltd. 2.52 Coal India Ltd 9.95% Tata Motors Ltd. 2020 0.45 Kotak Mahindra Bank Ltd. 2.08 Coal India Ltd 8.48% LIC Housing Finance Ltd. 2026 0.44 Sun Pharmaceutical Inds. Ltd. 2.07 Sanofi India Limited 8.74% Mahindra Rural Housing Finance Ltd. 2019 0.43 State Bank Of India 1.98 Baja Auto Ltd. Indusind Bank Ltd.	1.24
8.12% Characteristics Supplement Supplem	1.22 1.19
8.12% ONGC Mangalore Petrochemicals Limited 2019 1.09 Infosys Ltd. 5.33 Bharat Electronics Ltd. 8.9% Steel Authority Of India Ltd. 2019 0.97 HDFC Bank Ltd. 4.60 Ge Power India Limited 9.39% Power Finance Corpn. Ltd. 2024 0.82 Larsen & Toubro Ltd. 3.60 Petronet LNG Ltd. 8.95% HDFC Bank Ltd. 2022 0.65 Maruti Suzuki India Ltd. 3.14 8.8% ICICI Home Finance Co. Ltd. 2017 0.64 Housing Development Finance Corpn. Ltd. 2.96 9.39% Power Finance Corpn. Ltd. 2029 0.65 Housing Development Finance Corpn. Ltd. 2.91 9.6% Indian Railway Finance Corpn. Ltd. 2020 0.45 8.48% LIC Housing Finance Ltd. 0.44 8.48% LIC Housing Finance Ltd. 0.44 8.74% Mahindra Rural Housing Finance Ltd. 0.43 8.74% Mahindra Rural Housing Finance Ltd	1.19
9.39% Power Finance Corpn. Ltd. 2024 8.4% Larsen & Toubro Ltd. 2020 0.67 8.95% HDFC Bank Ltd. 2022 0.65 8.8% ICICI Home Finance Co. Ltd. 2017 9.39% Power Finance Corpn. Ltd. 2029 0.60 10.6% Indian Railway Finance Corpn. Ltd. 2018 9.95% Tata Motors Ltd. 2020 0.45 8.48% LIC Housing Finance Ltd. 2026 0.44 8.74% Mahindra Rural Housing Finance Ltd. 2019 0.43 State Bank Of India 0.67 State Motors Ltd. 2024 0.68 State Bank Of India 0.68 State Bank Of India 0.68 State Bank Of India 0.69 State Maruti Suzuki India Ltd. 0.104 State Bank Of India 0.69 Petronet LNG Ltd. India Cements Ltd. India Ltd. India Cements Ltd. India Cements Ltd. India Ltd. India Ltd. India	1.09
8.4% Larsen & Toubro Ltd. 2020 0.67 8.95% HDFC Bank Ltd. 2022 0.65 8.8% ICICI Home Finance Co. Ltd. 2017 0.60 9.39% Power Finance Corpn. Ltd. 2029 0.60 10.6% Indian Railway Finance Corpn. Ltd. 2018 0.57 9.95% Tata Motors Ltd. 2020 0.45 8.48% LIC Housing Finance Ltd. 2026 0.44 8.74% Mahindra Rural Housing Finance Ltd 2019 0.43 8.75% Marindra Rural Housing Finance Ltd. 2019 0.43 State Bank Of India 1.50 Maruti Suzuki India Ltd. 1.51 LiCICI Bank Ltd. 2.96 Housing Development Finance Corpn. Ltd. 2.91 Tata Motors Ltd. 2.52 Kotak Mahindra Bank Ltd. 2.21 GAIL (India) Ltd. 2.08 Sanofi India Limited. L&T Finance Holdings Ltd Divide Laboratories Ltd.	1.07
8.95% HDFC Bank Ltd. 2022 0.65 ICICI Bank Ltd. 2.96 Engineers India Ltd. 8.8% ICICI Home Finance Co. Ltd. 2017 0.64 Housing Development Finance Corpn. Ltd. 2.91 Indraprastha Gas Ltd. 9.39% Power Finance Corpn. Ltd. 2029 0.60 Tata Motors Ltd. 2.52 Coal India Ltd. 9.95% Tata Motors Ltd. 2020 0.45 Kotak Mahindra Bank Ltd. 2.21 Cipla Ltd. 8.48% LIC Housing Finance Ltd. 2026 0.44 Sun Pharmaceutical Inds. Ltd. 2.07 8.74% Mahindra Rural Housing Finance Ltd 2019 0.43 State Bank Of India 1.98	1.07 1.05
Housing Development Finance Corpn. Ltd. 2019 1.06% Housing Development Finance Corpn. Ltd. 2.91 1.06% Indian Railway Finance Corpn. Ltd. 2029 2.52 2.52 2.52 2.52 2.52 2.52 2.52 2.52 2.52 2.52 2.52 2.52 2.52 2.52 2.52 2.52 2.52 2.52 2.52 2.52 2.52 2.52 2.52 2.52 2.52 2.52 2.52 2.52 2.52 2.52 2.52 2.52 2.52 2.52 2.52 2.52 2.52 2.52 2.52 2.52 2.52 2.52 2.52 2.52 2.52 2.52 2.52 2.52 2.52 2.52 2.52 2.52 2.52 2.52 2.52 2.52 2.52 2.52 2.52 2.52 2.52 2.52 2.52 2.52 2.52 2.52 2.52 2.52 2.52 2.52 2.52 2.52 2.52 2.52 2.52 2.52 2.52 2.52 2.52 2.52 2.52 2.52 2.52 2.52 2.52 2.52 2.52 2.52 2.52 2.52 2.52 2.52 2.52 2.52 2.52 2.52 2.52 2.52 2.52 2.52 2.52 2.52 2.52 2.52 2.52 2.52 2.52 2.52 2.52 2.52 2.52 2.52 2.52 2.52 2.52 2.52 2.52 2.52 2.52 2.52 2.52 2.52 2.52 2.52 2.52 2.52 2.52 2.52 2.52 2.52 2.52 2.52 2.52 2.52 2.52 2.52 2.52 2.52 2.52 2.52 2.52 2.52 2.52 2.52 2.52 2.52 2.52 2.52 2.52 2.52 2.52 2.52 2.52 2.52 2.52 2.52 2.52 2.52 2.52 2.52 2.52 2.52 2.52 2.52 2.52 2.52 2.52 2.52 2.52 2.52 2.52 2.52 2.52 2.52 2.52 2.52 2.52 2.52 2.52 2.52 2.52 2.52 2.52 2.52 2.52 2.52 2.52 2.52 2.52 2.52 2.52 2.52 2.52 2.52 2.52 2.52 2.52 2.52 2.52 2.52 2.52 2.52 2.52 2.52 2.52 2.52 2.52 2.52 2.52 2.52 2.52 2.52 2.52 2.52 2.52 2.52 2.52 2.52 2.52 2.52 2.52 2.52 2.52 2.52 2.52 2.52 2.52 2.52 2.52 2.52 2.52 2.52 2.52 2.52 2.52 2.52 2.52 2.52 2.52 2.52 2.52 2.52 2.52 2.52 2.52 2.52 2.52 2.52 2.52 2.52 2.52 2.52 2.52 2.52 2.52 2.52 2.52 2.52 2.52 2.52 2.52 2.52 2.52 2.52 2.52 2.52 2.52 2.52 2.52 2.5	1.02
10.6% Indian Railway Finance Corpn. Ltd. 2018 0.57 9.95% Tata Motors Ltd. 2020 0.45 8.48% LIC Housing Finance Ltd. 2026 0.44 8.74% Mahindra Rural Housing Finance Ltd 2019 0.43 8.75% Mahindra Rural Housing Finance Ltd 2019 0.43 State Bank Of India 1.98 Coal India Ltd Cipla Ltd. School Collaboration Could India Ltd Cipla Ltd. School India	1.01
9.95% Tata Motors Ltd. 2020 0.45 8.48% LIC Housing Finance Ltd. 2026 0.44 8.74% Mahindra Rural Housing Finance Ltd 2019 0.43 8.75% Mahindra Rural Housing Finance Ltd 2019 0.43 State Bank Of India 1.98 State Bank Of India 1.98 State Bank Of India 1.98	0.99
8.74% Mahindra Rural Housing Finance Ltd 2019 0.43 State Bank Of India 1.98	0.98
State Bank Of India	0.95
	0.93
9.75% Tata Motors Ltd. 2020 0.07 Indian Oil Coron. Ltd. 1.84 Mphasis Ltd.	0.91
Equity 46.66 Mahindra And Mahindra Ltd. 1.67 Cholamandalam Investment And Finance Co. Ltd.	0.89 0.85
Infosys Ltd. 1.99 Lakshilli vilas Balik Ltd. 1.44 Tata Steel Ltd.	0.85
Reliance Industries Ltd. 1.83 Grasim Industries Ltd. 1.30 Raymond Ltd.	0.83
Indusind Bank Ltd. 1.81 Bharat Forge Ltd. 1.29 Tech Mahindra Ltd.	0.81
Maruti Suzuki India Ltd. 1.63 Power Grid Corpn. Of India Ltd. 1.24 Shoppers Stop Ltd.	0.77 0.73
Kotak Mahindra Bank Ltd. 1.55 Hindustan Petroleum Corpn. Ltd. 1.12 Bajaj Finance Ltd. 1.14 NTPC Ltd. NTPC Ltd.	0.73
Housing Development Finance Corpn. Ltd. 1.45 Aurobindo Pharma Ltd. 1.11 NTPC Ltd. Larsen & Toutor Ltd. 1.40 Larsen & Toutor Ltd. 1.41 NBCC India Limited NBCC India Limited	0.66
Bharat Forge Ltd. 1.20 Cholamandalam Investment And Finance Co. Ltd. 1.04 Jindal Steel And Power Ltd.	0.58
Sun Pharmaceutical Inds. Ltd. 1.18 Indraprastha Gas Ltd. 1.03 6% Zee Telefilms 2022 Tata Motors Ltd. 1.10 Bse Limited 1.00	0.13
	7.67
ITC Ltd. 1.05 Bajaj Auto Ltd. 0.96 Goldman Sachs Mutual Fund	5.69
Cipia Ltd. 1.01 Bajaj Finance Ltd. 0.95 L&T Finance Holdings Ltd 1.00 Ujjivan Financial Services Ltd 0.94 Birla Sun Life Mutual Fund Ujivan Financial Services Ltd 0.94	1.44
Ujiyan Financial Services Ltd 0.96 Ojiyatiri milata Cervices Ltd 0.97 HDFC MF Axis Bank Ltd. 0.93 Hindustan Unilever Ltd. 0.93 HDFC MF	0.28
Zee Entertainment Enterprises Ltd. 0.92 Globaling Golporation of India Etc. 2017	0.25
Zee Entertainment Enterprises Ltd. 0.82 Glenmark Pharmaceuticals Ltd. 0.92 Cash & Cash Equivalent NBCC India I imited 0.76 Engineers India Ltd. 0.90	0.004
NBCC India Limited 0.76 Engineers India Ltd. 0.90 Bajaj Auto Ltd. 0.89 Biala Movimient Commented English Commented English Movimient Commented English Commented	
Tata Communications Ltd. O.75 State Bank Of India O.74 State Rank Of India O.74 O.85 Birla Maximiser Guaranteed Fund	
Bajaj Auto Ltd. 0.75 Cipla Ltd. 0.89 Tata Communications Ltd. 0.75 Indusind Bank Ltd. 0.85 State Bank Of India 0.74 GE Power India Limited 0.85 Glenmark Pharmaceuticals Ltd. 0.73 GE Power India Limited 0.84 Gujarat Mineral Develpmenmt Corportaion 0.68 Welspun India Limited 0.84 Welspun India Limited 0.84	0.04
Gujarat Mineral Develpmenmt Corportation 0.68 Welspun India Limited 0.84 Southeck Realty Limited 0.79 8.49% NTPC Ltd. 2025 S.P. Apparels Limited 0.65 Tata Steel Ltd 0.72	0.04
Petropet I NC Ltd 0.65 Idd 0.6	
Petronet LNG Ltd. 0.65 Finolex Cables 0.62 Finolex Cables 0.62 Tech Mahindra Ltd. 0.71 NTPC Ltd. 0.71 NTPC Ltd. 0.71	91.27
India Cements Ltd 0.59 Vedanta Limited 0.70 Jacob B. J. J. J.	7.42 5.92
DCB Bank Limited 0.56 L&T Finance Holdings Ltd 0.60 ITC Ltd.	5.92
Asial Faints Ltd. 0.52 Divis Laboratories Ltd. 0.57 Reliance Industries Ltd. 0.51 MRF Ltd. 0.51 DCB Bank Limited 0.51 Telephone Industries Ltd.	5.39
Chennai Petroleum Corporation Limited 0.51 Mahasis I to 0.50 Tata Communications Ltd.	4.88
Divis Laboratories Ltd. 0.48	4.66
Mahindra And Mahindra Financial Services Ltd. 0.41 NBCC India Limited 0.44 Infosys Ltd.	4.42
Aurobindo Pharma Ltd. 0.40 Bank Of Baroda 0.42 Larsen & Toubro Ltd. Motherson Sumi Systems Ltd. 0.37 Persistent Systems Ltd. 0.28 GAIL (India) Ltd.	4.22 3.99
Bharat Financial Inclusion Ltd 0.37 Fersistent Systems Etc. 0.20 GAIL (Initial) Etc.	3.49
Indian Oil Corpn, Ltd. 0.34 Axis Bank Ltd. 0.15 Kotak Mahindra Bank Ltd. 0.16 Oriental Bank Of Commerce 0.34 6% Zee Telefilms 2022 0.09 Ultratech Cement Ltd. Capital First Limited 0.33	3.02
Persistent Systems Ltd. 0.33 Tata Motors Ltd.	2.37
	2.29
	2.10
RBL Bank Limited 0.28 Goldman Sachs Mutual Fund 3.88 Tata Consultancy Services Ltd. Shoppers Stop Ltd. 0.27 Birla Sun Life Mutual Fund 2.23 Indusind Bank Ltd. Grasim Industries Ltd. 0.27 Industries Ltd.	2.07
HCL Technologies Ltd. 0.24 Clearing Corporation Of India Ltd. 2017 1.36 India Holl Corporation Corpora	2.05 2.01
PTC India Financial Services 0.18 OTI Mutual Fullu 1.20	1.92
Amara Raja Batteries Limited 0.13 Kotok ME 0.04 Sun Pharmaceutical Inds. Ltd.	1.79
6% Zee Telefilms 2022 0.03 Ramkrishna Forgings Limited 0.02 Cash & Cash Equivalent 0.49 Grasim Industries Ltd.	1.79
Ramkrishna Forgings Limited 0.02 Cash & Cash Equivalent 0.49 Indraprastha Gas Ltd. 0.005 Grasin industries Ltd. Cash & Cash Equivalent 0.49 Grasin industries Ltd. Axis Bank Ltd.	1.78

Birla Sun Life
Insurance

Nestle India Ltd. Hindustan Unilever Ltd. Indraprastha Gas Ltd. ACC Ltd. Divis Laboratories Ltd. L&T Finance Holdings Ltd Yes Bank Ltd. Engineers India Ltd. Petronet LNG Ltd. Oil And Natural Gas Corpn. Ltd. Muthoot Finance Ltd. Glenmark Pharmaceuticals Ltd.	1.71 1.49 1.27 1.25 1.14 1.13 1.10 1.04 1.00 0.96	United Spirits Ltd. Gujarat Mineral Develpmenmt Corportaion Bosch Ltd. Motherson Sumi Systems Ltd. Ge Power India Limited Raymond Ltd. DCB Bank Limited GAIL (India) Ltd. Ramco Cements Limited MRF Ltd. S.P. Apparels Limited Persistent Systems Ltd. Apollo Tyres Ltd.	1.33 1.28 1.27 1.24 1.14 1.12 1.06 1.06 1.03 1.02 1.01	Mahanagar Gas Ltd Aurobindo Pharma Ltd. Blue Star Ltd. Unichem Laboratories Limited Ambuja Cements Ltd. HCL Technologies Ltd. Persistent Systems Ltd. Dabur India Ltd. Pidilite Industries Ltd. Glenmark Pharmaceuticals Ltd. Greaves Cotton Ltd. Petronet LNG Ltd.	1.07 1.05 0.97 0.92 0.85 0.80 0.78 0.77 0.75 0.74 0.72
LIC Housing Finance Ltd. Ujjivan Financial Services Ltd Cipla Ltd. Cholamandalam Investment And Finance Co. Ltd. Power Grid Corpn. Of India Ltd.	0.86 0.86 0.84 0.73	Bajaj Electricals Ltd. NIIT Ltd. Chennai Petroleum Corporation Limited Bank Of Baroda Divis Laboratories Ltd. Amara Raja Batteries Limited	0.97 0.95 0.94 0.92 0.89 0.85	Finolex Cables Motherson Sumi Systems Ltd. Oil And Natural Gas Corpn. Ltd. Grindwell Norton Mphass Ltd.	0.71 0.66 0.59 0.53 0.43
MMI, Deposits, CBLO & Others	8.69	Oracle Financial Services Software Ltd. Grasim Industries Ltd. Aurobindo Pharma Ltd. Gujarat State Fertilizers & Chemicals Ltd	0.76 0.75 0.74 0.72	Ashok Leyland Ltd. MMI, Deposits, CBLO & Others Clearing Corporation Of India Ltd. 2017	0.37 4.89 5.62
Clearing Corporation Of India Ltd. 2017 UTI Mutual Fund	2.91 1.92	Bharat Financial Inclusion Ltd Shoppers Stop Ltd. Oriental Bank Of Commerce	0.68 0.68 0.65	Cash & Cash Equivalent Birla Value & Momentum Fund	-0.73
HDFC MF Kotak MF	1.88 1.88	Sonata Software Ltd RBL Bank Limited Tata Steel Ltd.	0.63 0.56 0.55	Corporate Debt	0.09
Cash & Cash Equivalent	0.11	Jindal Steel And Power Ltd. Mahindra And Mahindra Financial Services Ltd. Bharat Electronics Ltd.	0.55 0.54 0.53	8.49% NTPC Ltd. 2025 Equity	0.09 93.85
Birla Super 20 Fund Equity	98.54	Tech Mahindra Ltd. PTC India Financial Services Muthoot Finance Ltd.	0.47 0.36 0.30	Coal India Ltd NHPC Ltd.	4.82 4.29
HDFC Bank Ltd. ITC Ltd.	10.17 8.96	Somany Ceramics Limited Cairn India Ltd. Mayur Uniquoters Ltd	0.30 0.23 0.18	Oracle Financial Services Software Ltd. Mphasis Ltd.	4.19 3.92
Infosys Ltd. Reliance Industries Ltd. ICICI Bank Ltd.	8.51 8.00 6.74	Ramkrishna Forgings Limited MMI, Deposits, CBLO & Others Birla Sun Life Mutual Fund	0.15 6.38 1.92	Greaves Cotton Ltd. Bajaj Corp Ltd.	3.85 3.79
Larsen & Toubro Ltd. Maruti Suzuki India Ltd. Nestle India Ltd.	5.38 4.70 4.65	Kotak MF Export Import Bank Of India 2017 HDFC MF	1.02 0.88 0.80	Sun Tv Network Ltd. SJVN Limited	3.67 3.67
Kotak Mahindra Bank Ltd. Indian Oil Corpn. Ltd. Tata Chemicals Ltd.	4.50 4.46 4.24	State Bank Of Hyderabad 2017 Equitas Finance Limited 2017 UTI Mutual Fund	0.44 0.42 0.39	Hindustan Petroleum Corpn. Ltd. DB Corp Ltd.	3.46 3.40
State Bank Of India Zee Entertainment Enterprises Ltd. Sun Pharmaceutical Inds. Ltd.	3.94 3.82 3.81	Axis Bank Ltd. 2017 HDB Financial Services Ltd 2017 Cash & Cash Equivalent	0.03 0.02 0.46	PTC India Ltd. Gujarat State Fertilizers & Chemicals Ltd	3.36 3.31
GAIL (India) Ltd. Glenmark Pharmaceuticals Ltd.	3.59 3.16	Birla Pure Equity Fund Equity	95.11	Power Finance Corpn. Ltd. Karnataka Bank Ltd.	3.23 3.16
Bharat Electronics Ltd. Tata Communications Ltd. Bajaj Auto Ltd.	2.77 2.70 2.29	Reliance Industries Ltd. Indian Oil Corpn. Ltd.	5.84 3.85	Rural Electrification Corpn. Ltd. PTC India Financial Services	3.13 3.01
Aurobindo Pharma Ltd. MMI, Deposits, CBLO & Others	2.15 1.46	GAIL (India) Ltd. Nestle India Ltd. Maruti Suzuki India Ltd.	3.42 3.33 3.21	NIC India Limited Gujarat Industries Power Company Limited	2.98 2.57
Birla Sun Life Mutual Fund Clearing Corporation Of India Ltd. 2017	1.40 0.17	Larsen & Toubro Ltd. NIIT Ltd. V-Mart Retail Ltd	3.11 2.84 2.74	Oil India Ltd. Indian Oil Corpn. Ltd.	2.47 2.36
Cash & Cash Equivalent	-0.10	S.P. Apparels Limited Rallis India Ltd.	2.61 2.38	Sonata Software Ltd Indraprastha Medical Corporation Limited	2.24
Birla Multiplier Fund Equity	02.02	Britannia Industries Ltd. Hindustan Unilever Ltd. Sun Pharmaceutical Inds. Ltd.	2.30 2.29 2.23	Hindustan Zinc Ltd. Oil And Natural Gas Corpn. Ltd.	2.15
Indusind Bank Ltd. Hindustan Petroleum Corpn. Ltd.	93.62 3.32 3.22	Mahindra And Mahindra Ltd. Orient Refractories Limited Bharat Electronics Ltd.	2.20 2.01 2.00	NTPC Ltd. Gujarat Mineral Develpmenmt Corportaion	1.95
Bajaj Finance Ltd. Indian Oil Corpn. Ltd. AIA Engineering Ltd.	3.06 3.04 2.81	Exide Industries Ltd. Asian Paints Ltd. Crisil Ltd.	1.91 1.86 1.86	Tata Chemicals Ltd. Great Eastern Shipping Co. Ltd.	1.74 1.49
Bharat Forge Ltd. Engineers India Ltd. Sun Tv Network Ltd. Finolex Cables	2.80 2.67 2.38 2.37	FAG Bearings India Ltd. UPL Limited	1.84 1.81	Deepak Fertilizers And Petrochemicals Corpn. Ltd.	1.40
Bajaj Auto Ltd. India Cements Ltd. Federal Bank Ltd.	2.28 2.27 2.13	Gujarat State Fertilizers & Chemicals Ltd Sanofi India Limited. Cipla Ltd.	1.80 1.80 1.53	Swaraj Engines Limited Lakshmi Vilas Bank Ltd.	1.37
Sanofi India Limited. Tata Motors Ltd. Tata Chemicals Ltd.	2.09 2.08 1.97	MRF Ltd. Tata Chemicals Ltd. Tata Consultancy Services Ltd.	1.53 1.52 1.51	NMDC Ltd HCL Technologies Ltd.	0.97
Kotak Mahindra Bank Ltd. L&T Finance Holdings Ltd Mahanagar Gas Ltd	1.95 1.92 1.88	SKF India Ltd. AIA Engineering Ltd. GE Power India Limited	1.44 1.39 1.36	Gateway Distriparks Ltd. Hero Motocorp Limited	0.96
Welspun India Limited Nestle India Ltd. Cholamandalam Investment And Finance Co. Ltd.	1.86 1.83 1.80	Mahindra Holidays And Resorts India Ltd. Castrol India Ltd.	1.33 1.33	Castrol India Ltd. Credit Analysis And Research Ltd	0.82 0.80
Sun Pharmaceutical Inds. Ltd. Zee Entertainment Enterprises Ltd. Lakshmi Vilas Bank Ltd.	1.70 1.54 1.53	Indraprastha Gas Ltd. Siemens Ltd. NIIT Technolgies Ltd	1.27 1.21 1.21	MMI, Deposits, CBLO & Others Birla Sun Life Mutual Fund	6.06 2.31
Cipla Ltd. Petronet LNG Ltd. Ujjivan Financial Services Ltd	1.52 1.51 1.42	Divis Laboratories Ltd. NBCC India Limited Grasim Industries Ltd.	1.20 1.17 1.17	UTI Mutual Fund HDFC MF	1.99 0.28
Glenmark Pharmaceuticals Ltd. NBCC India Limited Sunteck Realty Limited	1.42 1.41 1.34	Bajaj Auto Ltd. Wonderla Holidays Ltd	1.17 1.16 1.13	Cash & Cash Equivalent	1.48

Figures in percentage(%)



Birla Asset Allocation Fund		Axis Bank Ltd.	1.96	Equity	32.52
Billa Asset Allocation Fullu		Kotak Mahindra Bank Ltd.	1.89	HDFC Bank Ltd.	2.80
Government Securities	28.65	Oil And Natural Gas Corpn. Ltd.	1.78	ITC Ltd.	2.58
9.16% State Government Of Rajasthan 2028	12.07	State Bank Of India	1.76	Reliance Industries Ltd.	2.56
8.17% Government Of India 2044	11.60	Bharti Airtel Ltd.	1.69	Larsen & Toubro Ltd. Housing Development Finance Corpn. Ltd.	2.03 2.03
8.24% Government Of India 2033 8.28% Government Of India 2032	2.57 1.96	Asian Paints Ltd.	1.57	Infosys Ltd.	1.85
7.88% Government Of India 2030	0.45	Indusind Bank Ltd.	1.48	ICICI Bank Ltd.	1.63
Corporate Debt	8.43	Power Grid Corpn. Of India Ltd. Coal India Ltd	1.44 1.40	State Bank Of India	1.48
8.4% Power Grid Corpn. Of India Ltd. 2030	2.74	Hero Motocorp Limited	1.40	Kotak Mahindra Bank Ltd. Maruti Suzuki India Ltd.	1.24 1.19
8.4% Nuclear Power Corpn. Of India Ltd. 2026	2.31	Ultratech Cement Ltd.	1.32	Sun Pharmaceutical Inds. Ltd.	1.19
8.45% Housing Development Finance Corpn. Ltd.8.32% Power Grid Corpn. Of India Ltd. 2030	2026 2.25	NTPC Ltd.	1.29	Tata Motors Ltd.	1.06
Equity	38.62	Bajaj Auto Ltd.	1.27	Grasim Industries Ltd.	1.00
HDFC Bank Ltd.	2.85	HCL Technologies Ltd.	1.21	HCL Technologies Ltd. GAIL (India) Ltd.	0.94 0.93
Reliance Industries Ltd.	2.25	Dr. Reddys Laboratories Ltd.	1.21	Power Grid Corpn. Of India Ltd.	0.93
ITC Ltd.	2.21	Lupin Ltd.	1.19	Hindustan Petroleum Corpn. Ltd.	0.85
Infosys Ltd. ICICI Bank Ltd.	1.98 1.89	Bharat Petroleum Corpn. Ltd.	1.17	Tata Consultancy Services Ltd.	0.71
Kotak Mahindra Bank Ltd.	1.37	Tata Steel Ltd.	1.10	Hindustan Unilever Ltd. Mahindra And Mahindra Ltd.	0.69 0.67
Larsen & Toubro Ltd.	1.33	Grasim Industries Ltd.	1.05	Axis Bank Ltd.	0.61
Maruti Suzuki India Ltd. State Bank Of India	1.16 1.15	Yes Bank Ltd.	1.04	NTPC Ltd.	0.58
Housing Development Finance Corpn. Ltd.	1.13	Cipla Ltd.	1.01	Bajaj Auto Ltd.	0.55
Sun Pharmaceutical Inds. Ltd.	1.08	Zee Entertainment Enterprises Ltd.	0.95 0.93	Cipla Ltd.	0.53 0.52
Indian Oil Corpn. Ltd. Tata Motors Ltd.	0.99 0.98	Adani Ports And Special Economic Zone Ltd GAIL (India) Ltd.	0.93	Indian Oil Corpn. Ltd. Asian Paints Ltd.	0.32
Indusind Bank Ltd.	0.94	Wipro Ltd.	0.82	Tech Mahindra Ltd.	0.38
Hindustan Unilever Ltd.	0.88	Hindalco Industries Ltd.	0.81	Hero Motocorp Limited	0.37
Bajaj Finance Ltd. Cipla Ltd.	0.82 0.81	Tech Mahindra Ltd.	0.79	Bharti Airtel Ltd.	0.18
GAIL (India) Ltd.	0.79	Eicher Motors Ltd.	0.66	6% Zee Telefilms 2022	0.07
Nestle India Ltd.	0.78	Bosch Ltd.	0.62	MMI, Deposits, CBLO & Others	14.58
Mahindra And Mahindra Ltd. Tata Consultancy Services Ltd.	0.77 0.76	Ambuja Cements Ltd.	0.61	9% Corporation Bank 2018	3.92
NIIT Technolgies Ltd	0.73	Tata Power Co. Ltd.	0.51	8.5% Bank Of Baroda 2018	3.56
Asian Paints Ltd.	0.70	Bharat Heavy Electricals Ltd.	0.50	Birla Sun Life Mutual Fund	1.66
Bajaj Auto Ltd. Britannia Industries Ltd.	0.69 0.59	Idea Cellular Ltd.	0.46	8.75% Bank Of India 2018	0.39
Blue Star Ltd.	0.59	ACC Ltd.	0.44	8.75% Corporation Bank 2018	0.39
Rallis India Ltd.	0.58	Aurobindo Pharma Ltd.	0.42	8.75% Corporation Bank 2018 9% State Bank Of Bikaner And Jaipur 2018	0.39 0.20
Zee Entertainment Enterprises Ltd. Divis Laboratories Ltd.	0.57 0.56	Bank Of Baroda	0.36	Cash & Cash Equivalent	4.08
Gujarat State Fertilizers & Chemicals Ltd	0.55	Bharti Infratel Ltd	0.35	Odon a Odon Equivalent	1.00
Motherson Sumi Systems Ltd.	0.54	Tata Motors Ltd.	0.32	Birla Platinum Plus 2 Fund	
Hindustan Petroleum Corpn. Ltd. Pidilite Industries Ltd.	0.52 0.49	MMI, Deposits, CBLO & Others Clearing Corporation Of India Ltd. 2017	5.76 3.91	Government Securities	3.68
NTPC Ltd.	0.49	Kotak MF	0.91	5.69% Government Of India 2018	1.46
Glenmark Pharmaceuticals Ltd.	0.45	UTI Mutual Fund Cash & Cash Equivalent	0.89 0.05	6.05% Government Of India 2019	0.82
Aurobindo Pharma Ltd. Grasim Industries Ltd.	0.41 0.39	·	0.00	7.83% Government Of India 2018	0.70
Tata Chemicals Ltd.	0.39	Birla Platinum Plus 1 Fund		6.05% Government Of India 2019	0.51
HCL Technologies Ltd.	0.39	Government Securities	4.79	8.24% Government Of India 2018	0.19
Axis Bank Ltd. UPL Limited	0.38 0.36	8.24% Government Of India 2018	2.64	Corporate Debt	49.70
Crisil Ltd.	0.33	7.83% Government Of India 2018	2.14	NABARD 2019 National Housing Bank 2018	6.29 6.02
Power Grid Corpn. Of India Ltd.	0.32	5.69% Government Of India 2018	0.01	9.7% Power Finance Corpn. Ltd. 2018	4.53
L&T Finance Holdings Ltd Exide Industries Ltd.	0.31 0.29	Corporate Debt	48.12	NABARD 2018 8.55% Indian Railway Finance Corpn. Ltd. 2019	3.29 2.13
V-Mart Retail Ltd	0.29	NABARD 2017	7.21	8.93% Power Grid Corpn. Of India Ltd. 2018	2.13
MMI, Deposits, CBLO & Others	24.29	9.05% Sundaram Finance Ltd. 2018	5.96	7.57% Ultratech Cement Ltd. 2019	2.09
Clearing Corporation Of India Ltd. 2017	12.94	9.3% Power Grid Corpn. Of India Ltd. 2018	5.75	9.35% Power Grid Corpn. Of India Ltd. 2018 9.43% Indian Railway Finance Corpn. Ltd. 2018	1.82 1.73
ICICI Bank Ltd. 2017	3.22	9.43% Indian Railway Finance Corpn. Ltd. 2018	4.04	10.85% Rural Electrification Corpn. Ltd. 2018	1.65
HDFC MF	1.97	8.95% Power Finance Corpn. Ltd. 2018	3.60	LIC Housing Finance Ltd. 2018 9.81% Power Finance Corpn. Ltd. 2018	1.46 1.29
UTI Mutual Fund	1.55	8.3% NABARD 2018	3.59	9.65% Housing Development Finance Corpn. Ltd	. 2019 1.14
Kotak MF	1.55			10.6% Indian Railway Finance Corpn. Ltd. 2018 9.63% Export Import Bank Of India 2018	1.09 1.08
Birla Sun Life Mutual Fund	0.37	8.71% HDB Financial Services Ltd 2018	1.99	9.63% LIC Housing Finance Ltd. 2019	1.07
Cash & Cash Equivalent	2.70	8.39% Gruh Finance Ltd. 2018	1.99	8.8% Power Grid Corpn. Of India Ltd. 2018	1.06
Birla Capped Nifty Index Fund		8.96% Hero Fincorp Ltd 2018	1.98	8.49% NHPC Ltd. 2018 8.85% Axis Finance Limited 2019	1.06 1.05
3		8.34% LIC Housing Finance Ltd. 2018	1.98	8.71% HDB Financial Services Ltd 2018	1.05
Equity	94.24	11.25% Power Finance Corpn. Ltd. 2018	1.88	8.5% HDB Financial Services Ltd 2018 11.25% Power Finance Corpn. Ltd. 2018	1.05 0.95
ITC Ltd.	7.61	10.85% Rural Electrification Corpn. Ltd. 2018	1.41	9.15% Larsen & Toubro Ltd. 2019	0.79
Reliance Industries Ltd.	6.98	9.81% Power Finance Corpn. Ltd. 2018	0.98	NABARD 2019 9.25% Power Grid Corpn. Of India Ltd. 2018	0.71 0.64
HDFC Bank Ltd.	6.38	NABARD 2018	0.81	9% Export Import Bank Of India 2019	0.41
Infosys Ltd.	5.25	8.6% LIC Housing Finance Ltd. 2018	0.79	9.63% Rural Electrification Corpn. Ltd. 2019	0.39
Housing Development Finance Corpn. Ltd. Larsen & Toubro Ltd.	5.00 4.11	8.58% Housing Development Finance Corpn. Ltd.	2018 0.79	7.93% Power Grid Corpn. Of India Ltd. 2019 NABARD 2019	0.36 0.30
ICICI Bank Ltd.	3.73	10.85% Rural Electrification Corpn. Ltd. 2018	0.74	10.85% Rural Electrification Corpn. Ltd. 2018	0.24
Tata Consultancy Services Ltd.	3.75	9.68% Power Finance Corpn. Ltd. 2018	0.73	10.75% Reliance Industries Ltd. 2018 9.04% Rural Electrification Corpn. Ltd. 2019	0.20 0.11
Tata Motors Ltd.	3.01	8.64% Power Grid Corpn. Of India Ltd. 2018	0.65	8.65% Rural Electrification Corpn. Ltd. 2019	0.11
Maruti Suzuki India Ltd.	2.64	9.18% Housing Development Finance Corpn. Ltd.		8.81% HDB Financial Services Ltd 2018 NABARD 2019	0.11 0.09
Sun Pharmaceutical Inds. Ltd.	2.51	9.25% Power Grid Corpn. Of India Ltd. 2018	0.41	8.9% Power Finance Corpn. Ltd. 2018	0.09
Hindustan Unilever Ltd.	2.10	9.07% Rural Electrification Corpn. Ltd. 2018	0.20	9.3% Power Grid Corpn. Of India Ltd. 2018	0.05
Mahindra And Mahindra Ltd.	2.07	8.73% LIC Housing Finance Ltd. 2018	0.20	11% Power Finance Corpn. Ltd. 2018 10.7% HDFC Bank Ltd. 2018	0.04 0.02
		0.70 /0 ETO FTOGOTHY I HIGHOE ERG. 2010	0.20		



Equity	35.01			Equity	35.34
HDFC Bank Ltd.	2.97	9% Indiabulls Housing Finance Ltd 2019	0.09	HDFC Bank Ltd.	2.96
ITC Ltd.	2.74	9.35% Power Grid Corpn. Of India Ltd. 2018	0.06	ITC Ltd.	2.70
Reliance Industries Ltd.	2.71	9.44% Power Finance Corpn. Ltd. 2021	0.04	Reliance Industries Ltd.	2.68
Housing Development Finance Corpn. Ltd.	2.31	9.45% State Bank Of India 2026	0.02	Housing Development Finance Corpn. Ltd.	2.27 2.10
Larsen & Toubro Ltd.	2.15	11.25% Power Finance Corpn. Ltd. 2018	0.02	Larsen & Toubro Ltd. Infosys Ltd.	1.92
Infosys Ltd.	1.96	Equity	35.16	ICICI Bank Ltd.	1.70
ICICI Bank Ltd. State Bank Of India	1.73 1.64	HDFC Bank Ltd.	2.92	Kotak Mahindra Bank Ltd.	1.67
Kotak Mahindra Bank Ltd.	1.32	Reliance Industries Ltd.	2.68	State Bank Of India	1.61
Sun Pharmaceutical Inds. Ltd.	1.27	ITC Ltd.	2.68	Sun Pharmaceutical Inds. Ltd.	1.30 1.28
Maruti Suzuki India Ltd.	1.27	Housing Development Finance Corpn. Ltd.	2.27	Maruti Suzuki India Ltd. Grasim Industries Ltd.	1.28
Tata Motors Ltd.	1.11	Larsen & Toubro Ltd. Infosys Ltd.	2.11 1.93	Tata Motors Ltd.	1.09
Grasim Industries Ltd.	1.07	ICICI Bank Ltd.	1.93	Power Grid Corpn. Of India Ltd.	1.00
HCL Technologies Ltd.	0.99	Kotak Mahindra Bank Ltd.	1.65	HCL Technologies Ltd.	0.97
Power Grid Corpn. Of India Ltd.	0.99	State Bank Of India	1.61	GAIL (India) Ltd.	0.96
GAIL (India) Ltd.	0.98	Sun Pharmaceutical Inds. Ltd.	1.28	Axis Bank Ltd.	0.94 0.89
Axis Bank Ltd.	0.96	Maruti Suzuki India Ltd.	1.27	Hindustan Petroleum Corpn. Ltd. Tata Consultancy Services Ltd.	0.69
Hindustan Petroleum Corpn. Ltd.	0.90	Tata Motors Ltd.	1.10	Mahindra And Mahindra Ltd.	0.72
Tata Consultancy Services Ltd.	0.75	Grasim Industries Ltd.	1.08	Hindustan Unilever Ltd.	0.71
Hindustan Unilever Ltd. Mahindra And Mahindra Ltd.	0.73 0.71	Power Grid Corpn. Of India Ltd.	0.99	NTPC Ltd.	0.63
NTPC Ltd.	0.62	HCL Technologies Ltd.	0.97	Bajaj Auto Ltd.	0.57
Bajaj Auto Ltd.	0.58	GAIL (India) Ltd.	0.97	Indian Oil Corpn. Ltd. Cipla Ltd.	0.53 0.49
Cipla Ltd.	0.56	Axis Bank Ltd.	0.94	Asian Paints Ltd.	0.49
Indian Oil Corpn. Ltd.	0.54	Hindustan Petroleum Corpn. Ltd.	0.89	Tech Mahindra Ltd.	0.39
Asian Paints Ltd.	0.40	Tata Consultancy Services Ltd.	0.74	Hero Motocorp Limited	0.39
Tech Mahindra Ltd.	0.40	Hindustan Unilever Ltd.	0.72 0.71	Bank Of Baroda	0.33
Hero Motocorp Limited	0.39	Mahindra And Mahindra Ltd. NTPC Ltd.	0.71	Bharti Airtel Ltd.	0.19
Bharti Airtel Ltd.	0.19	Bajaj Auto Ltd.	0.57	6% Zee Telefilms 2022	0.13
6% Zee Telefilms 2022	0.07	Cipla Ltd.	0.55	MMI, Deposits, CBLO & Others	5.88
MMI, Deposits, CBLO & Others	11.61	Indian Oil Corpn. Ltd.	0.53	9% Corporation Bank 2019	2.44
8.5% Corporation Bank 2018	4.18	Asian Paints Ltd.	0.39	HDFC MF	0.53
9% Corporation Bank 2018	2.07	Tech Mahindra Ltd.	0.39		
8.5% Bank Of Baroda 2018	1.88	Hero Motocorp Limited	0.39	8.75% Bank Of Baroda 2019	0.24
Birla Sun Life Mutual Fund	0.31	Bharti Airtel Ltd. Bank Of Baroda	0.19 0.17	9.75% State Bank Of Bikaner And Jaipur 2019	0.24
Clearing Corporation Of India Ltd. 2017 8.75% Corporation Bank 2019	0.31 0.20	6% Zee Telefilms 2022	0.17	Cash & Cash Equivalent	2.43
Cash & Cash Equivalent	2.65	MMI, Deposits, CBLO & Others	11.84	·	
		8.5% Corporation Bank 2019	3.68	Dialo Distinuo Descriso Fund	
Birla Platinum Plus 3 Fund	I	9% Corporation Bank 2019	1.82	Birla Platinum Premier Fund	
Government Securities	5.83	Clearing Corporation Of India Ltd. 2017	0.42	Government Securities	9.89
6.9% Government Of India 2019	4.29	Birla Sun Life Mutual Fund	0.25	6.35% Government Of India 2020	4.64
6.05% Government Of India 2019	1.08	9.75% State Bank Of Bikaner And Jaipur 2019 9.75% State Bank Of Bikaner And Jaipur 2019	0.18 0.18	8.19% Government Of India 2020	3.60
5.64% Government Of India 2019	0.23	9.75% State Bank Of Bikaner And Jaipur 2019	0.18	7.8% Government Of India 2020	1.18
6.05% Government Of India 2019	0.13	9.75% State Bank Of Bikaner And Jaipur 2019	0.18	8.15% Government Of India 2022	0.47
7.8% Government Of India 2020	0.10	9.75% State Bank Of Bikaner And Jaipur 2019	0.18	Corporate Debt	45.11
Corporate Debt	47.18	9.75% State Bank Of Bikaner And Jaipur 2019	0.18	8.37% NABARD 2020	5.80
8.33% Indian Railway Finance Corpn. Ltd. 2019		9.75% State Bank Of Bikaner And Jaipur 2019	0.18	8.18% NABARD 2020	4.56
National Housing Bank 2019	3.96	9.75% State Bank Of Bikaner And Jaipur 2019 9.75% State Bank Of Bikaner And Jaipur 2019	0.18 0.18	Housing Development Finance Corpn. Ltd. 2020	4.37
8.97% LIC Housing Finance Ltd. 2019	3.38	9.75% State Bank Of Bikaner And Jaipur 2019	0.01	8.68% Aditya Birla Nuvo Ltd. 2020	3.93
8.65% NTPC Ltd. 2019	2.81	Cash & Cash Equivalent	4.04	8.3% Steel Authority Of India Ltd. 2020	3.59
8.2% Small Industries Development Bank Of Ind		Birla Blatinum Blue 4 Fund		8.95% Larsen & Toubro Ltd. 2020	2.78
7.57% Ultratech Cement Ltd. 2019	2.75	Birla Platinum Plus 4 Fund		8.7% Power Finance Corpn. Ltd. 2020	2.77
NABARD 2019 9.39% Power Finance Corpn. Ltd. 2019	2.14 2.10	Government Securities	10.14	8.97% Tata Sons Ltd. 2020	2.75
8.85% Power Grid Corpn. Of India Ltd. 2019	1.90	8.19% Government Of India 2020	6.34	7.93% Power Grid Corpn. Of India Ltd. 2020	2.72
8.6% Indian Railway Finance Corpn. Ltd. 2019	1.89	6.9% Government Of India 2019	1.86	9.3% Power Grid Corpn. Of India Ltd. 2020	1.88
9.43% Tata Sons Ltd. 2019	1.88	6.35% Government Of India 2020 6.05% Government Of India 2019	1.21 0.48	8.87% Rural Electrification Corpn. Ltd. 2020	1.85
8.76% Power Finance Corpn. Ltd. 2019	1.70	8.24% Government Of India 2018	0.25	8.55% India Infradebt Ltd 2020	1.80
9.44% LIC Housing Finance Ltd. 2019 9.35% Power Grid Corpn. Of India Ltd. 2019	1.61 1.53	Corporate Debt	48.63	Rural Electrification Corpn. Ltd. 2020	0.94
9.63% Rural Electrification Corpn. Ltd. 2019	1.01	9.04% Rural Electrification Corpn. Ltd. 2019	5.09	8.78% NTPC Ltd. 2020	0.93
NABARD 2019	1.00	9.32% Power Finance Corpn. Ltd. 2019	5.01	8.55% Indian Railway Finance Corpn. Ltd. 2020	0.92
NABARD 2019	0.98	9.05% Petronet LNG Ltd. 2019	4.79	9.3% Steel Authority Of India Ltd. 2020	0.92
9.81% Power Finance Corpn. Ltd. 2018	0.95	NABARD 2019 8.68% Aditya Birla Nuvo Ltd. 2020	4.31 3.96	8.99% Tata Sons Ltd. 2020	0.92
8.19% Indian Railway Finance Corpn. Ltd. 2019 8.39% Gruh Finance Ltd. 2018	9 0.93 0.92	9.4% Housing Development Finance Corpn. Ltd. 2		8.75% Reliance Industries Ltd. 2020	0.74
NABARD 2018	0.85	9.63% Rural Electrification Corpn. Ltd. 2019	3.67	9.2% Power Grid Corpn. Of India Ltd. 2020	0.37
7.93% Power Grid Corpn. Of India Ltd. 2019	0.61	8.93% Power Grid Corpn. Of India Ltd. 2019	2.54	8.95% Bajaj Finance Ltd. 2020	0.37
9.51% LIC Housing Finance Ltd. 2019	0.57	8.37% NABARD 2020	2.52	8.49% NTPC Ltd. 2025	0.12
NABARD 2019	0.54	8.68% LIC Housing Finance Ltd. 2020	2.25	8.49% NHPC Ltd. 2020	0.09
9.3% Power Grid Corpn. Of India Ltd. 2019 8.64% Power Grid Corpn. Of India Ltd. 2019	0.48 0.47	9.39% Power Finance Corpn. Ltd. 2019	2.05	Equity	38.85
9.95% State Bank Of India 2026	0.39	8.97% LIC Housing Finance Ltd. 2019	1.76	HDFC Bank Ltd.	3.45
8.68% Aditya Birla Nuvo Ltd. 2020	0.39	8.49% NHPC Ltd. 2019 8.65% Steel Authority Of India Ltd. 2019	1.26 1.24	ITC Ltd.	3.08
8.4% Power Grid Corpn. Of India Ltd. 2019	0.37	8.8% Larsen & Toubro Ltd. 2020	1.24	Reliance Industries Ltd.	2.88
9.25% Power Grid Corpn. Of India Ltd. 2019	0.29	9.15% Larsen & Toubro Ltd. 2019	0.98	Housing Development Finance Corpn. Ltd.	2.59
8.6% Steel Authority Of India Ltd. 2019 9.25% Power Grid Corpn. Of India Ltd. 2018	0.28 0.19	9.95% State Bank Of India 2026	0.53	Larsen & Toubro Ltd.	2.21
9.15% Larsen & Toubro Ltd. 2019	0.19	9.2% Power Grid Corpn. Of India Ltd. 2020	0.51	Infosys Ltd.	2.05
8.64% Power Grid Corpn. Of India Ltd. 2018	0.19	8.64% Indian Railway Finance Corpn. Ltd. 2021	0.46	Kotak Mahindra Bank Ltd.	1.90
8.3% NABARD 2018	0.19	8.85% NHPC Ltd. 2019	0.35	ICICI Bank Ltd.	1.82
9.5% Housing Development Finance Corpn. Ltd		8.7% Power Finance Corpn. Ltd. 2020	0.25	State Bank Of India	1.79
9.7% LIC Housing Finance Ltd. 2017 9% Export Import Bank Of India 2019	0.18 0.17	8.96% Power Finance Corpn. Ltd. 2019	0.18	Sun Pharmaceutical Inds. Ltd. Maruti Suzuki India Ltd.	1.49 1.45
10% HDB Financial Services Ltd 2019	0.09	8.6% Steel Authority Of India Ltd. 2019	0.05	Grasim Industries Ltd.	1.45
				C. Com madouros Etc.	1.20



Tata Motors Ltd.	1.17	NTPC Ltd.	0.85	State Bank Of India	2.21
	1.13			Sun Pharmaceutical Inds. Ltd.	1.86
Power Grid Corpn. Of India Ltd.		Indian Oil Corpn. Ltd.	0.70	Maruti Suzuki India Ltd.	1.82
Axis Bank Ltd.	1.10	Bajaj Auto Ltd.	0.70	Grasim Industries Ltd.	1.64
HCL Technologies Ltd.	1.01	Cipla Ltd.	0.66	Tata Motors Ltd.	1.49
GAIL (India) Ltd.	1.01	Tech Mahindra Ltd.	0.49	Power Grid Corpn. Of India Ltd.	1.40
Hindustan Petroleum Corpn. Ltd.	1.00	Asian Paints Ltd.	0.48	HCL Technologies Ltd.	1.32
·		Hero Motocorp Limited	0.48	GAIL (India) Ltd.	1.31
Mahindra And Mahindra Ltd.	0.81	Tata Consultancy Services Ltd.	0.47	Axis Bank Ltd.	1.29
Hindustan Unilever Ltd.	0.78	Bank Of Baroda	0.42	Hindustan Petroleum Corpn. Ltd.	1.22
NTPC Ltd.	0.73		0.42	Tata Consultancy Services Ltd.	1.03
Indian Oil Corpn. Ltd.	0.61	Bharti Airtel Ltd.		Mahindra And Mahindra Ltd.	1.00
Bajaj Auto Ltd.	0.60	6% Zee Telefilms 2022	0.07	Hindustan Unilever Ltd.	0.99
				NTPC Ltd.	0.89
Cipla Ltd.	0.56	MMI, Deposits, CBLO & Others	1.96	Bajaj Auto Ltd.	0.79
Tech Mahindra Ltd.	0.42	Birla Sun Life Mutual Fund	0.40	Indian Oil Corpn. Ltd.	0.73
Asian Paints Ltd.	0.41		0.40	Cipla Ltd.	0.70
Tata Consultancy Services Ltd.	0.41	Axis Bank Ltd. 2017	0.22	Hero Motocorp Limited	0.54
Hero Motocorp Limited	0.40	State Bank Of Hyderabad 2017	0.06	Asian Paints Ltd.	0.54
·				Tech Mahindra Ltd.	0.53
Bank Of Baroda	0.36	Cash & Cash Equivalent	1.28	Bank Of Baroda	0.45
Bharti Airtel Ltd.	0.22	Distantian A.F. and		Bharti Airtel Ltd.	0.27
6% Zee Telefilms 2022	0.17	Birla Titanium 1 Fund		6% Zee Telefilms 2022	0.20
				MMI, Deposits, CBLO & Others	7.41
MMI, Deposits, CBLO & Others	6.15	Government Securities	5.25		
9% Corporation Bank 2020	2.66	7.8% Government Of India 2020	5.25	HDFC MF	1.87
				UTI Mutual Fund Kotak MF	1.87 1.87
Clearing Corporation Of India Ltd. 2017	0.85	Corporate Debt	44.74	Clearing Corporation Of India Ltd. 2017	0.27
UTI Mutual Fund	0.22	8.7% Power Finance Corpn. Ltd. 2020	9.25	Cash & Cash Equivalent	1.55
		9.25% Power Grid Corpn. Of India Ltd. 2019	7.53	Oddin & Oddin Equivalent	1.00
Cash & Cash Equivalent	2.42	·		Birla Titanium 3 Fund	
Diela Diatinum Advantana Fun	a .	9.4% Housing Development Finance Corpn. Ltd.	2019 7.41		
Birla Platinum Advantage Fund	a	8.6% Steel Authority Of India Ltd. 2019	7.27	Government Securities	14.21
	_	8.55% Tata Sons Ltd. 2020	4.01		
Government Securities	19.33			8.27% Government Of India 2020	14.21
8.12% Government Of India 2020	15.53	8.76% Power Finance Corpn. Ltd. 2019	3.70	Corporate Debt	25.21
		8.37% NABARD 2020	3.69	· · · · · · · · · · · · · · · · · · ·	
8.27% Government Of India 2020	2.64	9.63% Rural Electrification Corpn. Ltd. 2019	1.87	8.95% LIC Housing Finance Ltd. 2020	8.42
8.43% State Government Of Kerala 2020	0.58	· ·		8.75% Reliance Industries Ltd. 2020	5.64
8.42% State Government Of Andhra Pradesh 202	20 0.58	Equity	45.98	8.37% NABARD 2020	5.61
		HDFC Bank Ltd.	3.86	8.55% Tata Sons Ltd. 2020	5.54
Corporate Debt	33.59	ITC Ltd.	3.51		
8.35% LIC Housing Finance Ltd. 2020	4.00			Equity	54.04
_	2.95	Reliance Industries Ltd.	3.48	HDFC Bank Ltd.	4.59
8.93% Power Grid Corpn. Of India Ltd. 2020		Housing Development Finance Corpn. Ltd.	2.75	ITC Ltd.	4.07
8.85% Power Grid Corpn. Of India Ltd. 2020	2.94	Larsen & Toubro Ltd.	2.74		4.07
8.78% Power Finance Corpn. Ltd. 2020	2.93	Infosys Ltd.	2.51	Reliance Industries Ltd.	
8.4% Larsen & Toubro Ltd. 2020	2.89	ICICI Bank Ltd.	2.22	Housing Development Finance Corpn. Ltd.	3.47
		Kotak Mahindra Bank Ltd.	2.18	Larsen & Toubro Ltd.	3.20
8.67% LIC Housing Finance Ltd. 2020	2.88	State Bank Of India	2.11	Infosys Ltd.	2.92
Rural Electrification Corpn. Ltd. 2020	2.33	Sun Pharmaceutical Inds. Ltd.	1.72	Kotak Mahindra Bank Ltd.	2.58
8.88% LIC Housing Finance Ltd. 2020	1.74	Maruti Suzuki India Ltd.	1.67	ICICI Bank Ltd.	2.58
•		Grasim Industries Ltd.	1.46	State Bank Of India	2.46
8.18% NTPC Ltd. 2020	1.73	Tata Motors Ltd.	1.43	Maruti Suzuki India Ltd.	2.09
8.49% NHPC Ltd. 2020	1.52	Power Grid Corpn. Of India Ltd.	1.30	Sun Pharmaceutical Inds. Ltd.	2.08
8.8% Rural Electrification Corpn. Ltd. 2020	1.17	HCL Technologies Ltd.	1.26	Grasim Industries Ltd.	1.74
		GAIL (India) Ltd.	1.25	Tata Motors Ltd.	1.67
8.6% India Infradebt Ltd 2021	1.14	Axis Bank Ltd.	1.23	Power Grid Corpn. Of India Ltd.	1.56
Housing Development Finance Corpn. Ltd. 2020	0.69	Hindustan Petroleum Corpn. Ltd.	1.16	HCL Technologies Ltd.	1.47
8.95% LIC Housing Finance Ltd. 2020	0.59	Tata Consultancy Services Ltd.	0.96	GAIL (India) Ltd.	1.46
8.8% Rural Electrification Corpn. Ltd. 2020	0.59			Axis Bank Ltd.	1.44
		Mahindra And Mahindra Ltd.	0.93	Hindustan Petroleum Corpn. Ltd.	1.34
8.95% Housing Development Finance Corpn. Ltd.	2020 0.58	Hindustan Unilever Ltd.	0.93	Tata Consultancy Services Ltd.	1.14
8.5% NHPC Ltd. 2020	0.58	NTPC Ltd.	0.82		
9.1% Tata Sons Ltd. 2020	0.58	Bajaj Auto Ltd.	0.74	Mahindra And Mahindra Ltd.	1.10
		Indian Oil Corpn. Ltd.	0.70	Hindustan Unilever Ltd.	1.07
8.9% Housing Development Finance Corpn. Ltd.	2020 0.58	Cipla Ltd.	0.64	NTPC Ltd.	0.99
9.15% Larsen & Toubro Ltd. 2019	0.36	Asian Paints Ltd.	0.51	Bajaj Auto Ltd.	0.88
9.25% Power Grid Corpn. Of India Ltd. 2020	0.36	Tech Mahindra Ltd.	0.51	Indian Oil Corpn. Ltd.	0.82
8.8% Larsen & Toubro Ltd. 2020	0.12	Hero Motocorp Limited	0.50	Cipla Ltd.	0.78
		Bank Of Baroda	0.43	Asian Paints Ltd.	0.60
9.81% Power Finance Corpn. Ltd. 2018	0.12	Bharti Airtel Ltd.	0.25	Hero Motocorp Limited	0.60
8.36% Power Finance Corpn. Ltd. 2020	0.12	6% Zee Telefilms 2022	0.19	Tech Mahindra Ltd.	0.59
8.49% NTPC Ltd. 2025	0.10	MMI, Deposits, CBLO & Others		Bharti Airtel Ltd.	0.29
			4.03	Bank Of Baroda	0.26
9.32% Power Finance Corpn. Ltd. 2019	0.01	Kotak MF	2.06	6% Zee Telefilms 2022	0.16
Equity	45.12	HDFC MF	0.46		C EA
		Cash & Cash Equivalent	1.50	MMI, Deposits, CBLO & Others	6.54
HDFC Bank Ltd.	3.91	Birla Titanium 2 Fund		Clearing Corporation Of India Ltd. 2017	4.60
ITC Ltd.	3.56	Dilla Htallium 2 Funu		Cash & Cash Equivalent	1.94
Reliance Industries Ltd.	3.37	0 10 11	04.50		1.54
Housing Development Finance Corpn. Ltd.	2.99	Government Securities	21.56	Birla Foresight Fund - SP	
Larsen & Toubro Ltd.	2.59	8.27% Government Of India 2020	13.98		
Infosys Ltd.	2.36	7.8% Government Of India 2020	7.57	Government Securities	8.62
Kotak Mahindra Bank Ltd.	2.22				
ICICI Bank Ltd.	2.13	Corporate Debt	22.17	7.8% Government Of India 2021	5.17
State Bank Of India		8.37% NABARD 2020	9.66	8.79% Government Of India 2021	2.16
	2.10			8.66% State Government Of Andhra Pradesh 2021	1.28
Sun Pharmaceutical Inds. Ltd.	1.75	8.49% NHPC Ltd. 2020	6.95	Corporate Debt	37.98
Maruti Suzuki India Ltd.	1.71	8.75% Reliance Industries Ltd. 2020	5.55	9.36% Power Finance Corpn. Ltd. 2021	6.50
Grasim Industries Ltd.	1.48	Equity	48.87		
Tata Motors Ltd.	1.37	HDFC Bank Ltd.	4.09	8.54% NHPC Ltd. 2021	6.37
Power Grid Corpn. Of India Ltd.	1.33	ITC Ltd.	3.72	8.44% Rural Electrification Corpn. Ltd. 2021	6.33
Axis Bank Ltd.	1.26	Reliance Industries Ltd.	3.64	8.93% Power Grid Corpn. Of India Ltd. 2021	5.80
HCL Technologies Ltd.	1.19	Housing Development Finance Corpn. Ltd.	3.10	8.6% India Infradebt Ltd 2021	5.46
GAIL (India) Ltd.	1.18	Larsen & Toubro Ltd.	2.86		
Hindustan Petroleum Corpn. Ltd.	1.16	Infosys Ltd.	2.62	9.57% Indian Railway Finance Corpn. Ltd. 2021	3.97
·		ICICI Bank Ltd.	2.31	9.15% Export Import Bank Of India 2021	2.58
Mahindra And Mahindra Ltd.	0.95	Kotak Mahindra Bank Ltd.	2.31	8.33% NTPC Ltd. 2021	0.88
Hindustan Unilever Ltd.	0.91	Notar Ivianinura Dalik Llu.	2.31	8.49% NTPC Ltd. 2025	0.09
					2.00



Equity	51.23			Equity	39.24
HDFC Bank Ltd.	4.33	9.25% Power Grid Corpn. Of India Ltd. 2021	0.42	HDFC Bank Ltd.	3.12
ITC Ltd.	3.96	9.35% Power Grid Corpn. Of India Ltd. 2020	0.41	Reliance Industries Ltd.	2.97
Reliance Industries Ltd.	3.80	9.15% Export Import Bank Of India 2021	0.41	ITC Ltd.	2.94
Housing Development Finance Corpn. Ltd.	3.37 2.91	9.3% LIC Housing Finance Ltd. 2022 National Housing Bank 2019	0.41 0.41	Housing Development Finance Corpn. Ltd.	2.52
Larsen & Toubro Ltd. Infosys Ltd.	2.65	8.84% Power Grid Corpn. Of India Ltd. 2021	0.41	Larsen & Toubro Ltd.	2.34
Kotak Mahindra Bank Ltd.	2.47	8.5% NHPC Ltd. 2021	0.40	Infosys Ltd. ICICI Bank Ltd.	2.14 1.88
ICICI Bank Ltd.	2.41	8.2% Power Grid Corpn. Of India Ltd. 2022 7.66% LIC Housing Finance Ltd. 2021	0.40 0.39	Kotak Mahindra Bank Ltd.	1.80
State Bank Of India Sun Pharmaceutical Inds. Ltd.	2.36 1.99	8.4% Larsen & Toubro Ltd. 2020	0.38	State Bank Of India	1.79
Maruti Suzuki India Ltd.	1.89	9% Export Import Bank Of India 2019	0.36	Sun Pharmaceutical Inds. Ltd.	1.40
Grasim Industries Ltd.	1.65	8.55% Tata Sons Ltd. 2020 9.95% State Bank Of India 2026	0.35 0.34	Maruti Suzuki India Ltd.	1.40
Tata Motors Ltd.	1.54	9.74% Tata Sons Ltd. 2024	0.34	Tata Motors Ltd.	1.21
Power Grid Corpn. Of India Ltd. Indian Oil Corpn. Ltd.	1.48 1.47	8.64% Indian Railway Finance Corpn. Ltd. 2021	0.34	Grasim Industries Ltd.	1.17
Axis Bank Ltd.	1.42	8.84% Power Grid Corpn. Of India Ltd. 2018 9.02% Rural Electrification Corpn. Ltd. 2022	0.32 0.27	Indian Oil Corpn. Ltd. Power Grid Corpn. Of India Ltd.	1.15 1.09
HCL Technologies Ltd.	1.34	8.49% NHPC Ltd. 2020	0.24	HCL Technologies Ltd.	1.08
GAIL (India) Ltd.	1.33	9.39% Rural Electrification Corpn. Ltd. 2019	0.22	GAIL (India) Ltd.	1.07
Hindustan Petroleum Corpn. Ltd. Mahindra And Mahindra Ltd.	1.30 1.06	9.95% Food Corporation Of India 2022 9.18% Nuclear Power Corpn. Of India Ltd. 2025	0.21	Axis Bank Ltd.	1.05
Hindustan Unilever Ltd.	1.02	9.81% Power Finance Corpn. Ltd. 2018	0.21	Hindustan Petroleum Corpn. Ltd.	0.98
NTPC Ltd.	0.94	9.25% Power Grid Corpn. Of India Ltd. 2022	0.21	Tata Consultancy Services Ltd.	0.82
Bajaj Auto Ltd. Cipla Ltd.	0.79 0.74	9.64% Power Grid Corpn. Of India Ltd. 2021	0.21	Hindustan Unilever Ltd. Mahindra And Mahindra Ltd.	0.79 0.78
Tech Mahindra Ltd.	0.55	9.27% Indian Railway Finance Corpn. Ltd. 2021 9.3% Power Grid Corpn. Of India Ltd. 2021	0.21	NTPC Ltd.	0.78
Asian Paints Ltd.	0.54	9.04% Export Import Bank Of India 2022	0.21	Bajaj Auto Ltd.	0.63
Hero Motocorp Limited	0.53	8.85% Power Grid Corpn. Of India Ltd. 2022	0.21	Cipla Ltd.	0.52
Tata Consultancy Services Ltd. Bank Of Baroda	0.52 0.47	9.15% Export Import Bank Of India 2021 9.15% Export Import Bank Of India 2021	0.21	Asian Paints Ltd.	0.44
Bharti Airtel Ltd.	0.28	9.18% Power Finance Corpn. Ltd. 2021	0.21	Hero Motocorp Limited	0.43
6% Zee Telefilms 2022	0.11	8.85% Power Grid Corpn. Of India Ltd. 2021	0.21	Tech Mahindra Ltd.	0.43
MMI Danasita CDI O 9 Others	0.40	9.1% L&T Shipbuilding Ltd 2023 8.85% NHPC Ltd. 2020	0.20	Bank Of Baroda Bharti Airtel Ltd.	0.36 0.21
MMI, Deposits, CBLO & Others	2.18	8.5% Indian Railway Finance Corpn. Ltd. 2020	0.20	6% Zee Telefilms 2022	0.21
Clearing Corporation Of India Ltd. 2017	0.48	8.5% NHPC Ltd. 2022	0.20		0.01
Coch & Coch Equivalent	1.70	8.9% LIC Housing Finance Ltd. 2020	0.20	MMI, Deposits, CBLO & Others	2.97
Cash & Cash Equivalent	1.70	8.4% Power Grid Corpn. Of India Ltd. 2021 8.85% Tata Sons Ltd. 2023	0.20	Birla Sun Life Mutual Fund	0.24
		7.93% Power Grid Corpn. Of India Ltd. 2022	0.20	HDFC MF	0.20
Birla Foresight Fund - FP		8.85% NHPC Ltd. 2018	0.20	UTI Mutual Fund	0.20
1 1 1 3 1 1		6.99% Ultratech Cement Ltd. 2021 9.35% Power Grid Corpn. Of India Ltd. 2021	0.19 0.19	9.5% Canara Bank 2019	0.19
Government Securities	18.71	8.36% Power Finance Corpn. Ltd. 2020	0.16	Cash & Cash Equivalent	2.14
7.8% Government Of India 2021	9.20	9.35% Rural Electrification Corpn. Ltd. 2022	0.15	Birla Pension Nourish Fund	
8.79% Government Of India 2021	4.37	9.64% Power Grid Corpn. Of India Ltd. 2018 9.2% Power Finance Corpn. Ltd. 2021	0.14 0.13	Biria Perision Nourish Fund	
7.94% Government Of India 2021 8.66% State Government Of Andhra Pradesh 202	1.51 1 0.98	8.85% NHPC Ltd. 2019	0.13	Government Securities	36.58
6.65% Government Of India 2023	0.49	9.15% Export Import Bank Of India 2021	0.12	8.33% Government Of India 2026	14.73
8.56% State Government Of Andhra Pradesh 202		8.6% LIC Housing Finance Ltd. 2018	0.12	8.28% Government Of India 2027	9.71
7.8% Government Of India 2020 10.25% Government Of India 2021	0.28 0.21	9.5% Housing Development Finance Corpn. Ltd. 2017 10.6% Indian Railway Finance Corpn. Ltd. 2018	0.12 0.10	8.3% Government Of India 2040	7.38
8.15% Government Of India 2022	0.19	9.3% Power Grid Corpn. Of India Ltd. 2019	0.10	7.59% Government Of India 2026	4.75
8.24% Government Of India 2018 6.35% Government Of India 2020	0.17 0.12	9.5% Housing Development Finance Corpn. Ltd. 2017	0.10	Corporate Debt	49.51
6.05% Government Of India 2019	0.12	8.4% Power Grid Corpn. Of India Ltd. 2023 10.1% Power Grid Corpn. Of India Ltd. 2021	0.10 0.10	8.4% Nuclear Power Corpn. Of India Ltd. 2028	9.70
8.08% Government Of India 2022	0.11	9.25% Power Grid Corpn. Of India Ltd. 2017	0.09	9.04% Rural Electrification Corpn. Ltd. 2019	9.58
8.12% Government Of India 2020 6.9% Government Of India 2019	0.10 0.10	8.7% Power Finance Corpn. Ltd. 2020	0.09	8.12% ONGC Mangalore Petrochemicals Limited	2019 9.34
8.2% Government Of India 2023	0.09	9.25% LIC Housing Finance Ltd. 2022 9.25% Power Grid Corpn. Of India Ltd. 2019	0.08	9.95% Food Corporation Of India 2022	5.06
8.13% Government Of India 2022	0.06	9.35% Power Grid Corpn. Of India Ltd. 2019	0.08	9.37% Power Finance Corpn. Ltd. 2024	3.98
8.2% Government Of India 2022 8.27% Government Of India 2020	0.05 0.04	8.82% Power Finance Corpn. Ltd. 2020	0.08	10.7% Indian Railway Finance Corpn. Ltd. 2023	3.20
8.19% Government Of India 2020	0.04	9.15% Larsen & Toubro Ltd. 2019 9.29% LIC Housing Finance Ltd. 2024	0.08	8.9% Steel Authority Of India Ltd. 2019	2.75
5.64% Government Of India 2019	0.04	9.63% Rural Electrification Corpn. Ltd. 2019	0.06	9.74% Tata Sons Ltd. 2024	1.98
5.69% Government Of India 2018 8.83% Government Of India 2023	0.03 0.02	8.7% Power Finance Corpn. Ltd. 2020	0.06	9.15% Export Import Bank Of India 2022	1.97
6.05% Government Of India 2019	0.01	8.37% NABARD 2020	0.06	9.36% Power Finance Corpn. Ltd. 2021	1.95
8.35% Government Of India 2022 7.16% Government Of India 2023	0.0004 0.0004	8.37% Rural Electrification Corpn. Ltd. 2020 9.45% State Bank Of India 2026	0.06	8.49% NTPC Ltd. 2025	0.01
Corporate Debt	39.09	9.5% Housing Development Finance Corpn. Ltd. 2022	0.06	Equity	9.32
9.57% Indian Railway Finance Corpn. Ltd. 2021	39.09	9.35% Power Grid Corpn. Of India Ltd. 2018 8.95% LIC Housing Finance Ltd. 2020	0.05 0.04	HDFC Bank Ltd.	0.73
8.33% NTPC Ltd. 2021	1.98	11.95% Housing Development Finance Corpn. Ltd. 201		ITC Ltd. ICICI Bank Ltd.	0.58 0.47
8.44% Rural Electrification Corpn. Ltd. 2021	1.62	11.25% Power Finance Corpn. Ltd. 2018	0.04	Infosys Ltd.	0.43
8.55% Power Finance Corpn. Ltd. 2021	1.58	9.2% Power Grid Corpn. Of India Ltd. 2020	0.04	Housing Development Finance Corpn. Ltd.	0.41
8.54% NHPC Ltd. 2021 9.75% Larsen & Toubro Ltd. 2022	1.42 1.06	8.65% Rural Electrification Corpn. Ltd. 2019 8.9% Power Finance Corpn. Ltd. 2018	0.04 0.04	Kotak Mahindra Bank Ltd.	0.40 0.39
7.5% Power Finance Corpn. Ltd. 2021	0.97	8.49% NTPC Ltd. 2025	0.03	Reliance Industries Ltd. Larsen & Toubro Ltd.	0.39
9.61% Power Finance Corpn. Ltd. 2021	0.90	8.58% Housing Development Finance Corpn. Ltd. 2018		S.P. Apparels Limited	0.29
9.48% Rural Electrification Corpn. Ltd. 2021 9.3% Export Import Bank Of India 2022	0.86 0.84	9.3% Power Grid Corpn. Of India Ltd. 2018 8.49% L&T Infra Debt Fund Limited 2025	0.03	Sun Pharmaceutical Inds. Ltd.	0.25
9.9% Housing Development Finance Corpn. Ltd.		8.68% Aditya Birla Nuvo Ltd. 2020	0.02	Tata Motors Ltd.	0.25 0.22
8.49% NHPC Ltd. 2021	0.81 0.77	8.6% India Infradebt Ltd 2021	0.02	Ujjivan Financial Services Ltd Maruti Suzuki India Ltd.	0.22
7.6% Tata Sons Ltd. 2021 7.6% Axis Bank Ltd. 2023	0.77	9.34% Rural Electrification Corpn. Ltd. 2024 10.85% Rural Electrification Corpn. Ltd. 2018	0.02	Axis Bank Ltd.	0.21
Rural Electrification Corpn. Ltd. 2020	0.75	8.96% Power Finance Corpn. Ltd. 2019	0.02	State Bank Of India	0.20
9.25% Power Grid Corpn. Of India Ltd. 2018	0.65	7.74% Indian Railway Finance Corpn. Ltd. 2020	0.02	Bajaj Finance Ltd. Mahindra And Mahindra Ltd.	0.19 0.19
9.9% Housing Development Finance Corpn. Ltd.9.4% Rural Electrification Corpn. Ltd. 2021	2021 0.63 0.62	8.64% Power Grid Corpn. Of India Ltd. 2018 8.75% Reliance Industries Ltd. 2020	0.02	ITD Cementation India Limited	0.19
9.6% LIC Housing Finance Ltd. 2021	0.62	9.32% Power Finance Corpn. Ltd. 2019	0.02	Zee Entertainment Enterprises Ltd.	0.17
8.75% LIC Housing Finance Ltd. 2021	0.60	9.04% Rural Electrification Corpn. Ltd. 2019	0.01	Indusind Bank Ltd.	0.17
8.1% NTPC Ltd. 2021 9.36% Power Finance Corpn. Ltd. 2021	0.60 0.45	8.95% Power Finance Corpn. Ltd. 2018 8.95% HDFC Bank Ltd. 2022	0.01	NIIT Ltd. Shoppers Stop Ltd.	0.17 0.16
9.15% Export Import Bank Of India 2022	0.45	8.6% Steel Authority Of India Ltd. 2019	0.01	Aurobindo Pharma Ltd.	0.16
9.95% Indian Railway Finance Corpn. Ltd. 2022	0.43	9.75% Rural Electrification Corpn. Ltd. 2021	0.004	Bajaj Auto Ltd.	0.15
8.93% Power Grid Corpn. Of India Ltd. 2021	0.43	10.7% HDFC Bank Ltd. 2018	0.004	Tata Communications Ltd.	0.15

Figures in percentage(%)



Indian Oil Corpn. Ltd. India Cements Ltd. Britannia Industries Ltd. Nestle India Ltd. Mahanagar Gas Ltd Cipla Ltd. Glenmark Pharmaceuticals Ltd. Muthoot Finance Ltd. Pidlilite Industries Ltd. NBCC India Limited Apollo Tyres Ltd. GAIL (India) Ltd. Bosch Ltd. Tata Chemicals Ltd. Tata Chemicals Ltd. Teamlease Services Ltd Bharat Financial Inclusion Ltd Bharat Forge Ltd. Hindustan Petroleum Corpn. Ltd. Sonata Software Ltd Sunteck Realty Limited Mphasis Ltd. Tech Mahindra Ltd. HCL Technologies Ltd. Motherson Sumi Systems Ltd.	0.14 0.12 0.12 0.11 0.11 0.11 0.11 0.11 0.10 0.10
Motherson Sumi Systems Ltd. 6% Zee Telefilms 2022	0.05 0.01
MMI, Deposits, CBLO & Others	4.59
UTI Mutual Fund	1.36
Cash & Cash Equivalent	3.23

Birla Pension Growth Fund

Government Securities	35.32
6.97% Government Of India 2026	15.56
8.33% Government Of India 2026	9.74
8.97% Government Of India 2030	6.10
8.24% Government Of India 2033	1.94
8.83% Government Of India 2023	0.99
8.3% Government Of India 2042	0.98
Corporate Debt	23.77
9.37% Power Finance Corpn. Ltd. 2024	7.89
9.24% LIC Housing Finance Ltd. 2024	7.78
8.46% Housing Development Finance Corpn. Ltd.	2026 3.75
8.3% Rural Electrification Corpn. Ltd. 2025	2.25
8.7% Power Finance Corpn. Ltd. 2025	1.15
9.7% L&T Infra Debt Fund Limited 2024	0.96
Equity	19.43
HDFC Bank Ltd.	1.44
ITC Ltd.	1.16
Housing Development Finance Corpn. Ltd.	1.06
Infosys Ltd. Reliance Industries Ltd.	1.05 0.99
ICICI Bank Ltd.	0.93
Larsen & Toubro Ltd.	0.83
State Bank Of India	0.82
Maruti Suzuki India Ltd.	0.80
Tata Motors Ltd.	0.68
Kotak Mahindra Bank Ltd.	0.61
Sun Pharmaceutical Inds. Ltd. Indian Oil Corpn. Ltd.	0.56 0.55
Indusind Bank Ltd.	0.53
Grasim Industries Ltd.	0.50
Tech Mahindra Ltd.	0.49
Zee Entertainment Enterprises Ltd.	0.48
Nestle India Ltd.	0.48
Engineers India Ltd.	0.47
Tata Chemicals Ltd. Mahanagar Gas Ltd	0.46 0.43
Sun Tv Network Ltd.	0.43
Bharat Forge Ltd.	0.42
Pidilite Industries Ltd.	0.36
Multi Commodity Exchange Of India Ltd.	0.35
Finolex Cables	0.33
United Spirits Ltd.	0.30
Divis Laboratories Ltd. Jindal Steel And Power Ltd.	0.27 0.23
Hindustan Unilever Ltd.	0.23
Glenmark Pharmaceuticals Ltd.	0.22
Cipla Ltd.	0.21
NBCC India Limited	0.21
Aurobindo Pharma Ltd.	0.19
LIC Housing Finance Ltd.	0.18
Bosch Ltd. 6% Zee Telefilms 2022	0.16 0.03
0 /0 ZGG TGIGIIITIS ZUZZ	0.03

MMI, Deposits, CBLO & Others	21.47
9.75% State Bank Of Bikaner And Jaipur 2019 9.75% State Bank Of Bikaner And Jaipur 2019	3.60 3.42
UTI Mutual Fund	1.86
HDFC MF Kotak MF	1.85 1.82
Clearing Corporation Of India Ltd. 2017	1.09
Cash & Cash Equivalent Birla Pension Enrich Fund	7.84
	00.00
8.28% Government Of India 2027	23.80 8.93
7.59% Government Of India 2026	6.99
8.3% Government Of India 2042	4.93
9.15% Government Of India 2024 8.6% Government Of India 2028	1.49 1.46
Corporate Debt	38.68
9.25% Power Grid Corpn. Of India Ltd. 2027	7.42
9.2% Cholamandalam Investment And	
Finance Co. Ltd. 2019	5.17
8.12% Export Import Bank Of India 2031	3.47
9.95% Food Corporation Of India 2022 9.55% Hindalco Industries Ltd. 2022	2.23
9.18% Housing Development Finance Corpn. Ltd.	2.12
8.74% Mahindra Rural Housing Finance Ltd 2019	2.04
8.9% Steel Authority Of India Ltd. 2019	2.02
9.81% Power Finance Corpn. Ltd. 2018	1.89
9.37% Power Finance Corpn. Ltd. 2024	1.46
8.4% Larsen & Toubro Ltd. 2020	1.39
8.05% NTPC Ltd. 2026	1.38
10.7% Indian Railway Finance Corpn. Ltd. 2023	1.18
9.02% Rural Electrification Corpn. Ltd. 2022	0.86
9.15% Export Import Bank Of India 2022 8.72% Kotak Mahindra Bank Ltd. 2022	0.72 0.70
8.13% Power Grid Corpn. Of India Ltd. 2022	0.70
8.5% Repco Home Finance Ltd 2019	0.67
8.49% L&T Infra Debt Fund Limited 2025	0.67
9.7% L&T Infra Debt Fund Limited 2024	
0.7 /0 Edit illing Bobt i ding Ellinica 2021	0.53
Equity	34.17
Equity Infosys Ltd.	34.17 1.46
Equity	34.17
Equity Infosys Ltd. ICICI Bank Ltd. Indusind Bank Ltd. Reliance Industries Ltd.	34.17 1.46 1.44 1.36 1.35
Equity Infosys Ltd. ICICI Bank Ltd. Indusind Bank Ltd. Reliance Industries Ltd. Hindustan Petroleum Corpn. Ltd.	34.17 1.46 1.44 1.36 1.35 1.26
Equity Infosys Ltd. ICICI Bank Ltd. Indusind Bank Ltd. Reliance Industries Ltd. Hindustan Petroleum Corpn. Ltd. Kotak Mahindra Bank Ltd.	34.17 1.46 1.44 1.36 1.35 1.26 1.20
Equity Infosys Ltd. ICICI Bank Ltd. Indusind Bank Ltd. Reliance Industries Ltd. Hindustan Petroleum Corpn. Ltd.	34.17 1.46 1.44 1.36 1.35 1.26
Equity Infosys Ltd. ICICI Bank Ltd. Indusind Bank Ltd. Reliance Industries Ltd. Hindustan Petroleum Corpn. Ltd. Kotak Mahindra Bank Ltd. HDFC Bank Ltd. Maruti Suzuki India Ltd. Larsen & Toubro Ltd.	34.17 1.46 1.44 1.36 1.35 1.26 1.20 1.20 1.20 1.03
Equity Infosys Ltd. ICICI Bank Ltd. Indusind Bank Ltd. Reliance Industries Ltd. Hindustan Petroleum Corpn. Ltd. Kotak Mahindra Bank Ltd. HDFC Bank Ltd. Maruti Suzuki India Ltd. Larsen & Toubro Ltd. Housing Development Finance Corpn. Ltd.	34.17 1.46 1.44 1.36 1.35 1.26 1.20 1.20 1.20 1.03 0.91
Equity Infosys Ltd. ICICI Bank Ltd. Indusind Bank Ltd. Reliance Industries Ltd. Hindustan Petroleum Corpn. Ltd. Kotak Mahindra Bank Ltd. HDFC Bank Ltd. Maruti Suzuki India Ltd. Larsen & Toubro Ltd.	34.17 1.46 1.44 1.36 1.35 1.26 1.20 1.20 1.03 0.91 0.89
Equity Infosys Ltd. ICICI Bank Ltd. Indusind Bank Ltd. Reliance Industries Ltd. Hindustan Petroleum Corpn. Ltd. Kotak Mahindra Bank Ltd. HDFC Bank Ltd. Maruti Suzuki India Ltd. Larsen & Toubro Ltd. Housing Development Finance Corpn. Ltd. Bharat Forge Ltd.	34.17 1.46 1.44 1.36 1.35 1.26 1.20 1.20 1.20 1.03 0.91
Infosys Ltd. ICICI Bank Ltd. Indusind Bank Ltd. Reliance Industries Ltd. Hindustan Petroleum Corpn. Ltd. Kotak Mahindra Bank Ltd. HDFC Bank Ltd. Maruti Suzuki India Ltd. Larsen & Toubro Ltd. Housing Development Finance Corpn. Ltd. Bharat Forge Ltd. Sun Pharmaceutical Inds. Ltd. Tata Motors Ltd. Cipla Ltd.	34.17 1.46 1.44 1.36 1.35 1.26 1.20 1.20 1.20 1.03 0.91 0.89 0.88 0.85 0.82
Infosys Ltd. ICICI Bank Ltd. Indusind Bank Ltd. Reliance Industries Ltd. Hindustan Petroleum Corpn. Ltd. Kotak Mahindra Bank Ltd. HDFC Bank Ltd. Maruti Suzuki India Ltd. Larsen & Toubro Ltd. Housing Development Finance Corpn. Ltd. Bharat Forge Ltd. Sun Pharmaceutical Inds. Ltd. Tata Motors Ltd. Cipla Ltd. ITC Ltd.	34.17 1.46 1.44 1.36 1.35 1.26 1.20 1.20 1.20 1.03 0.91 0.89 0.88 0.85 0.82 0.79
Infosys Ltd. ICICI Bank Ltd. Indusind Bank Ltd. Reliance Industries Ltd. Hindustan Petroleum Corpn. Ltd. Kotak Mahindra Bank Ltd. HDFC Bank Ltd. Maruti Suzuki India Ltd. Larsen & Toubro Ltd. Housing Development Finance Corpn. Ltd. Bharat Forge Ltd. Sun Pharmaceutical Inds. Ltd. Tata Motors Ltd. Cipla Ltd.	34.17 1.46 1.44 1.36 1.35 1.26 1.20 1.20 1.20 1.03 0.91 0.89 0.88 0.85 0.82
Infosys Ltd. ICICI Bank Ltd. Indusind Bank Ltd. Reliance Industries Ltd. Hindustan Petroleum Corpn. Ltd. Kotak Mahindra Bank Ltd. HDFC Bank Ltd. Maruti Suzuki India Ltd. Larsen & Toubro Ltd. Housing Development Finance Corpn. Ltd. Bharat Forge Ltd. Sun Pharmaceutical Inds. Ltd. Tata Motors Ltd. Cipla Ltd. ITC Ltd. GAIL (India) Ltd. Tata Chemicals Ltd. L&T Finance Holdings Ltd	34.17 1.46 1.44 1.36 1.35 1.26 1.20 1.20 1.03 0.91 0.89 0.88 0.85 0.82 0.79 0.78
Infosys Ltd. ICICI Bank Ltd. Indusind Bank Ltd. Reliance Industries Ltd. Hindustan Petroleum Corpn. Ltd. Kotak Mahindra Bank Ltd. HDFC Bank Ltd. Maruti Suzuki India Ltd. Larsen & Toubro Ltd. Housing Development Finance Corpn. Ltd. Bharat Forge Ltd. Sun Pharmaceutical Inds. Ltd. Tata Motors Ltd. ITC Ltd. GAIL (India) Ltd. Tata Chemicals Ltd. L&T Finance Holdings Ltd Cholamandalam Investment And Finance Co. Ltd.	34.17 1.46 1.44 1.36 1.35 1.26 1.20 1.20 1.20 1.03 0.91 0.89 0.88 0.85 0.82 0.79 0.78 0.78 0.74 0.69
Infosys Ltd. ICICI Bank Ltd. Indusind Bank Ltd. Reliance Industries Ltd. Hindustan Petroleum Corpn. Ltd. Kotak Mahindra Bank Ltd. HDFC Bank Ltd. Maruti Suzuki India Ltd. Larsen & Toubro Ltd. Housing Development Finance Corpn. Ltd. Bharat Forge Ltd. Sun Pharmaceutical Inds. Ltd. Tata Motors Ltd. Cipla Ltd. ITC Ltd. GAIL (India) Ltd. Tata Chemicals Ltd. L&T Finance Holdings Ltd Cholamandalam Investment And Finance Co. Ltd. Axis Bank Ltd.	34.17 1.46 1.44 1.36 1.35 1.26 1.20 1.20 1.03 0.91 0.89 0.88 0.85 0.82 0.79 0.78 0.78 0.78 0.74 0.69 0.67
Infosys Ltd. ICICI Bank Ltd. Indusind Bank Ltd. Reliance Industries Ltd. Hindustan Petroleum Corpn. Ltd. Kotak Mahindra Bank Ltd. HDFC Bank Ltd. Maruti Suzuki India Ltd. Larsen & Toubro Ltd. Housing Development Finance Corpn. Ltd. Bharat Forge Ltd. Sun Pharmaceutical Inds. Ltd. Tata Motors Ltd. ITC Ltd. GAIL (India) Ltd. Tata Chemicals Ltd. L&T Finance Holdings Ltd Cholamandalam Investment And Finance Co. Ltd.	34.17 1.46 1.44 1.36 1.35 1.26 1.20 1.20 1.20 1.03 0.91 0.89 0.88 0.85 0.82 0.79 0.78 0.78 0.74 0.69
Infosys Ltd. ICICI Bank Ltd. Indusind Bank Ltd. Reliance Industries Ltd. Hindustan Petroleum Corpn. Ltd. Kotak Mahindra Bank Ltd. HDFC Bank Ltd. Maruti Suzuki India Ltd. Larsen & Toubro Ltd. Housing Development Finance Corpn. Ltd. Bharat Forge Ltd. Sun Pharmaceutical Inds. Ltd. Tata Motors Ltd. Cipla Ltd. ITC Ltd. GAIL (India) Ltd. Tata Chemicals Ltd. L&T Finance Holdings Ltd Cholamandalam Investment And Finance Co. Ltd. Axis Bank Ltd. Federal Bank Ltd. Zee Entertainment Enterprises Ltd. Ujjivan Financial Services Ltd	34.17 1.46 1.44 1.36 1.35 1.26 1.20 1.20 1.20 1.03 0.91 0.89 0.88 0.85 0.82 0.79 0.78 0.78 0.74 0.69 0.67 0.63 0.61 0.58
Infosys Ltd. ICICI Bank Ltd. Indusind Bank Ltd. Reliance Industries Ltd. Hindustan Petroleum Corpn. Ltd. Kotak Mahindra Bank Ltd. HDFC Bank Ltd. Maruti Suzuki India Ltd. Larsen & Toubro Ltd. Housing Development Finance Corpn. Ltd. Bharat Forge Ltd. Sun Pharmaceutical Inds. Ltd. Tata Motors Ltd. Cipla Ltd. ITC Ltd. GAIL (India) Ltd. Tata Chemicals Ltd. L&T Finance Holdings Ltd Cholamandalam Investment And Finance Co. Ltd. Axis Bank Ltd. Federal Bank Ltd. Zee Entertainment Enterprises Ltd. Ujjivan Financial Services Ltd Bajaj Auto Ltd.	34.17 1.46 1.44 1.36 1.35 1.26 1.20 1.20 1.20 1.03 0.91 0.89 0.88 0.85 0.82 0.79 0.78 0.74 0.69 0.67 0.63 0.61 0.58 0.56
Infosys Ltd. ICICI Bank Ltd. Indusind Bank Ltd. Reliance Industries Ltd. Hindustan Petroleum Corpn. Ltd. Kotak Mahindra Bank Ltd. HDFC Bank Ltd. Maruti Suzuki India Ltd. Larsen & Toubro Ltd. Housing Development Finance Corpn. Ltd. Bharat Forge Ltd. Sun Pharmaceutical Inds. Ltd. Tata Motors Ltd. Cipla Ltd. ITC Ltd. GAIL (India) Ltd. Tata Chemicals Ltd. L&T Finance Holdings Ltd Cholamandalam Investment And Finance Co. Ltd. Axis Bank Ltd. Federal Bank Ltd. Zee Entertainment Enterprises Ltd. Ujjivan Financial Services Ltd	34.17 1.46 1.44 1.36 1.35 1.26 1.20 1.20 1.20 1.03 0.91 0.89 0.88 0.85 0.82 0.79 0.78 0.78 0.74 0.69 0.67 0.63 0.61 0.58
Infosys Ltd. ICICI Bank Ltd. Indusind Bank Ltd. Reliance Industries Ltd. Hindustan Petroleum Corpn. Ltd. Kotak Mahindra Bank Ltd. HDFC Bank Ltd. Maruti Suzuki India Ltd. Larsen & Toubro Ltd. Housing Development Finance Corpn. Ltd. Bharat Forge Ltd. Sun Pharmaceutical Inds. Ltd. Tata Motors Ltd. Cipla Ltd. ITC Ltd. GAIL (India) Ltd. Tata Chemicals Ltd. L&T Finance Holdings Ltd Cholamandalam Investment And Finance Co. Ltd. Axis Bank Ltd. Federal Bank Ltd. Zee Entertainment Enterprises Ltd. Ujjivan Financial Services Ltd Bajaj Auto Ltd. NBCC India Limited Glenmark Pharmaceuticals Ltd. Cairn India Ltd.	34.17 1.46 1.44 1.36 1.35 1.26 1.20 1.20 1.20 1.03 0.91 0.89 0.88 0.85 0.82 0.79 0.78 0.78 0.78 0.78 0.74 0.69 0.67 0.63 0.61 0.58 0.56 0.56 0.54 0.54
Infosys Ltd. ICICI Bank Ltd. Indusind Bank Ltd. Reliance Industries Ltd. Hindustan Petroleum Corpn. Ltd. Kotak Mahindra Bank Ltd. HDFC Bank Ltd. Maruti Suzuki India Ltd. Larsen & Toubro Ltd. Housing Development Finance Corpn. Ltd. Bharat Forge Ltd. Sun Pharmaceutical Inds. Ltd. Tata Motors Ltd. Cipla Ltd. ITC Ltd. GAIL (India) Ltd. Tata Chemicals Ltd. L&T Finance Holdings Ltd Cholamandalam Investment And Finance Co. Ltd. Axis Bank Ltd. Federal Bank Ltd. Zee Entertainment Enterprises Ltd. Ujjivan Financial Services Ltd Bajaj Auto Ltd. NBCC India Limited Glenmark Pharmaceuticals Ltd. Cairn India Ltd. Finolex Cables	34.17 1.46 1.44 1.36 1.35 1.26 1.20 1.20 1.20 1.03 0.91 0.89 0.88 0.85 0.82 0.79 0.78 0.78 0.74 0.69 0.67 0.63 0.61 0.58 0.56 0.56 0.56 0.54 0.54
Infosys Ltd. ICICI Bank Ltd. Indusind Bank Ltd. Reliance Industries Ltd. Hindustan Petroleum Corpn. Ltd. Kotak Mahindra Bank Ltd. HDFC Bank Ltd. HDFC Bank Ltd. Maruti Suzuki India Ltd. Larsen & Toubro Ltd. Housing Development Finance Corpn. Ltd. Bharat Forge Ltd. Sun Pharmaceutical Inds. Ltd. Tata Motors Ltd. Cipla Ltd. ITC Ltd. GAIL (India) Ltd. Tata Chemicals Ltd. L&T Finance Holdings Ltd Cholamandalam Investment And Finance Co. Ltd. Axis Bank Ltd. Federal Bank Ltd. Zee Entertainment Enterprises Ltd. Ujjivan Financial Services Ltd Bajaj Auto Ltd. NBCC India Limited Glenmark Pharmaceuticals Ltd. Caim India Ltd. Finolex Cables State Bank Of India	34.17 1.46 1.44 1.36 1.35 1.26 1.20 1.20 1.20 1.03 0.91 0.89 0.88 0.85 0.82 0.79 0.78 0.78 0.74 0.69 0.67 0.63 0.61 0.58 0.56 0.56 0.54 0.54 0.53 0.53
Infosys Ltd. ICICI Bank Ltd. Indusind Bank Ltd. Reliance Industries Ltd. Hindustan Petroleum Corpn. Ltd. Kotak Mahindra Bank Ltd. HDFC Bank Ltd. Maruti Suzuki India Ltd. Larsen & Toubro Ltd. Housing Development Finance Corpn. Ltd. Bharat Forge Ltd. Sun Pharmaceutical Inds. Ltd. Tata Motors Ltd. Cipla Ltd. ITC Ltd. GAIL (India) Ltd. Tata Chemicals Ltd. L&T Finance Holdings Ltd Cholamandalam Investment And Finance Co. Ltd. Axis Bank Ltd. Federal Bank Ltd. Zee Entertainment Enterprises Ltd. Ujjivan Financial Services Ltd Bajaj Auto Ltd. NBCC India Limited Glenmark Pharmaceuticals Ltd. Cairn India Ltd. Finolex Cables	34.17 1.46 1.44 1.36 1.35 1.26 1.20 1.20 1.20 1.03 0.91 0.89 0.88 0.85 0.82 0.79 0.78 0.78 0.74 0.69 0.67 0.63 0.61 0.58 0.56 0.56 0.56 0.54 0.54
Infosys Ltd. ICICI Bank Ltd. Indusind Bank Ltd. Reliance Industries Ltd. Hindustan Petroleum Corpn. Ltd. Kotak Mahindra Bank Ltd. HDFC Bank Ltd. Maruti Suzuki India Ltd. Larsen & Toubro Ltd. Housing Development Finance Corpn. Ltd. Bharat Forge Ltd. Sun Pharmaceutical Inds. Ltd. Tata Motors Ltd. Cipla Ltd. ITC Ltd. GAIL (India) Ltd. Tata Chemicals Ltd. L&T Finance Holdings Ltd Cholamandalam Investment And Finance Co. Ltd. Axis Bank Ltd. Federal Bank Ltd. Zee Entertainment Enterprises Ltd. Ujjivan Financial Services Ltd Bajaj Auto Ltd. NBCC India Limited Glenmark Pharmaceuticals Ltd. Cairn India Ltd. Finolex Cables State Bank Of India Gujarat Mineral Develpmenmt Corportaion S.P. Apparels Limited Bosch Ltd.	34.17 1.46 1.44 1.36 1.35 1.26 1.20 1.20 1.20 1.03 0.91 0.89 0.88 0.85 0.82 0.79 0.78 0.74 0.69 0.67 0.63 0.61 0.58 0.56 0.56 0.56 0.54 0.53 0.53 0.49 0.48
Infosys Ltd. ICICI Bank Ltd. Indusind Bank Ltd. Reliance Industries Ltd. Hindustan Petroleum Corpn. Ltd. Kotak Mahindra Bank Ltd. HDFC Bank Ltd. Maruti Suzuki India Ltd. Larsen & Toubro Ltd. Housing Development Finance Corpn. Ltd. Bharat Forge Ltd. Sun Pharmaceutical Inds. Ltd. Tata Motors Ltd. Cipla Ltd. ITC Ltd. GAIL (India) Ltd. Tata Chemicals Ltd. L&T Finance Holdings Ltd Cholamandalam Investment And Finance Co. Ltd. Axis Bank Ltd. Federal Bank Ltd. Zee Entertainment Enterprises Ltd. Ujjivan Financial Services Ltd Bajaj Auto Ltd. NBCC India Limited Glenmark Pharmaceuticals Ltd. Cairn India Ltd. Finolex Cables State Bank Of India Gujarat Mineral Develpmenmt Corportaion S.P. Apparels Limited Bosch Ltd. Petronet LNG Ltd.	34.17 1.46 1.44 1.36 1.35 1.26 1.20 1.20 1.20 1.03 0.91 0.89 0.88 0.85 0.82 0.79 0.78 0.74 0.69 0.67 0.63 0.61 0.58 0.56 0.56 0.54 0.54 0.53 0.49 0.48 0.48
Infosys Ltd. ICICI Bank Ltd. Indusind Bank Ltd. Reliance Industries Ltd. Hindustan Petroleum Corpn. Ltd. Kotak Mahindra Bank Ltd. HDFC Bank Ltd. Maruti Suzuki India Ltd. Larsen & Toubro Ltd. Housing Development Finance Corpn. Ltd. Bharat Forge Ltd. Sun Pharmaceutical Inds. Ltd. Tata Motors Ltd. Cipla Ltd. ITC Ltd. GAIL (India) Ltd. Tata Chemicals Ltd. L&T Finance Holdings Ltd Cholamandalam Investment And Finance Co. Ltd. Axis Bank Ltd. Federal Bank Ltd. Zee Entertainment Enterprises Ltd. Ujjivan Financial Services Ltd Bajaj Auto Ltd. NBCC India Limited Glenmark Pharmaceuticals Ltd. Cairn India Ltd. Finolex Cables State Bank Of India Gujarat Mineral Develpmenmt Corportaion S.P. Apparels Limited Bosch Ltd.	34.17 1.46 1.44 1.36 1.35 1.26 1.20 1.20 1.20 1.03 0.91 0.89 0.88 0.85 0.82 0.79 0.78 0.74 0.69 0.67 0.63 0.61 0.58 0.56 0.56 0.56 0.54 0.53 0.53 0.49 0.48
Infosys Ltd. ICICI Bank Ltd. Indusind Bank Ltd. Reliance Industries Ltd. Hindustan Petroleum Corpn. Ltd. Kotak Mahindra Bank Ltd. HDFC Bank Ltd. Maruti Suzuki India Ltd. Larsen & Toubro Ltd. Housing Development Finance Corpn. Ltd. Bharat Forge Ltd. Sun Pharmaceutical Inds. Ltd. Tata Motors Ltd. Cipla Ltd. ITC Ltd. GAIL (India) Ltd. Tata Chemicals Ltd. L&T Finance Holdings Ltd Cholamandalam Investment And Finance Co. Ltd. Axis Bank Ltd. Zee Entertainment Enterprises Ltd. Ujjivan Financial Services Ltd Bajaj Auto Ltd. NBCC India Limited Glenmark Pharmaceuticals Ltd. Cairn India Ltd. Finolex Cables State Bank Of India Gujarat Mineral Develpmenmt Corportaion S.P. Apparels Limited Bosch Ltd. Petronet LNG Ltd. Sun TV Network Ltd.	34.17 1.46 1.44 1.36 1.35 1.26 1.20 1.20 1.20 1.03 0.91 0.89 0.88 0.85 0.82 0.79 0.78 0.78 0.74 0.69 0.67 0.63 0.61 0.58 0.56 0.56 0.56 0.54 0.54 0.53 0.49 0.48 0.48 0.47 0.44

Asian Paints Ltd.

Bajaj Finance Ltd.

MRF Ltd.

Divis Laboratories Ltd.

Chennai Petroleum Corporation Limited

0.40

0.39

0.37

0.35

0.35

Mahindra And Mahindra Financial Services Ltd.	0.30
Aurobindo Pharma Ltd.	0.30
Bharat Financial Inclusion Ltd	0.27
Indian Oil Corpn. Ltd.	0.27
Motherson Sumi Systems Ltd.	0.27
Oriental Bank Of Commerce	0.24
Shoppers Stop Ltd.	0.23
Sonata Software Ltd	0.23
Tech Mahindra Ltd.	0.22
Grasim Industries Ltd.	0.22
RBL Bank Limited	0.20
Hero Motocorp Limited	0.17
PTC India Financial Services	0.14
Mahanagar Gas Ltd	0.12
Amara Raja Batteries Limited	0.10
6% Zee Telefilms 2022	0.04
Ramkrishna Forgings Limited	0.01
MMI, Deposits, CBLO & Others	3.36
Birla Sun Life Mutual Fund	0.12
Cash & Cash Equivalent	3.24
	0.21