Individual Fund Factsheet February 2020

Life Insurance

Aditya Birla Sun Life Insurance Company Limited



Aditya Birla Sun Life Insurance Company Limited | adityabirlasunlifeinsurance.com

LIFE INSURANCE

Aditya Birla Sun Life Insurance Company Limited



PROTECTING INVESTING FINANCING ADVISING

Index	Page No.
Market Outlook	1
Fund Management Details	3
Investment Performance	4
Liquid Plus	6
Assure Fund	7
Income Advantage Fund	8
Income Advantage Guaranteed Fund	9
Protector Fund	10
Builder Fund	11
Balancer Fund	12
Enhancer Fund	13
Creator Fund	14
Magnifier Fund	15
Maximiser Fund	16
Maximiser Guaranteed Fund	17
Super 20 Fund	18
Multiplier Fund	19
Pure Equity Fund	20
Value & Momentum Fund	21
Capped Nifty Index Fund	22
Asset Allocation Fund	23
MNC Fund	24
Platinum Premier Fund	25
Platinum Advantage Fund	26
Foresight Single Pay Fund	27
Foresight 5 Pay Fund	28
Titanium I Fund	29
Titanium II Fund	30
Titanium III Fund	31
Pension Nourish Fund	32
Pension Growth Fund	33
Pension Enrich Fund	34
Annexure	35

Economy Review

The key events in the month were -

Domestic Factors

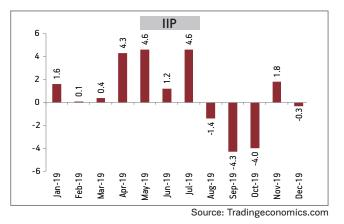
- a) **GDP** GDP growth moderated to 4.7% in Q3FY20 as against an upward revision of 5.1% in Q2FY20. The NSO expects FY20 GDP growth at 5%.
- b) **Manufacturing PMI** Manufacturing PMI for India declined to 54.5 in February'20 from 55.3 in January'20, as business sentiment took a hit due to concerns over the impact of COVID-19.
- c) **GST Collection** GST collection increased 8.3% YoY to Rs1,054 bn in February'20, slightly lesser than Rs1,108 bn a month ago.
- d) **Trade Deficit** Trade deficit widens to a seven month high in January'20 to \$15 billion, as exports fell by 1.7% while imports fell by 0.8%.

Global Factors

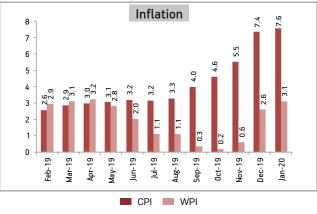
- a) COVID-19 -There has been a rapid outbreak of COVID-19 outside China across 65 countries leading to concerns of a potential pandemic. This led to a sharp sell off in equity markets worldwide and fall in bond yields. We have currently seen over 90,000 cases with fatality rate is around 3%.
- b) US 10 year -US 10 year yield fell an all-time low of 1.04% due to COVID-19 outbreak.
- d) China Manufacturing PMI China's manufacturing PMI plunged to an all-time low of 35.7 in February'20, amidst factory shutdowns owing to Lunar New Year holiday and COVID-19.
- e) Eurozone's Industrial Production Industrial production in Euro Area fell to a 4-year low in December'19 to -2.1%.

Domestic Macro Economic Data.

On the economy front, IIP growth fell to -0.3% in December'19 Vs 1.8% in November'19. This was due to degrowth in manufacturing and electricity but mining sector reported growth.



Inflation- CPI rose to 7.6% in January'20 from 7.4% in December'19, due higher core inflation. WPI rose to 3.1% in January'20 Vs 2.6% in December'19.



Source: Tradingeconomics.com

Outlook for Equities

Equity markets fell 6.4% in the month of February'20, as growth in number of new cases of COVID-19 outside China led to a WHO warning of a possible global pandemic. This led to a sell off in global equity markets due to its negative impact on global economy and corporate earnings. To prevent the further spread of the virus, many countries might go in for extended shutdowns of factories and other business activities. Many countries have come out with travel advisories also resulting in further slower business activity across the globe. This might lead to slowdown in consumption demand and supply disruption impacting many industries interconnected across the world.

FIIs net inflows was \$0.8 bn in Indian equities in February'20. DIIs were net buyers of \$2.4bn in February'20, highest monthly inflow in the last 6 months. Moody's slashed India's GDP growth forecast by 120bps to 5.4% for CY20 and 90bps to 5.8% for CY21.

Post the fall, Nifty is currently trading at around 17x FY21e earnings, slightly lower than its 10-year average. The most vital thing to be watched is the growth of new cases of COVID-19 around the world-outside China. Coordinated easing is expected from Central banks to support growth. We expect 18% growth in earnings for FY21 driven by earnings growth traction in BFSI and FMCG. Equity investors should understand that historically these adverse events act as good opportunities to buy for long term wealth creation.



INDEX	28-Feb-20	31-Jan-20	% Change		
Nifty	11201.75	11962.10	-6.36%		
Sensex	38297.29	40723.49	-5.96%		
BSE 100	11292.68	12082.99	-6.54%		
Dow Jones	25409.36	28256.03	-10.07%		
Nikkei	21142.96	23205.18	-8.89%		
Hang Seng	Hang Seng 26129.93		-0.69%		
Nasdaq	lasdaq 8567.37		-6.38%		

Outlook for Debt

February'20 had the unveiling of much awaited union budget which came without announcement of additional borrowing, although the fiscal deficit target was revised upwards. The budget also guided on special G-sec securities which would be issued without limits to NRI's.

RBI monetary policy did not cut repo rate but made unconventional announcements in the form of long term repo operations (LTRO) to the tune of Rs1 tn. These LTRO would provide banks 1 year and 3 year liquidity at repo rate for lending. This liquidity enhancing measure by RBI was considered equivalent to a rate cut. RBI also guided for lower CPI inflation towards Q3FY21 and considered recent high readings as transitory. CPI for the month of February came at 7.6% due to base effect, higher prices of food, medicine and telecom. India GDP for Q3FY20 came at 4.7% supported by private consumption and government expenditure even as investment rate contracted.

Global factors were bond positive as heightened fear of COVID-19 led to risk aversion. COVID-19 spread to 65 countries and caused sell off in risk assets. US 10-year yield slipped below 2016 lows to 1.04%. Overall bonds trading in negative yield touched above \$14 tn from \$11 tn in January'20. Gold prices also rallied to touch at seven year high of \$1688/oz. Global crude oil prices have slipped more than 25% in the last two months.

Rates movement will be guided in the near term by global factors, inflation numbers and continuation of LTRO's by RBI. Yield on the 10 year G-sec closed at 6.37% down 19 bps in the month. In the near term we expect yields to be in a range of 6.30%-6.50%. Corporate bond spreads over G-sec is at 75 bps and likely to move towards 85 bps.



Key Indices	28-Feb-20	31-Jan-20	% Change		
10 Year G-Sec	6.37%	6.60%	-3.61%		
5 Year G-Sec	6.21%	6.59%	-6.12%		
90 Day T Bill	5.06%	5.12%	-1.19%		
364 Day T-Bill	5.13%	5.27%	-2.73%		
Call Rates	4.90%	4.91%	-0.20%		

Fund Management Details

Debt Funds	SFIN No	Fund Manager
Liquid Plus	ULIF02807/10/11BSLLIQPLUS109	Ms. Richa Sharma
Assure Fund	ULIF01008/07/05BSLIASSURE109	Ms. Richa Sharma
Income Advantage Fund	ULIF01507/08/08BSLIINCADV109	Ms. Richa Sharma
Income Advantage Guaranteed Fund	ULIF03127/08/13BSLIINADGT109	Ms. Richa Sharma

Balanced Funds	SFIN No	Fund Manager			
		Equity	Debt		
Protector Fund	ULIF00313/03/01BSLPROTECT109	Mr. Sandeep Jain	Ms. Richa Sharma		
Builder Fund	ULIF00113/03/01BSLBUILDER109	Mr. Sandeep Jain	Ms. Richa Sharma		
Balancer Fund	ULIF00931/05/05BSLBALANCE109	Mr. Sandeep Jain	Ms. Richa Sharma		
Enhancer Fund	ULIF00213/03/01BSLENHANCE109	Mr. Deven Sangoi	Ms. Richa Sharma		
Creator Fund	Fund ULIF00704/02/04BSLCREATOR109		Ms. Richa Sharma		

Equity Funds	SFIN No	Fund Manager			
		Equity	Debt		
Magnifier Fund	ULIF00826/06/04BSLIIMAGNI109	Mr. Deven Sangoi	Ms. Richa Sharma		
Maximiser Fund	ULIF01101/06/07BSLIINMAXI109	i/07BSLIINMAXI109 Mr. Sameer Mistry			
Maximiser Guaranteed Fund	ULIF03027/08/13BSLIMAXGT109	Mr. Sameer Mistry	-		
Super 20 Fund	ULIF01723/06/09BSLSUPER20109	Mr. Sameer Mistry	-		
Multiplier Fund	ULIF01217/10/07BSLINMULTI109	Mr. Bhaumik Bhatia	-		
Pure Equity Fund	ULIF02707/10/11BSLIPUREEQ109	Mr. Trilok Agarwal	-		
Value & Momentum Fund	ULIF02907/10/11BSLIVALUEM109	Mr. Sandeep Jain	-		
Capped Nifty Index Fund	ULIF03530/10/14BSLICNFIDX109	Mr. Deven Sangoi	-		
MNC Fund	ULIF03722/06/18ABSLIMUMNC109	Mr. Trilok Agarwal	Ms. Richa Sharma		

	Asset allocation Fund	SFIN No	Fund Manager			
		Equity	Debt			
	Asset Allocation Fund	ULIF03430/10/14BSLIASTALC109	Mr. Trilok Agarwal	Ms. Richa Sharma		

Pension Funds	SFIN No	Fund Manager				
		Equity	Debt			
Pension Nourish Fund	ULIF00604/03/03BSLNOURISH109	Mr. Sandeep Jain	Ms. Richa Sharma			
Pension Growth Fund	ULIF00504/03/03BSLIGROWTH109	Mr. Deven Sangoi	Ms. Richa Sharma			
Pension Enrich Fund	ULIF00404/03/03BSLIENRICH109	Mr. Trilok Agarwal	Ms. Richa Sharma			

Guaranteed NAV Funds	SFIN No	Fund Manager			
		Equity	Debt		
Platinum Premier Fund	ULIF02203/02/10BSLPLATPR1109	Mr. Deven Sangoi	Ms. Richa Sharma		
Platinum Advantage Fund	ULIF02408/09/10BSLPLATADV109	Mr. Deven Sangoi	Ms. Richa Sharma		
Foresight Single Pay Fund	ULIF02610/02/11BSLFSITSP1109	Mr. Deven Sangoi	Ms. Richa Sharma		
Foresight 5 Pay Fund	ULIF02510/02/11BSLFSIT5P1109	Mr. Deven Sangoi	Ms. Richa Sharma		
Titanium I Fund	ULIF01911/12/09BSLITITAN1109	Mr. Deven Sangoi	Ms. Richa Sharma		
Titanium II Fund	ULIF02011/12/09BSLITITAN2109	Mr. Deven Sangoi	Ms. Richa Sharma		
Titanium III Fund	ULIF02111/12/09BSLITITAN3109	Mr. Deven Sangoi	Ms. Richa Sharma		

Fund Manager	No. of Funds Managed							
	Debt Fund	Balanced Fund	Equity Fund	Asset allocation fund	Guaranteed NAV Fund	Pension Fund		
Mr. Deven Sangoi	-	1	2	-	7	1		
Mr. Sameer Mistry	-	-	3	-	-	-		
Mr. Trilok Agarwal	-	1	2	1	-	1		
Mr. Sandeep Jain	-	3	1	-	-	1		
Mr. Bhaumik Bhatia	-	-	1	-	-	-		
Ms. Richa Sharma	4	5	2	1	1 7			

Performance at a glance as on 28th February 2020

Individual Funds

Figures in percentage (%)

Returns	Period	Liquid Plus	ВМ	Assure	ВМ	Income Advantage	ВМ	Income Advantage Guarantee	ВМ	Protector	ВМ
	1 month	0.42	0.33	0.88	1.11	1.79	1.76	1.80	1.73	0.88	1.06
Absolute	3 months	1.30	1.09	1.64	2.11	2.50	2.45	2.49	2.36	1.69	1.60
	6 months	2.93	2.29	3.90	4.15	4.36	4.07	4.35	3.89	3.91	3.96
	1 Year	6.55	5.37	9.54	9.36	13.57	11.04	12.74	10.65	11.25	10.73
	2 Years	6.78	5.93	8.56	7.82	10.88	8.52	10.02	8.13	9.08	8.06
04.00	3 Years	6.61	5.78	7.70	6.70	8.46	6.84	7.97	6.47	7.78	6.92
CAGR	4 Years	6.79	5.89	7.91	7.10	9.28	7.51	8.62	7.14	9.15	8.11
	5 Years	6.95	6.07	7.85	7.07	8.30	7.21	7.94	6.84	7.82	7.08
	Since Inception	7.38	6.77	8.80	7.06	9.93	7.54	8.94	7.72	8.52	7.49

Returns	Period	Builder	ВМ	Balancer	ВМ	Enhancer	ВМ	Creator	ВМ	Magnifier	ВМ
	1 month	0.15	0.17	0.13	-0.29	-0.72	-0.73	-2.04	-2.48	-5.22	-5.62
Absolute	3 months	0.82	0.58	0.66	0.00	-0.45	-0.51	-1.27	-2.52	-5.34	-6.12
	6 months	3.82	3.61	3.36	3.29	2.95	3.11	3.87	2.38	1.55	0.87
	1 Year	11.12	9.68	10.66	8.84	9.17	8.31	9.41	6.17	4.77	1.87
	2 Years	8.66	7.28	8.51	6.58	6.24	6.17	6.62	4.53	1.43	1.27
	3 Years	8.02	6.86	8.37	6.53	6.87	6.48	7.99	6.28	6.95	5.57
CAGR	4 Years	10.05	8.49	10.24	8.37	9.28	8.55	11.63	9.23	12.26	10.01
	5 Years	8.23	6.78	7.96	6.33	6.92	6.17	7.33	5.49	5.93	3.80
	Since Inception	10.07	8.22	9.82	7.81	10.65	8.93	11.56	8.85	11.92	11.03

Returns	Period	Maximiser	ВМ	Maximiser Guarantee		ВМ	Multiplier	ВМ	Pure Equity	Value Momentum	BM	Capped Nifty Index	Accat	MNC
	1 month	-6.16	-5.96	-5.92	-5.57	-5.44	-6.07	-6.21	-5.88	-7.22	-5.96	-6.74	0.50	-2.21
Absolute	3 months	-6.28	-6.53	-5.94	-5.67	-5.74	-4.00	-2.50	-3.88	-6.98	-6.53	-7.58	1.01	-1.21
	6 months	1.88	0.78	1.62	2.37	1.86	3.78	6.02	3.90	-0.09	0.78	-0.31	3.41	7.56
	1 Year	4.38	1.66	4.32	7.27	5.21	0.96	-0.40	2.91	-5.83	1.65	0.41	11.46	4.70
	2 Years	1.34	0.99	1.12	5.43	4.45	-6.34	-7.49	-1.06	-13.16	0.99	1.30	8.71	-
CACD	3 Years	7.25	5.55	6.52	9.31	8.14	4.42	-0.15	5.57	-5.05	5.55	6.21	9.52	-
CAGR	4 Years	13.38	10.25	11.41	14.19	11.30	13.53	8.00	11.65	7.18	10.24	11.02	13.78	-
	5 Years	5.30	3.51	4.99	6.03	4.21	8.67	3.84	6.87	1.98	3.51	-	-	-
	Since Inception	8.76	6.66	9.72	10.76	8.12	10.20	5.54	13.75	8.26	8.06	7.06	10.89	5.03

				Benchmark Composition	ו		05101
Fund Name	Weightage	Index	Weightage	Index	Weightage	Index	SFIN
Liquid Plus	-	-	-	-	100%	Crisil Liquid Fund Index	ULIF02807/10/11BSLLIQPLUS109
Assure	-	-	100%	Crisil Short Term Bond Fund Index	-	-	ULIF01008/07/05BSLIASSURE109
Income Advantage	-	-	80%	Crisil Composite Bond Fund Index	20%	Crisil Liquid Fund Index	ULIF01507/08/08BSLIINCADV109
Income Advantage Guaranteed	-	-	80%	Crisil Composite Bond Fund Index	20%	Crisil Liquid Fund Index	ULIF03127/08/13BSLIINADGT109
Protector	10%	BSE 100	80%	Crisil Composite Bond Fund Index	10%	Crisil Liquid Fund Index	ULIF00313/03/01BSLPROTECT109
Builder	20%	BSE 100	70%	Crisil Composite Bond Fund Index	10%	Crisil Liquid Fund Index	ULIF00113/03/01BSLBUILDER109
Balancer	25%	BSE 100	65%	Crisil Composite Bond Fund Index	10%	Crisil Liquid Fund Index	ULIF00931/05/05BSLBALANCE109
Enhancer	30%	BSE 100	60%	Crisil Composite Bond Fund Index	10%	Crisil Liquid Fund Index	ULIF00213/03/01BSLENHANCE109
Creator	50%	BSE 100	40%	Crisil Composite Bond Fund Index	10%	Crisil Liquid Fund Index	ULIF00704/02/04BSLCREATOR109
Magnifier	85%	BSE 100	-	-	15%	Crisil Liquid Fund Index	ULIF00826/06/04BSLIIMAGNI109
Maximiser	90%	BSE 100	-	-	10%	Crisil Liquid Fund Index	ULIF01101/06/07BSLIINMAXI109
Maximiser Guaranteed	-	-	-	-	-	-	ULIF03027/08/13BSLIMAXGT109
Super 20	90%	BSE Sensex	-	-	10%	Crisil Liquid Fund Index	ULIF01723/06/09BSLSUPER20109
Multiplier	90%	Nifty Midcap 100	-	-	10%	Crisil Liquid Fund Index	ULIF01217/10/07BSLINMULTI109
Pure Equity	-	-	-	-	-	-	ULIF02707/10/11BSLIPUREEQ109
Value & Momentum	90%	BSE 100	-	-	10%	Crisil Liquid Fund Index	ULIF02907/10/11BSLIVALUEM109
Asset Allocation	-	-	-	-	-	-	ULIF03430/10/14BSLIASTALC109
MNC	-	-	-	-	-	-	ULIF03722/06/18ABSLIMUMNC109
Capped Nifty Index	-	-	-	-	-	-	ULIF03530/10/14BSLICNFIDX109
Via al aiman							

Disclaimer:

This document is issued by ABSLI. While all reasonable care has been taken in preparing this document, no responsibility or liability is accepted for errors of fact or for any opinion expressed herein. This document is for information purposes only. It does not constitute any offer, recommendation or solicitation to any person to enter into any transaction or adopt any investment strategy, nor does it constitute any prediction of likely future movements in NAVs. Past performance is not necessarily indicative of future performance. We have reviewed the report, and in so far as it includes current or historical information, it is believed to be reliable though its accuracy or completeness cannot be guaranteed. Neither Aditya Birla Sun Life Insurance Company Limited, nor any person connected with it, accepts any liability arising from the use of this document. You are advised to make your own independent judgment with respect to any matter contained herein. The investment risk in investment portfolio is bome by the policyholder. The name of the funds do not in any way indicate their quality, future prospects or returns. The premium paid in unit linked life insurance policies are subject to investment risk associated with capital markets and the unit price of the units may go up or down based on the performance of investment indicates influencing the capital market and the policyholder is responsible for his/her decisions Insurance is the subject matter of solicitation. **BEWARE OF SPURIOUS PHONE CALLS AND FICTITIOUS/FRAUDULENT OFFERS**: IRDA clarifies to public that IRDA or its officials do not involve inactivities like sale of any kind of insurance or financial products nor invest premiums. IRDA does not announce any bonus. Public receiving such phone calls are requested to lodge a police complaint along with details of phone call, number.

Performance at a glance as on 28th February 2020

Guaranteed NAV Funds

Figures in percentage (%)

Returns	Period	Platinum Premier	Platinum Advantage	Foresight - Single Pay	Foresight - 5 Pay	Titanium I
	1 month	0.29	-0.22	0.63	-0.36	0.25
Absolute	3 months	1.03	0.24	1.13	-0.04	0.81
	6 months	2.29	2.06	3.75	2.85	1.84
	1 Year	5.38	6.25	8.96	7.65	6.04
	2 Years	4.29	5.11	6.67	5.76	4.61
0405	3 Years	5.89	6.51	7.83	6.78	6.60
CAGR	4 Years	8.20	8.86	10.23	8.93	8.87
	5 Years	4.26	4.51	5.32	5.35	5.18
	Since Inception	7.73	7.04	8.49	7.21	8.03

Returns	Period	Titanium II	Titanium III
	1 month	0.29	0.28
Absolute	3 months	0.84	1.02
	6 months	1.97	2.98
	1 Year	7.22	8.37
	2 Years	4.75	5.33
CAGR	3 Years	6.74	7.52
CAGR	4 Years	9.06	10.05
	5 Years	5.02	5.65
	Since Inception	7.97	7.23

Pension Funds

Figures in percentage (%)

Returns	Period	Pension - Nourish	вм	Pension - Growth	вм	Pension - Enrich	вм
	1 month	1.15	1.06	0.36	0.17	-0.68	-1.16
Absolute	3 months	1.61	1.60	0.92	0.58	0.02	-1.01
	6 months	4.20	3.96	3.63	3.61	3.90	2.93
	1 Year	11.89	10.73	11.17	9.68	10.22	7.78
	2 Years	9.45	8.06	8.88	7.28	7.28	5.77
04.05	3 Years	8.12	6.92	8.63	6.86	7.88	6.44
CAGR	4 Years	9.35	8.11	10.60	8.49	10.91	8.73
	5 Years	8.01	7.08	8.48	6.78	8.05	6.01
	Since Inception	8.43	7.45	10.05	8.35	11.12	9.43

Fund Name				Benchmark Composition			05111
Fund Name	Weightage	Index	Weightage	Index	Weightage	Index	SFIN
Platinum Plus III	-	-	-	-	-	-	ULIF01628/04/09BSLIIPLAT3109
Platinum Plus IV	-	-	-	-	-	-	ULIF01816/09/09BSLIIPLAT4109
Platinum Premier	-	-	-	-	-	-	ULIF02203/02/10BSLPLATPR1109
Platinum Advantage	-	-	-	-	-	-	ULIF02408/09/10BSLPLATADV109
Foresight - Single Pay	-	-	-	-	-	-	ULIF02610/02/11BSLFSITSP1109
Foresight - 5 Pay	-	-	-	-	-	-	ULIF02510/02/11BSLFSIT5P1109
Titanium I	-	-	-	-	-	-	ULIF01911/12/09BSLITITAN1109
Titanium II	-	-	-	-	-	-	ULIF02011/12/09BSLITITAN2109
Titanium III	-	-	-	-	-	-	ULIF02111/12/09BSLITITAN3109
Pension Nourish	10%	BSE 100	80%	Crisil Composite Bond Fund Index	10%	Crisil Liquid Fund Index	ULIF00604/03/03BSLNOURISH109
Pension Growth	20%	BSE 100	70%	Crisil Composite Bond Fund Index	10%	Crisil Liquid Fund Index	ULIF00504/03/03BSLIGROWTH109
Pension Enrich	35%	BSE 100	55%	Crisil Composite Bond Fund Index	10%	Crisil Liquid Fund Index	ULIF00404/03/03BSLIENRICH109

Disclaimer:

This document is issued by ABSLI. While all reasonable care has been taken in preparing this document, no responsibility or liability is accepted for errors of fact or for any opinion expressed herein. This document is for information purposes only. It does not constitute any offer, recommendation or solicitation to any person to enter into any transaction or adopt any investment strategy, nor does it constitute any prediction of tikely future movements in NAVs. Past performance is not necessarily indicative of future performance. We have reviewed the report, and in so far as it includes current or historical information, it is believed to be reliable though its accuracy or completeness cannot be guaranteed. Neither Aditya Birla Sun Life Insurance Company Limited, nor any person connected with it, accepts any liability arising from the use of this document. You are advised to make your own independent judgment with respect to any matter contained herein. The investment risk in investment portfolio is borne by the policyholder. The name of the funds do not in any yave indicate their quality, future prospects or returns. The premium paid in unit linked life insurance policies are subject to investment risk associated with capital markets and the units may go up or down based on the performance of investment fund and factors influencing the capital market and the policyholder is responsible for his/her decisions Insurance is the subject matter of solicitation. **BEWARE OF SPURIOUS PHONE CALLS AND FICTITIOUS/FRAUDULENT OFFERS**: IRDA clarifies to public that IRDA or its officials do not involve inactivities like sale of any kind of insurance or financial are equested to lodge a police complaint along with details of phone call, number.

Liquid Plus SFIN No.ULIF02807/10/11BSLLIQPLUS109

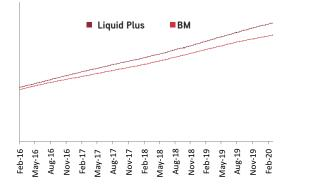
About The Fund

OBJECTIVE: To provide superior risk-adjusted returns with low volatility at a high level of safety and liquidity through investments in high quality short term fixed income instruments – upto one year maturity.

STRATEGY: Fund will invest in high quality short-term fixed income instruments – upto one year maturity. The endeavour will be to optimize returns while providing liquidity and safety with very low risk profile.

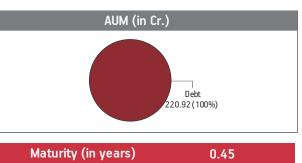
NAV as on 28th February 2020: ₹17.6477

Asset held as on 28th February 2020: ₹220.92 Cr



SECURITIES	Holding
GOVERNMENT SECURITIES	6.65%
364 Days TBill (MD 22/10/2020)	4.38%
8.39% State Developement -Rajasthan Uday 2020 (MD 15/03/2020)	2.27%
CORPORATE DEBT	49.64%
6.77% Larsen & Toubro Ltd NCD (MD 20/08/2020)	6.81%
8.53% Power Finance Corpn. Ltd. NCD (MD 24/07/2020)	5.48%
11.73% HDFC Ltd NCD (MD 16/09/2020)	4.66%
8.50% NHPC Ltd NCD SR-T STRRP B (MD 14/07/2020)	4.56%
7.5438% Kotak Mahindra Prime Ltd. NCD (MD 08/01/2021)	3.20%
7.20% HDFC Ltd NCD (Md 01/09/2020)	2.73%
8.8044% HDB Financial Services Ltd NCD (MD 10/08/2020)	2.66%
8.50% IRFC NCD (MD 22/06/2020)	2.42%
8.80% REC NCD (MD 25/1	2.30%
8.36% REC. Ltd. NCD (MD 22/09/2020)	2.29%
Other Corporate Debt	12.53%
MMI, Deposits, CBLO & Others	43.72%

MMI, Deposits, G-Secs Sovereign 43.72% 6.65% 18.35% 43.72% 49.64% A1+





Maturity Profile

100.00%



Less than 2 years

Fund Update:

The average maturity of the fund has remain constant to 0.45 years from 0.45 years on a MOM basis.

Liquid plus fund continues to be predominantly invested in highest rated fixed income instruments.

Refer annexure for complete portfolio details.

Date of Inception: 09-Mar-12

BENCHMARK: Crisil Liquid Fund Index

Date of Inception: 12-Sep-05

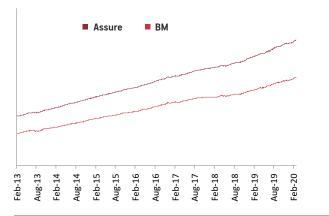
BENCHMARK: Crisil Short Term Bond Fund Index

OBJECTIVE: To provide capital conservation at a high level of safety and liquidity through judicious investments in high quality short-term debt.

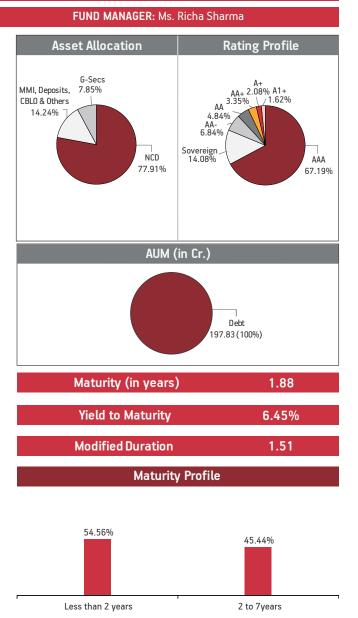
STRATEGY: To generate better return with low level of risk through investment into fixed interest securities having short-term maturity profile.

NAV as on 28th February 2020: ₹ 33.9060

Asset held as on 28th February 2020: ₹197.83 Cr



SECURITIES	Holding
GOVERNMENT SECURITIES	7.85%
8.12% GOI 2020 (MD 10/12/2020)	2.58%
364 Days TBill (MD 04/06/2020) 8.20% Oil MKT Co GOI Bond 2024 (MD 15/09/2024)	2.00% 1.64%
9.23% State Developement -Gujrat 2022 (MD 30/03/2022)	1.00%
9.14% State Developement -Andhra Pradesh 2022 (MD 25/04/2022)	0.63%
CORPORATE DEBT	77.91%
8.50% NABARD NCD SR 19F (MD 31/01/2023)	8.00%
8.25% Indian Railway Fin Corp NCD (MD 28/02/2024)	5.36%
8.02% BPCL Ltd NCD (MD 11/03/2024)	4.52%
HDB Financial Services Ltd Series 124 ZCB	
MD 29/10/2021	3.01%
10.90% AU Small Finance Bank Ltd NCD (MD 30/05/2025)	2.89%
9.10%Fullerton India Credit Co.Ltd.NCD (15/12/2021)S-680PT-II	2.65%
	2.65%
8.60% ONGC Petro Additions Ltd NCD (MD 11/03/2022) 8.20% Power Finance Corporation Ltd NCD	2.04%
(MD 27/05/2022)	2.63%
8.30% GAIL (India) Ltd. NCD 2015-Series-1(A)	
(MD 23/02/20)	2.63%
8.05% HDFC Ltd NCD (Md 20/06/2022)	2.62%
Other Corporate Debt	40.95%
MMI, Deposits, CBLO & Others	14.24%



Fund Update:

The average maturity of the fund has slightly increased to 1.88 years from 1.83 years on a MOM basis.

Assure fund continues to be predominantly invested in highest rated fixed income instruments.

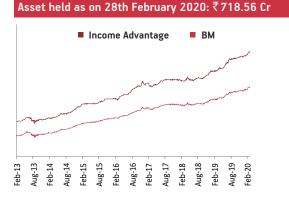
Date of Inception: 22-Aug-08 OBJECTIVE: To provide capital preservation and regular income, at a high level of safety over a medium term horizon by investing in high quality debt

instruments.

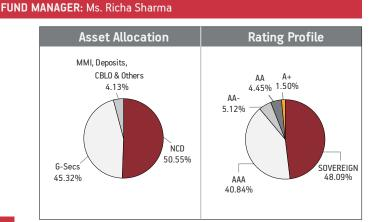
STRATEGY: To actively manage the fund by building a portfolio of fixed income instruments with medium term duration. The fund will invest in government securities, high rated corporate bonds, high quality money market instruments and other fixed income securities. The quality of the assets purchased would aim to minimize the credit risk and liquidity risk of the portfolio. The fund will maintain reasonable level of liquidity.


NAV as on 28th February 2020: ₹29.7789

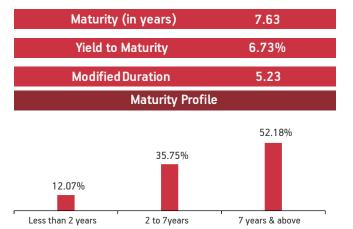
BENCHMARK: Crisil Composite Bond Fund Index & Crisil Liquid Fund Index



SECURITIES	Holding
GOVERNMENT SECURITIES	45.32%
7.57% GOI (MD 17/06/2033) 8.24% GOI 2033 (MD 10/11/2033) 7.88% GOI 2030 (MD 19/03/2030) 8.15% State Developement Loan-Tamilnadu 2028	14.22% 7.83% 3.79%
(MD 09/05/2028) 7.27% GOI (MD 08/04/2026) 6.18% GOI (MD 04/11/2024) 8.19% Karnataka SDL (23/01/2029) 7.32% GOI 2024 (MD 28/01/2024)	3.72% 3.66% 3.52% 1.71% 1.32%
8.18% State Developement Loan-Tamilnadu 2028 (MD 19/12/2028) 0% STRIPS GOI 2033(MD 10/05/2023) Other Government Securities	1.06% 0.48% 4.02%
CORPORATE DEBT	50.55%
2% Tata Steel Ltd NCD (MD 23/04/2022)	4.33%
	4.55%
9.05 HDFC Ltd. NCD Series U-001 (MD 16/10/2028)	3.88%
9.05 HDFC Ltd. NCD Series U-001 (MD 16/10/2028)	3.88%
9.05 HDFC Ltd. NCD Series U-001 (MD 16/10/2028) 8.30% NTPC Ltd NCD (MD 15/01/2029) Series 67	3.88% 3.73%
9.05 HDFC Ltd. NCD Series U-001 (MD 16/10/2028) 8.30% NTPC Ltd NCD (MD 15/01/2029) Series 67 7.93% Power Finance Corpn. Ltd. NCD (MD 31/12/2029)	3.88% 3.73% 3.66%
 9.05 HDFC Ltd. NCD Series U-001 (MD 16/10/2028) 8.30% NTPC Ltd NCD (MD 15/01/2029) Series 67 7.93% Power Finance Corpn. Ltd. NCD (MD 31/12/2029) 9.05% Reliance Industries Ltd NCD (MD 17/10/2028) 	3.88% 3.73% 3.66% 3.63%
 9.05 HDFC Ltd. NCD Series U-001 (MD 16/10/2028) 8.30% NTPC Ltd NCD (MD 15/01/2029) Series 67 7.93% Power Finance Corpn. Ltd. NCD (MD 31/12/2029) 9.05% Reliance Industries Ltd NCD (MD 17/10/2028) 7.65% Axis Bank NCD (MD 30/01/2027) 	3.88% 3.73% 3.66% 3.63% 3.56%
9.05 HDFC Ltd. NCD Series U-001 (MD 16/10/2028) 8.30% NTPC Ltd NCD (MD 15/01/2029) Series 67 7.93% Power Finance Corpn. Ltd. NCD (MD 31/12/2029) 9.05% Reliance Industries Ltd NCD (MD 17/10/2028) 7.65% Axis Bank NCD (MD 30/01/2027) LIC Housing Finance Ltd. ZCB 0pt-1 (MD 25/03/2021)	3.88% 3.73% 3.66% 3.63% 3.56% 3.15%
9.05 HDFC Ltd. NCD Series U-001 (MD 16/10/2028) 8.30% NTPC Ltd NCD (MD 15/01/2029) Series 67 7.93% Power Finance Corpn. Ltd. NCD (MD 31/12/2029) 9.05% Reliance Industries Ltd NCD (MD 17/10/2028) 7.65% Axis Bank NCD (MD 30/01/2027) LIC Housing Finance Ltd. ZCB 0pt-1 (MD 25/03/2021) HDFC Ltd. ZCB (MD 10/05/2021)Series P-010	3.88% 3.73% 3.66% 3.63% 3.56% 3.15% 2.91%
9.05 HDFC Ltd. NCD Series U-001 (MD 16/10/2028) 8.30% NTPC Ltd NCD (MD 15/01/2029) Series 67 7.93% Power Finance Corpn. Ltd. NCD (MD 31/12/2029) 9.05% Reliance Industries Ltd NCD (MD 17/10/2028) 7.65% Axis Bank NCD (MD 30/01/2027) LIC Housing Finance Ltd. ZCB 0pt-1 (MD 25/03/2021) HDFC Ltd. ZCB (MD 10/05/2021)Series P-010 10.90% AU Small Finance Bank Ltd NCD (MD 30/05/2025)	3.88% 3.73% 3.66% 3.63% 3.56% 3.15% 2.91% 2.39%







Fund Update:

Exposure to G-secs has increased to 45.32% from 35.03% and MMI has decreased to 4.13% from 13.68% on a MOM basis.

Income Advantage fund continues to be predominantly invested in highest rated fixed income instruments.

Income Advantage Guaranteed Fund SFIN No.ULIF03127/08/13BSLIINADGT109

About The Fund

OBJECTIVE: To provide capital preservation and regular income, at a high level of safety over a medium term horizon by investing in high quality debt instruments.

STRATEGY: To actively manage the fund by building a portfolio of fixed income instruments with medium term duration. The fund will invest in government securities, high rated corporate bonds, high quality money market instruments and other fixed income securities. The quality of the assets purchased would aim to minimize the credit risk and liquidity risk of the portfolio. The fund will maintain reasonable level of liquidity.

FUND MANAGER: Ms. Richa Sharma

NAV as on 28th February 2020: ₹16.9513

Asset held as on 28th February 2020: ₹161.40 Cr

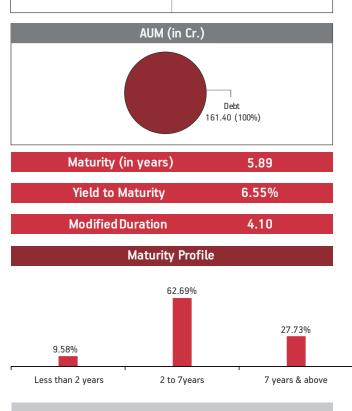
Income Advantage Guranteed BM BI-30 BI-30 BI-40 BI-40 BI-40 BI-50 BI-50 BI-40 BI-50 BI-40 BI-50 BI-50

SECURITIES	Holding
GOVERNMENT SECURITIES	40.94%
7.32% GOI 2024 (MD 28/01/2024)	14.74%
7.27% GOI (MD 08/04/2026)	6.51%
7.59% GOI 2029 (MD 20/03/2029)	6.26%
7.57% GOI (MD 17/06/2033)	3.33%
7.59% GOI 2026 (MD 11/01/2026)	3.29%
8.13% GOI 2045 (MD 22/06/2045)	2.14%
8.60% GOI 2028 (MD 02/06/2028)	1.40%
8.18% State Developement Loan-Tamilnadu 2028 (MD 19/12/2028)	1.33%
364 Days TBill (MD 04/06/2020)	1.22%
8.30% GOI 2040 (MD 02/07/2040)	0.72%
CORPORATE DEBT	53.31%
7.50% Tata Motors Ltd NCD (MD 22/06/2022)	6.27%
2% Tata Steel Ltd NCD (MD 23/04/2022)	5.72%
8.51% NABARD NCD (MD 19/12/2033) Series LTIF 3C	4.10%
10.90% AU Small Finance Bank Ltd NCD (MD 30/05/2025)	3.55%
8.29% MTNL NCD (MD 28/11/2024) Series IV-D 2014	3.33%
8.12% Export Import Bank of India NCD	
(MD 25/04/2031) SR-T02	3.31%
7.89% Can Fin Homes Ltd. NCD MD (18/05/2022) Series 6	3.18%
9.475% Aditya Birla Finance Ltd NCD G-8	
(MD 18/03/2022)	2.96%
8.14% Nuclear Power Corpn of India Ltd	
(MD 25/03/2026) SR-X	2.68%
8.72% Kotak Mahindra Bank Ltd NCD (MD 14/01/2022)	1.94%
Other Corporate Debt	16.27%
MMI, Deposits, CBL0 & Others	5.75%

Asset Allocation Rating Profile MMI, Deposits, AA+ CBLO & Others AA-1.35% 5.75% 10.41% AA 11.19% NCD Sovereign 53.31% 43.47% G-Secs 40.94% AAA 33.58%

BENCHMARK: Crisil Composite Bond Fund Index & Crisil Liquid Fund Index

Date of Inception: 01-Jan-14



Fund Update:

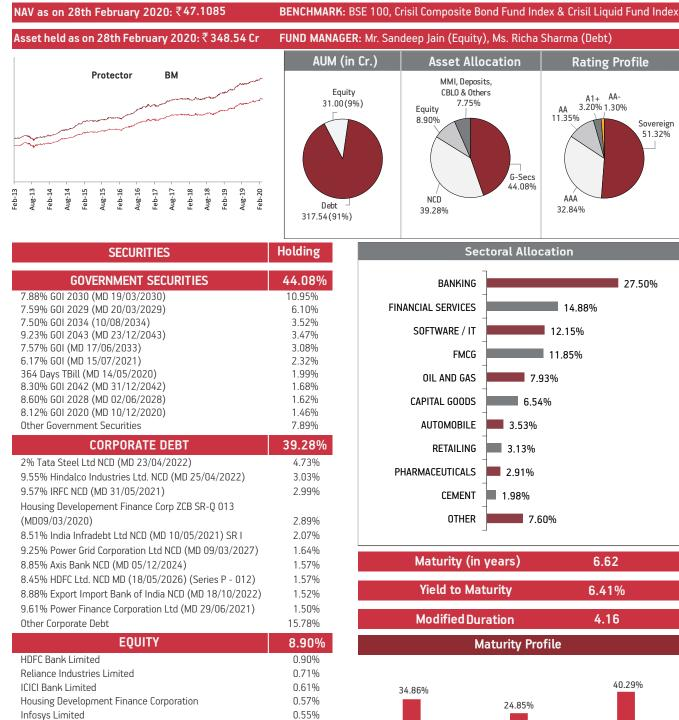
Exposure to G-secs has decreased to 40.94% from 43.66% and MMI has increased to 5.75% from 4.57% on a MOM basis.

Income Advantage Guaranteed fund continues to be predominantly invested in highest rated fixed income instruments.

Date of Inception: 22-Mar-01

OBJECTIVE: To generate consistent returns through active management of a fixed income portfolio and focus on creating a long-term equity portfolio, which will enhance the yield of the composite portfolio with minimum risk appetite.

STRATEGY: To invest in fixed income securities with marginal exposure to equity up to 10% at low level of risk. This investment fund is suitable for those who want to preserve their capital and earn steady return on investment through higher exposure to debt securities.



34.86% 40.29% 24.85% Less than 2 years 2 to 7 years 7 years & above

Fund Update:

Exposure to G-secs has slightly decreased to 44.08% from 44.79% and MMI has increased to 7.75% from 6.91% on a MOM basis.

Protector fund continues to be predominantly invested in highest rated fixed income instruments.

Refer annexure for complete portfolio details.

MMI, Deposits, CBLO & Others

Tata Consultancy Services Limited

Bajaj Finserv Limited

ITC Limited

Other Equity

Relaxo Footwears Limited

Kotak Mahindra Bank Limited

0.44%

0.32%

0.28%

0 27%

0.25%

4.01%

7.75%

Date of Inception: 22-Mar-01

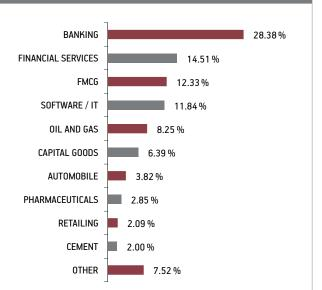
OBJECTIVE: To build your capital and generate better returns at moderate level of risk, over a medium or long-term period through a balance of investment in equity and debt.

STRATEGY: To generate better return with moderate level of risk through active management of fixed income portfolio and focus on creating long term equity portfolio, which will enhance yield of composite portfolio with low level of risk appetite.

NAV as on 28th February 2020: ₹61.5879 BENCHMARK: BSE 100, Crisil Composite Bond Fund Index & Crisil Liquid Fund Index Asset held as on 28th February 2020: ₹269.67 Cr FUND MANAGER: Mr. Sandeep Jain (Equity), Ms. Richa Sharma (Debt) AUM (in Cr.) **Asset Allocation Rating Profile** Builder BM Equity MMI, Deposits, AA-1.41% A1+ ___0.93% 47.68(18%) CBLO & Others AA 2.36% 6.19% Equity Sovereign 17.68% 52.05% G-Secs 38.95% NCD AAA 37.18% Debt _ 43.26% Feb-13 Aug-13 Feb-15 Aug-15 Feb-16 Aug-16 Feb-17 Feb-18 Aug-18 Feb-19 Aug-19 Feb-20 Feb-14 Aug-14 Aug-17 221.99(82%)

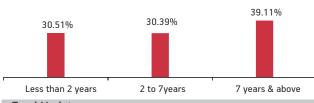
SECURITIES	Holding
GOVERNMENT SECURITIES	38.95%
8.28% GOI 2027 (MD 21/09/2027)	6.64%
6.97% GOI 2026 (MD 06/09/2026)	5.37%
7.50% GOI 2034 (10/08/2034)	4.93%
7.88% GOI 2030 (MD 19/03/2030)	4.04%
8.24% GOI (MD 15/02/2027)	3.25% 3.23%
8.32% GOI (MD 02/08/2032) 364 Days TBill (MD 14/05/2020)	5.∠5% 2.20%
8.24% GOI 2033 (MD 10/11/2033)	2.20%
7.57% GOI (MD 17/06/2033)	1.99%
8.12% GOI 2020 (MD 10/12/2020)	1.89%
Other Government Securities	3.32%
CORPORATE DEBT	37.18%
Housing Developement Finance Corp ZCB SR-Q 013	
(MD09/03/2020)	4.67%
9.25% Power Grid Corporation Ltd NCD (MD 09/03/2027)	3.40%
9.475% Aditya Birla Finance Ltd NCD G-8 (MD 18/03/2022) 8.85% Axis Bank NCD (MD 05/12/2024)	3.15% 2.03%
8.29% MTNL NCD (MD 28/11/2024) Series IV-D 2014	2.00%
8.12% Export Import Bank of India NCD	2100,0
(MD 25/04/2031) SR-T02	1.98%
8.50% NHPC Ltd NCD SR-T STRRP D (MD 14/07/2022)	1.94%
8.042% Bajaj Finance Ltd NCD (Option I) (MD 10/05/2021)	1.89%
8.65% India Infradebt Ltd NCD (MD 21/08/2020) 7.40% GRUH Finance Ltd NCD (MD 30/09/20) F-010	1.88% 1.86%
Other Corporate Debt	12.38%
EQUITY	17.68%
HDEC Bank Limited	1.68%
ICICI Bank Limited	1.49%
Reliance Industries Limited	1.46%
Housing Development Finance Corporation	1.25%
Infosys Limited	1.04%
Tata Consultancy Services Limited	0.87%
Kotak Mahindra Bank Limited	0.70%
Bajaj Finserv Limited	0.65%
ITC Limited	0.60%
Asian Paints Limited	0.48%
Other Equity	7.47%
MMI, Deposits, CBL0 & Others	6.19%

Sectoral Allocation



Maturity (in years)5.94Yield to Maturity6.41%Modified Duration4.01

Maturity Profile



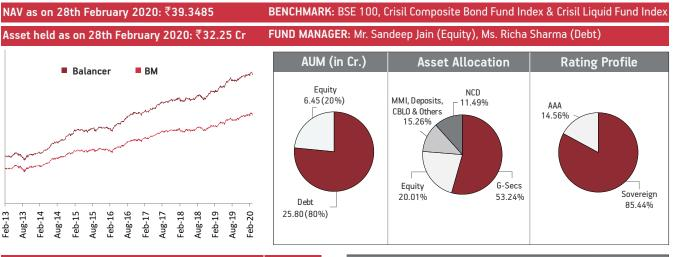
Fund Update:

Exposure to NCD has increased to 37.18% from 36.46% and MMI has slightly decreased to 6.19% from 6.67% on a MOM basis.

Builder fund continues to be predominantly invested in highest rated fixed income instruments.


OBJECTIVE: The objective of this investment fund is to achieve value creation of the policyholder at an average risk level over medium to long-term period.

STRATEGY: The strategy is to invest predominantly in debt securities with an additional exposure to equity, maintaining medium term duration profile of the portfolio.



SECURITIES	Holding
GOVERNMENT SECURITIES	53.24%
8.17% GOI 2044 (MD 01/12/2044)	10.59%
8.33% GOI 2026 (MD 09/07/2026)	6.80%
364 Days TBill (MD 04/06/2020)	6.12%
9.23% GOI 2043 (MD 23/12/2043)	5.91%
8.20% GOI (MD 15/02/2022)	5.53%
8.60% GOI 2028 (MD 02/06/2028)	5.24%
7.95% GOI 2032 (28/08/2032)	3.06%
8.32% GOI (MD 02/08/2032)	2.09%
8.15% GOI 2022 (MD 11/06/2022)	1.64%
8.79% GOI 2021 (MD 08/11/2021)	1.63%
Other Government Securities	4.62%
CORPORATE DEBT	11.49%
9.05% Reliance Industries Ltd NCD (MD 17/10/2028)	3.46%
8.25% Indian Railway Fin Corp NCD (MD 28/02/2024)	3.29%
9.47% Power Grid Corporation Ltd NCD (MD 31/03/2022)	2.47%
9.35% Power Grid Corporation NCD (MD 29/08/2021)	1.62%
9.36% Power Finance Corpn. Ltd. NCD (MD 01/08/2021)	0.65%

EQUITY	20.01%
HDFC Bank Limited	2.50%
Housing Development Finance Corporation	1.86%
Reliance Industries Limited	1.81%
ICICI Bank Limited	1.71%
Kotak Mahindra Bank Limited	1.22%
Infosys Limited	1.15%
Tata Consultancy Services Limited	0.97%
ITC Limited	0.95%
Larsen & Toubro Limited	0.88%
Crompton Greaves Consumer Electricals Limited	0.70%
Other Equity	6.27%
MMI, Deposits, CBL0 & Others	15.26%





Fund Update:

Exposure to equities has decreased to 20.01% from 21.38% and MMI has slightly increased to 15.26% from 14.99% on a MOM basis.

Balancer fund continues to be predominantly invested in highest rated fixed income instruments.

Refer annexure for complete portfolio details.

Date of Inception: 18-Jul-05

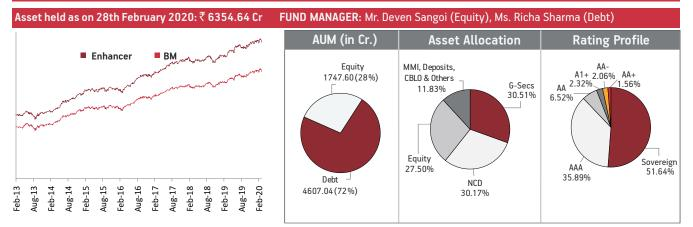
Date of Inception: 22-Mar-01

OBJECTIVE: To grow capital through enhanced returns over a medium to long-term period through investments in equity and debt instruments, thereby providing a good balance between risk and return. This investment fund is suitable for those who want to earn higher return on investment through balanced exposure to equity and debt securities.

STRATEGY: To earn capital appreciation by maintaining a diversified equity portfolio and seek to earn regular returns on the fixed income portfolio by active management resulting in wealth creation for policy owners.

NAV as on 28th February 2020: ₹68.0520

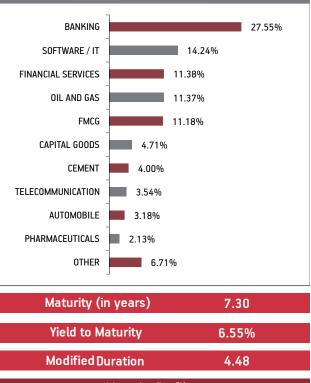
BENCHMARK: BSE 100, Crisil Composite Bond Fund Index & Crisil Liquid Fund Index



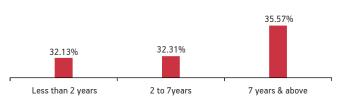
SECURITIES	Holding
GOVERNMENT SECURITIES	30.51%
7.95% GOI 2032 (28/08/2032) 9.23% GOI 2043 (MD 23/12/2043) 8.60% GOI 2028 (MD 02/06/2028) 8.24% GOI (MD 15/02/2027) 8.13% GOI 2045 (MD 22/06/2045) 7.88% GOI 2030 (MD 19/03/2030) 6.97% GOI 2026 (MD 06/09/2026) 364 Days TBill (MD 21/01/2021) 8.28% GOI (MD 15/02/2032) 7.06% GOI 2046 (MD 10/10/2046) 0ther Government Securities	3.00% 2.96% 2.60% 1.91% 1.77% 1.46% 1.36% 1.13% 1.04% 0.87% 12.41%
CORPORATE DEBT	30.17%
2% Tata Steel Ltd NCD (MD 23/04/2022) 8.90% SBI 10 Year Basel 3 Compliant Tier 2 SR 1(02/11/28) 9.55% Hindalco Industries Ltd. NCD (MD 25/04/2022) 7.23% Power Finance Corpn. Ltd. NCD (MD 05/01/2027) (SR:155) 9.475% Aditya Birla Finance Ltd NCD G-8 (MD 18/03/2022) 7.50% Apollo Tyres Limited Maturity 20th 0ct 2023 9.39% Power Finance Corporation Ltd NCD (MD 27/08/2029) Aditya Birla Fashion & Retail Ltd ZCB (MD 14/08/2021)	1.49% 0.85% 0.80% 0.63% 0.55% 0.48% 0.46%
8.45% IRFC NCD (MD 04/12/2028) 8.27% REC. Ltd. NCD (MD 06/02/2025) Other Corporate Debt	0.42% 0.42% 23.59%
EQUITY	27.50%
HDFC Bank Limited Reliance Industries Limited Housing Development Finance Corporation Infosys Limited ICICI Bank Limited Tata Consultancy Services Limited Larsen & Toubro Limited Hindustan Unilever Limited Kotak Mahindra Bank Limited Bharti Airtel Limited Other Equity	2.90% 2.53% 2.20% 1.84% 1.82% 1.30% 1.20% 1.05% 1.05% 0.97% 10.62%
MMI, Deposits, CBLO & Others	11.83%

Refer annexure for complete portfolio details.

Sectoral Allocation



Maturity Profile



Fund Update:

Exposure to equities has decreased to 27.50% from 29.53% and MMI has decreased to 11.83% from 15.11% on a MOM basis.

Enhancer fund continues to be predominantly invested in highest rated fixed income instruments.

Aug-18 Feb-19

Aug-19 Feb-20

About The Fund

Aug-13

Feb-14 Aug-14 Feb-15

Feb-13

Creator

Feb-16

Aug-16

Feb-17 Aug-17 Feb-18

Aug-15

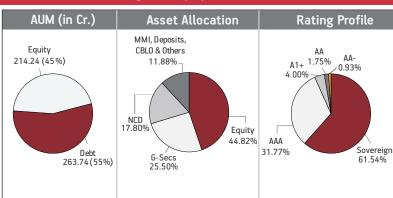
Date of Inception: 23-Feb-04

OBJECTIVE: To achieve optimum balance between growth and stability to provide long-term capital appreciation with balance level of risk by investing in fixed income securities and high quality equity security. This fund option is for those who are willing to take average to high level of risk to earn attractive returns over a long period of time.

STRATEGY: To invest into fixed income securities & maintaining diversified equity portfolio along with active fund management of the policyholder's wealth in long run.

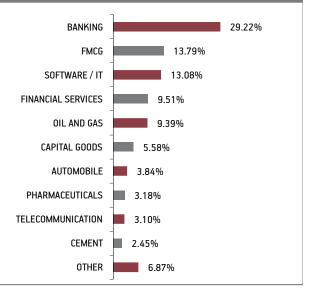
NAV as on 28th February 2020: ₹57.7079 BENCHMARK: BSE 100, Crisil Composite Bond Fund Index & Crisil Liquid Fund Index Asset held as on 28th February 2020: ₹477.97 Cr FUND MANAGER: Mr. Trilok Agarwal (Equity), Ms. Richa Sharma (Debt) AllM (in Cr.) Asset Allocation

BM



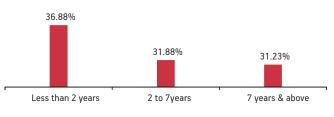
GOVERNMENT SECURITIES 25.50% 9.23% GOI 2043 (MD 23/12/2043) 2.86% 7.50% GOI 2034 (10/08/2034) 2.56% 7.69% GOI 2043 (MD 17/06/2043) 2.41% 8.33% GOI 2026 (MD 09/07/2026) 2.30% 6.97% GOI 2020 (MD 10/12/2020) 2.14% 7.95% GOI 2020 (MD 10/12/2020) 2.14% 7.95% GOI 2022 (MD 02/06/2028) 1.95% 364 Days TBill (MD 14/05/2020) 1.66% 8.60% GOI 2028 (MD 02/06/2028) 1.18% 8.24% GOI 2033 (MD 10/11/2033) 1.18% 0ther Government Securities 5.11% CORPORATE DEBT 17.80% 8.29% MTNL NCD (MD 28/11/2024) Series IV-D 2014 2.25% 8.51% India Infradebt Ltd NCD (MD 10/05/2021) SR I 1.51% 9.475% Aditya Birla Finance Ltd NCD G-8 (MD 18/03/2022) 1.45% 8.02% BPCL Ltd NCD (MD 15/01/2023)-2018-Series I 1.30% 8.85% Axis Bank NCD (MD 05/12/2024) 1.14% 8.50% NHPC Ltd NCD SR-T STRRP E (MD 14/07/2023) 1.11% 7.85% Grasim Industries Ltd. NCD (MD 15/04/2024) 1.09% 8.72% Kotak Mahindra Bank Ltd NCD (MD 14/01/2022) 1.09% 8.90% India	SECURITIES	Holding
7.50% 60I 2034 (10/08/2034) 2.56% 7.69% 60I 2026 (MD 09/07/2026) 2.30% 6.97% 60I 2026 (MD 06/09/2026) 2.16% 8.12% 60I 2020 (MD 10/12/2020) 2.14% 7.95% 60I 2032 (28/08/2032) 1.95% 364 Days TBill (MD 14/05/2020) 1.66% 8.60% 60I 2028 (MD 02/06/2028) 1.18% 8.24% 60I 2033 (MD 10/11/2033) 1.18% 0ther Government Securities 5.11% CORPORATE DEBT 17.80% 8.29% MTNL NCD (MD 28/11/2024) Series IV-D 2014 2.25% 8.51% India Infradebt Ltd NCD (MD 10/05/2021) SR I 1.51% 9.475% Aditya Birla Finance Ltd NCD G-8 (MD 18/03/2022) 1.45% 8.02% BPCL Ltd NCD (MD 16/01/2023)-2018-Series I 1.30% 8.85% Axis Bank NCD (MD 05/12/2024) 1.14% 8.50% NHPC Ltd NCD SR-T STRRP E (MD 14/07/2023) 1.11% 7.85% Grasim Industries Ltd. NCD (MD 15/04/2024) 1.09% 8.72% Kotak Mahindra Bank Ltd NCD (MD 14/01/2022) 1.09% 8.90% Indiabults Housing Finance Ltd NCD 3.23% Infosys Limited 3.58% ILCI Bank Limited 3.68% ICICI Bank Limited 3.63% HDFC Bank Limited	GOVERNMENT SECURITIES	25.50%
8.29% MTNL NCD (MD 28/11/2024) Series IV-D 2014 2.25% 8.51% India Infradebt Ltd NCD (MD 10/05/2021) SR I 1.51% 9.475% Aditya Birla Finance Ltd NCD 6-8 (MD 18/03/2022) 1.45% 8.02% BPCL Ltd NCD (MD 11/03/2024) 1.32% 7.69% BPCL Ltd NCD (MD 05/12/2023)-2018–Series I 1.30% 8.85% Axis Bank NCD (MD 05/12/2024) 1.14% 8.50% NHPC Ltd NCD SR-T STRRP E (MD 14/07/2023) 1.11% 7.85% Grasim Industries Ltd. NCD (MD 15/04/2024) 1.09% 8.72% Kotak Mahindra Bank Ltd NCD (MD 14/01/2022) 1.09% 8.90% Indiabults Housing Finance Ltd NCD 8.85% SR. III B (MD 26/09 0.86% Other Corporate Debt 4.68% EQUITY 44.82% HDFC Bank Limited 3.23% Infosys Limited 3.23% Infosys Limited 1.72% Larsen & Toubro Limited 1.59% Axis Bank Limited 1.59% Axis Bank Limited 1.56% Hindustan Unilever Limited 1.48% Other Equity 20.50%	7.50% GOI 2034 (10/08/2034) 7.69% GOI 2043 (MD 17/06/2043) 8.33% GOI 2026 (MD 09/07/2026) 6.97% GOI 2026 (MD 06/09/2026) 8.12% GOI 2020 (MD 10/12/2020) 7.95% GOI 2032 (28/08/2032) 364 Days TBill (MD 14/05/2020) 8.60% GOI 2028 (MD 02/06/2028) 8.24% GOI 2033 (MD 10/11/2033)	2.56% 2.41% 2.30% 2.16% 2.14% 1.95% 1.66% 1.18% 1.18%
8.51% India Infradebt Ltd NCD (MD 10/05/2021) SR I 1.51% 9.475% Aditya Birla Finance Ltd NCD G-8 (MD 18/03/2022) 1.45% 8.02% BPCL Ltd NCD (MD 11/03/2024) 1.32% 7.69% BPCL Ltd NCD (MD 16/01/2023)-2018–Series I 1.30% 8.85% Axis Bank NCD (MD 05/12/2024) 1.14% 8.50% NHPC Ltd NCD SR-T STRRP E (MD 14/07/2023) 1.11% 7.85% Grasim Industries Ltd. NCD (MD 15/04/2024) 1.09% 8.72% Kotak Mahindra Bank Ltd NCD (MD 14/01/2022) 1.09% 8.90% Indiabulls Housing Finance Ltd NCD SR. III B (MD 26/09 0.86% Other Corporate Debt 4.68% 4.68% EQUITY 44.82% HDFC Bank Limited 3.23% 1.72% Infosys Limited 3.23% 1.72% Larsen & Toubro Limited 1.59% Axis Bank Limited Axis Bank Limited 1.59% Axis Bank Limited 1.56% Hindustan Unilever Limited 1.46% 0.46% 0.46% Hindustan Unilever Limited 1.48% 0.56% 0.56% 0.56% 0.56% 0.56% 0.56% 0.56% 0.56% 0.56% 0.56% 0.56% 0.56% 0.56% 0.56%	CORPORATE DEBT	17.80%
HDFC Bank Limited4.66%Reliance Industries Limited3.58%ICICI Bank Limited3.23%Infosys Limited2.63%Housing Development Finance Corporation2.39%Tata Consultancy Services Limited1.72%Larsen & Toubro Limited1.59%Axis Bank Limited1.56%Hindustan Unilever Limited1.49%Kotak Mahindra Bank Limited1.48%Other Equity20.50%	 8.51% India Infradebt Ltd NCD (MD 10/05/2021) SR I 9.475% Aditya Birla Finance Ltd NCD G-8 (MD 18/03/2022) 8.02% BPCL Ltd NCD (MD 11/03/2024) 7.69% BPCL Ltd NCD (MD 16/01/2023)-2018–Series I 8.85% Axis Bank NCD (MD 05/12/2024) 8.50% NHPC Ltd NCD SR-T STRRP E (MD 14/07/2023) 7.85% Grasim Industries Ltd. NCD (MD 15/04/2024) 8.72% Kotak Mahindra Bank Ltd NCD (MD 14/01/2022) 8.90% Indiabulls Housing Finance Ltd NCD SR. III B (MD 26/09 Other Corporate Debt 	1.51% 1.45% 1.32% 1.30% 1.14% 1.11% 1.10% 1.09% 0.86% 4.68%
Reliance Industries Limited3.58%ICICI Bank Limited3.23%Infosys Limited2.63%Housing Development Finance Corporation2.39%Tata Consultancy Services Limited1.72%Larsen & Toubro Limited1.59%Axis Bank Limited1.56%Hindustan Unilever Limited1.49%Kotak Mahindra Bank Limited1.48%Other Equity20.50%	EQUITY	44.82%
	Reliance Industries Limited ICICI Bank Limited Infosys Limited Housing Development Finance Corporation Tata Consultancy Services Limited Larsen & Toubro Limited Axis Bank Limited Hindustan Unilever Limited Kotak Mahindra Bank Limited	3.58% 3.23% 2.63% 2.39% 1.72% 1.59% 1.56% 1.49% 1.48%





Maturity (in years)	6.64
Yield to Maturity	6.54%
Modified Duration	4.05

Maturity Profile



Fund Update:

Exposure to equities has decreased to 44.82% from 47.10% and MMI has increased to 11.88% from 8.85% on a MOM basis.

Creator fund continues to be predominantly invested in large cap stocks and maintains a well diversified portfolio with investments made across various sectors.

Refer annexure for complete portfolio details.

Aditya Birla Sun Life Insurance Company Limited | adityabirlasunlifeinsurance.com

Feb-13 Aug-13 Date of Inception: 12-Aug-04

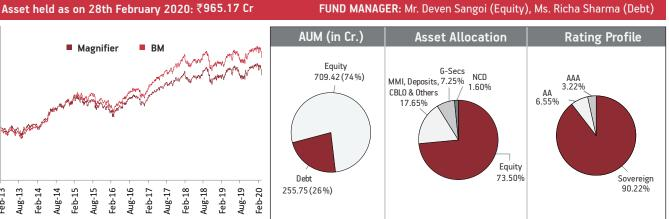
OBJECTIVE: To maximize wealth by actively managing a diversified equity portfolio.

STRATEGY: To invest in high quality equity security to provide long-term capital appreciation with high level of risk. This fund is suitable for those who want to have wealth maximization over long-term period with equity market dynamics.

NAV as on 28th February 2020: ₹57.6746

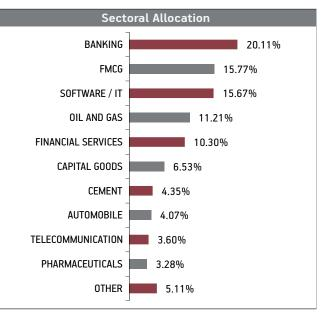
Asset held as on 28th February 2020: ₹965.17 Cr

BENCHMARK: BSE 100 & Crisil Liquid Fund Index



SECURITIES	Holding
GOVERNMENT SECURITIES	7.25%
364 Days TBill (MD 05/03/2020)	5.18%
6.65% GOI 2020 (MD 09/04/2020)	2.08%
CORPORATE DEBT	1.60%
8.90% Indiabulls Housing Finance Ltd NCD	
SR. III B (MD 26/09)	1.07%
9.25% Power Grid Corporation NCD (MD 26/12/2020)	0.32%
7.60% HDFC Ltd NCD-Series R 014 (MD 26/06/2020)	0.21%

EQUITY	73.50%
Reliance Industries Limited	6.64%
HDFC Bank Limited	5.81%
Infosys Limited	5.02%
Housing Development Finance Corporation	4.93%
ICICI Bank Limited	3.62%
Tata Consultancy Services Limited	3.50%
Larsen & Toubro Limited	3.23%
Hindustan Unilever Limited	2.95%
Bharti Airtel Limited	2.64%
ITC Limited	2.42%
Other Equity	32.74%
MMI, Deposits, CBL0 & Others	17.65%



Maturity Profile

100.00%

Less than 2 years

Fund Update:

Exposure to equities has decreased to 73.50% from 76.34% and MMI has increased to 17.65% from 15.31% on a MOM basis.

Magnifier fund continues to be predominantly invested in large cap stocks and maintains a well diversified portfolio with investments made across various sectors.

Modified Duration of the Fund is 0.11.

Maximiser Fund SFIN No.ULIF01101/06/07BSLIINMAXI109

About The Fund

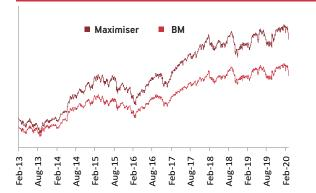
Date of Inception: 12-Jun-07

OBJECTIVE: To provide long term capital appreciation by actively managing a well-diversified equity portfolio of fundamentally strong blue chip companies. Further, the fund seeks to provide a cushion against the sudden volatility in the equities through some investments in short term money market instruments.

STRATEGY: To build and actively manage a well-diversified equity portfolio of value and growth driven stocks by following a research focused investment approach. While appreciating the high risk associated with equities, the fund would attempt to maximize the risk-return pay off for the long-term advantage of the policyholders. The fund will also explore the option of having exposure to quality mid cap stocks. The non-equity portion of the fund will be invested in good rated (P1/A1 & above) money market instruments and fixed deposits. The fund will also maintain a reasonable level of liquidity.

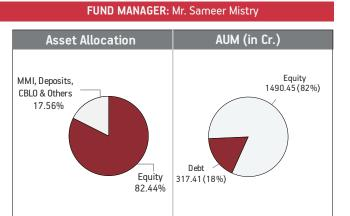
NAV as on 28th February 2020: ₹ 29.1207

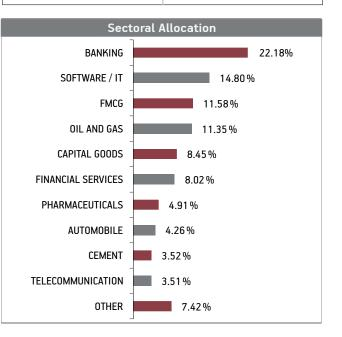
Asset held as on 28th February 2020: ₹1807.86 Cr



SECURITIES	Holding
EQUITY	82.44%
Reliance Industries Limited	7.92%
HDFC Bank Limited	7.60%
Housing Development Finance Corporation	5.76%
Infosys Limited	5.72%
ICICI Bank Limited	4.41%
Tata Consultancy Services Limited	3.58%
Larsen & Toubro Limited	3.42%
Kotak Mahindra Bank Limited	3.04%
Hindustan Unilever Limited	2.98%
ITC Limited	2.92%
Other Equity	35.11%
MMI, Deposits, CBL0 & Others	17.56%

BENCHMARK: BSE 100 & Crisil Liquid Fund Index





Fund Update:

Exposure to equities has decreased to 82.44% from 85.06% and MMI has increased to 17.56% from 14.94% on a MOM basis.

Maximiser fund is predominantly invested in large cap stocks and maintains a well diversified portfolio with investments made across various sectors.

Maximiser Guaranteed Fund SFIN No.ULIF03027/08/13BSLIMAXGT109

About The Fund

Date of Inception: 01-Jan-14

OBJECTIVE: To provide long term capital appreciation by actively managing a well-diversified equity portfolio of fundamentally strong bluechip companies. Further, the fund seeks to provide a cushion against the sudden volatility in the equities through some investments in short-term money market instruments.

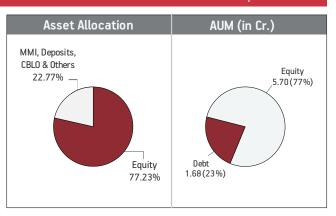
STRATEGY: To build and actively manage a well-diversified equity portfolio of value and growth driven stocks by following a research focused investment approach. While appreciating the high risk associated with equities, the fund would attempt to maximise the risk-return pay off for the long-term advantage of the policyholders. The fund will also explore the option of having exposure to quality mid-cap stocks. The non-equity portion of the fund will be invested in good rated (P1/A1 & above) money market instruments and fixed deposits. The fund will also maintain a reasonable level of liquidity.

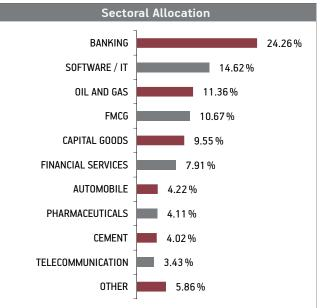
NAV as on 28th February 2020: ₹17.7100

Asset held as on 28th February 2020: ₹7.39 Cr

SECURITIES	Holding
EQUITY	77.23%
HDFC Bank Limited	7.64%
Reliance Industries Limited	7.42%
Infosys Limited	5.69%
Housing Development Finance Corporation	5.32%
ICICI Bank Limited	4.51%
Tata Consultancy Services Limited	3.39%
Larsen & Toubro Limited	3.19%
Hindustan Unilever Limited	2.99%
Kotak Mahindra Bank Limited	2.94%
ITC Limited	2.84%
Other Equity	31.29%
MMI, Deposits, CBLO & Others	22.77%

FUND MANAGER: Mr. Sameer Mistry





Fund Update:

Exposure to equities has decreased to 77.23% from 78.55% and MMI has increased to 22.77% from 21.45% on a MOM basis.

Maximiser Guaranteed fund is predominantly invested in large cap stocks and maintains a well diversified portfolio with investments made across various sectors.

OBJECTIVE: To generate long-term capital appreciation for policy holders by making investments in fundamentally strong and liquid large cap companies.

STRATEGY: To build and actively manage an equity portfolio of 20 fundamentally strong large cap stocks in terms of market capitalization by following an in-depth research-focused investment approach. The fund will attempt to adequately diversify across sectors. The fund will invest in companies having financial strength, robust, efficient & visionary management, enjoying competitive advantage along with good growth prospects & adequate market liquidity. The fund will adopt a disciplined yet flexible long-term approach towards investing with a focus on generating long-term capital appreciation. The non-equity portion of the fund will be invested in high rated money market instruments and fixed deposits. The fund will also maintain reasonable level of liquidity.

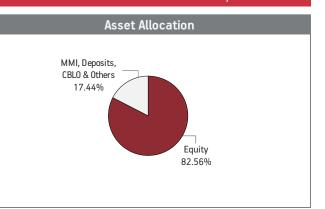
NAV as on 28th February 2020: ₹29.6957

Asset held as on 28th February 2020: ₹1003.62 Cr

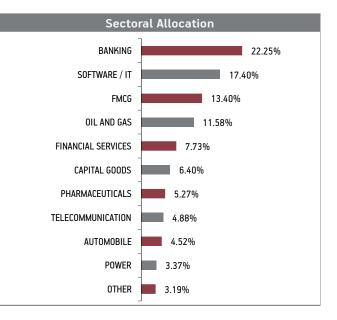


SECURITIES	Holding
EQUITY	82.56%
Reliance Industries Limited	9.56%
HDFC Bank Limited	8.00%
Infosys Limited	7.28%
Housing Development Finance Corporation	6.39%
ICICI Bank Limited	5.46%
Larsen & Toubro Limited	5.29%
Tata Consultancy Services Limited	5.15%
Hindustan Unilever Limited	4.68%
ITC Limited	4.24%
Bharti Airtel Limited	4.03%
Other Equity	22.49%
MMI, Deposits, CBL0 & Others	17.44%

BENCHMARK: BSE Sensex & Crisil Liquid Fund Index FUND MANAGER: Mr. Sameer Mistry



AUM (in Cr.) Equity 828.54 (83%) Debt 175.07 (17%)



Fund Update:

Exposure to equities has decreased to 82.56% from 84.05% and MMI has increased to 17.44% from 15.95% on a MOM basis.

Super 20 fund is predominantly invested in large cap stocks and maintains a concentrated portfolio.

Refer annexure for complete portfolio details.

Date of Inception: 06-Jul-09

Date of Inception: 30-Oct-07

OBJECTIVE: To provide long-term wealth maximization by actively managing a well-diversified equity portfolio, predominantly comprising of companies whose market capitalisation is close to Rs. 1000 crores and above.

STRATEGY: To build and actively manage a well-diversified equity portfolio of value and growth driven stocks by following a research driven investment approach. The investments would be predominantly made in mid-cap stocks, with an option to invest 30% in large-cap stocks as well. While appreciating the high risk associated with equities, the fund would attempt to maximize the risk-return pay-off for the long-term advantage of the policyholders. The fund will also maintain reasonable level of liquidity.


NAV as on 28th February 2020: ₹33.1529


BENCHMARK: Nifty Midcap 100 & Crisil Liquid Fund Index

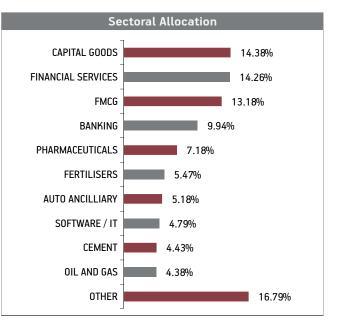
FUND MANAGER: Mr. Bhaumik Bhatia

Asset held as on 28th February 2020: ₹1151.82 Cr Multiplier BM Aug-19 Feb-13 Aug-13 Aug-14 Feb-15 Aug-15 Feb-16 Aug-16 Aug-17 Aug-18 Feb-19 Feb-14 Feb-17 Feb-18 Feb-20

SECURITIES	Holding
EQUITY	95.97%
City Union Bank	3.75%
Jubilant Foodworks Limited	3.45%
Colgate Palmolive India Limited	3.01%
AU Small Finance Bank Limited	2.73%
Tata Global Beverages Limited	2.68%
Muthoot Finance Limited	2.47%
Crompton Greaves Consumer Electricals Limited	2.40%
Fedral Bank Limited	2.37%
RBL Bank Limited	2.33%
Divis Laboratories Limited	2.26%
Other Equity	68.51%
MMI, Deposits, CBLO & Others	4.03%







Fund Update:

Exposure to equities has slightly increased to 95.97% from 95.39% and MMI has slightly decreased to 4.03% from 4.61% on MOM basis.

Multiplier fund is predominantly invested in high quality mid cap stocks and maintains a well diversified portfolio with investments made across various sectors.

Date of Inception: 09-Mar-12

OBJECTIVE: To provide long-term wealth creation by actively managing portfolio through investment in selective businesses. Fund will not invest in businesses that provide goods or services in gambling, lottery /contests, animal produce, liquor, tobacco, entertainment like films or hotels, banks and financial institutions.

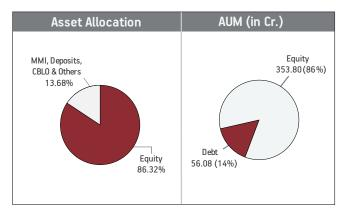
STRATEGY: To build and actively manage a well-diversified equity portfolio of value and growth driven fundamentally strong companies by following a research-focused investment approach. Equity investments in companies will be made in strict compliance with the objective of the fund. The fund will not invest in banks and financial institutions and companies whose interest income exceeds 3% of total revenues. Investment in leveraged-firms is restrained on the provision that heavily indebted companies ought to serve a considerable amount of their revenue in interest payments.

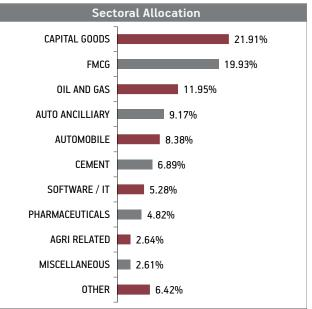
NAV as on 28th February 2020: ₹27.9448

Asset held as on 28th February 2020: ₹409.88 Cr

FUND MANAGER: Mr. Trilok Agarwal

SECURITIES	Holding
EQUITY	86.32%
Reliance Industries Limited	7.88%
Procter And Gamble Hygiene And Health Care Limited	3.52%
3M India Ltd	3.49%
Hindustan Unilever Limited	3.36%
Larsen & Toubro Limited	2.81%
Maruti Suzuki India Limited	2.79%
Endurance Technologies Limited	2.48%
Whirlpool of India Limited	2.48%
ACC Limited	2.46%
Crompton Greaves Consumer Electricals Limited	2.30%
Other Equity	52.74%
MMI, Deposits, CBLO & Others	13.68%





Fund Update:

Exposure to equities has increased to 86.32% from 85.12% and MMI has decreased to 13.68% from 14.88% on a MOM basis.

Pure Equity fund maintains a diversified portfolio across various sectors excluding Media, Financial and Liquor sector.

Value & Momentum Fund SFIN No.ULIF02907/10/11BSLIVALUEM109

About The Fund

OBJECTIVE: To provide long-term wealth maximization by managing a well-diversified equity portfolio predominantly comprising of deep value stocks with strong price and earnings momentum.

STRATEGY: To build and manage a well-diversified equity portfolio of value and momentum driven stocks by following a prudent mix of qualitative and quantitative investment factors. This strategy has outperformed the broader market indices over long-term. The fund would seek to identify companies, which have attractive business fundamentals, competent management and prospects of robust future growth and are yet available at a discount to their intrinsic value and display good momentum. The fund will also maintain reasonable levels of liquidity.

NAV as on 28th February 2020: ₹18.8348

Asset held as on 28th February 2020: ₹377.28 Cr

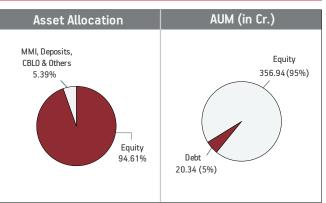


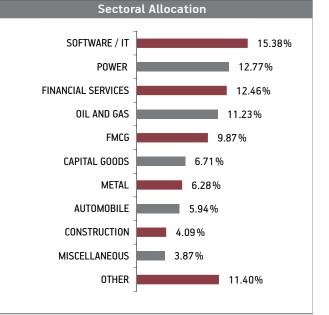
SECURITIES	Holding
EQUITY	94.61%
Colgate Palmolive India Limited	4.72%
Power Grid Corporation of India Limited	4.62%
Muthoot Finance Limited	4.54%
NTPC Limited	3.90%
Rites Limited	3.87%
Mphasis Limited	3.82%
CESC Limited	3.56%
ITC Limited	3.28%
Infosys Limited	3.19%
Sonata Software Limited	2.94%
Other Equity	56.17%
MMI, Deposits, CBI 0 & Others	5 3 9 %

BENCHMARK: BSE 100 & Crisil Liquid Fund Index

Date of Inception: 09-Mar-12







Fund Update:

Exposure to equities has decreased to 94.61% from 97.52% and MMI has increased to 5.39% from 2.48% on a MOM basis.

Value & Momentum fund is predominantly invested in quality midcap stocks complying with value criteria.

Date of Inception: 24-Sep-15

OBJECTIVE: To provide capital appreciation by investing in a portfolio of equity shares that form part of a capped nifty Index.

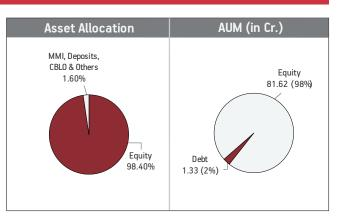
STRATEGY: To invest in all the equity shares that form part of the Capped Nifty in the same proportion as the Capped Nifty. The Capped Nifty Index will have all 50 companies that form part of Nifty index and will be rebalanced on a quarterly basis. The index composition will change with every change in the price of Nifty constituents. Rebalancing to meet the capping requirements will be done on a quarterly basis.

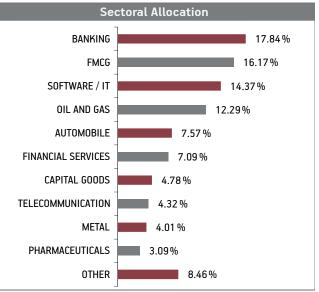
NAV as on 28th February 2020: ₹13.5322

Asset held as on 28th February 2020: ₹82.95 Cr

SECURITIES	Holding
EQUITY	98.40%
Reliance Industries Limited	8.65%
HDFC Bank Limited	6.42%
Infosys Limited	6.19%
ITC Limited	5.53%
Hindustan Unilever Limited	4.99%
Housing Development Finance Corporation	4.82%
Tata Consultancy Services Limited	4.82%
Larsen & Toubro Limited	4.71%
ICICI Bank Limited	4.13%
Bharti Airtel Limited	3.76%
Other Equity	44.39%
MMI, Deposits, CBLO & Others	1.60%

FUND MANAGER: Mr. Deven Sangoi





Exposure to equities has increased to 98.40% from 97.66% and MMI has decreased to 1.60% from 2.34% on a MOM basis.

Capped Nifty Index fund continues to be invested in all equity shares forming part of the nifty index.

Date of Inception: 24-Sep-15

Rating Profile

AA 5.15%

15.29%

7.23

11.67%

11.60%

10.25%

4.59%

4.21%

4.02%

3.22%

3.01%

3.95%

Sovereign

71.54%

28.19%

OBJECTIVE: To provide capital appreciation by investing in a suitable mix of cash, debt and equities. The investment strategy will involve a flexible policy for allocating assets among equities, bonds and cash.

STRATEGY: To appropriately allocate money between equity, debt and money market instruments, to take advantage of the movement of asset prices resulting from changing financial and economic conditions.

NAV as on 28th February 2020: ₹15.8138

Asset held as on 28th February 2020: ₹166.73 Cr

FUND MANAGER: Mr. Trilok Agarwal (Equity), Ms. Richa Sharma (Debt)

G-Secs

48.28%

Sectoral Allocation

AAA

23.30%

Asset Allocation

MMI, Deposits, CBL0 & Others

12.52%

NCD 23.64%

BANKING

SOFTWARE / IT

OIL AND GAS

CAPITAL GOODS

AUTOMOBILE

CEMENT

OTHER

Maturity (in years)

FINANCIAL SERVICES

TELECOMMUNICATION

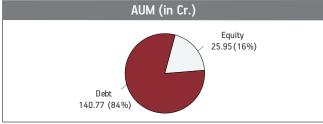
PHARMACEUTICALS

FMCG

Equity

15.57%

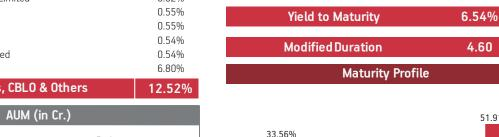
SECURITIES	Holding
GOVERNMENT SECURITIES	48.28%
364 Days TBill (MD 04/06/2020) 7.50% GOI 2034 (10/08/2034)	14.80% 6.38%
6.68% GOI 2031 (MD 17/09/2031)	6.00%
7.95% GOI 2032 (28/08/2032) 8.17% GOI 2044 (MD 01/12/2044)	4.67% 3.47%
9.16% State Developement -Rajasthan 2028	
SPL SDL (MD 18/10/2 7.59% GOI 2026 (MD 11/01/2026)	3.39%
8.24% GOI 2028 (MD 11/01/2028)	3.18% 1.62%
0% STRIPS GOI 2033(MD 10/11/2028)	1.39%
0% STRIPS GOI 2033(MD 10/05/2029) Other Government Securities	1.35% 2.02%
CORPORATE DEBT	23.64%
8.51% NABARD NCD (MD 19/12/2033) Series LTIF 3C	6.62%
8.70% Power Grid Corporation NCD (MD 15/07/2028) [C]	3.27%
7.89% Can Fin Homes Ltd. NCD Md (18/05/2022) Series 6	3.07%
7.69% BPCL Ltd NCD (MD 16/01/2023)-2018–Series I	2.48%
9.475% Aditya Birla Finance Ltd NCD G-8	
(MD 18/03/2022)	1.91%
8.55% HDFC Ltd NCD (MD 27/03/2029)	1.83%
8.05% Repco Home Finance Ltd NCD Series 4	
(MD 03/08/2020)	1.21%
8.40% Power Grid Corporation NCD (MD 27/05/2030) [L]	0.78%
LIC Housing Finance Ltd. ZCB Opt-1 (MD 25/03/2021)	0.72%
8.45% HDFC Ltd. NCD MD (18/05/2026) (Series P - 012)	0.65%
Other Corporate Debt	1.09%
EQUITY	15.57%
HDFC Bank Limited Reliance Industries Limited	1.41% 1.36%
ICICI Bank Limited	1.15%
Housing Development Finance Corporation	1.13%
Infosys Limited	0.93%
Tata Consultancy Services Limited	0.62%
Hindustan Unilever Limited	0.55%
Axis Bank Limited Larsen & Toubro Limited	0.55% 0.54%
Kotak Mahindra Bank Limited	0.54%
Other Equity	6.80%
MMI, Deposits, CBL0 & Others	12.52%
AUM (in Cr.)	



Exposure to equities has decreased to 15.57% from 17.06% and MMI has increased to 12.52% from 10.00% on a MOM basis.

Asset Allocation fund continues to be predominantly invested in large cap stocks and highest rated fixed income instruments.

Refer annexure for complete portfolio details.



Fund Update:



Aditya Birla Sun Life Insurance Company Limited | adityabirlasunlifeinsurance.com

MNC Fund

About The Fund

Date of Inception: 15-Feb-19

OBJECTIVE: To provide capital appreciation by investing in equity and equity related instruments of multi-national companies.


STRATEGY: The fund will predominantly invest in companies where FII / FDI and MNC parent combined holding is more than 50%. This theme has outperformed the broader market indices over long-term. The companies chosen are likely to have above average growth, enjoy distinct competitive advantages, and have superior financial strengths. The fund will also invest in high quality money market instruments and maintain adequate liquidity.

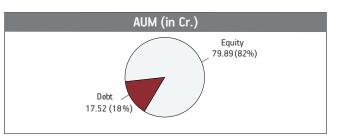
NAV as on 28th February 2020: ₹10.5215

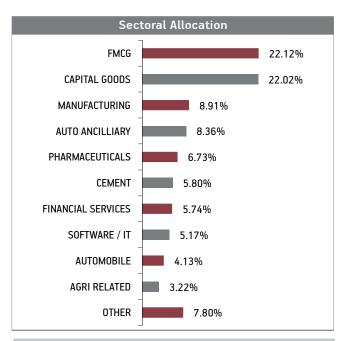
Asset held as on 28th February 2020: ₹ 97.40 Cr

FUND MANAGER: Mr. Trilok Agarwal (Equity), Ms. Richa Sharma (Debt)

SECURITIES	Holding
EQUITY	82.02%
Honeywell Automation India Ltd	5.33%
Nippon Life India Assets Management Ltd	4.70%
3M India Ltd	4.68%
Hindustan Unilever Limited	4.06%
Maruti Suzuki India Limited	3.39%
ABB India Limited	2.98%
Procter And Gamble Hygiene And Health Care Limited	2.82%
Basf India Limited	2.65%
United Breweries Limited	2.61%
Nestle India Limited	2.56%
Other Equity	46.24%
MMI. Deposits. CBLO & Others	17.98%







Fund Update:

Exposure to equities has slightly decreased to 82.02% from 82.75% and MMI has slightly increased to 17.98% from 17.25% on a MOM basis.

MNC Fund predominantly invests in companies where $\mathsf{FII}/\mathsf{FDI}$ and MNC parent combined holding is above 50%.

OBJECTIVE: To optimise the participation in an actively managed well-diversified equity portfolio of fundamentally strong blue chip companies while using debt instruments and derivatives to lock-in capital appreciations. The use of derivatives will be for hedging purposes only and as approved by the IRDA.

STRATEGY: To dynamically manage the allocation between equities and fixed income instruments, while using derivatives when necessary and for hedging purposes only. The equity investment strategy will revolve around building and actively managing a well-diversified equity portfolio of value & growth driven fundamentally strong blue chip companies by following a research-focused investment approach. On the fixed income side, investments will be made in government securities, high rated corporate bonds and money market instruments.

NAV as on 28th February 2020: ₹21.1148

Asset held as on 28th February 2020: ₹385.66 Cr

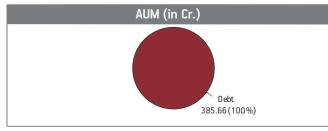
FUND MANAGER: Mr. Deven Sangoi (Equity), Ms. Richa Sharma (Debt)

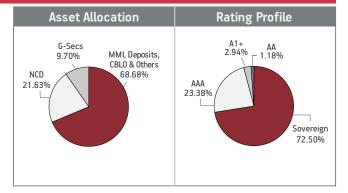
SECURITIES	Holding
GOVERNMENT SECURITIES	9.70%
6.65% GOI 2020 (MD 09/04/2020)	6.49%
7.80% GOI (MD 03/05/2020)	2.64%
8.15% GOI 2022 (MD 11/06/2022)	0.56%

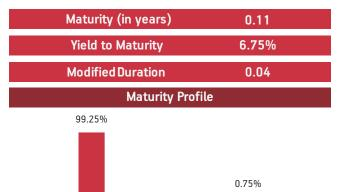
CORPORATE DEBT	21.63%
8.65% Larsen & Tubro Ltd. Reset 8.95% (MD 26/05/2020)	3.92%
7.93% Power Grid Corporation NCD (MD 20/05/2020) [D]	3.90%
9.30% Power Grid Corpn. of India Ltd. NCD (MD 28/06/2020)	2.62%
8.68% LIC Housing Finance Ltd. NCD (MD 30/03/2020)	2.44%
8.37% NABARD NCD (MD 22/06/2020) 16C	2.19%
Rural Electrification Corpn Ltd ZCB (MD 15/12/2020)	1.70%
8.78% NTPC Ltd NCD (MD 09/03/2020)	1.30%
8.75% Reliance Industries Ltd NCD (MD 07/05/2020)	1.04%
8.50% Indiabulls Housing Finance Ltd NCD	
SR I-010 (MD 27/03/	1.04%
7.20% HDFC Ltd NCD (Md 01/09/2020)	0.78%
Other Corporate Debt	0.70%











Fund Update:

Less than 2 years

Exposure to G-secs has decreased to 9.70% from 18.31%, NCD has decreased to 21.63% from 27.96% and MMI has increased to 68.68% from 53.73% on a MOM basis.

2 to 7 years

Platinum Premier fund continues to be predominantly invested in large cap stocks and highest rated fixed income instruments.

Refer annexure for complete portfolio details.

Date of Inception: 15-Feb-10

OBJECTIVE: To optimize the participation in an actively managed well-diversified equity portfolio of fundamentally strong blue chip companies while using debt instruments and derivatives to lock-in capital appreciations. The use of derivatives will be for hedgingpurposes only and as approved by the IRDA.

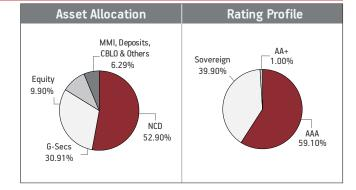
STRATEGY: To dynamically manage the allocation between equities and fixed income instruments, while using derivatives when necessary and for hedging purposes only. The equity investment strategy will revolve around building and actively managing awell-diversified equity portfolio of value & growth driven fundamentally strong blue-chipcompanies by following a research-focused investment approach. On the fixed income side, investments will be made in government securities, high rated corporate bonds and money market instruments.

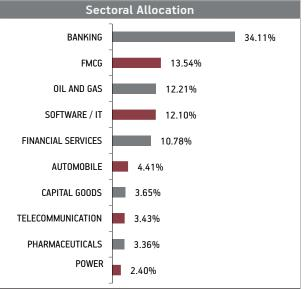
NAV as on 28th February 2020: ₹19.0095

Asset held as on 28th February 2020: ₹571.98 Cr

FUND MANAGER: Mr. Deven Sangoi (Equity), Ms. Richa Sharma (Debt)

SECURITIES	Holding
GOVERNMENT SECURITIES	30.91%
8.12% GOI 2020 (MD 10/12/2020) 364 Days TBill (MD 03/09/2020) 8.27% GOI 2020 (MD 09/06/2020) 7.80% GOI (MD 03/05/2020)	12.41% 8.52% 4.86% 1.94%
8.43% State Developement -Kerala 2020 (MD 10/11/2020) 8.42% State Developement -Andhra Pradesh 2020	0.89%
(MD 25/08/2020) 0% STRIPS GOI 2033(MD 10/05/2020) 0% STRIPS GOI 2033(MD 10/11/2020)	0.89% 0.71% 0.70%
CORPORATE DEBT	52.90%
8.85% Power Grid Corpn. of India Ltd. NCD (MD 19/10/2020) Rural Electrification Corpn Ltd ZCB (MD 15/12/2020) 8.78% Power Finance Corpn. Ltd. NCD (MD 15/11/2020) 8.93% Power Grid Corporation of India Ltd NCD (MD 20/10/2020) 8.67% LIC Housing Finance Ltd. NCD (MD 26/08/2020) 8.40% Larsen & Toubro Ltd NCD (MD 24/09/2020) 6.98% NABARD NCD (MD 30/09/2020) 186 8.35% LIC Housing Finance Ltd. NCD (MD 23/10/2020) 7.50% ICICI Home Finance Company Ltd NCD (MD 26/06/2020) 8.49% NHPC Ltd NCD (MD 26/11/2020) (SR S1) Other Corporate Debt	4.53% 4.45% 4.44% 4.43% 4.42% 4.39% 3.81% 3.51% 2.31% 11.95%
EQUITY HDFC Bank Limited ICICI Bank Limited Reliance Industries Limited Housing Development Finance Corporation Infosys Limited ITC Limited Tata Consultancy Services Limited Kotak Mahindra Bank Limited Hindustan Unilever Limited Asian Paints Limited Other Equity	9.90% 1.17% 1.09% 0.98% 0.78% 0.56% 0.56% 0.43% 0.39% 0.39% 2.91%
MMI, Deposits, CBLO & Others	6.29%





Maturity (in years)	0.59
Yield to Maturity	5.81%
Modified Duration	0.44



Fund Update:

Exposure to equities has decreased to 9.90% from 10.40% and MMI has decreased to 6.29% from 14.25% on a MOM basis.

Platinum advantage fund continues to be predominantly invested in large cap stocks and highest rated fixed income instruments.

Refer annexure for complete portfolio details.

Equity 56.65(10%)

Debt 515.32 (90%)

Date of Inception: 20-Sep-10


OBJECTIVE: To optimise the participation in an actively managed well-diversified equity portfolio of fundamentally strong blue chip companies while using debt instruments and derivatives to lock-in capital appreciations. The use of derivatives will be for hedging purposes only and as approved by the IRDA.


STRATEGY: To dynamically manage the allocation between equities and fixed income instruments, while using derivatives when necessary and for hedging purposes only. The equity investment strategy will revolve around building and actively managing a well-diversified equity portfolio of value & growth driven fundamentally strong blue-chip companies by following a research-focused investment approach. On the fixed income side, investments will be made in government securities, high rated corporate bonds and money market instruments.

NAV as on 28th February 2020: ₹20.8649

Asset held as on 28th February 2020: ₹59.08 Cr

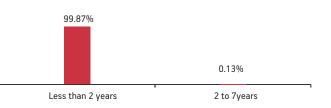
CECUDITIES	Uoldina
SECURITIES	Holding
GOVERNMENT SECURITIES	16.62%
0% STRIPS GOI 2033(MD 10/05/2021)	6.55%
7.80% GOI (MD 11/04/2021)	5.37%
8.79% GOI 2021 (MD 08/11/2021)	2.94%
8.66% State Developement -Andhra Pradesh 2021	
(MD 06/07/2021)	1.76%
CORPORATE DEBT	67.11%
8.54% NHPC Ltd NCD (MD 26/11/2021) (SR S2)	8.79%
8.44% REC. Ltd. NCD (MD 04/12/2021)	8.78%
7.48% Benett Coleman & Co Ltd NCD (MD 26/04/2021)	8.59%
8.93% Power Grid Corporation of India Ltd NCD	
(MD 20/10/2021)	7.94%
8.60% India Infradebt Ltd NCD (MD 08/01/2021) Series I	7.25%
9.36% Power Finance Corpn. Ltd. NCD (MD 01/08/2021)	6.17%
9.57% IRFC NCD (MD 31/05/2021)	5.29%
9.15% Export Import Bank of India NCD (MD 08/03/2021)	3.48%
8.39% NABARD NCD (MD 19/07/2021) Series 19D	3.48%
7.17% NHAI NCD Md (23/12/2021)	3.44%
Other Corporate Debt	3.89%







Maturity Profile



Fund Update:

Exposure to G-secs has slightly increased to 16.62% from 16.58% and MMI has slightly decreased to 16.26% from 16.37% on a MOM basis.

Foresight single pay fund continues to be predominantly invested in large cap stocks and highest rated fixed income instruments.

Refer annexure for complete portfolio details.

Date of Inception: 22-Feb-11

OBJECTIVE: To optimise the participation in an actively managed well-diversified equity portfolio of fundamentally strong blue chip companies while using debt instruments and derivatives to lock-in capital appreciations. The use of derivatives will be for hedging purposes only and as approved by the IRDA.

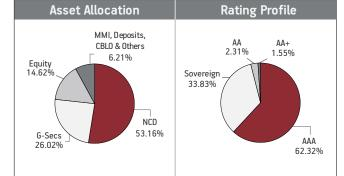
STRATEGY: To dynamically manage the allocation between equities and fixed income instruments, while using derivatives when necessary and for hedging purposes only. The equity investment strategy will revolve around building and actively managing a well-diversified equity portfolio of value & growth driven fundamentally strong blue-chip companies by following a research-focused investment approach. On the fixed income side, investments will be made in government securities, high rated corporate bonds and money market instruments.

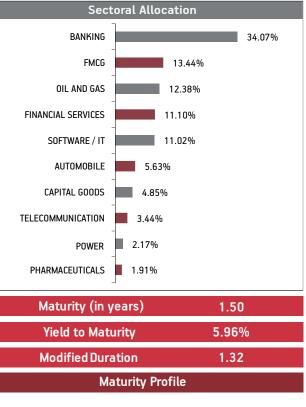
NAV as on 28th February 2020: ₹18.7364

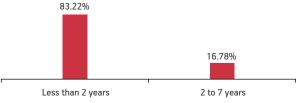
Asset held as on 28th February 2020: ₹1765.50 Cr

FUND MANAGER: Mr. Deven Sangoi (Equity), Ms. Richa Sharma (Debt)

SECURITIES	Holding
GOVERNMENT SECURITIES	26.02%
8.79% GOI 2021 (MD 08/11/2021) 7.94% GOI Bond 24-05-2021 7.80% GOI (MD 11/04/2021) 8.12% GOI 2020 (MD 10/12/2020)	4.83% 3.93% 3.65% 3.18%
8.66% State Developement -Andhra Pradesh 2021 (MD 06/07/2021) 8.20% GOI (MD 15/02/2022) 6.65% Fertiliser GOI Bond 2023 (MD 29/01/2023) 8.15% GOI 2022 (MD 11/06/2022) 8.56% State Developement -Andhra Pradesh 2021	1.41% 0.96% 0.75% 0.60%
(MD 10/08/2021) 0% STRIPS GOI 2033(MD 10/11/2021) Other Government Securities	0.59% 0.43% 5.70%
CORPORATE DEBT	53.16%
9.57% IRFC NCD (MD 31/05/2021) 8.33% NTPC Ltd NCD (MD 24/02/2021)-Series 59 7.48% Benett Coleman & Co Ltd NCD (MD 26/04/2021) 8.44% REC. Ltd. NCD (MD 04/12/2021)	5.07% 2.88% 2.59% 2.35%
8.55% Power Finance Corpn. Ltd. NCD (09/12/2021) Series 124 8.54% NHPC Ltd NCD (MD 26/11/2021) (SR S2) 9.75% Larsen & Toubro Ltd NCD (MD 11/04/2022)	2.30% 2.06%
Stepup Forrati LIC Housing Finance Ltd. ZCB Opt-1 (MD 25/03/2021) 9.61% Power Finance Corporation Ltd (MD 29/06/2021) Rural Electrification Corpn Ltd ZCB (MD 15/12/2020) Other Corporate Debt	1.52% 1.49% 1.39% 1.35% 30.18%
EQUITY	14.62%
HDFC Bank Limited ICICI Bank Limited Reliance Industries Limited Housing Development Finance Corporation ITC Limited Infosys Limited Kotak Mahindra Bank Limited Larsen & Toubro Limited Tata Consultancy Services Limited Bajaj Finance Limited Other Equity MMI, Deposits, CBLO & Others	1.58% 1.46% 1.32% 1.08% 0.92% 0.91% 0.88% 0.71% 0.70% 0.54% 4.53% 6.21%
AUM (in Cr.)	0.21%
Equity 258.13(15%) Debt	







Fund Update:

Exposure to equities has decreased to 14.62% from 15.32% and MMI has decreased to 6.21% from 7.95% on a MOM basis.

Foresight 5 pay fund continues to be predominantly invested in large cap stocks and highest rated fixed income instruments.

Refer annexure for complete portfolio details.

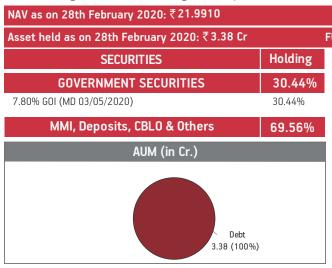
1507.37 (85%)

Date of Inception: 22-Feb-11

Date of Inception: 16-Dec-09

OBJECTIVE: To optimize the participation in an actively managed well-diversified equity portfolio of fundamentally strong blue chip companies which using debt instruments and derivatives to ensure capital protection after five years. The use of derivatives will be for hedging purposes only and as approved by the IRDA.

STRATEGY: To dynamically manage the allocation between equities and fixed income instruments, while using derivatives when necessary and for hedging purposes only. The equity investment strategy will revolve around building and actively managing a well-diversified equity portfolio of value & growth driven fundamentally strong blue-chip companies by following a research-focused investment approach. On the fixed income side, investments will be made in government securities, high rated corporate bonds and money market instruments.



FUND MANAGER: Mr. Deven Sangoi (Equity), Ms. Richa Sharma (Debt) Asset Allocation Rating Profile G-Secs 30.44% German (CBLO & Others) G9.56% 69.56% Sovereign 100.00% Sovereign 100.00%

Maturity (in years)	0.06
Yield to Maturity	6.71%



Fund Update:

Exposure to G-secs has increased to 30.44% from 7.66% and MMI has decreased to 69.56% from 88.60% on a MOM basis.

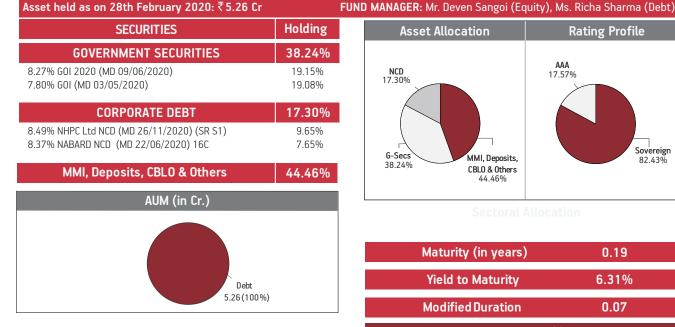
Titanium I fund continues to be predominantly invested in large cap stocks and highest rated fixed income instruments.

Date of Inception: 16-Mar-10

OBJECTIVE: To optimize the participation in an actively managed well-diversified equity portfolio of fundamentally strong blue chip companies which using debt instruments and derivatives to ensure capital protection after five years. The use of derivatives will be for hedging purposes only and as approved by the IRDA.

STRATEGY: To dynamically manage the allocation between equities and fixed income instruments, while using derivatives when necessary and for hedging purposes only. The equity investment strategy will revolve around building and actively managing a well-diversified equity portfolio of value & growth driven fundamentally strong blue-chip companies by following a research-focused investment approach. On the fixed income side, investments will be made in government securities, high rated corporate bonds and money market instruments.

NAV as on 28th February 2020: ₹21.4586



Maturity Profile



Less than 2 years

Fund Update:

Exposure to G-secs has increased to 38.24% from 37.94%, NCD has slightly increased to 17.30% from 17.14% MMI has slightly decreased to 44.46% from 44.92% on a MOM basis.

Titanium II fund continues to be predominantly invested in large cap stocks and highest rated fixed income instruments:

OBJECTIVE: To optimize the participation in an actively managed well-diversified equity portfolio of fundamentally strong blue chip companies which

using debt instruments and derivatives to ensure capital protection after five years. The use of derivatives will be for hedging purposes only and as approved by the IRDA.

STRATEGY: To dynamically manage the allocation between equities and fixed income instruments, while using derivatives when necessary and for hedging purposes only. The equity investment strategy will revolve around building and actively managing a well-diversified equity portfolio of value & growth driven fundamentally strong blue-chip companies by following a research-focused investment approach. On the fixed income side, investments will be made in government securities, high rated corporate bonds and money market instruments.

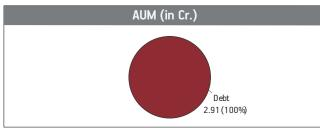
NAV as on 28th February 2020: ₹19.6924

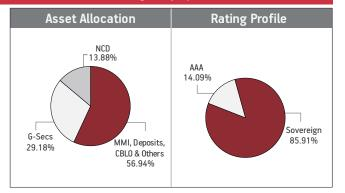
Asset held as on 28th February 2020: ₹2.91 Cr

FUND MANAGER: Mr. Deven Sangoi (Equity), Ms. Richa Sharma (Debt)

Date of Inception: 16-Jun-10

SECURITIES	Holding
GOVERNMENT SECURITIES	29.18%
7.80% GOI (MD 03/05/2020) 8.27% GOI 2020 (MD 09/06/2020)	17.24% 11.94%
CORPORATE DEBT	13.88%
8.95% LIC Housing Finance Ltd NCD (MD 15/09/2020)	6.97%
8.37% NABARD NCD (MD 22/06/2020) 16C	6.91%
MMI, Deposits, CBLO & Others	56.94%











Less than 2 years

Fund Update:

Exposure to G-secs has increased to 29.18% from 27.92% and MMI has decreased to 56.94% from 58.81% on a MOM basis.

Titanium III fund continues to be predominantly invested in large cap stocks and highest rated fixed income instruments.

Date of Inception: 12-Mar-03

SOV

52.66%

OBJECTIVE: The objective of this Investment Fund Option is to generate consistent returns through active management of fixed income portfolio and focus on creating long-term equity portfolio, which will enhance yield of composite portfolio with minimum risk.

STRATEGY: To invest in fixed income securities with marginal exposure to equity up to 10% at low level of risk. This product is suitable for those who want to preserve their capital and earn steady return on investment through higher exposure to debt securities.

NCD 35.51%

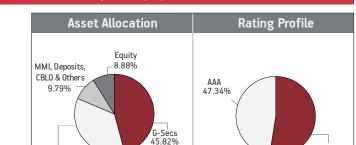
NAV as on 28th February 2020: ₹ 39.5224

Pension Nourish

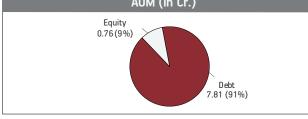
BENCHMARK: BSE 100, Crisil Composite Bond Fund Index & Crisil Liquid Fund Index

Asset held as on 28th February 2020: ₹8.57 Cr FUND MANAGER: Mr. Sandeep Jain (Equity), Ms. Richa Sharma (Debt)

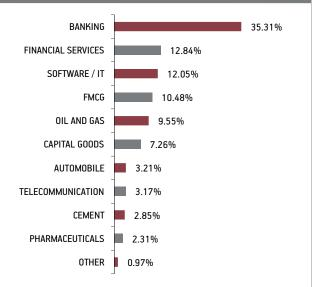
BM



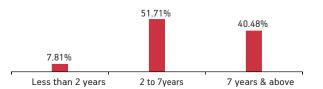
SECURITIES	Holding
GOVERNMENT SECURITIES	45.82%
8.33% GOI 2026 (MD 09/07/2026)	19.21%
8.28% GOI 2027 (MD 21/09/2027) 9.95% Food Corporation of India NCD	7.71%
(MD 07/03/2022)	6.25%
7.50% GOI 2034 (10/08/2034)	6.20%
8.30% GOI 2040 (MD 02/07/2040) 7.59% GOI 2026 (MD 11/01/2026)	2.71% 2.41%
8.24% GOI 2033 (MD 10/11/2033)	1.31%
CORPORATE DEBT	35.51%
8.55% HDFC Ltd NCD (MD 27/03/2029)	8.89%
8.40% Nuclear Power Corp of India Ltd (D) (MD 28/11/2028) SE	8.87%
8.00% Reliance Jio Infocomm Ltd NCD (MD 16/04/2023)	6.10%
9.37% Power Finance Corporation Ltd NCD	
(MD 19/08/2024) 10.70% IRFC NCD (MD 11/09/2023)	5.17% 3.99%
9.15% Export Import Bank of India NCD (MD 05/09/2022)	2.48%
8.49% NTPC Ltd Bonus NCD Part Redemption MD	
(25/03/2025) (FV)	0.01%
EQUITY	8.88%
HDFC Bank Limited Housing Development Finance Corporation	1.17% 0.88%
ICICI Bank Limited	0.80%
Reliance Industries Limited	0.74%
Infosys Limited	0.54%
ITC Limited	0.45%
Tata Consultancy Services Limited Kotak Mahindra Bank Limited	0.44% 0.44%
Crompton Greaves Consumer Electricals Limited	0.33%
Axis Bank Limited	0.33%
Other Equity	2.78%
MMI, Deposits, CBL0 & Others	9.79%
AUM (in Cr.)	
Equity	



Sectoral Allocation



Maturity (in years)	6.70
Yield to Maturity	6.67%
Modified Duration	4.65
Maturity Profi	ile



Fund Update:

Exposure to equities has decreased to 8.88% from 9.35% and MMI has decreased to 9.79% from 10.59% on a MOM basis.

Pension nourish fund continues to be predominantly invested in highest rated fixed income instruments.

Refer annexure for complete portfolio details.

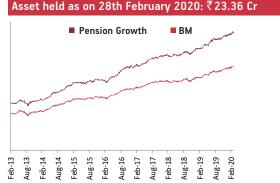
Date of Inception: 18-Mar-03

OBJECTIVE: This Investment Fund Option helps you grow your capital through enhanced returns over a medium to long term period through investments in equity and debt instruments, thereby providing a good balance between risk and return. This Investment Fund Option is suitable for those who want to earn a higher return on investment through balanced exposure to equity and debt securities.

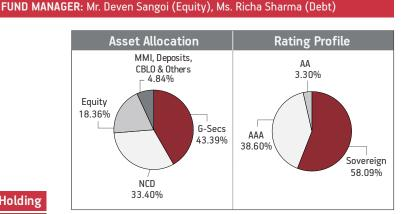
STRATEGY: To earn capital appreciation by maintaining diversified equity portfolio and seek to earn regular return on the fixed income portfolio by active management resulting in wealth creation for policyholders.

NAV as on 28th February 2020: ₹50.7890

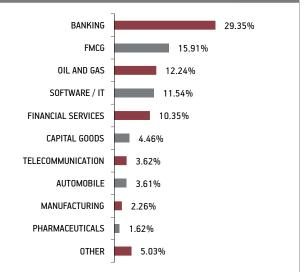
BENCHMARK: BSE 100, Crisil Composite Bond Fund Index & Crisil Liquid Fund Index



Holding SECURITIES 43.39% **GOVERNMENT SECURITIES** 12.83% 7.50% GOI 2034 (10/08/2034) 7.59% GOI 2029 (MD 20/03/2029) 10.24% 6.17% GOI (MD 15/07/2021) 8.65% 8.24% GOI 2033 (MD 10/11/2033) 7.23% 8.28% GOI 2027 (MD 21/09/2027) 1.26% 8.17% GOI 2044 (MD 01/12/2044) 1.24% 8.83% GOI 2023 (MD 25/11/2023) 1.08% 6.01% GOI 2028 (MD 25/03/2028) 0.85% **CORPORATE DEBT** 33.40% 9.37% Power Finance Corporation Ltd NCD (MD 19/08/2024) 7.11% 7.52% NHPC Ltd NCD SR-V2 STRRP A (MD 06/06/2023) 6.19% HDFC Ltd. ZCB (MD 10/05/2021)Series P-010 5.97% 9.24% LIC Housing Finance Ltd NCD (MD 30/09/2024) 4.73% 8.30% REC. Ltd. NCD (MD 10/04/2025) 2.76% 7.89% Can Fin Homes Ltd. NCD MD (18/05/2022) Series 6 2.63% 8.51% NABARD NCD (MD 19/12/2033) Series LTIF 3C 142% 8.70% Power Finance Corporation Ltd. NCD (MD 14/05/2025) 1.40% 9.70% L&T Infra Debt Fund Ltd NCD (MD 10/06/2024) Option 1.19% 18.36% EOUITY 2.10% HDFC Bank Limited 2.03% **Reliance Industries Limited** 1.90% Housing Development Finance Corporation Infosys Limited 1.31% **ICICI Bank Limited** 1.16% Kotak Mahindra Bank Limited 1.10% Asian Paints Limited N 96% Nestle India Limited 0.88% Larsen & Toubro Limited 0.82% Tata Consultancy Services Limited 0.81% Other Equity 5.31% MMI, Deposits, CBLO & Others 4.84% AUM (in Cr.) Equity 4.29(18%)

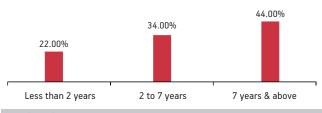


Sectoral Allocation



Maturity (in years)	7.19
Yield to Maturity	6.48%
Modified Duration	4.80

Maturity Profile



Fund Update:

Exposure to equities has decreased to 18.36% from 19.30% and MMI has decreased to 4.84% from 5.73% on a MOM basis.

Pension growth fund continues to be predominantly invested in highest rated fixed income instruments.

Debt

19.07 (82%)

Aditya Birla Sun Life Insurance Company Limited | adityabirlasunlifeinsurance.com

OBJECTIVE: This Investment Fund Option helps build your capital and generate better returns at moderate level of risk, over a medium or long-term period through a proper balance of investment in equity and debt.

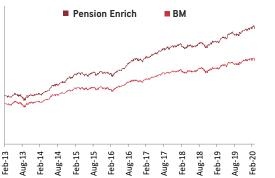
STRATEGY: To generate better return with moderate level of risk through active management of fixed income portfolio and focus on creating a long-term equity portfolio, which will enhance yield of the composite portfolio with low level of risk.

NAV as on 28th February 2020: ₹ 59.9025

BENCHMARK: BSE 100, Crisil Composite Bond Fund Index & Crisil Liquid Fund Index

Asset held as on 28th February 2020: ₹126.40 Cr

FUND MANAGER: Mr. Trilok Agarwal (Equity), Ms. Richa Sharma (Debt)

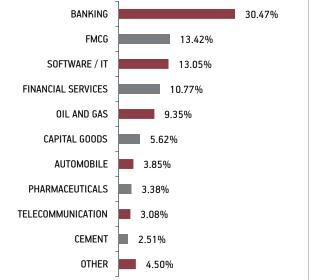


		L Haldin a
	CURITIES	Holding
	ENT SECURITIES	34.76%
8.28% GOI 2027 (MD 21/0 6.17% GOI (MD 15/07/20) 7.59% GOI 2026 (MD 11/0 8.30% GOI 2024 (MD 31/0 9.95% Food Corporation o 8.60% GOI 2028 (MD 02/0 9.15% GOI 2024 (MD 14/0 8.17% GOI 2044 (MD 01/0	21) 1/2026) 2/2042) f India NCD (MD 07/03/2022 6/2028) 1/2024)	10.89% 7.20% 5.03% 4.62% 2.54% 1.78% 1.78% 0.92%
CORP	DRATE DEBT	28.73%
9.25% Power Grid Corpor 8.12% Export Import Bar	ation Ltd NCD (MD 09/03/20 k of India NCD	
(MD 25/04/2031) SR-T02	? s Ltd. NCD (MD 25/04/2022	4.06%) 2.51%
	poration Ltd NCD (MD 25/04/2022	,
	19/12/2033) Series LTIF 30	. ,
8.05% NTPC Ltd NCD (ME		1.70%
10.70% IRFC NCD (MD 11		1.35%
9.02% REC. Ltd. NCD (MD		1.01%
8.55% HDFC Ltd NCD (ME		0.86%
	nd Ltd NCD (MD 28/01/2025	
Other Corporate Debt		3.83%
	QUITY	32.47%
HDFC Bank Limited Reliance Industries Limit	d	3.44% 2.59%
ICICI Bank Limited	eu	2.39%
Housing Development Fir	ance Corporation	2.09%
Infosys Limited		1.94%
Kotak Mahindra Bank Lin		1.24%
Tata Consultancy Service Larsen & Toubro Limited	s Limited	1.19% 1.18%
Axis Bank Limited		1.16%
Hindustan Unilever Limit	ed	1.13%
Other Equity		14.14%
MMI, Depos	its, CBL0 & Others	4.03%
AUM (in Cr.)		
	-	ebt (68%)

Asset Allocation MMI, Deposits, CBL0 & Others 4.03% 28.73% Equity 32.47% Rating Profile AA 3.86% AA 3.86% Sovereign 51.89%

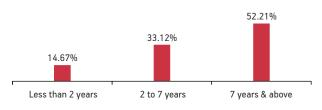
Date of Inception: 12-Mar-03





Maturity (in years)7.19Yield to Maturity6.47%Modified Duration4.69

Maturity Profile



Fund Update:

Exposure to equities has decreased to 32.47% from 34.23% and MMI has increased to 4.03% from 3.26% on a MOM basis.

Pension enrich fund continues to be predominantly invested in large cap stocks and highest rated fixed income instruments.

Liquid Plus Fund	
Government Securities	6.65
364 Days TBill (MD 22/10/2020)	4.38
8.39% State Developement -Rajasthan Uday 2020(MD	
15/03/2020)	2.27
Corporate Debt	49.64
6.77% Larsen & Toubro Ltd NCD (MD 20/08/2020)	6.81
8.53% Power Finance Corpn. Ltd. NCD (MD 24/07/2020)	5.48
11.73% HDFC Ltd NCD (MD 16/09/2020)	4.66
8.50% NHPC Ltd NCD SR-T STRRP B (MD 14/07/2020) 7.5438% Kotak Mahindra Prime Ltd. NCD (MD	4.56
08/01/2021)	3.20
7.20% HDFC Ltd NCD (MD 01/09/2020)	2.73
8.8044% HDB Financial Services Limited NCD (MD	2.66
10/08/2020)	2.42
8.50% IRFC NCD (MD 22/06/2020) 8.80% Rural Electrification Corporation Limited NCD	
(MD 25/1	2.30
8.36% Rural Electrification Corpn. Ltd. NCD (MD	2.29
22/09/2020)	
7.20% IRFC NCD (MD 31/05/2020)	2.27
8.13% Power Grid Corporation NCD (MD 25/04/2020) [A] 8.18% NTPC Ltd NCD (MD 31/12/2020)-Series 58	2.27
8.80% HDFC Ltd. NCD (MD 18/06/2020)Series U-006	1.82
Kotak Mahindra Invst Ltd. ZCB Opt-1 (MD 05/08/2020)	1.76
8.60% LIC Housing Finance Ltd. NCD (MD 22/07/2020)	1.37
8.40% Larsen & Toubro Ltd NCD (MD 24/09/2020)	0.92
8.37% NABARD NCD (MD 22/06/2020) 16C	0.23
8.68% LIC Housing Finance Ltd. NCD (MD 30/03/2020)	0.05
MMI, Deposits, CBLO & Others	43.72
MMI, Deposits, CBLO & Others TREP - 02 Mar 2020	43.72
MMI, Deposits, CBLO & Others TREP - 02 Mar 2020 NABARD CP (MD 03/06/2020)	43.72 10.93 7.56
MMI, Deposits, CBLO & Others TREP - 02 Mar 2020 NABARD CP (MD 03/06/2020) Bharat Heavy Electricals Ltd CP (MD 27/11/2020)	43.72 10.93 7.56 6.51
MMI, Deposits, CBLO & Others TREP - 02 Mar 2020 NABARD CP (MD 03/06/2020) Bharat Heavy Electricals Ltd CP (MD 27/11/2020) Kotak Mahindra Investments Ltd CP (MD 04/02/2021)	43.72 10.93 7.56 6.51 4.26
MMI, Deposits, CBLO & Others TREP - 02 Mar 2020 NABARD CP (MD 03/06/2020) Bharat Heavy Electricals Ltd CP (MD 27/11/2020) Kotak Mahindra Investments Ltd CP (MD 04/02/2021) Axis Bank CD (MD 18/12/2020)	43.72 10.93 7.56 6.51
MMI, Deposits, CBLO & Others TREP - 02 Mar 2020 NABARD CP (MD 03/06/2020) Bharat Heavy Electricals Ltd CP (MD 27/11/2020) Kotak Mahindra Investments Ltd CP (MD 04/02/2021)	43.72 10.93 7.56 6.51 4.26 3.24
MMI, Deposits, CBLO & Others TREP - 02 Mar 2020 NABARD CP (MD 03/06/2020) Bharat Heavy Electricals Ltd CP (MD 27/11/2020) Kotak Mahindra Investments Ltd CP (MD 04/02/2021) Axis Bank CD (MD 18/12/2020) AU Small Finance Bank CD (MD 17/11/2020)	43.72 10.93 7.56 6.51 4.26 3.24 3.23
MMI, Deposits, CBLO & Others TREP - 02 Mar 2020 NABARD CP (MD 03/06/2020) Bharat Heavy Electricals Ltd CP (MD 27/11/2020) Kotak Mahindra Investments Ltd CP (MD 04/02/2021) Axis Bank CD (MD 18/12/2020) AU small Finance Bank CD (MD 17/11/2020) Federal Bank Ltd CD (MD 06/03/2020) 7.50% AU Small Finance Bank FD (MD 18/03/2021) Axis Bank CD (MD 30/07/2020)	43.72 10.93 7.56 6.51 4.26 3.24 3.23 2.26 1.13 1.10
MMI, Deposits, CBLO & Others TREP - 02 Mar 2020 NABARD CP (MD 03/06/2020) Bharat Heavy Electricals Ltd CP (MD 27/11/2020) Kotak Mahindra Investments Ltd CP (MD 04/02/2021) Axis Bank CD (MD 18/12/2020) AU Small Finance Bank CD (MD 17/11/2020) Federal Bank Ltd CD (MD 06/03/2020) 7.50% AU Small Finance Bank FD (MD 18/03/2021) Axis Bank CD (MD 30/07/2020) 7.85% DCB Bank (MD 14/08/2020)	43.72 10.93 7.56 6.51 4.26 3.24 3.23 2.26 1.13 1.10 0.91
MMI, Deposits, CBLO & Others TREP - 02 Mar 2020 NABARD CP (MD 03/06/2020) Bharat Heavy Electricals Ltd CP (MD 27/11/2020) Kotak Mahindra Investments Ltd CP (MD 04/02/2021) Axis Bank CD (MD 18/12/2020) AU Small Finance Bank CD (MD 17/11/2020) Federal Bank Ltd CD (MD 06/03/2020) 7.50% AU Small Finance Bank FD (MD 18/03/2021) Axis Bank CD (MD 30/07/2020) 7.85% DCB Bank (MD 14/08/2020) NABARD CD (MD 05/08/2020)	43.72 10.93 7.56 6.51 4.26 3.24 3.23 2.26 1.13 1.10 0.91 0.44
MMI, Deposits, CBLO & Others TREP - 02 Mar 2020 NABARD CP (MD 03/06/2020) Bharat Heavy Electricals Ltd CP (MD 27/11/2020) Kotak Mahindra Investments Ltd CP (MD 04/02/2021) Axis Bank CD (MD 18/12/2020) AU Small Finance Bank CD (MD 17/11/2020) Federal Bank Ltd CD (MD 06/03/2020) 7.50% AU Small Finance Bank FD (MD 18/03/2021) Axis Bank CD (MD 30/07/2020) 7.85% DCB Bank (MD 14/08/2020)	43.72 10.93 7.56 6.51 4.26 3.24 3.23 2.26 1.13 1.10 0.91
MMI, Deposits, CBLO & Others TREP - 02 Mar 2020 NABARD CP (MD 03/06/2020) Bharat Heavy Electricals Ltd CP (MD 27/11/2020) Kotak Mahindra Investments Ltd CP (MD 04/02/2021) Axis Bank CD (MD 18/12/2020) AU Small Finance Bank CD (MD 17/11/2020) Federal Bank Ltd CD (MD 06/03/2020) 7.50% AU Small Finance Bank FD (MD 18/03/2021) Axis Bank CD (MD 30/07/2020) 7.85% DCB Bank (MD 14/08/2020) NABARD CD (MD 05/08/2020)	43.72 10.93 7.56 6.51 4.26 3.24 3.23 2.26 1.13 1.10 0.91 0.44
MMI, Deposits, CBLO & Others TREP - 02 Mar 2020 NABARD CP (MD 03/06/2020) Bharat Heavy Electricals Ltd CP (MD 27/11/2020) Kotak Mahindra Investments Ltd CP (MD 04/02/2021) Axis Bank CD (MD 18/12/2020) Au Small Finance Bank CD (MD 17/11/2020) Federal Bank Ltd CD (MD 06/03/2020) 7.50% AU Small Finance Bank FD (MD 18/03/2021) Axis Bank CD (MD 30/07/2020) 7.85% DCB Bank (MD 14/08/2020) NABARD CD (MD 05/08/2020) Cash & Cash Equivalent	43.72 10.93 7.56 6.51 4.26 3.24 3.23 2.26 1.13 1.10 0.91 0.44
MMI, Deposits, CBLO & Others TREP - 02 Mar 2020 NABARD CP (MD 03/06/2020) Bharat Heavy Electricals Ltd CP (MD 27/11/2020) Kotak Mahindra Investments Ltd CP (MD 04/02/2021) Axis Bank CD (MD 18/12/2020) AU Small Finance Bank LD (MD 17/11/2020) Federal Bank Ltd CD (MD 06/03/2020) 7.50% AU Small Finance Bank FD (MD 18/03/2021) Axis Bank CD (MD 30/07/2020) 7.85% DCB Bank (MD 14/08/2020) NABARD CD (MD 05/08/2020) Cash & Cash Equivalent	43.72 10.93 7.56 6.51 4.26 3.24 3.23 2.26 1.13 1.10 0.91 0.44 2.15
MMI, Deposits, CBLO & Others TREP - 02 Mar 2020 NABARD CP (MD 03/06/2020) Bharat Heavy Electricals Ltd CP (MD 27/11/2020) Kotak Mahindra Investments Ltd CP (MD 04/02/2021) Axis Bank CD (MD 18/12/2020) AU Small Finance Bank D0 (MD 17/11/2020) Federal Bank Ltd CD (MD 06/03/2020) 7.50% AU Small Finance Bank FD (MD 18/03/2021) Axis Bank CD (MD 30/07/2020) 7.85% DCB Bank (MD 14/08/2020) NABARD CD (MD 05/08/2020) Cash & Cash Equivalent Assure Fund Government Securities	43.72 10.93 7.56 6.51 4.26 3.24 3.23 2.26 1.13 2.26 1.13 1.10 0.91 0.44 2.15
MMI, Deposits, CBLO & Others TREP - 02 Mar 2020 NABARD CP (MD 03/06/2020) Bharat Heavy Electricals Ltd CP (MD 27/11/2020) Kotak Mahindra Investments Ltd CP (MD 04/02/2021) Axis Bank CD (MD 18/12/2020) AU Small Finance Bank CD (MD 17/11/2020) Federal Bank Ltd CD (MD 06/03/2020) 7.50% AU Small Finance Bank FD (MD 18/03/2021) Axis Bank CD (MD 30/07/2020) 7.85% DCB Bank (MD 14/08/2020) NABARD CD (MD 05/08/2020) Cash & Cash Equivalent Government Securities 8.12% GOI 2020 (MD 10/12/2020) 364 Days TBill (MD 04/06/2020)	43.72 10.93 7.56 6.51 4.26 3.24 3.23 2.26 1.13 1.10 0.91 0.44 2.15 7.85 2.58 2.00
MMI, Deposits, CBL0 & Others TREP - 02 Mar 2020 NABARD CP (MD 03/06/2020) Bharat Heavy Electricals Ltd CP (MD 27/11/2020) Kotak Mahindra Investments Ltd CP (MD 04/02/2021) Axis Bank CD (MD 18/12/2020) AU Small Finance Bank Ltd CP (MD 17/11/2020) Federal Bank Ltd CD (MD 06/03/2020) 7.50% AU Small Finance Bank FD (MD 18/03/2021) Axis Bank CD (MD 30/07/2020) 7.85% DCB Bank (MD 14/08/2020) NABARD CD (MD 05/08/2020) Cash & Cash Equivalent Government Securities 8.12% Gol 2020 (MD 10/12/2020) 364 Days TBill (MD 04/06/2020) 8.20% 0il Mkt Co GOl Bond 2024 (MD 15/09/2024) 9.23% State Developement -Gujrat 2022	43.72 10.93 7.56 6.51 4.26 3.24 3.23 2.26 1.13 1.10 0.91 0.44 2.15 7.85 2.58
MMI, Deposits, CBL0 & Others TREP - 02 Mar 2020 NABARD CP (MD 03/06/2020) Bharat Heavy Electricals Ltd CP (MD 27/11/2020) Kotak Mahindra Investments Ltd CP (MD 04/02/2021) Axis Bank CD (MD 18/12/2020) AU Small Finance Bank CD (MD 17/11/2020) Federal Bank Ltd CD (MD 06/03/2020) 7.50% AU Small Finance Bank FD (MD 18/03/2021) Axis Bank CD (MD 30/07/2020) 7.85% DCB Bank (MD 14/08/2020) NABARD CD (MD 05/08/2020) Cash & Cash Equivalent Government Securities 8.12% Gol 2020 (MD 10/12/2020) 364 Days TBill (MD 04/06/2020) 8.20% 0il Mkt Co GOI Bond 2024 (MD 15/09/2024)	43.72 10.93 7.56 6.51 4.26 3.24 3.23 2.26 1.13 1.10 0.91 0.44 2.15 7.85 2.58 2.00 1.64
MMI, Deposits, CBLO & Others TREP - 02 Mar 2020 NABARD CP (MD 03/06/2020) Bharat Heavy Electricals Ltd CP (MD 27/11/2020) Kotak Mahindra Investments Ltd CP (MD 04/02/2021) Axis Bank CD (MD 18/12/2020) AU small Finance Bank CD (MD 17/11/2020) Federal Bank Ltd CD (MD 06/03/2020) 7.50% AU Small Finance Bank FD (MD 18/03/2021) Axis Bank CD (MD 30/07/2020) 7.85% DCB Bank (MD 14/08/2020) NABARD CD (MD 05/08/2020) Cash & Cash Equivalent Assure Fund Government Securities 8.12% GOI 2020 (MD 10/12/2020) 364 Days TBill (MD 04/06/2020) 8.20% Oil Mkt Co GOI Bond 2024 (MD 15/09/2024) 9.23% State Developement -Gujrat 2022 (MD 30/03/2022) 9.14% State Developement -Andhra Pradesh 2022	43.72 10.93 7.56 6.51 4.26 3.24 3.23 2.26 1.13 1.10 0.91 0.44 2.15 7.85 2.58 2.00 1.64 1.00

Corporate Debt	77.91
8.50% NABARD NCD SR 19F (MD 31/01/2023)	8.00
8.25% Indian Railway Fin Corp NCD (MD 28/02/2024)	5.36
8.02% BPCL Ltd NCD (MD 11/03/2024)	4.52
HDB Financial Services Limited Series 124 ZCB MD	3.01
29/10/2021 10.90% AU Small Finance Bank Limited NCD (MD	
30/05/2025)	2.89
9.10%Fullerton India Credit Co.Ltd.NCD(15/12/2021)	2.65
S-680pt-II	2.05
8.60% ONGC Petro Additions Limited NCD (MD	2.64
11/03/2022)	2.04
8.20% Power Finance Corporation Ltd NCD (MD	2.63
27/05/2022)	
8.30% GAIL (India) Ltd. NCD 2015-Series-1(A) (MD 23/02/20	2.63
8.05% HDFC Ltd NCD (MD 20/06/2022)	2.62
7.89% Can Fin Homes Ltd. NCD MD (18/05/2022) Series 6	2.59
7.24% Rural Electrification Corpn. Ltd. NCD (MD	2.57
21/10/2021)	2.57
7.10% Power Finance Corporation Ltd NCD (MD	2.57
08/08/2022)	
8.40% Larsen & Toubro Ltd NCD (MD 24/09/2020)	2.56
7.50% Tata Motors Ltd NCD (MD 22/06/2022)	2.56
7.5438% Kotak Mahindra Prime Ltd. NCD (MD 08/01/2021)	2.56

8.37% Rural Electrification Corpn. Ltd. NCD (MD 14/08/2020)	2.55
Housing Developement Finance Corp ZCB SR-Q	254
013(MD09/03/2020)	2.54
8.40% Power Grid Corporation NCD (MD 27/05/2020) [B]	2.54
8.13% Power Grid Corporation NCD (MD 25/04/2020) [A]	2.53
9.75% U.P.Power Corp Series B (MD 20/10/20)	1.92
7.75% Sundaram Home Finance Ltd NCD Series 315	1.56
13/02/2023	1.50
6.93% Ultratech Cement Ltd NCD (MD 25/11/2021)	1.54
7.63% PNB Housing Finance Ltd NCD (MD 15/12/2020)	1.53
8.37% NABARD NCD (MD 22/06/2020) 16C	1.53
HDFC Ltd. ZCB (MD 10/05/2021)Series P-010	1.41
Aditya Birla Fashion & Retail Ltd ZCB S-6 (MD	1.35
11/11/2022)	1.55
	1.05
	1.03
	0.87
	0.54
9.61% Power Finance Corporation Ltd (MD 29/06/2021)	0.53
9.70% Power Finance Corpn. Ltd. NCD (MD 09/06/2021)	0.53
8.00% Britannia Bonus NCD (MD 28/08/2022)	0.004
MMI, Deposits, CBLU & Uthers	14.24
TREP - 02 Mar 2020	5.16
7.50% AU Small Finance Bank FD (MD 18/03/2021)	3.79
Reliance Industries Ltd CP (MD 18/05/2020)	1.50
	14/08/2020) Housing Developement Finance Corp ZCB SR-Q 013 (MD09/03/2020) 8.40% Power Grid Corporation NCD (MD 27/05/2020) [8] 8.13% Power Grid Corporation NCD (MD 25/04/2020) [A] 9.75% U.P.Power Corp Series B (MD 20/10/20) 7.75% Sundaram Home Finance Ltd NCD Series 315 13/02/2023 6.93% Ultratech Cement Ltd NCD (MD 25/11/2021) 7.63% PNB Housing Finance Ltd NCD (MD 15/12/2020) 8.37% NABARD NCD (MD 22/06/2020) 16C HDFC Ltd. ZCB (MD 10/05/2021)Series P-010 Aditya Birla Fashion & Retail Ltd ZCB S-6 (MD 1/11/12022) 9.95% State Bank of India NCD (MD 16/03/2026) Call 16/03/202 9.00% LIC Housing Finance Ltd NCD (MD 23/11/2020) 9.75% Tata Motors Ltd NCD (MD 24/05/2020) 9.60% Hindalco Industries Ltd. NCD (MD 02/08/2022) 9.61% Power Finance Corporation Ltd (MD 29/06/2021) 9.70% Power Finance Corporation Ltd (MD 29/06/2021) 9.70% Birtannia Bonus NCD (MD 28/08/2022) 9.61% Deposits, CBLO & Others TREP - 02 Mar 2020 7.50% AU Small Finance Bank FD (MD 18/03/2021)

 7.50% AU Small Finance Bank FD (MD 18/03/2021)
 3.79

 Reliance Industries Ltd CP (MD 18/05/2020)
 1.50

 8.10% Ujjivan Small Finance Bank-FD (MD 25/09/2020)
 0.99

 Cash & Cash Equivalent
 2.80

Income Advantage Fund

Government Securities	45.32
7.57% GOI (MD 17/06/2033)	14.22
8.24% GOI 2033 (MD 10/11/2033)	7.83
7.88% GOI 2030 (MD 19/03/2030)	3.79
8.15% State Developement Loan-Tamilnadu 2028	3.73
(MD 09/05/2028)	3.72
7.27% GOI (MD 08/04/2026)	3.66
6.18% GOI (MD 04/11/2024)	3.52
8.19% Karnataka SDL (23/01/2029)	1.71
7.32% GOI 2024 (MD 28/01/2024)	1.32
8.18% State Development Loan-Tamilnadu 2028	
(MD 19/12/2028)	1.06
0% STRIPS GOI 2033(MD 10/05/2023)	0.48
0% STRIPS GOI 2033(MD 10/11/2023)	0.46
0% STRIPS GOI 2033(MD 10/05/2024)	0.45
0% STRIPS GOI 2033(MD 10/11/2024)	0.44
0% STRIPS GOI 2033(MD 10/05/2025)	0.42
0% STRIPS GOI 2033(MD 10/11/2025)	0.40
0% STRIPS GOI 2033(MD 10/05/2026)	0.39
0% STRIPS GOI 2033(MD 10/11/2026)	0.37
0% STRIPS GOI 2033(MD 10/05/2027)	0.36
0% STRIPS GOI 2033(MD 10/11/2027)	0.35
8.28% GOI 2027 (MD 21/09/2027)	0.23
7.63% GOI 2059 (MD 17/06/2059)	0.14
Companyate Dalat	FOFF
Corporate Debt	50.55
2% Tata Steel Ltd NCD (MD 23/04/2022)	4.33
2% Tata Steel Ltd NCD (MD 23/04/2022) 9.05 HDFC Ltd. NCD Series U-001 (MD 16/10/2028)	4.33 3.88
2% Tata Steel Ltd NCD (MD 23/04/2022) 9.05 HDFC Ltd. NCD Series U-001 (MD 16/10/2028) 8.30% NTPC Ltd NCD (MD 15/01/2029) Series 67	4.33 3.88 3.73
2% Tata Steel Ltd NCD (MD 23/04/2022) 9.05 HDFC Ltd. NCD Series U-001 (MD 16/10/2028) 8.30% NTPC Ltd NCD (MD 15/01/2029) Series 67 7.93% Power Finance Corpn. Ltd. NCD (MD 31/12/2029)	4.33 3.88 3.73 3.66
2% Tata Steel Ltd NCD (MD 23/04/2022) 9.05 HDFC Ltd. NCD Series U-001 (MD 16/10/2028) 8.30% NTPC Ltd NCD (MD 15/01/2029) Series 67 7.93% Power Finance Corpn. Ltd. NCD (MD 31/12/2029) 9.05% Reliance Industries Ltd NCD (MD 17/10/2028)	4.33 3.88 3.73 3.66 3.63
2% Tata Steel Ltd NCD (MD 23/04/2022) 9.05 HDFC Ltd. NCD Series U-001 (MD 16/10/2028) 8.30% NTPC Ltd NCD (MD 15/01/2029) Series 67 7.93% Power Finance Corpn. Ltd. NCD (MD 31/12/2029) 9.05% Reliance Industries Ltd NCD (MD 17/10/2028) 7.65% Axis Bank NCD (MD 30/01/2027)	4.33 3.88 3.73 3.66 3.63 3.56
2% Tata Steel Ltd NCD (MD 23/04/2022) 9.05 HDFC Ltd. NCD Series U-001 (MD 16/10/2028) 8.30% NTPC Ltd NCD (MD 15/01/2029) Series 67 7.93% Power Finance Corpn. Ltd. NCD (MD 31/12/2029) 9.05% Reliance Industries Ltd NCD (MD 17/10/2028) 7.65% Axis Bank NCD (MD 30/01/2027) LIC Housing Finance Ltd. ZCB 0pt-1 (MD 25/03/2021)	4.33 3.88 3.73 3.66 3.63 3.56 3.15
2% Tata Steel Ltd NCD (MD 23/04/2022) 9.05 HDFC Ltd. NCD Series U-001 (MD 16/10/2028) 8.30% NTPC Ltd NCD (MD 15/01/2029) Series 67 7.93% Power Finance Corpn. Ltd. NCD (MD 31/12/2029) 9.05% Reliance Industries Ltd NCD (MD 17/10/2028) 7.65% Axis Bank NCD (MD 30/01/2027) LIC Housing Finance Ltd. ZCB 0pt-1 (MD 25/03/2021) HDFC Ltd. ZCB (MD 10/05/2021)Series P-010	4.33 3.88 3.73 3.66 3.63 3.56
2% Tata Steel Ltd NCD (MD 23/04/2022) 9.05 HDFC Ltd. NCD Series U-001 (MD 16/10/2028) 8.30% NTPC Ltd NCD (MD 15/01/2029) Series 67 7.93% Power Finance Corpn. Ltd. NCD (MD 31/12/2029) 9.05% Reliance Industries Ltd NCD (MD 17/10/2028) 7.65% Axis Bank NCD (MD 30/01/2027) LIC Housing Finance Ltd. ZCB 0pt-1 (MD 25/03/2021) HDFC Ltd. ZCB (MD 10/05/2021)Series P-010 10.90% AU Small Finance Bank Limited NCD (MD	4.33 3.88 3.73 3.66 3.63 3.56 3.15
2% Tata Steel Ltd NCD (MD 23/04/2022) 9.05 HDFC Ltd. NCD Series U-001 (MD 16/10/2028) 8.30% NTPC Ltd NCD (MD 15/01/2029) Series 67 7.93% Power Finance Corpn. Ltd. NCD (MD 31/12/2029) 9.05% Reliance Industries Ltd NCD (MD 17/10/2028) 7.65% Axis Bank NCD (MD 30/01/2027) LIC Housing Finance Ltd. ZCB 0pt-1 (MD 25/03/2021) HDFC Ltd. ZCB (MD 10/05/2021)Series P-010	4.33 3.88 3.73 3.66 3.63 3.56 3.15 2.91 2.39
2% Tata Steel Ltd NCD (MD 23/04/2022) 9.05 HDFC Ltd. NCD Series U-001 (MD 16/10/2028) 8.30% NTPC Ltd NCD (MD 15/01/2029) Series 67 7.93% Power Finance Corpn. Ltd. NCD (MD 31/12/2029) 9.05% Reliance Industries Ltd NCD (MD 17/10/2028) 7.65% Axis Bank NCD (MD 30/01/2027) LIC Housing Finance Ltd. ZCB 0pt-1 (MD 25/03/2021) HDFC Ltd. ZCB (MD 10/05/2021)Series P-010 10.90% AU Small Finance Bank Limited NCD (MD 30/05/2025) 8.83% 0NGC Petro Additions Limited NCD (MD	4.33 3.88 3.73 3.66 3.63 3.56 3.15 2.91
2% Tata Steel Ltd NCD (MD 23/04/2022) 9.05 HDFC Ltd. NCD Series U-001 (MD 16/10/2028) 8.30% NTPC Ltd NCD (MD 15/01/2029) Series 67 7.93% Power Finance Corpn. Ltd. NCD (MD 31/12/2029) 9.05% Reliance Industries Ltd NCD (MD 17/10/2028) 7.65% Axis Bank NCD (MD 30/01/2027) LIC Housing Finance Ltd. ZCB 0pt-1 (MD 25/03/2021) HDFC Ltd. ZCB (MD 10/05/2021)Series P-010 10.90% AU Small Finance Bank Limited NCD (MD 30/05/2025)	4.33 3.88 3.73 3.66 3.63 3.56 3.15 2.91 2.39
2% Tata Steel Ltd NCD (MD 23/04/2022) 9.05 HDFC Ltd. NCD Series U-001 (MD 16/10/2028) 8.30% NTPC Ltd NCD (MD 15/01/2029) Series 67 7.93% Power Finance Corpn. Ltd. NCD (MD 31/12/2029) 9.05% Reliance Industries Ltd NCD (MD 17/10/2028) 7.65% Axis Bank NCD (MD 30/01/2027) LIC Housing Finance Ltd. ZCB 0pt-1 (MD 25/03/2021) HDFC Ltd. ZCB (MD 10/05/2021)Series P-010 10.90% AU Small Finance Bank Limited NCD (MD 30/05/2025) 8.83% ONGC Petro Additions Limited NCD (MD 10/03/2025)	4.33 3.88 3.73 3.66 3.63 3.56 3.15 2.91 2.39 2.29 2.24
2% Tata Steel Ltd NCD (MD 23/04/2022) 9.05 HDFC Ltd. NCD Series U-001 (MD 16/10/2028) 8.30% NTPC Ltd NCD (MD 15/01/2029) Series 67 7.93% Power Finance Corpn. Ltd. NCD (MD 31/12/2029) 9.05% Reliance Industries Ltd NCD (MD 17/10/2028) 7.65% Axis Bank NCD (MD 30/01/2027) LIC Housing Finance Ltd. ZCB Opt-1 (MD 25/03/2021) HDFC Ltd. ZCB (MD 10/05/2021)Series P-010 10.90% AU Small Finance Bank Limited NCD (MD 30/05/2025) 8.83% ONGC Petro Additions Limited NCD (MD 10/03/2025) 8.05% NTPC Ltd NCD (MD 05/05/2026)-Series 60 9.25% Reliance Jio Infocomm Limited NCD (MD 16/06/2024)	4.33 3.88 3.73 3.66 3.63 3.56 3.15 2.91 2.39 2.29
2% Tata Steel Ltd NCD (MD 23/04/2022) 9.05 HDFC Ltd. NCD Series U-001 (MD 16/10/2028) 8.30% NTPC Ltd NCD (MD 15/01/2029) Series 67 7.93% Power Finance Corpn. Ltd. NCD (MD 31/12/2029) 9.05% Reliance Industries Ltd NCD (MD 17/10/2028) 7.65% Axis Bank NCD (MD 30/01/2027) LIC Housing Finance Ltd. ZCB 0pt-1 (MD 25/03/2021) HDFC Ltd. ZCB (MD 10/05/2021)Series P-010 10.90% AU Small Finance Bank Limited NCD (MD 30/05/2025) 8.83% ONGC Petro Additions Limited NCD (MD 10/03/2025) 8.05% NTPC Ltd NCD (MD 05/05/2026)-Series 60 9.25% Reliance Jio Infocomm Limited NCD (MD 16/06/2024) HDB Financial Services Limited Series 124 ZCB MD	4.33 3.88 3.73 3.66 3.63 3.56 3.15 2.91 2.39 2.29 2.24 1.84
2% Tata Steel Ltd NCD (MD 23/04/2022) 9.05 HDFC Ltd. NCD Series U-001 (MD 16/10/2028) 8.30% NTPC Ltd NCD (MD 15/01/2029) Series 67 7.93% Power Finance Corpn. Ltd. NCD (MD 31/12/2029) 9.05% Reliance Industries Ltd NCD (MD 17/10/2028) 7.65% Axis Bank NCD (MD 30/01/2027) LIC Housing Finance Ltd. ZCB 0pt-1 (MD 25/03/2021) HDFC Ltd. ZCB (MD 10/05/2021)Series P-010 10.90% AU Small Finance Bank Limited NCD (MD 30/05/2025) 8.83% ONGC Petro Additions Limited NCD (MD 10/03/2025) 8.05% NTPC Ltd NCD (MD 05/05/2026)-Series 60 9.25% Reliance Jio Infocomm Limited NCD (MD 16/06/2024) HDB Financial Services Limited Series 124 ZCB MD 29/10/2021	4.33 3.88 3.73 3.66 3.63 3.56 3.15 2.91 2.39 2.29 2.24 1.84 1.66
2% Tata Steel Ltd NCD (MD 23/04/2022) 9.05 HDFC Ltd. NCD Series U-001 (MD 16/10/2028) 8.30% NTPC Ltd NCD (MD 15/01/2029) Series 67 7.93% Power Finance Corpn. Ltd. NCD (MD 31/12/2029) 9.05% Reliance Industries Ltd NCD (MD 17/10/2028) 7.65% Axis Bank NCD (MD 30/01/2027) LIC Housing Finance Ltd. ZCB 0pt-1 (MD 25/03/2021) HDFC Ltd. ZCB (MD 10/05/2021)Series P-010 10.90% AU Small Finance Bank Limited NCD (MD 30/05/2025) 8.83% ONGC Petro Additions Limited NCD (MD 10/03/2025) 8.05% NTPC Ltd NCD (MD 05/05/2026)-Series 60 9.25% Reliance Jio Infocomm Limited NCD (MD 16/06/2024) HDB Financial Services Limited Series 124 ZCB MD 29/10/2021 7.50% Tata Motors Ltd NCD (MD 22/06/2022)	4.33 3.88 3.73 3.66 3.63 3.56 3.15 2.91 2.39 2.29 2.24 1.84 1.66 1.41
2% Tata Steel Ltd NCD (MD 23/04/2022) 9.05 HDFC Ltd. NCD Series U-001 (MD 16/10/2028) 8.30% NTPC Ltd NCD (MD 15/01/2029) Series 67 7.93% Power Finance Corpn. Ltd. NCD (MD 31/12/2029) 9.05% Reliance Industries Ltd NCD (MD 17/10/2028) 7.65% Axis Bank NCD (MD 30/01/2027) LIC Housing Finance Ltd. ZCB 0pt-1 (MD 25/03/2021) HDFC Ltd. ZCB (MD 10/05/2021)Series P-010 10.90% AU Small Finance Bank Limited NCD (MD 30/05/2025) 8.83% ONGC Petro Additions Limited NCD (MD 10/03/2025) 8.05% Reliance Jio Infocomm Limited NCD (MD 16/06/2024) HDB Financial Services Limited Series 124 ZCB MD 29/10/2021 7.50% Tata Motors Ltd NCD (MD 22/06/2022) 8.51% NABARD NCD (MD 19/12/2033) Series LTIF 3C	4.33 3.88 3.73 3.66 3.63 3.56 3.15 2.91 2.39 2.29 2.24 1.84 1.66
2% Tata Steel Ltd NCD (MD 23/04/2022) 9.05 HDFC Ltd. NCD Series U-001 (MD 16/10/2028) 8.30% NTPC Ltd NCD (MD 15/01/2029) Series 67 7.93% Power Finance Corpn. Ltd. NCD (MD 31/12/2029) 9.05% Reliance Industries Ltd NCD (MD 17/10/2028) 7.65% Axis Bank NCD (MD 30/01/2027) LIC Housing Finance Ltd. ZCB Opt-1 (MD 25/03/2021) HDFC Ltd. ZCB (MD 10/05/2021)Series P-010 10.90% AU Small Finance Bank Limited NCD (MD 30/05/2025) 8.63% ONGC Petro Additions Limited NCD (MD 10/03/2025) 8.05% NTPC Ltd NCD (MD 05/05/2026)-Series 60 9.25% Reliance Jio Infocomm Limited NCD (MD 16/06/2024) HDB Financial Services Limited Series 124 ZCB MD 29/10/2021 7.50% Tata Motors Ltd NCD (MD 22/06/2022) 8.51% NABARD NCD (MD 19/12/2033) Series LTIF 3C 8.44% HDFC Ltd. NCD MD (01/06/2026)Put 01/12/2017	4.33 3.88 3.73 3.66 3.63 3.56 3.15 2.91 2.39 2.29 2.24 1.84 1.66 1.41
2% Tata Steel Ltd NCD (MD 23/04/2022) 9.05 HDFC Ltd. NCD Series U-001 (MD 16/10/2028) 8.30% NTPC Ltd NCD (MD 15/01/2029) Series 67 7.93% Power Finance Corpn. Ltd. NCD (MD 31/12/2029) 9.05% Reliance Industries Ltd NCD (MD 17/10/2028) 7.65% Axis Bank NCD (MD 30/01/2027) LIC Housing Finance Ltd. ZCB 0pt-1 (MD 25/03/2021) HDFC Ltd. ZCB (MD 10/05/2021)Series P-010 10.90% AU Small Finance Bank Limited NCD (MD 30/05/2025) 8.83% ONGC Petro Additions Limited NCD (MD 10/03/2025) 8.05% NTPC Ltd NCD (MD 05/05/2026)-Series 60 9.25% Reliance Jio Infocomm Limited NCD (MD 16/06/2024) HDB Financial Services Limited Series 124 ZCB MD 29/10/2021 7.50% Tata Motors Ltd NCD (MD 22/06/2022) 8.51% NABARD NCD (MD 19/12/2033) Series LTIF 3C 8.44% HDFC Ltd. NCD MD (01/06/2026)Put 01/12/2017 SR P - 15	4.33 3.88 3.73 3.66 3.63 3.55 2.91 2.39 2.29 2.24 1.84 1.66 1.41 1.38 0.76
2% Tata Steel Ltd NCD (MD 23/04/2022) 9.05 HDFC Ltd. NCD Series U-001 (MD 16/10/2028) 8.30% NTPC Ltd NCD (MD 15/01/2029) Series 67 7.93% Power Finance Corpn. Ltd. NCD (MD 31/12/2029) 9.05% Reliance Industries Ltd NCD (MD 17/10/2028) 7.65% Axis Bank NCD (MD 30/01/2027) LLC Housing Finance Ltd. ZCB 0pt-1 (MD 25/03/2021) HDFC Ltd. ZCB (MD 10/05/2021)Series P-010 10.90% AU Small Finance Bank Limited NCD (MD 30/05/2025) 8.83% ONGC Petro Additions Limited NCD (MD 10/03/2025) 8.05% NTPC Ltd NCD (MD 05/05/2026)-Series 60 9.25% Reliance Jio Infocomm Limited NCD (MD 16/06/2024) HDB Financial Services Limited Series 124 ZCB MD 29/10/2021 7.50% Tata Motors Ltd NCD (MD 22/06/2022) 8.51% NABARD NCD (MD 19/12/2033) Series LTIF 3C 8.44% HDFC Ltd. NCD MD (01/06/2026)Put 01/12/2017 SR P - 15 8.55% LIC Housing Finance Ltd. NCD (MD 14/08/2025)	4.33 3.88 3.73 3.66 3.63 3.56 3.15 2.91 2.39 2.29 2.24 1.84 1.66 1.41 1.38 0.76 0.76
2% Tata Steel Ltd NCD (MD 23/04/2022) 9.05 HDFC Ltd. NCD Series U-001 (MD 16/10/2028) 8.30% NTPC Ltd NCD (MD 15/01/2029) Series 67 7.93% Power Finance Corpn. Ltd. NCD (MD 31/12/2029) 9.05% Reliance Industries Ltd NCD (MD 17/10/2028) 7.65% Axis Bank NCD (MD 30/01/2027) LIC Housing Finance Ltd. ZCB 0pt-1 (MD 25/03/2021) HDFC Ltd. ZCB (MD 10/05/2021)Series P-010 10.90% AU Small Finance Bank Limited NCD (MD 30/05/2025) 8.83% ONGC Petro Additions Limited NCD (MD 10/03/2025) 8.05% NTPC Ltd NCD (MD 05/05/2026)-Series 60 9.25% Reliance Jio Infocomm Limited NCD (MD 16/06/2024) HDB Financial Services Limited Series 124 ZCB MD 29/10/2021 7.50% Tata Motors Ltd NCD (MD 22/06/2022) 8.51% NABARD NCD (MD 19/12/2033) Series LTIF 3C 8.44% HDFC Ltd. NCD MD (01/06/2026)Put 01/12/2017 SR P - 15	4.33 3.88 3.73 3.66 3.63 3.55 2.91 2.39 2.29 2.24 1.84 1.66 1.41 1.38 0.76

Figures	in percent	tage (%)
---------	------------	----------

8.12% Export Import Bank of India NCD (MD 25/04/2031) SR-T02	0.74
9.75% U.P.Power Corp Series D (MD 20/10/22)	0.74
8.50% NABARD NCD SR 19F (MD 31/01/2023)	0.73
9.75% U.P.Power Corp Series C (MD 20/10/21)	0.72
9.30% Steel Authority of India (MD 25/05/2020)	0.70
9.75% Tata Motors Ltd NCD (MD 24/05/2020)	0.49
8.20% Power Finance Corpn. Ltd. NCD (MD 10/03/2025)	0.45
9.37% Power Finance Corporation Ltd NCD (MD	0.31
19/08/2024)	0.51
8.85% Axis Bank NCD (MD 05/12/2024)	0.30
9.25% LIC Housing Finance Ltd NCD (MD 12/11/2022)	0.30
MMI, Deposits, CBLO & Others	4.13
TREP - 02 Mar 2020	1.51
7.50% AU Small Finance Bank FD (MD 18/03/2021)	0.70
Cash & Cash Equivalent	1.92

Income Advantage Guaranteed

Income Advantage Guaranteed	
Government Securities	40.94
7.32% GOI 2024 (MD 28/01/2024)	14.74
7.27% GOI (MD 08/04/2026)	6.51
7.59% GOI 2029 (MD 20/03/2029)	6.26
7.57% GOI (MD 17/06/2033)	3.33
7.59% GOI 2026 (MD 11/01/2026)	3.29
8.13% GOI 2045 (MD 22/06/2045)	2.14
8.60% GOI 2028 (MD 02/06/2028)	1.40
8.18% State Developement Loan-Tamilnadu 2028	1.33
(MD 19/12/2028)	
364 Days TBill (MD 04/06/2020)	1.22
8.30% GOI 2040 (MD 02/07/2040)	0.72
Corporate Debt	53.31
7.50% Tata Motors Ltd NCD (MD 22/06/2022)	6.27
2% Tata Steel Ltd NCD (MD 23/04/2022)	5.72
8.51% NABARD NCD (MD 19/12/2033) Series LTIF 3C	4.10
10.90% AU Small Finance Bank Limited NCD (MD	
30/05/2025)	3.55
8.29% MTNL NCD (MD 28/11/2024) Series IV-D 2014	3.33
8.12% Export Import Bank of India NCD (MD 25/04/2031)	3.31
SR-T02	
7.89% Can Fin Homes Ltd. NCD MD (18/05/2022) Series 6	3.18
9.475% Aditya Birla Finance Ltd NCD G-8 (MD 18/03/2022)	2.96
8.14% Nuclear Power Corpn of India Ltd (MD	2.60
25/03/2026) SR-X	2.68
8.72% Kotak Mahindra Bank Ltd NCD (MD 14/01/2022)	1.94
8.50% NHPC Ltd NCD SR-T STRRP L (MD 14/07/2030)	1.69
Aditya Birla Fashion & Retail Ltd ZCB S-6 (MD 11/11/2022)	1.66
9.25% Power Grid Corporation Ltd NCD (MD 09/03/2027)	1.42
8.20% Power Finance Corpn. Ltd. NCD (MD 10/03/2025)	1.33
7.75% Sundaram Home Finance Ltd NCD Series 315 13/02/2023	1.28
8.14% Nuclear Power Corpn of India Ltd (MD 25/03/2027) SR-XX	0.98
Housing Developement Finance Corp ZCB SR-Q 013(MD09/03/2020)	0.78
9.25% Reliance Jio Infocomm Limited NCD (MD	0.68
16/06/2024) 8.85% Axis Bank NCD (MD 05/12/2024)	0.68
8.49% L & T Infra Debt Fund Ltd NCD (MD 28/01/2025)	0.67
8.84% Power Finance Corporation Ltd NCD (MD	0.66
04/03/2023) 9.36% Power Finance Corpn. Ltd. NCD (MD 01/08/2021)	0.65
8.51% India Infradebt Ltd NCD (MD 10/05/2021) SR I	0.64
8.40% Larsen & Toubro Ltd NCD (MD 24/09/2020)	0.63
9.23% LIC Housing Finance Ltd NCD (MD 13/12/2022)	0.05
10.10% Power Grid Corporation NCD (12/06/2022)	0.40
10.70% IRFC NCD (MD 11/09/2023)	0.42
8.70% Power Grid Corporation NCD (MD 15/07/2023) [B]	0.33
9.48% REC Ltd. NCD (MD 10/08/2021)	0.33
7.93% Power Grid Corporation NCD (MD 20/05/2028) [L]	0.32
7.50% Axis Bank Ltd NCD (MD 20/10/2023)	0.32
MMI, Deposits, CBLO & Others	5.75
7.50% AU Small Finance Bank FD (MD 18/03/2021)	3.10
TREP - 02 Mar 2020	0.06
Cash & Cash Equivalent	2.59
Protector Fund	
Government Securities	44.08

7.88% GOI 2030 (MD 19/03/2030)	10.95
7.59% GOI 2029 (MD 20/03/2029)	6.10
7.50% GOI 2034 (10.08.2034)	3.52
9.23% GOI 2043 (MD 23/12/2043)	3.47
7.57% GOI (MD 17/06/2033)	3.08
6.17% GOI (MD 15/07/2021)	2.32
364 Days TBill (MD 14/05/2020)	1.99
8.30% GOI 2042 (MD 31/12/2042)	1.68
8.60% GOI 2028 (MD 02/06/2028)	1.62
8.12% GOI 2020 (MD 10/12/2020)	1.46
7.63% GOI 2059 (MD 17/06/2059)	1.28
8.32% GOI (MD 02/08/2032)	1.13
9.95% Food Corporation of India NCD (MD 07/03/2022)	1.08
0% STRIPS GOI 2033(MD 10/05/2025)	0.87
0% STRIPS GOI 2033(MD 10/11/2025)	0.83
0% STRIPS GOI 2033(MD 10/05/2026)	0.80
0% STRIPS GOI 2033(MD 10/11/2026)	0.77
0% STRIPS GOI 2033(MD 10/05/2028)	0.69
8.13% GOI 2045 (MD 22/06/2045)	0.33
7.80% GOI (MD 03/05/2020)	0.11
Corporate Debt	39.28
Corporate Debt 2% Tata Steel Ltd NCD (MD 23/04/2022)	39.28 4.73
2% Tata Steel Ltd NCD (MD 23/04/2022)	4.73
2% Tata Steel Ltd NCD (MD 23/04/2022) 9.55% Hindalco Industries Ltd. NCD (MD 25/04/2022) 9.57% IRFC NCD (MD 31/05/2021) Housing Developement Finance Corp ZCB SR-Q	4.73 3.03
2% Tata Steel Ltd NCD (MD 23/04/2022) 9.55% Hindalco Industries Ltd. NCD (MD 25/04/2022) 9.57% IRFC NCD (MD 31/05/2021) Housing Developement Finance Corp ZCB SR-Q 013(MD09/03/2020)	4.73 3.03 2.99 2.89
2% Tata Steel Ltd NCD (MD 23/04/2022) 9.55% Hindalco Industries Ltd. NCD (MD 25/04/2022) 9.57% IRFC NCD (MD 31/05/2021) Housing Developement Finance Corp ZCB SR-Q 013(MD09/03/2020) 8.51% India Infradebt Ltd NCD (MD 10/05/2021) SR I	4.73 3.03 2.99 2.89 2.07
2% Tata Steel Ltd NCD (MD 23/04/2022) 9.55% Hindalco Industries Ltd. NCD (MD 25/04/2022) 9.57% IRFC NCD (MD 31/05/2021) Housing Developement Finance Corp ZCB SR-Q 013(MD09/03/2020) 8.51% India Infradebt Ltd NCD (MD 10/05/2021) SR I 9.25% Power Grid Corporation Ltd NCD (MD 09/03/2027)	4.73 3.03 2.99 2.89 2.07 1.64
2% Tata Steel Ltd NCD (MD 23/04/2022) 9.55% Hindalco Industries Ltd. NCD (MD 25/04/2022) 9.57% IRFC NCD (MD 31/05/2021) Housing Developement Finance Corp ZCB SR-Q 013(MD09/03/2020) 8.51% India Infradebt Ltd NCD (MD 10/05/2021) SR I 9.25% Power Grid Corporation Ltd NCD (MD 09/03/2027) 8.85% Axis Bank NCD (MD 05/12/2024)	4.73 3.03 2.99 2.89 2.07 1.64 1.57
2% Tata Steel Ltd NCD (MD 23/04/2022) 9.55% Hindalco Industries Ltd. NCD (MD 25/04/2022) 9.57% IRFC NCD (MD 31/05/2021) Housing Developement Finance Corp ZCB SR-Q 013(MD09/03/2020) 8.51% India Infradebt Ltd NCD (MD 10/05/2021) SR I 9.25% Power Grid Corporation Ltd NCD (MD 09/03/2027) 8.85% Axis Bank NCD (MD 05/12/2024) 8.45% HDFC Ltd. NCD MD (18/05/2026) (Series P - 012)	4.73 3.03 2.99 2.89 2.07 1.64 1.57 1.57
2% Tata Steel Ltd NCD (MD 23/04/2022) 9.55% Hindalco Industries Ltd. NCD (MD 25/04/2022) 9.57% IRFC NCD (MD 31/05/2021) Housing Developement Finance Corp ZCB SR-Q 013(MD09/03/2020) 8.51% India Infradebt Ltd NCD (MD 10/05/2021) SR I 9.25% Power Grid Corporation Ltd NCD (MD 09/03/2027) 8.85% Axis Bank NCD (MD 05/12/2024) 8.45% HDFC Ltd. NCD MD (18/05/2026) (Series P - 012) 8.88% Export Import Bank of India NCD (MD 18/10/2022)	4.73 3.03 2.99 2.89 2.07 1.64 1.57 1.57 1.57 0 1.52
2% Tata Steel Ltd NCD (MD 23/04/2022) 9.55% Hindalco Industries Ltd. NCD (MD 25/04/2022) 9.57% IRFC NCD (MD 31/05/2021) Housing Developement Finance Corp ZCB SR-Q 013(MD09/03/2020) 8.51% India Infradebt Ltd NCD (MD 10/05/2021) SR I 9.25% Power Grid Corporation Ltd NCD (MD 09/03/2027) 8.85% Axis Bank NCD (MD 05/12/2024) 8.45% HDFC Ltd. NCD MD (18/05/2026) (Series P - 012) 8.88% Export Import Bank of India NCD (MD 18/10/2022) 9.61% Power Finance Corporation Ltd (MD 29/06/2021)	4.73 3.03 2.99 2.89 2.07 1.64 1.57 1.57 1.57 0 1.52 1.50
2% Tata Steel Ltd NCD (MD 23/04/2022) 9.55% Hindalco Industries Ltd. NCD (MD 25/04/2022) 9.57% IRFC NCD (MD 31/05/2021) Housing Developement Finance Corp ZCB SR-Q 013(MD09/03/2020) 8.51% India Infradebt Ltd NCD (MD 10/05/2021) SR I 9.25% Power Grid Corporation Ltd NCD (MD 09/03/2027) 8.85% Axis Bank NCD (MD 05/12/2024) 8.45% HDFC Ltd. NCD MD (18/05/2026) (Series P - 012) 8.85% Export Import Bank of India NCD (MD 18/10/2022) 9.61% Power Finance Corporation Ltd (MD 29/06/2021) 8.50% NHPC Ltd NCD SR-T STRRP C (MD 14/07/2021)	4.73 3.03 2.99 2.89 2.07 1.64 1.57 1.57 1.57 1.52 1.50 1.48
2% Tata Steel Ltd NCD (MD 23/04/2022) 9.55% Hindalco Industries Ltd. NCD (MD 25/04/2022) 9.57% IRFC NCD (MD 31/05/2021) Housing Developement Finance Corp ZCB SR-Q 013(MD09/03/2020) 8.51% India Infradebt Ltd NCD (MD 10/05/2021) SR I 9.25% Power Grid Corporation Ltd NCD (MD 09/03/2027) 8.85% Axis Bank NCD (MD 05/12/2024) 8.45% HDFC Ltd. NCD MD (18/05/2026) (Series P - 012) 8.88% Export Import Bank of India NCD (MD 18/10/2022) 9.61% Power Finance Corporation Ltd (MD 29/06/2021)	4.73 3.03 2.99 2.89 2.07 1.64 1.57 1.57 1.57 0 1.52 1.50
2% Tata Steel Ltd NCD (MD 23/04/2022) 9.55% Hindalco Industries Ltd. NCD (MD 25/04/2022) 9.57% IRFC NCD (MD 31/05/2021) Housing Developement Finance Corp ZCB SR-Q 013(MD09/03/2020) 8.51% India Infradebt Ltd NCD (MD 10/05/2021) SR I 9.25% Power Grid Corporation Ltd NCD (MD 09/03/2027) 8.85% Axis Bank NCD (MD 05/12/2024) 8.45% HDFC Ltd. NCD MD (18/05/2026) (Series P - 012) 8.85% NHPC Ltd. NCD MD (18/05/2026) (MD 18/10/2022) 9.61% Power Finance Corporation Ltd (MD 29/06/2021) 8.55% Bajaj Finance Limited NCD (MD 23/03/2021)	4.73 3.03 2.99 2.89 2.07 1.64 1.57 1.57 1.52 1.50 1.48 1.47
2% Tata Steel Ltd NCD (MD 23/04/2022) 9.55% Hindalco Industries Ltd. NCD (MD 25/04/2022) 9.57% IRFC NCD (MD 31/05/2021) Housing Developement Finance Corp ZCB SR-Q 013(MD09/03/2020) 8.51% India Infradebt Ltd NCD (MD 10/05/2021) SR I 9.25% Power Grid Corporation Ltd NCD (MD 09/03/2027) 8.85% Axis Bank NCD (MD 05/12/2024) 8.45% HDFC Ltd. NCD MD (18/05/2026) (Series P - 012) 8.88% Export Import Bank of India NCD (MD 18/10/2022) 9.61% Power Finance Corporation Ltd (MD 29/06/2021) 8.50% NHPC Ltd NCD SR-T STRRP C (MD 14/07/2021) 8.85% Bajaj Finance Limited NCD (MD 23/03/2021) (Series 159-	4.73 3.03 2.99 2.89 2.07 1.64 1.57 1.57 1.57 1.52 1.50 1.48
2% Tata Steel Ltd NCD (MD 23/04/2022) 9.55% Hindalco Industries Ltd. NCD (MD 25/04/2022) 9.57% IRFC NCD (MD 31/05/2021) Housing Developement Finance Corp ZCB SR-Q 013(MD09/03/2020) 8.51% India Infradebt Ltd NCD (MD 10/05/2021) SR I 9.25% Power Grid Corporation Ltd NCD (MD 09/03/2027) 8.85% Axis Bank NCD (MD 05/12/2024) 8.45% HDFC Ltd. NCD MD (18/05/2026) (Series P - 012) 8.85% Baja Finance Corporation Ltd (MD 29/06/2021) 8.50% NHPC Ltd. NCD SR-T STRRP C (MD 18/10/2022) 9.61% Power Finance Limited NCD (MD 23/03/2021) 8.55% Bajaj Finance Limited NCD (MD 23/03/2021) (Series 159- 8.042% Bajaj Finance Limited NCD (Option I) (MD 10/05/2021) 7.40% GRUH Finance Ltd NCD (MD 30/09/20) F-010	4.73 3.03 2.99 2.89 2.07 1.64 1.57 1.57 1.52 1.50 1.48 1.47
2% Tata Steel Ltd NCD (MD 23/04/2022) 9.55% Hindalco Industries Ltd. NCD (MD 25/04/2022) 9.57% IRFC NCD (MD 31/05/2021) Housing Developement Finance Corp ZCB SR-Q 013(MD09/03/2020) 8.51% India Infradebt Ltd NCD (MD 10/05/2021) SR I 9.25% Power Grid Corporation Ltd NCD (MD 09/03/2027) 8.85% Axis Bank NCD (MD 05/12/2024) 8.45% HDFC Ltd. NCD (MD 05/12/2024) 8.85% Export Import Bank of India NCD (MD 18/10/2022) 9.61% Power Finance Corporation Ltd (MD 29/06/2021) 8.50% NHPC Ltd NCD SR-T STRRP C (MD 14/07/2021) 8.50% Bajaj Finance Limited NCD (MD 23/03/2021) (Series 159- 8.042% Bajaj Finance Limited NCD (Option I) (MD 10/05/2021)	4.73 3.03 2.99 2.89 2.07 1.64 1.57 1.57 1.57 1.52 1.50 1.48 1.47 1.47

8.042% Bajaj Finance Limited NCD (Option I) (MD	1.47
10/05/2021)	
7.40% GRUH Finance Ltd NCD (MD 30/09/20) F-010	1.44
7.60% Axis Bank Ltd NCD (MD 20/10/2023)	1.34
9.35% Rural Electrification Corpn. Ltd. NCD (MD	1.19
15/06/2022)	1.15
7.17% NHAI NCD MD (23/12/2021)	1.02
8.05% NTPC Ltd NCD (MD 05/05/2026)-Series 60	0.92
8.05% Repco Home Finance Ltd NCD Series 4 (MD	0.87
03/08/2020)	0.07
9.95% Tata Motors Ltd. NCD (MD 02/03/2020)	0.86
9.25% Power Grid Corporation NCD (MD 26/12/2021)	0.75
9.25% LIC Housing Finance Ltd NCD (MD 12/11/2022)	0.61
8.85% Power Grid Corpn. of India Ltd. NCD (MD	0.61
19/10/2022)	0.01
8.72% Kotak Mahindra Bank Ltd NCD (MD 14/01/2022)	0.60
8.30% Rural Electrification Corpn. Ltd. NCD (MD	0.31
10/04/2025)	0.51
8.02% BPCL Ltd NCD (MD 11/03/2024)	0.30
9.75% Tata Motors Ltd NCD (MD 24/05/2020)	0.29
8.40% Power Grid Corporation NCD (MD 27/05/2030) [L]	0.25

Equity	8.90
HDFC Bank Limited	0.90
Reliance Industries Limited	0.71
ICICI Bank Limited	0.61
Housing Development Finance Corporation	0.57
Infosys Limited	0.55
Tata Consultancy Services Limited	0.44
Bajaj Finserv Limited	0.32
Relaxo Footwears Limited	0.28
Kotak Mahindra Bank Limited	0.27
ITC Limited	0.25
Asian Paints Limited	0.24
Larsen & Toubro Limited	0.24
Bajaj Finance Limited	0.23
Axis Bank Limited	0.22
Dixon Technologies (India) Ltd	0.22
ICICI Lombard General Insurance Company Limited	0.21
Nestle India Limited	0.21
State Bank of India	0.20
RBL Bank Limited	0.17
Divis Laboratories Limited	0.15
Chambal Fertilisers N Chemicals Limited	0.15
Hindustan Unilever Limited	0.14
Maruti Suzuki India Limited	0.14

Voltas Limited	0.13
Container Corporation of India Limited	0.12
Mahindra And Mahindra Limited	0.12
Dr Reddy Laboratories	0.11
Dabur India Limited	0.11
Delta Corp Limited	0.10
Britannia Industries Limited	0.10
Majesco Limited	0.10
Heidelbergcement India Limited	0.09
Coal India Limited	0.09
Bandhan Bank Ltd	0.09
Endurance Technologies Limited	0.08
ACC Limited	0.08
NTPC Limited	0.08
Eicher Motors Limited	0.06
United Breweries Limited	0.05
MMI, Deposits, CBLO & Others	7.75
Reliance Industries Ltd CP (MD 18/05/2020)	2.83
TREP - 02 Mar 2020	2.52
Cash & Cash Equivalent	2.40

Builder Fund

Government Securities	38.95
8.28% GOI 2027 (MD 21/09/2027)	6.64
6.97% GOI 2026 (MD 06/09/2026)	5.37
7.50% GOI 2034 (10.08.2034)	4.93
7.88% GOI 2030 (MD 19/03/2030)	4.04
8.24% GOI (MD 15/02/2027)	3.25
8.32% GOI (MD 02/08/2032)	3.23
364 Days TBill (MD 14/05/2020)	2.20
8.24% GOI 2033 (MD 10/11/2033)	2.09
7.57% GOI (MD 17/06/2033)	1.99
8.12% GOI 2020 (MD 10/12/2020)	1.89
8.30% GOI 2040 (MD 02/07/2040)	1.50
8.08% GOI (MD 02/08/2022)	0.98
364 Days TBill (MD 04/06/2020)	0.73
7.80% GOI (MD 11/04/2021)	0.11

Corporate Debt	37.18
Housing Developement Finance Corp ZCB SR-Q 013(MD09/03/2020)	4.67
9.25% Power Grid Corporation Ltd NCD (MD 09/03/2027)	3.40
9.475% Aditya Birla Finance Ltd NCD G-8 (MD 18/03/2022)	3.15
8.85% Axis Bank NCD (MD 05/12/2024)	2.03
8.29% MTNL NCD (MD 28/11/2024) Series IV-D 2014	2.00
8.12% Export Import Bank of India NCD (MD 25/04/2031) SR-T02	1.98
8.50% NHPC Ltd NCD SR-T STRRP D (MD 14/07/2022)	1.94
8.042% Bajaj Finance Limited NCD (Option I) (MD 10/05/2021)	1.89
8.65% India Infradebt Ltd NCD (MD 21/08/2020)	1.88
7.40% GRUH Finance Ltd NCD (MD 30/09/20) F-010	1.86
8.45% HDFC Ltd. NCD MD (18/05/2026) (Series P - 012)	1.62
8.40% Larsen & Toubro Ltd NCD (MD 24/09/2020)	1.50
9.39% Power Finance Corporation Ltd NCD (MD 27/08/2029)	1.06
9.35% Rural Electrification Corpn. Ltd. NCD (MD 15/06/2022)	0.99
8.70% Power Finance Corporation Ltd. NCD (MD 14/05/2020)	0.97
8.30% Rural Electrification Corpn. Ltd. NCD (MD 10/04/2025)	0.80
8.02% BPCL Ltd NCD (MD 11/03/2024)	0.78
8.72% Kotak Mahindra Bank Ltd NCD (MD 14/01/2022)	0.77
9.95% Tata Motors Ltd. NCD (MD 02/03/2020)	0.74
9.33% Power Finance Corporation Ltd NCD (MD 27/08/2024)	0.62
7.17% NHAI NCD MD (23/12/2021)	0.57
9.05% Reliance Industries Ltd NCD (MD 17/10/2028)	0.41
8.49% L & T Infra Debt Fund Ltd NCD (MD 28/01/2025)	0.40
8.85% Power Grid Corpn. of India Ltd. NCD (MD 19/10/2022)	0.39
9.61% Power Finance Corporation Ltd (MD 29/06/2021)	0.39
9.75% Tata Motors Ltd NCD (MD 24/05/2020)	0.37
Equity	17.68
HDFC Bank Limited	1.68
ICICI Bank Limited	1.49
Reliance Industries Limited	1.46
Housing Development Finance Corporation	1.25
Infosys Limited	1.04

Figures in percentage (%)

Tata Consultancy Services Limited	0.87
Kotak Mahindra Bank Limited	0.70
Bajaj Finserv Limited	0.65
ITC Limited	0.60
Asian Paints Limited	0.48
Bajaj Finance Limited	0.45
Larsen & Toubro Limited	0.44
Axis Bank Limited	0.44
Dixon Technologies (India) Ltd	0.44
Nestle India Limited	0.44
Relaxo Footwears Limited	0.41
State Bank of India	0.36
Divis Laboratories Limited	0.30
Hindustan Unilever Limited	0.29
Chambal Fertilisers N Chemicals Limited	0.29
Mahindra And Mahindra Limited	0.28
Maruti Suzuki India Limited	0.27
Voltas Limited	0.25
Container Corporation of India Limited	0.23
Dabur India Limited	0.22
ICICI Lombard General Insurance Company Limited	0.21
Dr Reddy Laboratories	0.21
Britannia Industries Limited	0.19
Heidelbergcement India Limited	0.19
Majesco Limited	0.19
Delta Corp Limited	0.19
Coal India Limited	0.18
Bandhan Bank Ltd	0.18
RBL Bank Limited	0.17
Endurance Technologies Limited	0.17
ACC Limited	0.17
NTPC Limited	0.16
Eicher Motors Limited	0.12
United Breweries Limited	0.10
HG Infra Engineering Ltd	0.02
	0.02
MMI, Deposits, CBLO & Others	6.19
TDED 02 Mar 2020	
TREP - 02 Mar 2020	2.19
7.50% AU Small Finance Bank FD (MD 18/03/2021)	2.19
7.50% AU Small Finance Bank FD (MD 18/03/2021)	0.93
7.50% AU Small Finance Bank FD (MD 18/03/2021) Reliance Industries Ltd CP (MD 18/05/2020) Cash & Cash Equivalent	0.93 0.73
7.50% AU Small Finance Bank FD (MD 18/03/2021) Reliance Industries Ltd CP (MD 18/05/2020)	0.93 0.73
7.50% AU Small Finance Bank FD (MD 18/03/2021) Reliance Industries Ltd CP (MD 18/05/2020) Cash & Cash Equivalent Balancer Fund	0.93 0.73 2.33
7.50% AU Small Finance Bank FD (MD 18/03/2021) Reliance Industries Ltd CP (MD 18/05/2020) Cash & Cash Equivalent Balancer Fund Government Securities	0.93 0.73 2.33 53.24
7.50% AU Small Finance Bank FD (MD 18/03/2021) Reliance Industries Ltd CP (MD 18/05/2020) Cash & Cash Equivalent Balancer Fund Government Securities 8.17% GOI 2044 (MD 01/12/2044)	0.93 0.73 2.33 53.24 10.59
7.50% AU Small Finance Bank FD (MD 18/03/2021) Reliance Industries Ltd CP (MD 18/05/2020) Cash & Cash Equivalent Balancer Fund Government Securities 8.17% GOI 2044 (MD 01/12/2044) 8.33% GOI 2026 (MD 09/07/2026)	0.93 0.73 2.33 53.24 10.59 6.80
7.50% AU Small Finance Bank FD (MD 18/03/2021) Reliance Industries Ltd CP (MD 18/05/2020) Cash & Cash Equivalent Balancer Fund Government Securities 8.17% GOI 2044 (MD 01/12/2044) 8.33% GOI 2026 (MD 09/07/2026) 364 Days TBill (MD 04/06/2020)	0.93 0.73 2.33 53.24 10.59 6.80 6.12
7.50% AU Small Finance Bank FD (MD 18/03/2021) Reliance Industries Ltd CP (MD 18/05/2020) Cash & Cash Equivalent Balancer Fund Government Securities 8.17% GOI 2044 (MD 01/12/2044) 8.33% GOI 2026 (MD 09/07/2026) 364 Days TBill (MD 04/06/2020) 9.23% GOI 2043 (MD 23/12/2043)	0.93 0.73 2.33 53.24 10.59 6.80 6.12 5.91
7.50% AU Small Finance Bank FD (MD 18/03/2021) Reliance Industries Ltd CP (MD 18/05/2020) Cash & Cash Equivalent Balancer Fund Government Securities 8.17% GOI 2044 (MD 01/12/2044) 8.33% GOI 2026 (MD 09/07/2026) 364 Days TBill (MD 04/06/2020) 9.23% GOI 2043 (MD 23/12/2043) 8.20% GOI (MD 15/02/2022)	0.93 0.73 2.33 53.24 10.59 6.80 6.12 5.91 5.53
7.50% AU Small Finance Bank FD (MD 18/03/2021) Reliance Industries Ltd CP (MD 18/05/2020) Cash & Cash Equivalent Balancer Fund Government Securities 8.17% GOI 2044 (MD 01/12/2044) 8.33% GOI 2026 (MD 09/07/2026) 364 Days TBill (MD 04/06/2020) 9.23% GOI 2043 (MD 23/12/2043) 8.20% GOI 2028 (MD 02/06/2028)	0.93 0.73 2.33 53.24 10.59 6.80 6.12 5.91 5.53 5.24
7.50% AU Small Finance Bank FD (MD 18/03/2021) Reliance Industries Ltd CP (MD 18/05/2020) Cash & Cash Equivalent Balancer Fund Government Securities 8.17% GOI 2044 (MD 01/12/2044) 8.33% GOI 2026 (MD 09/07/2026) 364 Days TBill (MD 04/06/2020) 9.23% GOI 2043 (MD 23/12/2043) 8.20% GOI 2043 (MD 23/12/2043) 8.20% GOI 2028 (MD 02/06/2028) 7.95% GOI 2032 (28.08.2032)	0.93 0.73 2.33 53.24 10.59 6.80 6.12 5.91 5.53 5.24 3.06
7.50% AU Small Finance Bank FD (MD 18/03/2021) Reliance Industries Ltd CP (MD 18/05/2020) Cash & Cash Equivalent Balancer Fund Government Securities 8.17% GOI 2044 (MD 01/12/2044) 8.33% GOI 2026 (MD 09/07/2026) 364 Days TBill (MD 04/06/2020) 9.23% GOI 2043 (MD 23/12/2043) 8.20% GOI (MD 15/02/2022) 8.60% GOI 2028 (MD 02/06/2028) 7.55% GOI 2032 (28.08.2032) 8.32% GOI (MD 02/08/2032)	0.93 0.73 2.33 53.24 10.59 6.80 6.12 5.91 5.53 5.24 3.06 2.09
7.50% AU Small Finance Bank FD (MD 18/03/2021) Reliance Industries Ltd CP (MD 18/05/2020) Cash & Cash Equivalent Balancer Fund Government Securities 8.17% GOI 2044 (MD 01/12/2044) 8.33% GOI 2026 (MD 09/07/2026) 364 Days TBill (MD 04/06/2020) 9.23% GOI 2043 (MD 23/12/2043) 8.20% GOI (MD 15/02/2022) 8.60% GOI 2028 (MD 02/06/2028) 7.95% GOI 2032 (28.08.2032) 8.32% GOI (MD 02/08/2032) 8.35% GOI 2022 (MD 11/06/2022)	0.93 0.73 2.33 53.24 10.59 6.80 6.12 5.91 5.53 5.24 3.06 2.09 1.64
7.50% AU Small Finance Bank FD (MD 18/03/2021) Reliance Industries Ltd CP (MD 18/05/2020) Cash & Cash Equivalent Balancer Fund Government Securities 8.17% GOI 2044 (MD 01/12/2044) 8.33% GOI 2026 (MD 09/07/2026) 364 Days TBill (MD 04/06/2020) 9.23% GOI 2043 (MD 23/12/2043) 8.20% GOI (MD 15/02/2022) 8.60% GOI 2028 (MD 02/06/2028) 7.95% GOI 2022 (8.08.2032) 8.32% GOI 2022 (MD 11/06/2022) 8.15% GOI 2022 (MD 11/06/2022) 8.79% GOI 2021 (MD 08/11/2021)	0.93 0.73 2.33 53.24 10.59 6.80 6.12 5.91 5.53 5.24 3.06 2.09 1.64 1.63
7.50% AU Small Finance Bank FD (MD 18/03/2021) Reliance Industries Ltd CP (MD 18/05/2020) Cash & Cash Equivalent Balancer Fund Government Securities 8.17% GOI 2044 (MD 01/12/2044) 8.33% GOI 2026 (MD 09/07/2026) 364 Days TBill (MD 04/06/2020) 9.23% GOI 2043 (MD 23/12/2043) 8.20% GOI (MD 15/02/2022) 8.60% GOI 2028 (MD 02/06/2028) 7.95% GOI 2028 (MD 02/06/2028) 7.95% GOI 2028 (MD 02/06/2028) 8.32% GOI (MD 02/08/2032) 8.32% GOI (MD 02/08/2032) 8.15% GOI 2022 (MD 11/06/2022) 8.79% GOI 2021 (MD 08/11/2021) 7% Fertilizer Co Spl GOI 2022 (MD 10/12/2022)	0.93 0.73 2.33 53.24 10.59 6.80 6.12 5.91 5.53 5.24 3.06 2.09 1.64 1.63 1.59
7.50% AU Small Finance Bank FD (MD 18/03/2021) Reliance Industries Ltd CP (MD 18/05/2020) Cash & Cash Equivalent Balancer Fund Government Securities 8.17% GOI 2044 (MD 01/12/2044) 8.33% GOI 2026 (MD 09/07/2026) 364 Days TBill (MD 04/06/2020) 9.23% GOI 2026 (MD 09/07/2043) 8.20% GOI 2028 (MD 23/12/2043) 8.20% GOI 2028 (MD 02/06/2028) 7.95% GOI 2022 (MD 10/206/2028) 7.95% GOI 2022 (28.08.2032) 8.25% GOI (MD 02/08/2032) 8.15% GOI 2022 (MD 11/02(1)) 7% Fertilizer Co Spl GOI 2022 (MD 10/12/2022) 8.08% GOI (MD 02/08/2022)	0.93 0.73 2.33 53.24 10.59 6.80 6.12 5.91 5.53 5.24 3.06 2.09 1.64 1.63 1.59 1.31
7.50% AU Small Finance Bank FD (MD 18/03/2021) Reliance Industries Ltd CP (MD 18/05/2020) Cash & Cash Equivalent Balancer Fund Government Securities 8.17% GOI 2044 (MD 01/12/2044) 8.33% GOI 2026 (MD 09/07/2026) 364 Days TBill (MD 04/06/2020) 9.23% GOI 2043 (MD 23/12/2043) 8.20% GOI (MD 15/02/2022) 8.60% GOI 2028 (MD 02/06/2028) 7.55% GOI 2028 (MD 02/06/2028) 7.55% GOI 2022 (MD 11/06/2022) 8.32% GOI (MD 02/08/2032) 8.15% GOI 2022 (MD 11/06/2022) 8.79% GOI 2022 (MD 11/06/2022) 8.08% GOI (MD 02/08/2022) 8.08% GOI (MD 02/08/2022) 8.28% GOI (MD 15/02/2032)	0.93 0.73 2.33 53.24 10.59 6.80 6.12 5.91 5.53 5.24 3.06 2.09 1.64 1.63 1.59 1.31 0.87
7.50% AU Small Finance Bank FD (MD 18/03/2021) Reliance Industries Ltd CP (MD 18/05/2020) Cash & Cash Equivalent Balancer Fund Government Securities 8.17% GOI 2044 (MD 01/12/2044) 8.33% GOI 2026 (MD 09/07/2026) 364 Days TBill (MD 04/06/2020) 9.23% GOI 2043 (MD 23/12/2043) 8.20% GOI (MD 15/02/2022) 8.60% GOI 2028 (MD 02/06/2028) 7.95% GOI 2032 (28.08.2032) 8.32% GOI (MD 20/208/2032) 8.32% GOI (MD 20/208/2032) 8.15% GOI 2022 (MD 11/06/2022) 8.79% GOI 2021 (MD 08/11/2021) 7% Fertilizer Co Spl GOI 2022 (MD 10/12/2022) 8.08% GOI (MD 02/08/2022)	0.93 0.73 2.33 53.24 10.59 6.80 6.12 5.91 5.53 5.24 3.06 2.09 1.64 1.63 1.59 1.31
7.50% AU Small Finance Bank FD (MD 18/03/2021) Reliance Industries Ltd CP (MD 18/05/2020) Cash & Cash Equivalent Balancer Fund Government Securities 8.17% GOI 2044 (MD 01/12/2044) 8.33% GOI 2026 (MD 09/07/2026) 364 Days TBill (MD 04/06/2020) 9.23% GOI 2043 (MD 23/12/2043) 8.20% GOI (MD 15/02/2022) 8.60% GOI 2028 (MD 02/06/2028) 7.55% GOI 2028 (MD 02/06/2028) 7.55% GOI 2022 (MD 02/06/2028) 8.32% GOI (MD 02/08/2032) 8.32% GOI (MD 02/08/2032) 8.15% GOI 2022 (MD 11/06/2022) 8.79% GOI 2021 (MD 08/11/2021) 7% Fertilizer Co Spl GOI 2022 (MD 10/12/2022) 8.88% GOI (MD 02/08/2022) 8.28% GOI (MD 15/02/2032) 8.83% GOI 2023 (MD 25/11/2023)	0.93 0.73 2.33 53.24 10.59 6.80 6.12 5.91 5.53 5.24 3.06 2.09 1.64 1.63 1.59 1.31 0.87 0.85
7.50% AU Small Finance Bank FD (MD 18/03/2021) Reliance Industries Ltd CP (MD 18/05/2020) Cash & Cash Equivalent Balancer Fund Government Securities 8.17% GOI 2044 (MD 01/12/2044) 8.33% GOI 2026 (MD 09/07/2026) 364 Days TBill (MD 04/06/2020) 9.23% GOI 2043 (MD 23/12/2043) 8.20% GOI (MD 15/02/2022) 8.60% GOI 2024 (MD 02/06/2028) 7.55% GOI 2022 (MD 11/06/2022) 8.35% GOI 2022 (MD 11/06/2022) 8.79% GOI 2022 (MD 11/06/2022) 8.79% GOI 2022 (MD 11/06/2022) 8.79% GOI 2022 (MD 11/06/2022) 8.85% GOI (MD 02/08/2032) 8.85% GOI (MD 02/08/2032) 8.85% GOI (MD 02/08/2032) 8.85% GOI (MD 15/02/2032) 8.83% GOI (MD 15/02/2032) 8.83% GOI (MD 15/02/2032) 8.83% GOI 2023 (MD 25/11/2023) Corporate Debt	0.93 0.73 2.33 53.24 10.59 6.80 6.12 5.53 5.24 3.06 2.09 1.64 1.63 1.59 1.31 0.87 0.85
7.50% AU Small Finance Bank FD (MD 18/03/2021) Reliance Industries Ltd CP (MD 18/05/2020) Cash & Cash Equivalent Balancer Fund Government Securities 8.17% G0I 2044 (MD 01/12/2044) 8.33% G0I 2026 (MD 09/07/2026) 364 Days TBill (MD 04/06/2020) 9.23% G0I 2043 (MD 23/12/2043) 8.20% G0I (MD 15/02/2022) 8.60% G0I 2028 (MD 02/06/2028) 7.55% G0I 2022 (MD 11/06/2022) 8.32% G0I (MD 02/08/2032) 8.15% G0I 2022 (MD 11/06/2022) 8.09% G0I (MD 15/02/2032) 8.28% G0I (MD 15/02/2032) 8.38% G0I 2023 (MD 25/11/2023) Corporate Debt 9.05% Reliance Industries Ltd NCD (MD 17/10/2028)	0.93 0.73 2.33 53.24 10.59 6.80 6.12 5.91 5.53 5.24 3.06 2.09 1.64 1.63 1.59 1.64 1.63 1.59 1.31 0.87 0.85 11.49 3.46
7.50% AU Small Finance Bank FD (MD 18/03/2021) Reliance Industries Ltd CP (MD 18/05/2020) Cash & Cash Equivalent Balancer Fund Government Securities 8.17% GOI 2044 (MD 01/12/2044) 8.33% GOI 2026 (MD 09/07/2026) 364 Days TBill (MD 04/06/2020) 9.23% GOI 2043 (MD 23/12/2043) 8.20% GOI 2028 (MD 02/06/2028) 7.95% GOI 2028 (MD 02/06/2028) 7.95% GOI 2028 (MD 02/06/2028) 8.32% GOI (MD 02/08/2032) 8.35% GOI 2022 (MD 11/06/2022) 8.79% GOI 2022 (MD 11/06/2022) 8.79% GOI 2022 (MD 08/11/2021) 7% Fertilizer Co Spl GOI 2022 (MD 10/12/2022) 8.28% GOI (MD 02/08/2032) 8.83% GOI 2023 (MD 25/11/2023) 8.28% GOI 2023 (MD 25/11/2023) 8.25% Indian Railway Fin Corp NCD (MD 28/02/2024)	0.93 0.73 2.33 53.24 10.59 6.80 6.12 5.53 5.24 3.06 2.09 1.64 1.63 1.59 1.31 0.87 0.85 11.49 3.46 3.29
7.50% AU Small Finance Bank FD (MD 18/03/2021) Reliance Industries Ltd CP (MD 18/05/2020) Cash & Cash Equivalent Balancer Fund Government Securities 8.17% GOI 2044 (MD 01/12/2044) 8.33% GOI 2026 (MD 09/07/2026) 364 Days TBill (MD 04/06/2020) 9.23% GOI 2043 (MD 23/12/2043) 8.20% GOI (MD 15/02/2022) 8.60% GOI 2028 (MD 02/06/2028) 7.95% GOI 2022 (MD 02/06/2028) 8.32% GOI (MD 02/08/2032) 8.15% GOI 2022 (MD 11/06/2022) 8.15% GOI 2021 (MD 08/11/2021) 7% Fertilizer Co Spl GOI 2022 (MD 10/12/2022) 8.83% GOI (MD 15/02/2032) 8.83% GOI (MD 15/02/2032) 8.83% GOI (MD 15/02/2032) 8.83% GOI (MD 15/02/2032) 8.83% GOI 2023 (MD 25/11/2023) Corporate Debt 9.05% Reliance Industries Ltd NCD (MD 17/10/2028) 8.25% Indian Railway Fin Corp NCD (MD 28/02/2024) 9.47% Power Grid Corporation Ltd NCD (MD 31/03/2022)	0.93 0.73 2.33 53.24 10.59 6.80 6.12 5.91 5.53 5.24 3.06 2.09 1.64 1.63 1.59 1.31 0.85 1.31 0.85 11.49 3.46 3.29 2.47
7.50% AU Small Finance Bank FD (MD 18/03/2021) Reliance Industries Ltd CP (MD 18/05/2020) Cash & Cash Equivalent Balancer Fund Government Securities 8.17% GOI 2044 (MD 01/12/2044) 8.33% GOI 2026 (MD 09/07/2026) 364 Days TBill (MD 04/06/2020) 9.23% GOI 2043 (MD 23/12/2043) 8.20% GOI (MD 15/02/2022) 8.60% GOI 2028 (MD 02/06/2028) 7.95% GOI 2032 (28.08.2032) 8.32% GOI (MD 02/08/2032) 8.15% GOI 2022 (MD 11/06/2022) 8.79% GOI 2022 (MD 11/06/2022) 8.79% GOI 2022 (MD 02/08/2022) 8.79% GOI 2022 (MD 02/08/2022) 8.83% GOI (MD 15/02/2032) 8.83% GOI (MD 15/02/2032) 8.83% GOI 2023 (MD 25/11/2023) 8.83% GOI 2023 (MD 25/11/2023) 8.25% Indian Railway Fin Corp NCD (MD 28/02/2024) 9.47% Power Grid Corporation LtD MCD (MD 31/03/2022) 9.35% Power Grid Corporation NCD (MD 29/08/2021)	0.93 0.73 2.33 53.24 10.59 6.80 6.12 5.91 5.53 5.24 3.06 2.09 1.64 1.63 1.59 1.31 0.87 0.85 0.85 11.49 3.46 3.29 2.47 1.62
7.50% AU Small Finance Bank FD (MD 18/03/2021) Reliance Industries Ltd CP (MD 18/05/2020) Cash & Cash Equivalent Balancer Fund Government Securities 8.17% GOI 2044 (MD 01/12/2044) 8.33% GOI 2026 (MD 09/07/2026) 364 Days TBill (MD 04/06/2020) 9.23% GOI 2043 (MD 23/12/2043) 8.20% GOI 2043 (MD 23/12/2043) 8.20% GOI 2028 (MD 02/06/2028) 7.95% GOI 2032 (28.08.2032) 8.32% GOI (MD 15/02/2022) 8.35% GOI 2022 (MD 11/06/2022) 8.79% GOI 2022 (MD 11/06/2022) 8.79% GOI 2022 (MD 11/06/2022) 8.79% GOI 2022 (MD 10/12/2022) 8.83% GOI (MD 02/08/2032) 8.83% GOI (MD 02/08/2032) 8.83% GOI (MD 02/08/2032) 8.83% GOI (MD 02/08/2022) 8.83% GOI (MD 15/02/2032) 8.83% GOI (MD 15/02/2032) 8.35% Indian Railway Fin Corp NCD (MD 28/02/2024) 9.47% Power Grid Corporation Ltd NCD (MD 11/03/2022) 9.35% Power Finance Corpn. Ltd. NCD (MD 01/08/2021)	0.93 0.73 2.33 53.24 10.59 6.80 6.12 5.91 5.53 5.24 3.06 2.09 1.64 1.63 1.59 1.64 1.63 1.59 1.31 0.85 11.49 3.46 3.29 2.47 1.62 0.65
7.50% AU Small Finance Bank FD (MD 18/03/2021) Reliance Industries Ltd CP (MD 18/05/2020) Cash & Cash Equivalent Balancer Fund Government Securities 8.17% GOI 2044 (MD 01/12/2044) 8.33% GOI 2026 (MD 09/07/2026) 364 Days TBill (MD 04/06/2020) 9.23% GOI 2043 (MD 23/12/2043) 8.20% GOI (MD 15/02/2022) 8.60% GOI 2028 (MD 02/06/2028) 7.55% GOI 2032 (28.08.2032) 8.32% GOI (MD 02/08/2032) 8.15% GOI 2022 (MD 11/06/2022) 8.79% GOI 2022 (MD 11/06/2022) 8.79% GOI 2022 (MD 02/08/2022) 8.85% GOI (MD 15/02/2022) 8.83% GOI (MD 15/02/2032) 8.83% GOI (MD 15/02/2032) 8.83% GOI (MD 15/02/2032) 8.83% GOI 2023 (MD 25/11/2023) Corporate Debt 9.05% Reliance Industries Ltd NCD (MD 17/10/2028) 8.25% Indian Railway Fin Corp NCD (MD 28/02/2024) 9.47% Power Grid Corporation Ltd NCD (MD 31/03/2022) 9.35% Power Grid Corporation NCD (MD 29/08/2021)	0.93 0.73 2.33 53.24 10.59 6.80 6.12 5.91 5.53 5.24 3.06 2.09 1.64 1.63 1.59 1.31 0.87 0.85 0.85 11.49 3.46 3.29 2.47 1.62
7.50% AU Small Finance Bank FD (MD 18/03/2021) Reliance Industries Ltd CP (MD 18/05/2020) Cash & Cash Equivalent Balancer Fund Government Securities 8.17% GOI 2044 (MD 01/12/2044) 8.33% GOI 2026 (MD 09/07/2026) 364 Days TBill (MD 04/06/2020) 9.23% GOI 2043 (MD 23/12/2043) 8.20% GOI 2043 (MD 23/12/2043) 8.20% GOI 2028 (MD 02/06/2028) 7.95% GOI 2032 (28.08.2032) 8.32% GOI (MD 15/02/2022) 8.35% GOI 2022 (MD 11/06/2022) 8.79% GOI 2022 (MD 11/06/2022) 8.79% GOI 2022 (MD 11/06/2022) 8.79% GOI 2022 (MD 10/12/2022) 8.83% GOI (MD 02/08/2032) 8.83% GOI (MD 02/08/2032) 8.83% GOI (MD 02/08/2032) 8.83% GOI (MD 02/08/2022) 8.83% GOI (MD 15/02/2032) 8.83% GOI (MD 15/02/2032) 8.35% Indian Railway Fin Corp NCD (MD 28/02/2024) 9.47% Power Grid Corporation Ltd NCD (MD 11/03/2022) 9.35% Power Finance Corpn. Ltd. NCD (MD 01/08/2021)	0.93 0.73 2.33 53.24 10.59 6.80 6.12 5.91 5.53 5.24 3.06 2.09 1.64 1.63 1.59 1.64 1.63 1.59 1.31 0.85 11.49 3.46 3.29 2.47 1.62 0.65
7.50% AU Small Finance Bank FD (MD 18/03/2021) Reliance Industries Ltd CP (MD 18/05/2020) Cash & Cash Equivalent Balancer Fund Government Securities 8.17% GOI 2044 (MD 01/12/2044) 8.33% GOI 2026 (MD 09/07/2026) 364 Days TBill (MD 04/06/2020) 9.23% GOI 2043 (MD 23/12/2043) 8.20% GOI (MD 15/02/2022) 8.60% GOI 2028 (MD 02/06/2028) 7.95% GOI 2032 (28.08.2032) 8.32% GOI (MD 02/08/2032) 8.15% GOI 2022 (MD 11/06/2022) 8.79% GOI 2021 (MD 08/11/2021) 7% Fertilizer Co Spl GOI 2022 (MD 10/12/2022) 8.28% GOI (MD 15/02/2032) 8.28% GOI (MD 15/02/2032) 8.28% GOI (MD 15/02/2032) 8.28% GOI (MD 15/02/2032) 8.28% GOI (MD 15/02/2032) 8.25% Indian Railway Fin Corp NCD (MD 28/02/2024) 9.47% Power Grid Corporation Ltd NCD (MD 11/03/2022) 9.35% Power Finance Corpn. Ltd. NCD (MD 01/08/2021) 7.50% Power Finance Corpn. Ltd. NCD (MD 01/08/2021)	0.93 0.73 2.33 53.24 10.59 6.80 6.12 5.91 5.53 5.24 3.06 2.09 1.64 1.63 1.59 1.64 1.63 1.59 1.64 1.63 1.59 1.64 1.63 1.59 1.64 1.63 1.59 1.64 1.63 1.59 1.64 1.63 1.59 1.64 1.63 1.59 1.64 1.63 1.59 1.64 1.64 1.63 1.59 1.64 1.65 1.65 1.64 1.65 1.64 1.65 1.64 1.65 1.64 1.65 1.64 1.65 1.65 1.65 1.65 1.65 1.65 1.65 1.65
7.50% AU Small Finance Bank FD (MD 18/03/2021) Reliance Industries Ltd CP (MD 18/05/2020) Cash & Cash Equivalent Balancer Fund Government Securities 8.17% GOI 2024 (MD 01/12/2044) 8.33% GOI 2026 (MD 09/07/2026) 364 Days TBill (MD 04/06/2020) 9.23% GOI 2043 (MD 23/12/2043) 8.20% GOI (MD 15/02/2022) 8.60% GOI 2028 (MD 02/06/2028) 7.55% GOI 2022 (MD 11/06/2022) 8.15% GOI 2022 (MD 11/06/2022) 8.79% GOI 2022 (MD 11/06/2022) 8.79% GOI 2022 (MD 11/06/2022) 8.83% GOI (MD 15/02/2032) 8.38% GOI (MD 15/02/2032) 8.38% GOI (MD 15/02/2032) 8.38% GOI (MD 15/02/2032) 8.38% GOI 2023 (MD 25/11/2023) Corporate Debt 9.05% Reliance Industries Ltd NCD (MD 17/10/2028) 8.25% Indian Railway Fin Corp NCD (MD 28/02/2024) 9.35% Power Grid Corporation Ltd NCD (MD 31/03/2022) 9.35% Power Grid Corporation Ltd NCD (MD 101/08/2021) 9.35% Power Finance Corpon. Ltd. NCD (MD 01/08/2021) 9.35% Power Finance Corpon Ltd. NCD (MD 01/08/2021)	0.93 0.73 2.33 53.24 10.59 6.80 6.12 5.91 5.53 5.24 3.06 2.09 1.64 1.63 1.59 1.31 0.87 0.85 1.31 0.87 0.85 1.49 3.46 3.29 2.47 1.62 0.65 20.01 2.50 1.86
7.50% AU Small Finance Bank FD (MD 18/03/2021) Reliance Industries Ltd CP (MD 18/05/2020) Cash & Cash Equivalent Balancer Fund Government Securities 8.17% GOI 2024 (MD 01/12/2044) 8.33% GOI 2026 (MD 09/07/2026) 364 Days TBill (MD 04/06/2020) 9.23% GOI 2043 (MD 23/12/2043) 8.20% GOI (MD 15/02/2022) 8.60% GOI 2028 (MD 02/06/2028) 7.55% GOI 2032 (28.08.2032) 8.15% GOI 2022 (MD 11/06/2022) 8.75% GOI 2022 (MD 11/06/2022) 8.75% GOI (MD 02/08/2022) 8.83% GOI 2023 (MD 25/11/2023) Corporate Debt 9.05% Reliance Industries Ltd NCD (MD 17/10/2028) 8.25% Indian Railway Fin Corp NCD (MD 28/02/2024) 9.47% Power Grid Corporation Ltd NCD (MD 31/03/2022) 9.35% Power Finance Corpon Ltd. NCD (MD 17/08/2021) 9.36% Power Finance Corporation RCD (MD 29/08/2021) 9.36% Power Finance Corponation Rel MOL 01/08/2021)	0.93 0.73 2.33 53.24 10.59 6.80 6.12 5.91 5.53 5.24 3.06 2.09 1.64 1.63 1.59 1.31 0.87 0.85 1.31 0.87 0.85 11.49 3.46 3.29 2.47 1.62 0.65 20.01 2.50 1.86 1.81
7.50% AU Small Finance Bank FD (MD 18/03/2021) Reliance Industries Ltd CP (MD 18/05/2020) Cash & Cash Equivalent Balancer Fund Government Securities 8.17% GOI 2044 (MD 01/12/2044) 8.33% GOI 2026 (MD 09/07/2026) 364 Days TBill (MD 04/06/2020) 9.23% GOI 2043 (MD 23/12/2043) 8.20% GOI (MD 15/02/2022) 8.60% GOI 2028 (MD 02/06/2028) 7.95% GOI 2028 (MD 02/06/2028) 7.95% GOI 2022 (MD 11/06/2022) 8.15% GOI 2022 (MD 11/06/2022) 8.79% GOI 2022 (MD 11/06/2022) 8.79% GOI 2022 (MD 11/06/2022) 8.83% GOI 2021 (MD 08/11/2021) 7% Fertilizer Co SpI GOI 2022 (MD 10/12/2022) 8.83% GOI 2023 (MD 25/11/2023) Bash GOI (MD 15/02/2032) 8.83% GOI 2023 (MD 25/11/2023) Bash GOI 2023 (MD 2023 (MD 202) Bash GOI 2023 (MD 202) Bash GOI 2023 (MD 202) Bash GOI 2023 (MD 202)	0.93 0.73 2.33 53.24 10.59 6.80 6.12 5.91 5.53 5.24 3.06 2.09 1.64 1.63 1.59 1.31 0.87 0.85 1.49 3.46 3.29 2.47 1.62 0.65 20.01 2.50 1.86 1.81 1.71
7.50% AU Small Finance Bank FD (MD 18/03/2021) Reliance Industries Ltd CP (MD 18/05/2020) Cash & Cash Equivalent Balancer Fund Government Securities 8.17% GOI 2044 (MD 01/12/2044) 8.33% GOI 2026 (MD 09/07/2026) 364 Days TBill (MD 04/06/2020) 9.23% GOI 2043 (MD 23/12/2043) 8.20% GOI (MD 15/02/2022) 8.60% GOI 2028 (MD 02/06/2028) 7.95% GOI 2022 (MD 11/06/2022) 8.32% GOI (MD 02/08/2032) 8.35% GOI 2022 (MD 11/06/2022) 8.45% GOI 2022 (MD 11/06/2022) 8.79% GOI 2021 (MD 08/11/2021) 7% Fertilizer Cospl GOI 2022 (MD 10/12/2022) 8.83% GOI 2023 (MD 25/11/2023) Corporate Debt 9.05% Reliance Industries Ltd NCD (MD 17/10/2028) 8.25% Indian Railway Fin Corp NCD (MD 28/02/2024) 9.47% Power Grid Corporation Ltd NCD (MD 31/03/2022) 9.35% Power Grid Corporation NCD (MD 29/08/2021) 9.35% Power Finance Corp. Ltd. NCD (MD 101/08/2021) 9.35% Power Finance Corporation Reliance HDFC Bank Limited Housing Development Finance Corporation Reliance Industries Limited ICICI Bank Limited	0.93 0.73 2.33 53.24 10.59 6.80 6.12 5.91 5.53 5.24 3.06 2.09 1.64 1.63 1.59 1.31 0.87 0.85 1.49 3.46 3.29 2.47 1.62 0.65 20.01 2.50 1.86 8.29 2.47 1.62 0.65 20.01 2.50 1.81 1.71 1.22
7.50% AU Small Finance Bank FD (MD 18/03/2021) Reliance Industries Ltd CP (MD 18/05/2020) Cash & Cash Equivalent Balancer Fund Government Securities 8.17% GOI 2044 (MD 01/12/2044) 8.33% GOI 2026 (MD 09/07/2026) 364 Days TBill (MD 04/06/2020) 9.23% GOI 2043 (MD 23/12/2043) 8.20% GOI (MD 15/02/2022) 8.60% GOI 2028 (MD 02/06/2028) 7.95% GOI 2028 (MD 02/06/2028) 7.95% GOI 2022 (MD 11/06/2022) 8.32% GOI (MD 02/08/2032) 8.35% GOI 2022 (MD 11/06/2022) 8.79% GOI 2022 (MD 11/06/2022) 8.83% GOI 2022 (MD 10/12/2022) 8.83% GOI 2023 (MD 25/11/2023) Corporate Debt 9.05% Reliance Industries Ltd NCD (MD 17/10/2028) 8.25% Indian Railway Fin Corp NCD (MD 28/02/2024) 9.47% Power Grid Corporation Ltd NCD (MD 31/03/2022) 9.35% Power Grid Corporation NCD (MD 29/08/2021) 9.35% Power Finance Corp. Ltd. NCD (MD 11/08/2021) 7.55% Power Finance Corporation Reliance Industries Limited Housing Development Finance Corporation Reliance Industries Limited ICICI Bank Limited Kotak Mahindra Bank Limited Infosys Limited	0.93 0.73 2.33 53.24 10.59 6.80 6.12 5.53 5.24 3.06 2.09 1.64 1.63 1.59 1.64 1.62 0.65 1.64 1.62 0.65 1.64 1.62 0.65 1.64 1.62 0.65 1.64 1.62 0.65 1.64 1.62 0.65 1.64 1.62 0.65 1.64 1.62 0.65 1.64 1.62 0.65 1.64 1.62 0.65 1.64 1.62 0.65 1.64 1.62 0.65 1.64 1.62 0.65 1.64 1.62 0.65 1.81 1.71 1.22 1.64 1.59 1.64 1.62 0.65 1.64 1.62 0.65 1.81 1.71 1.22 1.50 1.86 1.81 1.71
7.50% AU Small Finance Bank FD (MD 18/03/2021) Reliance Industries Ltd CP (MD 18/05/2020) Cash & Cash Equivalent Balancer Fund Government Securities 8.17% GOI 2044 (MD 01/12/2044) 8.33% GOI 2026 (MD 09/07/2026) 364 Days TBill (MD 04/06/2020) 9.23% GOI 2043 (MD 23/12/2043) 8.20% GOI (MD 15/02/2022) 8.60% GOI 2028 (MD 02/06/2028) 7.95% GOI 2028 (MD 02/06/2028) 8.32% GOI (MD 02/08/2032) 8.32% GOI 2022 (MD 11/06/2022) 8.35% GOI 2022 (MD 11/06/2022) 8.79% GOI 2022 (MD 11/06/2022) 8.28% GOI 40D 22/08/2032) 8.28% GOI 40D 22/08/2032) 8.83% GOI 2023 (MD 25/11/2021) 7% Fertilizer Co SpI GOI 2022 (MD 10/12/2022) 8.28% GOI 40D 15/02/2032) 8.28% GOI 40D 15/02/2032) 8.28% GOI 40D 15/02/2032) 8.25% Indian Railway Fin Corp NCD (MD 28/02/2024) 9.47% Power Grid Corporation Ltd NCD (MD 31/03/2022) 9.35% Power Finance Corporation NCD (MD 21/08/2021) 9.35% Power Finance Corporation NCD (MD 10/08/2021) 9.36% Power Finance Corporation Reliance Industries Limited HOUSing Development Finance Corporation Reliance Industries Limited ICICI Bank Limited Kotak Mahindra Bank Limited	0.93 0.73 2.33 53.24 10.59 6.80 6.12 5.91 5.53 5.24 3.06 2.09 1.64 1.63 1.59 1.31 0.87 0.85 1.49 3.46 3.29 2.47 1.62 0.65 20.01 2.50 1.86 8.29 2.47 1.62 0.65 20.01 2.50 1.81 1.71 1.22

0.95

0.88

0.70

0.69

0.67

0.64

0.62

ITC Limited

Axis Bank Limited

Bajaj Finserv Limited

Asian Paints Limited Bharti Airtel Limited

Larsen & Toubro Limited

Crompton Greaves Consumer Electricals Limited

Dr Reddy Laboratories	0.44
State Bank of India	0.44
Dabur India Limited	0.39
Bajaj Finance Limited	0.35
Mahindra And Mahindra Limited	0.34
ACC Limited	0.32
Maruti Suzuki India Limited	0.31
GAIL (India) Limited	0.24
Ultratech Cement Limited	0.24
Bandhan Bank Ltd	0.22
Majesco Limited	0.19
NTPC Limited	0.18
MMI, Deposits, CBLO & Others	15.26
TREP - 02 Mar 2020	14.15
Cash & Cash Equivalent	1.11

Enhancer Fund **Government Securities** 7.95% GOI 2032 (28.08.2032) 3.00 9.23% GOI 2043 (MD 23/12/2043) 2.96 8.60% GOI 2028 (MD 02/06/2028) 2.60 8.24% GOI (MD 15/02/2027) 1.91 8.13% GOI 2045 (MD 22/06/2045) 1.77 7.88% GOI 2030 (MD 19/03/2030) 1.46 6.97% GOI 2026 (MD 06/09/2026) 1.36 364 Days TBill (MD 21/01/2021) 1.13 8.28% GOI (MD 15/02/2032) 1.04 7.06% GOI 2046 (MD 10/10/2046) N 87 8.17% GOI 2044 (MD 01/12/2044) 0.78 364 Days TBill (MD 17/12/2020) 0.76 8.28% GOI 2027 (MD 21/09/2027) 0.76 7.59% GOI 2026 (MD 11/01/2026) 0.75 8.33% GOI 2026 (MD 09/07/2026) 0.75 364 Days TBill (MD 04/02/2021) 0.75 6.17% GOI (MD 15/07/2021) 0.65 7.50% GOI 2034 (10.08.2034) 0.64 6.79% GOI 2029 (MD 26/12/2029) 0.64 7.57% GOI (MD 17/06/2033) 0.59 8.20% GOI 2025 (MD 24/09/2025) 0.43 8.22% State Developement -Punjab Spl 2026 0.42 (MD 30/03/2026) 7.27% GOI (MD 08/04/2026) 0.41 364 Days TBill (MD 24/12/2020) 0.38 7.69% GOI 2043 (MD 17/06/2043) 0.34 8.33% GOI 2036 (07/06/2036) 0.31 8.32% GOI (MD 02/08/2032) 0.24 8.83% GOI 2041 (MD 12/12/2041) 0.21 8.35% GOI 2022 (M/D. 14.05.2022) 0.20 8.97% GOI 2030 (MD 05/12/2030) 0.18 8.35% State Developement -Gujrat 2029 (MD 0.17 06/03/2029) 8.43% State Developement Loan-TN2028(MD 0.17 07/03/2028) 7.73% GOI 2034 (MD 19/12/2034) 0.17 7.40% GOI 2035 (MD 09/09/2035) 0.17 7% Fertilizer Co Spl GOI 2022 (MD 10/12/2022) 0.16 6.62% GOI 2051 (MD 28/11/2051) 0.16 8.83% GOI 2023 (MD 25/11/2023) 0.15 9.63% State Developement -Maharashtra 2024 (MD 0.13 12/02/2024) 8.20% GOI Oil Spl Bond 2023 (MD - 10/11/2023) 0.13 8.30% GOI 2040 (MD 02/07/2040) 0.11 8.91% State Developement -Andhra Pradesh 2022(MD 0.08 21/11/2022) 8.85% State Developement Loan-Maharashtra2022(MD 0.08 03/10/2022) 9.95% Food Corporation of India NCD (MD 07/03/2022) 0.08 10.18% GOI 2026 (M/D. 11.09.2026) 0.07 364 Days TBill (MD 14/05/2020) 0.06

8.30% Fertilizer Co GOI (MD 07/12/2023)	
	0.05
7.80% GOI (MD 11/04/2021)	0.05
6.13% GOI 2028 (MD 04.06.2028)	0.04
7.62% GOI 2039 (MD 15/09/2039)	0.03
8.03% FCI Spl Bonds (MD 15/12/2024)	0.03
8.26% GOI 2027 (MD - 02/08/2027)	0.02
8.15% GOI FCI SB Bonds (MD 16/10/2022)	0.01
· · · · · · · · · · · · · · · · · · ·	
6.30% GOI 2023 (MD 09/04/2023)	0.01
7.94% GOI Bond 24-05-2021	0.01
8.20% GOI Oil (MD 12/02/2024)	0.01
8.40% Oil Mkt Co GOI Bond 2026 (MD 29/03/2026)	0.01
7.59% GOI 2029 (MD 20/03/2029)	0.01
7.80% GOI (MD 03/05/2020)	0.01
8.15% GOI 2022 (MD 11/06/2022)	
	0.01
8.20% GOI (MD 15/02/2022)	0.01
7.32% GOI 2024 (MD 28/01/2024)	0.003
7.95% GOI Fertilizers Co Spl Bonds (MD 18/02/2026)	0.003
8.23% FCI GOI Bond 2027 (MD 12/02/2027)	0.002
8.13% GOI (MD 21/09/2022)	0.002
8.00% Oil Mkt Co GOI Bond 2026	0.001
6.90% Oil Mkt Co GOI Bond 2026 (MD 04/02/2026)	0.001
10.70% GOI 22/04/2020	0.001
6.01% GOI 2028 (MD 25/03/2028)	0.0004
	0.0004
Corporate Debt	30.17
	1
2% Tata Steel Ltd NCD (MD 23/04/2022)	1.49
8.90% SBI 10 Year Basel 3 Compliant Tier 2 SR	0.85
1(02/11/28)	0.05
9.55% Hindalco Industries Ltd. NCD (MD 25/04/2022)	0.80
7.23% Power Finance Corpn. Ltd. NCD (MD 05/01/2027)	
(SR:155	0.63
9.475% Aditya Birla Finance Ltd NCD G-8 (MD	0.55
18/03/2022)	
7.50% Apollo Tyres Limited Maturity 20Th Oct 2023	0.48
9.39% Power Finance Corporation Ltd NCD (MD	0.40
27/08/2029)	0.46
Aditya Birla Fashion & Retail Ltd ZCB (MD 14/08/2021)	0.46
8.45% IRFC NCD (MD 04/12/2028)	0.42
8.27% Rural Electrification Corpn. Ltd. NCD (MD	0.42
06/02/2025)	0.42
8.03% Power Finance Corporation Ltd NCD (MD	0.42
02/05/2026) (Put	0.42
9.02% Rural Electrification Corpn. Ltd. NCD (MD	
19/11/2022)	0.42
	0 / 1
8.15% Tata Steel Ltd NCD (MD 01/10/2026)	0.41
	0.41 0.41
8.15% Tata Steel Ltd NCD (MD 01/10/2026)	
8.15% Tata Steel Ltd NCD (MD 01/10/2026) 9.02% Tata Motors Ltd NCD (MD 10/12/2021) 7.60% Axis Bank Ltd NCD (MD 20/10/2023)	0.41 0.41
8.15% Tata Steel Ltd NCD (MD 01/10/2026) 9.02% Tata Motors Ltd NCD (MD 10/12/2021) 7.60% Axis Bank Ltd NCD (MD 20/10/2023) 8.39% NABARD NCD (MD 19/07/2021) Series 19D	0.41 0.41 0.40
8.15% Tata Steel Ltd NCD (MD 01/10/2026) 9.02% Tata Motors Ltd NCD (MD 10/12/2021) 7.60% Axis Bank Ltd NCD (MD 20/10/2023) 8.39% NABARD NCD (MD 19/07/2021) Series 19D 9.60% Hindalco Industries Ltd. NCD (MD 02/08/2022)	0.41 0.41 0.40 0.40
8.15% Tata Steel Ltd NCD (MD 01/10/2026) 9.02% Tata Motors Ltd NCD (MD 10/12/2021) 7.60% Axis Bank Ltd NCD (MD 20/10/2023) 8.39% NABARD NCD (MD 19/07/2021) Series 19D 9.60% Hindalco Industries Ltd. NCD (MD 02/08/2022) 8.5250% LIC Housing Finance Ltd. NCD (MD 24/09/2020)	0.41 0.41 0.40
8.15% Tata Steel Ltd NCD (MD 01/10/2026) 9.02% Tata Motors Ltd NCD (MD 10/12/2021) 7.60% Axis Bank Ltd NCD (MD 20/10/2023) 8.39% NABARD NCD (MD 19/07/2021) Series 19D 9.60% Hindalco Industries Ltd. NCD (MD 02/08/2022)	0.41 0.41 0.40 0.40 0.40
8.15% Tata Steel Ltd NCD (MD 01/10/2026) 9.02% Tata Motors Ltd NCD (MD 10/12/2021) 7.60% Axis Bank Ltd NCD (MD 20/10/2023) 8.39% NABARD NCD (MD 19/07/2021) Series 19D 9.60% Hindalco Industries Ltd. NCD (MD 02/08/2022) 8.5250% LIC Housing Finance Ltd. NCD (MD 24/09/2020) 7.5438% Kotak Mahindra Prime Ltd. NCD (MD	0.41 0.41 0.40 0.40
8.15% Tata Steel Ltd NCD (MD 01/10/2026) 9.02% Tata Motors Ltd NCD (MD 10/12/2021) 7.60% Axis Bank Ltd NCD (MD 20/10/2023) 8.39% NABARD NCD (MD 19/07/2021) Series 19D 9.60% Hindalco Industries Ltd. NCD (MD 02/08/2022) 8.5250% LIC Housing Finance Ltd. NCD (MD 24/09/2020) 7.5438% Kotak Mahindra Prime Ltd. NCD (MD 08/01/2021)	0.41 0.41 0.40 0.40 0.40 0.40 0.40
8.15% Tata Steel Ltd NCD (MD 01/10/2026) 9.02% Tata Motors Ltd NCD (MD 10/12/2021) 7.60% Axis Bank Ltd NCD (MD 20/10/2023) 8.39% NABARD NCD (MD 19/07/2021) Series 19D 9.60% Hindalco Industries Ltd. NCD (MD 02/08/2022) 8.5250% LIC Housing Finance Ltd. NCD (MD 02/08/2020) 7.5438% Kotak Mahindra Prime Ltd. NCD (MD 08/01/2021) 8.65% Larsen And Tubro Ltd. Reset 8.95% (MD	0.41 0.41 0.40 0.40 0.40
8.15% Tata Steel Ltd NCD (MD 01/10/2026) 9.02% Tata Motors Ltd NCD (MD 10/12/2021) 7.60% Axis Bank Ltd NCD (MD 20/10/2023) 8.39% NABARD NCD (MD 19/07/2021) Series 19D 9.60% Hindalco Industries Ltd. NCD (MD 02/08/2022) 8.5250% LIC Housing Finance Ltd. NCD (MD 02/08/2022) 7.5438% Kotak Mahindra Prime Ltd. NCD (MD 08/01/2021) 8.65% Larsen And Tubro Ltd. Reset 8.95% (MD 26/05/2020)	0.41 0.41 0.40 0.40 0.40 0.40 0.40
8.15% Tata Steel Ltd NCD (MD 01/10/2026) 9.02% Tata Motors Ltd NCD (MD 10/12/2021) 7.60% Axis Bank Ltd NCD (MD 20/10/2023) 8.39% NABARD NCD (MD 19/07/2021) Series 19D 9.60% Hindalco Industries Ltd. NCD (MD 02/08/2022) 8.5250% LIC Housing Finance Ltd. NCD (MD 24/09/2020) 7.5438% Kotak Mahindra Prime Ltd. NCD (MD 02/09/2020) 8.65% Larsen And Tubro Ltd. Reset 8.95% (MD 26/05/2020) 8.75% Larsen & Toubro Ltd Part Pay Stepup 9.15 NCD	0.41 0.41 0.40 0.40 0.40 0.40 0.40
8.15% Tata Steel Ltd NCD (MD 01/10/2026) 9.02% Tata Motors Ltd NCD (MD 10/12/2021) 7.60% Axis Bank Ltd NCD (MD 20/10/2023) 8.39% NABARD NCD (MD 19/07/2021) Series 19D 9.60% Hindalco Industries Ltd. NCD (MD 02/08/2022) 8.5250% LIC Housing Finance Ltd. NCD (MD 24/09/2020) 7.5438% Kotak Mahindra Prime Ltd. NCD (MD 08/01/2021) 8.65% Larsen And Tubro Ltd. Reset 8.95% (MD 26/05/2020) 8.75% Larsen & Toubro Ltd Part Pay Stepup 9.15 NCD 11/05/202	0.41 0.40 0.40 0.40 0.40 0.40 0.40 0.40
8.15% Tata Steel Ltd NCD (MD 01/10/2026) 9.02% Tata Motors Ltd NCD (MD 10/12/2021) 7.60% Axis Bank Ltd NCD (MD 20/10/2023) 8.39% NABARD NCD (MD 19/07/2021) Series 19D 9.60% Hindalco Industries Ltd. NCD (MD 02/08/2022) 8.5250% LIC Housing Finance Ltd. NCD (MD 02/08/2022) 7.5438% Kotak Mahindra Prime Ltd. NCD (MD 02/08/2020) 7.5438% Kotak Mahindra Prime Ltd. NCD (MD 02/08/2020) 8.65% Larsen And Tubro Ltd. Reset 8.95% (MD 26/05/2020) 8.75% Larsen & Toubro Ltd Part Pay Stepup 9.15 NCD 11/05/202 7.30% Power Grid Corporation NCD (MD 19/06/2027)	0.41 0.40 0.40 0.40 0.40 0.40 0.40 0.40
8.15% Tata Steel Ltd NCD (MD 01/10/2026) 9.02% Tata Motors Ltd NCD (MD 10/12/2021) 7.60% Axis Bank Ltd NCD (MD 20/10/2023) 8.39% NABARD NCD (MD 19/07/2021) Series 19D 9.60% Hindalco Industries Ltd. NCD (MD 02/08/2022) 8.5250% LIC Housing Finance Ltd. NCD (MD 24/09/2020) 7.5438% Kotak Mahindra Prime Ltd. NCD (MD 08/01/2021) 8.65% Larsen And Tubro Ltd. Reset 8.95% (MD 26/05/2020) 8.75% Larsen & Toubro Ltd Part Pay Stepup 9.15 NCD 11/05/202	0.41 0.40 0.40 0.40 0.40 0.40 0.40 0.40
8.15% Tata Steel Ltd NCD (MD 01/10/2026) 9.02% Tata Motors Ltd NCD (MD 10/12/2021) 7.60% Axis Bank Ltd NCD (MD 20/10/2023) 8.39% NABARD NCD (MD 19/07/2021) Series 19D 9.60% Hindalco Industries Ltd. NCD (MD 02/08/2022) 8.5250% LIC Housing Finance Ltd. NCD (MD 02/08/2022) 7.5438% Kotak Mahindra Prime Ltd. NCD (MD 02/08/2020) 7.5438% Kotak Mahindra Prime Ltd. NCD (MD 02/08/2020) 8.65% Larsen And Tubro Ltd. Reset 8.95% (MD 26/05/2020) 8.75% Larsen & Toubro Ltd Part Pay Stepup 9.15 NCD 11/05/202 7.30% Power Grid Corporation NCD (MD 19/06/2027)	0.41 0.40 0.40 0.40 0.40 0.40 0.40 0.40
8.15% Tata Steel Ltd NCD (MD 01/10/2026) 9.02% Tata Motors Ltd NCD (MD 10/12/2021) 7.60% Axis Bank Ltd NCD (MD 20/10/2023) 8.39% NABARD NCD (MD 19/07/2021) Series 19D 9.60% Hindalco Industries Ltd. NCD (MD 02/08/2022) 8.5250% LIC Housing Finance Ltd. NCD (MD 24/09/2020) 7.5438% Kotak Mahindra Prime Ltd. NCD (MD 24/09/2020) 7.5438% Kotak Mahindra Prime Ltd. NCD (MD 26/09/2020) 8.65% Larsen And Tubro Ltd. Reset 8.95% (MD 26/05/2020) 8.75% Larsen & Toubro Ltd Part Pay Stepup 9.15 NCD 11/05/202 7.30% Power Grid Corporation NCD (MD 19/06/2027) 9.35% Rural Electrification Corpn. Ltd. NCD (MD 19/06/2022)	0.41 0.41 0.40 0.40 0.40 0.40 0.40 0.40
8.15% Tata Steel Ltd NCD (MD 01/10/2026) 9.02% Tata Motors Ltd NCD (MD 10/12/2021) 7.60% Axis Bank Ltd NCD (MD 20/10/2023) 8.39% NABARD NCD (MD 19/07/2021) Series 19D 9.60% Hindalco Industries Ltd. NCD (MD 02/08/2022) 8.5250% LIC Housing Finance Ltd. NCD (MD 24/09/2020) 7.5438% Kotak Mahindra Prime Ltd. NCD (MD 24/09/2020) 8.55% Larsen And Tubro Ltd. Reset 8.95% (MD 26/05/2020) 8.75% Larsen & Toubro Ltd Part Pay Stepup 9.15 NCD 11/05/202 7.30% Power Grid Corporation NCD (MD 19/06/2027) 9.35% Rural Electrification Corpn. Ltd. NCD (MD 15/06/2022) 8.72% Kotak Mahindra Bank Ltd NCD (MD 14/01/2022)	0.41 0.41 0.40 0.40 0.40 0.40 0.40 0.40
8.15% Tata Steel Ltd NCD (MD 01/10/2026) 9.02% Tata Motors Ltd NCD (MD 10/12/2021) 7.60% Axis Bank Ltd NCD (MD 20/10/2023) 8.39% NABARD NCD (MD 19/07/2021) Series 19D 9.60% Hindalco Industries Ltd. NCD (MD 02/08/2022) 8.5250% LIC Housing Finance Ltd. NCD (MD 02/08/2022) 7.5438% Kotak Mahindra Prime Ltd. NCD (MD 02/09/2020) 7.5438% Kotak Mahindra Prime Ltd. NCD (MD 08/01/2021) 8.65% Larsen And Tubro Ltd. Reset 8.95% (MD 26/05/2020) 8.75% Larsen & Toubro Ltd Part Pay Stepup 9.15 NCD 11/05/202 7.30% Power Grid Corporation NCD (MD 19/06/2027) 9.35% Kural Electrification Corpn. Ltd. NCD (MD 15/06/2022) 8.72% Kotak Mahindra Bank Ltd NCD (MD 14/01/2022) 8.63% L & T Infra Debt Fund Ltd NCD (MD 07/01/2026)	0.41 0.41 0.40 0.40 0.40 0.40 0.40 0.40
8.15% Tata Steel Ltd NCD (MD 01/10/2026) 9.02% Tata Motors Ltd NCD (MD 10/12/2021) 7.60% Axis Bank Ltd NCD (MD 20/10/2023) 8.39% NABARD NCD (MD 19/07/2021) Series 19D 9.60% Hindalco Industries Ltd. NCD (MD 02/08/2022) 8.5250% LIC Housing Finance Ltd. NCD (MD 02/08/2022) 8.5250% LIC Housing Finance Ltd. NCD (MD 02/08/2022) 8.54% Kotak Mahindra Prime Ltd. NCD (MD 02/08/2020) 7.5438% Kotak Mahindra Prime Ltd. NCD (MD 08/01/2021) 8.65% Larsen And Tubro Ltd. Reset 8.95% (MD 26/05/2020) 8.75% Larsen & Toubro Ltd Part Pay Stepup 9.15 NCD 11/05/202 7.30% Power Grid Corporation NCD (MD 19/06/2027) 9.35% Rural Electrification Corpn. Ltd. NCD (MD 15/06/2022) 8.72% Kotak Mahindra Bank Ltd NCD (MD 14/01/2022) 8.63% L T Infra Debt Fund Ltd NCD (MD 07/01/2026) Series	0.41 0.41 0.40 0.40 0.40 0.40 0.40 0.40
8.15% Tata Steel Ltd NCD (MD 01/10/2026) 9.02% Tata Motors Ltd NCD (MD 10/12/2021) 7.60% Axis Bank Ltd NCD (MD 20/10/2023) 8.39% NABARD NCD (MD 19/07/2021) Series 19D 9.60% Hindalco Industries Ltd. NCD (MD 02/08/2022) 8.5250% LIC Housing Finance Ltd. NCD (MD 24/09/2020) 7.5438% Kotak Mahindra Prime Ltd. NCD (MD 24/09/2020) 7.5438% Kotak Mahindra Prime Ltd. NCD (MD 24/09/2020) 8.65% Larsen And Tubro Ltd. Reset 8.95% (MD 26/05/2020) 8.75% Larsen & Toubro Ltd Part Pay Stepup 9.15 NCD 11/05/202 7.30% Power Grid Corporation NCD (MD 19/06/2027) 9.35% Rural Electrification Corpn. Ltd. NCD (MD 14/01/2022) 8.72% Kotak Mahindra Bank Ltd NCD (MD 14/01/2022) 8.63% L & T Infra Debt Fund Ltd NCD (MD 07/01/2026) Series 9.05% Reliance Industries Ltd NCD (MD 17/10/2028)	0.41 0.41 0.40 0.40 0.40 0.40 0.40 0.40
8.15% Tata Steel Ltd NCD (MD 01/10/2026) 9.02% Tata Motors Ltd NCD (MD 10/12/2021) 7.60% Axis Bank Ltd NCD (MD 20/10/2023) 8.39% NABARD NCD (MD 19/07/2021) Series 19D 9.60% Hindalco Industries Ltd. NCD (MD 02/08/2022) 8.5250% LIC Housing Finance Ltd. NCD (MD 02/08/2022) 8.5250% LIC Housing Finance Ltd. NCD (MD 02/08/2022) 8.54% Kotak Mahindra Prime Ltd. NCD (MD 02/08/2020) 7.5438% Kotak Mahindra Prime Ltd. NCD (MD 08/01/2021) 8.65% Larsen And Tubro Ltd. Reset 8.95% (MD 26/05/2020) 8.75% Larsen & Toubro Ltd Part Pay Stepup 9.15 NCD 11/05/202 7.30% Power Grid Corporation NCD (MD 19/06/2027) 9.35% Rural Electrification Corpn. Ltd. NCD (MD 15/06/2022) 8.72% Kotak Mahindra Bank Ltd NCD (MD 14/01/2022) 8.63% L T Infra Debt Fund Ltd NCD (MD 07/01/2026) Series	0.41 0.40 0.40 0.40 0.40 0.40 0.40 0.40
8.15% Tata Steel Ltd NCD (MD 01/10/2026) 9.02% Tata Motors Ltd NCD (MD 10/12/2021) 7.60% Axis Bank Ltd NCD (MD 20/10/2023) 8.39% NABARD NCD (MD 19/07/2021) Series 19D 9.60% Hindalco Industries Ltd. NCD (MD 02/08/2022) 8.5250% LIC Housing Finance Ltd. NCD (MD 24/09/2020) 7.5438% Kotak Mahindra Prime Ltd. NCD (MD 24/09/2020) 7.5438% Kotak Mahindra Prime Ltd. NCD (MD 24/09/2020) 8.65% Larsen And Tubro Ltd. Reset 8.95% (MD 26/05/2020) 8.75% Larsen & Toubro Ltd Part Pay Stepup 9.15 NCD 11/05/202 7.30% Power Grid Corporation NCD (MD 19/06/2027) 9.35% Rural Electrification Corpn. Ltd. NCD (MD 14/01/2022) 8.72% Kotak Mahindra Bank Ltd NCD (MD 14/01/2022) 8.63% L & T Infra Debt Fund Ltd NCD (MD 07/01/2026) Series 9.05% Reliance Industries Ltd NCD (MD 17/10/2028)	0.41 0.41 0.40 0.40 0.40 0.40 0.40 0.40
8.15% Tata Steel Ltd NCD (MD 01/10/2026) 9.02% Tata Motors Ltd NCD (MD 10/12/2021) 7.60% Axis Bank Ltd NCD (MD 20/10/2023) 8.39% NABARD NCD (MD 19/07/2021) Series 19D 9.60% Hindalco Industries Ltd. NCD (MD 02/08/2022) 8.5250% LIC Housing Finance Ltd. NCD (MD 24/09/2020) 7.5438% Kotak Mahindra Prime Ltd. NCD (MD 24/09/2020) 7.5438% Kotak Mahindra Prime Ltd. NCD (MD 24/09/2020) 8.75% Larsen And Tubro Ltd. Reset 8.95% (MD 26/05/2020) 8.75% Larsen And Tubro Ltd Part Pay Stepup 9.15 NCD 11/05/202 7.30% Power Grid Corporation NCD (MD 19/06/2027) 9.35% Kural Electrification Corpn. Ltd. NCD (MD 14/01/2022) 8.63% L & T Infra Debt Fund Ltd NCD (MD 14/01/2026) Series 9.05% Rural Electrification Corpn. Ltd. NCD (MD 17/10/2028) 8.57% Rural Electrification Corpn. Ltd. NCD (MD 17/10/2028) 8.57% Rural Electrification Corpn. Ltd. NCD (MD 17/10/2028)	0.41 0.41 0.40 0.40 0.40 0.40 0.40 0.40
8.15% Tata Steel Ltd NCD (MD 01/10/2026) 9.02% Tata Motors Ltd NCD (MD 10/12/2021) 7.60% Axis Bank Ltd NCD (MD 20/10/2023) 8.39% NABARD NCD (MD 19/07/2021) Series 19D 9.60% Hindalco Industries Ltd. NCD (MD 02/08/2022) 8.5250% LIC Housing Finance Ltd. NCD (MD 24/09/2020) 7.5438% Kotak Mahindra Prime Ltd. NCD (MD 08/01/2021) 8.65% Larsen And Tubro Ltd. Reset 8.95% (MD 26/05/2020) 8.75% Larsen & Toubro Ltd Part Pay Stepup 9.15 NCD 11/05/2020 7.30% Power Grid Corporation NCD (MD 19/06/2027) 9.35% Rural Electrification Corpn. Ltd. NCD (MD 15/06/2022) 8.63% L & T Infra Debt Fund Ltd NCD (MD 14/01/2022) 8.63% L & T Infra Debt Fund Ltd NCD (MD 17/10/2028) 8.57% Rural Electrification Corpn. Ltd. NCD (MD 21/12/202) 8.63% L & T Infra Debt Fund Ltd NCD (MD 17/10/2028) 8.57% Rural Electrification Corpn. Ltd. NCD (MD 21/12/202) 8.57% Rural Electrification Corpn. Ltd. NCD (MD 21/12/202) 8.57% Rural Electrification Corpn. Ltd. NCD (MD 21/12/202) 8.57% Rural Electrification Corpn. Ltd. NCD (MD 21/12/2024) 7.95% LIC Housing Finance Ltd. NCD (MD 24/03/2022)	0.41 0.41 0.40 0.40 0.40 0.40 0.40 0.40
8.15% Tata Steel Ltd NCD (MD 01/10/2026) 9.02% Tata Motors Ltd NCD (MD 10/12/2021) 7.60% Axis Bank Ltd NCD (MD 20/10/2023) 8.39% NABARD NCD (MD 19/07/2021) Series 19D 9.60% Hindalco Industries Ltd. NCD (MD 02/08/2022) 8.5250% LIC Housing Finance Ltd. NCD (MD 02/08/2022) 8.5250% LIC Housing Finance Ltd. NCD (MD 02/08/2022) 8.5250% LIC Housing Finance Ltd. NCD (MD 02/08/2022) 8.5550% Larsen And Tubro Ltd. Reset 8.95% (MD 26/05/2020) 8.75% Larsen And Tubro Ltd. Reset 8.95% (MD 26/05/2020) 8.75% Larsen & Toubro Ltd Part Pay Stepup 9.15 NCD 11/05/202 7.30% Power Grid Corporation NCD (MD 19/06/2027) 9.35% Rural Electrification Corpn. Ltd. NCD (MD 15/06/2022) 8.63% L & T Infra Debt Fund Ltd NCD (MD 14/01/2022) 8.63% L & T Infra Debt Fund Ltd NCD (MD 07/01/2026) Series 9.05% Reliance Industries Ltd NCD (MD 17/10/2028) 8.57% Rural Electrification Corpn. Ltd. NCD (MD 21/12/2024) 7.95% LIC Housing Finance Ltd. NCD (MD 24/03/2022) 7.75% LIC Housing Finance Ltd. NCD (MD 23/11/2027)	0.41 0.41 0.40 0.40 0.40 0.40 0.40 0.40
8.15% Tata Steel Ltd NCD (MD 01/10/2026) 9.02% Tata Motors Ltd NCD (MD 10/12/2021) 7.60% Axis Bank Ltd NCD (MD 20/10/2023) 8.39% NABARD NCD (MD 19/07/2021) Series 19D 9.60% Hindalco Industries Ltd. NCD (MD 02/08/2022) 8.5250% LIC Housing Finance Ltd. NCD (MD 24/09/2020) 7.5438% Kotak Mahindra Prime Ltd. NCD (MD 24/09/2020) 7.5438% Kotak Mahindra Prime Ltd. NCD (MD 24/09/2020) 8.65% Larsen And Tubro Ltd. Reset 8.95% (MD 26/05/2020) 8.75% Larsen & Toubro Ltd Part Pay Stepup 9.15 NCD 11/05/202 7.30% Power Grid Corporation NCD (MD 19/06/2027) 9.35% Rural Electrification Corpn. Ltd. NCD (MD 14/01/2022) 8.63% L & T Infra Debt Fund Ltd NCD (MD 14/01/2026) Series 9.05% Reliance Industries Ltd NCD (MD 17/10/2028) 8.57% Rural Electrification Corpn. Ltd. NCD (MD 21/12/2024) 7.75% LIC Housing Finance Ltd. NCD (MD 23/11/2022) 7.75% LIC Housing Finance Ltd. NCD (MD 23/11/2027) 7.75% LIC Housing Finance Ltd. NCD (MD 23/11/2027) 7.75% LIC Housing Finance Ltd. NCD (MD 23/11/2027) 7.75%	0.41 0.40 0.40 0.40 0.40 0.40 0.40 0.40
8.15% Tata Steel Ltd NCD (MD 01/10/2026) 9.02% Tata Motors Ltd NCD (MD 10/12/2021) 7.60% Axis Bank Ltd NCD (MD 20/10/2023) 8.39% NABARD NCD (MD 19/07/2021) Series 19D 9.60% Hindalco Industries Ltd. NCD (MD 02/08/2022) 8.5250% LIC Housing Finance Ltd. NCD (MD 24/09/2020) 7.5438% Kotak Mahindra Prime Ltd. NCD (MD 24/09/2020) 7.5438% Kotak Mahindra Prime Ltd. NCD (MD 24/09/2020) 8.65% Larsen And Tubro Ltd. Reset 8.95% (MD 26/05/2020) 8.75% Larsen & Toubro Ltd Part Pay Stepup 9.15 NCD 11/05/202 7.30% Power Grid Corporation NCD (MD 19/06/2027) 9.35% Rural Electrification Corpn. Ltd. NCD (MD 14/01/2022) 8.72% Kotak Mahindra Bank Ltd NCD (MD 14/01/2022) 8.63% L & T Infra Debt Fund Ltd NCD (MD 17/10/2028) 9.05% Reliance Industries Ltd NCD (MD 17/10/2028) 8.57% Rural Electrification Corpn. Ltd. NCD (MD 21/12/2024) 7.75% LIC Housing Finance Ltd. NCD (MD 23/11/2027) 7.75% LIC Housing Finance Ltd. NCD (MD 23/11/2027) 7.75% Tata Motors Ltd NCD (MD 24/05/2020)	0.41 0.41 0.40 0.40 0.40 0.40 0.40 0.40
8.15% Tata Steel Ltd NCD (MD 01/10/2026) 9.02% Tata Motors Ltd NCD (MD 10/12/2021) 7.60% Axis Bank Ltd NCD (MD 20/10/2023) 8.39% NABARD NCD (MD 19/07/2021) Series 19D 9.60% Hindalco Industries Ltd. NCD (MD 02/08/2022) 8.5250% LIC Housing Finance Ltd. NCD (MD 24/09/2020) 7.5438% Kotak Mahindra Prime Ltd. NCD (MD 24/09/2020) 7.5438% Kotak Mahindra Prime Ltd. NCD (MD 24/09/2020) 8.65% Larsen And Tubro Ltd. Reset 8.95% (MD 26/05/2020) 8.75% Larsen & Toubro Ltd Part Pay Stepup 9.15 NCD 11/05/202 7.30% Power Grid Corporation NCD (MD 19/06/2027) 9.35% Rural Electrification Corpn. Ltd. NCD (MD 14/01/2022) 8.63% L & T Infra Debt Fund Ltd NCD (MD 14/01/2026) Series 9.05% Reliance Industries Ltd NCD (MD 17/10/2028) 8.57% Rural Electrification Corpn. Ltd. NCD (MD 21/12/2024) 7.75% LIC Housing Finance Ltd. NCD (MD 23/11/2022) 7.75% LIC Housing Finance Ltd. NCD (MD 23/11/2027) 7.75% LIC Housing Finance Ltd. NCD (MD 23/11/2027) 7.75% LIC Housing Finance Ltd. NCD (MD 23/11/2027) 7.75%	0.41 0.40 0.40 0.40 0.40 0.40 0.40 0.40
8.15% Tata Steel Ltd NCD (MD 01/10/2026) 9.02% Tata Motors Ltd NCD (MD 10/12/2021) 7.60% Axis Bank Ltd NCD (MD 20/10/2023) 8.39% NABARD NCD (MD 19/07/2021) Series 19D 9.60% Hindalco Industries Ltd. NCD (MD 02/08/2022) 8.5250% LIC Housing Finance Ltd. NCD (MD 24/09/2020) 7.5438% Kotak Mahindra Prime Ltd. NCD (MD 24/09/2020) 7.5438% Kotak Mahindra Prime Ltd. NCD (MD 24/09/2020) 8.5550% Lirsen And Tubro Ltd. Reset 8.95% (MD 26/05/2020) 8.75% Larsen And Tubro Ltd Part Pay Stepup 9.15 NCD 11/05/202 7.30% Power Grid Corporation NCD (MD 19/06/2027) 9.35% Rural Electrification Corpn. Ltd. NCD (MD 14/01/2022) 8.63% L & T Infra Debt Fund Ltd NCD (MD 14/01/2026) Series 9.05% Reliance Industries Ltd NCD (MD 17/10/2028) 8.57% Rural Electrification Corpn. Ltd. NCD (MD 21/12/2024) 7.75% LIC Housing Finance Ltd NCD (MD 23/11/2027) 7.75% LIC Housing Finance Ltd NCD (MD 23/11/2027) 7.75% Tata Motors Ltd NCD (MD 24/05/2020) 10.70% IRFC NCD (MD 11/09/2023)	0.41 0.41 0.40 0.40 0.40 0.40 0.40 0.40
8.15% Tata Steel Ltd NCD (MD 01/10/2026) 9.02% Tata Motors Ltd NCD (MD 10/12/2021) 7.60% Axis Bank Ltd NCD (MD 20/10/2023) 8.39% NABARD NCD (MD 19/07/2021) Series 19D 9.60% Hindalco Industries Ltd. NCD (MD 02/08/2022) 8.5250% LIC Housing Finance Ltd. NCD (MD 24/09/2020) 7.5438% Kotak Mahindra Prime Ltd. NCD (MD 24/09/2020) 7.5438% Kotak Mahindra Prime Ltd. NCD (MD 24/09/2020) 8.75% Larsen And Tubro Ltd. Reset 8.95% (MD 26/05/2020) 8.75% Larsen & Toubro Ltd Part Pay Stepup 9.15 NCD 11/05/202 7.30% Power Grid Corporation NCD (MD 19/06/2027) 9.35% Kural Electrification Corpn. Ltd. NCD (MD 15/06/2022) 8.72% Kotak Mahindra Bank Ltd NCD (MD 14/01/2022) 8.63% L & T Infra Debt Fund Ltd NCD (MD 17/10/2028) 8.57% Rural Electrification Corpn. Ltd. NCD (MD 21/12/2024) 7.95% LIC Housing Finance Ltd NCD (MD 24/03/2022) 7.75% LIC Housing Finance Ltd NCD (MD 23/11/2027) TR 353 9.75% Tata Motors Ltd NCD (MD 24/05/2020) 10.70% IRFC NCD (MD 11/09/2023) 8.50% IRFC NCD (MD 122/06/2020)	0.41 0.41 0.40 0.40 0.40 0.40 0.40 0.40
8.15% Tata Steel Ltd NCD (MD 01/10/2026) 9.02% Tata Motors Ltd NCD (MD 10/12/2021) 7.60% Axis Bank Ltd NCD (MD 20/10/2023) 8.39% NABARD NCD (MD 19/07/2021) Series 19D 9.60% Hindalco Industries Ltd. NCD (MD 02/08/2022) 8.5250% LIC Housing Finance Ltd. NCD (MD 02/08/2022) 8.5250% LIC Housing Finance Ltd. NCD (MD 02/08/2022) 8.5550% Lic Housing Finance Ltd. NCD (MD 02/08/2022) 8.75% Kotak Mahindra Prime Ltd. NCD (MD 08/01/2021) 8.65% Larsen And Tubro Ltd. Reset 8.95% (MD 26/05/2020) 7.30% Power Grid Corporation NCD (MD 19/06/2027) 9.35% Kural Electrification Corpn. Ltd. NCD (MD 15/06/2022) 8.63% L & T Infra Debt Fund Ltd NCD (MD 14/01/2022) 8.63% L & T Infra Debt Fund Ltd NCD (MD 17/10/2028) 8.57% Rural Electrification Corpn. Ltd. NCD (MD 21/12/2024) 7.95% LIC Housing Finance Ltd NCD (MD 24/03/2022) 7.75% LIC Housing Finance Ltd NCD (MD 23/11/2027) TR 353 9.75% Tata Motors Ltd NCD (MD 24/05/2020) 10.70% IRFC NCD (MD 11/09/2023) 8.50% IRFC NCD (MD 12/06/2020) 10.70% IRFC NCD (MD 22/06/2020) Bharti Telecom Ltd. ZCB (MD 19/02/2021) Series 2	0.41 0.40 0.40 0.40 0.40 0.40 0.40 0.40
8.15% Tata Steel Ltd NCD (MD 01/10/2026) 9.02% Tata Motors Ltd NCD (MD 10/12/2021) 7.60% Axis Bank Ltd NCD (MD 20/10/2023) 8.39% NABARD NCD (MD 19/07/2021) Series 19D 9.60% Hindalco Industries Ltd. NCD (MD 02/08/2022) 8.5250% LIC Housing Finance Ltd. NCD (MD 24/09/2020) 7.5438% Kotak Mahindra Prime Ltd. NCD (MD 24/09/2020) 7.5438% Kotak Mahindra Prime Ltd. NCD (MD 24/09/2020) 8.65% Larsen And Tubro Ltd. Reset 8.95% (MD 26/05/2020) 8.75% Larsen & Toubro Ltd Part Pay Stepup 9.15 NCD 11/05/202 7.30% Power Grid Corporation NCD (MD 19/06/2027) 9.35% Rural Electrification Corpn. Ltd. NCD (MD 14/01/2022) 8.63% L & T Infra Debt Fund Ltd NCD (MD 14/01/2026) Series 9.05% Reliance Industries Ltd NCD (MD 17/10/2028) 8.57% Rural Electrification Corpn. Ltd. NCD (MD 21/12/2024) 7.75% LIC Housing Finance Ltd. NCD (MD 24/03/2022) 7.75% LIC Housing Finance Ltd. NCD (MD 24/03/2022) 7.75% Tata Motors Ltd NCD (MD 24/05/2020) 10.70% IRFC NCD (MD 12/06/2020) 10.70% IRFC NCD (MD 22/06/2020) Bharti Telecom Ltd. ZCB (MD 19/02/2021) Series 2 9.25% LIC Housing Finance Ltd NCD (MD 01/01/2023)	0.41 0.41 0.40 0.40 0.40 0.40 0.40 0.40
8.15% Tata Steel Ltd NCD (MD 01/10/2026) 9.02% Tata Motors Ltd NCD (MD 10/12/2021) 7.60% Axis Bank Ltd NCD (MD 20/10/2023) 8.39% NABARD NCD (MD 19/07/2021) Series 19D 9.60% Hindalco Industries Ltd. NCD (MD 02/08/2022) 8.5250% LIC Housing Finance Ltd. NCD (MD 02/08/2022) 8.5250% LIC Housing Finance Ltd. NCD (MD 02/08/2022) 8.5550% Lic Housing Finance Ltd. NCD (MD 02/08/2022) 8.75% Kotak Mahindra Prime Ltd. NCD (MD 08/01/2021) 8.65% Larsen And Tubro Ltd. Reset 8.95% (MD 26/05/2020) 7.30% Power Grid Corporation NCD (MD 19/06/2027) 9.35% Kural Electrification Corpn. Ltd. NCD (MD 15/06/2022) 8.63% L & T Infra Debt Fund Ltd NCD (MD 14/01/2022) 8.63% L & T Infra Debt Fund Ltd NCD (MD 17/10/2028) 8.57% Rural Electrification Corpn. Ltd. NCD (MD 21/12/2024) 7.95% LIC Housing Finance Ltd NCD (MD 24/03/2022) 7.75% LIC Housing Finance Ltd NCD (MD 23/11/2027) TR 353 9.75% Tata Motors Ltd NCD (MD 24/05/2020) 10.70% IRFC NCD (MD 11/09/2023) 8.50% IRFC NCD (MD 12/06/2020) 10.70% IRFC NCD (MD 22/06/2020) Bharti Telecom Ltd. ZCB (MD 19/02/2021) Series 2	0.41 0.41 0.40 0.40 0.40 0.40 0.40 0.40
8.15% Tata Steel Ltd NCD (MD 01/10/2026) 9.02% Tata Motors Ltd NCD (MD 10/12/2021) 7.60% Axis Bank Ltd NCD (MD 20/10/2023) 8.39% NABARD NCD (MD 19/07/2021) Series 19D 9.60% Hindalco Industries Ltd. NCD (MD 02/08/2022) 8.5250% LIC Housing Finance Ltd. NCD (MD 24/09/2020) 7.5438% Kotak Mahindra Prime Ltd. NCD (MD 24/09/2020) 7.5438% Kotak Mahindra Prime Ltd. NCD (MD 24/09/2020) 8.65% Larsen And Tubro Ltd. Reset 8.95% (MD 26/05/2020) 8.75% Larsen & Toubro Ltd Part Pay Stepup 9.15 NCD 11/05/202 7.30% Power Grid Corporation NCD (MD 19/06/2027) 9.35% Rural Electrification Corpn. Ltd. NCD (MD 14/01/2022) 8.63% L & T Infra Debt Fund Ltd NCD (MD 14/01/2026) Series 9.05% Reliance Industries Ltd NCD (MD 17/10/2028) 8.57% Rural Electrification Corpn. Ltd. NCD (MD 21/12/2024) 7.75% LIC Housing Finance Ltd. NCD (MD 24/03/2022) 7.75% LIC Housing Finance Ltd. NCD (MD 24/03/2022) 7.75% Tata Motors Ltd NCD (MD 24/05/2020) 10.70% IRFC NCD (MD 12/06/2020) 10.70% IRFC NCD (MD 22/06/2020) Bharti Telecom Ltd. ZCB (MD 19/02/2021) Series 2 9.25% LIC Housing Finance Ltd NCD (MD 01/01/2023)	0.41 0.40 0.40 0.40 0.40 0.40 0.40 0.40
8.15% Tata Steel Ltd NCD (MD 01/10/2026) 9.02% Tata Motors Ltd NCD (MD 10/12/2021) 7.60% Axis Bank Ltd NCD (MD 20/10/2023) 8.39% NABARD NCD (MD 19/07/2021) Series 19D 9.60% Hindalco Industries Ltd. NCD (MD 02/08/2022) 8.5250% LIC Housing Finance Ltd. NCD (MD 24/09/2020) 7.5438% Kotak Mahindra Prime Ltd. NCD (MD 24/09/2020) 7.5438% Kotak Mahindra Prime Ltd. NCD (MD 24/09/2020) 8.65% Larsen And Tubro Ltd. Reset 8.95% (MD 26/05/2020) 8.75% Larsen & Toubro Ltd Part Pay Stepup 9.15 NCD 11/05/202 7.30% Power Grid Corporation NCD (MD 19/06/2027) 9.35% Rural Electrification Corpn. Ltd. NCD (MD 14/01/2022) 8.63% L & T Infra Debt Fund Ltd NCD (MD 14/01/2026) Series 9.05% Reliance Industries Ltd NCD (MD 17/10/2028) 8.57% Rural Electrification Corpn. Ltd. NCD (MD 21/12/2024) 7.75% LIC Housing Finance Ltd. NCD (MD 23/11/2027) TR 353 9.75% Tata Motors Ltd NCD (MD 24/05/2020) 10.70% IRFC NCD (MD 11/09/2023) 8.50% IRFC NCD (MD 11/09/2023) 8.50% IRFC NCD (MD 11/09/2023) 9.25% LIC Housing Finance Ltd NCD (MD 01/01/2023) 9.25% LIC Housing Finance Ltd NCD (MD 01/01/2023) 9.25% LIC Housing Finance Ltd NCD (MD 01/01/2023)	0.41 0.41 0.40 0.40 0.40 0.40 0.40 0.40
8.15% Tata Steel Ltd NCD (MD 01/10/2026) 9.02% Tata Motors Ltd NCD (MD 10/12/2021) 7.60% Axis Bank Ltd NCD (MD 20/10/2023) 8.39% NABARD NCD (MD 19/07/2021) Series 19D 9.60% Hindalco Industries Ltd. NCD (MD 02/08/2022) 8.5250% LIC Housing Finance Ltd. NCD (MD 24/09/2020) 7.5438% Kotak Mahindra Prime Ltd. NCD (MD 24/09/2020) 7.5438% Kotak Mahindra Prime Ltd. NCD (MD 24/09/2020) 8.75% Larsen And Tubro Ltd. Reset 8.95% (MD 26/05/2020) 8.75% Larsen & Toubro Ltd Part Pay Stepup 9.15 NCD 11/05/202 7.30% Power Grid Corporation NCD (MD 19/06/2027) 9.35% Kural Electrification Corpn. Ltd. NCD (MD 15/06/2022) 8.73% Kotak Mahindra Bank Ltd NCD (MD 14/01/2022) 8.63% L & T Infra Debt Fund Ltd NCD (MD 17/10/2028) 8.57% Rural Electrification Corpn. Ltd. NCD (MD 21/12/024) 7.95% LIC Housing Finance Ltd NCD (MD 23/11/2027) TR 353 9.75% Tata Motors Ltd NCD (MD 24/05/2020) 10.70% IRFC NCD (MD 11/09/2023) 8.50% RFC NCD (MD 12/06/2020) 10.70% IRFC NCD (MD 11/09/2023) 9.25% Reliance Jio Infocorm Limited NCD (MD 11/1/2023) 9.25% Reliance Jio Infocorm Limited NCD (MD 16/06/2024) 8.48% Power Finance Corpn. Ltd. NCD (09/12/2024)	0.41 0.41 0.40 0.40 0.40 0.40 0.40 0.40
8.15% Tata Steel Ltd NCD (MD 01/10/2026) 9.02% Tata Motors Ltd NCD (MD 10/12/2021) 7.60% Axis Bank Ltd NCD (MD 20/10/2023) 8.39% NABARD NCD (MD 19/07/2021) Series 19D 9.60% Hindalco Industries Ltd. NCD (MD 02/08/2022) 8.5250% LIC Housing Finance Ltd. NCD (MD 24/09/2020) 7.5438% Kotak Mahindra Prime Ltd. NCD (MD 24/09/2020) 7.5438% Kotak Mahindra Prime Ltd. NCD (MD 24/09/2020) 8.65% Larsen And Tubro Ltd. Reset 8.95% (MD 26/05/2020) 8.75% Larsen & Toubro Ltd Part Pay Stepup 9.15 NCD 11/05/202 7.30% Power Grid Corporation NCD (MD 19/06/2027) 9.35% Rural Electrification Corpn. Ltd. NCD (MD 14/01/2022) 8.63% L & T Infra Debt Fund Ltd NCD (MD 14/01/2022) 8.63% & L & T Infra Debt Fund Ltd NCD (MD 17/10/2028) 8.57% Rural Electrification Corpn. Ltd. NCD (MD 21/12/2024) 7.95% LIC Housing Finance Ltd NCD (MD 24/03/2022) 7.75% LIC Housing Finance Ltd. NCD (MD 23/11/2027) TR 353 9.75% Tata Motors Ltd NCD (MD 24/05/2020) 10.70% IRFC NCD (MD 11/09/2023) 8.50% IRFC NCD (MD 11/09/2023) 8.50% IRFC NCD (MD 11/09/2023) 9.25% Reliance Jio Infocorm Limited NCD (MD 16/06/2024) 8.48% Power Finance Corpn. Ltd. NCD (09/12/2024) Series 124	0.41 0.41 0.40 0.40 0.40 0.40 0.40 0.40
8.15% Tata Steel Ltd NCD (MD 01/10/2026) 9.02% Tata Motors Ltd NCD (MD 10/12/2021) 7.60% Axis Bank Ltd NCD (MD 20/10/2023) 8.39% NABARD NCD (MD 19/07/2021) Series 19D 9.60% Hindalco Industries Ltd. NCD (MD 02/08/2022) 8.5250% LIC Housing Finance Ltd. NCD (MD 24/09/2020) 7.5438% Kotak Mahindra Prime Ltd. NCD (MD 24/09/2020) 7.5438% Kotak Mahindra Prime Ltd. NCD (MD 24/09/2020) 8.5550% LIC Housing Finance Ltd. NCD (MD 24/09/2020) 8.65% Larsen And Tubro Ltd. Reset 8.95% (MD 26/05/2020) 8.75% Larsen & Toubro Ltd Part Pay Stepup 9.15 NCD 11/05/202 7.30% Power Grid Corporation NCD (MD 19/06/2027) 9.35% Rural Electrification Corpn. Ltd. NCD (MD 14/01/2022) 8.63% L & T Infra Debt Fund Ltd NCD (MD 14/01/2026) Series 9.05% Reliance Industries Ltd NCD (MD 17/10/2028) 8.57% Rural Electrification Corpn. Ltd. NCD (MD 21/12/2024) 7.75% LIC Housing Finance Ltd. NCD (MD 23/11/2027) TR 353 9.75% Tata Motors Ltd NCD (MD 24/05/2020) 10.70% IRFC NCD (MD 11/09/2023) 8.50% IRFC NCD (MD 11/09/2023) 8.50% IRFC NCD (MD 11/09/2023) 9.25% LIC Housing Finance Ltd NCD (MD 01/01/2023) 9.25% Reliance Jio Infocorm Limited NCD (MD 16/06/2024)	0.41 0.41 0.40 0.40 0.40 0.40 0.40 0.40
8.15% Tata Steel Ltd NCD (MD 01/10/2026) 9.02% Tata Motors Ltd NCD (MD 10/12/2021) 7.60% Axis Bank Ltd NCD (MD 20/10/2023) 8.39% NABARD NCD (MD 19/07/2021) Series 19D 9.60% Hindalco Industries Ltd. NCD (MD 02/08/2022) 8.5250% LIC Housing Finance Ltd. NCD (MD 24/09/2020) 7.5438% Kotak Mahindra Prime Ltd. NCD (MD 24/09/2020) 7.5438% Kotak Mahindra Prime Ltd. NCD (MD 24/09/2020) 8.75% Larsen And Tubro Ltd. Reset 8.95% (MD 26/05/2020) 8.75% Larsen A Tubro Ltd Part Pay Stepup 9.15 NCD 11/05/202 7.30% Power Grid Corporation NCD (MD 19/06/2027) 9.35% Rural Electrification Corpn. Ltd. NCD (MD 14/01/2022) 8.63% L & T Infra Debt Fund Ltd NCD (MD 14/01/2022) 8.63% Reliance Industries Ltd NCD (MD 17/10/2028) 8.57% Rural Electrification Corpn. Ltd. NCD (MD 21/12/022) 9.05% Reliance Industries Ltd NCD (MD 23/11/2027) TR 353 9.75% Tata Motors Ltd NCD (MD 24/05/2020) 10.70% IRFC NCD (MD 11/09/2023) 8.50% IRFC NCD (MD 11/09/2023) 8.50% IRFC NCD (MD 11/09/2023) 9.25% Reliance Jo Infocorm Limited NCD (MD 11/01/2023) 9.25% Helence Jio Infocorm Limited NCD (MD 11/01/2024) 9.25% Helence Jio Infocorm Limited NCD (MD 11/01/2024) 9.25% LIC Housing Finance Ltd NCD (M	0.41 0.41 0.40 0.40 0.40 0.40 0.40 0.40
8.15% Tata Steel Ltd NCD (MD 01/10/2026) 9.02% Tata Motors Ltd NCD (MD 10/12/2021) 7.60% Axis Bank Ltd NCD (MD 20/10/2023) 8.39% NABARD NCD (MD 19/07/2021) Series 19D 9.60% Hindalco Industries Ltd. NCD (MD 02/08/2022) 8.5250% LIC Housing Finance Ltd. NCD (MD 24/09/2020) 7.5438% Kotak Mahindra Prime Ltd. NCD (MD 24/09/2020) 7.5438% Kotak Mahindra Prime Ltd. NCD (MD 24/09/2020) 8.75% Larsen And Tubro Ltd. Reset 8.95% (MD 26/05/2020) 8.75% Larsen & Toubro Ltd Part Pay Stepup 9.15 NCD 11/05/202 7.30% Power Grid Corporation NCD (MD 19/06/2027) 9.35% Rural Electrification Corpn. Ltd. NCD (MD 15/06/2022) 8.63% L & T Infra Debt Fund Ltd NCD (MD 14/01/2022) 8.63% Reliance Industries Ltd NCD (MD 17/10/2028) 8.57% Rural Electrification Corpn. Ltd. NCD (MD 21/12/024) 7.95% LIC Housing Finance Ltd NCD (MD 23/11/2027) TR 353 9.75% Tata Motors Ltd NCD (MD 24/05/2020) 10.70% IRFC NCD (MD 11/09/2023) 8.50% IRFC NCD (MD 11/09/2023) 8.50% Reliance Finance Corpn. Ltd. NCD (MD 11/2023) 9.25% Reliance Jio Infocorm Limited NCD (MD 16/06/2024) 9.25% Reliance Jio Infocorm Limited NCD (MD 16/02024) 9.25% Reliance Corpn. Ltd. NCD (09/12/2024) 9.25% Reliance Zeropn. Lt	0.41 0.41 0.40 0.40 0.40 0.40 0.40 0.40
8.15% Tata Steel Ltd NCD (MD 01/10/2026) 9.02% Tata Motors Ltd NCD (MD 10/12/2021) 7.60% Axis Bank Ltd NCD (MD 20/10/2023) 8.39% NABARD NCD (MD 19/07/2021) Series 19D 9.60% Hindalco Industries Ltd. NCD (MD 02/08/2022) 8.5250% LIC Housing Finance Ltd. NCD (MD 24/09/2020) 7.5438% Kotak Mahindra Prime Ltd. NCD (MD 24/09/2020) 7.5438% Kotak Mahindra Prime Ltd. NCD (MD 24/09/2020) 8.75% Larsen And Tubro Ltd. Reset 8.95% (MD 26/05/2020) 8.75% Larsen A Tubro Ltd Part Pay Stepup 9.15 NCD 11/05/202 7.30% Power Grid Corporation NCD (MD 19/06/2027) 9.35% Rural Electrification Corpn. Ltd. NCD (MD 14/01/2022) 8.63% L & T Infra Debt Fund Ltd NCD (MD 14/01/2022) 8.63% Reliance Industries Ltd NCD (MD 17/10/2028) 8.57% Rural Electrification Corpn. Ltd. NCD (MD 21/12/022) 9.05% Reliance Industries Ltd NCD (MD 23/11/2027) TR 353 9.75% Tata Motors Ltd NCD (MD 24/05/2020) 10.70% IRFC NCD (MD 11/09/2023) 8.50% IRFC NCD (MD 11/09/2023) 8.50% IRFC NCD (MD 11/09/2023) 9.25% Reliance Jo Infocorm Limited NCD (MD 11/01/2023) 9.25% Helence Jio Infocorm Limited NCD (MD 11/01/2024) 9.25% Helence Jio Infocorm Limited NCD (MD 11/01/2024) 9.25% LIC Housing Finance Ltd NCD (M	0.41 0.41 0.40 0.40 0.40 0.40 0.40 0.40
8.15% Tata Steel Ltd NCD (MD 01/10/2026) 9.02% Tata Motors Ltd NCD (MD 10/12/2021) 7.60% Axis Bank Ltd NCD (MD 20/10/2023) 8.39% NABARD NCD (MD 19/07/2021) Series 19D 9.60% Hindalco Industries Ltd. NCD (MD 02/08/2022) 8.5250% LIC Housing Finance Ltd. NCD (MD 24/09/2020) 7.5438% Kotak Mahindra Prime Ltd. NCD (MD 24/09/2020) 7.5438% Kotak Mahindra Prime Ltd. NCD (MD 24/09/2020) 8.75% Larsen And Tubro Ltd. Reset 8.95% (MD 26/05/2020) 8.75% Larsen & Toubro Ltd Part Pay Stepup 9.15 NCD 11/05/202 7.30% Power Grid Corporation NCD (MD 19/06/2027) 9.35% Kural Electrification Corpn. Ltd. NCD (MD 15/06/2022) 8.63% L & T Infra Debt Fund Ltd NCD (MD 14/01/2022) 8.63% L & T Infra Debt Fund Ltd NCD (MD 17/10/2028) 8.57% Rural Electrification Corpn. Ltd. NCD (MD 21/12/024) 7.95% LIC Housing Finance Ltd NCD (MD 23/11/2027) TR 353 9.75% Tata Motors Ltd NCD (MD 24/05/2020) 10.70% IRFC NCD (MD 11/09/2023) 8.50% IRFC NCD (MD 12/06/2020) Bharti Telecom Ltd. ZCB (MD 19/02/2021) Series 2 9.25% Hic Housing Finance Ltd NCD (MD 11/10/2023) 9.25% Reliance Jio Infocomm Limited NCD (MD 16/06/2024) 8.48% Power Finance Corpn. Ltd. NCD (09/12/2024) 8.48% Power Finance Corpn	0.41 0.41 0.40 0.40 0.40 0.40 0.40 0.40
 8.15% Tata Steel Ltd NCD (MD 01/10/2026) 9.02% Tata Motors Ltd NCD (MD 10/12/2021) 7.60% Axis Bank Ltd NCD (MD 20/10/2023) 8.39% NABARD NCD (MD 19/07/2021) Series 19D 9.60% Hindalco Industries Ltd. NCD (MD 02/08/2022) 8.5250% LIC Housing Finance Ltd. NCD (MD 24/09/2020) 7.5438% Kotak Mahindra Prime Ltd. NCD (MD 24/09/2020) 7.5438% Kotak Mahindra Prime Ltd. NCD (MD 24/09/2020) 8.65% Larsen And Tubro Ltd. Reset 8.95% (MD 26/05/2020) 8.75% Larsen & Toubro Ltd Part Pay Stepup 9.15 NCD 11/05/202 7.30% Power Grid Corporation NCD (MD 19/06/2027) 9.35% Rural Electrification Corpn. Ltd. NCD (MD 15/06/2022) 8.72% Kotak Mahindra Bank Ltd NCD (MD 14/01/2022) 8.63% L & T Infra Debt Fund Ltd NCD (MD 07/01/2026) Series 9.05% Reliance Industries Ltd NCD (MD 17/10/2028) 8.57% Rural Electrification Corpn. Ltd. NCD (MD 21/12/2024) 7.75% LIC Housing Finance Ltd. NCD (MD 24/03/2022) 7.75% LIC Housing Finance Ltd. NCD (MD 24/05/2020) 10.70% IRFC NCD (MD 12/02/02) 8.50% IRFC NCD (MD 22/06/2020) Bharti Telecom Ltd. ZEB (MD 19/02/2021) Series 2 9.25% Reliance Jio Infocomm Limited NCD (MD 16/06/2024) 8.48% Power Finance Corpn. Ltd. NCD (MD 22/04/2024) 7.60% (ICI Bank Ltd NCD (MD 07/10/2023) 9.30% HDFC Ltd NCD (MD 18/01/2021) 8.78% Power Finance Corpn. Ltd. NCD (MD 15/11/2020) 	0.41 0.41 0.40 0.40 0.40 0.40 0.40 0.40
8.15% Tata Steel Ltd NCD (MD 01/10/2026) 9.02% Tata Motors Ltd NCD (MD 10/12/2021) 7.60% Axis Bank Ltd NCD (MD 20/10/2023) 8.39% NABARD NCD (MD 19/07/2021) Series 19D 9.60% Hindalco Industries Ltd. NCD (MD 02/08/2022) 8.5250% LIC Housing Finance Ltd. NCD (MD 24/09/2020) 7.5438% Kotak Mahindra Prime Ltd. NCD (MD 24/09/2020) 7.5438% Kotak Mahindra Prime Ltd. NCD (MD 24/09/2020) 8.75% Larsen And Tubro Ltd. Reset 8.95% (MD 26/05/2020) 8.75% Larsen & Toubro Ltd Part Pay Stepup 9.15 NCD 11/05/202 7.30% Power Grid Corporation NCD (MD 19/06/2027) 9.35% Kural Electrification Corpn. Ltd. NCD (MD 15/06/2022) 8.63% L & T Infra Debt Fund Ltd NCD (MD 14/01/2022) 8.63% L & T Infra Debt Fund Ltd NCD (MD 17/10/2028) 8.57% Rural Electrification Corpn. Ltd. NCD (MD 21/12/024) 7.95% LIC Housing Finance Ltd NCD (MD 23/11/2027) TR 353 9.75% Tata Motors Ltd NCD (MD 24/05/2020) 10.70% IRFC NCD (MD 11/09/2023) 8.50% IRFC NCD (MD 12/06/2020) Bharti Telecom Ltd. ZCB (MD 19/02/2021) Series 2 9.25% Hic Housing Finance Ltd NCD (MD 11/10/2023) 9.25% Reliance Jio Infocomm Limited NCD (MD 16/06/2024) 8.48% Power Finance Corpn. Ltd. NCD (09/12/2024) 8.48% Power Finance Corpn	0.41 0.41 0.40 0.40 0.40 0.40 0.40 0.40

Figures in percentage (%)

9.15% ICICI Bank Ltd NCD (MD 31/12/2022)	0.20
8.93% Power Grid Corporation of India Ltd NCD (MD	0.20
20/10/2025 8.82% Rural Electrification Corpn. Ltd. NCD (MD	0.18
12/04/2023) 8.70% Power Grid Corporation NCD (MD 15/07/2028) [C]	0.17
8.50% NHPC Ltd NCD SR-T STRRP K (MD 14/07/2029)	0.17
8.14% Nuclear Power Corpn of India Ltd (MD	0.17
25/03/2026) SR-X 8.32% Power Grid Corporation of India Ltd NCD (MD	0.17
23/12/2025 8.50% NHPC Ltd NCD SR-T STRRP J (MD 14/07/2028)	0.17
8.29% MTNL NCD (MD 28/11/2024) Series IV-D 2014	0.17
8.30% Rural Electrification Corpn. Ltd. NCD (MD 10/04/2025)	0.17
8.23% Rural Electrification Corpn. Ltd. NCD (MD 23/01/2025)	0.17
8.51% NABARD NCD (MD 19/12/2033) Series LTIF 3C	0.17
8.25% Indian Railway Fin Corp NCD (MD 28/02/2024) 9.35% Power Grid Corporation NCD (MD 29/08/2021)	0.17
8.30% GAIL (India) Ltd.Ib NCD (MD 23/02/2023) Call - 23/0	0.16
23/U 7.86% LIC Housing Finance Ltd. NCD (MD 17/05/2027)	0.16
9.60% LIC Housing Finance Ltd NCD (MD 07/03/2021)	0.16
8.90% Indiabulls Housing Finance Ltd NCD SR. III B (MD 26/09 7.5% Adits Birls Finance Ltd NCD (MD 24/06/2021)	0.16
8.75% Aditya Birla Finance Ltd NCD (MD 24/06/2021) C4 Fy2016 8.07% Enarmy Efficiency Services Ltd NCD STRPP B (MD	0.16
8.07% Energy Efficiency Services Ltd NCD STRPP B (MD 20/09/2	0.16
9.05% SBI Perpetual Call 20/09/20 Step Up 50Bps 8.32% Power Grid Corporation of India Ltd NCD (MD	0.16
23/12/2020	0.16
8.25% Eid Parry India (MD 27/04/2021)	0.16
7.40% GRUH Finance Ltd NCD (MD 30/09/20) F-010	0.16
9.90% Tata Motors Ltd NCD (MD 07/05/2020) 7.20% Power Grid Corporation NCD (MD 09/08/2027)	0.16
9.23% LIC Housing Finance Ltd NCD (MD 13/12/2022)	0.16
9.95% Tata Motors Ltd. NCD (MD 02/03/2020)	0.15
8.70% Power Finance Corporation Ltd. NCD (MD 14/05/2020)	0.15
9.45% LIC Housing Finance Ltd NCD (MD 30/01/2022)	0.13
9.75% Rural Electrification Corpn. Ltd. NCD (MD 11/11/2021)	0.13
8.13% Power Grid Corporation NCD (MD 25/04/2026) [G]	0.13
8.13% Power Grid Corporation NCD (MD 25/04/2025) [F]	0.13
8.14% Nuclear Power Corpn of India Ltd (MD 25/03/2027) SR-XX	0.12
8.13% Power Grid Corporation NCD (MD 25/04/2024) [E]	0.12
8.13% Power Grid Corporation NCD (MD 25/04/2023) [D] 8.85% Axis Bank NCD (MD 05/12/2024)	0.12
8.85% Axis Bank NCD (MD 05/12/2024) 8.83% Export Import Bank of India NCD (MD 09/01/2023)	0.12
8.35% LIC Housing Finance Ltd. NCD (MD 23/10/2020)	0.12
8.02% BPCL Ltd NCD (MD 11/03/2024)	0.11
8.49% L & T Infra Debt Fund Ltd NCD (MD 28/01/2025) 8.46% HDFC Ltd. NCD MD (15/06/2026)Put 15/07/2017	0.11
8.46% HDFC Ltd. NCD MD (15/06/2026)Put 15/07/2017 SR P - 16	0.10
6.93% Ultratech Cement Ltd NCD (MD 25/11/2021)	0.10
9.15% Export Import Bank of India NCD (MD 05/09/2022) 8.50% Indiabulls Housing Finance Ltd NCD SR I-010 (MD	0.09
27/03/	0.09
9.25% Power Grid Corporation Ltd NCD (MD 09/03/2027) 9.75% Cholamandalam Invt And Fin Co Ltd NCD (MD	0.09
23/08/2028) 9.70% HDB Fin.Ser.Ltd NCD T-II S-2014I/1/7Sub(MD	0.09
20/06/2024) HDFC Ltd. ZCR (MD 10/05/2021)Series P-010	
HDFC Ltd. ZCB (MD 10/05/2021)Series P-010 8.12% Export Import Bank of India NCD (MD 25/04/2031) SP T02	0.09
SR-T02 9.34% HDFC Ltd. NCD MD (28/08/2024)	0.09
8.65% India Infradebt Ltd NCD (MD 21/03/2026) Series II	0.09
9.30% India Infradebt Ltd NCD (MD 19/06/2024) Series I	0.09
9.50% GRUH Finance Ltd NCD (MD 30/10/28) F 016	0.09
8.50% NHPC Ltd NCD SR-T STRRP H (MD 14/07/2026) 8.54% NHPC Ltd NCD (MD 26/11/2029) (SR S2)	0.09
8.54% NHPC Ltd NCD (MD 26/11/2029) (SR S2) 8.54% NHPC Ltd NCD (MD 26/11/2025) (SR S2)	0.09
8.54% NHPC Ltd NCD (MD 26/11/2023) (SR 52)	0.09
8.54% NHPC Ltd NCD (MD 26/11/2026) (SR S2)	0.09
8.54% NHPC Ltd NCD (MD 26/11/2024) (SR S2)	0.09
9.20% Cholamandalam Invt And Fin Co Ltd NCD (MD 09/11/2023)	0.08
	n no
8.49% NHPC Ltd NCD (MD 26/11/2024) (SR S1) 8.60% Power Finance Corporation Ltd NCD (MD	0.08

8.54% NHPC Ltd NCD (MD 26/11/2027) (SR S2)	0.08
8.40% Nuclear Power Corp of India Ltd (B) (MD 28/11/2026) SE	0.08
9.15% Axis Bank NCD (MD 31/12/2022)	0.08
8.15% Power Grid Corporation NCD (MD 09/03/2025)	0.08
8.15% Power Grid Corporation NCD (MD 09/03/2030). 7.93% Power Grid Corporation NCD (MD 20/05/2026) [J]	0.08
8.54% NHPC Ltd NCD (MD 26/11/2023) (SR S2)	0.08
9.30% Power Grid Corpn. of India Ltd. NCD (MD	
28/06/2022)	0.08
8.80% Power Grid Corporation of India Ltd NCD (MD	0.08
13/03/2023	
8.85% NHPC Ltd NCD (MD 11/02/2023) (SR R2) 8.49% NHPC Ltd NCD (MD 26/11/2023) (SR S1)	0.08
8.54% Nuclear Power Corporation of India Limited (MD	
15/03/2	0.08
9.55% Hindalco Industries Ltd. NCD (MD 27/06/2022)	0.08
7.93% Power Grid Corporation NCD (MD 20/05/2025) [I]	0.08
8.54% NHPC Ltd NCD (MD 26/11/2022) (SR S2) 8.49% NHPC Ltd NCD (MD 26/11/2022) (SR S1)	0.08
7.93% Power Grid Corporation NCD (MD 20/05/2024) [H]	0.08
7.93% Power Grid Corporation NCD (MD 20/05/2023) [G]	0.08
9.70% Power Finance Corpn. Ltd. NCD (MD 09/06/2021)	0.08
7.93% Power Grid Corporation NCD (MD 20/05/2027) [K]	0.08
8.30% GAIL (India) Ltd.Ic NCD (MD 23/02/2024) Call -	0.08
23/0 8.30% GAIL (India) Ltd.Id NCD (MD 23/02/2025) Call -	
23/0	0.08
8.54% NHPC Ltd NCD (MD 26/11/2021) (SR S2)	0.08
9.18% Power Finance Corporation Ltd NCD (MD 15/04/2021)	0.08
7.85% Indian Hotels Co Ltd (MD 15/04/2022) S-1	0.08
8.93% NTPC Ltd NCD (MD 19/01/2021)	0.08
8.54% NHPC Ltd NCD (MD 26/11/2020) (SR S2)	0.08
7.25% Nuclear Power Corpn of India Ltd (MD	0.08
15/12/2031) SR-X 7.25% Nuclear Power Corpn of India Ltd (MD	0.00
15/12/2030) SR-X	0.08
7.25% Nuclear Power Corpn of India Ltd(MD 15/12/2029) SR-X	0.08
7.25% Nuclear Power Corpn of India Ltd (MD	0.08
15/12/2028) SR-X	0.00
7.25% Nuclear Power Corpn of India Ltd (MD 15/12/2027) SR-X	0.08
8.64% Power Grid NCD MD (08/07/2020)	0.08
8.75% Reliance Industries Ltd NCD (MD 07/05/2020)	0.08
8.38608%Indiabulls Housing Finance Ltd NCD(15/03/2020)SI-017	0.08
8.15% Power Grid Corporation NCD (MD 09/03/2020)	0.08
8.32% Power Grid Corporation of India Ltd NCD (MD	
23/12/2030	0.08
9.25% Power Grid Corporation NCD (MD 26/12/2020)	0.08
8.50% LIC Housing Finance Ltd. NCD (MD 24/02/2025) Put Optio	0.07
Put Optio 7.93% Power Grid Corporation NCD (MD 20/05/2028) [L]	0.07
8.40% Nuclear Power Corp of India Ltd (D) (MD	
28/11/2028) SE	0.07
9.50 HDFC Ltd. NCD (MD 04/07/2022)	0.07
9.25% LIC Housing Finance Ltd NCD (MD 12/11/2022)	0.07
7.53% Ultratech Cement Ltd NCD (MD 21/08/2026)	0.07
9.61% Power Finance Corporation Ltd (MD 29/06/2021) 8.05% Renco Home Finance Ltd NCD Series 4 (MD	0.07
8.05% Repco Home Finance Ltd NCD Series 4 (MD 03/08/2020)	0.06
8.94% Power Finance Corporation Ltd (MD 25/03/2028)	0.06
9.48% REC Ltd. NCD (MD 10/08/2021)	0.05
8.85% Power Grid Corpn. of India Ltd. NCD (MD 19/10/2020)	0.05
8.45% Bajaj Finance Limited Sub Tier II NCD (MD	0.05
29/09/2026) 8 55% Power Finance Corpo Ltd NCD (09/12/2021)	0.03
8.55% Power Finance Corpn. Ltd. NCD (09/12/2021)	0.05
Series 124	
8.40% Nuclear Power Corp of India Ltd (E) (MD	0.05
8.40% Nuclear Power Corp of India Ltd (E) (MD 28/11/2029) SE	
8.40% Nuclear Power Corp of India Ltd (E) (MD 28/11/2029) SE 8.50% NHPC Ltd NCD SR-T STRRP L (MD 14/07/2030)	0.04
8.40% Nuclear Power Corp of India Ltd (E) (MD 28/11/2029) SE	
8.40% Nuclear Power Corp of India Ltd (E) (MD 28/11/2029) SE 8.50% NHPC Ltd NCD SR-T STRRP L (MD 14/07/2030) 8.13% Power Grid Corporation NCD (MD 25/04/2031) [L]	0.04 0.04
8.40% Nuclear Power Corp of India Ltd (E) (MD 28/11/2029) SE 8.50% NHPC Ltd NCD SR-T STRRP L (MD 14/07/2030) 8.13% Power Grid Corporation NCD (MD 25/04/2031) [L] 8.13% Power Grid Corporation NCD (MD 25/04/2030) [K]	0.04 0.04 0.04

7.52% NHPC Ltd NCD SR-V2 STRRP E (MD 06/06/2027)	0.04
8.13% Power Grid Corporation NCD (MD 25/04/2020) [A]	0.04
9.47% Power Grid Corporation Ltd NCD (MD 31/03/2022)	0.04
9.05% Power Finance Corpn. Ltd. NCD (15/12/2020)	0.04
9.95% State Bank of India NCD (MD 16/03/2026) Call 16/03/202	0.03
9.45% State Bank of India NCD (MD 16/03/2026) Call	0.03
16/03/202	
9.00% Export Import Bank of India NCD (MD 07/02/2022)	0.03
9.57% IRFC NCD (MD 31/05/2021) Power Finance Corporation Ltd Tx SR-19 ZCB (MD	0.03
30/12/2022)	0.03
8.93% Power Grid Corporation of India Ltd NCD (MD	0.03
20/10/2026 8.93% Power Grid Corporation of India Ltd NCD (MD	0.03
20/10/2029 8.93% Power Grid Corporation of India Ltd NCD (MD	0.03
20/10/2028 8.93% Power Grid Corporation of India Ltd NCD (MD	0.03
20/10/2027 8.93% Power Grid Corporation of India Ltd NCD (MD	0.03
20/10/2024 8.93% Power Grid Corporation of India Ltd NCD (MD	0.03
20/10/2023 8.84% Power Finance Corporation Ltd NCD (MD	0.03
04/03/2023) 8.93% Power Grid Corporation of India Ltd NCD (MD	
20/10/2022 8.93% Power Grid Corporation of India Ltd NCD (MD	0.03
20/10/2021 8.93% Power Grid Corporation of India Ltd NCD (MD	0.02
20/10/2020 8.98% Power Finance Corpn Ltd NCD (MD 08/10/24) Put	0.02
(08/10/1 10.10% Power Grid Corporation Ltd NCD (MD	0.02
12/06/2021)	0.02
7.52% NHPC Ltd NCD SR-V2 STRRP A (MD 06/06/2023) 9.7% Power Finance Corpn. Ltd.112-C NCD (MD	0.02
31/01/2021)	0.02
9.36% Power Finance Corpn. Ltd. NCD (MD 01/08/2021)	0.01
9.90% HDFC Ltd. (MD 11/11/2021) 9.37% Power Finance Corporation Ltd NCD (MD	0.01
19/08/2024)	0.01
8.49% NTPC Ltd Bonus NCD Part Redemption MD	
(25/03/2025) (FV	0.002
(25/03/2025) (FV 8.40% Power Grid Corporation NCD (MD 27/05/2023) [E]	0.002
8.40% Power Grid Corporation NCD (MD 27/05/2023) [E]	0.002
8.40% Power Grid Corporation NCD (MD 27/05/2023) [E] Equity HDFC Bank Limited Reliance Industries Limited	0.002 27.50 2.90 2.53
8.40% Power Grid Corporation NCD (MD 27/05/2023) [E] Equity HDFC Bank Limited Reliance Industries Limited Housing Development Finance Corporation	0.002 27.50 2.90 2.53 2.20
8.40% Power Grid Corporation NCD (MD 27/05/2023) [E] Equity HDFC Bank Limited Reliance Industries Limited Housing Development Finance Corporation Infosys Limited	0.002 27.50 2.90 2.53 2.20 1.84
8.40% Power Grid Corporation NCD (MD 27/05/2023) [E] Equity HDFC Bank Limited Reliance Industries Limited Housing Development Finance Corporation	0.002 27.50 2.90 2.53 2.20
8.40% Power Grid Corporation NCD (MD 27/05/2023) [E] Equity HDFC Bank Limited Reliance Industries Limited Housing Development Finance Corporation Infosys Limited ICICI Bank Limited	0.002 27.50 2.90 2.53 2.20 1.84 1.82
8.40% Power Grid Corporation NCD (MD 27/05/2023) [E] Equity HDFC Bank Limited Reliance Industries Limited Housing Development Finance Corporation Infosys Limited ICICI Bank Limited Tata Consultancy Services Limited Larsen & Toubro Limited Hindustan Unilever Limited	0.002 27.50 2.90 2.53 2.20 1.84 1.82 1.30
8.40% Power Grid Corporation NCD (MD 27/05/2023) [E] Equity HDFC Bank Limited Reliance Industries Limited Housing Development Finance Corporation Infosys Limited ICICI Bank Limited Tata Consultancy Services Limited Larsen & Toubro Limited Hindustan Unilever Limited Kotak Mahindra Bank Limited	0.002 27.50 2.90 2.53 2.20 1.84 1.82 1.30 1.20 1.05 1.05
8.40% Power Grid Corporation NCD (MD 27/05/2023) [E] Equity HDFC Bank Limited Reliance Industries Limited Housing Development Finance Corporation Infosys Limited ICICI Bank Limited Tata Consultancy Services Limited Larsen & Toubro Limited Hindustan Unilever Limited Kotak Mahindra Bank Limited Bharti Airtel Limited	0.002 27.50 2.90 2.53 2.20 1.84 1.82 1.30 1.20 1.05 1.05 0.97
8.40% Power Grid Corporation NCD (MD 27/05/2023) [E] Equity HDFC Bank Limited Reliance Industries Limited Housing Development Finance Corporation Infosys Limited ICICI Bank Limited ICICI Bank Limited ICICI Bank Limited Larsen & Toubro Limited Hindustan Unilever Limited Kotak Mahindra Bank Limited Bharti Airtel Limited ITC Limited	0.002 27.50 2.90 2.53 2.20 1.84 1.82 1.30 1.20 1.05 1.05 0.97 0.93
8.40% Power Grid Corporation NCD (MD 27/05/2023) [E] Equity HDFC Bank Limited Reliance Industries Limited Housing Development Finance Corporation Infosys Limited ICICI Bank Limited Tata Consultancy Services Limited Larsen & Toubro Limited Hindustan Unilever Limited Kotak Mahindra Bank Limited Bharti Airtel Limited	0.002 27.50 2.90 2.53 2.20 1.84 1.82 1.30 1.20 1.05 1.05 0.97
8.40% Power Grid Corporation NCD (MD 27/05/2023) [E] Equity HDFC Bank Limited Reliance Industries Limited Housing Development Finance Corporation Infosys Limited ICICI Bank Limited ICICI Bank Limited Tata Consultancy Services Limited Larsen & Toubro Limited Hindustan Unilever Limited Kotak Mahindra Bank Limited Bharti Airtel Limited ITC Limited Axis Bank Limited	0.002 2.53 2.20 1.84 1.82 1.30 1.20 1.05 0.97 0.93 0.88
8.40% Power Grid Corporation NCD (MD 27/05/2023) [E] Equity HDFC Bank Limited Reliance Industries Limited Housing Development Finance Corporation Infosys Limited ICICI Bank Limited Tata Consultancy Services Limited Larsen & Toubro Limited Hindustan Unilever Limited Kotak Mahindra Bank Limited Bharti Airtel Limited ITC Limited Axis Bank Limited Bajaj Finance Limited	0.002 2.90 2.53 2.20 1.84 1.82 1.30 1.20 1.05 1.05 0.97 0.93 0.88 0.68
8.40% Power Grid Corporation NCD (MD 27/05/2023) [E] Equity HDFC Bank Limited Reliance Industries Limited Housing Development Finance Corporation Infosys Limited ICICI Bank Limited ICICI Bank Limited Larsen & Toubro Limited Hindustan Unilever Limited Kotak Mahindra Bank Limited Bharti Airtel Limited ITC Limited Bajaj Finance Limited Maruti Suzuki India Limited State Bank of India Asian Paints Limited	0.002 2.90 2.53 2.20 1.84 1.82 1.30 1.20 1.05 1.05 0.97 0.93 0.88 0.68 0.66 0.57 0.53
8.40% Power Grid Corporation NCD (MD 27/05/2023) [E] Equity HDFC Bank Limited Reliance Industries Limited Housing Development Finance Corporation Infosys Limited IICLI Bank Limited Tata Consultancy Services Limited Larsen & Toubro Limited Hindustan Unilever Limited Kotak Mahindra Bank Limited Bharti Airtel Limited ITC Limited Axis Bank Limited State Bank of India Asian Paints Limited NTPC Limited	0.002 2.53 2.20 1.84 1.82 1.30 1.20 1.05 1.05 0.97 0.93 0.88 0.68 0.66 0.57 0.53 0.45
8.40% Power Grid Corporation NCD (MD 27/05/2023) [E] Equity HDFC Bank Limited Reliance Industries Limited Housing Development Finance Corporation Infosys Limited ICICI Bank Limited ICICI Bank Limited ICICI Bank Limited Larsen & Toubro Limited Hindustan Unilever Limited Kotak Mahindra Bank Limited Bharti Airtel Limited ITC Limited Axis Bank Limited Bajaj Finance Limited Maruti Suzuki India Limited State Bank of India Asian Paints Limited NTPC Limited Ambuja Cements Limited	0.002 2.90 2.53 2.20 1.84 1.82 1.30 1.20 1.05 1.05 1.05 0.97 0.93 0.88 0.68 0.68 0.66 0.57 0.53 0.45 0.43
8.40% Power Grid Corporation NCD (MD 27/05/2023) [E] Equity HDFC Bank Limited Reliance Industries Limited Housing Development Finance Corporation Infosys Limited ICICI Bank Limited Tata Consultancy Services Limited Larsen & Toubro Limited Hindustan Unilever Limited Kotak Mahindra Bank Limited Bharti Airtel Limited ITC Limited Axis Bank Limited Bajaj Finance Limited Maruti Suzuki India Limited State Bank of India Asian Paints Limited NTPC Limited Ambuja Cements Limited	0.002 2.90 2.53 2.20 1.84 1.82 1.30 1.20 1.05 1.05 1.05 0.97 0.93 0.88 0.68 0.66 0.57 0.53 0.45 0.43 0.37
8.40% Power Grid Corporation NCD (MD 27/05/2023) [E] Equity HDFC Bank Limited Reliance Industries Limited Housing Development Finance Corporation Infosys Limited ICICI Bank Limited ICICI Bank Limited Larsen & Toubro Limited Hindustan Unilever Limited Kotak Mahindra Bank Limited Bharti Airtel Limited ITC Limited Axis Bank Limited Bajaj Finance Limited Maruti Suzuki India Limited State Bank of India Asian Paints Limited NTPC Limited Ambuja Cements Limited HCL Technologies Limited	0.002 2.90 2.90 2.20 1.84 1.82 1.30 1.20 1.05 1.05 0.97 0.93 0.88 0.66 0.57 0.53 0.43 0.43 0.37 0.35
8.40% Power Grid Corporation NCD (MD 27/05/2023) [E] Equity HDFC Bank Limited Reliance Industries Limited Housing Development Finance Corporation Infosys Limited ICICI Bank Limited Tata Consultancy Services Limited Larsen & Toubro Limited Hindustan Unilever Limited Kotak Mahindra Bank Limited Bharti Airtel Limited ITC Limited Axis Bank Limited Bajaj Finance Limited Maruti Suzuki India Limited State Bank of India Asian Paints Limited NTPC Limited Ambuja Cements Limited	0.002 2.90 2.53 2.20 1.84 1.82 1.30 1.20 1.05 1.05 1.05 0.97 0.93 0.88 0.68 0.66 0.57 0.53 0.45 0.43 0.37
8.40% Power Grid Corporation NCD (MD 27/05/2023) [E] Equity HDFC Bank Limited Reliance Industries Limited Housing Development Finance Corporation Infosys Limited ICICI Bank Limited Tata Consultancy Services Limited Larsen & Toubro Limited Hindustan Unilever Limited Kotak Mahindra Bank Limited Bharti Airtel Limited ITC Limited Maruti Suzuki India Limited State Bank of India Asian Paints Limited Ultratech Cement Limited HCL Technologies Limited Container Corporation of India Limited	0.002 2.90 2.53 2.20 1.84 1.82 1.30 1.20 1.05 1.05 1.05 0.93 0.93 0.88 0.68 0.66 0.57 0.53 0.45 0.43 0.37 0.35
8.40% Power Grid Corporation NCD (MD 27/05/2023) [E]	0.002 2.90 2.90 2.20 1.84 1.82 1.30 1.20 1.05 1.05 1.05 0.97 0.93 0.88 0.68 0.66 0.57 0.53 0.45 0.43 0.35 0.35 0.33 0.33 0.33 0.32
8.40% Power Grid Corporation NCD (MD 27/05/2023) [E] Equity HDFC Bank Limited Reliance Industries Limited Housing Development Finance Corporation Infosys Limited ICICI Bank Limited Tata Consultancy Services Limited Larsen & Toubro Limited Hindustan Unilever Limited Kotak Mahindra Bank Limited Bharti Airtel Limited ITC Limited Axis Bank Limited Bajaj Finance Limited Maruti Suzuki India Limited State Bank of India Asian Paints Limited NTPC Limited Ambuja Cements Limited Uttratech Cement Limited Container Corporation of India Limited Tech Mahindra Limited Dr Reddy Laboratories Welspun Corp Limited ACC Limited	0.002 2.90 2.53 2.20 1.84 1.82 1.30 1.20 1.05 1.05 1.05 1.05 0.97 0.93 0.88 0.68 0.66 0.57 0.53 0.45 0.43 0.35 0.35 0.33 0.33 0.32 0.30
8.40% Power Grid Corporation NCD (MD 27/05/2023) [E] Equity HDFC Bank Limited Reliance Industries Limited Housing Development Finance Corporation Infosys Limited ICICI Bank Limited Tata Consultancy Services Limited Larsen & Toubro Limited Hindustan Unilever Limited Kotak Mahindra Bank Limited Bharti Airtel Limited ITC Limited Axis Bank Limited Bajaj Finance Limited Maruti Suzuki India Limited State Bank of India Asian Paints Limited MTPC Limited Ambuja Cements Limited Ultratech Cement Limited HCL Technologies Limited Container Corporation of India Limited Tech Mahindra Limited Dr Reddy Laboratories Welspun Corp Limited ACC Limited	0.002 2.90 2.53 2.20 1.84 1.82 1.30 1.20 1.05 1.05 1.05 0.97 0.93 0.88 0.66 0.57 0.93 0.88 0.66 0.57 0.53 0.43 0.43 0.35 0.35 0.33 0.33 0.32 0.30
8.40% Power Grid Corporation NCD (MD 27/05/2023) [E] Equity HDFC Bank Limited Reliance Industries Limited Housing Development Finance Corporation Infosys Limited Tata Consultancy Services Limited Larsen & Toubro Limited Hindustan Unilever Limited Kotak Mahindra Bank Limited Bharti Airtel Limited ITC Limited Axis Bank Limited Bajaj Finance Limited Maruti Suzuki India Limited State Bank of India Asian Paints Limited Ultratech Cement Limited HCL Technologies Limited Tech Mahindra Limited Dr Reddy Laboratories Welspun Corp Limited ACC Limited Dabur India Limited Colgate Palmolive India Limited	0.002 2.90 2.53 2.20 1.84 1.82 1.30 1.20 1.05 1.05 0.97 0.93 0.88 0.66 0.57 0.93 0.88 0.66 0.57 0.53 0.43 0.43 0.35 0.35 0.33 0.33 0.32 0.30 0.30 0.26
8.40% Power Grid Corporation NCD (MD 27/05/2023) [E] Equity HDFC Bank Limited Reliance Industries Limited Housing Development Finance Corporation Infosys Limited ICICI Bank Limited Tata Consultancy Services Limited Larsen & Toubro Limited Hindustan Unilever Limited Kotak Mahindra Bank Limited Bharti Airtel Limited ITC Limited Maruti Suzuki India Limited State Bank of India Asian Paints Limited Ultratech Cement Limited Ultratech Cement Limited HCL Technologies Limited Dr Reddy Laboratories Welspun Corp Limited Colgate Palmolive India Limited Sun Pharmaceuticals Industries Limited	0.002 2.90 2.53 2.20 1.84 1.82 1.30 1.20 1.05 1.05 1.05 0.97 0.93 0.88 0.68 0.66 0.57 0.53 0.45 0.43 0.45 0.45 0.37 0.35 0.33 0.33 0.33 0.33 0.32 0.30 0.26 0.26
8.40% Power Grid Corporation NCD (MD 27/05/2023) [E] Equity HDFC Bank Limited Reliance Industries Limited Housing Development Finance Corporation Infosys Limited ICICI Bank Limited Tata Consultancy Services Limited Larsen & Toubro Limited Hindustan Unilever Limited Kotak Mahindra Bank Limited Bharti Airtel Limited ITC Limited Maruti Suzuki India Limited State Bank of India Asian Paints Limited NTPC Limited Maruti Suzuki India Limited NTPC Limited Maruti Suzuki India Limited HCL Technologies Limited Tech Mahindra Limited Dr Reddy Laboratories Welspun Corp Limited Colgate Palmolive India Limited Sun Pharmaceuticals Industries Limited Bharat Petroleum Corporation Limited	0.002 2.90 2.53 2.20 1.84 1.82 1.30 1.20 1.05 1.05 0.97 0.93 0.88 0.66 0.57 0.93 0.88 0.66 0.57 0.53 0.43 0.43 0.35 0.35 0.33 0.33 0.32 0.30 0.30 0.26
8.40% Power Grid Corporation NCD (MD 27/05/2023) [E] Equity HDFC Bank Limited Reliance Industries Limited Housing Development Finance Corporation Infosys Limited ICICI Bank Limited Tata Consultancy Services Limited Larsen & Toubro Limited Hindustan Unilever Limited Kotak Mahindra Bank Limited Bharti Airtel Limited ITC Limited Maruti Suzuki India Limited State Bank of India Asian Paints Limited Ultratech Cement Limited Ultratech Cement Limited HCL Technologies Limited Dr Reddy Laboratories Welspun Corp Limited Colgate Palmolive India Limited Sun Pharmaceuticals Industries Limited	0.002 2.90 2.53 2.20 1.84 1.82 1.30 1.20 1.05 1.05 0.97 0.93 0.88 0.68 0.66 0.57 0.53 0.43 0.43 0.37 0.35 0.33 0.33 0.33 0.32 0.30 0.30 0.26 0.23
8.40% Power Grid Corporation NCD (MD 27/05/2023) [E] Equity HDFC Bank Limited Reliance Industries Limited Housing Development Finance Corporation Infosys Limited ICICI Bank Limited Tata Consultancy Services Limited Larsen & Toubro Limited Hindustan Unilever Limited Kotak Mahindra Bank Limited Bharti Airtel Limited ITC Limited Axis Bank Limited Bajaj Finance Limited Maruti Suzuki India Limited State Bank of India Asian Paints Limited NTPC Limited Ambuja Cements Limited Ultratech Cement Limited Ultratech Cement Limited Tech Mahindra Limited Dr Reddy Laboratories Welspun Corp Limited ACC Limited ACC Limited ACC Limited ACC Limited Dabur India Limited Sun Pharmaceuticals Industries Limited Bharat Petroleum Corporation Limited Bharat Petroleum Corporation Limited	0.002 2.90 2.53 2.20 1.84 1.82 1.30 1.20 1.05 1.05 1.05 0.97 0.93 0.88 0.68 0.66 0.57 0.53 0.45 0.43 0.35 0.35 0.35 0.33 0.33 0.33 0.33 0.3
8.40% Power Grid Corporation NCD (MD 27/05/2023) [E] Equity HDFC Bank Limited Reliance Industries Limited Housing Development Finance Corporation Infosys Limited ICICI Bank Limited Tata Consultancy Services Limited Larsen & Toubro Limited Hindustan Unilever Limited Kotak Mahindra Bank Limited Bharti Airtel Limited ITC Limited Axis Bank Limited Bajaj Finance Limited Maruti Suzuki India Limited State Bank of India Asian Paints Limited Ultratech Cement Limited HCL Technologies Limited Dr Reddy Laboratories Welspun Corp Limited ACC Limited Colgate Palmolive India Limited Sun Pharmaceuticals Industries Limited Bhart Perroleum Corporation Limited Bhart Phreneum Corporation Limited Bhart Pirnere Limited	0.002 2.90 2.53 2.20 1.84 1.82 1.30 1.20 1.05 1.05 0.97 0.93 0.88 0.66 0.57 0.93 0.88 0.66 0.57 0.53 0.43 0.43 0.43 0.35 0.35 0.35 0.35 0.33 0.32 0.30 0.30 0.26 0.23 0.22 0.22 0.18 0.17
8.40% Power Grid Corporation NCD (MD 27/05/2023) [E] Equity HDFC Bank Limited Reliance Industries Limited Housing Development Finance Corporation Infosys Limited ICICI Bank Limited Tata Consultancy Services Limited Larsen & Toubro Limited Hindustan Unilever Limited Kotak Mahindra Bank Limited Bharti Airtel Limited ITC Limited Maruti Suzuki India Limited State Bank of India Asian Paints Limited Ultratech Cement Limited Ultratech Cement Limited Container Corporation of India Limited Tech Mahindra Limited Dr Reddy Laboratories Welspun Corp Limited ACC Limited Dabur India Limited Sun Pharmaceuticals Industries Limited Bhart Perroleum Corporation Limited United United Container Corporation Limited United Ultratech Cement Limited Dabur India Limited Dabur India Limited Sun Pharmaceuticals Industries Limited Ultrated United Dabur India Limited Ultrated Sun Pharmaceuticals Industries Limited United Dabur India Limited Sun Pharmaceuticals Industries Limited United Saja Finserv Limited United Saja Finserv Limited United Sun Pharmaceuticals Industries Limited United Sun Pharmaceuticals Industries Limited United Saja Finserv Limited United Dabur India Limited Sun Pharmaceuticals Industries Limited United Dabur India Limited Sun Pharmaceuticals Industries Limited United Dabur India Limited	0.002 2.90 2.53 2.20 1.84 1.82 1.30 1.20 1.05 1.05 0.97 0.93 0.88 0.66 0.57 0.93 0.88 0.66 0.57 0.53 0.43 0.43 0.35 0.43 0.35 0.35 0.35 0.33 0.32 0.30 0.30 0.26 0.26 0.23 0.22 0.22 0.22 0.22 0.21 8 0.17 0.15
8.40% Power Grid Corporation NCD (MD 27/05/2023) [E] Equity HDFC Bank Limited Reliance Industries Limited Housing Development Finance Corporation Infosys Limited ICICI Bank Limited Tata Consultancy Services Limited Larsen & Toubro Limited Hindustan Unilever Limited Kotak Mahindra Bank Limited Bharti Airtel Limited ITC Limited Axis Bank Limited Bajaj Finance Limited Maruti Suzuki India Limited Ultratech Cement Limited HCL Technologies Limited Container Corporation of India Limited Tech Mahindra Limited Dabur India Limited Colgate Palmolive India Limited Sun Pharmaceuticals Industries Limited Bhart Perroleum Corporation Limited Bhart Phreneum Corporation Limited Bhart Phreneum Corporation Limited Bhart Pirnere Limited	0.002 2.90 2.53 2.20 1.84 1.82 1.30 1.20 1.05 1.05 0.97 0.93 0.88 0.66 0.57 0.93 0.88 0.66 0.57 0.53 0.43 0.43 0.43 0.35 0.35 0.35 0.35 0.33 0.32 0.30 0.30 0.26 0.23 0.22 0.22 0.18 0.17

Figures in percentage (%)

Asian Hotels (East) Limited	0.13
S.P.Apparels Limited	0.11
Lakshmi Vilas Bank Limited	0.11
Delta Corp Limited	0.10
Welspun India Limited	0.10
Kalpataru Power TRansmission Limited	0.09
Karur Vysya Bank Limited	0.09
Music Broadcast Limited	0.09
Mphasis Limited	0.08
Aditya Birla Capital Limited	0.08
6% Zee Entertainment Enterprises Ltd Cum Red	0.02
Non Con Prefrence Share	
Tata Steel Ltd Partly Paid Shares	0.002
MMI, Deposits, CBL0 & Others	11.83
MMI, Deposits, CBLO & Others TREP - 02 Mar 2020	11.83 3.51
•	
TREP - 02 Mar 2020	3.51
TREP - 02 Mar 2020 Axis Liquid Fund -Direct Plan - Growth Option	3.51 1.81
TREP - 02 Mar 2020 Axis Liquid Fund -Direct Plan - Growth Option ICICI Prudential Liquid - Direct Plan - Growth	3.51 1.81 1.53
TREP - 02 Mar 2020 Axis Liquid Fund -Direct Plan - Growth Option ICICI Prudential Liquid - Direct Plan - Growth Nippon India ETF Bank Bees	3.51 1.81 1.53 1.31
TREP - 02 Mar 2020 Axis Liquid Fund -Direct Plan - Growth Option ICICI Prudential Liquid - Direct Plan - Growth Nippon India ETF Bank Bees Bharat Heavy Electricals Ltd CP (MD 29/04/2020)	3.51 1.81 1.53 1.31 0.78
TREP - 02 Mar 2020 Axis Liquid Fund -Direct Plan - Growth Option ICICI Prudential Liquid - Direct Plan - Growth Nippon India ETF Bank Bees Bharat Heavy Electricals Ltd CP (MD 29/04/2020) Axis Bank CD (MD 12/02/2021)	3.51 1.81 1.53 1.31 0.78 0.75
TREP - 02 Mar 2020 Axis Liquid Fund - Direct Plan - Growth Option ICICI Prudential Liquid - Direct Plan - Growth Nippon India ETF Bank Bees Bharat Heavy Electricals Ltd CP (MD 29/04/2020) Axis Bank CD (MD 12/02/2021) ICICI Prudential Bank ETF	3.51 1.81 1.53 1.31 0.78 0.75 0.34
TREP - 02 Mar 2020 Axis Liquid Fund - Direct Plan - Growth Option ICICI Prudential Liquid - Direct Plan - Growth Nippon India ETF Bank Bees Bharat Heavy Electricals Ltd CP (MD 29/04/2020) Axis Bank CD (MD 12/02/2021) ICICI Prudential Bank ETF Aditya Birla Sun Life Liquid Fund - Direct Plan - Growth SBI-ETF Nifty Bank Aditya Birla Sun Life Banking ETF	3.51 1.81 1.53 1.31 0.78 0.75 0.34 0.16
TREP - 02 Mar 2020 Axis Liquid Fund -Direct Plan - Growth Option ICICI Prudential Liquid - Direct Plan - Growth Nippon India ETF Bank Bees Bharat Heavy Electricals Ltd CP (MD 29/04/2020) Axis Bank CD (MD 12/02/2021) ICICI Prudential Bank ETF Aditya Birla Sun Life Liquid Fund - Direct Plan - Growth SBI-ETF Nifty Bank	3.51 1.81 1.53 1.31 0.78 0.75 0.34 0.16 0.03

Creator Fund

Government Securities	25.50
9.23% GOI 2043 (MD 23/12/2043)	2.86
7.50% GOI 2034 (10.08.2034)	2.56
7.69% GOI 2043 (MD 17/06/2043)	2.41
8.33% GOI 2026 (MD 09/07/2026)	2.30
6.97% GOI 2026 (MD 06/09/2026)	2.16
8.12% GOI 2020 (MD 10/12/2020) 7.95% GOI 2032 (28.08.2032)	2.14 1.95
364 Days TBill (MD 14/05/2020)	1.66
8.60% GOI 2028 (MD 02/06/2028)	1.18
8.24% GOI 2033 (MD 10/11/2033)	1.18
7.88% GOI 2030 (MD 19/03/2030)	1.14
7.57% GOI (MD 17/06/2033)	1.12
8.13% GOI (MD 21/09/2022)	0.72
8.28% GOI (MD 15/02/2032)	0.70
8.30% GOI 2040 (MD 02/07/2040)	0.46
8.20% GOI 2025 (MD 24/09/2025)	0.46
8.20% GOI (MD 15/02/2022)	0.30
8.08% GOI (MD 02/08/2022)	0.22
Corporate Debt	17.80
8.29% MTNL NCD (MD 28/11/2024) Series IV-D 2014	2.25
8.23% MTNL NCD (MD 28/11/2024) Series IV-D 2014 8.51% India Infradebt Ltd NCD (MD 10/05/2021) SR I	
9.475% Aditya Birla Finance Ltd NCD G-8 (MD	1.51
18/03/2022)	1.45
8.02% BPCL Ltd NCD (MD 11/03/2024)	1.32
7.69% BPCL Ltd NCD (MD 16/01/2023)-2018-Series I	1.30
8.85% Axis Bank NCD (MD 05/12/2024)	1.14
8.50% NHPC Ltd NCD SR-T STRRP E (MD 14/07/2023)	1.11
7.85% Grasim Industries Ltd. NCD (MD 15/04/2024)	1.10
8.72% Kotak Mahindra Bank Ltd NCD (MD 14/01/2022)	1.09
8.90% Indiabulls Housing Finance Ltd NCD SR. III B (MD 26/09	0.86
9.39% Power Finance Corporation Ltd NCD (MD	0.81
27/08/2024)	0.00
8.51% NABARD NCD (MD 19/12/2033) Series LTIF 3C	0.69
8.25% Indian Railway Fin Corp NCD (MD 28/02/2024)	0.67
8.40% Larsen & Toubro Ltd NCD (MD 24/09/2020)	0.64
9.39% Power Finance Corporation Ltd NCD (MD 27/08/2029)	0.60
Housing Developement Finance Corp ZCB SR-Q 013(MD09/03/2020)	0.53
9.95% Tata Motors Ltd. NCD (MD 02/03/2020)	0.42
8.85% Power Grid Corpn. of India Ltd. NCD (MD	0.22
19/10/2022) 9.75% Tata Motors Ltd NCD (MD 24/05/2020)	0.06
8.50% Indiabulls Housing Finance Ltd NCD SR I-010 (MD	
27/03/	0.04
Equity	44.82
HDFC Bank Limited	4.66
Reliance Industries Limited	3.58
ICICI Bank Limited	3.23
Infosys Limited	2.63
Housing Development Finance Corporation	2.39

[
Tata Consultancy Services Limited	1.72
Larsen & Toubro Limited	1.59
Axis Bank Limited	1.56
Hindustan Unilever Limited	1.49
Kotak Mahindra Bank Limited	1.48
Bharti Airtel Limited	1.39
ITC Limited	1.39
Bajaj Finance Limited	1.07
State Bank of India	1.00
Maruti Suzuki India Limited	0.96
Relaxo Footwears Limited	0.93
Divis Laboratories Limited	0.91
Ultratech Cement Limited	0.66
RBL Bank Limited	0.65
Asian Paints Limited	0.63
Chambal Fertilisers N Chemicals Limited	0.62
Tata Global Beverages Limited	0.61
Majesco Limited	0.56
Dabur India Limited	0.55
City Union Bank	0.53
Colgate Palmolive India Limited	0.52
Dr Reddy Laboratories	0.51
Jubilant Foodworks Limited	0.50
HCL Technologies Limited	0.49
Britannia Industries Limited	0.49
KEC International Limited	0.47
Mphasis Limited	0.45
HG Infra Engineering Ltd	0.45
Dixon Technologies (India) Ltd	0.44
ACC Limited	0.44
Container Corporation of India Limited	0.43
Bajaj Finserv Limited	0.42
Mahindra And Mahindra Limited	0.41
NTPC Limited	0.40
ICICI Lombard General Insurance Company Limited	0.39
Bajaj Auto Limited	0.35
GAIL (India) Limited	0.32
Hindustan Petroleum Corporation Limited FV10	0.31
United Breweries Limited	0.25
	11.00
MMI, Deposits, CBLO & Others	11.88
TREP - 02 Mar 2020	6.30
Reliance Industries Ltd CP (MD 18/05/2020)	2.07
7.85% DCB Bank (MD 14/08/2020) 7.50% AU Small Finance Bank FD (MD 18/03/2021)	1.26
Cash & Cash Equivalent	1.05
	1.21
Magnifier Fund	

Government Securities	7.25
364 Days TBill (MD 05/03/2020)	5.18
6.65% GOI 2020 (MD 09/04/2020)	2.08
Corporate Debt	1.60
8.90% Indiabulls Housing Finance Ltd NCD SR. III B (MD 26/09	1.07
9.25% Power Grid Corporation NCD (MD 26/12/2020)	0.32
7.60% HDFC Ltd NCD-Series R 014 (MD 26/06/2020)	0.21
Equity	73.50
Reliance Industries Limited	6.64
HDFC Bank Limited	5.81
Infosys Limited	5.02
Housing Development Finance Corporation	4.93
ICICI Bank Limited	3.62
Tata Consultancy Services Limited	3.50
Larsen & Toubro Limited	3.23
Hindustan Unilever Limited	2.95
Bharti Airtel Limited	2.64
ITC Limited	2.42
Kotak Mahindra Bank Limited	2.01
Bajaj Finance Limited	1.82
Maruti Suzuki India Limited	1.77
Axis Bank Limited	1.51
Asian Paints Limited	1.42
Ultratech Cement Limited	1.22
NTPC Limited	1.21
Tata Global Beverages Limited	1.16

1.16

Ambuja Cements Limited

Dabur India Limited	1.08
GE Power India Limited	0.99
Welspun Corp Limited	0.97
HCL Technologies Limited	0.96
Jubilant Foodworks Limited	0.94
State Bank of India	0.94
Container Corporation of India Limited	0.94
Britannia Industries Limited	0.93
Mphasis Limited	0.92
Tech Mahindra Limited	0.90
RBL Bank Limited	0.88
Dr Reddy Laboratories	0.87
Divis Laboratories Limited	0.85
ACC Limited	0.82
Sun Pharmaceuticals Industries Limited	0.70
Colgate Palmolive India Limited	0.69
Bajaj Auto Limited	0.66
Chambal Fertilisers N Chemicals Limited	0.63
Bharat Petroleum Corporation Limited	0.61
GAIL (India) Limited	0.60
Kalpataru Power TRansmission Limited	0.58
Mahindra And Mahindra Limited	0.56
Bajaj Finserv Limited	0.48
Hindustan Petroleum Corporation Limited FV10	0.39
ICICI Lombard General Insurance Company Limited	0.34
Majesco Limited	0.22
Tata Steel Ltd Partly Paid Shares	0.005
MMI, Deposits, CBLO & Others	17.65
TREP - 02 Mar 2020	7.48
SBI-ETF Nifty Bank	3.37
ICICI Prudential Bank ETF	3.36
Nippon India ETF Bank Bees	3.31
Cash & Cash Equivalent	0.13

Maximiser Fund

Maximiser Fana	
Equity	82.44
Reliance Industries Limited	7.92
HDFC Bank Limited	7.60
Housing Development Finance Corporation	5.76
Infosys Limited	5.72
ICICI Bank Limited	4.41
Tata Consultancy Services Limited	3.58
Larsen & Toubro Limited	3.42
Kotak Mahindra Bank Limited	3.04
Hindustan Unilever Limited	2.98
ITC Limited	2.92
Bharti Airtel Limited	2.89
Axis Bank Limited	1.95
Maruti Suzuki India Limited	1.56
HCL Technologies Limited	1.47
State Bank of India	1.29
Power Grid Corporation of India Limited	1.27
Cipla Limited FV 2	1.21
Dr Reddy Laboratories	1.20
NTPC Limited	1.19
Dabur India Limited	1.19
Ultratech Cement Limited	1.11
Bajaj Auto Limited	1.02
Jubilant Foodworks Limited	1.01
ACC Limited	0.99
Container Corporation of India Limited	0.98
Mphasis Limited	0.96
Mahindra And Mahindra Limited	0.93
Bharat Petroleum Corporation Limited	0.91
GE Power India Limited	0.90
Bajaj Finance Limited	0.86
Sanofi India Limited	0.85
Ambuja Cements Limited	0.81
Sun Pharmaceuticals Industries Limited	0.79
Shoppers Stop Limited	0.74
Tata Global Beverages Limited	0.73
Thermax Limited	0.72
Colgate Palmolive India Limited	0.72
Blue Star Limited	0.70
Kalpataru Power TRansmission Limited	0.69
Chambal Fertilisers N Chemicals Limited	0.61
Engineers India Limited	0.54
Hindustan Petroleum Corporation Limited FV10	0.53

Figures in percentage (%)

Indian Hotels Co. Limited	0.50
Majesco Limited	0.47
Mahindra Logistics Limited	0.47
ITD Cementation India Limited	0.36
MMI, Deposits, CBLO & Others	17.56
TREP - 02 Mar 2020	10.37
TREP - 02 Mar 2020 SBI-ETF Nifty Bank	10.37 4.11
SBI-ETF Nifty Bank	4.11
SBI-ETF Nifty Bank ICICI Prudential Bank ETF	4.11 3.70

Maximiser Guaranteed Fund Equity 77.23 HDFC Bank Limited 7.64 742 Reliance Industries Limited Infosys Limited 5.69 5.32 Housing Development Finance Corporation ICICI Bank Limited 4.51 Tata Consultancy Services Limited 3.39 Larsen & Toubro Limited 3.19 Hindustan Unilever Limited 2.99 Kotak Mahindra Bank Limited 2.94 2.84 ITC Limited Bharti Airtel Limited 2.65 Axis Bank Limited 2.19 Maruti Suzuki India Limited 1.46 State Bank of India 1.45 HCL Technologies Limited 1.35 NTPC Limited 1.26 Cipla Limited FV 2 1.20 Ambuja Cements Limited 1.19 Dr Reddy Laboratories 1.19 Power Grid Corporation of India Limited 1.18 Ultratech Cement Limited 1.11 GE Power India Limited 1.04 1.02 Bajaj Auto Limited 0.98 Jubilant Foodworks Limited Blue Star Limited 0.97 Mphasis Limited 0.86 Bharat Petroleum Corporation Limited 0.86 0.80 ACC Limited Sun Pharmaceuticals Industries Limited 0.79 Thermax Limited 0.79 0.79 Bajaj Finance Limited 0.78 Mahindra And Mahindra Limited Kalpataru Power TRansmission Limited 0.67 Tata Global Beverages Limited 0.67 Mahindra Logistics Limited 0.59 Chambal Fertilisers N Chemicals Limited 0.56 0.54 Dabur India Limited Indian Hotels Co. Limited 0.49 Hindustan Petroleum Corporation Limited FV10 0.49 Engineers India Limited 0.49 0.45 ITD Cementation India Limited Bharat Heavy Electricals Limited 0.23 Colgate Palmolive India Limited 0.23 22.77 MMI, Deposits, CBLO & Others TREP - 02 Mar 2020 16.51 Nippon India ETF Bank Bees 7.11 ICICI Prudential Bank ETF 1.98 SBI-ETF Nifty Bank 0.86 Cash & Cash Equivalent -3.69 Super 20 Fund

•	
Equity	82.56
Reliance Industries Limited	9.56
HDFC Bank Limited	8.00
Infosys Limited	7.28
Housing Development Finance Corporation	6.39
ICICI Bank Limited	5.46
Larsen & Toubro Limited	5.29
Tata Consultancy Services Limited	5.15
Hindustan Unilever Limited	4.68
ITC Limited	4.24
Bharti Airtel Limited	4.03
Kotak Mahindra Bank Limited	3.44
Power Grid Corporation of India Limited	2.78
Ultratech Cement Limited	2.63
Cipla Limited FV 2	2.41

Maruti Suzuki India Limited	2.20
Dabur India Limited	2.14
HCL Technologies Limited	1.94
Dr Reddy Laboratories	1.94
Bajaj Auto Limited	1.52
State Bank of India	1.47
MMI, Deposits, CBL0 & Others	17.44
TREP - 02 Mar 2020	9.48
SBI-ETF Nifty Bank	4.37
ICICI Prudential Bank ETF	3.55
Nippon India ETF Bank Bees	2.14
Cash & Cash Equivalent	-2.09
Multiplier Fund	
Equity	95.97
City Union Bank Jubilant Foodworks Limited	3.75
Colgate Palmolive India Limited	3.01
AU Small Finance Bank Limited	2.73
Tata Global Beverages Limited	2.68
Muthoot Finance Limited	2.47
Crompton Greaves Consumer Electricals Limited	2.40
Fedral Bank Limited	2.37
RBL Bank Limited	2.33
Divis Laboratories Limited Container Corporation of India Limited	2.26
Indraprastha Gas Limited	2.19
Voltas Limited	2.03
MRF Limited	2.02
SRF Limited	2.00
Mphasis Limited	1.95
HG Infra Engineering Ltd	1.91
Relaxo Footwears Limited	1.88
ACC Limited	1.76
Maruti Suzuki India Limited Dixon Technologies (India) Ltd	1.67
Dabur India Limited	1.61
Apollo Hospitals Enterprise Limited	1.60
Cholamandalam Investment And Finance Company	1.59
Limited Mahindra N Mahindra Financial Services Limited	1.46
Rites Limited	1.45
3M India Ltd	1.31
CESC Limited	1.27
Aarti Industries Limited	1.27
Endurance Technologies Limited	1.24
Majesco Limited Can Fin Homes Ltd	1.23
Gujarat Gas Company Limited	1.22
Nippon Life India Assets Management Ltd	1.13
LIC Housing Finance Limited	1.13
Bajaj Electricals Limited	1.12
Max Financial Services Limited	1.10
Bharat Electronics Limited	1.10
DCB Bank Limited	1.09
AIA Engineering Limited Pfizer Limited	1.06
Essel Propack Limited	1.04
Dr Reddy Laboratories	1.02
Chambal Fertilisers N Chemicals Limited	1.00
Tech Mahindra Limited	0.99
Tata Chemicals Limited	0.98
Britannia Industries Limited	0.98
Biocon Limited The Phoenix Mills Limited.	0.97
Ambuja Cements Limited	0.97
Hindustan Petroleum Corporation Limited FV10	0.96
GE Power India Limited	0.96
Heidelbergcement India Limited	0.95
KEC International Limited	0.95
Bharat Forge Limited FV 2	0.94
Kansai Nerolac Paints Limited	0.92
Abb India Limited Teamlease Services Ltd	0.90
HDFC Asset Management Company Ltd	0.87
Garden Reach Shipbuilders Engineers Ltd	0.81
Great Eastern Shipping Company Ltd	0.80
Kalpataru Power TRansmission Limited	0.69
Delta Corp Limited	0.68

India Cements Limited	0.58
Somany Ceramics Limited	0.44
Kpit Technologies Limited	0.43
Subros Limited	0.40
ABB Power Products And Systems India Ltd	0.12
Bajaj Electricals Limited Rights Ex Date 05/02/2020	0.03
MMI, Deposits, CBLO & Others	4.03
MMI, Deposits, CBLO & Others TREP - 02 Mar 2020	4.03 4.34
TREP - 02 Mar 2020	4.34

Equity	86.32
Reliance Industries Limited	7.88
Procter And Gamble Hygiene And Health Care Limited	3.52
3M India Ltd	3.49
Hindustan Unilever Limited	3.36
Larsen & Toubro Limited	2.81
Maruti Suzuki India Limited	2.79
Endurance Technologies Limited Whirlpool of India Limited	2.48
ACC Limited	2.46
Crompton Greaves Consumer Electricals Limited	2.30
Rallis India Limited	2.28
Teamlease Services Ltd	2.25
Tata Global Beverages Limited	2.25
Hero Motocorp Limited	2.18
Heidelbergcement India Limited	2.17
Bajaj Electricals Limited	2.10
Colgate Palmolive India Limited	2.08
Relaxo Footwears Limited	2.06
MRF Limited	1.94
Britannia Industries Limited	1.93
AIA Engineering Limited	1.91
Dixon Technologies (India) Ltd	1.90 1.84
Asian Paints Limited HG Infra Engineering Ltd	1.64
Divis Laboratories Limited	1.58
Blue Star Limited	1.55
Mphasis Limited	1.47
Bajaj Auto Limited	1.42
Kalpataru Power TRansmission Limited	1.32
Ambuja Cements Limited	1.31
Dabur India Limited	1.20
Kpit Technologies Limited	1.15
HCL Technologies Limited	1.13
Sanofi India Limited	1.06
Jubilant Foodworks Limited	1.03
Container Corporation of India Limited	0.96
KEC International Limited	0.94
Dr Reddy Laboratories	0.92
Astral Poly Technik Limited Mahanagar Gas Limited	0.90
Mahindra And Mahindra Limited	0.85
Bharat Electronics Limited	0.83
GAIL (India) Limited	0.81
Majesco Limited	0.80
Hindustan Petroleum Corporation Limited FV10	0.78
GE Power India Limited	0.71
Cipla Limited FV 2	0.61
Bajaj Electricals Limited Rights Ex Date 05/02/2020	0.05
MMI, Deposits, CBLO & Others	13.68
TREP - 02 Mar 2020	13.65
Cash & Cash Equivalent	0.04
	5.0 1
Value & Momentum Fund	
Equity	94.61
Colgate Palmolive India Limited	4.72
Power Grid Corporation of India Limited	4.62
Muthoot Finance Limited	4.54
NTPC Limited	3.90
Rites Limited	3.87
Mphasis Limited	3.82
CESC Limited	3.56
ITC Limited	3.28
Infosys Limited Sonata Software Limited	3.19 2.94
Bajaj Auto Limited	2.94
Sajaj nato Emitto	2.03

Figures in percentage (%)

Hara Matacara Limitad	2 70
Hero Motocorp Limited Indian Energy Exchange Ltd	2.79
Welspun Corp Limited	2.71
Cummins India Limited FV 2	2.38
Nippon Life India Assets Management Ltd	2.37
General Insurance Corporation of India	2.29
Mahanagar Gas Limited	2.11
Equitas Holdings Limited	2.06
Bharat Electronics Limited	2.03
Tata Consultancy Services Limited	2.02
GAIL (India) Limited	1.78
Hindustan Zinc Limited Bharat Petroleum Corporation Limited	1.77
Tata Chemicals Limited	1.75
ICICI SEcurities Limited	1.60
Firstsource Solutions Limited	1.59
Hindustan Petroleum Corporation Limited FV10	1.55
Essel Propack Limited	1.52
Indian Oil Corporation Limited	1.51
Heidelbergcement India Limited	1.50
Coal India Limited	1.46
Bajaj Consumer Care Ltd	1.34
Engineers India Limited	1.23
Gujarat Pipavav Port Limited	1.12
Oil And Natural Gas Corporation Limited HCL Technologies Limited	1.04
Central Depository Services Limited	0.98
Tamil Nadu Newsprint & Papers Limited	0.98
DCM Shriram Limited	0.93
Mangalore Refinery And Petrochemicals Limited	0.90
Indian Railway Catering And Tourism Corporation Lt	0.88
Great Eastern Shipping Company Ltd	0.81
Garden Reach Shipbuilders Engineers Ltd	0.71
Crisil Limited	0.24
	5.39
MMI, Deposits, CBLO & Others	
MMI, Deposits, CBLO & Others TREP - 02 Mar 2020	3 90
TREP - 02 Mar 2020	3.90 1.49
TREP - 02 Mar 2020 Cash & Cash Equivalent	
TREP - 02 Mar 2020 Cash & Cash Equivalent Capped Nifty Index Fund	1.49
TREP - 02 Mar 2020 Cash & Cash Equivalent Capped Nifty Index Fund Equity	1.49
TREP - 02 Mar 2020 Cash & Cash Equivalent Capped Nifty Index Fund Equity Reliance Industries Limited	1.49 98.40 8.65
TREP - 02 Mar 2020 Cash & Cash Equivalent Capped Nifty Index Fund Equity Reliance Industries Limited HDFC Bank Limited	1.49 98.40 8.65 6.42
TREP - 02 Mar 2020 Cash & Cash Equivalent Capped Nifty Index Fund Equity Reliance Industries Limited HDFC Bank Limited Infosys Limited	1.49 98.40 8.65 6.42 6.19
TREP - 02 Mar 2020 Cash & Cash Equivalent Capped Nifty Index Fund Equity Reliance Industries Limited HDFC Bank Limited Infosys Limited ITC Limited	1.49 98.40 8.65 6.42 6.19 5.53
TREP - 02 Mar 2020 Cash & Cash Equivalent Capped Nifty Index Fund Equity Reliance Industries Limited HDFC Bank Limited ITC Limited Hindustan Unilever Limited	1.49 98.40 8.65 6.42 6.19 5.53 4.99
TREP - 02 Mar 2020 Cash & Cash Equivalent Capped Nifty Index Fund Equity Reliance Industries Limited HDFC Bank Limited Infosys Limited ITC Limited Hindustan Unilever Limited Housing Development Finance Corporation	1.49 98.40 8.65 6.42 6.19 5.53 4.99 4.82
TREP - 02 Mar 2020 Cash & Cash Equivalent Capped Nifty Index Fund Equity Reliance Industries Limited HDFC Bank Limited Infosys Limited ITC Limited Hindustan Unilever Limited Housing Development Finance Corporation Tata Consultancy Services Limited	1.49 98.40 8.65 6.42 6.19 5.53 4.99 4.82 4.82
TREP - 02 Mar 2020 Cash & Cash Equivalent Capped Nifty Index Fund Equity Reliance Industries Limited HDFC Bank Limited Infosys Limited ITC Limited Hindustan Unilever Limited Housing Development Finance Corporation	1.49 98.40 8.65 6.42 6.19 5.53 4.99 4.82 4.82 4.71
TREP - 02 Mar 2020 Cash & Cash Equivalent Capped Nifty Index Fund Equity Reliance Industries Limited HDFC Bank Limited Infosys Limited Infosys Limited Hindustan Unilever Limited Housing Development Finance Corporation Tata Consultancy Services Limited Larsen & Toubro Limited ICICI Bank Limited	1.49 98.40 8.65 6.42 6.19 5.53 4.99 4.82 4.82 4.82 4.71 4.13
TREP - 02 Mar 2020 Cash & Cash Equivalent Capped Nifty Index Fund Equity Reliance Industries Limited HDFC Bank Limited Infosys Limited ITC Limited Hindustan Unilever Limited Housing Development Finance Corporation Tata Consultancy Services Limited Larsen & Toubro Limited	1.49 98.40 8.65 6.42 6.19 5.53 4.99 4.82 4.82 4.71
TREP - 02 Mar 2020 Cash & Cash Equivalent Capped Nifty Index Fund Equity Reliance Industries Limited HDFC Bank Limited Infosys Limited Infosys Limited Hindustan Unilever Limited Housing Development Finance Corporation Tata Consultancy Services Limited Larsen & Toubro Limited ICICI Bank Limited Bharti Airtel Limited	1.49 98.40 8.65 6.42 6.19 5.53 4.99 4.82 4.82 4.82 4.71 4.13 3.76
TREP - 02 Mar 2020 Cash & Cash Equivalent Capped Nifty Index Fund Equity Reliance Industries Limited HDFC Bank Limited Infosys Limited Infosys Limited ITC Limited Hindustan Unilever Limited Housing Development Finance Corporation Tata Consultancy Services Limited Larsen & Toubro Limited Larsen & Toubro Limited Bharti Airtel Limited Kotak Mahindra Bank Limited	1.49 98.40 8.65 6.42 6.19 5.53 4.99 4.82 4.82 4.82 4.71 4.13 3.76 2.78
TREP - 02 Mar 2020 Cash & Cash Equivalent Capped Nifty Index Fund Equity Reliance Industries Limited HDFC Bank Limited Infosys Limited ITC Limited Hindustan Unilever Limited Housing Development Finance Corporation Tata Consultancy Services Limited Larsen & Toubro Limited Larsen & Toubro Limited ICICI Bank Limited Bharti Airtel Limited Kotak Mahindra Bank Limited	1.49 98.40 8.65 6.42 6.19 5.53 4.99 4.82 4.82 4.82 4.82 4.71 4.13 3.76 2.78 2.64
TREP - 02 Mar 2020 Cash & Cash Equivalent Capped Nifty Index Fund Equity Reliance Industries Limited HDFC Bank Limited ITC Limited Hindustan Unilever Limited Housing Development Finance Corporation Tata Consultancy Services Limited Larsen & Toubro Limited ICICI Bank Limited Bharti Airtel Limited Maruti Suzuki India Limited Asian Paints Limited	1.49 98.40 8.65 6.42 6.19 5.53 4.99 4.82 4.82 4.82 4.71 4.13 3.76 2.78 2.64 2.56 1.88 1.78
TREP - 02 Mar 2020 Cash & Cash Equivalent Capped Nifty Index Fund Equity Reliance Industries Limited HDFC Bank Limited Infosys Limited Infosys Limited ITC Limited Housing Development Finance Corporation Tata Consultancy Services Limited Larsen & Toubro Limited Larsen & Toubro Limited ICICI Bank Limited Bharti Airtel Limited Kotak Mahindra Bank Limited Asian Paints Limited Asian Paints Limited Nestle India Limited Nestle India Limited	1.49 98.40 8.65 6.42 6.19 5.53 4.99 4.82 4.82 4.71 4.13 3.76 2.78 2.64 2.56 1.88 1.78 1.66
TREP - 02 Mar 2020 Cash & Cash Equivalent Equity Reliance Industries Limited HDFC Bank Limited Infosys Limited ITC Limited Hindustan Unilever Limited Housing Development Finance Corporation Tata Consultancy Services Limited Larsen & Toubro Limited Larsen & Toubro Limited ElCIG Bank Limited Bharti Airtel Limited Kotak Mahindra Bank Limited Maruti Suzuki India Limited Asian Paints Limited Axis Bank Limited Nestle India Limited Titan Company Limited Ultratech Cement Limited	1.49 98.40 8.65 6.42 6.19 5.53 4.99 4.82 4.82 4.71 4.13 3.76 2.78 2.64 2.56 1.88 1.78 1.66 1.55
TREP - 02 Mar 2020 Cash & Cash Equivalent Capped Nifty Index Fund Equity Reliance Industries Limited HDFC Bank Limited Infosys Limited ITC Limited Hindustan Unilever Limited Housing Development Finance Corporation Tata Consultancy Services Limited Housing Development Finance Corporation Tata Consultancy Services Limited Larsen & Toubro Limited Larsen & Toubro Limited Larsen & Toubro Limited Bharti Airtel Limited Bharti Airtel Limited Maruti Suzuki India Limited Asian Paints Limited Asia Paints Limited Nestle India Limited Titan Company Limited Ultratech Cement Limited NTPC Limited	1.49 98.40 8.65 6.42 6.19 5.53 4.99 4.82 4.82 4.82 4.71 3.76 2.78 2.64 2.56 1.88 1.78 1.66 1.55 1.50
TREP - 02 Mar 2020 Cash & Cash Equivalent Capped Nifty Index Fund Equity Reliance Industries Limited HDFC Bank Limited Infosys Limited ITC Limited Hindustan Unilever Limited Housing Development Finance Corporation Tata Consultancy Services Limited Larsen & Toubro Limited Larsen & Toubro Limited ICICI Bank Limited Bharti Airtel Limited Kotak Mahindra Bank Limited Maruti Suzuki India Limited Asian Paints Limited Asis Bank Limited Nestle India Limited Nestle India Limited Ultratech Cement Limited NTPC Limited Bajaj Finance Limited	1.49 98.40 8.65 6.42 6.19 5.53 4.99 4.82 4.82 4.82 4.71 4.13 3.76 2.78 2.64 2.56 1.88 1.66 1.55 1.50 1.47
TREP - 02 Mar 2020 Cash & Cash Equivalent Capped Nifty Index Fund Equity Reliance Industries Limited HDFC Bank Limited Infosys Limited ITC Limited Hindustan Unilever Limited Housing Development Finance Corporation Tata Consultancy Services Limited Larsen & Toubro Limited ICICI Bank Limited Bharti Airtel Limited Kotak Mahindra Bank Limited Maruti Suzuki India Limited Asian Paints Limited Nestle India Limited Nestle India Limited Nitan Company Limited Ultratech Cement Limited NIPC Limited Bajaj Finance Limited State Bank of India	1.49 98.40 8.65 6.42 6.19 5.53 4.99 4.82 4.82 4.82 4.71 4.13 3.76 2.78 2.64 2.56 1.88 1.78 1.66 1.55 1.50 1.47
TREP - 02 Mar 2020 Cash & Cash Equivalent Capped Nifty Index Fund Equity Reliance Industries Limited HDFC Bank Limited Infosys Limited ITC Limited Hindustan Unilever Limited Housing Development Finance Corporation Tata Consultancy Services Limited Larsen & Toubro Limited ICICI Bank Limited Bharti Airtel Limited Maruti Suzuki India Limited Asian Paints Limited Asian Paints Limited Nestle India Limited Nestle India Limited Ntra Company Limited Ultratech Cement Limited NTPC Limited Bajaj Finance Limited State Bank of India Power Grid Corporation of India Limited	1.49 98.40 8.65 6.42 6.19 5.53 4.99 4.82 4.82 4.82 4.71 4.13 3.76 2.78 2.64 2.56 1.88 1.78 1.66 1.55 1.50 1.47 1.45
TREP - 02 Mar 2020 Cash & Cash Equivalent Capped Nifty Index Fund Equity Reliance Industries Limited HDFC Bank Limited Infosys Limited Infosys Limited ITC Limited Hindustan Unilever Limited Housing Development Finance Corporation Tata Consultancy Services Limited Larsen & Toubro Limited Consultancy Services Limited Larsen & Toubro Limited ICIC Bank Limited Bharti Airtel Limited Kotak Mahindra Bank Limited Maruti Suzuki India Limited Asian Paints Limited Axis Bank Limited Nestle India Limited Nestle India Limited NTPC Limited Bajaj Finance Limited State Bank of India Power Grid Corporation of India Limited Mahindra And Mahindra Limited	1.49 98.40 8.65 6.42 6.19 5.53 4.99 4.82 4.82 4.71 4.13 3.76 2.78 2.78 2.56 1.88 1.78 1.66 1.55 1.50 1.47 1.45 1.39 1.38
TREP - 02 Mar 2020 Cash & Cash Equivalent Equity Reliance Industries Limited HDFC Bank Limited Infosys Limited Infosys Limited ITC Limited Hindustan Unilever Limited Housing Development Finance Corporation Tata Consultancy Services Limited Larsen & Toubro Limited CICI Bank Limited Bharti Airtel Limited Kotak Mahindra Bank Limited Maruti Suzuki India Limited Asian Paints Limited Asian Paints Limited Nastle India Limited Nastle India Limited Titan Company Limited Ultratech Cement Limited NTPC Limited Bajaj Finance Limited State Bank of India Power Grid Corporation of India Limited Mahindra And Mahindra Limited HCL Technologies Limited	1.49 98.40 8.65 6.42 6.19 5.53 4.99 4.82 4.82 4.71 4.13 3.76 2.78 2.64 2.56 1.88 1.78 1.66 1.55 1.50 1.47 1.45 1.39 1.38 1.32
TREP - 02 Mar 2020 Cash & Cash Equivalent Capped Nifty Index Fund Equity Reliance Industries Limited HDFC Bank Limited Infosys Limited ITC Limited Hindustan Unilever Limited Housing Development Finance Corporation Tata Consultancy Services Limited Larsen & Toubro Limited CICI Bank Limited Bharti Airtel Limited Kotak Mahindra Bank Limited Maruti Suzuki India Limited Axis Bank Limited Axis Bank Limited Nestle India Limited Nestle India Limited Nitan Company Limited Ultratech Cement Limited NTPC Limited State Bank of India Power Grid Corporation of India Limited Mahindra And Mahindra Limited HCL Technologies Limited	1.49 98.40 8.65 6.42 6.19 5.53 4.99 4.82 4.82 4.71 3.76 2.78 2.64 2.56 1.88 1.78 1.66 1.55 1.50 1.47 1.45 1.39 1.32 1.27
TREP - 02 Mar 2020 Cash & Cash Equivalent Equity Reliance Industries Limited HDFC Bank Limited Infosys Limited ITC Limited Hindustan Unilever Limited Housing Development Finance Corporation Tata Consultancy Services Limited Larsen & Toubro Limited UICI Bank Limited Bahari Airtel Limited Kotak Mahindra Bank Limited Maruti Suzuki India Limited Asian Paints Limited Nestle India Limited Nestle India Limited Ultratech Cement Limited Ultratech Cement Limited NTPC Limited Bajaj Finance Limited State Bank of India Power Grid Corporation of India Limited Mahindra And Mahindra Limited Mahindra And Mahindra Limited Sun Pharmaceuticals Industries Limited Bajaj Auto Limited	1.49 98.40 8.65 6.42 6.19 5.53 4.99 4.82 4.82 4.71 4.13 3.76 2.64 2.56 1.88 1.78 1.66 1.55 1.50 1.47 1.45 1.39 1.32 1.27 1.13
TREP - 02 Mar 2020 Cash & Cash Equivalent Capped Nifty Index Fund Equity Reliance Industries Limited HDFC Bank Limited Infosys Limited ITC Limited Hindustan Unilever Limited Housing Development Finance Corporation Tata Consultancy Services Limited Larsen & Toubro Limited CICI Bank Limited Bharti Airtel Limited Maruti Suzuki India Limited Asian Paints Limited Maruti Suzuki India Limited Asis Bank Limited Nestle India Limited Nestle India Limited Ultratech Cement Limited NTPC Limited Bajaj Finance Limited State Bank of India Power Grid Corporation of India Limited Mahindra And Mahindra Limited Mahindra And Mahindra Limited Sun Pharmaceuticals Industries Limited Bajaj Auto Limited	1.49 98.40 8.65 6.42 6.19 5.53 4.99 4.82 4.82 4.71 4.13 3.76 2.64 2.56 1.88 1.66 1.55 1.50 1.47 1.45 1.39 1.38 1.32 1.27
TREP - 02 Mar 2020 Cash & Cash Equivalent Capped Nifty Index Fund Equity Reliance Industries Limited HDFC Bank Limited Infosys Limited ITC Limited Hindustan Unilever Limited Housing Development Finance Corporation Tata Consultancy Services Limited Larsen & Toubro Limited ICICI Bank Limited Bharti Airtel Limited Kotak Mahindra Bank Limited Maruti Suzuki India Limited Asian Paints Limited Nastle India Limited Xits Bank Limited Nestle India Limited Nitan Company Limited Ultratech Cement Limited State Bank of India Power Grid Corporation of India Limited Mahindra And Mahindra Limited HCL Technologies Limited Sun Pharmaceuticals Industries Limited Dr Reddy Laboratories Britannia Industries Limited	1.49 98.40 8.65 6.42 6.19 5.53 4.99 4.82 4.82 4.71 4.13 3.76 2.78 2.64 2.56 1.88 1.78 1.55 1.50 1.47 1.45 1.39 1.38 1.32 1.22 1.13 1.12 1.05
TREP - 02 Mar 2020 Cash & Cash Equivalent Capped Nifty Index Fund Equity Reliance Industries Limited HDFC Bank Limited ITC Limited Hindustan Unilever Limited Housing Development Finance Corporation Tata Consultancy Services Limited Larsen & Toubro Limited ICICI Bank Limited Bharti Airtel Limited Maruti Suzuki India Limited Asian Paints Limited Asian Paints Limited Nestle India Limited Nestle India Limited Nitra Company Limited Ultratech Cement Limited State Bank of India Power Grid Corporation of India Limited Mahindra And Mahindra Limited HCL Technologies Limited Sun Pharmaceuticals Industries Limited Bajaj Auto Limited Baja Jato Limited State Bank of India Power Grid Corporation of India Limited Mahindra And Mahindra Limited HCL Technologies Limited Baja Juto Limited Dr Reddy Laboratories Britannia Industries Limited	1.49 98.40 8.65 6.42 6.19 5.53 4.99 4.82 4.82 4.71 4.13 3.76 2.78 2.64 2.56 1.88 1.78 1.66 1.55 1.50 1.47 1.45 1.39 1.38 1.32 1.27 1.12 1.05 1.03
TREP - 02 Mar 2020 Cash & Cash Equivalent Equity Reliance Industries Limited Infosys Limited Infosys Limited Infosys Limited ITC Limited Hindustan Unilever Limited Housing Development Finance Corporation Tata Consultancy Services Limited Larsen & Toubro Limited Larsen & Toubro Limited UICI Bank Limited Bharti Airtel Limited Kotak Mahindra Bank Limited Maruti Suzuki India Limited Asian Paints Limited Asian Paints Limited Nestle India Limited Nestle India Limited Ultratech Cement Limited NTPC Limited Bajaj Finance Limited State Bank of India Power Grid Corporation of India Limited Mahindra And Mahindra Limited Mahindra And Mahindra Limited Mahindra Industries Limited Baja Juto Limited Dr Reddy Laboratories Britannia Industries Limited Tech Mahindra Limited Bharat Petroleum Corporation Limited	1.49 98.40 8.65 6.42 6.19 5.53 4.99 4.82 4.82 4.71 4.13 3.76 2.78 1.88 1.78 1.66 1.55 1.50 1.45 1.39 1.38 1.32 1.27 1.13 1.12 1.05 1.03 1.03
TREP - 02 Mar 2020 Cash & Cash Equivalent Equity Reliance Industries Limited Infosys Limited Infosys Limited Infosys Limited ITC Limited Hindustan Unilever Limited Housing Development Finance Corporation Tata Consultancy Services Limited Larsen & Toubro Limited UlCIC Bank Limited Bharti Airtel Limited Kotak Mahindra Bank Limited Maruti Suzuki India Limited Asian Paints Limited Axis Bank Limited Nestle India Limited Nestle India Limited Nited Company Limited Ultratech Cement Limited State Bank of India Power Grid Corporation of India Limited Mahindra And Mahindra Limited Bajaj Auto Limited Dr Reddy Laboratories Britannia Industries Limited Bharat Petroleum Corporation Limited Bharat Petroleum Corporation Limited Coal India Limited	1.49 98.40 8.65 6.42 6.19 5.53 4.99 4.82 4.82 4.71 4.13 3.76 2.78 2.64 2.56 1.88 1.78 1.66 1.55 1.50 1.47 1.45 1.39 1.39 1.32 1.27 1.13 1.12 1.05 1.03 1.02
TREP - 02 Mar 2020 Cash & Cash Equivalent Equity Reliance Industries Limited HDFC Bank Limited Infosys Limited ITC Limited Hindustan Unilever Limited Housing Development Finance Corporation Tata Consultancy Services Limited Larsen & Toubro Limited ClCI Bank Limited Bharti Airtel Limited Kotak Mahindra Bank Limited Maruti Suzuki India Limited Asian Paints Limited Asian Paints Limited Nestle India Limited Nestle India Limited Nitan Company Limited Ultratech Cement Limited State Bank of India Power Grid Corporation of India Limited Mahindra And Mahindra Limited Mahindra Limited Sun Pharmaceuticals Industries Limited Bajaj Auto Limited Dr Reddy Laboratories Britannia Industries Limited Bahart Petroleum Corporation Limited Oil And Natural Gas Corporation Limited	1.49 98.40 8.65 6.42 6.19 5.53 4.99 4.82 4.82 4.82 4.71 4.13 3.76 2.64 2.56 1.88 1.78 1.66 1.55 1.50 1.47 1.45 1.39 1.32 1.27 1.13 1.12 1.05 1.03 1.02 0.99
TREP - 02 Mar 2020 Cash & Cash Equivalent Equity Reliance Industries Limited HDFC Bank Limited Infosys Limited ITC Limited Hindustan Unilever Limited Housing Development Finance Corporation Tata Consultancy Services Limited Larsen & Toubro Limited ICICI Bank Limited Bharti Airtel Limited Kotak Mahindra Bank Limited Maruti Suzuki India Limited Axis Bank Limited Nestle India Limited Nestle India Limited Vitratech Cement Limited Bajaj Finance Limited State Bank of India Power Grid Corporation of India Limited Mahindra And Mahindra Limited Mahindra And Mahindra Limited Cur Ednologies Limited Sun Pharmaceuticals Industries Limited Bajaj Auto Limited Sun Pharmaceuticals Industries Limited Bajaj Auto Limited Dr Reddy Laboratories Britannia Industries Limited Bharat Petroleum Corporation Limited Oil And Natural Gas Corporation Limited Hero Motocorp Limited	1.49 98.40 8.65 6.42 6.19 5.53 4.99 4.82 4.82 4.71 4.13 3.76 2.64 2.56 1.88 1.78 1.66 1.55 1.50 1.47 1.45 1.39 1.38 1.32 1.27 1.13 1.12 1.05 1.03 1.02 0.99 0.87
TREP - 02 Mar 2020 Cash & Cash Equivalent Equity Reliance Industries Limited HDFC Bank Limited Infosys Limited ITC Limited Hindustan Unilever Limited Housing Development Finance Corporation Tata Consultancy Services Limited Larsen & Toubro Limited CICI Bank Limited Bharti Airtel Limited Maruti Suzuki India Limited Asian Paints Limited Maruti Suzuki India Limited Asis Bank Limited Nestle India Limited Nestle India Limited Ultratech Cement Limited State Bank of India Power Grid Corporation of India Limited Mahindra And Mahindra Limited Mahindra And Mahindra Limited Mated State Bank of India Power Grid Corporation of India Limited Mahindra And Mahindra Limited Mated State Bank of India Power Grid Loporation of India Limited Mahindra Limited State Bank of India Power Grid Corporation India Limited Mahindra Limited State Bank of India Power Grid Corporation India Limited Mahindra Limited Site Bank Of India Power Grid Corporation India Limited Mahindra Limited Dr Reddy Laboratories Britannia Industries Limited Bajaj Auto Limited Dr Reddy Laboratories Britannia Industries Limited Tech Mahindra Limited Bharat Petroleum Corporation Limited Oil And Natural Gas Corporation Limited Hero Motocorp Limited	1.49 98.40 8.65 6.42 6.19 5.53 4.99 4.82 4.82 4.82 4.71 4.13 3.76 2.64 2.56 1.88 1.78 1.66 1.55 1.50 1.47 1.45 1.39 1.32 1.27 1.13 1.12 1.05 1.03 1.02 0.99
TREP - 02 Mar 2020 Cash & Cash Equivalent Equity Reliance Industries Limited HDFC Bank Limited Infosys Limited ITC Limited Hindustan Unilever Limited Housing Development Finance Corporation Tata Consultancy Services Limited Larsen & Toubro Limited CICI Bank Limited Bharti Airtel Limited Kotak Mahindra Bank Limited Maruti Suzuki India Limited Asia Paints Limited Nestle India Limited Nestle India Limited Nitan Company Limited Ultratech Cement Limited State Bank of India Power Grid Corporation of India Limited Mahindra And Mahindra Limited Mahindra And Mahindra Limited Mahindra And Mahindra Limited Corporation of India Limited Mahindra And Mahindra Limited State Bank of India Power Grid Corporation of India Limited Mahindra And Mahindra Limited Mahindra Hanted State Bank of India Power Grid Corporation of India Limited Mahindra And Mahindra Limited Mahindra Holdustries Limited Sun Pharmaceuticals Industries Limited Bajaj Auto Limited Dr Reddy Laboratories Britannia Industries Limited Bharat Petroleum Corporation Limited Coal India Limited Oil And Natural Gas Corporation Limited Hero Motocorp Limited	1.49 98.40 8.65 6.42 6.19 5.53 4.99 4.82 4.82 4.71 4.13 3.76 2.78 2.64 2.56 1.88 1.78 1.66 1.55 1.50 1.47 1.45 1.39 1.38 1.32 1.27 1.13 1.12 1.05 1.03
TREP - 02 Mar 2020 Cash & Cash Equivalent Equity Reliance Industries Limited HDFC Bank Limited Infosys Limited ITC Limited Hindustan Unilever Limited Housing Development Finance Corporation Tata Consultancy Services Limited Larsen & Toubro Limited ICIC Bank Limited Bharti Airtel Limited Kotak Mahindra Bank Limited Maruti Suzuki India Limited Axis Bank Limited Nestle India Limited Nestle India Limited Nitan Company Limited Ultratech Cement Limited State Bank of India Power Grid Corporation of India Limited Mahindra And Mahindra Limited Mahindra And Mahindra Limited Mator Limited Sun Pharmaceuticals Industries Limited Bajaj Ato Limited Dr Reddy Laboratories Britannia Industries Limited Bharta Petroleum Corporation Limited Maharda And Mahindra Limited Mator Limited Dr Reddy Laboratories Britannia Industries Limited Bharta Petroleum Corporation Limited Hero Motocorp Limited Tata Steel Limited	1.49 98.40 8.65 6.42 6.19 5.53 4.99 4.82 4.82 4.71 4.13 3.76 2.78 2.64 2.56 1.88 1.78 1.66 1.55 1.50 1.47 1.45 1.39 1.32 1.22 1.05 1.03 1.02 0.99 0.87 0.86
TREP - 02 Mar 2020 Cash & Cash Equivalent	1.49 98.40 8.65 6.42 6.19 5.53 4.99 4.82 4.82 4.71 4.13 3.76 2.78 2.64 2.56 1.88 1.78 1.66 1.55 1.50 1.47 1.45 1.39 1.38 1.32 1.27 1.03 1.02 0.87 0.87 0.86 0.85

JSW Steels Limited	0.76
Tata Motors Limited	0.73
Eicher Motors Limited	0.69
Bajaj Finserv Limited	0.69
Hindalco Industries Limited	0.68
Cipla Limited FV 2	0.65
Vedanta Limited	0.62
GAIL (India) Limited	0.58
Zee Entertainment Enterprises Limited	0.57
Bharti Infratel Limited	0.50
Yes Bank Limited	0.08
MMI, Deposits, CBLO & Others	1.60
TREP - 02 Mar 2020	1.58
Cash & Cash Equivalent	0.02

Asset Allocation Fund

Government Securities	48.28
364 Days TBill (MD 04/06/2020)	14.80
7.50% GOI 2034 (10.08.2034)	6.38
6.68% GOI 2031 (MD 17/09/2031)	6.00
7.95% GOI 2032 (28.08.2032)	4.67
8.17% GOI 2044 (MD 01/12/2044)	3.47
9.16% State Developement -Rajasthan 2028 Spl SDL (MD	
18/10/2	3.39
7.59% GOI 2026 (MD 11/01/2026)	3.18
8.24% GOI 2033 (MD 10/11/2033)	1.62
0% STRIPS GOI 2033(MD 10/11/2028)	1.39
0% STRIPS GOI 2033(MD 10/05/2029)	1.35
0% STRIPS GOI 2033(MD 10/11/2029)	1.33
8.28% GOI (MD 15/02/2032)	0.56
7.88% GOI 2030 (MD 19/03/2030)	0.13
Corporate Debt	23.64
8.51% NABARD NCD (MD 19/12/2033) Series LTIF 3C	6.62
8.70% Power Grid Corporation NCD (MD 15/07/2028) [C]	3.27
7.89% Can Fin Homes Ltd. NCD MD (18/05/2022) Series 6	3.07
7.69% BPCL Ltd NCD (MD 16/01/2023)-2018–Series I 9.475% Aditya Birla Finance Ltd NCD G-8 (MD	2.48
18/03/2022)	1.91
8.55% HDFC Ltd NCD (MD 27/03/2029)	1.83
8.05% Repco Home Finance Ltd NCD Series 4 (MD	
03/08/2020)	1.21
8.40% Power Grid Corporation NCD (MD 27/05/2030) [L]	0.78
LIC Housing Finance Ltd. ZCB Opt-1 (MD 25/03/2021)	0.72
8.45% HDFC Ltd. NCD MD (18/05/2026) (Series P - 012)	0.65
8.40% Nuclear Power Corp of India Ltd (B) (MD	0.64
28/11/2026) SE	0.01
8.32% Power Grid Corporation of India Ltd NCD (MD	0.32
23/12/2030	
23/12/2030 9.15% Export Import Bank of India NCD (MD 05/09/2022)	0.13
23/12/2030 9.15% Export Import Bank of India NCD (MD 05/09/2022) Equity	0.13
23/12/2030 9.15% Export Import Bank of India NCD (MD 05/09/2022) Equity HDFC Bank Limited	0.13 15.57 1.41
23/12/2030 9.15% Export Import Bank of India NCD (MD 05/09/2022) Equity HDFC Bank Limited Reliance Industries Limited	0.13 15.57 1.41 1.36
23/12/2030 9.15% Export Import Bank of India NCD (MD 05/09/2022) Equity HDFC Bank Limited Reliance Industries Limited ICICI Bank Limited	0.13 15.57 1.41 1.36 1.15
23/12/2030 9.15% Export Import Bank of India NCD (MD 05/09/2022) Equity HDFC Bank Limited Reliance Industries Limited ICICI Bank Limited Housing Development Finance Corporation	0.13 15.57 1.41 1.36 1.15 1.13
23/12/2030 9.15% Export Import Bank of India NCD (MD 05/09/2022) Equity HDFC Bank Limited Reliance Industries Limited ICICI Bank Limited Housing Development Finance Corporation Infosys Limited	0.13 15.57 1.41 1.36 1.15 1.13 0.93
23/12/2030 9.15% Export Import Bank of India NCD (MD 05/09/2022) Equity HDFC Bank Limited Reliance Industries Limited ICICI Bank Limited Housing Development Finance Corporation Infosys Limited Tata Consultancy Services Limited	0.13 15.57 1.41 1.36 1.15 1.13 0.93 0.62
23/12/2030 9.15% Export Import Bank of India NCD (MD 05/09/2022) Equity HDFC Bank Limited Reliance Industries Limited ICICI Bank Limited Housing Development Finance Corporation Infosys Limited Tata Consultancy Services Limited Hindustan Unilever Limited	0.13 15.57 1.41 1.36 1.15 1.13 0.93 0.62 0.55
23/12/2030 9.15% Export Import Bank of India NCD (MD 05/09/2022) Equity HDFC Bank Limited Reliance Industries Limited IICICI Bank Limited Housing Development Finance Corporation Infosys Limited Tata Consultancy Services Limited Hindustan Unilever Limited Axis Bank Limited	0.13 15.57 1.41 1.36 1.15 1.13 0.93 0.62 0.55 0.55
23/12/2030 9.15% Export Import Bank of India NCD (MD 05/09/2022) Equity HDFC Bank Limited Reliance Industries Limited ICICI Bank Limited Housing Development Finance Corporation Infosys Limited Tata Consultancy Services Limited Hindustan Unilever Limited Axis Bank Limited Larsen & Toubro Limited	0.13 15.57 1.41 1.36 1.15 1.13 0.93 0.62 0.55 0.55 0.54
23/12/2030 9.15% Export Import Bank of India NCD (MD 05/09/2022) Equity HDFC Bank Limited Reliance Industries Limited ICICI Bank Limited Housing Development Finance Corporation Infosys Limited Tata Consultancy Services Limited Hindustan Unilever Limited Axis Bank Limited Larsen & Toubro Limited Kotak Mahindra Bank Limited	0.13 15.57 1.41 1.36 1.15 1.13 0.93 0.62 0.55 0.55 0.55 0.54 0.54
23/12/2030 9.15% Export Import Bank of India NCD (MD 05/09/2022) Equity HDFC Bank Limited Reliance Industries Limited ICICI Bank Limited Housing Development Finance Corporation Infosys Limited Tata Consultancy Services Limited Hindustan Unilever Limited Axis Bank Limited Larsen & Toubro Limited Kotak Mahindra Bank Limited ITC Limited	0.13 15.57 1.41 1.36 1.15 1.13 0.93 0.62 0.55 0.55 0.54 0.54 0.51
23/12/2030 9.15% Export Import Bank of India NCD (MD 05/09/2022) Equity HDFC Bank Limited Reliance Industries Limited ICICI Bank Limited Housing Development Finance Corporation Infosys Limited Tata Consultancy Services Limited Hindustan Unilever Limited Axis Bank Limited Larsen & Toubro Limited Kotak Mahindra Bank Limited ITC Limited Bharti Airtel Limited	0.13 15.57 1.41 1.36 1.15 1.13 0.93 0.62 0.55 0.55 0.54 0.54 0.54 0.51 0.50
23/12/2030 9.15% Export Import Bank of India NCD (MD 05/09/2022) Equity HDFC Bank Limited Reliance Industries Limited ICICI Bank Limited Housing Development Finance Corporation Infosys Limited Tata Consultancy Services Limited Hindustan Unilever Limited Axis Bank Limited Larsen & Toubro Limited Kotak Mahindra Bank Limited ITC Limited Bharti Airtel Limited Bajaj Finance Limited	0.13 15.57 1.41 1.36 1.15 1.13 0.93 0.62 0.55 0.55 0.54 0.54 0.51
23/12/2030 9.15% Export Import Bank of India NCD (MD 05/09/2022) Equity HDFC Bank Limited Reliance Industries Limited IICLI Bank Limited Housing Development Finance Corporation Infosys Limited Tata Consultancy Services Limited Hindustan Unilever Limited Axis Bank Limited Larsen & Toubro Limited Kotak Mahindra Bank Limited ITC Limited Bharti Airtel Limited Bharti Airtel Limited Maruti Suzuki India Limited	0.13 1.5.7 1.41 1.36 1.15 1.13 0.93 0.62 0.55 0.55 0.55 0.54 0.54 0.54 0.54 0.54 0.51 0.50 0.39 0.37
23/12/2030 9.15% Export Import Bank of India NCD (MD 05/09/2022) Equity HDFC Bank Limited Reliance Industries Limited IICICI Bank Limited Housing Development Finance Corporation Infosys Limited Tata Consultancy Services Limited Hindustan Unilever Limited Axis Bank Limited Larsen & Toubro Limited Kotak Mahindra Bank Limited ITC Limited Bharti Airtel Limited Bharti Airtel Limited Bajaji Finance Limited Maruti Suzuki India Limited State Bank of India	0.13 1.5.7 1.41 1.36 1.15 1.13 0.93 0.62 0.55 0.55 0.54 0.54 0.54 0.51 0.50 0.39
23/12/2030 9.15% Export Import Bank of India NCD (MD 05/09/2022) Equity HDFC Bank Limited Reliance Industries Limited IICLI Bank Limited Housing Development Finance Corporation Infosys Limited Tata Consultancy Services Limited Hindustan Unilever Limited Axis Bank Limited Larsen & Toubro Limited Kotak Mahindra Bank Limited ITC Limited Bharti Airtel Limited Bharti Airtel Limited Maruti Suzuki India Limited	0.13 15.57 1.41 1.36 1.15 1.13 0.93 0.62 0.55 0.55 0.54 0.54 0.54 0.51 0.50 0.39 0.37 0.33
23/12/2030 9.15% Export Import Bank of India NCD (MD 05/09/2022) Equity HDFC Bank Limited Reliance Industries Limited ICICI Bank Limited Housing Development Finance Corporation Infosys Limited Tata Consultancy Services Limited Hindustan Unilever Limited Axis Bank Limited Larsen & Toubro Limited Kotak Mahindra Bank Limited ITC Limited Bharti Airtel Limited Bharti Airtel Limited Bajaj Finance Limited Maruti Suzuki India Limited State Bank of India Colgate Palmolive India Limited	0.13 15.57 1.41 1.36 1.13 0.93 0.62 0.55 0.55 0.54 0.54 0.51 0.50 0.39 0.37 0.33 0.29
23/12/2030 9.15% Export Import Bank of India NCD (MD 05/09/2022) Equity HDFC Bank Limited Reliance Industries Limited ICICI Bank Limited Housing Development Finance Corporation Infosys Limited Tata Consultancy Services Limited Hindustan Unilever Limited Axis Bank Limited Larsen & Toubro Limited Kotak Mahindra Bank Limited ITC Limited Bharti Airtel Limited Bajaj Finance Limited State Bank of India Colgate Palmolive India Limited	0.13 15.57 1.41 1.36 1.15 1.13 0.93 0.62 0.55 0.55 0.54 0.54 0.54 0.51 0.50 0.39 0.37 0.33 0.29 0.27
23/12/2030 9.15% Export Import Bank of India NCD (MD 05/09/2022) Equity HDFC Bank Limited Reliance Industries Limited ICICI Bank Limited Housing Development Finance Corporation Infosys Limited Tata Consultancy Services Limited Hindustan Unilever Limited Axis Bank Limited Larsen & Toubro Limited Kotak Mahindra Bank Limited ITC Limited Bharti Airtel Limited Bajaj Finance Limited State Bank of India Colgate Palmolive India Limited Divis Laboratories Limited Ambuja Cements Limited	0.13 1.41 1.36 1.13 0.93 0.62 0.55 0.55 0.54 0.54 0.51 0.50 0.39 0.37 0.33 0.29 0.27 0.27
23/12/2030 9.15% Export Import Bank of India NCD (MD 05/09/2022) Equity HDFC Bank Limited Reliance Industries Limited IICICI Bank Limited Housing Development Finance Corporation Infosys Limited Tata Consultancy Services Limited Hindustan Unilever Limited Axis Bank Limited Larsen & Toubro Limited Kotak Mahindra Bank Limited ITC Limited Bharti Airtel Limited Bajaj Finance Limited Maruti Suzuki India Limited State Bank of India Colgate Palmolive India Limited Divis Laboratories Limited Ambuja Cements Limited	0.13 1.41 1.36 1.13 0.93 0.62 0.55 0.54 0.54 0.51 0.50 0.39 0.37 0.33 0.27 0.27 0.24
23/12/2030 9.15% Export Import Bank of India NCD (MD 05/09/2022) Equity HDFC Bank Limited Reliance Industries Limited IICLI Bank Limited Housing Development Finance Corporation Infosys Limited Tata Consultancy Services Limited Hindustan Unilever Limited Axis Bank Limited Larsen & Toubro Limited Kotak Mahindra Bank Limited ITC Limited Bharti Airtel Limited Bharti Airtel Limited Bharti Airtel Limited State Bank of India Colgate Palmolive India Limited Divis Laboratories Limited Divis Caboratories Limited Ultratech Cement Limited RBL Bank Limited	0.13 1.5.57 1.41 1.36 1.15 1.13 0.93 0.62 0.55 0.54 0.54 0.54 0.54 0.54 0.54 0.54 0.54 0.54 0.54 0.54 0.54 0.54 0.54 0.54 0.53 0.39 0.37 0.33 0.29 0.27 0.24 0.24
23/12/2030 9.15% Export Import Bank of India NCD (MD 05/09/2022) Equity HDFC Bank Limited Reliance Industries Limited IICICI Bank Limited Housing Development Finance Corporation Infosys Limited Tata Consultancy Services Limited Hindustan Unilever Limited Axis Bank Limited Larsen & Toubro Limited Kotak Mahindra Bank Limited ITC Limited Bharti Airtel Limited Bharti Airtel Limited Bharti Airtel Limited Bharti Airtel Limited State Bank of India Colgate Palmolive India Limited Divis Laboratories Limited Ultratech Cement Limited RBL Bank Limited Asian Paints Limited	0.13 15.57 1.41 1.36 1.15 1.13 0.93 0.62 0.55 0.54 0.54 0.54 0.54 0.51 0.50 0.39 0.37 0.33 0.29 0.27 0.27 0.24 0.24 0.24 0.23
23/12/2030 9.15% Export Import Bank of India NCD (MD 05/09/2022) Equity HDFC Bank Limited Reliance Industries Limited ICICI Bank Limited Housing Development Finance Corporation Infosys Limited Tata Consultancy Services Limited Hindustan Unilever Limited Axis Bank Limited Larsen & Toubro Limited Kotak Mahindra Bank Limited ITC Limited Bharti Airtel Limited Bharti Airtel Limited Bharti Airtel Limited State Bank of India Colgate Palmolive India Limited Divis Laboratories Limited Ambuja Cements Limited Asian Paints Limited Tata Global Beverages Limited	0.13 15.57 1.41 1.36 1.15 1.13 0.93 0.62 0.55 0.55 0.55 0.54 0.54 0.54 0.54 0.51 0.50 0.39 0.37 0.33 0.29 0.27 0.27 0.24 0.23 0.22
23/12/2030 9.15% Export Import Bank of India NCD (MD 05/09/2022) Equity HDFC Bank Limited Reliance Industries Limited IICLI Bank Limited Housing Development Finance Corporation Infosys Limited Tata Consultancy Services Limited Hindustan Unilever Limited Axis Bank Limited Larsen & Toubro Limited Kotak Mahindra Bank Limited ITC Limited Bharti Airtel Limited Bajaj Finance Limited Maruti Suzuki India Limited State Bank of India Colgate Palmolive India Limited Divis Laboratories Limited Ambuja Cements Limited RBL Bank Limited Tata Global Beverages Limited Jubilant Foodworks Limited Dir Reddy Laboratories Dabur India Limited	0.13 1.5.57 1.41 1.36 1.15 1.13 0.93 0.62 0.55 0.54 0.54 0.54 0.54 0.54 0.54 0.54 0.54 0.54 0.54 0.54 0.54 0.54 0.54 0.54 0.54 0.54 0.54 0.54 0.52 0.33 0.29 0.27 0.27 0.24 0.24 0.22 0.21 0.20 0.19
23/12/2030 9.15% Export Import Bank of India NCD (MD 05/09/2022) Equity HDFC Bank Limited Reliance Industries Limited IICLI Bank Limited Housing Development Finance Corporation Infosys Limited Tata Consultancy Services Limited Hindustan Unilever Limited Larsen & Toubro Limited Kotak Mahindra Bank Limited ITC Limited Bharti Airtel Limited Bharti Airtel Limited Bharti Airtel Limited State Bank of India Colgate Palmolive India Limited Divis Laboratories Limited Ultratech Cement Limited RBL Bank Limited Tata Global Beverages Limited Dr Reddy Laboratories Dabur India Limited NTPC Limited	0.13 1.5.57 1.41 1.36 1.15 1.13 0.93 0.62 0.55 0.54 0.54 0.54 0.54 0.54 0.51 0.50 0.39 0.37 0.33 0.29 0.27 0.27 0.27 0.24 0.24 0.24 0.24 0.22 0.21 0.20 0.19 0.19
23/12/2030 9.15% Export Import Bank of India NCD (MD 05/09/2022) Equity HDFC Bank Limited Reliance Industries Limited IICLI Bank Limited Housing Development Finance Corporation Infosys Limited Tata Consultancy Services Limited Hindustan Unilever Limited Axis Bank Limited Larsen & Toubro Limited Kotak Mahindra Bank Limited ITC Limited Bharti Airtel Limited Bajaj Finance Limited Maruti Suzuki India Limited State Bank of India Colgate Palmolive India Limited Divis Laboratories Limited Ambuja Cements Limited RBL Bank Limited Tata Global Beverages Limited Jubilant Foodworks Limited Dir Reddy Laboratories Dabur India Limited	0.13 1.5.57 1.41 1.36 1.15 1.13 0.93 0.62 0.55 0.54 0.54 0.54 0.54 0.54 0.54 0.54 0.54 0.54 0.54 0.54 0.54 0.54 0.54 0.54 0.54 0.54 0.54 0.52 0.33 0.29 0.27 0.27 0.24 0.24 0.23 0.22 0.21 0.20 0.19

KEC International Limited	0.18
Container Corporation of India Limited	0.10
HG Infra Engineering Ltd	0.17
Mahindra And Mahindra Limited	0.15
Mphasis Limited	0.15
Bajaj Finserv Limited	0.15
Bajaj Auto Limited	0.14
ICICI Lombard General Insurance Company Limited	0.13
ACC Limited	0.12
GAIL (India) Limited	0.12
Majesco Limited	0.12
Hindustan Petroleum Corporation Limited FV10	0.12
United Breweries Limited	0.12
onited brewenes chritted	0.10
MMI, Deposits, CBLO & Others	12.52
TREP - 02 Mar 2020	11.15
Cash & Cash Equivalent	1.36
	1.30
MNC Fund	
Equity	82.02
Honeywell Automation India Ltd	5.33
Nippon Life India Assets Management Ltd	4.70
3M India Ltd	4.68
Hindustan Unilever Limited	4.06
Maruti Suzuki India Limited	3.39
Abb India Limited	2.98
Procter And Gamble Hygiene And Health Care Limited	2.82
Basf India Limited	2.65
United Breweries Limited	2.61
Nestle India Limited	
	2.56
Britannia Industries Limited	2.53
Mphasis Limited	2.48
Heidelbergcement India Limited	2.44
Johnson Controls-Hitachi Air Conditioning India Limited.	2.42
Gillette India Ltd	2.41
Whirlpool of India Limited	2.40
ACC Limited	2.31
Pfizer Limited	2.30
Cummins India Limited FV 2	2.28
GE Power India Limited	2.26
	2.26 2.22
GE Power India Limited	
GE Power India Limited Crisil Limited	2.22
GE Power India Limited Crisil Limited Bosch Limited Essel Propack Limited	2.22 2.18 2.17
GE Power India Limited Crisil Limited Bosch Limited Essel Propack Limited Colgate Palmolive India Limited	2.22 2.18 2.17 2.11
GE Power India Limited Crisil Limited Bosch Limited Essel Propack Limited Colgate Palmolive India Limited Goodyear India Limited	2.22 2.18 2.17 2.11 2.08
GE Power India Limited Crisil Limited Bosch Limited Essel Propack Limited Colgate Palmolive India Limited Goodyear India Limited Gujarat Pipavav Port Limited	2.22 2.18 2.17 2.11 2.08 2.00
GE Power India Limited Crisil Limited Bosch Limited Essel Propack Limited Colgate Palmolive India Limited Goodyear India Limited Gujarat Pipavav Port Limited Oracle Financial Services Software Limited	2.22 2.18 2.17 2.11 2.08 2.00 1.76
GE Power India Limited Crisil Limited Bosch Limited Essel Propack Limited Colgate Palmolive India Limited Goodyear India Limited Gujarat Pipavav Port Limited Oracle Financial Services Software Limited Sanofi India Limited	2.22 2.18 2.17 2.11 2.08 2.00 1.76 1.73
GE Power India Limited Crisil Limited Bosch Limited Essel Propack Limited Colgate Palmolive India Limited Goodyear India Limited Gujarat Pipavav Port Limited Oracle Financial Services Software Limited Sanofi India Limited	2.22 2.18 2.17 2.11 2.08 2.00 1.76 1.73 1.71
GE Power India Limited Crisil Limited Bosch Limited Essel Propack Limited Colgate Palmolive India Limited Goodyear India Limited Gujarat Pipavav Port Limited Oracle Financial Services Software Limited Sanofi India Limited	2.22 2.18 2.17 2.11 2.08 2.00 1.76 1.73
GE Power India Limited Crisil Limited Bosch Limited Essel Propack Limited Colgate Palmolive India Limited Goodyear India Limited Gujarat Pipavav Port Limited Oracle Financial Services Software Limited Sanofi India Limited	2.22 2.18 2.17 2.11 2.08 2.00 1.76 1.73 1.71
GE Power India Limited Crisil Limited Bosch Limited Essel Propack Limited Colgate Palmolive India Limited Goodyear India Limited Gujarat Pipavav Port Limited Oracle Financial Services Software Limited Sanofi India Limited Schaeffler India Limited Glaxosmithkline Consumer Healthcare Limited	2.22 2.18 2.17 2.11 2.08 2.00 1.76 1.73 1.71 1.65
GE Power India Limited Crisil Limited Bosch Limited Essel Propack Limited Colgate Palmolive India Limited Goodyear India Limited Gujarat Pipavav Port Limited Oracle Financial Services Software Limited Sanofi India Limited Schaeffler India Limited Glaxosmithkline Consumer Healthcare Limited Glaxosmithkline Pharmaceuticals Limited Grindwell Norton Limited	2.22 2.18 2.17 2.11 2.08 2.00 1.76 1.73 1.71 1.65 1.48
GE Power India Limited Crisil Limited Bosch Limited Essel Propack Limited Colgate Palmolive India Limited Goodyear India Limited Gujarat Pipavav Port Limited Oracle Financial Services Software Limited Schaeffler India Limited Glaxosmithkline Consumer Healthcare Limited Glaxosmithkline Pharmaceuticals Limited Grindwell Norton Limited ABB Power Products And Systems India Ltd	2.22 2.18 2.17 2.11 2.08 2.00 1.76 1.73 1.71 1.65 1.48 0.92 0.38
GE Power India Limited Crisil Limited Bosch Limited Essel Propack Limited Colgate Palmolive India Limited Goodyear India Limited Gujarat Pipavav Port Limited Oracle Financial Services Software Limited Sanofi India Limited Schaeffler India Limited Glaxosmithkline Consumer Healthcare Limited Glaxosmithkline Pharmaceuticals Limited Grindwell Norton Limited ABB Power Products And Systems India Ltd MMI, Deposits, CBL0 & Others	2.22 2.18 2.17 2.11 2.08 2.00 1.76 1.73 1.71 1.65 1.48 0.92 0.38 17.98
GE Power India Limited Crisil Limited Bosch Limited Essel Propack Limited Colgate Palmolive India Limited Goodyear India Limited Gujarat Pipavav Port Limited Oracle Financial Services Software Limited Sanofi India Limited Schaeffler India Limited Glaxosmithkline Consumer Healthcare Limited Glaxosmithkline Pharmaceuticals Limited Glaxosmithkline Marmaceuticals Limited MII, Deposits, CBLO & Others TREP - 02 Mar 2020	2.22 2.18 2.17 2.11 2.08 2.00 1.76 1.73 1.71 1.65 1.48 0.92 0.38 17.98 17.99
GE Power India Limited Crisil Limited Bosch Limited Essel Propack Limited Colgate Palmolive India Limited Goodyear India Limited Gujarat Pipavav Port Limited Oracle Financial Services Software Limited Sanofi India Limited Schaeffler India Limited Glaxosmithkline Consumer Healthcare Limited Glaxosmithkline Pharmaceuticals Limited Grindwell Norton Limited ABB Power Products And Systems India Ltd MMI, Deposits, CBL0 & Others	2.22 2.18 2.17 2.11 2.08 2.00 1.76 1.73 1.71 1.65 1.48 0.92 0.38 17.98
GE Power India Limited Crisil Limited Bosch Limited Essel Propack Limited Colgate Palmolive India Limited Goodyear India Limited Gujarat Pipavav Port Limited Oracle Financial Services Software Limited Sanofi India Limited Schaeffler India Limited Glaxosmithkline Consumer Healthcare Limited Glaxosmithkline Pharmaceuticals Limited Glaxosmithkline Marmaceuticals Limited MII, Deposits, CBLO & Others TREP - 02 Mar 2020	2.22 2.18 2.17 2.11 2.08 2.00 1.76 1.73 1.71 1.65 1.48 0.92 0.38 17.98 17.99
GE Power India Limited Crisil Limited Bosch Limited Essel Propack Limited Colgate Palmolive India Limited Goodyear India Limited Gujarat Pipavav Port Limited Oracle Financial Services Software Limited Sanofi India Limited Schaeffler India Limited Glaxosmithkline Consumer Healthcare Limited Glaxosmithkline Pharmaceuticals Limited Glaxosmithkline Marmaceuticals Limited MII, Deposits, CBLO & Others TREP - 02 Mar 2020	2.22 2.18 2.17 2.11 2.08 2.00 1.76 1.73 1.71 1.65 1.48 0.92 0.38 17.98 17.99
GE Power India Limited Crisil Limited Bosch Limited Essel Propack Limited Colgate Palmolive India Limited Godyear India Limited Gujarat Pipavav Port Limited Oracle Financial Services Software Limited Sanofi India Limited Glaxosmithkline Consumer Healthcare Limited Glaxosmithkline Pharmaceuticals Limited Grindwell Norton Limited MBI, Deposits, CBLO & Others TREP - 02 Mar 2020 Cash & Cash Equivalent Platinum Premier Fund	2.22 2.18 2.17 2.11 2.00 1.76 1.73 1.71 1.65 1.48 0.92 0.38 17.98 17.99 -0.01
GE Power India Limited Crisil Limited Bosch Limited Essel Propack Limited Colgate Palmolive India Limited Goodyear India Limited Goadyear Pipavav Port Limited Oracle Financial Services Software Limited Sanofi India Limited Schaeffler India Limited Glaxosmithkline Consumer Healthcare Limited Glaxosmithkline Pharmaceuticals Limited ABB Power Products And Systems India Ltd MMI, Deposits, CBLO & Others TREP - 02 Mar 2020 Cash & Cash Equivalent	2.22 2.18 2.17 2.11 2.08 2.00 1.76 1.73 1.71 1.65 1.48 0.92 0.38 17.98 17.99
GE Power India Limited Crisil Limited Bosch Limited Essel Propack Limited Colgate Palmolive India Limited Godyear India Limited Gujarat Pipavav Port Limited Oracle Financial Services Software Limited Sanofi India Limited Glaxosmithkline Consumer Healthcare Limited Glaxosmithkline Pharmaceuticals Limited Grindwell Norton Limited MBI, Deposits, CBLO & Others TREP - 02 Mar 2020 Cash & Cash Equivalent Platinum Premier Fund Government Securities	2.22 2.18 2.17 2.11 2.08 2.00 1.76 1.73 1.71 1.65 1.48 0.92 0.38 17.98 17.99 -0.01 9.70
GE Power India Limited Crisil Limited Bosch Limited Essel Propack Limited Colgate Palmolive India Limited Godyaer India Limited Godyaer Pipavav Port Limited Oracle Financial Services Software Limited Sanofi India Limited Glaxosmithkline Consumer Healthcare Limited Glaxosmithkline Consumer Healthcare Limited Glaxosmithkline Pharmaceuticals Limited ABB Power Products And Systems India Ltd MMI, Deposits, CBLO & Others TREP - 02 Mar 2020 Cash & Cash Equivalent Platinum Premier Fund Government Securities 6.65% Gol 2020 (MD 09/04/2020)	2.22 2.18 2.17 2.11 2.00 1.76 1.73 1.71 1.65 1.48 0.92 0.38 17.98 17.99 -0.01 9.70 6.49
GE Power India Limited Crisil Limited Bosch Limited Essel Propack Limited Colgate Palmolive India Limited Goodyear India Limited Gujarat Pipavav Port Limited Oracle Financial Services Software Limited Sanofi India Limited Schaeffler India Limited Glaxosmithkline Consumer Healthcare Limited Glaxosmithkline Consumer Healthcare Limited Glaxosmithkline Pharmaceuticals Limited Grindwell Norton Limited ABB Power Products And Systems India Ltd MII, Deposits, CBLO & Others TREP - 02 Mar 2020 Cash & Cash Equivalent Platinum Premier Fund Government Securities 6.65% Gol 2020 (MD 09/04/2020) 7.80% Gol (MD 03/05/2020)	2.22 2.18 2.17 2.11 2.00 1.76 1.73 1.71 1.65 1.48 0.92 0.38 17.99 -0.01 9.70 6.49 2.64
GE Power India Limited Crisil Limited Bosch Limited Essel Propack Limited Colgate Palmolive India Limited Godyaer India Limited Godyaer Pipavav Port Limited Oracle Financial Services Software Limited Sanofi India Limited Glaxosmithkline Consumer Healthcare Limited Glaxosmithkline Consumer Healthcare Limited Glaxosmithkline Pharmaceuticals Limited ABB Power Products And Systems India Ltd MMI, Deposits, CBLO & Others TREP - 02 Mar 2020 Cash & Cash Equivalent Platinum Premier Fund Government Securities 6.65% Gol 2020 (MD 09/04/2020)	2.22 2.18 2.17 2.11 2.00 1.76 1.73 1.71 1.65 1.48 0.92 0.38 17.98 17.99 -0.01 9.70 6.49
GE Power India Limited Crisil Limited Bosch Limited Essel Propack Limited Colgate Palmolive India Limited Goodyear India Limited Gujarat Pipavav Port Limited Oracle Financial Services Software Limited Sanofi India Limited Schaeffler India Limited Glaxosmithkline Consumer Healthcare Limited Glaxosmithkline Consumer Healthcare Limited Glaxosmithkline Pharmaceuticals Limited Grindwell Norton Limited ABB Power Products And Systems India Ltd MII, Deposits, CBLO & Others TREP - 02 Mar 2020 Cash & Cash Equivalent Platinum Premier Fund Government Securities 6.65% Gol 2020 (MD 09/04/2020) 7.80% Gol (MD 03/05/2020)	2.22 2.18 2.17 2.11 2.00 1.76 1.73 1.71 1.65 1.48 0.92 0.38 17.98 17.99 -0.01 9.70 6.49 2.64 0.56
GE Power India Limited Crisil Limited Bosch Limited Essel Propack Limited Colgate Palmolive India Limited Goodyear India Limited Gujarat Pipavav Port Limited Oracle Financial Services Software Limited Sanofi India Limited Schaeffler India Limited Glaxosmithkline Consumer Healthcare Limited Glaxosmithkline Consumer Healthcare Limited Glaxosmithkline Pharmaceuticals Limited Glaxosmithkline Pharmaceuticals Limited ABB Power Products And Systems India Ltd MII, Deposits, CBLO & Others TREP - 02 Mar 2020 Cash & Cash Equivalent Platinum Premier Fund Government Securities 6.65% GOI 2020 (MD 09/04/2020) 7.80% GOI (MD 03/05/2020) 8.15% GOI 2022 (MD 11/06/2022)	2.22 2.18 2.17 2.11 2.08 2.00 1.76 1.73 1.71 1.65 1.48 0.92 0.38 17.99 -0.01 9.70 6.49 2.64 0.56 21.63
GE Power India Limited Crisil Limited Bosch Limited Essel Propack Limited Colgate Palmolive India Limited Godyear India Limited Gujarat Pipavav Port Limited Oracle Financial Services Software Limited Sanofi India Limited Glaxosmithkline Consumer Healthcare Limited Glaxosmithkline Consumer Healthcare Limited Glaxosmithkline Pharmaceuticals Limited Glaxosmithkline Pharmaceuticals Limited MII, Deposits, CBLO & Others TREP - 02 Mar 2020 Cash & Cash Equivalent Platinum Premier Fund Government Securities 6.65% G01 2020 (MD 09/04/2020) 7.80% G0I (MD 03/05/2020) 8.15% G01 2022 (MD 11/06/2022) Corporate Debt 8.65% Larsen And Tubro Ltd. Reset 8.95% (MD	2.22 2.18 2.17 2.11 2.00 1.76 1.73 1.71 1.65 1.48 0.92 0.38 17.98 17.99 -0.01 9.70 6.49 2.64 0.56
GE Power India Limited Crisil Limited Bosch Limited Bosch Limited Colgate Parpoack Limited Colgate Palmolive India Limited Goodyear India Limited Gujarat Pipavav Port Limited Oracle Financial Services Software Limited Gatosmithkline Consumer Healthcare Limited Glaxosmithkline Consumer Healthcare Limited Grindwell Norton Limited MII, Deposits, CBLO & Others TREP - 02 Mar 2020 Cash & Cash Equivalent Platinum Premier Fund Government Securities 6.65% GOI 2020 (MD 09/04/2020) 7.80% GOI (MD 03/05/2020) 8.15% GOI 2022 (MD 11/06/2022) Corporate Debt 8.65% Larsen And Tubro Ltd. Reset 8.95% (MD 26/05/2020)	2.22 2.18 2.17 2.11 2.08 2.00 1.76 1.73 1.71 1.65 1.48 0.92 0.38 17.99 -0.01 9.70 6.49 2.64 0.56 21.63 3.92
GE Power India Limited Crisil Limited Bosch Limited Essel Propack Limited Colgate Palmolive India Limited Goodyear India Limited Gujarat Pipavav Port Limited Oracle Financial Services Software Limited Sanofi India Limited Glaxosmithkline Consumer Healthcare Limited Glaxosmithkline Consumer Healthcare Limited Glaxosmithkline Consumer Healthcare Limited Glaxosmithkline Pharmaceuticals Limited Glaxosmithkline Pharmaceuticals Limited MII, Deposits, CBLO & Others TREP - 02 Mar 2020 Cash & Cash Equivalent Platinum Premier Fund Government Securities 6.65% G0I 2020 (MD 09/04/2020) 7.80% G0I (MD 03/05/2020) 8.15% G0I 2022 (MD 11/06/2022) Corporate Debt 8.65% Larsen And Tubro Ltd. Reset 8.95% (MD 26/05/2020) 7.33% Power Grid Corporation NCD (MD 20/05/2020) [D]	2.22 2.18 2.17 2.11 2.08 2.00 1.76 1.73 1.71 1.65 1.48 0.92 0.38 17.99 -0.01 9.70 6.49 2.64 0.56 21.63
GE Power India Limited Crisil Limited Bosch Limited Essel Propack Limited Colgate Palmolive India Limited Goodyear India Limited Guiyarat Pipavav Port Limited Oracle Financial Services Software Limited Sanofi India Limited Glaxosmithkline Consumer Healthcare Limited Glaxosmithkline Consumer Healthcare Limited Glaxosmithkline Consumer Healthcare Limited Glaxosmithkline Pharmaceuticals Limited Glaxosmithkline Pharmaceuticals Limited ABB Power Products And Systems India Ltd MII, Deposits, CBLO & Others TREP - 02 Mar 2020 Cash & Cash Equivalent Platinum Premier Fund Government Securities 6.65% 601 2020 (MD 09/04/2020) 7.80% 601 (MD 03/05/2020) 8.15% 601 2022 (MD 11/06/2022) Corporate Debt 8.65% Larsen And Tubro Ltd. Reset 8.95% (MD 26/05/2020) 7.33% Power Grid Corporation NCD (MD 20/05/2020) [D] 9.30% Power Grid Corporation NCD (MD 20/05/2020) [D]	2.22 2.18 2.17 2.11 2.08 2.00 1.76 1.73 1.71 1.65 1.48 0.92 0.38 17.99 -0.01 9.70 6.49 2.64 0.56 21.63 3.92
GE Power India Limited Crisil Limited Bosch Limited Essel Propack Limited Colgate Palmolive India Limited Godyear India Limited Gujarat Pipavav Port Limited Oracle Financial Services Software Limited Sanofi India Limited Schaeffler India Limited Glaxosmithkline Consumer Healthcare Limited Glaxosmithkline Consumer Healthcare Limited Glaxosmithkline Pharmaceuticals Limited ABB Power Products And Systems India Ltd MMI, Deposits, CBLO & Others TREP - 02 Mar 2020 Cash & Cash Equivalent Platinum Premier Fund Government Securities 6.655% G01 2020 (MD 09/04/2020) 7.80% G0I (MD 03/05/2020) 8.15% G01 2022 (MD 11/06/2022) Corporate Debt 8.65% Larsen And Tubro Ltd. Reset 8.95% (MD 26/05/2020) 7.93% Power Grid Corporation NCD (MD 20/05/2020) [D] 9.30% Power Grid Corporation NCD (MD 20/05/2020) [D] 9.30% Power Grid Corpor. of India Ltd. NCD (MD 28/06/2020)	2.22 2.18 2.17 2.11 2.00 1.76 1.73 1.71 1.65 1.48 0.92 0.38 17.98 17.99 -0.01 9.70 6.49 2.64 0.56 21.63 3.92 3.90 2.62
GE Power India Limited Crisil Limited Bosch Limited Essel Propack Limited Colgate Palmolive India Limited Goodyear India Limited Guarat Pipavav Port Limited Oracle Financial Services Software Limited Sanofi India Limited Glaxosmithkline Consumer Healthcare Limited Glaxosmithkline Consumer Healthcare Limited Glaxosmithkline Pharmaceuticals Limited Glaxosmithkline Pharmaceuticals Limited MII, Deposits, CBLO & Others TREP - 02 Mar 2020 Cash & Cash Equivalent Platinum Premier Fund Government Securities 6.65% GOI 2020 (MD 09/04/2020) 7.80% GOI 2022 (MD 11/06/2022) Corporate Debt 8.65% Larsen And Tubro Ltd. Reset 8.95% (MD 26/05/2020) 7.33% Power Grid Corporation NCD (MD 20/05/2020) [D] 9.30% Power Grid Corporation NCD (MD 20/05/2020) 8.68% LIC Housing Finance Ltd. NCD (MD 30/03/2020)	2.22 2.18 2.17 2.11 2.08 2.00 1.76 1.73 1.71 1.65 1.48 0.92 0.38 17.99 -0.01 9.70 6.49 2.64 0.56 21.63 3.92 3.90 2.62 2.44
GE Power India Limited Crisil Limited Bosch Limited Essel Propack Limited Colgate Palmolive India Limited Goodyear India Limited Guavar Pipavav Port Limited Dracle Financial Services Software Limited Sanofi India Limited Glaxosmithkline Consumer Healthcare Limited Glaxosmithkline Consumer Healthcare Limited Glaxosmithkline Consumer Healthcare Limited Glaxosmithkline Pharmaceuticals Limited Grindwell Norton Limited ABB Power Products And Systems India Ltd MNI, Deposits, CBLO & Others TREP - 02 Mar 2020 Cash & Cash Equivalent Platinum Premier Fund Government Securities 6.65% GOI 2020 (MD 09/04/2020) 7.80% GOI (MD 03/05/2020) 8.15% GOI 2022 (MD 11/06/2022) Corporate Debt 8.65% Larsen And Tubro Ltd. Reset 8.95% (MD 26/05/2020) 7.93% Power Grid Corporation NCD (MD 20/05/2020) [D] 9.30% Power Grid Corporation NCD (MD 20/05/2020) 8.68% LIC Housing Finance Ltd. NCD (MD 30/03/2020) 8.37% NABARD NCD (MD 22/06/2020) 16C	2.22 2.18 2.17 2.01 2.08 2.00 1.76 1.73 1.71 1.65 1.48 0.92 0.38 17.99 -0.01 9.70 6.49 2.64 2.64 2.64 3.92 2.64 3.92 3.90 2.62 2.44 2.19
GE Power India Limited Crisil Limited Bosch Limited Essel Propack Limited Colgate Palmolive India Limited Goodyear India Limited Guarat Pipavav Port Limited Dracle Financial Services Software Limited Sanofi India Limited Glaxosmithkline Consumer Healthcare Limited Glaxosmithkline Consumer Healthcare Limited Glaxosmithkline Consumer Healthcare Limited Glaxosmithkline Pharmaceuticals Limited Grindwell Norton Limited ABB Power Products And Systems India Ltd MMI, Deposits, CBLO & Others TREP - 02 Mar 2020 Cash & Cash Equivalent Platinum Premier Fund Government Securities 6.65% GOI 2020 (MD 09/04/2020) 7.80% GOI (MD 03/05/2020) 8.15% GOI 2022 (MD 11/06/2022) Corporate Debt 8.65% Larsen And Tubro Ltd. Reset 8.95% (MD 26/05/2020) 7.93% Power Grid Corporation NCD (MD 20/05/2020) [D] 9.30% Power Grid Corporation NCD (MD 20/05/2020) 8.68% LIC Housing Finance Ltd. NCD (MD 30/03/2020) 8.37% NABARD NCD (MD 22/06/2020) 16C Rural Electrification Corpn Ltd ZCB (MD 15/12/2020)	2.22 2.18 2.17 2.11 2.00 1.76 1.73 1.71 1.65 1.48 0.92 0.38 17.99 -0.01 9.70 6.49 2.64 0.56 21.63 3.92 3.90 2.62 2.44 2.19 1.70
GE Power India Limited Crisil Limited Bosch Limited Essel Propack Limited Colgate Palmolive India Limited Goodyear India Limited Guavar Pipavav Port Limited Dracle Financial Services Software Limited Sanofi India Limited Glaxosmithkline Consumer Healthcare Limited Glaxosmithkline Consumer Healthcare Limited Glaxosmithkline Consumer Healthcare Limited Glaxosmithkline Pharmaceuticals Limited Grindwell Norton Limited ABB Power Products And Systems India Ltd MNI, Deposits, CBLO & Others TREP - 02 Mar 2020 Cash & Cash Equivalent Platinum Premier Fund Government Securities 6.65% GOI 2020 (MD 09/04/2020) 7.80% GOI (MD 03/05/2020) 8.15% GOI 2022 (MD 11/06/2022) Corporate Debt 8.65% Larsen And Tubro Ltd. Reset 8.95% (MD 26/05/2020) 7.93% Power Grid Corporation NCD (MD 20/05/2020) [D] 9.30% Power Grid Corporation NCD (MD 20/05/2020) 8.68% LIC Housing Finance Ltd. NCD (MD 30/03/2020) 8.37% NABARD NCD (MD 22/06/2020) 16C	2.22 2.18 2.17 2.01 2.08 2.00 1.76 1.73 1.71 1.65 1.48 0.92 0.38 17.99 -0.01 9.70 6.49 2.64 2.64 2.64 3.92 2.64 3.92 3.90 2.62 2.44 2.19
GE Power India Limited Crisil Limited Bosch Limited Essel Propack Limited Colgate Palmolive India Limited Goodyear India Limited Guarat Pipavav Port Limited Dracle Financial Services Software Limited Sanofi India Limited Glaxosmithkline Consumer Healthcare Limited Glaxosmithkline Consumer Healthcare Limited Glaxosmithkline Consumer Healthcare Limited Glaxosmithkline Pharmaceuticals Limited Grindwell Norton Limited ABB Power Products And Systems India Ltd MMI, Deposits, CBLO & Others TREP - 02 Mar 2020 Cash & Cash Equivalent Platinum Premier Fund Government Securities 6.65% GOI 2020 (MD 09/04/2020) 7.80% GOI (MD 03/05/2020) 8.15% GOI 2022 (MD 11/06/2022) Corporate Debt 8.65% Larsen And Tubro Ltd. Reset 8.95% (MD 26/05/2020) 7.93% Power Grid Corporation NCD (MD 20/05/2020) [D] 9.30% Power Grid Corporation NCD (MD 20/05/2020) 8.68% LIC Housing Finance Ltd. NCD (MD 30/03/2020) 8.37% NABARD NCD (MD 22/06/2020) 16C Rural Electrification Corpn Ltd ZCB (MD 15/12/2020)	2.22 2.18 2.17 2.11 2.00 1.76 1.73 1.71 1.65 1.48 0.92 0.38 17.99 -0.01 9.70 6.49 2.64 0.56 21.63 3.92 3.90 2.62 2.44 2.19 1.70
GE Power India Limited Crisil Limited Bosch Limited Essel Propack Limited Colgate Palmolive India Limited Goodyear India Limited Guiyarat Pipavav Port Limited Oracle Financial Services Software Limited Sanofi India Limited Glaxosmithkline Consumer Healthcare Limited Glaxosmithkline Consumer Healthcare Limited Glaxosmithkline Consumer Healthcare Limited Glaxosmithkline Consumer Healthcare Limited Glaxosmithkline Pharmaceuticals Limited Glaxosmithkline Pharmaceuticals Limited MII, Deposits, CBLO & Others TREP - 02 Mar 2020 Cash & Cash Equivalent Platinum Premier Fund Government Securities 6.65% G0I 2020 (MD 09/04/2020) 7.80% G0I (MD 03/05/2020) 8.15% G0I 2022 (MD 11/06/2022) Corporate Debt 8.65% Larsen And Tubro Ltd. Reset 8.95% (MD 26/05/2020) 7.33% Power Grid Corporation NCD (MD 20/05/2020) [D] 9.30% Power Grid Corporation NCD (MD 20/05/2020) 8.37% NABARD NCD (MD 22/06/2020) 16C Rural Electrification Corpn Ltd ZCB (MD 15/12/2020) 8.78% NTPC Ltd NCD (MD 09/03/2020)	2.22 2.18 2.17 2.11 2.00 1.76 1.73 1.71 1.65 1.48 0.92 0.38 17.98 17.99 -0.01 9.70 6.49 2.64 0.56 2.64 0.56 21.63 3.92 3.90 2.62 2.44 2.19 1.70 1.30

Figures in percentage (%)

MMI, Deposits, CBLO & Others	68.68
TREP - 02 Mar 2020	54.15
Tata Liquid Fund - Direct - Growth ICICI Prudential Liquid - Direct Plan - Growth	3.64 3.38
Axis Liquid Fund -Direct Plan - Growth Option	3.38
Federal Bank Ltd CD (MD 06/03/2020) Cash & Cash Equivalent	<u>2.59</u> 1.55
Platinum Advantage Fund	
Government Securities	30.91
8.12% GOI 2020 (MD 10/12/2020)	12.41
364 Days TBill (MD 03/09/2020)	8.52
8.27% GOI 2020 (MD 09/06/2020)	4.86
7.80% GOI (MD 03/05/2020) 8.43% State Developement - Kerala 2020 (MD	1.94
10/11/2020) 8.42% State Developement -Andhra Pradesh 2020 (MD	0.89
25/08/2020	0.89
0% STRIPS GOI 2033(MD 10/05/2020)	0.71
0% STRIPS GOI 2033(MD 10/11/2020) Corporate Debt	0.70 52.90
8.85% Power Grid Corpn. of India Ltd. NCD (MD	
19/10/2020)	4.66
Rural Electrification Corpn Ltd ZCB (MD 15/12/2020) 8.78% Power Finance Corpn. Ltd. NCD (MD 15/11/2020)	4.53 4.45
8.93% Power Grid Corporation of India Ltd NCD (MD	4.44
20/10/2020	
8.67% LIC Housing Finance Ltd. NCD (MD 26/08/2020) 8.40% Larsen & Toubro Ltd NCD (MD 24/09/2020)	4.43 4.42
6.98% NABARD NCD (MD 30/09/2020) 18G	4.39
8.35% LIC Housing Finance Ltd. NCD (MD 23/10/2020)	3.81
7.50% ICICI Home Finance Company Ltd NCD (MD 26/06/2020)	3.51
8.49% NHPC Ltd NCD (MD 26/11/2020) (SR S1)	2.31
8.18% NTPC Ltd NCD (MD 31/12/2020)-Series 58 8.80% Rural Electrification Corporation Limited NCD	1.95
(MD 25/1	1.78
8.88% LIC Housing Finance Ltd. NCD (MD 13/10/2020) 6.95% Reliance Industries Ltd NCD (MD 14/12/2020)	1.78 1.76
7.68% Fullerton India Credit Co. Ltd. NCD (MD	0.97
14/08/2020) SR	
7.63% PNB Housing Finance Ltd NCD (MD 15/12/2020) 8.50% NHPC Ltd NCD SR-T STRRP B (MD 14/07/2020)	0.88
8.36% Rural Electrification Corpn. Ltd. NCD (MD 22/09/2020)	0.62
7.17%Reliance Industries Ltd NCD PPD Series-D(MD	0.36
08/11/2022) 8.36% Power Finance Corpn. Ltd. NCD (MD 04/09/2020)	0.18
8.80% Larsen & Toubro Ltd NCD (MD 13/04/2020)	0.18
9.20% Power Grid Corpn. of India Ltd. NCD (MD 12/03/2020)	0.17
8.49% NTPC Ltd Bonus NCD Part Redemption MD (25/03/2025) (FV	0.16
9.90 HDFC Ltd. NCD (MD 10/06/2021)	0.13
8.50% IRFC NCD (MD 22/06/2020)	0.12
8.75% Reliance Industries Ltd NCD (MD 07/05/2020)	0.04
Equity HDFC Bank Limited	9.90 1.17
ICICI Bank Limited	1.09
Reliance Industries Limited	0.98
Housing Development Finance Corporation	0.78
Infosys Limited ITC Limited	0.68
Tata Consultancy Services Limited	0.50
Kotak Mahindra Bank Limited	0.43
Hindustan Unilever Limited Asian Paints Limited	0.39
State Bank of India	0.39
Larsen & Toubro Limited	0.36
Bharti Airtel Limited	0.34
Dr Reddy Laboratories Bajaj Finance Limited	0.33
NTPC Limited	0.24
Axis Bank Limited	0.23
Maruti Suzuki India Limited GAIL (India) Limited	0.20
Bajaj Auto Limited	0.10
Mahindra And Mahindra Limited	0.10
Lakshmi Vilas Bank Limited	0.08
Oil And Natural Gas Corporation Limited	0.07

0.78 0.52

0.18

 7.20% HDFC Ltd NCD (MD 01/09/2020)

 8.95% Bajaj Finance Limited NCD (MD 10/04/2020)

8.49% NTPC Ltd Bonus NCD Part Redemption MD

(25/03/2025) (FV

MMI, Deposits, CBLO & Others	6.29
TREP - 02 Mar 2020	4.20
Cash & Cash Equivalent	2.08
Titanium 1 Fund	
Government Securities	30.44
7.80% GOI (MD 03/05/2020)	30.44
MMI, Deposits, CBL0 & Others	69.56
TREP - 02 Mar 2020	68.58
Cash & Cash Equivalent	0.98
Titanium 2 Fund	
	20.24
Government Securities	38.24
8.27% GOI 2020 (MD 09/06/2020) 7.80% GOI (MD 03/05/2020)	19.15
Corporate Debt 8.49% NHPC Ltd NCD (MD 26/11/2020) (SR S1)	17.30 9.65
8.37% NABARD NCD (MD 22/06/2020) 16C	7.65
MMI, Deposits, CBL0 & Others	44.46
TREP - 02 Mar 2020	42.93
Cash & Cash Equivalent	1.53
Titanium 3 Fund	
Government Securities	29.18
7.80% GOI (MD 03/05/2020) 8.27% GOI 2020 (MD 09/06/2020)	17.24 11.94
Corporate Debt 8.95% LIC Housing Finance Ltd NCD (MD 15/09/2020)	13.88
8.37% NABARD NCD (MD 22/06/2020) 16C	6.91
MMI, Deposits, CBL0 & Others	56.94
TREP - 02 Mar 2020 Cash & Cash Equivalent	55.44 1.50
	1.30
Foresight Fund - SP	
Government Securities	16.62
Government Securities 0% STRIPS GOI 2033(MD 10/05/2021)	6.55
Government Securities 0% STRIPS GOI 2033(MD 10/05/2021) 7.80% GOI (MD 11/04/2021)	6.55 5.37
Government Securities 0% STRIPS GOI 2033 (MD 10/05/2021) 7.80% GOI (MD 11/04/2021) 8.79% GOI 2021 (MD 08/11/2021) 8.66% State Developement -Andhra Pradesh 2021 (MD	6.55 5.37 2.94
Government Securities 0% STRIPS GOI 2033(MD 10/05/2021) 7.80% GOI (MD 11/04/2021) 8.79% GOI 2021 (MD 08/11/2021)	6.55 5.37
Government Securities 0% STRIPS GOI 2033 (MD 10/05/2021) 7.80% GOI (MD 11/04/2021) 8.79% GOI 2021 (MD 08/11/2021) 8.66% State Developement -Andhra Pradesh 2021 (MD 06/07/2021 Corporate Debt	6.55 5.37 2.94 1.76 67.11
Government Securities 0% STRIPS GOI 2033 (MD 10/05/2021) 7.80% GOI (MD 11/04/2021) 8.79% GOI 2021 (MD 08/11/2021) 8.66% State Developement -Andhra Pradesh 2021 (MD 06/07/2021 Corporate Debt 8.54% NHPC Ltd NCD (MD 26/11/2021) (SR S2)	6.55 5.37 2.94 1.76
Government Securities 0% STRIPS GOI 2033 (MD 10/05/2021) 7.80% GOI (MD 11/04/2021) 8.79% GOI 2021 (MD 08/11/2021) 8.66% State Developement - Andhra Pradesh 2021 (MD 06/07/2021 Corporate Debt 8.54% NHPC Ltd NCD (MD 26/11/2021) (SR S2) 8.44% Rural Electrification Corpn. Ltd. NCD (MD	6.55 5.37 2.94 1.76 67.11
Government Securities 0% STRIPS GOI 2033(MD 10/05/2021) 7.80% GOI (MD 11/04/2021) 8.79% GOI 2021 (MD 08/11/2021) 8.66% State Developement - Andhra Pradesh 2021 (MD 06/07/2021 Corporate Debt 8.54% NHPC Ltd NCD (MD 26/11/2021) (SR 52) 8.44% Rural Electrification Corpn. Ltd. NCD (MD 04/12/2021) 7.48% Benett Coleman & Co Ltd NCD (MD 26/04/2021)	6.55 5.37 2.94 1.76 67.11 8.79
Government Securities 0% STRIPS GOI 2033(MD 10/05/2021) 7.80% GOI (MD 11/04/2021) 8.79% GOI 2021 (MD 08/11/2021) 8.66% State Developement -Andhra Pradesh 2021 (MD 06/07/2021 Corporate Debt 8.54% NHPC Ltd NCD (MD 26/11/2021) (SR 52) 8.44% Rural Electrification Corpn. Ltd. NCD (MD 04/12/2021) 7.48% Benett Coleman & Co Ltd NCD (MD 26/04/2021) 8.93% Power Grid Corporation of India Ltd NCD (MD	6.55 5.37 2.94 1.76 67.11 8.79 8.78
Government Securities 0% STRIPS GOI 2033(MD 10/05/2021) 7.80% GOI (MD 11/04/2021) 8.79% GOI 2021 (MD 08/11/2021) 8.66% State Developement - Andhra Pradesh 2021 (MD 06/07/2021 Corporate Debt 8.54% NHPC Ltd NCD (MD 26/11/2021) (SR 52) 8.44% Rural Electrification Corpn. Ltd. NCD (MD 04/12/2021) 7.48% Benett Coleman & Co Ltd NCD (MD 26/04/2021)	6.55 5.37 2.94 1.76 67.11 8.79 8.78 8.59
Government Securities 0% STRIPS GOI 2033(MD 10/05/2021) 7.80% GOI (MD 11/04/2021) 8.79% GOI 2021 (MD 08/11/2021) 8.66% State Developement - Andhra Pradesh 2021 (MD 06/07/2021 Corporate Debt 8.54% NHPC Ltd NCD (MD 26/11/2021) (SR 52) 8.44% Rural Electrification Corpn. Ltd. NCD (MD 04/12/2021) 7.48% Benett Coleman & Co Ltd NCD (MD 26/04/2021) 8.60% India Infradebt Ltd NCD (MD 08/01/2021) Series I 9.36% Power Finance Corpn. Ltd. NCD (MD 01/08/2021)	6.55 5.37 2.94 1.76 67.11 8.79 8.78 8.59 7.94 7.25 6.17
Government Securities 0% STRIPS GOI 2033(MD 10/05/2021) 7.80% GOI (MD 11/04/2021) 8.79% GOI 2021 (MD 08/11/2021) 8.66% State Developement - Andhra Pradesh 2021 (MD 06/07/2021 Corporate Debt 8.54% NHPC Ltd NCD (MD 26/11/2021) (SR 52) 8.44% Rural Electrification Corpn. Ltd. NCD (MD 04/12/2021) 7.48% Benett Coleman & Co Ltd NCD (MD 26/04/2021) 8.56% India Infradebt Ltd NCD (MD 08/01/2021) Series I 9.36% Power Finance Corpn. Ltd. NCD (MD 01/08/2021) 9.57% IRFC NCD (MD 31/05/2021)	6.55 5.37 2.94 1.76 67.11 8.79 8.78 8.59 7.94 7.25 6.17 5.29
Government Securities 0% STRIPS GOI 2033(MD 10/05/2021) 7.80% GOI (MD 11/04/2021) 8.79% GOI 2021 (MD 08/11/2021) 8.66% State Developement -Andhra Pradesh 2021 (MD 06/07/2021 Corporate Debt 8.54% NHPC Ltd NCD (MD 26/11/2021) (SR S2) 8.44% Rural Electrification Corpn. Ltd. NCD (MD 04/12/2021) 7.48% Benett Coleman & Co Ltd NCD (MD 26/04/2021) 8.93% Power Grid Corporation of India Ltd NCD (MD 20/10/2021) 9.36% Power Finance Corpn. Ltd. NCD (MD 08/01/2021) Series I 9.36% NIFC NCD (MD 31/05/2021) 9.15% Export Import Bank of India NCD (MD 08/03/2021)	6.55 5.37 2.94 1.76 67.11 8.79 8.78 8.78 8.59 7.94 7.25 6.17 5.29 3.48
Government Securities 0% STRIPS GOI 2033(MD 10/05/2021) 7.80% GOI (MD 11/04/2021) 8.79% GOI 2021 (MD 08/11/2021) 8.66% State Developement - Andhra Pradesh 2021 (MD 06/07/2021 Corporate Debt 8.54% NHPC Ltd NCD (MD 26/11/2021) (SR 52) 8.44% Rural Electrification Corpn. Ltd. NCD (MD 04/12/2021) 7.48% Benett Coleman & Co Ltd NCD (MD 26/04/2021) 8.56% India Infradebt Ltd NCD (MD 08/01/2021) Series I 9.36% Power Finance Corpn. Ltd. NCD (MD 01/08/2021) 9.57% IRFC NCD (MD 31/05/2021)	6.55 5.37 2.94 1.76 67.11 8.79 8.78 8.59 7.94 7.25 6.17 5.29
Government Securities 0% STRIPS GOI 2033 (MD 10/05/2021) 7.80% GOI (MD 11/04/2021) 8.79% GOI 2021 (MD 08/11/2021) 8.66% State Developement -Andhra Pradesh 2021 (MD 06/07/2021 Corporate Debt 8.54% NHPC Ltd NCD (MD 26/11/2021) (SR S2) 8.44% Rural Electrification Corpn. Ltd. NCD (MD 04/12/2021) 7.48% Benett Coleman & Co Ltd NCD (MD 26/04/2021) 8.93% Power Grid Corporation of India Ltd NCD (MD 20/10/2021) 8.60% India Infradebt Ltd NCD (MD 08/01/2021) Series I 9.36% Power Friance Corpn. Ltd. NCD (MD 01/08/2021) 9.57% IRFC NCD (MD 31/05/2021) 9.15% Export Import Bank of India NCD (MD 08/03/2021) 9.39% NHARADR NCD (MD 19/07/2021) Series I 9D 7.17% NHAI NCD M0 (23/12/2021) 6.70% IRFC NCD (MD 24/11/2021)	6.55 5.37 2.94 1.76 67.11 8.79 8.78 8.59 7.94 7.25 6.17 5.29 3.48 3.48 3.44 3.44
Government Securities 0% STRIPS GOI 2033(MD 10/05/2021) 7.80% GOI (MD 11/04/2021) 8.79% GOI 2021 (MD 08/11/2021) 8.66% State Developement - Andhra Pradesh 2021 (MD 06/07/2021 Corporate Debt 8.54% NHPC Ltd NCD (MD 26/11/2021) (SR 52) 8.44% Rural Electrification Corpn. Ltd. NCD (MD 04/12/2021) 7.48% Benett Coleman & Co Ltd NCD (MD 26/04/2021) 8.93% Power Grid Corporation of India Ltd NCD (MD 20/10/2021) 8.60% India Infradebt Ltd NCD (MD 08/01/2021) Series I 9.36% Power Finance Corpn. Ltd. NCD (MD 01/08/2021) 9.57% IRFC NCD (MD 31/05/2021) 9.15% Export Import Bank of India NCD (MD 08/03/2021) 8.39% NABARD NCD (MD 19/07/2021) Series 19D 7.17% NHAI NCD MD (23/12/2021) 6.70% IRFC NCD (MD 24/11/2021) 8.33% NTPC Ltd NCD (MD 24/02/2021)-Series 59	6.55 5.37 2.94 1.76 67.11 8.79 8.78 8.59 7.94 7.25 6.17 5.29 3.48 3.44 3.44 3.42 0.35
Government Securities 0% STRIPS GOI 2033 (MD 10/05/2021) 7.80% GOI (MD 11/04/2021) 8.79% GOI 2021 (MD 08/11/2021) 8.66% State Developement -Andhra Pradesh 2021 (MD 06/07/2021 Corporate Debt 8.54% NHPC Ltd NCD (MD 26/11/2021) (SR S2) 8.44% Rural Electrification Corpn. Ltd. NCD (MD 04/12/2021) 7.48% Benett Coleman & Co Ltd NCD (MD 26/04/2021) 8.93% Power Grid Corporation of India Ltd NCD (MD 20/10/2021) 8.60% India Infradebt Ltd NCD (MD 08/01/2021) Series I 9.36% Power Friance Corpn. Ltd. NCD (MD 01/08/2021) 9.57% IRFC NCD (MD 31/05/2021) 9.15% Export Import Bank of India NCD (MD 08/03/2021) 9.39% NHARADR NCD (MD 19/07/2021) Series I 9D 7.17% NHAI NCD M0 (23/12/2021) 6.70% IRFC NCD (MD 24/11/2021)	6.55 5.37 2.94 1.76 67.11 8.79 8.78 8.59 7.94 7.25 6.17 5.29 3.48 3.48 3.44 3.44
Government Securities 0% STRIPS GOI 2033 (MD 10/05/2021) 7.80% GOI (MD 11/04/2021) 8.79% GOI 2021 (MD 08/11/2021) 8.66% State Developement -Andhra Pradesh 2021 (MD 06/07/2021 Corporate Debt 8.54% NHPC Ltd NCD (MD 26/11/2021) (SR S2) 8.44% Rural Electrification Corpn. Ltd. NCD (MD 04/12/2021) 7.48% Benett Coleman & Co Ltd NCD (MD 26/04/2021) 8.60% India Infradebt Ltd NCD (MD 08/01/2021) Series I 9.65% Power Grid Corporation of India Ltd NCD (MD 20/10/2021) 8.60% India Infradebt Ltd NCD (MD 08/01/2021) Series I 9.35% Power Finance Corpn. Ltd. NCD (MD 01/08/2021) 9.57% IRFC NCD (MD 31/05/2021) 9.15% Kaport Import Bank of India NCD (MD 08/03/2021) 8.39% NABARD NCD (MD 19/07/2021) Series 19D 7.17% NHAI NCD MD (23/12/2021) 8.33% NTPC Ltd NCD (MD 24/02/2021)-Series 59 8.49% NTPC Ltd Bonus NCD Part Redemption MD (25/03/2025) (FV	6.55 5.37 2.94 1.76 67.11 8.79 8.78 8.59 7.94 7.25 6.17 5.29 3.48 3.48 3.48 3.44 3.42 0.35 0.13
Government Securities 0% STRIPS GOI 2033(MD 10/05/2021) 7.80% GOI (MD 11/04/2021) 8.79% GOI 2021 (MD 08/11/2021) 8.66% State Developement - Andhra Pradesh 2021 (MD 06/07/2021 Corporate Debt 8.54% NHPC Ltd NCD (MD 26/11/2021) (SR 52) 8.44% Rural Electrification Corpn. Ltd. NCD (MD 04/12/2021) 7.48% Benett Coleman & Co Ltd NCD (MD 26/04/2021) 8.60% India Infradebt Ltd NCD (MD 08/01/2021) Series I 9.36% Power Grid Corporation of India Ltd NCD (MD 20/10/2021) 8.60% India Infradebt Ltd NCD (MD 08/01/2021) Series I 9.36% Power Finance Corpn. Ltd. NCD (MD 08/03/2021) 9.57% IRFC NCD (MD 31/05/2021) 9.15% Export Import Bank of India NCD (MD 08/03/2021) 8.39% NABARD NCD (MD 19/07/2021) Series I 9D 7.17% NHAI NCD MD (23/12/2021) 6.70% IRFC NCD (MD 24/11/2021) 8.33% NTPC Ltd NCD (MD 24/02/2021)-Series 59 8.49% NTPC Ltd Borus NCD Part Redemption MD (25/03/2025) (FV MMI, Deposits, CBL0 & Others	6.55 5.37 2.94 1.76 67.11 8.79 8.78 8.59 7.94 7.25 6.17 5.29 3.48 3.48 3.48 3.44 3.42 0.35 0.13
Government Securities 0% STRIPS GOI 2033 (MD 10/05/2021) 7.80% GOI (MD 11/04/2021) 8.79% GOI 2021 (MD 08/11/2021) 8.66% State Developement -Andhra Pradesh 2021 (MD 06/07/2021 Corporate Debt 8.54% NHPC Ltd NCD (MD 26/11/2021) (SR S2) 8.44% Rural Electrification Corpn. Ltd. NCD (MD 04/12/2021) 7.48% Benett Coleman & Co Ltd NCD (MD 26/04/2021) 8.60% India Infradebt Ltd NCD (MD 08/01/2021) Series I 9.65% Power Grid Corporation of India Ltd NCD (MD 20/10/2021) 8.60% India Infradebt Ltd NCD (MD 08/01/2021) Series I 9.35% Power Finance Corpn. Ltd. NCD (MD 01/08/2021) 9.57% IRFC NCD (MD 31/05/2021) 9.15% Kaport Import Bank of India NCD (MD 08/03/2021) 8.39% NABARD NCD (MD 19/07/2021) Series 19D 7.17% NHAI NCD MD (23/12/2021) 8.33% NTPC Ltd NCD (MD 24/02/2021)-Series 59 8.49% NTPC Ltd Bonus NCD Part Redemption MD (25/03/2025) (FV	6.55 5.37 2.94 1.76 67.11 8.79 8.78 8.59 7.94 7.25 6.17 5.29 3.48 3.48 3.48 3.44 3.42 0.35 0.13
Government Securities 0% STRIPS GOI 2033(MD 10/05/2021) 7.80% GOI (MD 11/04/2021) 8.79% GOI 2021 (MD 08/11/2021) 8.66% State Developement -Andhra Pradesh 2021 (MD 06/07/2021 Corporate Debt 8.54% NHPC Ltd NCD (MD 26/11/2021) (SR 52) 8.44% Rural Electrification Corpn. Ltd. NCD (MD 04/12/2021) 7.48% Benett Coleman & Co Ltd NCD (MD 26/04/2021) 8.93% Power Grid Corporation of India Ltd NCD (MD 20/10/2021) 8.93% Power Grid Corporation of India Ltd NCD (MD 20/10/2021) 9.36% Power Finance Corpn. Ltd. NCD (MD 01/08/2021) 9.36% Power Finance Corpn. Ltd. NCD (MD 08/03/2021) 9.37% IRFC NCD (MD 31/05/2021) 9.39% NABARD NCD (MD 19/07/2021) Series 19D 7.17% NHAI NCD MD (23/12/2021) 6.70% IRFC NCD (MD 24/11/2021) 8.39% NTPC Ltd NCD (MD 24/02/2021)-Series 59 8.49% NTPC Ltd NCD (MD 24/02/2021)-Series 59 8.49% NTPC Ltd NCD Part Redemption MD (25/03/2025) (FV MMI, Deposits, CBL0 & Others TREP - 02 Mar 2020 Cash & Cash Equivalent	6.55 5.37 2.94 1.76 67.11 8.79 8.78 8.59 7.94 7.25 6.17 5.29 3.48 3.44 3.44 3.42 0.35 0.13 16.26 13.28
Government Securities 0% STRIPS GOI 2033(MD 10/05/2021) 7.80% GOI (MD 11/04/2021) 8.79% GOI 2021 (MD 08/11/2021) 8.66% State Developement - Andhra Pradesh 2021 (MD 06/07/2021) Corporate Debt 8.54% NHPC Ltd NCD (MD 26/11/2021) (SR 52) 8.44% Rural Electrification Corpn. Ltd. NCD (MD 04/12/2021) 7.48% Benett Coleman & Co Ltd NCD (MD 26/04/2021) 8.93% Power Grid Corporation of India Ltd NCD (MD 20/10/2021) 9.36% Power Finance Corpn. Ltd. NCD (MD 08/01/2021) Series 1 9.36% Power Finance Corpn. Ltd. NCD (MD 08/03/2021) 9.57% IRFC NCD (MD 31/05/2021) 9.15% Export Import Bank of India NCD (MD 08/03/2021) 8.39% NABARD NCD (MD 12/07/2021) Series 19D 7.17% NHAI NCD MD (23/12/2021) 6.70% IRFC NCD (MD 24/11/2021) 8.33% NTPC Ltd Bonus NCD Part Redemption MD (25/03/2025) (FV MMI, Deposits, CBL0 & Others TREP - 02 Mar 2020 Cash & Cash Equivalent	6.55 5.37 2.94 1.76 67.11 8.79 8.78 8.59 7.94 7.25 6.17 5.29 3.48 3.48 3.48 3.48 3.44 3.42 0.35 0.13 16.26 13.28 2.98
Government Securities 0% STRIPS GOI 2033(MD 10/05/2021) 7.80% GOI (MD 11/04/2021) 8.79% GOI 2021 (MD 08/11/2021) 8.66% State Developement - Andhra Pradesh 2021 (MD 06/07/2021) Corporate Debt 8.54% NHPC Ltd NCD (MD 26/11/2021) (SR 52) 8.44% Rural Electrification Corpn. Ltd. NCD (MD 04/12/2021) 7.48% Benett Coleman & Co Ltd NCD (MD 26/04/2021) 8.93% Power Grid Corporation of India Ltd NCD (MD 20/10/2021) 9.36% Power Finance Corpn. Ltd. NCD (MD 08/01/2021) Series 1 9.36% Nower Finance Corpn. Ltd. NCD (MD 08/03/2021) 9.57% IRFC NCD (MD 31/05/2021) 9.15% Export Import Bank of India NCD (MD 08/03/2021) 8.39% NABARD NCD (MD 19/07/2021) Series 19D 7.17% NHAI NCD MD (23/12/2021) 6.70% IRFC NCD (MD 24/11/2021) 8.33% NTPC Ltd NCD (MD 24/02/2021)-Series 59 8.49% NTPC Ltd Bonus NCD Part Redemption MD (25/03/2025) (FV MMI, Deposits, CBL0 & Others TREP - 02 Mar 2020 Cash & Cash Equivalent Foresight Fund - FP Government Securities	6.55 5.37 2.94 1.76 67.11 8.79 8.78 8.59 7.94 7.25 6.17 5.29 3.48 3.44 3.42 0.35 0.13 16.26 13.28 2.98
Government Securities 0% STRIPS GOI 2033 (MD 10/05/2021) 7.80% GOI (MD 11/04/2021) 8.79% GOI 2021 (MD 08/11/2021) 8.66% State Developement -Andhra Pradesh 2021 (MD 06/07/2021 Corporate Debt 8.54% NHPC Ltd NCD (MD 26/11/2021) (SR S2) 8.44% Rural Electrification Corpn. Ltd. NCD (MD 04/12/2021) 7.48% Benett Coleman & Co Ltd NCD (MD 26/04/2021) 8.93% Power Grid Corporation of India Ltd NCD (MD 20/10/2021) 8.93% Power Grid Corporation of India Ltd NCD (MD 20/10/2021) 9.36% Power Finance Corpn. Ltd. NCD (MD 08/01/2021) Series 1 9.36% Power Finance Corpn. Ltd. NCD (MD 08/03/2021) 9.57% IRFC NCD (MD 31/05/2021) 9.57% IRFC NCD (MD 19/07/2021) Series 19D 7.17% NHAI NCD MD (23/12/2021) 6.70% IRFC NCD (MD 24/11/2021) 8.33% NTPC Ltd NCD (MD 24/11/2021) 8.33% NTPC Ltd NCD (MD 24/11/2021) 8.49% NTPL Ltd NCD (MD 24/12/2021)-Series 59 8.49% NTPC Ltd Bonus NCD Part Redemption MD (25/03/2025) (FV MMI, Deposits, CBL0 & Others TREP - 02 Mar 2020 Cash & Cash Equivalent Foresight Fund - FP Government Securities 8.79% GOI 2021 (MD 08/11/2021)	6.55 5.37 2.94 1.76 67.11 8.79 8.78 8.59 7.94 7.25 6.17 5.29 3.48 3.44 3.44 3.44 3.42 0.35 0.13 0.13 16.26 13.28 2.98
Government Securities 0% STRIPS GOI 2033(MD 10/05/2021) 7.80% GOI (MD 11/04/2021) 8.79% GOI 2021 (MD 08/11/2021) 8.66% State Developement - Andhra Pradesh 2021 (MD 06/07/2021) Corporate Debt 8.54% NHPC Ltd NCD (MD 26/11/2021) (SR 52) 8.44% Rural Electrification Corpn. Ltd. NCD (MD 04/12/2021) 7.48% Benett Coleman & Co Ltd NCD (MD 26/04/2021) 8.93% Power Grid Corporation of India Ltd NCD (MD 20/10/2021) 9.36% Power Finance Corpn. Ltd. NCD (MD 08/01/2021) Series 1 9.36% Nower Finance Corpn. Ltd. NCD (MD 08/03/2021) 9.57% IRFC NCD (MD 31/05/2021) 9.15% Export Import Bank of India NCD (MD 08/03/2021) 8.39% NABARD NCD (MD 19/07/2021) Series 19D 7.17% NHAI NCD MD (23/12/2021) 6.70% IRFC NCD (MD 24/11/2021) 8.33% NTPC Ltd NCD (MD 24/02/2021)-Series 59 8.49% NTPC Ltd Bonus NCD Part Redemption MD (25/03/2025) (FV MMI, Deposits, CBL0 & Others TREP - 02 Mar 2020 Cash & Cash Equivalent Foresight Fund - FP Government Securities	6.55 5.37 2.94 1.76 67.11 8.79 8.78 8.59 7.94 7.25 6.17 5.29 3.48 3.44 3.42 0.35 0.13 16.26 13.28 2.98
Government Securities 0% STRIPS GOI 2033(MD 10/05/2021) 7.80% GOI (MD 11/04/2021) 8.79% GOI 2021 (MD 08/11/2021) 8.66% State Developement - Andhra Pradesh 2021 (MD 06/07/2021 Corporate Debt 8.54% NHPC Ltd NCD (MD 26/11/2021) (SR 52) 8.44% Rural Electrification Corpn. Ltd. NCD (MD 04/12/2021) 7.48% Benett Coleman & Co Ltd NCD (MD 26/04/2021) 8.50% India Infradebt Ltd NCD (MD 08/01/2021) Series I 9.36% Power Grid Corporation of India Ltd NCD (MD 20/10/2021) 9.36% Power Finance Corpn. Ltd. NCD (MD 08/03/2021) 9.35% Power Finance Corpn. Ltd. NCD (MD 08/03/2021) 9.35% Power Finance Corpn. Ltd. NCD (MD 08/03/2021) 9.57% IRFC NCD (MD 31/05/2021) 9.15% Export Import Bank of India NCD (MD 08/03/2021) 8.39% NABARD NCD (MD 19/07/2021) Series 19D 7.17% NHAI NCD MD (23/12/2021) 6.70% IRFC NCD (MD 24/01/2021) 8.33% NTPC Ltd NCD (MD 24/02/2021)-Series 59 8.49% NTPC Ltd Bonus NCD Part Redemption MD (25/03/2025) (FV MMI, Deposits, CBL0 & Others TREP - 02 Mar 2020 Cash & Cash Equivalent Foresight Fund - FP Government Securities 8.79% GOI 202	6.55 5.37 2.94 1.76 67.11 8.79 8.78 8.59 7.94 7.25 6.17 5.29 3.48 3.44 3.42 0.35 0.13 0.13 16.26 13.28 2.98 16.20 26.02 4.83 3.93
Government Securities 0% STRIPS GOI 2033(MD 10/05/2021) 7.80% GOI (MD 11/04/2021) 8.79% GOI 2021 (MD 08/11/2021) 8.66% State Developement - Andhra Pradesh 2021 (MD 06/07/2021 Corporate Debt 8.54% NHPC Ltd NCD (MD 26/11/2021) (SR 52) 8.44% Rural Electrification Corpn. Ltd. NCD (MD 04/12/2021) 7.48% Benett Coleman & Co Ltd NCD (MD 26/04/2021) 8.93% Power Grid Corporation of India Ltd NCD (MD 20/10/2021) 8.60% India Infradebt Ltd NCD (MD 08/01/2021) Series I 9.36% Power Finance Corpn. Ltd. NCD (MD 01/08/2021) 9.57% IRFC NCD (MD 31/05/2021) 9.57% IRFC NCD (MD 19/07/2021) Series I 9D 7.17% NHAI NCD MD (23/12/2021) 6.70% IRFC NCD (MD 24/11/2021) 8.39% NTPC Ltd Bonus NCD Part Redemption MD (25/03/2025) (FV MMI, Deposits, CBLO & Others TREP - 02 Mar 2020 Cash & Cash Equivalent Foresight Fund - FP Government Securities 8.79% GOI 2021 (MD 08/11/2021) 7.80% GOI 2020 (MD 08/11/2021) 7.80% GOI 2021 (MD 08/11/2021) 7.80% GOI 2021 (MD 08/11/2021) 8.12% GOI 2020 (MD 10/12/2020)	6.55 5.37 2.94 1.76 67.11 8.79 8.78 8.59 7.94 7.25 6.17 5.29 3.48 3.48 3.44 3.42 0.35 0.13 16.26 13.28 2.98 26.02 4.83 3.93 3.65
Government Securities 0% STRIPS GOI 2033(MD 10/05/2021) 7.80% GOI (MD 11/04/2021) 8.79% GOI 2021 (MD 08/11/2021) 8.66% State Developement - Andhra Pradesh 2021 (MD 06/07/2021 Corporate Debt 8.54% NHPC Ltd NCD (MD 26/11/2021) (SR 52) 8.44% Rural Electrification Corpn. Ltd. NCD (MD 04/12/2021) 7.48% Benett Coleman & Co Ltd NCD (MD 26/04/2021) 8.50% India Infradebt Ltd NCD (MD 08/01/2021) Series I 9.36% Power Grid Corporation of India Ltd NCD (MD 20/10/2021) 9.36% Power Finance Corpn. Ltd. NCD (MD 08/03/2021) 9.35% Power Finance Corpn. Ltd. NCD (MD 08/03/2021) 9.35% Power Finance Corpn. Ltd. NCD (MD 08/03/2021) 9.57% IRFC NCD (MD 31/05/2021) 9.15% Export Import Bank of India NCD (MD 08/03/2021) 8.39% NABARD NCD (MD 19/07/2021) Series 19D 7.17% NHAI NCD MD (23/12/2021) 6.70% IRFC NCD (MD 24/01/2021) 8.33% NTPC Ltd NCD (MD 24/02/2021)-Series 59 8.49% NTPC Ltd Bonus NCD Part Redemption MD (25/03/2025) (FV MMI, Deposits, CBL0 & Others TREP - 02 Mar 2020 Cash & Cash Equivalent Foresight Fund - FP Government Securities 8.79% GOI 202	6.55 5.37 2.94 1.76 67.11 8.79 8.78 8.59 7.94 7.25 6.17 5.29 3.48 3.48 3.44 3.42 0.35 0.13 7.94 7.25 6.17 5.29 3.48 3.48 3.44 3.42 0.35 0.13 7.94 7.25 6.17 5.29 3.48 3.48 3.42 0.35 0.13 7.94 7.94 7.94 7.94 7.94 7.94 7.94 7.94

8.15% GOI 2022 (MD 11/06/2022)

8.56% State Developement -Andhra Pradesh 2021 (MD	0.59
10/08/2021 0% STRIPS GOI 2033(MD 10/11/2021)	0.43
0% STRIPS GOI 2033(MD 10/05/2022)	0.41
0% STRIPS GOI 2033(MD 10/11/2022)	0.40
7.80% GOI (MD 03/05/2020)	0.39
9.95% Food Corporation of India NCD (MD 07/03/2022)	0.30
10.25% GOI (MD 30/05/2021)	0.28
0% STRIPS GOI 2041(MD 12/06/2020)	0.25
0% STRIPS GOI 2041(MD 12/12/2020)	0.24
0% STRIPS GOI 2041MD 12/06/2021	0.23
0% STRIPS GOI 2033(MD 10/05/2020)	0.23
0% STRIPS GOI 2041MD 12/12/2021	0.23
0% STRIPS GOI 2033(MD 10/11/2020)	0.23
0% STRIPS GOI 2041MD 12/06/2022	0.22
0% STRIPS GOI 2033(MD 10/05/2021)	0.22
0% STRIPS GOI 2041MD 12/12/2022	0.21
0% STRIPS GOI 2041 (MD 12/06/2023)	0.21
0% STRIPS GOI 2041 (MD 12/12/2023)	0.20
0% STRIPS GOI 2041 (MD 12/06/2024)	0.20
0% STRIPS GOI 2033(MD 10/05/2023)	0.19
0% STRIPS GOI 2041 (MD 12/12/2024)	0.19
0% STRIPS GOI 2033(MD 10/11/2023)	0.19
0% STRIPS GOI 2033(MD 10/05/2024)	0.18
0% STRIPS GOI 2033(MD 10/11/2024)	0.18
8.20% GOI Oil Spl Bond 2023 (MD - 10/11/2023)	0.14
8.13% GOI (MD 21/09/2022)	0.08
8.27% GOI 2020 (MD 09/06/2020)	
	0.06
8.83% GOI 2023 (MD 25/11/2023)	0.02
8.35% GOI 2022 (M/D. 14.05.2022)	0.001
7.16% GOI 2023 (MD 20/05/2023)	0.001
Corporate Debt	53.16
9.57% IRFC NCD (MD 31/05/2021)	5.07
8.33% NTPC Ltd NCD (MD 24/02/2021)-Series 59	2.88
7.48% Benett Coleman & Co Ltd NCD (MD 26/04/2021)	2.59
8.44% Rural Electrification Corpn. Ltd. NCD (MD	2.35
04/12/2021)	
8.55% Power Finance Corpn. Ltd. NCD (09/12/2021)	2.30
Series 124	2.50
8.54% NHPC Ltd NCD (MD 26/11/2021) (SR S2)	2.06
8.54% NHPC Ltd NCD (MD 26/11/2021) (SR S2) 9.75% Larsen & Toubro Ltd NCD (MD 11/04/2022) Stepup	
	2.06 1.52
9.75% Larsen & Toubro Ltd NCD (MD 11/04/2022) Stepup Forrati	
9.75% Larsen & Toubro Ltd NCD (MD 11/04/2022) Stepup Forrati LIC Housing Finance Ltd. ZCB 0pt-1 (MD 25/03/2021)	1.52 1.49
9.75% Larsen & Toubro Ltd NCD (MD 11/04/2022) Stepup Forrati LIC Housing Finance Ltd. ZCB Opt-1 (MD 25/03/2021) 9.61% Power Finance Corporation Ltd (MD 29/06/2021)	1.52 1.49 1.39
9.75% Larsen & Toubro Ltd NCD (MD 11/04/2022) Stepup Forrati LIC Housing Finance Ltd. ZCB 0pt-1 (MD 25/03/2021) 9.61% Power Finance Corporation Ltd (MD 29/06/2021) Rural Electrification Corpn Ltd ZCB (MD 15/12/2020)	1.52 1.49 1.39 1.35
9.75% Larsen & Toubro Ltd NCD (MD 11/04/2022) Stepup Forrati LIC Housing Finance Ltd. ZCB 0pt-1 (MD 25/03/2021) 9.61% Power Finance Corporation Ltd (MD 29/06/2021) Rural Electrification Corpn Ltd ZCB (MD 15/12/2020) 8.39% NABARD NCD (MD 19/07/2021) Series 19D	1.52 1.49 1.39 1.35 1.34
9.75% Larsen & Toubro Ltd NCD (MD 11/04/2022) Stepup Forrati LIC Housing Finance Ltd. ZCB 0pt-1 (MD 25/03/2021) 9.61% Power Finance Corporation Ltd (MD 29/06/2021) Rural Electrification Corpn Ltd ZCB (MD 15/12/2020) 8.39% NABARD NCD (MD 19/07/2021) Series 19D 8.49% NHPC Ltd NCD (MD 26/11/2021) (SR S1)	1.52 1.49 1.39 1.35
9.75% Larsen & Toubro Ltd NCD (MD 11/04/2022) Stepup Forrati LIC Housing Finance Ltd. ZCB Opt-1 (MD 25/03/2021) 9.61% Power Finance Corporation Ltd (MD 29/06/2021) Rural Electrification Corpn Ltd ZCB (MD 15/12/2020) 8.39% NABARD NCD (MD 19/07/2021) Series 19D 8.49% NHPC Ltd NCD (MD 26/11/2021) (SR S1) 8.75% HDFC Ltd. NCD (04/03/2021)(Series P-002) (Put	1.52 1.49 1.39 1.35 1.34
9.75% Larsen & Toubro Ltd NCD (MD 11/04/2022) Stepup Forrati LLC Housing Finance Ltd. ZCB Opt-1 (MD 25/03/2021) 9.61% Power Finance Corporation Ltd (MD 29/06/2021) Rural Electrification Corpn Ltd ZCB (MD 15/12/2020) 8.39% NABARD NCD (MD 19/07/2021) Series 19D 8.49% NHPC Ltd NCD (MD 26/11/2021) (SR S1) 8.75% HDFC Ltd. NCD (04/03/2021) (Series P-002) (Put Opt 14/0	1.52 1.49 1.39 1.35 1.34 1.18
9.75% Larsen & Toubro Ltd NCD (MD 11/04/2022) Stepup Forrati LIC Housing Finance Ltd. ZCB Opt-1 (MD 25/03/2021) 9.61% Power Finance Corporation Ltd (MD 29/06/2021) Rural Electrification Corpn Ltd ZCB (MD 15/12/2020) 8.39% NABARD NCD (MD 19/07/2021) Series 19D 8.49% NHPC Ltd NCD (MD 26/11/2021) (SR S1) 8.75% HDFC Ltd. NCD (04/03/2021) (Series P-002) (Put Opt 14/0 8.38608%Indiabulls Housing Finance Ltd	1.52 1.49 1.39 1.35 1.34 1.18 1.16
9.75% Larsen & Toubro Ltd NCD (MD 11/04/2022) Stepup Forrati LIC Housing Finance Ltd. ZCB Opt-1 (MD 25/03/2021) 9.61% Power Finance Corporation Ltd (MD 29/06/2021) Rural Electrification Corpn Ltd ZCB (MD 15/12/2020) 8.39% NABARD NCD (MD 19/07/2021) Series 19D 8.49% NHPC Ltd NCD (MD 26/11/2021) (SR S1) 8.75% HDFC Ltd. NCD (04/03/2021) (Series P-002) (Put 0pt 14/0 8.38608%Indiabulls Housing Finance Ltd NCD(15/03/2020)SI-017	1.52 1.49 1.39 1.35 1.34 1.18 1.16 1.13
9.75% Larsen & Toubro Ltd NCD (MD 11/04/2022) Stepup Forrati LIC Housing Finance Ltd. ZCB Opt-1 (MD 25/03/2021) 9.61% Power Finance Corporation Ltd (MD 29/06/2021) Rural Electrification Corpn Ltd ZCB (MD 15/12/2020) 8.39% NABARD NCD (MD 19/07/2021) Series 19D 8.49% NHPC Ltd NCD (MD 26/11/2021) (SR S1) 8.75% HDFC Ltd. NCD (04/03/2021) (Series P-002) (Put Opt 14/0 8.38608%Indiabulls Housing Finance Ltd	1.52 1.49 1.39 1.35 1.34 1.18 1.16
9.75% Larsen & Toubro Ltd NCD (MD 11/04/2022) Stepup Forrati LIC Housing Finance Ltd. ZCB Opt-1 (MD 25/03/2021) 9.61% Power Finance Corporation Ltd (MD 29/06/2021) Rural Electrification Corpn Ltd ZCB (MD 15/12/2020) 8.39% NABARD NCD (MD 19/07/2021) Series 19D 8.49% NHPC Ltd NCD (MD 26/11/2021) (SR S1) 8.75% HDFC Ltd. NCD (04/03/2021) (Series P-002) (Put 0pt 14/0 8.38608%Indiabulls Housing Finance Ltd NCD(15/03/2020)SI-017	1.52 1.49 1.39 1.35 1.34 1.18 1.16 1.13
9.75% Larsen & Toubro Ltd NCD (MD 11/04/2022) Stepup Forrati LLC Housing Finance Ltd. ZCB Opt-1 (MD 25/03/2021) 9.61% Power Finance Corporation Ltd (MD 29/06/2021) Rural Electrification Corpn Ltd ZCB (MD 15/12/2020) 8.39% NABARD NCD (MD 19/07/2021) Series 19D 8.49% NHPC Ltd NCD (MD 26/11/2021) (SR S1) 8.75% HDFC Ltd. NCD (04/03/2021)(Series P-002) (Put 0pt 14/0 8.38608%Indiabulls Housing Finance Ltd NCD(15/03/2020)SI-017 7.17% NHAI NCD MD (23/12/2021)	1.52 1.49 1.39 1.35 1.34 1.18 1.16 1.13 1.04
9.75% Larsen & Toubro Ltd NCD (MD 11/04/2022) Stepup Forrati LLC Housing Finance Ltd. ZCB 0pt-1 (MD 25/03/2021) 9.61% Power Finance Corporation Ltd (MD 29/06/2021) Rural Electrification Corpn Ltd ZCB (MD 15/12/2020) 8.39% NABARD NCD (MD 19/07/2021) Series 19D 8.49% NHPC Ltd NCD (MD 26/11/2021) (SR S1) 8.75% HDFC Ltd. NCD (04/03/2021)(Series P-002) (Put 0pt 14/0 8.38608%Indiabulls Housing Finance Ltd NCD(15/03/2020)SI-017 7.17% NHAI NCD MD (23/12/2021) 9.90% HDFC Ltd. (MD 11/11/2021)	1.52 1.49 1.39 1.35 1.34 1.18 1.16 1.13 1.04 0.90 0.88
9.75% Larsen & Toubro Ltd NCD (MD 11/04/2022) Stepup Forrati LIC Housing Finance Ltd. ZCB Opt-1 (MD 25/03/2021) 9.61% Power Finance Corporation Ltd (MD 29/06/2021) Rural Electrification Corpn Ltd ZCB (MD 15/12/2020) 8.39% NABARD NCD (MD 19/07/2021) Series 19D 8.49% NHPC Ltd NCD (MD 26/11/2021) (SR S1) 8.75% HDFC Ltd NCD (MD 26/11/2021) (SR S1) 8.75% HDFC Ltd. NCD (04/03/2021) (Series P-002) (Put Opt 14/0 8.38608%Indiabulls Housing Finance Ltd NCD(15/03/2020)SI-017 7.17% NHAI NCD MD (23/12/2021) 9.90% HDFC Ltd. (MD 11/11/2021) 9.60% LIC Housing Finance Ltd NCD (MD 07/03/2021) 8.10% NTPC Ltd NCD (MD 27/05/2021) SR 61 STRPP A	1.52 1.49 1.39 1.35 1.34 1.18 1.16 1.13 1.04 0.90 0.88 0.87
9.75% Larsen & Toubro Ltd NCD (MD 11/04/2022) Stepup Forrati LIC Housing Finance Ltd. ZCB Opt-1 (MD 25/03/2021) 9.61% Power Finance Corporation Ltd (MD 29/06/2021) Rural Electrification Corpn Ltd ZCB (MD 15/12/2020) 8.39% NABARD NCD (MD 19/07/2021) Series 19D 8.49% NHPC Ltd NCD (MD 26/11/2021) (SR S1) 8.75% HDFC Ltd NCD (04/03/2021) (Series P-002) (Put Opt 14/0 8.38608%Indiabulls Housing Finance Ltd NCD (15/03/2020)SI-017 7.17% NHAI NCD MD (23/12/2021) 9.90% HDFC Ltd. (MD 11/11/2021) 9.90% HDFC Ltd. (MD 11/11/2021) 9.60% LIC Housing Finance Ltd NCD (MD 07/03/2021) 8.10% NTPC Ltd NCD (MD 27/05/2021) SR 61 STRPP A 7.46% PNB Housing Finance Ltd NCD (MD 30/04/2020)	1.52 1.49 1.39 1.35 1.34 1.18 1.16 1.13 1.04 0.90 0.88 0.87 0.85
9.75% Larsen & Toubro Ltd NCD (MD 11/04/2022) Stepup Forrati LIC Housing Finance Ltd. ZCB Opt-1 (MD 25/03/2021) 9.61% Power Finance Corporation Ltd (MD 29/06/2021) Rural Electrification Corpn Ltd ZCB (MD 15/12/2020) 8.39% NABARD NCD (MD 19/07/2021) Series 19D 8.49% NHPC Ltd NCD (MD 26/11/2021) (SR S1) 8.75% HDPC Ltd NCD (04/03/2021) (Series P-002) (Put Opt 14/0 8.38608%Indiabulls Housing Finance Ltd NCD(15/03/2020)SI-017 7.17% NHAI NCD MD (23/12/2021) 9.90% HDFC Ltd. (MD 11/11/2021) 9.90% HDFC Ltd. (MD 11/11/2021) 9.60% LIC Housing Finance Ltd NCD (MD 07/03/2021) 8.10% NTPC Ltd NCD (MD 27/05/2021) SR 61 STRPP A 7.46% PNB Housing Finance Ltd NCD (MD 01/08/2021) 9.36% Power Finance Corpn. Ltd. NCD (MD 01/08/2021)	1.52 1.49 1.39 1.35 1.34 1.18 1.16 1.13 1.04 0.90 0.88 0.87 0.85 0.82
9.75% Larsen & Toubro Ltd NCD (MD 11/04/2022) Stepup Forrati LIC Housing Finance Ltd. ZCB Opt-1 (MD 25/03/2021) 9.61% Power Finance Corporation Ltd (MD 29/06/2021) Rural Electrification Corpn Ltd ZCB (MD 15/12/2020) 8.39% NABARD NCD (MD 19/07/2021) Series 19D 8.49% NHPC Ltd NCD (MD 26/11/2021) (SR S1) 8.75% HDPC Ltd. NCD (04/03/2021) (Series P-002) (Put Opt 14/0 8.38608%Indiabults Housing Finance Ltd NCD(15/03/2020)SI-017 7.17% NHAI NCD MD (23/12/2021) 9.90% HDPC Ltd. (MD 11/11/2021) 9.60% LIC Housing Finance Ltd NCD (MD 07/03/2021) 8.10% NTPC Ltd NCD (MD 27/05/2021) SR 61 STRPP A 7.46% PNB Housing Finance Ltd NCD (MD 01/08/2021) 9.36% Power Finance Corpn. Ltd. NCD (MD 01/08/2021) 9.15% Export Import Bank of India NCD (MD 05/09/2022)	1.52 1.49 1.39 1.35 1.34 1.18 1.16 1.13 1.04 0.90 0.88 0.87 0.85 0.82 0.64
9.75% Larsen & Toubro Ltd NCD (MD 11/04/2022) Stepup Forrati LIC Housing Finance Ltd. ZCB Opt-1 (MD 25/03/2021) 9.61% Power Finance Corporation Ltd (MD 29/06/2021) Rural Electrification Corpn Ltd ZCB (MD 15/12/2020) 8.39% NABARD NCD (MD 19/07/2021) Series 19D 8.49% NHPC Ltd NCD (MD 26/11/2021) (Sr S1) 8.75% HDFC Ltd. NCD (04/03/2021) (Series P-002) (Put Opt 14/0 8.38608%Indiabulls Housing Finance Ltd NCD(15/03/2020)SI-017 7.17% NHAI NCD MD (23/12/2021) 9.60% LIC Housing Finance Ltd NCD (MD 07/03/2021) 8.10% NTPC Ltd. (MD 11/11/2021) 9.60% LIC Housing Finance Ltd NCD (MD 07/03/2021) 8.10% NTPC Ltd NCD (MD 27/05/2021) SR 61 STRPP A 7.46% PNB Housing Finance Ltd NCD (MD 01/08/2021) 9.36% Power Finance Corpn. Ltd. NCD (MD 05/09/2022) 9.30% L & T Infra Debt Fund NCD Opt:2 (MD 26/06/2024)	1.52 1.49 1.39 1.35 1.34 1.18 1.16 1.13 1.04 0.90 0.88 0.87 0.85 0.82
9.75% Larsen & Toubro Ltd NCD (MD 11/04/2022) Stepup Forrati LIC Housing Finance Ltd. ZCB Opt-1 (MD 25/03/2021) 9.61% Power Finance Corporation Ltd (MD 29/06/2021) Rural Electrification Corpn Ltd ZCB (MD 15/12/2020) 8.39% NABARD NCD (MD 19/07/2021) Series 19D 8.49% NHPC Ltd NCD (MD 26/11/2021) (SR S1) 8.75% HDFC Ltd. NCD (04/03/2021) (Series P-002) (Put 0pt 14/0 8.38608%Indiabulls Housing Finance Ltd NCD(15/03/2020)SI-017 7.17% NHAI NCD MD (23/12/2021) 9.60% LIC Housing Finance Ltd NCD (MD 07/03/2021) 8.10% NTPC Ltd. (MD 11/11/2021) 9.60% LIC Housing Finance Ltd NCD (MD 07/03/2021) 8.10% NTPC Ltd NCD (MD 27/05/2021) SR 61 STRPP A 7.46% PNB Housing Finance Ltd NCD (MD 01/08/2021) 9.36% Power Finance Corpn. Ltd. NCD (MD 05/09/2022) 9.30% L & T Infra Debt Fund NCD 0pt:2 (MD 26/06/2024) 8.93% Power Grid Corporation of India Ltd NCD (MD	1.52 1.49 1.39 1.35 1.34 1.18 1.16 1.13 1.04 0.90 0.88 0.87 0.85 0.82 0.64
9.75% Larsen & Toubro Ltd NCD (MD 11/04/2022) Stepup Forrati LIC Housing Finance Ltd. ZCB Opt-1 (MD 25/03/2021) 9.61% Power Finance Corporation Ltd (MD 29/06/2021) Rural Electrification Corp Ltd ZCB (MD 15/12/2020) 8.39% NABARD NCD (MD 19/07/2021) Series 19D 8.49% NHPC Ltd NCD (MD 26/11/2021) (SR S1) 8.75% HDFC Ltd. NCD (04/03/2021)(Series P-002) (Put Opt 14/0 8.38608%Indiabulls Housing Finance Ltd NCD(15/03/2020)SI-017 7.17% NHAI NCD MD (23/12/2021) 9.60% LIC Housing Finance Ltd NCD (MD 07/03/2021) 8.10% NTPC Ltd. NCD (MD 27/05/2021) SR 61 STRPP A 7.46% PNB Housing Finance Ltd NCD (MD 07/03/2021) 9.15% Export Import Bank of India NCD (MD 05/09/2022) 9.30% L T Infra Debt Fund NCD Opt.2 (MD 26/06/2024) 8.39% Power Fina Debt Fund NCD Opt.2 (MD 26/06/2024) 8.39% Power Find Corporation of India Ltd NCD (MD 20/10/2021	1.52 1.49 1.39 1.35 1.34 1.18 1.16 1.13 1.04 0.90 0.88 0.87 0.85 0.82 0.64 0.62 0.62
9.75% Larsen & Toubro Ltd NCD (MD 11/04/2022) Stepup Forrati LIC Housing Finance Ltd. ZCB Opt-1 (MD 25/03/2021) 9.61% Power Finance Corporation Ltd (MD 29/06/2021) Rural Electrification Corpn Ltd ZCB (MD 15/12/2020) 8.39% NABARD NCD (MD 19/07/2021) Series 19D 8.49% NHPC Ltd NCD (MD 26/11/2021) (SR S1) 8.75% HDFC Ltd NCD (MD 26/11/2021) (SR S1) 8.75% HDFC Ltd NCD (04/03/2021)(Series P-002) (Put Opt 14/0 8.38608%Indiabulls Housing Finance Ltd NCD(15/03/2020)SI-017 7.17% NHAI NCD MD (23/12/2021) 9.90% HDFC Ltd. (MD 11/11/2021) 9.90% HDFC Ltd. (MD 11/11/2021) 9.60% LIC Housing Finance Ltd NCD (MD 07/03/2021) 8.10% NTPC Ltd NCD (MD 27/05/2021) SR 61 STRPP A 7.46% PNB Housing Finance Ltd NCD (MD 01/08/2021) 9.30% L & T Infra Debt Fund NCD (MD 26/06/2024) 8.93% Power Grid Corporation of India Ltd NCD (MD 20/10/2021 7.89% Can Fin Homes Ltd. NCD MD (18/05/2022) Series 6	1.52 1.49 1.39 1.35 1.34 1.18 1.16 1.13 1.04 0.90 0.88 0.87 0.85 0.82 0.64 0.62 0.62
9.75% Larsen & Toubro Ltd NCD (MD 11/04/2022) Stepup Forrati LIC Housing Finance Ltd. ZCB Opt-1 (MD 25/03/2021) 9.61% Power Finance Corporation Ltd (MD 29/06/2021) Rural Electrification Corpn Ltd ZCB (MD 15/12/2020) 8.39% NABARD NCD (MD 19/07/2021) Series 19D 8.49% NHPC Ltd NCD (MD 26/11/2021) (SR S1) 8.75% HDFC Ltd NCD (04/03/2021)(Series P-002) (Put Opt 14/0 8.38608%Indiabulls Housing Finance Ltd NCD(15/03/2020)SI-017 7.17% NHAI NCD MD (23/12/2021) 9.90% HDFC Ltd. (MD 11/11/2021) 9.90% HDFC Ltd. (MD 11/11/2021) 9.90% HDFC Ltd. (MD 11/1/2021) 8.10% NTPC Ltd NCD (MD 27/05/2021) SR 61 STRPP A 7.46% PNB Housing Finance Ltd NCD (MD 05/09/2022) 9.36% Power Finance Corpn. Ltd. NCD (MD 01/08/2021) 9.30% L & T Infra Debt Fund NCD Opt:2 (MD 26/06/2024) 8.93% Power Grid Corporation of India Ltd NCD (MD 20/10/2021 7.89% Can Fin Homes Ltd. NCD MD (18/05/2022) Series 6 9.15% Axis Bank NCD (MD 31/12/2022)	1.52 1.49 1.39 1.35 1.34 1.18 1.16 1.13 1.04 0.90 0.88 0.87 0.85 0.82 0.64 0.62 0.62 0.62 0.61
9.75% Larsen & Toubro Ltd NCD (MD 11/04/2022) Stepup Forrati LIC Housing Finance Ltd. ZCB Opt-1 (MD 25/03/2021) 9.61% Power Finance Corporation Ltd (MD 29/06/2021) Rural Electrification Corpn Ltd ZCB (MD 15/12/2020) 8.39% NABARD NCD (MD 19/07/2021) Series 19D 8.49% NHPC Ltd NCD (MD 26/11/2021) (SR S1) 8.75% HDFC Ltd NCD (04/03/2021) (Series P-002) (Put Opt 14/0 8.38608%Indiabulls Housing Finance Ltd NCD (15/03/2020)SI-017 7.17% NHAI NCD MD (23/12/2021) 9.90% HDFC Ltd. (MD 11/11/2021) 9.60% LIC Housing Finance Ltd NCD (MD 07/03/2021) 8.10% NTPC Ltd. (MD 11/11/2021) 9.60% LIC Housing Finance Ltd NCD (MD 07/03/2021) 9.36% Power Finance Corpn. Ltd. NCD (MD 01/08/2021) 9.36% Power Finance Corpn. Ltd. NCD (MD 05/09/2022) 9.36% Foreir Corporation of India NCD (MD 26/06/2024) 8.93% Power Grid Corporation of India Ltd NCD (MD 20/10/2021 7.89% Can Fin Homes Ltd. NCD MD (18/05/2022) Series 6 9.15% Axis Bank NCD (MD 31/12/2022) 9.30% LIC Housing Finance Ltd NCD (MD 14/09/2022)	1.52 1.49 1.39 1.35 1.34 1.18 1.18 1.13 1.04 0.90 0.88 0.87 0.85 0.82 0.64 0.62 0.62 0.62 0.62 0.61 0.60
9.75% Larsen & Toubro Ltd NCD (MD 11/04/2022) Stepup Forrati LIC Housing Finance Ltd. ZCB Opt-1 (MD 25/03/2021) 9.61% Power Finance Corporation Ltd (MD 29/06/2021) Rural Electrification Corpn Ltd ZCB (MD 15/12/2020) 8.39% NABARD NCD (MD 19/07/2021) Series 19D 8.49% NHPC Ltd NCD (MD 26/11/2021) (SR S1) 8.75% HDFC Ltd NCD (04/03/2021)(Series P-002) (Put Opt 14/0 8.38608%Indiabulls Housing Finance Ltd NCD(15/03/2020)SI-017 7.17% NHAI NCD MD (23/12/2021) 9.90% HDFC Ltd. (MD 11/11/2021) 9.90% HDFC Ltd. (MD 11/11/2021) 9.90% HDFC Ltd. (MD 11/1/2021) 8.10% NTPC Ltd NCD (MD 27/05/2021) SR 61 STRPP A 7.46% PNB Housing Finance Ltd NCD (MD 05/09/2022) 9.36% Power Finance Corpn. Ltd. NCD (MD 01/08/2021) 9.30% L & T Infra Debt Fund NCD Opt:2 (MD 26/06/2024) 8.93% Power Grid Corporation of India Ltd NCD (MD 20/10/2021 7.89% Can Fin Homes Ltd. NCD MD (18/05/2022) Series 6 9.15% Axis Bank NCD (MD 31/12/2022)	1.52 1.49 1.39 1.35 1.34 1.18 1.16 1.13 1.04 0.90 0.88 0.87 0.85 0.82 0.64 0.62 0.62 0.62 0.61
9.75% Larsen & Toubro Ltd NCD (MD 11/04/2022) Stepup Forrati LIC Housing Finance Ltd. ZCB Opt-1 (MD 25/03/2021) 9.61% Power Finance Corporation Ltd (MD 29/06/2021) Rural Electrification Corpn Ltd ZCB (MD 15/12/2020) 8.39% NABARD NCD (MD 19/07/2021) Series 19D 8.49% NHPC Ltd NCD (MD 26/11/2021) (SR S1) 8.75% HDFC Ltd NCD (04/03/2021) (Series P-002) (Put Opt 14/0 8.38608%Indiabulls Housing Finance Ltd NCD (15/03/2020)SI-017 7.17% NHAI NCD MD (23/12/2021) 9.90% HDFC Ltd. (MD 11/11/2021) 9.60% LIC Housing Finance Ltd NCD (MD 07/03/2021) 8.10% NTPC Ltd. (MD 11/11/2021) 9.60% LIC Housing Finance Ltd NCD (MD 07/03/2021) 9.36% Power Finance Corpn. Ltd. NCD (MD 01/08/2021) 9.36% Power Finance Corpn. Ltd. NCD (MD 05/09/2022) 9.36% Foreir Corporation of India NCD (MD 26/06/2024) 8.93% Power Grid Corporation of India Ltd NCD (MD 20/10/2021 7.89% Can Fin Homes Ltd. NCD MD (18/05/2022) Series 6 9.15% Axis Bank NCD (MD 31/12/2022) 9.30% LIC Housing Finance Ltd NCD (MD 14/09/2022)	1.52 1.49 1.39 1.35 1.34 1.18 1.16 1.13 1.04 0.90 0.88 0.87 0.85 0.82 0.64 0.62 0.62 0.62 0.62 0.61 0.60 0.60
9.75% Larsen & Toubro Ltd NCD (MD 11/04/2022) Stepup Forrati LIC Housing Finance Ltd. ZCB Opt-1 (MD 25/03/2021) 9.61% Power Finance Corporation Ltd (MD 29/06/2021) Rural Electrification Corpn Ltd ZCB (MD 15/12/2020) 8.39% NABARD NCD (MD 19/07/2021) Series 19D 8.49% NHPC Ltd NCD (MD 26/11/2021) (Sr S1) 8.75% HDPC Ltd NCD (MD 26/11/2021) (Sr S1) 8.38608%Indiabulls Housing Finance Ltd NCD(15/03/2020)SI-017 7.17% NHAI NCD MD (23/12/2021) 9.90% HDPC Ltd. (ND 11/11/2021) 9.60% LIC Housing Finance Ltd NCD (MD 07/03/2021) 8.10% NTPC Ltd NCD (MD 27/05/2021) SR 61 STRPP A 7.46% PNB Housing Finance Ltd NCD (MD 01/08/2021) 9.36% Power Finance Corpn. Ltd. NCD (MD 01/08/2021) 9.35% Fower Finance Corpn. Ltd. NCD (MD 05/09/2022) 9.30% L T Infra Debt Fund NCD 0pt:2 (MD 26/06/2024) 8.93% Power Grid Corporation of India Ltd NCD (MD 20/10/2021 7.89% Can Fin Homes Ltd. NCD MD (18/05/2022) Series 6 9.15% Axis Bank NCD (MD 31/12/2022) 9.30% LIC Housing Finance Ltd NCD (MD 14/09/2022) 9.30% LIC Housing Finance Ltd NCD (MD 26/12/2021) 9.55% Power Grid Corporation NCD (MD 26/12/2021)	1.52 1.49 1.39 1.35 1.34 1.18 1.18 1.13 1.04 0.90 0.88 0.87 0.85 0.82 0.64 0.62 0.62 0.62 0.62 0.61 0.60
9.75% Larsen & Toubro Ltd NCD (MD 11/04/2022) Stepup Forrati LIC Housing Finance Ltd. ZCB Opt-1 (MD 25/03/2021) 9.61% Power Finance Corporation Ltd (MD 29/06/2021) Rural Electrification Corpn Ltd ZCB (MD 15/12/2020) 8.39% NABARD NCD (MD 19/07/2021) Series 19D 8.49% NHPC Ltd NCD (MD 26/11/2021) (Sr S1) 8.45% HDPC Ltd. NCD (04/03/2021) (Series P-002) (Put Opt 14/0 8.38608%Indiabulls Housing Finance Ltd NCD(15/03/2020)SI-017 7.17% NHAI NCD MD (23/12/2021) 9.90% HDPC Ltd. (MD 11/11/2021) 9.60% LIC Housing Finance Ltd NCD (MD 07/03/2021) 8.10% NTPC Ltd NCD (MD 27/05/2021) SR 61 STRPP A 7.46% PNB Housing Finance Ltd NCD (MD 01/08/2021) 9.35% Power Finance Corpn. Ltd. NCD (MD 05/09/2022) 9.30% L & T Infra Debt Fund NCD Opt.2 (MD 26/06/2024) 8.93% Power Grid Corporation of India Ltd NCD (MD 20/10/2021 7.89% Can Fin Homes Ltd. NCD MD (18/05/2022) Series 6 9.15% Axis Bank NCD (MD 31/12/2022) 9.30% LIC Housing Finance Ltd NCD (MD 14/09/2022) 9.30% LIC Housing Finance Ltd NCD (MD 14/09/2022) 9.30% LIC Housing Finance Ltd NCD (MD 14/09/2022) 9.30% LIC Housing Finance Ltd NCD MD (18/05/2022) Series 6 9.15% Axis Bank NCD (MD 31/12/2022) 9.30% LIC Housing Finance Ltd NCD (MD 14/09/2022) 9.30% LIC Housing Finance Ltd NCD (MD 14/09/2022) 9.30% LIC Housing Finance Ltd NCD (MD 16/03/2026) Call	1.52 1.49 1.39 1.35 1.34 1.18 1.16 1.13 1.04 0.90 0.88 0.87 0.85 0.82 0.64 0.62 0.62 0.62 0.62 0.61 0.60 0.60
9.75% Larsen & Toubro Ltd NCD (MD 11/04/2022) Stepup Forrati LIC Housing Finance Ltd. ZCB Opt-1 (MD 25/03/2021) 9.61% Power Finance Corporation Ltd (MD 29/06/2021) Rural Electrification Corp Ltd ZCB (MD 15/12/2020) 8.39% NABARD NCD (MD 19/07/2021) Series 19D 8.49% NHPC Ltd NCD (MD 26/11/2021) (SR S1) 8.75% HDFC Ltd. NCD (04/03/2021)(Series P-002) (Put Opt 14/0 8.38608%Indiabulls Housing Finance Ltd NCD(15/03/2020)SI-017 7.17% NHAI NCD MD (23/12/2021) 9.60% LIC Housing Finance Ltd NCD (MD 07/03/2021) 8.10% NTPC Ltd. NCD (MD 27/05/2021) SR 61 STRPP A 7.46% PNB Housing Finance Ltd NCD (MD 07/03/2021) 9.15% Export Import Bank of India NCD (MD 01/08/2021) 9.30% L & T Infra Debt Fund NCD Opt:2 (MD 26/0202) 9.30% L & T Infra Debt Fund NCD Opt:2 (MD 26/02024) 8.93% Power Grid Corporation of India Ltd NCD (MD 20/10/2021 7.89% Can Fin Homes Ltd. NCD MD (18/05/2022) Series 6 9.15% Axis Bank NCD (MD 31/12/2022) 9.30% L St Bank of India NCD (MD 16/03/2022) 9.25% Power Grid Corporation NCD (MD 26/12/2021) 9.25% Power Grid Corporation NCD (MD 26/12/2021) 9.25% Fower Grid Corporation NCD (MD 26/12/2021) 9.25% Power Grid Corporation NCD (MD 16/03/2026) Call 16/03/202 8.64% IRFC NCD (MD 17/05/2021) (Series 52 B)	1.52 1.49 1.39 1.35 1.34 1.18 1.16 1.13 1.04 0.90 0.88 0.87 0.85 0.82 0.64 0.62 0.62 0.62 0.62 0.62 0.62 0.62 0.62 0.60 0.59 0.58
9.75% Larsen & Toubro Ltd NCD (MD 11/04/2022) Stepup Forrati LLC Housing Finance Ltd. ZCB Opt-1 (MD 25/03/2021) 9.61% Power Finance Corporation Ltd (MD 29/06/2021) Rural Electrification Corpn Ltd ZCB (MD 15/12/2020) 8.39% NABARD NCD (MD 19/07/2021) Series 19D 8.49% NHPC Ltd NCD (MD 26/11/2021) (SR S1) 8.75% HDFC Ltd NCD (04/03/2021)(Series P-002) (Put Opt 14/0 8.38608%Indiabulls Housing Finance Ltd NCD(15/03/2020)SI-017 7.17% NHAI NCD MD (23/12/2021) 9.90% HDFC Ltd. (MD 11/11/2021) 9.90% HDFC Ltd. (MD 11/11/2021) 9.60% LIC Housing Finance Ltd NCD (MD 07/03/2021) 8.10% NTPC Ltd NCD (MD 27/05/2021) SR 61 STRPP A 7.46% PNB Housing Finance Ltd NCD (MD 01/08/2021) 9.30% L& T Infra Debt Fund NCD Opt:2 (MD 26/06/2024) 8.93% Power Grid Corporation of India Ltd NCD (MD 20/10/2021 7.89% Can Fin Homes Ltd. NCD MD (18/05/2022) Series 6 9.15% Axis Bank NCD (MD 31/12/2022) 9.30% L LC Housing Finance Ltd NCD (MD 14/09/2022) 9.30% L B Homes Ltd. NCD MD (18/05/2022) Series 6 9.15% Axis Bank NCD (MD 31/12/2021) 9.95% State Bank of India NCD (MD 16/03/2026) Call 16/03/202 8.64% IRFC NCD (MD 17/05/2021) (Series 52 B) 9.15% Export Import Bank of India NCD (MD 25/02/2021)	1.52 1.49 1.39 1.35 1.34 1.18 1.16 1.13 1.04 0.90 0.88 0.87 0.85 0.82 0.64 0.62 0.62 0.62 0.62 0.62 0.62 0.62 0.62 0.62 0.62 0.62 0.62 0.59 0.58 0.58
9.75% Larsen & Toubro Ltd NCD (MD 11/04/2022) Stepup Forrati LLC Housing Finance Ltd. ZCB Opt-1 (MD 25/03/2021) 9.61% Power Finance Corporation Ltd (MD 29/06/2021) Rural Electrification Corpn Ltd ZCB (MD 15/12/2020) 8.39% NABARD NCD (MD 19/07/2021) Series 19D 8.49% NHPC Ltd NCD (MD 26/11/2021) (SR S1) 8.75% HDFC Ltd NCD (MD 26/11/2021) (SR S1) 8.75% HDFC Ltd. NCD (04/03/2021)(Series P-002) (Put Opt 14/0 8.38608%Indiabulls Housing Finance Ltd NCD(15/03/2020)SI-017 7.17% NHAI NCD MD (23/12/2021) 9.90% HDFC Ltd. (MD 11/11/2021) 9.90% HDFC Ltd. (MD 11/1/2021) 9.90% HDFC Ltd. (MD 11/1/2021) 9.36% Power Finance Ltd NCD (MD 07/03/2021) 8.10% NTPC Ltd NCD (MD 27/05/2021) SR 61 STRPP A 7.46% PNB Housing Finance Ltd NCD (MD 01/08/2021) 9.36% Power Finance Corpn. Ltd. NCD (MD 01/08/2021) 9.36% Power Grid Corporation of India Ltd NCD (MD 20/10/2021 7.89% Can Fin Homes Ltd. NCD MD (18/05/2022) Series 6 9.15% Axis Bank NCD (MD 31/12/2022) 9.30% LLC Housing Finance Ltd NCD (MD 14/09/2022) 9.35% State Bank of India NCD (MD 14/09/2022) 9.35% State Bank of India NCD (MD 16/03/2026) Call 16/03/202 8.64% IRFC NCD (MD 17/05/2021) (Series 52 B) 9.15% Export Import Bank of India NCD (MD 25/02/2021) 8.7110% HDB Financial Services Limited NCD (MD	1.52 1.49 1.39 1.35 1.34 1.18 1.16 1.13 1.04 0.90 0.88 0.87 0.85 0.82 0.64 0.62 0.62 0.62 0.62 0.62 0.62 0.62 0.62 0.60 0.59 0.58
9.75% Larsen & Toubro Ltd NCD (MD 11/04/2022) Stepup Forrati LLC Housing Finance Ltd. ZCB Opt-1 (MD 25/03/2021) 9.61% Power Finance Corporation Ltd (MD 29/06/2021) Rural Electrification Corpn Ltd ZCB (MD 15/12/2020) 8.39% NABARD NCD (MD 19/07/2021) Series 19D 8.49% NHPC Ltd NCD (MD 26/11/2021) (SR S1) 8.75% HDPC Ltd NCD (04/03/2021) (Series P-002) (Put Opt 14/0 8.38608%Indiabulls Housing Finance Ltd NCD(15/03/2020)SI-017 7.17% NHAI NCD MD (23/12/2021) 9.90% HDFC Ltd. (MD 11/11/2021) 9.90% HDFC Ltd. (MD 11/11/2021) 9.60% LLC Housing Finance Ltd NCD (MD 07/03/2021) 8.10% NTPC Ltd NCD (MD 27/05/2021) SR 61 STRPP A 7.46% PNB Housing Finance Ltd NCD (MD 01/08/2021) 9.36% Power Finance Corpn. Ltd. NCD (MD 01/08/2021) 9.36% Power Finance Corpn. Ltd. NCD (MD 05/09/2022) 9.30% L & T Infra Debt Fund NCD Opt:2 (MD 26/06/2024) 8.93% Power Grid Corporation of India Ltd NCD (MD 20/10/2021 7.89% Can Fin Homes Ltd. NCD MD (18/05/2022) Series 6 9.15% Axis Bank NCD (MD 31/12/2022) 9.30% LLC Housing Finance Ltd NCD (MD 14/09/2022) 9.30% LLC Housing Finance Ltd NCD (MD 14/09/2022) 9.35% State Bank of India NCD (MD 16/03/2026) Call 16/03/202 8.64% IRFC NCD (MD 17/05/2021) (Series 52 B) 9.15% Export Import Bank of India NCD (MD 25/02/2021) 8.7110% HDB Financial Services Limited NCD (MD 18/02/2021)	1.52 1.49 1.39 1.35 1.34 1.18 1.16 1.13 1.04 0.90 0.88 0.87 0.85 0.82 0.64 0.62 0.62 0.62 0.62 0.62 0.62 0.62 0.62 0.62 0.62 0.62 0.62 0.62 0.58 0.58
9.75% Larsen & Toubro Ltd NCD (MD 11/04/2022) Stepup Forrati LLC Housing Finance Ltd. ZCB Opt-1 (MD 25/03/2021) 9.61% Power Finance Corporation Ltd (MD 29/06/2021) Rural Electrification Corpn Ltd ZCB (MD 15/12/2020) 8.39% NABARD NCD (MD 19/07/2021) Series 19D 8.49% NHPC Ltd NCD (MD 26/11/2021) (SR S1) 8.49% NHPC Ltd NCD (MD 26/11/2021) (SR S1) 8.38608%Indiabulls Housing Finance Ltd NCD(15/03/2020)SI-017 7.17% NHAI NCD MD (23/12/2021) 9.90% HDFC Ltd. NCD (MD 23/12/2021) 9.90% HDFC Ltd. (MD 11/11/2021) 9.90% HDFC Ltd. (MD 11/11/2021) 9.60% LLC Housing Finance Ltd NCD (MD 07/03/2021) 8.10% NTPC Ltd. NCD (MD 27/05/2021) SR 61 STRPP A 7.46% PNB Housing Finance Ltd NCD (MD 01/08/2021) 9.36% Power Finance Corpn. Ltd. NCD (MD 01/08/2021) 9.35% Export Import Bank of India NCD (MD 05/09/2022) 9.30% L & T Infra Debt Fund NCD 0pt:2 (MD 26/06/2024) 8.93% Power Grid Corporation of India Ltd NCD (MD 20/10/2021 7.89% Can Fin Homes Ltd. NCD MD (18/05/2022) Series 6 9.15% Axis Bank NCD (MD 31/12/2022) 9.30% L1C Housing Finance Ltd NCD (MD 14/09/2022) 9.25% Power Grid Corporation NCD (MD 26/12/2021) 9.55% State Bank of India NCD (MD 14/09/2022) 9.25% Nower Grid Corporation NCD (MD 26/12/2021) 9.55% State Bank of India NCD (MD 16/03/2026) Call 16/03/202 8.64% IRFC NCD (MD 17/05/2021) (Series 52 B) 9.15% Export Import Bank of India NCD (MD 25/02/2021) 8.71110% HDB Financial Services Limited NCD (MD 18/02/2021) 8.40% Larsen & Toubro Ltd NCD (MD 24/09/2020)	1.52 1.49 1.39 1.35 1.34 1.18 1.16 1.13 1.04 0.90 0.88 0.87 0.85 0.82 0.64 0.62 0.62 0.62 0.62 0.62 0.62 0.62 0.62 0.62 0.62 0.62 0.62 0.59 0.58 0.58
9.75% Larsen & Toubro Ltd NCD (MD 11/04/2022) Stepup Forrati LLC Housing Finance Ltd. ZCB Opt-1 (MD 25/03/2021) 9.61% Power Finance Corporation Ltd (MD 29/06/2021) Rural Electrification Corpn Ltd ZCB (MD 15/12/2020) 8.39% NABARD NCD (MD 19/07/2021) Series 19D 8.49% NHPC Ltd NCD (MD 26/11/2021) (Series 19D 8.49% NHPC Ltd NCD (MD 26/11/2021) (Series 19D 8.49% NHPC Ltd NCD (04/03/2021) (Series P-002) (Put Opt 14/0 8.38608%Indiabulls Housing Finance Ltd NCD(15/03/2020)SI-017 7.17% NHAI NCD MD (23/12/2021) 9.60% HDFC Ltd. (MD 11/11/2021) 9.60% LLC Housing Finance Ltd NCD (MD 07/03/2021) 8.10% NTPC Ltd NCD (MD 27/05/2021) SR 61 STRPP A 7.46% PNB Housing Finance Ltd NCD (MD 01/08/2021) 9.36% Power Finance Corpn. Ltd. NCD (MD 05/09/2022) 9.30% L & T Infra Debt Fund NCD Opt-2 (MD 26/06/2024) 8.93% Power Grid Corporation of India Ltd NCD (MD 20/10/2021 7.89% Can Fin Homes Ltd. NCD MD (18/05/2022) Series 6 9.15% Axis Bank NCD (MD 31/12/202) 9.30% LLC Housing Finance Ltd NCD (MD 14/09/2022) 9.35% State Bank of India NCD (MD 14/09/2022) 9.25% Power Grid Corporation NCD (MD 14/09/2022) 9.25% Power Grid Corporation NCD (MD 26/12/2021) 9.55% State Bank of India NCD (MD 14/09/2022) 9.25% Power Grid Corporation NCD (MD 26/12/2021) 9.55% State Bank of India NCD (MD 16/03/2026) Call 16/03/202 8.64% IRFC NCD (MD 17/05/2021) (Series 52 B) 9.15% Export Import Bank of India NCD (MD 25/02/2021) 8.7110% HDB Financial Services Limited NCD (MD 18/02/2021) 8.40% Larsen & Toubro Ltd NCD (MD 24/09/2020) 9.02% Rural Electrification Corpn. Ltd. NCD (MD	1.52 1.49 1.39 1.35 1.34 1.18 1.16 1.13 1.04 0.90 0.88 0.87 0.85 0.82 0.64 0.62 0.62 0.62 0.62 0.62 0.62 0.62 0.62 0.62 0.62 0.62 0.62 0.62 0.58 0.58
9.75% Larsen & Toubro Ltd NCD (MD 11/04/2022) Stepup Forrati LIC Housing Finance Ltd. ZCB Opt-1 (MD 25/03/2021) 9.61% Power Finance Corporation Ltd (MD 29/06/2021) Rural Electrification Corp Ltd ZCB (MD 15/12/2020) 8.39% NABARD NCD (MD 19/07/2021) Series 19D 8.49% NHPC Ltd NCD (MD 26/11/2021) (SR S1) 8.75% HDFC Ltd. NCD (04/03/2021)(Series P-002) (Put Opt 14/0 8.38608%Indiabulls Housing Finance Ltd NCD(15/03/2020)SI-017 7.17% NHAI NCD MD (23/12/2021) 9.60% LIC Housing Finance Ltd NCD (MD 07/03/2021) 8.10% NTPC Ltd. NCD (MD 27/05/2021) SR 61 STRPP A 7.46% PNB Housing Finance Ltd NCD (MD 07/03/2021) 9.15% Export Import Bank of India NCD (MD 01/08/2021) 9.30% L & T Infra Debt Fund NCD Opt:2 (MD 26/0202) 9.30% L & T Infra Debt Fund NCD Opt:2 (MD 26/0202) 9.30% L & T Infra Debt Fund NCD MD 14/09/2022) 9.30% L & T Infra Debt Fund NCD MD 14/09/2022) 9.30% L & T Infra Debt Fund NCD MD 16/03/2021) 9.55% State Bank of India NCD (MD 16/03/2026) Call 16/03/202 8.64% IRFC NCD (MD 17/05/2021) (Series 52 B) 9.15% Export Import Bank of India NCD (MD 25/02/2021) 8.40% Larsen & Toubro Ltd NCD (MD 24/09/2022) 9.25% Power Grid Corporation NCD (MD 25/02/2021) 9.35% State Bank of India NCD (MD 25/02/2021) 9.35% Export Import Bank of India NCD (MD 25/02/2021) 8.64% IRFC NCD (MD 17/05/2021) (Series 52 B) 9.15% Export Import Bank of India NCD (MD 25/02/2021) 8.40% Larsen & Toubro Ltd NCD (MD 24/09/2020) 9.02% Rural Electrification Corpn. Ltd. NCD (MD 19/11/2022)	1.52 1.49 1.39 1.35 1.34 1.18 1.16 1.13 1.04 0.90 0.88 0.87 0.85 0.82 0.62 0.62 0.62 0.62 0.62 0.62 0.62 0.62 0.62 0.62 0.62 0.62 0.62 0.62 0.62 0.62 0.62 0.62 0.62 0.59 0.58 0.58 0.58 0.54 0.47
 9.75% Larsen & Toubro Ltd NCD (MD 11/04/2022) Stepup Forrati LIC Housing Finance Ltd. ZCB Opt-1 (MD 25/03/2021) 9.61% Power Finance Corporation Ltd (MD 29/06/2021) Rural Electrification Corpn Ltd ZCB (MD 15/12/2020) 8.39% NABARD NCD (MD 19/07/2021) Series 19D 8.49% NHPC Ltd NCD (MD 26/11/2021) (SR S1) 8.75% HDFC Ltd NCD (00 26/11/2021) (SR S1) 8.75% HDFC Ltd. NCD (04/03/2021)(Series P-002) (Put Opt 14/0 8.38608%Indiabulls Housing Finance Ltd NCD(15/03/2020)SI-017 7.17% NHAI NCD MD (23/12/2021) 9.90% HDFC Ltd. (MD 11/11/2021) 9.90% HDFC Ltd. (MD 11/11/2021) 9.60% LIC Housing Finance Ltd NCD (MD 07/03/2021) 8.10% NTPC Ltd NCD (MD 27/05/2021) SR 61 STRPP A 7.46% PNB Housing Finance Ltd NCD (MD 01/08/2021) 9.30% L & T Infra Debt Fund NCD Opt:2 (MD 26/06/2024) 8.93% Power Grid Corporation of India Ltd NCD (MD 20/10/2021 7.89% Can Fin Homes Ltd. NCD MD (18/05/2022) Series 6 9.15% Axis Bank NCD (MD 31/12/202) 9.25% Power Grid Corporation NCD (MD 16/03/2026) Call 16/03/202 8.64% IRFC NCD (MD 17/05/2021) (Series 52 B) 9.15% Export Import Bank of India NCD (MD 25/02/2021) 8.7110% HDB Financial Services Limited NCD (MD 18/02/2021) 8.40% Larsen & Toubro Ltd NCD (MD 24/09/2020) 9.02% Rural Electrification Corpn. Ltd. NCD (MD 19/11/2022) 9.35% Power Grid Corporation NCD (MD 24/09/2020) 9.02% Rural Electrification Corpn. Ltd. NCD (MD 19/11/2022) 9.35% Power Grid Corporation NCD (MD 24/09/2020) 9.02% Rural Electrification Corpn. Ltd. NCD (MD 19/11/2022) 9.35% Power Grid Corporation NCD (MD 24/09/2020) 9.35% Power Grid Corporation NCD (MD 24/09/2020) 9.35% Power Grid Corporation NCD (MD 24/09/2020) 	1.52 1.49 1.39 1.35 1.34 1.18 1.16 1.13 1.04 0.90 0.88 0.87 0.85 0.82 0.64 0.62 0.62 0.62 0.62 0.62 0.62 0.62 0.62 0.62 0.62 0.62 0.62 0.62 0.62 0.62 0.62 0.62 0.59 0.58 0.58 0.58 0.54 0.47 0.43
 9.75% Larsen & Toubro Ltd NCD (MD 11/04/2022) Stepup Forrati LIC Housing Finance Ltd. ZCB Opt-1 (MD 25/03/2021) 9.61% Power Finance Corporation Ltd (MD 29/06/2021) Rural Electrification Corpn Ltd ZCB (MD 15/12/2020) 8.39% NABARD NCD (MD 19/07/2021) Series 19D 8.49% NHPC Ltd NCD (MD 26/11/2021) (SR S1) 8.75% HDFC Ltd. NCD (04/03/2021)(Series P-002) (Put Opt 14/0 8.3660%/Indiabulls Housing Finance Ltd NCD(15/03/2020)SI-017 7.17% NHAI NCD MD (23/12/2021) 9.90% HDFC Ltd. (MD 11/11/2021) 9.90% HDFC Ltd. (MD 11/11/2021) 9.60% LIC Housing Finance Ltd NCD (MD 07/03/2021) 8.10% NTPC Ltd NCD (MD 27/05/2021) SR 61 STRPP A 7.46% PNB Housing Finance Ltd NCD (MD 01/08/2021) 9.30% La T Infra Debt Fund NCD Opt:2 (MD 26/06/2024) 8.93% Power Grid Corporation of India Ltd NCD (MD 20/10/2021 7.89% Can Fin Homes Ltd. NCD MD (18/05/2022) Series 6 9.15% Axis Bank NCD (MD 31/12/202) 9.30% L & T Infra Debt Fund NCD OM 14/09/2022) 9.25% Power Grid Corporation NCD (MD 16/03/2026) Call 16/03/202 8.64% IRFC NCD (MD 17/05/2021) (Series 52 B) 9.15% Export Import Bank of India NCD (MD 25/02/2021) 8.7110% HDB Financial Services Limited NCD (MD 18/02/2021) 8.40% Larsen & Toubro Ltd NCD (MD 24/09/2020) 9.02% Rural Electrification Corpn. Ltd. NCD (MD 19/11/2022) 9.35% Power Grid Corporation NCD (MD 24/09/2020) 9.35% Power Finance Corpn. Ltd. NCD (MD 24/07/2020) 	1.52 1.49 1.39 1.35 1.34 1.18 1.16 1.13 1.04 0.90 0.88 0.87 0.85 0.82 0.64 0.62 0.58 0.58 0.58 0.58 0.54 0.47 0.43 0.40 0.40 0.43 0.40 0.40 0.40 0.40 0.43 0.40
 9.75% Larsen & Toubro Ltd NCD (MD 11/04/2022) Stepup Forrati LIC Housing Finance Ltd. ZCB Opt-1 (MD 25/03/2021) 9.61% Power Finance Corporation Ltd (MD 29/06/2021) Rural Electrification Corpn Ltd ZCB (MD 15/12/2020) 8.39% NABARD NCD (MD 19/07/2021) Series 19D 8.49% NHPC Ltd NCD (MD 26/11/2021) (SR S1) 8.75% HDFC Ltd NCD (00 26/11/2021) (SR S1) 8.75% HDFC Ltd. NCD (04/03/2021)(Series P-002) (Put Opt 14/0 8.38608%Indiabulls Housing Finance Ltd NCD(15/03/2020)SI-017 7.17% NHAI NCD MD (23/12/2021) 9.90% HDFC Ltd. (MD 11/11/2021) 9.90% HDFC Ltd. (MD 11/11/2021) 9.60% LIC Housing Finance Ltd NCD (MD 07/03/2021) 8.10% NTPC Ltd NCD (MD 27/05/2021) SR 61 STRPP A 7.46% PNB Housing Finance Ltd NCD (MD 01/08/2021) 9.30% L & T Infra Debt Fund NCD Opt:2 (MD 26/06/2024) 8.93% Power Grid Corporation of India Ltd NCD (MD 20/10/2021 7.89% Can Fin Homes Ltd. NCD MD (18/05/2022) Series 6 9.15% Axis Bank NCD (MD 31/12/202) 9.25% Power Grid Corporation NCD (MD 16/03/2026) Call 16/03/202 8.64% IRFC NCD (MD 17/05/2021) (Series 52 B) 9.15% Export Import Bank of India NCD (MD 25/02/2021) 8.7110% HDB Financial Services Limited NCD (MD 18/02/2021) 8.40% Larsen & Toubro Ltd NCD (MD 24/09/2020) 9.02% Rural Electrification Corpn. Ltd. NCD (MD 19/11/2022) 9.35% Power Grid Corporation NCD (MD 24/09/2020) 9.02% Rural Electrification Corpn. Ltd. NCD (MD 19/11/2022) 9.35% Power Grid Corporation NCD (MD 24/09/2020) 9.02% Rural Electrification Corpn. Ltd. NCD (MD 19/11/2022) 9.35% Power Grid Corporation NCD (MD 24/09/2020) 9.35% Power Grid Corporation NCD (MD 24/09/2020) 9.35% Power Grid Corporation NCD (MD 24/09/2020) 	1.52 1.49 1.39 1.35 1.34 1.18 1.16 1.13 1.04 0.90 0.88 0.87 0.85 0.82 0.64 0.62 0.62 0.62 0.62 0.62 0.62 0.62 0.62 0.62 0.62 0.62 0.62 0.62 0.62 0.62 0.62 0.62 0.59 0.58 0.58 0.58 0.54 0.47 0.43

Figures in percentage (%)

9.35% Rural Electrification Corpn. Ltd. NCD (MD	
	0.34
15/06/2022) 8.95% LIC Housing Finance Ltd NCD (MD 15/09/2020)	0.32
9.18% Nuclear Power Corporation of India Limited (A)	
(MD 23/	0.32
9.25% Power Grid Corporation NCD (MD 26/12/2022) 9.10 L&T Shipbuilding Limited SR I Call 25/10/22 (MD	0.30
25/10/2	0.30
9.04% Export Import Bank of India NCD (MD 21/09/2022)	0.30
8.85% Power Grid Corpn. of India Ltd. NCD (MD	0.30
19/10/2022) 8.50% NHPC Ltd NCD SR-T STRRP D (MD 14/07/2022)	0.30
8.85% Power Grid Corpn. of India Ltd. NCD (MD	0.29
<u>19/10/2021)</u>	
9.64% Power Grid Corporation NCD (MD 31/05/2021) 9.30% Power Grid Corpn. of India Ltd. NCD (MD	0.29
28/06/2021)	0.29
7.93% Power Grid Corporation NCD (MD 20/05/2022) [F]	0.29
9.15% Export Import Bank of India NCD (MD 30/03/2021)	0.29
9.15% Export Import Bank of India NCD (MD 18/03/2021)	0.29
8.85% Bajaj Finance Limited NCD (MD 23/03/2021) (Series 159-	0.29
8.40% Power Grid Corporation NCD (MD 27/05/2021) [C]	0.29
6.93% Ultratech Cement Ltd NCD (MD 25/11/2021)	0.29
7.58% PNB Housing Finance Ltd NCD (MD 15/03/2021)	0.29
8.90% LIC Housing Finance Ltd NCD (10/08/2020)	0.29
8.50% IRFC NCD (MD 22/06/2020)	0.29
7.60% HDFC Ltd NCD-Series R 014 (MD 26/06/2020)	0.28
7.50% ICICI Home Finance Company Ltd NCD (MD	0.28
26/06/2020)	0.20
8.49% HDFC Ltd NCD (MD 27/04/20)	0.28
9.35% Power Grid Corporation NCD (MD 29/08/2021)	0.27
9.27% IRFC NCD (MD 10/05/2021)	0.26
9.18% Power Finance Corporation Ltd NCD (MD 15/04/2021)	0.26
8.36% Power Finance Corpn. Ltd. NCD (MD 04/09/2020)	0.23
9.90 HDFC Ltd. NCD (MD 10/06/2021)	0.20
8.60% ONGC Petro Additions Limited NCD (MD	0.18
11/03/2022) 9.15% Export Import Bank of India NCD (MD 08/03/2021)	0.17
7.17%Reliance Industries Ltd NCD PPD Series-D(MD	0.17
08/11/2022)	
6.70% IRFC NCD (MD 24/11/2021)	0.17
8.80% REC Ltd. 29/11/2020	0.16
9.50 HDFC Ltd. NCD (MD 04/07/2022)	0.15
V 411% Hower Frid Corporation NCD /MD 27/0E/2022) [E]	014
8.40% Power Grid Corporation NCD (MD 27/05/2023) [E]	0.14
10.10% Power Grid Corporation Ltd NCD (MD 12/06/2021)	0.14
10.10% Power Grid Corporation Ltd NCD (MD 12/06/2021) 9.75% Rural Electrification Corpn. Ltd. NCD (MD 11/11/2021) 8.70% Power Finance Corporation Ltd. NCD (MD	0.13
10.10% Power Grid Corporation Ltd NCD (MD 12/06/2021) 9.75% Rural Electrification Corpn. Ltd. NCD (MD 11/11/2021) 8.70% Power Finance Corporation Ltd. NCD (MD 14/05/2020)	0.13 0.13 0.13
10.10% Power Grid Corporation Ltd NCD (MD 12/06/2021) 9.75% Rural Electrification Corpn. Ltd. NCD (MD 11/11/2021) 8.70% Power Finance Corporation Ltd. NCD (MD 14/05/2020) 9.45% LIC Housing Finance Ltd NCD (MD 30/01/2022)	0.13 0.13 0.13 0.13 0.12
10.10% Power Grid Corporation Ltd NCD (MD 12/06/2021) 9.75% Rural Electrification Corpn. Ltd. NCD (MD 11/11/2021) 8.70% Power Finance Corporation Ltd. NCD (MD 14/05/2020) 9.45% LIC Housing Finance Ltd NCD (MD 30/01/2022) 9.70% Power Finance Corpn. Ltd. NCD (MD 09/06/2021)	0.13 0.13 0.13 0.12 0.12
10.10% Power Grid Corporation Ltd NCD (MD 12/06/2021) 9.75% Rural Electrification Corpn. Ltd. NCD (MD 11/11/2021) 8.70% Power Finance Corporation Ltd. NCD (MD 14/05/2020) 9.45% LIC Housing Finance Ltd NCD (MD 30/01/2022) 9.70% Power Finance Corpn. Ltd. NCD (MD 09/06/2021) 7.63% PNB Housing Finance Ltd NCD (MD 15/12/2020)	0.13 0.13 0.13 0.12 0.12 0.12 0.11
10.10% Power Grid Corporation Ltd NCD (MD 12/06/2021) 9.75% Rural Electrification Corpn. Ltd. NCD (MD 11/11/2021) 8.70% Power Finance Corporation Ltd. NCD (MD 14/05/2020) 9.45% LIC Housing Finance Ltd NCD (MD 30/01/2022) 9.70% Power Finance Corpn. Ltd. NCD (MD 09/06/2021) 7.63% PNB Housing Finance Ltd NCD (MD 15/12/2020) 8.80% HDFC Ltd. NCD (MD 18/06/2020)Series U-006	0.13 0.13 0.13 0.12 0.12 0.12 0.11 0.11
10.10% Power Grid Corporation Ltd NCD (MD 12/06/2021) 9.75% Rural Electrification Corpn. Ltd. NCD (MD 11/11/2021) 8.70% Power Finance Corporation Ltd. NCD (MD 14/05/2020) 9.45% LIC Housing Finance Ltd NCD (MD 30/01/2022) 9.70% Power Finance Corpn. Ltd. NCD (MD 09/06/2021) 7.63% PNB Housing Finance Ltd NCD (MD 15/12/2020)	0.13 0.13 0.13 0.12 0.12 0.12 0.11 0.11 0.11
10.10% Power Grid Corporation Ltd NCD (MD 12/06/2021) 9.75% Rural Electrification Corpn. Ltd. NCD (MD 11/11/2021) 8.70% Power Finance Corporation Ltd. NCD (MD 14/05/2020) 9.45% LIC Housing Finance Ltd NCD (MD 30/01/2022) 9.70% Power Finance Corpn. Ltd. NCD (MD 09/06/2021) 7.63% PNB Housing Finance Ltd NCD (MD 15/12/2020) 8.80% HDFC Ltd. NCD (MD 18/06/2020)Series U-006 7.40% GRUH Finance Ltd NCD (MD 30/09/20) F-010 9.20% Power Grid Corpn. of India Ltd. NCD (MD 12/03/2020)	0.13 0.13 0.13 0.12 0.12 0.12 0.11 0.11 0.11 0.11
10.10% Power Grid Corporation Ltd NCD (MD 12/06/2021) 9.75% Rural Electrification Corpn. Ltd. NCD (MD 11/11/2021) 8.70% Power Finance Corporation Ltd. NCD (MD 14/05/2020) 9.45% LIC Housing Finance Ltd NCD (MD 30/01/2022) 9.70% Power Finance Corpn. Ltd. NCD (MD 09/06/2021) 7.63% PNB Housing Finance Ltd NCD (MD 15/12/2020) 8.80% HDFC Ltd. NCD (MD 18/06/2020)Series U-006 7.40% GRUH Finance Ltd NCD (MD 30/09/20) F-010 9.20% Power Grid Corpn. of India Ltd. NCD (MD 12/03/2020) 9.29% LIC Housing Finance Ltd NCD (MD 05/07/2024)	0.13 0.13 0.13 0.12 0.12 0.12 0.11 0.11 0.11 0.11 0.11
10.10% Power Grid Corporation Ltd NCD (MD 12/06/2021) 9.75% Rural Electrification Corpn. Ltd. NCD (MD 11/11/2021) 8.70% Power Finance Corporation Ltd. NCD (MD 14/05/2020) 9.45% LIC Housing Finance Ltd NCD (MD 30/01/2022) 9.70% Power Finance Corpn. Ltd. NCD (MD 09/06/2021) 7.63% PNB Housing Finance Ltd NCD (MD 15/12/2020) 8.80% HDFC Ltd. NCD (MD 18/06/2020)Series U-006 7.40% GRUH Finance Ltd NCD (MD 30/09/20) F-010 9.20% Power Grid Corpn. of India Ltd. NCD (MD 12/2020) 9.29% LIC Housing Finance Ltd NCD (MD 05/07/2024) 7.4% IRFC NCD (MD 22/12/2020)	0.13 0.13 0.12 0.12 0.12 0.11 0.11 0.11 0.11 0.09 0.09
10.10% Power Grid Corporation Ltd NCD (MD 12/06/2021) 9.75% Rural Electrification Corpn. Ltd. NCD (MD 11/11/2021) 8.70% Power Finance Corporation Ltd. NCD (MD 14/05/2020) 9.45% LIC Housing Finance Ltd NCD (MD 30/01/2022) 9.70% Power Finance Corpn. Ltd. NCD (MD 09/06/2021) 7.63% PNB Housing Finance Ltd NCD (MD 15/12/2020) 8.80% HDFC Ltd. NCD (MD 18/06/2020)Series U-006 7.40% GRUH Finance Ltd NCD (MD 30/09/20) F-010 9.20% Power Grid Corpn. of India Ltd. NCD (MD 12/03/2020) 9.29% LIC Housing Finance Ltd NCD (MD 05/07/2024) 7.74% IRFC NCD (MD 22/12/2020) 8.35% LIC Housing Finance Ltd. NCD (MD 23/10/2020)	0.13 0.13 0.13 0.12 0.12 0.12 0.11 0.11 0.11 0.11 0.11
10.10% Power Grid Corporation Ltd NCD (MD 12/06/2021) 9.75% Rural Electrification Corpn. Ltd. NCD (MD 11/11/2021) 8.70% Power Finance Corporation Ltd. NCD (MD 14/05/2020) 9.45% LIC Housing Finance Ltd NCD (MD 30/01/2022) 9.70% Power Finance Corpn. Ltd. NCD (MD 09/06/2021) 7.63% PNB Housing Finance Ltd NCD (MD 15/12/2020) 8.80% HDFC Ltd. NCD (MD 18/06/2020)Series U-006 7.40% GRUH Finance Ltd NCD (MD 30/09/20) F-010 9.20% Power Grid Corpn. of India Ltd. NCD (MD 12/03/2020) 9.29% LIC Housing Finance Ltd NCD (MD 05/07/2024) 7.74% IRFC NCD (MD 22/12/2020) 8.35% LIC Housing Finance Ltd. NCD (MD 23/10/2020) 9.45% State Bank of India NCD (MD 16/03/2026) Call	0.13 0.13 0.12 0.12 0.12 0.11 0.11 0.11 0.11 0.09 0.09
10.10% Power Grid Corporation Ltd NCD (MD 12/06/2021) 9.75% Rural Electrification Corpn. Ltd. NCD (MD 11/11/2021) 8.70% Power Finance Corporation Ltd. NCD (MD 14/05/2020) 9.45% LIC Housing Finance Ltd NCD (MD 30/01/2022) 9.70% Power Finance Corpn. Ltd. NCD (MD 09/06/2021) 7.63% PNB Housing Finance Ltd NCD (MD 15/12/2020) 8.80% HDFC Ltd. NCD (MD 18/06/2020)Series U-006 7.40% GRUH Finance Ltd NCD (MD 30/09/20) F-010 9.20% Power Grid Corpn. of India Ltd. NCD (MD 12/03/2020) 9.29% LIC Housing Finance Ltd NCD (MD 05/07/2024) 7.74% IRFC NCD (MD 22/12/2020) 8.35% LIC Housing Finance Ltd. NCD (MD 23/10/2020)	0.13 0.13 0.13 0.12 0.12 0.12 0.11 0.11 0.11 0.11 0.09 0.09 0.09
10.10% Power Grid Corporation Ltd NCD (MD 12/06/2021) 9.75% Rural Electrification Corpn. Ltd. NCD (MD 11/11/2021) 8.70% Power Finance Corporation Ltd. NCD (MD 14/05/2020) 9.45% LIC Housing Finance Ltd NCD (MD 30/01/2022) 9.70% Power Finance Corpn. Ltd. NCD (MD 09/06/2021) 7.63% PNB Housing Finance Ltd NCD (MD 15/12/2020) 8.80% HDFC Ltd. NCD (MD 18/06/2020)Series U-006 7.40% GRUH Finance Ltd NCD (MD 30/09/20) F-010 9.20% Power Grid Corpn. of India Ltd. NCD (MD 12/03/2020) 9.29% LIC Housing Finance Ltd NCD (MD 05/07/2024) 7.74% IRFC NCD (MD 22/12/2020) 8.35% LIC Housing Finance Ltd. NCD (MD 16/03/2026) Call 16/03/202	0.13 0.13 0.12 0.12 0.12 0.11 0.11 0.11 0.11 0.09 0.09 0.09 0.09
10.10% Power Grid Corporation Ltd NCD (MD 12/06/2021) 9.75% Rural Electrification Corpn. Ltd. NCD (MD 11/11/2021) 8.70% Power Finance Corporation Ltd. NCD (MD 14/05/2020) 9.45% LIC Housing Finance Ltd NCD (MD 30/01/2022) 9.70% Power Finance Corporation Ltd. NCD (MD 09/06/2021) 7.63% PNB Housing Finance Ltd NCD (MD 15/12/2020) 8.80% HDFC Ltd. NCD (MD 18/06/2020)Series U-006 7.40% GRUH Finance Ltd NCD (MD 30/09/20) F-010 9.20% Power Grid Corpn. of India Ltd. NCD (MD 12/03/2020) 9.29% LIC Housing Finance Ltd NCD (MD 05/07/2024) 7.74% IRFC NCD (MD 22/12/2020) 8.35% LIC Housing Finance Ltd. NCD (MD 16/03/2026) Call 16/03/202 9.25% LIC Housing Finance Ltd NCD (MD 12/11/2022)	0.13 0.13 0.13 0.12 0.12 0.11 0.11 0.11 0.11 0.09 0.09 0.09 0.08 0.08
10.10% Power Grid Corporation Ltd NCD (MD 12/06/2021) 9.75% Rural Electrification Corpn. Ltd. NCD (MD 11/11/2021) 8.70% Power Finance Corporation Ltd. NCD (MD 14/05/2020) 9.45% LIC Housing Finance Ltd NCD (MD 30/01/2022) 9.70% Power Finance Corpn. Ltd. NCD (MD 09/06/2021) 7.63% PNB Housing Finance Ltd NCD (MD 15/12/2020) 8.80% HDFC Ltd. NCD (MD 18/06/2020)Series U-006 7.40% GRUH Finance Ltd NCD (MD 30/09/20) F-010 9.20% Power Grid Corpn. of India Ltd. NCD (MD 12/12/2020) 9.29% LIC Housing Finance Ltd NCD (MD 05/07/2024) 7.74% IRFC NCD (MD 22/12/2020) 8.35% LIC Housing Finance Ltd NCD (MD 13/02026) Call 16/03/202 9.25% LIC Housing Finance Ltd NCD (MD 12/11/2022) 10.10% Power Grid Corporation NCD (12/06/2022) 9.25% State Bank of India NCD (MD 12/11/2022) 10.10% Power Grid Corporation NCD (12/06/2022) 9.00% Export Import Bank of India NCD (MD 21/07/2020)	0.13 0.13 0.13 0.12 0.12 0.11 0.11 0.11 0.11 0.11 0.09 0.09 0.09
10.10% Power Grid Corporation Ltd NCD (MD 12/06/2021) 9.75% Rural Electrification Corpn. Ltd. NCD (MD 11/11/2021) 8.70% Power Finance Corporation Ltd. NCD (MD 14/05/2020) 9.45% LIC Housing Finance Ltd NCD (MD 30/01/2022) 9.70% Power Finance Corpn. Ltd. NCD (MD 09/06/2021) 7.63% PNB Housing Finance Ltd NCD (MD 15/12/2020) 8.80% HDFC Ltd. NCD (MD 18/06/2020)Series U-006 7.40% GRUH Finance Ltd NCD (MD 30/09/20) F-010 9.20% Power Grid Corpn. of India Ltd. NCD (MD 12/03/2020) 9.29% LIC Housing Finance Ltd NCD (MD 05/07/2024) 7.74% IRFC NCD (MD 22/12/2020) 8.35% LIC Housing Finance Ltd NCD (MD 16/03/2026) Call 16/03/202 9.25% LIC Housing Finance Ltd NCD (MD 12/11/2022) 10.10% Power Grid corporation NCD (12/06/2022) 9.25% LIC Housing Finance Ltd NCD (MD 12/11/2022) 10.10% Power Grid corporation NCD (12/06/2022) 9.25% HIC Housing Finance Ltd NCD (MD 12/11/2022) 10.10% Power Grid corporation NCD (12/06/2022) 9.00% Export Import Bank of India NCD (MD 07/02/2022) 8.79% HDFC Ltd NCD-Series 204 (MD 21/07/2020) 8.49% NTPC Ltd Bonus NCD Part Redemption MD	0.13 0.13 0.13 0.12 0.12 0.11 0.11 0.11 0.11 0.09 0.09 0.09 0.09
10.10% Power Grid Corporation Ltd NCD (MD 12/06/2021) 9.75% Rural Electrification Corpn. Ltd. NCD (MD 11/11/2021) 8.70% Power Finance Corporation Ltd. NCD (MD 14/05/2020) 9.45% LIC Housing Finance Ltd NCD (MD 30/01/2022) 9.70% Power Finance Corpn. Ltd. NCD (MD 09/06/2021) 7.63% PNB Housing Finance Ltd NCD (MD 15/12/2020) 8.80% HDFC Ltd. NCD (MD 18/06/2020)Series U-006 7.40% GRUH Finance Ltd NCD (MD 30/09/20) F-010 9.20% Power Grid Corpn. of India Ltd. NCD (MD 12/03/2020) 9.29% LIC Housing Finance Ltd NCD (MD 05/07/2024) 7.74% IRFC NCD (MD 22/12/2020) 8.35% LIC Housing Finance Ltd NCD (MD 16/03/2026) Call 16/03/202 9.25% LIC Housing Finance Ltd NCD (MD 12/11/2022) 10.10% Power Grid Corporation NCD (12/06/2022) 9.25% LIC Housing Finance Ltd NCD (MD 12/11/2022) 10.10% Power Grid Corporation NCD (12/06/2022) 9.25% LIC Housing Finance Ltd NCD (MD 12/11/2022) 10.10% Power Grid Corporation NCD (12/06/2022) 9.25% LIC Housing Finance Ltd NCD (MD 12/107/2020) 8.79% HDFC Ltd NCD-Series 204 (MD 21/07/2020) 8.49% NTFC Ltd Bonus NCD Part Redemption MD (25/03/2025) (FV	0.13 0.13 0.13 0.12 0.12 0.12 0.12 0.11 0.11 0.11 0.11
10.10% Power Grid Corporation Ltd NCD (MD 12/06/2021) 9.75% Rural Electrification Corpn. Ltd. NCD (MD 11/11/2021) 8.70% Power Finance Corporation Ltd. NCD (MD 14/05/2020) 9.45% LIC Housing Finance Ltd NCD (MD 30/01/2022) 9.70% Power Finance Corpn. Ltd. NCD (MD 09/06/2021) 7.63% PNB Housing Finance Ltd NCD (MD 15/12/2020) 8.80% HDFC Ltd. NCD (MD 18/06/2020)Series U-006 7.40% GRUH Finance Ltd NCD (MD 30/09/20) F-010 9.20% Power Grid Corpn. of India Ltd. NCD (MD 12/03/2020) 9.29% LIC Housing Finance Ltd NCD (MD 05/07/2024) 7.74% IRFC NCD (MD 22/12/2020) 8.35% LIC Housing Finance Ltd NCD (MD 16/3/2026) Call 16/03/202 9.25% LIC Housing Finance Ltd NCD (MD 12/11/2022) 10.10% Power Grid Corporation NCD (12/06/2022) 9.25% LIC Housing Finance Ltd NCD (MD 12/11/2022) 10.10% Power Grid Corporation NCD (12/06/2022) 9.20% Export Import Bank of India NCD (MD 07/02/2022) 8.49% NTPC Ltd NCD-Series 204 (MD 21/07/2020) 8.49% NTPC Ltd Bonus NCD Part Redemption MD (25/03/2025) (FV 8.49% L & T Infra Debt Fund Ltd NCD (MD 28/01/2025)	0.13 0.13 0.13 0.12 0.12 0.12 0.11 0.11 0.11 0.11 0.09 0.09 0.09 0.09
10.10% Power Grid Corporation Ltd NCD (MD 12/06/2021) 9.75% Rural Electrification Corpn. Ltd. NCD (MD 11/11/2021) 8.70% Power Finance Corporation Ltd. NCD (MD 14/05/2020) 9.45% LIC Housing Finance Ltd NCD (MD 30/01/2022) 9.70% Power Finance Corpn. Ltd. NCD (MD 09/06/2021) 7.63% PNB Housing Finance Ltd NCD (MD 15/12/2020) 8.80% HDFC Ltd. NCD (MD 18/06/2020)Series U-006 7.40% GRUH Finance Ltd NCD (MD 30/09/20) F-010 9.20% Power Grid Corpn. of India Ltd. NCD (MD 12/03/2020) 9.29% LIC Housing Finance Ltd NCD (MD 05/07/2024) 7.74% IRFC NCD (MD 22/12/2020) 8.35% LIC Housing Finance Ltd NCD (MD 16/03/2026) Call 16/03/202 9.25% LIC Housing Finance Ltd NCD (MD 12/11/2022) 10.10% Power Grid Corporation NCD (12/06/2022) 9.25% LIC Housing Finance Ltd NCD (MD 12/11/2022) 10.10% Power Grid Corporation NCD (12/06/2022) 9.25% LIC Housing Finance Ltd NCD (MD 07/02/2022) 8.49% HDFC Ltd NCD-Series 204 (MD 21/07/2020) 8.49% NTPC Ltd Bonus NCD Part Redemption MD (25/03/2025) (FV 8.49% L & T Infra Debt Fund Ltd NCD (MD 07/05/2020)	0.13 0.13 0.13 0.12 0.12 0.12 0.11 0.11 0.11 0.11 0.09 0.09 0.09 0.09
10.10% Power Grid Corporation Ltd NCD (MD 12/06/2021) 9.75% Rural Electrification Corpn. Ltd. NCD (MD 11/11/2021) 8.70% Power Finance Corporation Ltd. NCD (MD 14/05/2020) 9.45% LIC Housing Finance Ltd NCD (MD 30/01/2022) 9.70% Power Finance Corporation Ltd. NCD (MD 09/06/2021) 7.63% PNB Housing Finance Ltd NCD (MD 15/12/2020) 8.80% HDFC Ltd. NCD (MD 18/06/2020)Series U-006 7.40% GRUH Finance Ltd NCD (MD 30/09/20) F-010 9.20% Power Grid Corpn. of India Ltd. NCD (MD 12/03/2020) 9.29% LIC Housing Finance Ltd NCD (MD 05/07/2024) 7.74% IRFC NCD (MD 22/12/2020) 8.35% LIC Housing Finance Ltd NCD (MD 13/10/2020) 9.45% State Bank of India NCD (MD 16/03/2026) Call 16/03/202 9.25% LIC Housing Finance Ltd NCD (MD 12/11/2022) 10.10% Power Grid Corporation NCD (12/06/2022) 9.00% Export Import Bank of India NCD (MD 07/02/2022) 8.79% HDFC Ltd NCD-Series 204 (MD 21/07/2020) 8.49% NTPC Ltd Bonus NCD Part Redemption MD (25/03/2025) (FV 8.49% NTPC Ltd Bonus NCD Part Redemption MD (25/03/2025) (FV 8.49% L & T Infra Debt Fund Ltd NCD (MD 28/01/2025) 8.75% Reliance Industries Ltd NCD (MD 07/05	0.13 0.13 0.13 0.12 0.12 0.12 0.11 0.11 0.11 0.11 0.09 0.09 0.09 0.09
10.10% Power Grid Corporation Ltd NCD (MD 12/06/2021) 9.75% Rural Electrification Corpn. Ltd. NCD (MD 11/11/2021) 8.70% Power Finance Corporation Ltd. NCD (MD 14/05/2020) 9.45% LIC Housing Finance Ltd NCD (MD 30/01/2022) 9.70% Power Finance Corpn. Ltd. NCD (MD 09/06/2021) 7.63% PNB Housing Finance Ltd NCD (MD 15/12/2020) 8.80% HDFC Ltd. NCD (MD 18/06/2020)Series U-006 7.40% GRUH Finance Ltd NCD (MD 13/09/20) F-010 9.20% Power Grid Corpn. of India Ltd. NCD (MD 12/12/2020) 9.29% LIC Housing Finance Ltd NCD (MD 05/07/2024) 7.74% IRFC NCD (MD 22/12/2020) 8.35% LIC Housing Finance Ltd. NCD (MD 13/10/2020) 9.45% LIC Housing Finance Ltd NCD (MD 16/03/2026) Call 16/03/202 9.45% LIC Housing Finance Ltd NCD (MD 12/11/2022) 10.10% Power Grid Corporation NCD (12/06/2022) 9.45% LIC Housing Finance Ltd NCD (MD 12/11/2022) 10.10% Power Grid Corporation NCD (12/06/2022) 9.45% HDFC Ltd NCD-Series 204 (MD 21/07/2020) 8.49% NTPC Ltd Bonus NCD Part Redemption MD (25/03/2025) (FV 8.49% NTPC Ltd Bonus NCD Part Redemption MD (25/03/2025) (FV 8.49% L X T Infra Debt Fund Ltd NCD (MD 28/01/2025) 8.75% Reliance Industrise Ltd NCD (MD 07/05/2020) <tr< td=""><td>0.13 0.13 0.12 0.12 0.12 0.12 0.11 0.11 0.11 0.11</td></tr<>	0.13 0.13 0.12 0.12 0.12 0.12 0.11 0.11 0.11 0.11
10.10% Power Grid Corporation Ltd NCD (MD 12/06/2021) 9.75% Rural Electrification Corpn. Ltd. NCD (MD 11/11/2021) 8.70% Power Finance Corporation Ltd. NCD (MD 14/05/2020) 9.45% LIC Housing Finance Ltd NCD (MD 30/01/2022) 9.70% Power Finance Corporation Ltd. NCD (MD 09/06/2021) 7.63% PNB Housing Finance Ltd NCD (MD 15/12/2020) 8.80% HDFC Ltd. NCD (MD 18/06/2020)Series U-006 7.40% GRUH Finance Ltd NCD (MD 30/09/20) F-010 9.20% Power Grid Corpn. of India Ltd. NCD (MD 12/03/2020) 9.29% LIC Housing Finance Ltd NCD (MD 05/07/2024) 7.74% IRFC NCD (MD 22/12/2020) 8.35% LIC Housing Finance Ltd NCD (MD 13/10/2020) 9.45% State Bank of India NCD (MD 16/03/2026) Call 16/03/202 9.25% LIC Housing Finance Ltd NCD (MD 12/11/2022) 10.10% Power Grid Corporation NCD (12/06/2022) 9.00% Export Import Bank of India NCD (MD 07/02/2022) 8.79% HDFC Ltd NCD-Series 204 (MD 21/07/2020) 8.49% NTPC Ltd Bonus NCD Part Redemption MD (25/03/2025) (FV 8.49% NTPC Ltd Bonus NCD Part Redemption MD (25/03/2025) (FV 8.49% L & T Infra Debt Fund Ltd NCD (MD 28/01/2025) 8.75% Reliance Industries Ltd NCD (MD 07/05	0.13 0.13 0.13 0.12 0.12 0.12 0.11 0.11 0.11 0.11 0.09 0.09 0.09 0.09

0.60

Equity	14.62
HDFC Bank Limited	1.58
ICICI Bank Limited	1.46
Reliance Industries Limited	1.32
Housing Development Finance Corporation	1.08
ITC Limited	0.92
Infosys Limited	0.91
Kotak Mahindra Bank Limited	0.88
Larsen & Toubro Limited	0.71
Tata Consultancy Services Limited	0.70
Bajaj Finance Limited	0.54
Hindustan Unilever Limited	0.53
Asian Paints Limited	0.52
Bharti Airtel Limited	0.50
State Bank of India	0.49
Axis Bank Limited	0.45
Maruti Suzuki India Limited	0.32
NTPC Limited	0.32
Bajaj Auto Limited	0.30
GAIL (India) Limited	0.30
Dr Reddy Laboratories	0.28
Mahindra And Mahindra Limited	0.20
Oil And Natural Gas Corporation Limited	0.20
Lakshmi Vilas Bank Limited	0.13
MMI, Deposits, CBLO & Others	6.21
Aditya Birla Sun Life Liquid Fund - Direct Plan - Growth	1.98
TREP - 02 Mar 2020	1.61
Cash & Cash Equivalent	2.61

Pension Nourish Fund	
Government Securities	45.82
8.33% GOI 2026 (MD 09/07/2026)	19.21
8.28% GOI 2027 (MD 21/09/2027)	7.71
9.95% Food Corporation of India NCD (MD 07/03/2022)	6.25
7.50% GOI 2034 (10.08.2034)	6.20
8.30% GOI 2040 (MD 02/07/2040)	2.71
7.59% GOI 2026 (MD 11/01/2026)	2.41
8.24% GOI 2033 (MD 10/11/2033)	1.31
Corporate Debt	35.51
8.55% HDFC Ltd NCD (MD 27/03/2029)	8.89
8.40% Nuclear Power Corp of India Ltd (D) (MD 28/11/2028) SE	8.87
8.00% Reliance Jio Infocomm Limited NCD (MD 16/04/2023)	6.10
9.37% Power Finance Corporation Ltd NCD (MD 19/08/2024)	5.17
10.70% IRFC NCD (MD 11/09/2023)	3.99
9.15% Export Import Bank of India NCD (MD 05/09/2022)	2.48
8.49% NTPC Ltd Bonus NCD Part Redemption MD (25/03/2025) (FV	0.01
Equity	8.88

Equity	8.88
HDFC Bank Limited	1.17
Housing Development Finance Corporation	0.88
ICICI Bank Limited	0.80
Reliance Industries Limited	0.74
Infosys Limited	0.54
ITC Limited	0.45
Tata Consultancy Services Limited	0.44
Kotak Mahindra Bank Limited	0.44
Crompton Greaves Consumer Electricals Limited	0.33
Axis Bank Limited	0.33
Larsen & Toubro Limited	0.32
Asian Paints Limited	0.31
Bharti Airtel Limited	0.28
State Bank of India	0.21
Dr Reddy Laboratories	0.21
Bandhan Bank Ltd	0.20
Dabur India Limited	0.17
Mahindra And Mahindra Limited	0.16
Bajaj Finance Limited	0.16
ACC Limited	0.15
Maruti Suzuki India Limited	0.12
GAIL (India) Limited	0.11
Bajaj Finserv Limited	0.11
Ultratech Cement Limited	0.10
Majesco Limited	0.09
NTPC Limited	0.09

MMI, Deposits, CBLO & Others	9.79
TREP - 02 Mar 2020	6.89
Cash & Cash Equivalent	2.91
Pension Growth Fund	
Government Securities	43.39
7.50% GOI 2034 (10.08.2034)	12.83
7.59% GOI 2029 (MD 20/03/2029)	10.24
6.17% GOI (MD 15/07/2021)	8.65
8.24% GOI 2033 (MD 10/11/2033)	7.23
8.28% GOI 2027 (MD 21/09/2027)	1.26
8.17% GOI 2044 (MD 01/12/2044)	1.24
8.83% GOI 2023 (MD 25/11/2023)	1.08
6.01% GOI 2028 (MD 25/03/2028)	0.85
Corporate Debt	33.40
9.37% Power Finance Corporation Ltd NCD (MD	7.11
19/08/2024)	
7.52% NHPC Ltd NCD SR-V2 STRRP A (MD 06/06/2023)	6.19
HDFC Ltd. ZCB (MD 10/05/2021)Series P-010	5.97
9.24% LIC Housing Finance Ltd NCD (MD 30/09/2024)	4.73
8.30% Rural Electrification Corpn. Ltd. NCD (MD	2.76
10/04/2025)	2.63
7.89% Can Fin Homes Ltd. NCD MD (18/05/2022) Series 6	
8.51% NABARD NCD (MD 19/12/2033) Series LTIF 3C 8.70% Power Finance Corporation Ltd. NCD (MD	1.42
14/05/2025)	1.40
9.70% L & T Infra Debt Fund Ltd NCD (MD 10/06/2024)	1.19
Option	
Equity	18.36
HDFC Bank Limited	2.10
Reliance Industries Limited	2.03
Housing Development Finance Corporation	1.90
Infosys Limited	1.31
ICICI Bank Limited	1.16
Kotak Mahindra Bank Limited Asian Paints Limited	<u> </u>
Nestle India Limited	0.90
Larsen & Toubro Limited	0.82
Tata Consultancy Services Limited	0.81
Bharti Airtel Limited	0.67
Axis Bank Limited	0.63
Hindustan Unilever Limited	0.62
ITC Limited	0.46
Marico Limited	0.41
State Bank of India	0.40
Mahindra And Mahindra Limited	0.34
Maruti Suzuki India Limited	0.32
Divis Laboratories Limited	0.30
Ambuja Cements Limited Delta Corp Limited	0.21
NTPC Limited	0.20
Chambal Fertilisers N Chemicals Limited	0.15
GAIL (India) Limited	0.14
Coal India Limited	0.10
Hindustan Petroleum Corporation Limited FV10	0.08
Tata Steel Limited	0.06
Tata Steel Ltd Partly Paid Shares	0.0005
MMI, Deposits, CBL0 & Others	4.84
TREP - 02 Mar 2020	2.91
Cash & Cash Equivalent	1.93
Pension Enrich Fund	

Government Securities	34.76
8.28% GOI 2027 (MD 21/09/2027)	10.89
6.17% GOI (MD 15/07/2021)	7.20
7.59% GOI 2026 (MD 11/01/2026)	5.03
8.30% GOI 2042 (MD 31/12/2042)	4.62
9.95% Food Corporation of India NCD (MD 07/03/2022)	2.54
8.60% GOI 2028 (MD 02/06/2028)	1.78
9.15% GOI 2024 (MD 14/11/2024)	1.78
8.17% GOI 2044 (MD 01/12/2044)	0.92
Corporate Debt	28.73
9.25% Power Grid Corporation Ltd NCD (MD 09/03/2027)	9.06
8.12% Export Import Bank of India NCD (MD 25/04/2031) SR-T02	4.06
9.55% Hindalco Industries Ltd. NCD (MD 25/04/2022)	2.51
9.37% Power Finance Corporation Ltd NCD (MD 19/08/2024)	1.75

Figures in percentage (%)

Fauity	32 47
Option	0.00
9.70% L & T Infra Debt Fund Ltd NCD (MD 10/06/2024)	0.66
9.15% Export Import Bank of India NCD (MD 05/09/2022)	0.67
8.72% Kotak Mahindra Bank Ltd NCD (MD 14/01/2022)	0.83
8.02% BPCL Ltd NCD (MD 11/03/2024)	0.83
8.25% Indian Railway Fin Corp NCD (MD 28/02/2024)	0.84
8.49% L & T Infra Debt Fund Ltd NCD (MD 28/01/2025)	0.85
8.55% HDFC Ltd NCD (MD 27/03/2029)	0.86
19/11/2022)	1.01
9.02% Rural Electrification Corpn. Ltd. NCD (MD	1.01
10.70% IRFC NCD (MD 11/09/2023)	1.35
8.05% NTPC Ltd NCD (MD 05/05/2026)-Series 60	1.70
8.51% NABARD NCD (MD 19/12/2033) Series LTIF 3C	1.75

Equity	32.47
HDFC Bank Limited	3.44
Reliance Industries Limited	2.59
ICICI Bank Limited	2.37
Housing Development Finance Corporation	2.09
Infosys Limited	1.94
Kotak Mahindra Bank Limited	1.24
Tata Consultancy Services Limited	1.19
Larsen & Toubro Limited	1.18
Axis Bank Limited	1.16
Hindustan Unilever Limited	1.13
Bharti Airtel Limited	1.00
ITC Limited	0.97
State Bank of India	0.82
Bajaj Finance Limited	0.82
Divis Laboratories Limited	0.71
Maruti Suzuki India Limited	0.64
Ultratech Cement Limited	0.49
RBL Bank Limited	0.47
Chambal Fertilisers N Chemicals Limited	0.47
Asian Paints Limited	0.46
Dabur India Limited	0.41
City Union Bank	0.40
Colgate Palmolive India Limited	0.39
Dr Reddy Laboratories	0.39
Majesco Limited	0.39
HCL Technologies Limited	0.38
Jubilant Foodworks Limited	0.37
Mahindra And Mahindra Limited	0.36
Britannia Industries Limited	0.35
Mphasis Limited	0.34
HG Infra Engineering Ltd	0.34
KEC International Limited	0.33
ACC Limited	0.32
Dixon Technologies (India) Ltd	0.31
Bajaj Finserv Limited	0.31
ICICI Lombard General Insurance Company Limited	0.29
Tata Global Beverages Limited	0.27
NTPC Limited	0.25
Bajaj Auto Limited	0.25
Container Corporation of India Limited	0.23
GAIL (India) Limited	0.23
Hindustan Petroleum Corporation Limited FV10	0.22
United Breweries Limited	0.18
MMI, Deposits, CBLO & Others	4.03
TREP - 02 Mar 2020	1.51
Cash & Cash Equivalent	2.52
	2.02

For any service related queries, please contact us:

(1800 270 7000

care.lifeinsurance@adityabirlacapital.com

adityabirlasunlifeinsurance.com

Aditya Birla Sun Life Insurance Company Limited

(Formerly known as Birla Sun Life Insurance Company Limited) Write to us at: Customer Service, Aditya Birla Sun Life Insurance Company Limited, G Corp Tech Park, 6th Floor, Kasar Wadavali, Ghodbunder Road, Thane - 400601. Registered office: Aditya Birla Sun Life Insurance Company Limited, One Indiabulls Centre, Tower 1, 16th Floor, Jupiter Mill Compound, 841, Senapati Bapat Marg, Elphinstone Road, Mumbai - 400 013 Tel. No. +91 22 6723 9100 | CIN: U99999MH2000PLC128110 | Reg. No. 109



adityabirlacapital.com

All Rights Reserved. No part of this publication may be reproduced or transmitted in any form or by any means, electronic or mechanical, including photocopy, recording or any information storage and retrieval system, without permission in writing from Aditya Birla Sun Life Insurance Company Limited.