Individual fund factsheet

January 2017





Index

Birla Sun Life Insurance

Market Outlook	Pg 1
Fund Management Details	Pg 4
Investment Performance	Pg 5
Liquid Plus	Pg 6
Assure Fund	Pg 7
Income Advantage Fund	Pg 8
Income Advantage Guaranteed Fund	Pg 9
Protector Fund	Pg 10
Builder Fund	Pg 11
Balancer Fund	Pg 12
Enhancer Fund	Pg 13
Creator Fund	Pg 14
Magnifier Fund	Pg 15
Maximiser Fund	Pg 16
Maximiser Guaranteed Fund	Pg 17
Super 20 Fund	Pg 18
Multiplier Fund	Pg 19
Pure Equity Fund	Pg 20
Value & Momentum Fund	Pg 21
Asset Allocation Fund	Pg 22
Capped Nifty Index Fund	Pg 23
Platinum Plus I Fund	Pg 24
Platinum Plus II Fund	Pg 25
Platinum Plus III Fund	Pg 26
Platinum Plus IV Fund	Pg 27
Platinum Premier Fund	Pg 28
Platinum Advantage Fund	Pg 29
Foresight Single Pay Fund	Pg 30
Foresight 5 Pay Fund	Pg 31
Titanium I Fund	Pg 32
Titanium II Fund	Pg 33
Titanium III Fund	Pg 34
Pension Nourish Fund	Pg 35
Pension Growth Fund	Pg 36
Pension Enrich Fund	Pg 37
Annexure	Pg 38

Market Update



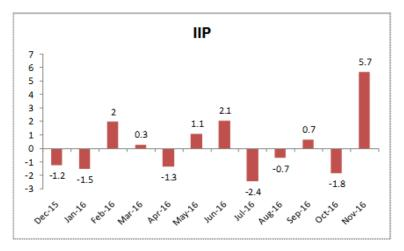
Economy Review

The Union Budget for 2017-18 was presented on 1st February 2017 admist mounting uncertainties on both the global and domestic fronts. Demonetization drive by the Indian government has temporarily disrupted the business environment moderating economic growth. There were expectations of a populist budget (cut in taxes, sops to rural sector etc.) in lieu of the hardship the country saw post demonetization. There was also an expectation of increase in Long Term Capital Gain (LTCG) tax on equities and service tax. The government in the proposed budget has managed to achieve a fine balance staying along the fiscal consolidation path. The budget has proposed measures to curb black money, increased spending towards infrastructure, promote digitization, tax cut for middle class and benefits to rural India.

The key events which had impact on the markets in January were –

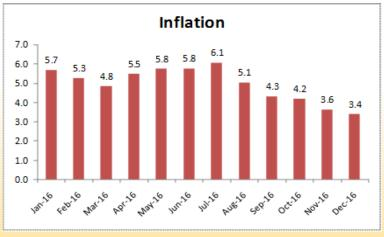
- 1. Budget expectation of higher spends towards infrastructure and rural sectors
- 2. Better than expected corporate result for the third quarter of Fy17.
- 3. In the February, US Federal Reserve kept the rate unchanged and suggested a less hawkish stance Domestic macro economic data was positive.

On the economy front, IIP for November-16 increased to 5.7 per cent compared to -1.9 per cent in October-16. This was the highest recorded IIP in the last 12 months.



Source: Tradingeconomics

Inflation (CPI) for December-2016 was recorded at 3.4 per cent, lower than 3.6 per cent for the month of November-2016. The decrease in inflation was led by lower food prices. We expect the inflation to remain at such levels or go down marginally from here. This will provide room to RBI to cut rate further.



Source: Tradingeconomics

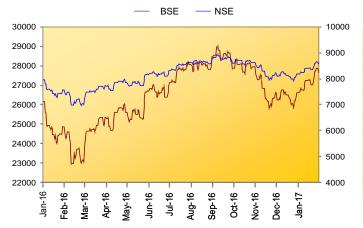
Market Update



Outlook for Equities

Sensex gained around 4% in the month of January. FIIs sold \$152mn in the month. Cumulatively, they are net buyers of \$2.9bn for the year. Domestic institutions remained net buyers for the month. They bought \$697mn in January. Cumulatively, they are net buyer of \$5.9bn for the year.

At a 15.5 multiple of FY18 earnings, markets are trading below their 15 year average. Investors in equity funds can expect significant gains in long-term with higher growth in corporate earnings.

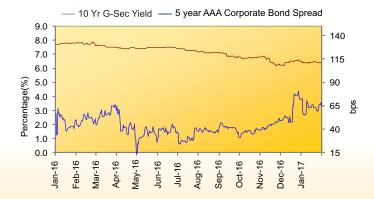


INDEX	31-Jan-17	30-Dec-16	% Change
Nifty	8561.30	8185.80	4.59%
Sensex	27655.96	26626.46	3.87%
BSE 100	8831.71	8386.69	5.31%
Dow Jones	19864.09	19762.60	0.51%
Nikkei	19041.34	19114.37	-0.38%
Hang Seng	23360.78	22000.56	6.18%
Nasdaq	5614.79	5383.12	4.30%

Outlook for Debt

The 10 year government bond yield moved from 6.51 per cent to 6.41 per cent in the month.

We expect the 10 year G-sec yield to be in the range of 6.25 per cent to 6.5 per cent in the near term. The corporate bond yields are expected to maintain a spread of 30 to 50 basis points on the upward side. Investors in bond funds will gain significantly with bond yields coming down further.



Key Indices	31-Jan-17	30-Dec-16	% Change
10 year G-Sec	6.41%	6.52%	-1.72%
5 Year G-Sec	6.52%	6.57%	-0.77%
91 Day T Bill	6.20%	6.20%	0.00%
364 day T-Bill	6.17%	6.33%	-2.59%
Call Rates	6.00%	6.12%	-2.00%

Fund Management Details



Debt Fund	SFIN No	Fund Manager
Liquid Plus	ULIF02807/10/11BSLLIQPLUS109	Mr. Ajit Kumar PPB
Assure Fund	ULIF01008/07/05BSLIASSURE109	Mr. Ajit Kumar PPB
Income Advantage Fund	ULIF01507/08/08BSLIINCADV109	Mr. Ajit Kumar PPB
Income Advantage Guaranteed Fund	ULIF03127/08/13BSLIINADGT109	Mr. Ajit Kumar PPB

Balanced Fund	SFIN No	Fund Manager				
	SI IIV IVO	Equity	Debt			
Protector Fund	ULIF00313/03/01BSLPROTECT109	Mr. Dhrumil Shah	Mr. Ajit Kumar PPB			
Builder Fund	ULIF00113/03/01BSLBUILDER109	Mr. Dhrumil Shah	Mr. Ajit Kumar PPB			
Balancer Fund	ULIF00931/05/05BSLBALANCE109	Mr. Sumit Poddar	Mr. Ajit Kumar PPB			
Enhancer Fund	ULIF00213/03/01BSLENHANCE109	Mr. Sameer Mistry	Mr. Ajit Kumar PPB			
Creator Fund	ULIF00704/02/04BSLCREATOR109	Mr. Dhrumil Shah	Mr. Ajit Kumar PPB			

Equity Fund	SFIN No	Fund Manager				
Equity I und	OF IN THE	Equity	Debt			
Magnifier Fund	ULIF00826/06/04BSLIIMAGNI109	Mr. Dhrumil Shah	Mr. Ajit Kumar PPB			
Maximiser Fund	ULIF01101/06/07BSLIINMAXI109	Mr. Sameer Mistry	-			
Maximiser Guaranteed Fund	ULIF03027/08/13BSLIMAXGT109	Mr. Sameer Mistry	-			
Super 20 Fund	ULIF01723/06/09BSLSUPER20109	Mr. Sameer Mistry	-			
Multiplier Fund	ULIF01217/10/07BSLINMULTI109	Mr. Dhrumil Shah	-			
Pure Equity Fund	ULIF02707/10/11BSLIPUREEQ109	Mr. Trilok Agarwal	-			
Value & Momentum Fund	ULIF02907/10/11BSLIVALUEM109	Mr. Sumit poddar	-			
Capped Nifty Index Fund	ULIF03530/10/14BSLICNFIDX109	Mr. Trilok Agarwal	-			

Asset allocation fund	SFIN No	Fund Manager				
	OF INVINO	Equity	Debt			
Asset Allocation Fund	ULIF03430/10/14BSLIASTALC109	Mr. Trilok Agarwal	Mr. Ajit Kumar PPB			

Pension Funds	SFIN No	Fund Manager				
	Of IIV IVO	Equity	Debt			
Pension Nourish Fund	ULIF00604/03/03BSLNOURISH109	Mr. Sumit Poddar	Mr. Ajit Kumar PPB			
Pension Growth Fund	ULIF00504/03/03BSLIGROWTH109	Mr. Sumit Poddar	Mr. Ajit Kumar PPB			
Pension Enrich Fund	ULIF00404/03/03BSLIENRICH109	Mr. Dhrumil Shah	Mr. Ajit Kumar PPB			

Guaranteed NAV Funds	SFIN No	Fund Manager				
Cuaranteca NAV Tunus	Of IIV IVO	Equity	Debt			
Platinum Plus I Fund	ULIF01325/02/08BSLIIPLAT1109	Mr. Sumit Poddar	Mr. Ajit Kumar PPB			
Platinum Plus II Fund	ULIF01425/02/08BSLIIPLAT2109	Mr. Trilok Agarwal	Mr. Ajit Kumar PPB			
Platinum Plus III Fund	ULIF01628/04/09BSLIIPLAT3109	Mr. Trilok Agarwal	Mr. Ajit Kumar PPB			
Platinum Plus IV Fund	ULIF01816/09/09BSLIIPLAT4109	Mr. Trilok Agarwal	Mr. Ajit Kumar PPB			
Platinum Premier Fund	ULIF02203/02/10BSLPLATPR1109	Mr. Sumit Poddar	Mr. Ajit Kumar PPB			
Platinum Advantage Fund	ULIF02408/09/10BSLPLATADV109	Mr. Sumit Poddar	Mr. Ajit Kumar PPB			
Foresight Single Pay Fund	ULIF02610/02/11BSLFSITSP1109	Mr. Dhrumil Shah	Mr. Ajit Kumar PPB			
Foresight 5 Pay Fund	ULIF02510/02/11BSLFSIT5P1109	Mr. Dhrumil Shah	Mr. Ajit Kumar PPB			
Titanium I Fund	ULIF01911/12/09BSLITITAN1109	Mr. Sumit Poddar	Mr. Ajit Kumar PPB			
Titanium II Fund	ULIF02011/12/09BSLITITAN2109	Mr. Sumit Poddar	Mr. Ajit Kumar PPB			
Titanium III Fund	ULIF02111/12/09BSLITITAN3109	Mr. Sumit Poddar	Mr. Ajit Kumar PPB			

Fund Manager	No. of Funds Managed										
T dila Mallagoi	Debt Fund	Balanced Fund	Equity Fund	Asset allocation fund	Guaranteed NAV Fund	Pension Fund					
Mr. Ajit Kumar PPB	4	5	1	1	11	3					
Mr. Dhrumil Shah	-	3	2	-	2	1					
Mr. Sumit Poddar	-	1	1	-	6	2					
Mr. Sameer Mistry	-	1	3	-	-	-					
Mr. Trilok Agarwal	-	-	2	1	3	-					

Performance at a glance as on 31st January 2017

10.53

Since Inception



Individual Funds													F	ïgures in per	centage (%	
Returns	Period	Liqi Plu	uid us	ВМ	BM Assure		re BM		Income Advantage		ВМ		Income Advantage Guaranteed	Protector	ВМ	
	1 month	0.5	8	0.42	0.9	93	0.7	73	1.0)5	0.	97	0.95	1.39	1.45	
A h = = l · · t =	3 months	1.7	8	1.39	2.0)3	2.0	04	2.4	48 2.46	46	2.22	1.97	2.21		
Absolute	6 months	3.6	6	2.80) 4.1	17	4.	13	5.8	38	5.	20	5.08	5.05	4.86	
	1 Year	7.4	3	6.32	2 8.8	37	8.8	98	14	.09	11	.23	12.08	13.41	12.12	
	2 Years	7.5	1	6.55	8.2	26	7.9	93	9.5	53	8.	68	8.91	8.56	8.02	
	3 Years	7.8	6	7.04	8.7	79	8.4	47	11	.55	10.	06	10.80	11.93	10.47	
CAGR	4 Years	7.9	9	7.28	28 8.70		8.15		9.5	59	8.43		-	9.65	8.64	
	5 Years		-	-	8.9	8.99		24	9.91		8.59		-	9.89	8.88	
	Since Inception	on 7.8	6	7.40	9.1	15	7.2	22	10.86		8.03		10.67	8.77	7.72	
Returns	Period	Builder	ВІ	М	Balancer	ВІ	M	Enhar	ncer	ВМ	Л	Creato	or BM	Magnifier	ВМ	
	1 month	1.95	1.5	85	1.82	2.0	03	2.07		2.2	4	3.24	3.05	4.31	4.44	
Absolute	3 months	1.59	1.5	1.82 0.8	1.82 0.84	0.84).84 1.5		1.13	,	1.3	5	0.20	0.55	-0.85	-1.00
Absolute	6 months	5.53	4.:	22	3.90	3.7	75	3.82	2 3.42		2 3.76		2.11	1.58	-0.45	
	1 Year	14.61	12	.37	14.01	12.	.17	13.5	8	12.2	27	15.89	12.65	15.53	12.62	
	2 Years	9.00	7.	07	7.80	6.3	30	6.92	!	5.8	1	5.59	3.85	2.55	-0.27	
	3 Years	13.38	10	.67	13.02	10.	45	11.9	2	10.5	54	14.20	10.83	14.54	10.79	
CAGR	4 Years	10.82	8.	69	10.36	8.4	40	9.55		8.4	1	10.89	8.40	11.01	8.03	
	5 Years	11.15	9.	05	10.93	8.8	32	10.0	4	8.8	9	11.66	9.12	12.41	9.19	

Returns	Period	Maximiser	ВМ	Maximiser Guaranteed		ВМ	Multiplier	ВМ	Pure Equity	Value Momentum	ВМ	Asset Allocation	Capped Nifty Index
Absolute	1 month	5.08	4.69	4.34	4.09	3.40	6.46	6.56	4.19	7.27	4.69	3.08	4.43
	3 months	-1.58	-1.15	-3.10	-2.95	-1.13	-2.80	-2.61	-1.77	5.05	-1.15	1.66	-0.89
	6 months	0.88	-0.64	-0.75	0.30	-1.67	4.66	3.52	1.85	13.59	-0.64	4.93	-0.79
	1 Year	16.68	12.97	14.11	13.41	9.24	25.52	20.21	16.40	35.37	12.97	19.61	13.89
	2 Years	0.39	-1.02	1.02	-0.88	-3.03	12.19	6.81	6.47	10.86	-1.02	-	-
	3 Years	14.95	11.19	12.33	11.65	8.68	29.88	23.18	22.20	27.19	11.19	-	-
CAGR	4 Years	10.32	8.07	-	9.64	7.05	21.05	14.09	18.17	15.29	8.06	-	-
	5 Years	11.88	9.34	-	11.24	8.28	21.29	14.32	-	-	-	-	-
	Since Inception	8.78	6.67	11.52	10.75	7.72	11.58	6.81	17.95	16.30	9.66	13.38	6.73

8.21

11.39

9.47

12.33

9.40

12.85

12.16

10.27

8.57

Fund Name			SFIN				
i una ivame	Weightage	Index	Weightage	Index	Weightage	Index	OI IIV
Liquid Plus	-	-	-	-	100%	Crisil Liquid Fund Index	ULIF02807/10/11BSLLIQPLUS109
Assure	-	-	100%	Crisil Short Term Bond Fund Index	-	-	ULIF01008/07/05BSLIASSURE109
Income Advantage	-	-	80%	Crisil Composite Bond Fund Index	20%	Crisil Liquid Fund Index	ULIF01507/08/08BSLIINCADV109
Income Advantage Guaranteed	-	-	-	-	-	-	ULIF03127/08/13BSLIINADGT109
Protector	10%	BSE 100	80%	Crisil Composite Bond Fund Index	10%	Crisil Liquid Fund Index	ULIF00313/03/01BSLPROTECT109
Builder	20%	BSE 100	70%	Crisil Composite Bond Fund Index	10%	Crisil Liquid Fund Index	ULIF00113/03/01BSLBUILDER109
Balancer	25%	BSE 100	65%	Crisil Composite Bond Fund Index	10%	Crisil Liquid Fund Index	ULIF00931/05/05BSLBALANCE109
Enhancer	30%	BSE 100	60%	Crisil Composite Bond Fund Index	10%	Crisil Liquid Fund Index	ULIF00213/03/01BSLENHANCE109
Creator	50%	BSE 100	40%	Crisil Composite Bond Fund Index	10%	Crisil Liquid Fund Index	ULIF00704/02/04BSLCREATOR109
Magnifier	85%	BSE 100	-	-	15%	Crisil Liquid Fund Index	ULIF00826/06/04BSLIIMAGNI109
Maximiser	90%	BSE 100	-	-	10%	Crisil Liquid Fund Index	ULIF01101/06/07BSLIINMAXI109
Maximiser Guaranteed	-	-	-	-	-	-	ULIF03027/08/13BSLIMAXGT109
Super 20	90%	BSE Sensex	-	-	10%	Crisil Liquid Fund Index	ULIF01723/06/09BSLSUPER20109
Multiplier	90%	Nifty Free Float Midcap 100	-	-	10%	Crisil Liquid Fund Index	ULIF01217/10/07BSLINMULTI109
Pure Equity	-	-	-	-	-	-	ULIF02707/10/11BSLIPUREEQ109
Value & Momentum	90%	BSE 100	-	-	10%	Crisil Liquid Fund Index	ULIF02907/10/11BSLIVALUEM109
Asset Allocation	-	-	-	-	-	-	ULIF03430/10/14BSLIASTALC109
Capped Nifty Index	-	-	-	-	-	-	ULIF03530/10/14BSLICNFIDX109

Disclaimer:
This document is issued by BSLI. While all reasonable care has been taken in preparing this document, no responsibility or liability is accepted for errors of fact or for any opinion expressed herein. This document is for information purposes only. It does not constitute any offer, recommendation or solicitation to any person to enter into any transaction or adopt any investment strategy, nor does it constitute any prediction of likely future movements in NAVs. Past performance is not necessarily indicative of future performance. We have reviewed the report, and in so far as it includes current or historical information, it is believed to be reliable though its accuracy or completeness cannot be guaranteed. Neither Birds Sun Life Insurance Company Limited, nor any person connected with it, accepts any liability arising from the use of this document. You are advised to make your own independent judgment with respect to any matter contained herein. The investment risk in investment portfolio is borne by the policyholder. The name of the funds do not in any way indicate their quality, future prospects or returns. The premium paid in until linked life insurance policies are subject to investment risk associated with eapital markets and the unit price of the units may go up or down based on the performance of investment fund and factors influencing the capital market and the policyholder is responsible for his/her decisions Insurance is the subject matter of solicitation.

BEWARE OF SPURIOUS PHONE CALLS AND FICTITIOUS/FRAUDULENT OFFERS: IRDA clarifies to public that IRDA or its officials do not involve inactivities like sale of any kind of insurance or financial products nor invest premiums. IRDA does not announce any bonus. Public receiving such phone calls are requested to lodge a police complaint along with details of phone call, number.

Performance at a glance as on 31st January 2017



Guaranteed I	Nav Funds				Fig	ures in percentage (%)
Returns	Period	Platinum Plus	Platinum Plus II	Platinum Plus III	Platinum Plus IV	Platinum Premier
	1 month	1.64	1.71	1.75	1.84	2.12
Absolute	3 months	0.72	0.80	0.82	0.87	0.70
Absolute	6 months	1.98	2.01	2.08	2.16	1.97
	1 Year	8.86	9.11	9.72	10.21	10.12
	2 Years	3.64	2.69	2.35	2.11	1.39
	3 Years	12.82	13.28	13.40	13.64	13.61
CAGR	4 Years	9.49	9.65	9.72	9.75	9.77
	5 Years	10.51	10.57	10.78	10.78	10.89
	Since Inception	6.81	11.91	9.28	8.06	8.41

Returns	Period	Platinum Advantage	Foresight - Single Pay	Foresight - 5 Pay	Titanium I	Titanium II	Titanium III
Absolute	1 month	2.25	2.50	2.08	2.16	2.24	2.43
	3 months	0.38	0.40	0.69	0.31	0.09	-0.11
Absolute	6 months	1.60	1.68	2.20	1.56	1.18	1.10
	1 Year	10.27	11.17	10.67	10.11	10.18	11.32
	2 Years	1.03	0.96	2.79	2.26	1.82	2.08
	3 Years	14.05	12.99	12.00	13.63	13.30	11.98
CAGR	4 Years	10.50	9.91	8.60	10.35	10.14	9.52
	5 Years	11.83	11.28	9.73	11.23	10.98	10.15
	Since Inception	7.11	8.66	7.33	8.47	8.34	6.86

Figures in percentage (%) **Pension Funds**

Returns	Period	Pension - Nourish	ВМ	Pension Growth	ВМ	Pension - Enrich	ВМ
	1 month	1.33	1.45	1.59	1.85	2.62	2.44
Abaduta	3 months	2.19	2.21	1.61	1.82	0.74	1.15
Absolute	6 months	5.18	4.86	5.04	4.22	5.52	3.10
	1 Year	13.33	12.12	15.10	12.37	16.09	12.38
CAGR	2 Years	8.65	8.02	8.58	7.07	8.30	5.33
	3 Years	12.12	10.47	12.90	10.67	14.55	10.62
	4 Years	9.63	8.64	10.52	8.69	11.08	8.41
	5 Years	9.83	8.88	10.77	9.05	11.54	8.96
	Since Inception	8.63	7.69	10.45	8.75	11.85	10.11

Fund Name			SFIN				
T dila ivallic	Weightage	Index	Weightage	Index	Weightage	Index	OI IIV
Platinum Plus I	-	-	-	-	-	-	ULIF01325/02/08BSLIIPLAT1109
Platinum Plus II	-	-	-	-	-	-	ULIF01425/02/08BSLIIPLAT2109
Platinum Plus III	-	-	-	-	-	-	ULIF01628/04/09BSLIIPLAT3109
Platinum Plus IV	-	-	-	-	-	-	ULIF01816/09/09BSLIIPLAT4109
Platinum Premier	-	-	-	-	-	-	ULIF02203/02/10BSLPLATPR1109
Platinum Advantage	-	-	-	-	-	-	ULIF02408/09/10BSLPLATADV109
Foresight - Single Pay	-	-	-	-	-	-	ULIF02610/02/11BSLFSITSP1109
Foresight - 5 Pay	-	-	-	-	-	-	ULIF02510/02/11BSLFSIT5P1109
Titanium I	-	-	-	-	-	-	ULIF01911/12/09BSLITITAN1109
Titanium II	-	-	-	-	-	-	ULIF02011/12/09BSLITITAN2109
Titanium III	-	-	-	-	-	-	ULIF02111/12/09BSLITITAN3109
Pension Nourish	10%	BSE 100	80%	Crisil Composite Bond Fund Index	10%	Crisil Liquid Fund Index	ULIF00604/03/03BSLNOURISH109
Pension Growth	20%	BSE 100	70%	Crisil Composite Bond Fund Index	10%	Crisil Liquid Fund Index	ULIF00504/03/03BSLIGROWTH109
Pension Enrich	35%	BSE 100	55%	Crisil Composite Bond Fund Index	10%	Crisil Liquid Fund Index	ULIF00404/03/03BSLIENRICH109

Disclaimer:

This document is issued by BSLI. While all reasonable care has been taken in preparing this document, no responsibility or liability is accepted for errors of fact or for any opinion expressed herein. This document is for information purposes only. It does not constitute any offer, recommendation or solicitation to any person to enter into any transaction or adopt any investment strategy, nor does it constitute any prediction of likely future movements in NAVs. Past performance is not necessarily indicative of future performance. We have reviewed the report, and in so far as it includes current or historical information, it is believed to be reliable though its accuracy or completeness cannot be guaranteed. Neither Birla Sun Life Insurance Company Limited, nor any person connected with it, accepts any liability arising from the use of this document. You are advised to make your own independent judgment with respect to any matter contained herein. The investment risk in investment portfolio is borne by the policyholder. The name of the funds do not in any way indicate their quality, future prospects or returns. The premium paid in unit linked life insurance policies are subject to investment risk associated with capital markets and the unit price of the units may go up or down based on the performance of investment fund and factors influencing the capital market and the policyholder is responsible for his/her decisions Insurance is the subject matter of solicitation.

BEWARE OF SPURIOUS PHONE CALLS AND FICTITIOUS/FRAUDULENT OFFERS: IRDA clarifies to public that IRDA or its officials do not involve inactivities like sale of any kind of insurance or financial products nor invest premiums. IRDA does not announce any bonus. Public receiving such phone calls are requested to lodge a police complaint along with details of phone call, number.

Liquid Plus

SFIN No.ULIF02807/10/11BSLLIQPLUS109




Date of Inception: 09-Mar-12 **About The Fund**

OBJECTIVE: To provide superior risk-adjusted returns with low volatility at a high level of safety and liquidity through investments in high quality short term fixed income instruments – upto one year maturity.

STRATEGY: Fund will invest in high quality short-term fixed income instruments – upto one year maturity. The endeavour will be to optimize returns while providing liquidity and safety with very low risk profile.

NAV as on 31st January 2017: ₹ 14.4892 **BENCHMARK:** Crisil Liquid Fund Index Asset held as on 31st January 2017: ₹ 85.54 Cr FUND MANAGER: Mr. Ajit Kumar PPB -Liquid Plus - BM **Asset Allocation Rating Profile** NCD 8.22% MMI, Deposits, A1+ CBLO & Others 91.78% Oct-14 Jan-15 Apr-15 Jul-15 Oct-15 Jan-16 Oct-13 Jan-14 Jul-14 AUM (in Cr) **SECURITIES Holding CORPORATE DEBT** 8.22% 8.8% ICICI Home Finance Co. Ltd. 2017 4.68% Debt 9.6% Housing Development Finance Corpn. Ltd. 2017 3.53% 85.54 MMI, Deposits, CBLO & Others 91.78% **Maturity (in years)** Yield to Maturity **Maturity Profile**



Fund Update:

The average maturity of the fund has slightly decreased to 0.27 years from 0.34 years on a MOM basis.

Less than 2 years

Liquid plus fund continues to be predominantly invested in highest rated fixed income instruments.

Assure Fund

SFIN No.ULIF01008/07/05BSLIASSURE109



About The Fund Date of Inception: 12-Sep-05

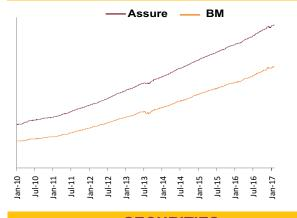
OBJECTIVE: To provide capital conservation at a high level of safety and liquidity through judicious investments in high quality short-term debt. **STRATEGY:** To generate better return with low level of risk through investment into fixed interest securities having short-term maturity profile.

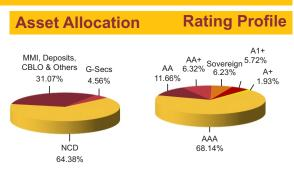
NAV as on 31st January 2017: ₹ 27.1085

BENCHMARK: Crisil Short Term Bond Fund Index

Asset held as on 31st January 2017: ₹ 181.78 Cr

FUND MANAGER: Mr. Ajit Kumar PPB





AUM (in Cr)

SECURITIES

CORPORATE DEBT

Government Securities

9.2% Government Of India 2030

8.85% Axis Finance Limited 2019

Other Corporate Debt

Holding

4.56%

4.56%

64.38%

9.81% Power Finance Corpn. Ltd. 2018 5.35% 8.12% ONGC Mangalore Petrochemicals Limited 2019 3.38% 8.37% Rural Electrification Corpn. Ltd. 2020 2.87% 8.4% Power Grid Corpn. Of India Ltd. 2020 2.87% 8.4% Larsen And Toubro Ltd. 2020 2.87% 8.5% NHPC Ltd. 2019 2.86% 8.13% Power Grid Corpn. Of India Ltd. 2020 2.85% 8.95% Power Finance Corpn. Ltd. 2018 2.81% 9.13% Cholamandalam Investment And Finance Co. Ltd. 2019 2.81% Debt 181.78

Maturity (in years)

Modified Duration

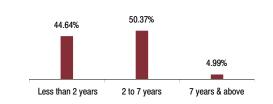
2.73

Yield to Maturity

7.69%

1.93

Maturity Profile



MMI, Deposits, CBLO & Others

31.07%

2.81%

32.89%

Fund Update:

The average maturity of the fund has decreased to 1.93 years from 2.81 years on a MOM basis.

Assure fund continues to be predominantly invested in highest rated fixed income instruments.

Income Advantage Fund

SFIN No.ULIF01507/08/08BSLIINCADV109



About The Fund Date of Inception: 22-Aug-08

OBJECTIVE: To provide capital preservation and regular income, at a high level of safety over a medium term horizon by investing in high quality debt instruments.

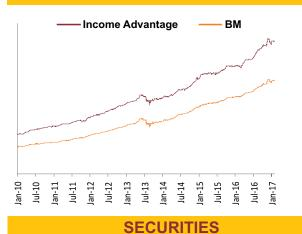
STRATEGY: To actively manage the fund by building a portfolio of fixed income instruments with medium term duration. The fund will invest in government securities, high rated corporate bonds, high quality money market instruments and other fixed income securities. The quality of the assets purchased would aim to minimize the credit risk and liquidity risk of the portfolio. The fund will maintain reasonable level of liquidity.

NAV as on 31st January 2017: ₹ 23.8929

BENCHMARK: Crisil Composite Bond Fund Index & Crisil Liquid Fund Index

Asset held as on 31st January 2017: ₹ 639.76 Cr

FUND MANAGER: Mr. Ajit Kumar PPB



Asset Allocation Rating Profile MMI, Deposits, NCD CBLO & Others 44.47% 4.47% 2.85% AAA 37.21% AA-° AA+ 2.50% A+ 0.84% G-Secs 51.06% Sovereign 53.56%

7.59% Government Of India 2029 6.97% Government Of India 2026 8.17% Government Of India 2044 8.24% Government Of India 2033

8.17% Government Of India 2044
8.24% Government Of India 2033
7.88% Government Of India 2030
7.61% Government Of India 2030
8.21% State Government Of Rajasthan 2026
8.13% Government Of India 2045
7.59% Government Of India 2026
6.62% Government Of India 2051

CO

Other Government Securities

11.66% 9.75% 4.91% 4.49% 4.22% 4.21% 4.14% 2.26% 1.67% 1.49% 2.25%

Holding

51.06%

RPORATE DEBT	44.47
26	2.48%
and a constant of the constant	0.000/

8.05% NTPC Ltd. 2026
8.85% Tata Capital Financial Services Limited 2019
8.12% ONGC Mangalore Petrochemicals Limited 2019
9.6% Hindalco Industries Ltd. 2022
8.2% Power Grid Corpn. Of India Ltd. 2025
8.72% Kotak Mahindra Bank Ltd. 2022
8.45% Housing Development Finance Corpn. Ltd. 2026
8.75% Housing Development Finance Corpn. Ltd. 2021
9.13% Cholamandalam Investment And Finance Co. Ltd. 2019
9.55% Hindalco Industries Ltd. 2022
Other Corporate Debt

MMI, Deposits, CBLO & Others

2.25%

44.47%

2.48%

2.39%

1.92%

1.67%

1.65%

1.64%

1.64%

1.28%

1.25%

26.92%

4.47%

AUM (in Cr)

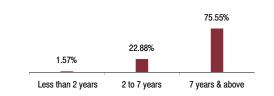
Debt
639.76

Modified Duration 6.71

Maturity (in years) 11.28

Yield to Maturity 7.19%

Maturity Profile



Fund Update:

Exposure to G-secs has increased to 51.06% from 50.97% and MMI has decreased to 4.47% from 5.63% on a MOM basis.

Income Advantage fund continues to be predominantly invested in highest rated fixed income instruments.

Income Advantage Guaranteed Fund

SFIN No.ULIF03127/08/13BSLIINADGT109



About The Fund Date of Inception: 01-Jan-14

OBJECTIVE: To provide capital preservation and regular income, at a high level of safety over a medium term horizon by investing in high quality debt instruments.

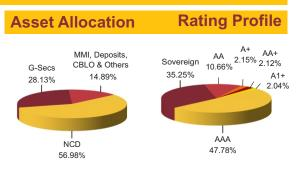
STRATEGY: To actively manage the fund by building a portfolio of fixed income instruments with medium term duration. The fund will invest in government securities, high rated corporate bonds, high quality money market instruments and other fixed income securities. The quality of the assets purchased would aim to minimize the credit risk and liquidity risk of the portfolio. The fund will maintain reasonable level of liquidity.


NAV as on 31st January 2017: ₹ 13.6713

Asset held as on 31st January 2017: ₹ 104.86 Cr

FUND MANAGER: Mr. Ajit Kumar PPB

SECURITIES	Holding
GOVERNMENT SECURITIES	28.13%
7.35% Government Of India 2024	9.91%
7.59% Government Of India 2029	4.54%
8.83% Government Of India 2041	4.50%
8.79% Government Of India 2021	3.52%
8.6% Government Of India 2028	2.14%
8.13% Government Of India 2045	2.12%
8.3% Government Of India 2040	1.07%
8.17% Government Of India 2044	0.32%
CORPORATE DEBT	56.98%
8.12% Export Import Bank Of India 2031	5.09%
8.14% Nuclear Power Corpn. Of India Ltd. 2026	4.09%
8.13% Power Grid Corpn. Of India Ltd. 2022	3.96%
9.2% Cholamandalam Investment And Finance Co. Ltd. 2019	3.90%
8.72% Kotak Mahindra Bank Ltd. 2022	3.01%
9.13% Cholamandalam Investment And Finance Co. Ltd. 2019	2.92%
8.5% Repco Home Finance Ltd 2019	2.86%
8.5% NHPC Ltd. 2030	2.62%
9.25% Power Grid Corpn. Of India Ltd. 2027	2.16%
9.4% Rural Electrification Corpn. Ltd. 2021	2.07%
Other Corporate Debt	24.29%
MMI, Deposits, CBLO & Others	14.89%



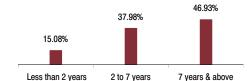


Modified Duration	4.95



Yield to Maturity	7.29%





Fund Update:

Exposure to G-secs has decreased to 28.13% from 29.90% and MMI has increased to 14.89% from 9.79% on a MOM basis.

Income Advantage Guaranteed fund continues to be predominantly invested in highest rated fixed income instruments.



About The Fund

Date of Inception: 22-Mar-01

OBJECTIVE: To generate consistent returns through active management of a fixed income portfolio and focus on creating a long-term equity portfolio, which will enhance the yield of the composite portfolio with minimum risk appetite.

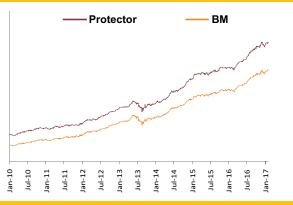
STRATEGY: To invest in fixed income securities with marginal exposure to equity up to 10% at low level of risk. This investment fund is suitable for those who want to preserve their capital and earn a steady return on investment through higher exposure to debt securities.

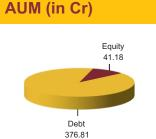
NAV as on 31st January 2017: ₹37.9620


BENCHMARK: BSE 100, Crisil Composite Bond Fund Index & Crisil Liquid Fund Index

Asset held as on 31st January 2017: ₹ 417.99 Cr

FUND MANAGER: Mr. Dhrumil Shah (Equity), Mr. Ajit Kumar PPB (Debt)







SECURITIES

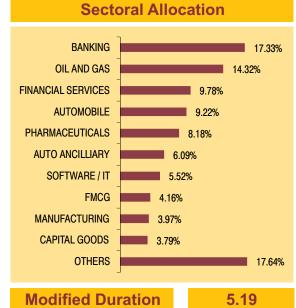
Holding

GOVERNMENT SECURITIES	36.31%
vernment Of India 2030	9.04%

7.88%	Government Of India	2030
7.59%	Government Of India	2029
7.59%	Government Of India	2026
8.33%	Government Of India	2026
9.23%	Government Of India	2043
8.28%	Government Of India	2027
8.24%	Government Of India	2027
7.5% (Government Of India 2	2034
7.95%	Government Of India	2032
8.6% (Government Of India 2	2028
Other 0	Sovernment Securities	



E0 720/



CORPORATE DEBT

2% Tata Steel Ltd. 2022 9.57% Indian Railway Finance Corpn. Ltd. 2021 10.85% Rural Electrification Corpn. Ltd. 2018 8.9% Steel Authority Of India Ltd. 2019 8.51% India Infradebt Ltd 2021 8.7% Sundaram Finance Ltd. 2017 9.25% Power Grid Corpn. Of India Ltd. 2027 9.61% Power Finance Corpn. Ltd. 2021 9.25% Power Grid Corpn. Of India Ltd. 2021 9.4% Rural Electrification Corpn. Ltd. 2021 Other Corporate Debt

50.72%	
3.13%	
2.63%	
2.29%	
1.91%	
1.72%	
1.52%	
1.36%	
1.30%	
1.30%	
1.30%	
32.25%	



Yield to Maturity

7.25%

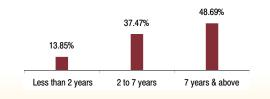
EQUITY

ICICI Bank Ltd. Infosys Ltd. Indusind Bank Ltd. Tata Motors Ltd. Reliance Industries Ltd. Tata Communications Ltd. Bharat Forge Ltd. ITC Ltd. Hindustan Petroleum Corpn. Ltd. Housing Development Finance Corpn. Ltd.

Other Equity

9.85% 0.38% 0.37% 0.36% 0.36% 0.36% 0.33% 0.32% 0.31% 0.30% 0.29% 6.48% 3.12%

Maturity Profile



Fund Update:

Exposure to G-secs has slightly decreased to 36.31% from 36.86% and MMI has increased to 3.12% from 2.70% on a MOM basis.

Protector fund continues to be predominantly invested in highest rated fixed income instruments.

MMI, Deposits, CBLO & Others



Date of Inception: 22-Mar-01

About The Fund

OBJECTIVE: To build capital and generate better returns at moderate level of risk, over a medium or long-term period through a balance of investments in equity and debt.

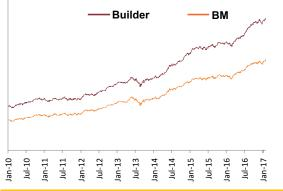
STRATEGY: To generate better returns with moderate level of risk through active management of a fixed income portfolio and focus on creating a long-term equity portfolio, which will enhance the yield of the composite portfolio with low level of risk appetite.

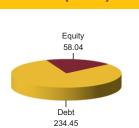
NAV as on 31st January 2017: ₹ 49.0122

BENCHMARK: BSE 100, Crisil Composite Bond Fund Index & Crisil Liquid Fund Index

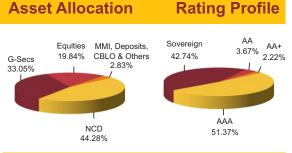
Asset held as on 31st January 2017: ₹ 292.49 Cr

FUND MANAGER: Mr. Dhrumil Shah (Equity), Mr. Ajit Kumar PPB (Debt)





AUM (in Cr)



SECURITIES

GOVERNMENT SECURITIES

8.28%	Government Of India	2027
7.59%	Government Of India	2026
8.17%	Government Of India	2044
7.88%	Government Of India	2030
7.61%	Government Of India	2030
8.32%	Government Of India	2032
6.97%	Government Of India	2026
8.79%	Government Of India	2021
7.95%	Government Of India	2032
8.3%	Government Of India 2	2040

Other Government Securities



33.05%
6.12%
5.49%
3.82%
3.69%
3.68%
2.96%
1.78%
1.68%
1.58%
1.24%
1.01%
44.28%
3.44%

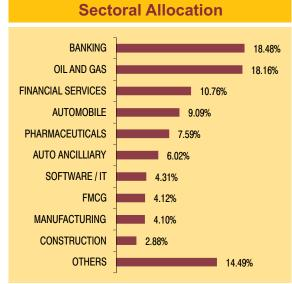
3.10%

2.90% 2.86% 1.91% 1.83% 1.83%

1.81% 1.76%

1.73%

21.13%



CORPORATE DEBT

8.76% HDB Financial Services Ltd 2017
9.25% Power Grid Corpn. Of India Ltd. 2027
8.65% Rural Electrification Corpn. Ltd. 2019
9.81% Power Finance Corpn. Ltd. 2018
8.5% Indian Railway Finance Corpn. Ltd. 2020
8.85% Axis Bank Ltd. 2024
8.12% Export Import Bank Of India 2031
8.5% NHPC Ltd. 2022
8.65% India Infradebt Ltd 2020
8.042% Bajaj Finance Ltd. 2021

Modified Duration	5.19
Maturity (in years)	8.38

Yield to Maturity

Madified D.



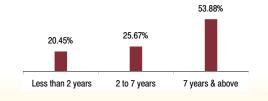
EQUITY

GAIL (India) Ltd.
ICICI Bank Ltd.
Infosys Ltd.
Indusind Bank Ltd.
Tata Motors Ltd.
Reliance Industries Ltd.
Bharat Forge Ltd.
State Bank Of India
ITC Ltd.
Housing Development Finance Corpn. Ltd.
Other Equity

Other Corporate Debt

19.84%
0.92%
0.76%
0.75%
0.72%
0.72%
0.72%
0.63%
0.62%
0.61%
0.59%
12.81%
2.83%

Maturity Profile



Fund Update:

Exposure to NCD has decreased to 44.28% from 45.56% and MMI has decreased to 2.83% from 3.23% on a MOM basis.

Builder fund continues to be predominantly invested in highest rated fixed income instruments.

MMI, Deposits, CBLO & Others

Balancer Fund

SFIN No.ULIF00931/05/05BSLBALANCE109



Date of Inception: 18-Jul-05 **About The Fund**

OBJECTIVE: The objective of this investment fund is to achieve value creation of the policyholder at an average risk level over medium to longterm period.

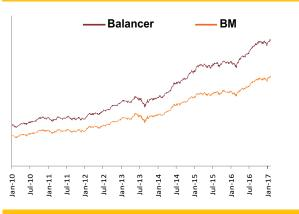
STRATEGY: The strategy is to invest predominantly in debt securities with an additional exposure to equity, maintaining medium term duration profile of the portfolio.

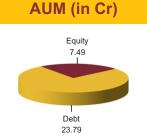
NAV as on 31st January 2017: ₹ 30.9381

BENCHMARK: BSE 100, Crisil Composite Bond Fund Index & Crisil Liquid Fund Index

Asset held as on 31st January 2017: ₹ 31.27 Cr

FUND MANAGER: Mr. Sumit Poddar (Equity), Mr. Ajit Kumar (Debt)







BANKING

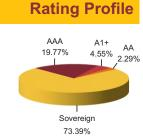
FMCG

AUTOMOBILE

OIL AND GAS

FINANCIAL SERVICES

PHARMACEUTICALS



10.87%

9.51%

8.78%

8.71%

11.60%

7.15%

6.33%

4.98%

3.80%

24.84%

SECURITIES

GOVERNMENT SECURITIES

8.33% Government Of India 2026
8.97% Government Of India 2030
8.2% Government Of India 2022
8.6% Government Of India 2028
8.17% Government Of India 2044
7.95% Government Of India 2032
5.64% Government Of India 2019
7.46% Government Of India 2017
8.32% Government Of India 2032

8.3% Government Of India 2042

Other Government Securities



9% Export Import Bank Of India 2019
9.39% Power Finance Corpn. Ltd. 2019
9.47% Power Grid Corpn. Of India Ltd. 2022
9.35% Power Grid Corpn. Of India Ltd. 2021
8.9% Steel Authority Of India Ltd. 2019
10.85% Rural Electrification Corpn. Ltd. 2018
9.36% Power Finance Corpn. Ltd. 2021

9.39% Power Finance Corpn. Ltd. 2019
9.47% Power Grid Corpn. Of India Ltd. 2022
9.35% Power Grid Corpn. Of India Ltd. 2021
8.9% Steel Authority Of India Ltd. 2019
10.85% Rural Electrification Corpn. Ltd. 2018
9.36% Power Finance Corpn. Ltd. 2021



51.18%

0 11 1 0 7 0
7.06%
6.55%
5.79%
5.39%
4.11%
3.13%
3.00%
2.41%
2.15%
1.79%
9.80%
15.39%
4.34%









Yield to Maturity



Equity

HUFC BANK LIQ.
ITC Ltd.
ICICI Bank Ltd.
Larsen & Toubro Ltd.
Housing Development Finance Corpn. Ltd.
State Bank Of India
Tata Motors Ltd.
Infosys Ltd.
Reliance Industries Ltd.

Kotak Mahindra Bank Ltd.


Other Equity

UDEC Book Ltd

23.94%

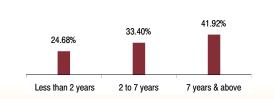
3.38% 2.63% 1.74%

1.60% 1.01% 0.69%



Maturity Profile

Sectoral Allocation



MMI, Deposits, CBLO & Others

Fund Update:

Exposure to equities has decreased to 23.94% from 24.70% and MMI has increased to 9.49% from 7.55% on a MOM basis.

Balancer fund continues to be predominantly invested in highest rated fixed income instruments.




About The Fund Date of Inception: 22-Mar-01

OBJECTIVE: To grow capital through enhanced returns over a medium to long-term period through investments in equity and debt instruments, thereby providing a good balance between risk and return. It is suitable for individuals seeking, higher returns with a balanced equity-debt exposure.

STRATEGY: To earn capital appreciation by maintaining a diversified equity portfolio and seek to earn regular returns on the fixed income portfolio by active management resulting in wealth creation for policy owners.

NAV as on 31st January 2017: ₹ 55.4417

BENCHMARK: BSE 100, Crisil Composite Bond Fund Index & Crisil Liquid Fund Index

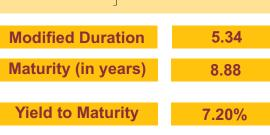


Jul-15 Jan-13 Jan-14 Jul-14 Jan-15 Jan-11 Jan-12 Jul-12 Jul-13 Holding **SECURITIES GOVERNMENT SECURITIES** 25.82% 9.23% Government Of India 2043 3.45% 8.6% Government Of India 2028 3.04% 9.2% Government Of India 2030 2.33% 8.83% Government Of India 2023 1.91% 8.17% Government Of India 2044 1.53% 7.88% Government Of India 2030 1.33% 7.95% Government Of India 2032 1.30% 8.26% Government Of India 2027 1.02% 8.13% Government Of India 2045 0.99% 8.28% Government Of India 2032 0.77% 8.14% 5.22% 0.98%

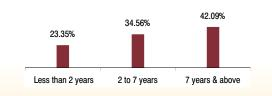
Other Government Securities	8.14%
CORPORATE DEBT	35.22%
2% Tata Steel Ltd. 2022	0.98%
10.75% Reliance Industries Ltd. 2018	0.84%
9.05% State Bank Of India 2020	0.72%
7.23% Power Finance Corpn. Ltd. 2027	0.57%
9.1% State Bank Of Mysore 2019	0.46%
9.48% Rural Electrification Corpn. Ltd. 2021	0.45%
8.55% Indian Railway Finance Corpn. Ltd. 2019	0.44%
7.5% Apollo Tyres Ltd. 2023	0.43%
10.85% Punjab National Bank 2023	0.41%
9.02% Rural Electrification Corpn. Ltd. 2022	0.39%
Other Corporate Debt	29.52%
Equity	29.65%
ITC Ltd.	2.37%

9.02% Rural Electrification Corpn. Ltd. 2022 Other Corporate Debt		
Equity		
ITC Ltd. HDFC Bank Ltd. Reliance Industries Ltd. Larsen & Toubro Ltd. Infosys Ltd. Housing Development Finance Corpn. Ltd. ICICI Bank Ltd. Maruti Suzuki India Ltd. State Bank Of India Tata Motors Ltd. Other Equity		
MMI, Deposits, CBLO & Others		





Maturity Profile



Fund Update:

Exposure to equities has slightly decreased to 29.65% from 29.67% and MMI has slightly increased to 9.31% from 9.06% on a MOM basis.

Enhancer fund continues to be predominantly invested in highest rated fixed income instruments.

1.95% 1.68% 1.43%

1.42% 1.36% 1.28%

1.26%

1.07%

1.06%

14.78%

9.31%

Creator Fund

SFIN No.ULIF00704/02/04BSLCREATOR109



Date of Inception: 23-Feb-04 **About The Fund**

OBJECTIVE: To achieve optimum balance between growth and stability to provide long-term capital appreciation with balanced level of risk by investing in fixed income securities and high quality equity security. This fund option is for those who are willing to take average to high level of risk to earn attractive returns over a long period of time.

STRATEGY: To invest into fixed income securities & maintaining diversified equity portfolio along with active fund management of the policyholder's wealth in long run.

NAV as on 31st January 2017: ₹ 45.0485

BENCHMARK: BSE 100, Crisil Composite Bond Fund Index & Crisil Liquid Fund Index

Asset held as on 31st January 2017: ₹ 458.03 Cr FUND MANAGER: Mr. Dhrumil Shah (Equity), Mr. Ajit Kumar PPB (Debt) **Rating Profile** Creator AUM (in Cr) **Asset Allocation** MMI, Deposits Equity AA AA+ 3.68% 0.93% A1+ Sovereign G-Secs CBLO & Others 224.36 NCD 47.00% 22.16% 4.08% 24.78% 0.46% Debt AAA 47.93% Equities 233.67 48.98% Jul-16 Jul-13 Jul-14 Jan-15 Jul-15 Jan-12 Jan-13 Jan-14 Jul-11 Jul-12 **Sectoral Allocation** BANKING 18.00% Holding **SECURITIES** OIL AND GAS 14.29% **GOVERNMENT SECURITIES** 22.16% **FINANCIAL SERVICES** 9.84% 9.23% Government Of India 2043 5.38% **AUTOMOBILE** 7.61% Government Of India 2030 3.53% 9.20% 8.28% Government Of India 2027 3.01% **PHARMACEUTICALS** 8.03% 7.88% Government Of India 2030 2.36% **AUTO ANCILLIARY** 8.6% Government Of India 2028 1.23% 6.09% 7.59% Government Of India 2026 1.05% 8.24% Government Of India 2027 0.98% 8.13% Government Of India 2022 0.75% 8.28% Government Of India 2032 0.73% 5.64% Government Of India 2019 0.67%

Other Government Securities 2.48% CORPORATE DEBT 24.78% 9.4% Rural Electrification Corpn. Ltd. 2021 4.27% 8.75% Housing Development Finance Corpn. Ltd. 2021 2.27% 8.51% India Infradebt Ltd 2021 1.57% 11% Power Finance Corpn. Ltd. 2018 1.27% 8.85% Axis Bank Ltd. 2024 1.17% 8.12% Export Import Bank Of India 2031 1.17% 8.5% NHPC Ltd. 2023 1.16% 8.72% Kotak Mahindra Bank Ltd. 2022 1.15% 8.85% Bajaj Finance Ltd. 2021 1.13% 8.45% Indian Railway Finance Corpn. Ltd. 2018 1.13% Other Corporate Debt 8.49% **EQUITY** 48.98% ICICI Bank Ltd. 1.93% Infosys Ltd.

710.07.110.121.111	0.0	070
SOFTWARE / IT	5.48%	
FMCG	4.20%	
MANUFACTURING	3.98%	
CAPITAL GOODS	3.84%	
OTHERS		17.05%
	-	
Modified Dur	ation	5.68
Maturity (in y	ears)	9.71
Yield to Mat	urity	7.17%
Maturity Profile		



Fund Update:

Exposure to equities has increased to 48.98% from 46.36% and MMI has decreased to 4.08% from 5.73% on a MOM basis.

Creator fund continues to be predominantly invested in large cap stocks and maintains a well diversified portfolio with investments made across various sectors.

MMI, Deposits, CBLO & Others

Reliance Industries Ltd. Tata Motors Ltd

Tata Communications Ltd.

Hindustan Petroleum Corpn. Ltd.

Housing Development Finance Corpn. Ltd.

Indusind Bank Ltd.

Bharat Forge Ltd.

ITC Ltd.

Other Equity

14

1.49%

1.47%

1.46%

32.31%

4.08%



Date of Inception: 12-Aug-04 **About The Fund**

OBJECTIVE: To maximize wealth by actively managing a diversified equity portfolio.

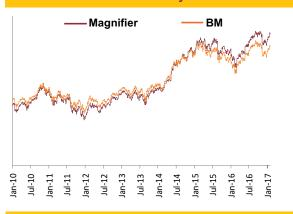
STRATEGY: To invest in high quality equity security to provide long-term capital appreciation with high level of risk. This fund is suitable for those who want to have wealth maximization over long-term period with equity market dynamics.

NAV as on 31st January 2017: ₹ 45.1909

BENCHMARK: BSE 100 & Crisil Liquid Fund Index

Asset held as on 31st January 2017: ₹ 1043.98 Cr

FUND MANAGER: Mr. Dhrumil Shah (Equity), Mr. Ajit Kumar PPB (Debt)





SECURITIES

GOVERNMENT SECURITIES

7.49% Government Of India 2017 7.46% Government Of India 2017

CORPORATE DEBT

EQUITY

8.6% Tata Motors Ltd. 2018

Reliance Industries Ltd.

Larsen & Toubro Ltd.

Maruti Suzuki India Ltd.

State Bank Of India

Tata Motors Ltd.

Other Equity

HDFC Bank Ltd.

ICICI Bank Ltd.

Infosvs Ltd.

ITC Ltd.

9.6% Housing Development Finance Corpn. Ltd. 2017

8.64% Power Grid Corpn. Of India Ltd. 2017

Housing Development Finance Corpn. Ltd.

8.99% Tata Capital Financial Services Limited 2017

Holding

0.17%

0.16% 0.01%

1.31%

0.96% 0.19%

0.10%

0.07%

79.58%

5.99%

4.53%

4.38%

3.65%

3.61%

3.42%

3.40%

3.22%

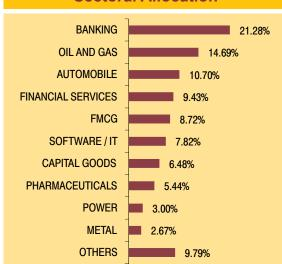
2.85%

2.65%

41.88%

18.94%

Sectoral Allocation





0.09

Yield to Maturity

6.76%

Maturity Profile

100.00%

Less than 2 years

Exposure to equities has decreased to 79.58% from 80.74% and MMI has increased to 18.94% from 16.39% a MOM basis

Magnifier fund continues to be predominantly invested in large cap stocks and maintains a well diversified portfolio with investments made across various sectors.

MMI, Deposits, CBLO & Others

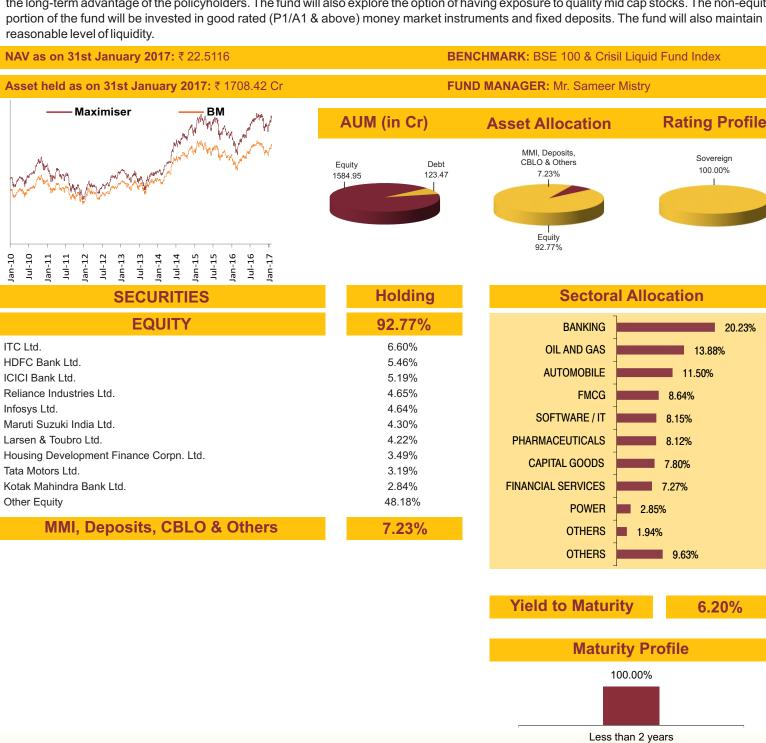
Fund Update:



Date of Inception: 12-Jun-07 **About The Fund**

OBJECTIVE: To provide long term capital appreciation by actively managing a well-diversified equity portfolio of fundamentally strong blue chip companies. Further, the fund seeks to provide a cushion against the sudden volatility in the equities through some investments in shortterm money market instruments.

STRATEGY: To build and actively manage a well-diversified equity portfolio of value and growth driven stocks by following a research focused investment approach. While appreciating the high risk associated with equities, the fund would attempt to maximize the risk-return pay off for the long-term advantage of the policyholders. The fund will also explore the option of having exposure to quality mid cap stocks. The non-equity portion of the fund will be invested in good rated (P1/A1 & above) money market instruments and fixed deposits. The fund will also maintain a reasonable level of liquidity.



Fund Update:

Exposure to equities has decreased to 92.77% from 93.69% and MMI has increased to 7.23% from 6.31% on a MOM basis.

Maximiser fund is predominantly invested in large cap stocks and maintains a well diversified portfolio with investments made across various sectors.

Maximiser Guaranteed Fund

SFIN No.ULIF03027/08/13BSLIMAXGT109



About The Fund Date of Inception: 01-Jan-14

OBJECTIVE: To provide long term capital appreciation by actively managing a well-diversified equity portfolio of fundamentally strong blue chip companies. Further, the fund seeks to provide a cushion against the sudden volatility in the equities through some investments in short-term money market instruments.

STRATEGY: To build and actively manage a well-diversified equity portfolio of value and growth driven stocks by following a research focused investment approach. While appreciating the high risk associated with equities, the fund would attempt to maximise the risk-return pay off for the long-term advantage of the policyholders. The fund will also explore the option of having exposure to quality mid-cap stocks. The non-equity portion of the fund will be nvested in good rated (P1/A1 & above) money market instruments and fixed deposits. The fund will also maintain a reasonable level of liquidity.

0.05%

85.39%

7.50%

5.11%

4.96%

4.85%

4.53%

4.43%

4.17%

3.23%

2.97%

2.49%

41.15%

14.57%

NAV as on 31st January 2017: ₹ 13.9986

Asset held as on 31st January 2017: ₹ 4.89 Cr

SECURITIES Holding

CORPORATE DEBT 0.05%

8.49% NTPC Ltd. 2025

EQUITY

HDFC Bank Ltd.
Tata Communications Ltd.
Reliance Industries Ltd.

ICICI Bank Ltd.

Larsen & Toubro Ltd.

Infosys Ltd.

ITC Ltd.
Ultratech Cement Ltd.

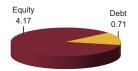
State Bank Of India

Maruti Suzuki India Ltd.

Other Equity

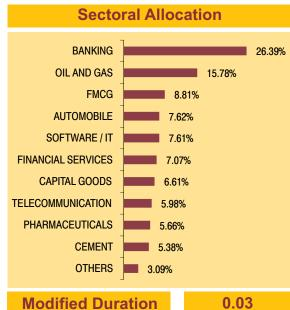
MMI, Deposits, CBLO & Others

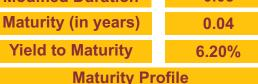
AUM (in Cr)

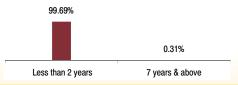


FUND MANAGER: Mr. Sameer Mistry









Fund Update:

Exposure to equities has decreased to 85.39% from 90.24% and MMI has increased to 14.57% from 9.71% on a MOM basis.

Maximiser Guaranteed fund is predominantly invested in large cap stocks and maintains a well diversified portfolio with investments made across various sectors.

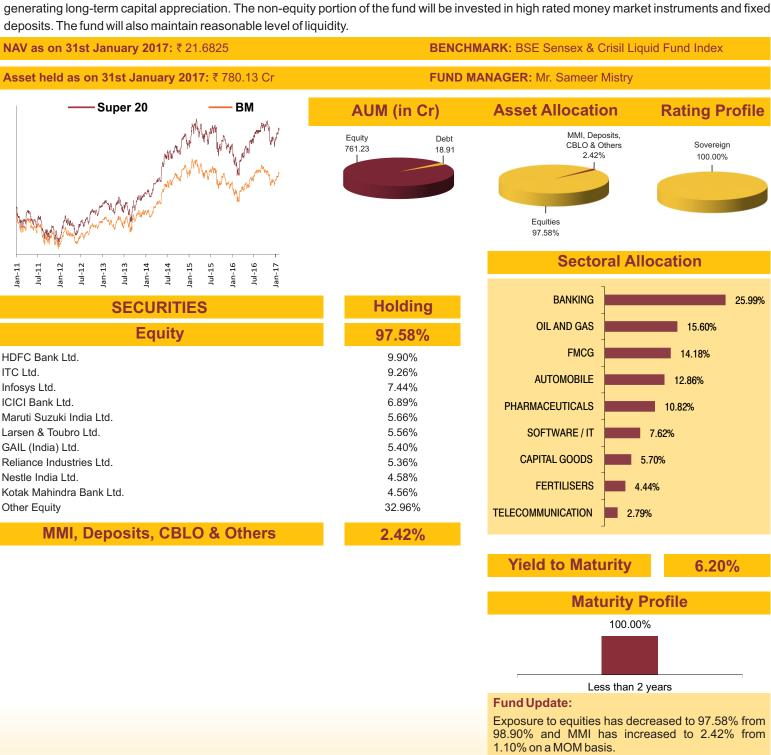


Super 20 fund is predominantly invested in large cap stocks and maintains a concentrated portfolio.

About The Fund Date of Inception: 06-Jul-09

OBJECTIVE: To generate long-term capital appreciation for policyholders by making investments in fundamentally strong and liquid large cap companies.

STRATEGY: To build and actively manage an equity portfolio of 20 fundamentally strong large cap stocks in terms of market capitalization by following an in-depth research-focused investment approach. The fund will attempt to adequately diversify across sectors. The fund will invest in companies having financial strength, robust, efficient & visionary management, enjoying competitive advantage along with good growth prospects & adequate market liquidity. The fund will adopt a disciplined yet flexible long-term approach towards investing with a focus on generating long-term capital appreciation. The non-equity portion of the fund will be invested in high rated money market instruments and fixed deposits. The fund will also maintain reasonable level of liquidity.

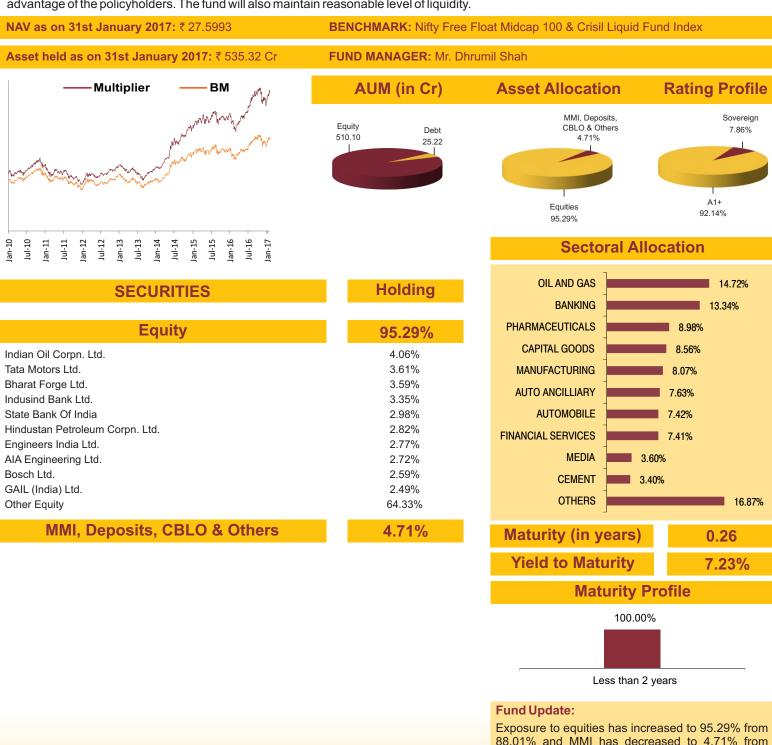




Date of Inception: 30-Oct-07 **About The Fund**

OBJECTIVE: To provide long-term wealth maximization by actively managing a well-diversified equity portfolio, predominantly comprising of companies whose market capitalisation is close to Rs. 1000 crores and above.

STRATEGY: To build and actively manage a well-diversified equity portfolio of value and growth driven stocks by following a research driven investment approach. The investments would be predominantly made in mid-cap stocks, with an option to invest 30% in large-cap stocks as well. While appreciating the high risk associated with equities, the fund would attempt to maximize the risk-return pay-off for the long-term advantage of the policyholders. The fund will also maintain reasonable level of liquidity.



88.01% and MMI has decreased to 4.71% from 11.99% on MOM basis.

Multiplier fund is predominantly invested in high quality mid cap stocks and maintains a well diversified portfolio with investments made across various sectors.

Pure Equity Fund

SFIN No.ULIF02707/10/11BSLIPUREEQ109



Date of Inception: 09-Mar-12 **About The Fund**

OBJECTIVE: To provide long-term wealth creation by actively managing portfolio through investment in selective businesses. Fund will not invest in businesses that provide goods or services in gambling, lottery /contests, animal produce, liquor, tobacco, entertainment like films or hotels, banks and financial institutions.

STRATEGY: To build and actively manage a well-diversified equity portfolio of value and growth driven fundamentally strong companies by following a research-focused investment approach. Equity investments in companies will be made in strict compliance with the objective of the fund. The fund will not invest in banks and financial institutions and companies whose interest income exceeds 3% of total revenues. Investment in leveraged-firms is restrained on the provision that heavily indebted companies ought to serve a considerable amount of their revenue in interest payments.

NAV as on 31st January 2017: ₹ 22.4620

Asset held as on 31st January 2017: ₹ 73.45 Cr

FUND MANAGER: Mr. Trilok Agarwal

SECURITIES Holding Equity 92.55% Reliance Industries Ltd. 5.50% Indian Oil Corpn. Ltd. 4.08% Maruti Suzuki India Ltd. 3.56% Nestle India Ltd. 3.47% GAIL (India) Ltd. 3.45% Larsen & Toubro Ltd. 3.41% Rallis India Ltd. 2.64% 2.56% S.P. Apparels Limited Hindustan Unilever Ltd. 2.52% Britannia Industries Ltd. 2.49% Other Equity 58.87% MMI, Deposits, CBLO & Others 7.45%







Yield to Maturity 6.20% **Maturity Profile** 100.00%

Less than 2 years

Fund Update:

Exposure to equities has increased to 92.55% from 83.27% and MMI has decreased to 7.45% from 16.73% on a MOM basis.

Pure Equity fund maintains a diversified portfolio across various sectors excluding Media, Financial and Liquor sector.



AUM (in Cr)

Value & Momentum Fund

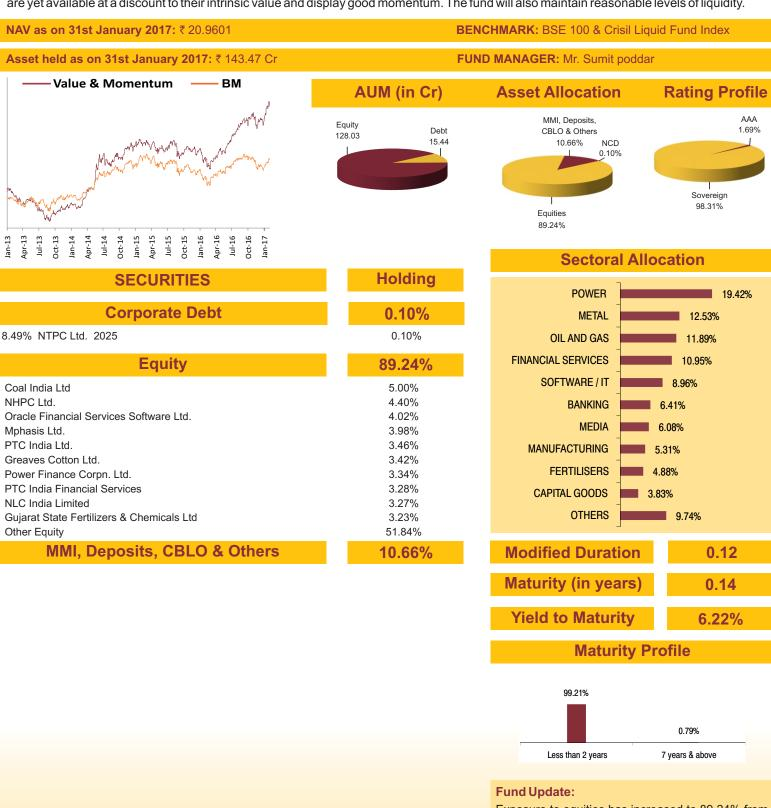
SFIN No.ULIF02907/10/11BSLIVALUEM109



About The Fund Date of Inception: 09-Mar-12

OBJECTIVE: To provide long-term wealth maximization by managing a well-diversified equity portfolio predominantly comprising of deep value stocks with strong price and earnings momentum.

STRATEGY: To build and manage a well-diversified equity portfolio of value and momentum driven stocks by following a prudent mix of qualitative and quantitative investment factors. This strategy has outperformed the broader market indices over long-term. The fund would seek to identify companies, which have attractive business fundamentals, competent management and prospects of robust future growth and are yet available at a discount to their intrinsic value and display good momentum. The fund will also maintain reasonable levels of liquidity.



Exposure to equities has increased to 89.24% from 88.73% and MMI has decreased to 10.66% from 11.15% on a MOM basis.

Value & Momentum fund is predominantly invested in quality midcap stocks complying with value criteria.

Asset Allocation Fund

SFIN No.ULIF03430/10/14BSLIASTALC109



About The Fund Date of Inception: 24-Sept-15

OBJECTIVE: To provide capital appreciation by investing in a suitable mix of cash, debt and equities. The investment strategy will involve a flexible policy for allocating assets among equities, bonds and cash.

STRATEGY: To appropriately allocate money between equity, debt and money market instruments, to take advantage of the movement of asset prices resulting from changing financial and economic conditions.

NAV as on 31st January 2017: ₹ 11.8563

Asset held as on 31st January 2017: ₹ 42.62 Cr

FUND MANAGER: Mr. Trilok Agarwal (Equity), Mr. Ajit Kumar PPB (Debt)

SECURITIES GOVERNMENT SECURITIES 9.16% State Government Of Rajasthan 2028 8.24% Government Of India 2033 8.28% Government Of India 2032 7.88% Government Of India 2030



8.45% Housing Development Finance Corpn. Ltd. 2026

8.32% Power Grid Corpn. Of India Ltd. 2030

ITC Ltd.

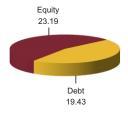
HDFC Bank Ltd.

EQUITY

ICICI Bank Ltd.
Infosys Ltd.
Reliance Industries Ltd.
Kotak Mahindra Bank Ltd.
State Bank Of India
Larsen & Toubro Ltd.
Housing Development Finance Corpn. Ltd.
GAIL (India) Ltd.
Other Equity

MMI, Deposits, CBLO & Others


AUM (in Cr)



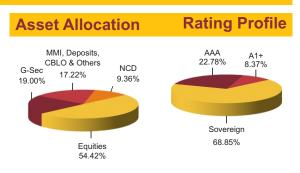
Holding 19.00%

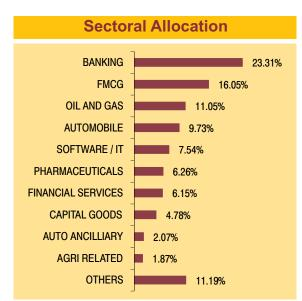
13.44% 2.86% 2.19% 0.51%

9.36% 3.06% 2.56% 2.47% 1.27%



17.22%











Fund Update:

Exposure to equities has increased to 54.42% from 49.72% and MMI has decreased to 17.22% from 18.44% on a MOM basis.

Asset Allocation fund continues to be predominantly invested in large cap stocks and highest rated fixed income instruments.

Capped Nifty Index Fund

SFIN No.ULIF03530/10/14BSLICNFIDX109



Date of Inception: 24-Sep-15 **About The Fund**

OBJECTIVE: To provide capital appreciation by investing in a portfolio of equity shares that form part of a capped nifty Index

STRATEGY: To invest in all the equity shares that form part of the Capped Nifty in the same proportion as the Capped Nifty. The Capped Nifty Index will have all 50 companies that form part of Nifty index and will be rebalanced on a quarterly basis. The index composition will change with every change in the price of Nifty constituents. Rebalancing to meet the capping requirements will be done on a quarterly basis.

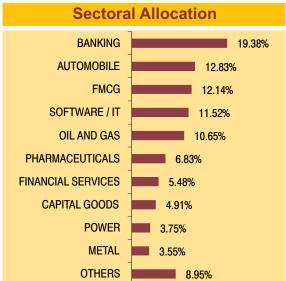
NAV as on 31st January 2017: ₹ 10.9237

Asset held as on 31st January 2017: ₹ 26.65 Cr

FUND MANAGER: Mr. Trilok Agarwal

Holding SECURITIES Equity 96.86% ITC Ltd. 7.97% HDFC Bank Ltd. 6.29% Reliance Industries Ltd. 6.27% Housing Development Finance Corpn. Ltd. 5.31% Infosys Ltd. 5.12% Larsen & Toubro Ltd. 4.31% Tata Motors Ltd. 4.09% ICICI Bank Ltd. 3.87% Tata Consultancy Services Ltd. 3.22% Maruti Suzuki India Ltd. 2.80% Other Equity 47.63% MMI, Deposits, CBLO & Others 3.14%

Rating Profile Asset Allocation MMI, Deposits, Sovereian CBLO & Others 3.14% 100.00% Equities 96.86%





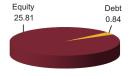


Fund Update:

Exposure to equities has decreased to 96.86% from 97.49% and MMI has increased to 3.14% from 2.51% on a MOM basis.

Capped Nifty Index fund continues to be invested in all equity shares forming part of the nifty index.

AUM (in Cr)



Platinum Plus I Fund

SFIN No.ULIF01325/02/08BSLIIPLAT1109



Date of Inception: 17-Mar-08 **About The Fund**

OBJECTIVE: To optimize the participation in an actively managed well diversified equity portfolio of fundamentally strong blue chip companies while using debt instruments & derivatives to lock ☐ incapital appreciations.

STRATEGY: The strategy of the fund is to have an optimum mix of equities & fixed income instruments, with up to 100% exposure in both equities & fixed income assets & up to 40% in Money Market Instruments. The equity investment strategy will revolve around building and actively managing a welldiversified equity portfolio of value & growth driven fundamentally strong blue chip companies by following a research focused investment approach. On the fixed income side, investments will be made in government securities, high rated corporate bonds and money market instruments. At inception, 80% □100% of the assets will be invested in equities. However, subsequently and particularly in case of a market decline, the assets may be more heavily reallocated in debt. instruments and money market funds. As a result, the future returns of Platinum Plus Fund IV may be lower than those of the equity market.

Holding

4.82%

2.66%

2.15% 0.01%

51.40%

7.20%

5.99%

5.79%

4.07%

3.62%

3.61%

3.48%

2.00%

2.00%

1.99%

11.64%

NAV as on 31st January 2017: ₹ 17.9506

Asset held as on 31st January 2017: ₹ 254.13 Cr

FUND MANAGER: Mr. Sumit Poddar (Equity), Mr. Ajit Kumar (Debt)

SECURITIES GOVERNMENT SECURITIES 8.24% Government Of India 2018

7.83% Government Of India 2018 5.69% Government Of India 2018

CORPORATE DEBT

National Bank For Agri. And Rural Development 2017 9.05% Sundaram Finance Ltd. 2018 9.3% Power Grid Corpn. Of India Ltd. 2018 9.43% Indian Railway Finance Corpn. Ltd. 2018 8.95% Power Finance Corpn. Ltd. 2018 8.3% National Bank For Agri. And Rural Development 2018 9.18% Housing Development Finance Corpn. Ltd. 2018 8.71% HDB Financial Services Ltd 2018 8.39% Gruh Finance Ltd. 2018 8.96% Hero Fincorp Ltd 2018 Other Corporate Debt

Equity

ITC I td. Housing Development Finance Corpn. Ltd. Reliance Industries Ltd. ICICI Bank Ltd. Larsen & Toubro Ltd. State Bank Of India Infosys Ltd.

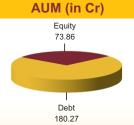
Kotak Mahindra Bank Ltd. Other Equity

HDFC Bank Ltd.

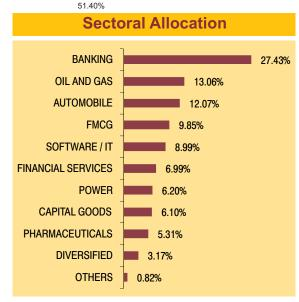
Tata Motors Ltd.

MMI, Deposits, CBLO & Others

29.07% 2.60% 2.55% 2.03% 1 95% 1.83% 1.77% 1.44% 1.41% 1.20% 1.20% 11.07% 14.72%

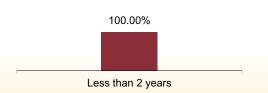


Asset Allocation Rating Profile MMI. Deposits. AA+ Sovereign CBLO & Others G-Secs 14.20% 8.57% Equities 14.72% 4.82% 29.07% AAA NCD 77 23%



Modified Duration 0.95 **Maturity (in years)** 1.22 **Yield to Maturity** 7.20%

Maturity Profile



Fund Update:

Exposure to equities has increased to 29.07% from 27.37% and MMI has decreased to 14.72% from 16.18% on a MOM basis.

Platinum Plus I fund continues to be predominantly invested in large cap stocks and highest rated fixed income instruments.

Platinum Plus II Fund

SFIN No.ULIF01425/02/08BSLIIPLAT2109



About The Fund Date of Inception: 08-Sep-08

OBJECTIVE: To optimize the participation in an actively managed well diversified equity portfolio of fundamentally strong blue chip companies while using debt instruments & derivatives to lock incapital appreciations.

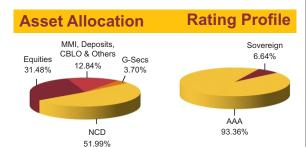
STRATEGY: To have an optimum mix of equities & fixed income instruments, with up to 100% exposure in both equities & fixed income assets & up to 40% in Money Market Instruments (MMI). At inception, 80%-100% of investible amount to be invested in equities with dynamic rebalancing of asset allocation thereafter. Utmost thrust to be laid on building a good quality portfolio. The fund would be managed within internal & regulatory guidelines

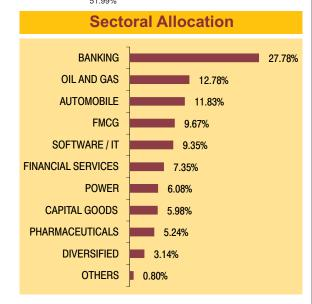
NAV as on 31st January 2017: ₹ 25.7477

Asset held as on 31st January 2017: ₹ 481.63 Cr

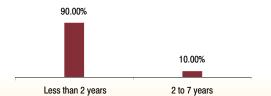
FUND MANAGER: Mr. Trilok Agarwal (Equity), Mr. Ajit Kumar PPB (Debt)

Holding **SECURITIES GOVERNMENT SECURITIES** 3.70% 5.69% Government Of India 2018 1.46% 6.05% Government Of India 2019 0.83% 7.83% Government Of India 2018 0.70% 6.05% Government Of India 2019 0.52% 8.24% Government Of India 2018 0.19% CORPORATE DEBT 51.99% National Bank For Agri. And Rural Development 2019 6.30% National Housing Bank 2018 6.03% 9.7% Power Finance Corpn. Ltd. 2018 4.57% National Bank For Agri. And Rural Development 2018 3.29% 8.55% Indian Railway Finance Corpn. Ltd. 2019 2.15% 8.93% Power Grid Corpn. Of India Ltd. 2018 2.15% 7.57% Ultratech Cement Ltd. 2019 2.11% 9.35% Power Grid Corpn. Of India Ltd. 2018 1.83% 9.43% Indian Railway Finance Corpn. Ltd. 2018 1.74% 10.85% Rural Electrification Corpn. Ltd. 2018 1.67% Other Corporate Debt 20.16% **Equity** 31.48% HDFC Bank Ltd. 2.76% ITC Ltd. 2.71% Housing Development Finance Corpn. Ltd. 2.31% Reliance Industries Ltd. 2.07% ICICI Bank I td 1.94% Larsen & Toubro Ltd. 1.88% State Bank Of India 1.53% Infosys Ltd. 1.49%











MMI, Deposits, CBLO & Others

Tata Motors Ltd.

Other Equity

Kotak Mahindra Bank Ltd.



Fund Update:

Exposure to equities has increased to 31.48% from 29.18% and MMI has decreased to 12.84% from 15.38% on a MOM basis.

Platinum Plus II fund continues to be predominantly invested in large cap stocks and highest rated fixed income instruments.

1.28%

1.28%

12.23%

12.84%

Platinum Plus III Fund

SFIN No. ULIF01628/04/09BSLIIPLAT3109



Date of Inception: 15-May-09 **About The Fund**

OBJECTIVE: To optimize the participation in an actively managed well-diversified equity portfolio of fundamentally strong blue chip companies while using debt instruments and derivatives to lockin capital appreciations. The use of derivatives will be for hedging purposes & and as approved by the IRDA.

STRATEGY: To have an optimum mix of equities & fixed income instruments, with up to 100% exposure in both equities & fixed income assets & up to 40% in Money Market Instruments (MMI). At inception, 80%-100% of investible amount to be invested in equities with dynamic rebalancing of asset allocation thereafter. Utmost thrust to be laid on building a good quality portfolio. The fund would be managed within internal & regulatory guidelines

Holdina

6.78%

5.24%

1.08%

0.23%

0.13%

0.10%

47.77%

4.13%

3.96%

3.39%

2.83%

2.79%

2.77%

2.14%

2.12%

1.91%

1.90%

NAV as on 31st January 2017: ₹ 19.8344

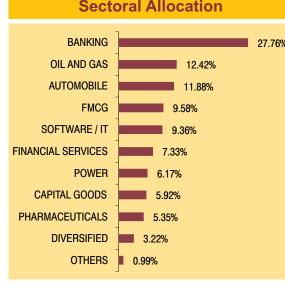
Asset held as on 31st January 2017: ₹ 548.86 Cr

FUND MANAGER: Mr. Trilok Agarwal (Equity), Mr. Ajit Kumar PPB (Debt)

SECURITIES GOVERNMENT SECURITIES 6.9% Government Of India 2019 6.05% Government Of India 2019 5.64% Government Of India 2019 6.05% Government Of India 2019 7.8% Government Of India 2020 CORPORATE DEBT 8.33% Indian Railway Finance Corpn. Ltd. 2019 National Housing Bank 2019 8.97% LIC Housing Finance Ltd. 2019 8.65% NTPC Ltd. 2019 8.2% Small Industries Development Bank Of India 2018 7.57% Ultratech Cement Ltd. 2019 National Bank For Agri. And Rural Development 2019 9.39% Power Finance Corpn. Ltd. 2019 8.85% Power Grid Corpn. Of India Ltd. 2019 8.6% Indian Railway Finance Corpn. Ltd. 2019 Other Corporate Debt E HDFC Bank Ltd. ITC I td.

Corporate Debt	19.83%
Equity	30.97%
Bank Ltd.	2.71%
	2.64%
g Development Finance Corpn. Ltd.	2.27%
e Industries Ltd.	1.93%
ank Ltd.	1.92%
& Toubro Ltd.	1.83%
ank Of India	1.50%
Ltd.	1.46%
Suzuki India Ltd.	1.26%
Mahindra Bank Ltd.	1.26%
quity	12.18%
MMI, Deposits, CBLO & Others	14.48%

Rating Profile Asset Allocation Sovereign MMI, Deposits, CBLO & Others 12.69% AA. AA 0.73% AA 1_0.51% G-Secs 14.48% 6.78% AAA Equities 86.08% NCD 30.97% 47.77% **Sectoral Allocation BANKING** 27.76% OIL AND GAS 12.42%











Housing Development Finance

Reliance Industries Ltd.

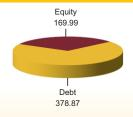
ICICI Bank Ltd. Larsen & Toubro Ltd.

Other Equity

State Bank Of India Infosys Ltd.

Maruti Suzuki India Ltd.

Kotak Mahindra Bank Ltd.



Fund Update:

Exposure to equities has increased to 30.97% from 29.18% and MMI has been decreased to 14.48% from 16.00% on a MOM basis.

Platinum Plus III fund continues to be predominantly invested in large cap stocks and highest rated fixed income instruments.

Platinum Plus IV Fund

SFIN No.ULIF01816/09/09BSLIIPLAT4109



Date of Inception: 15-Sep-09 **About The Fund**

OBJECTIVE: To optimize the participation in an actively managed well diversified equity portfolio of fundamentally strong blue chip companies while using debt instruments & derivatives to lock-in capital appreciations

STRATEGY: To have an optimum mix of equities & fixed income instruments, with up to 100% exposure in both equities & fixed income assets & up to 40% in Money Market Instruments (MMI). At inception, 80%-100% of investible amount to be invested in equities with dynamic rebalancing of asset allocation thereafter. Utmost thrust to be laid on building a good quality portfolio. The fund would be managed within internal & regulatory guidelines

Holding

12.68%

6.40%

3.11%

2.44%

0.49%

0.25%

49.15%

5.14%

5.06%

4.84%

4.31%

4.01%

3.81%

3.70%

NAV as on 31st January 2017: ₹ 17.7193

Asset held as on 31st January 2017: ₹ 409.43 Cr

FUND MANAGER: Mr. Trilok Agarwal (Equity), Mr. Ajit Kumar PPB (Debt)

SECURITIES GOVERNMENT SECURITIES 8.19% Government Of India 2020 6.9% Government Of India 2019 6.35% Government Of India 2020 6.05% Government Of India 2019 8.24% Government Of India 2018 **CORPORATE DEBT** 9.04% Rural Electrification Corpn. Ltd. 2019 9 9 Ν

9.32% Power Finance Corpn. Ltd. 2019		
9.05% Petronet LNG Ltd. 2019		
National Bank For Agri. And Rural Development 2019		
8.68% Aditya Birla Nuvo Ltd. 2020		
9.4% Housing Development Finance Corpn. Ltd. 2019		
9.63% Rural Electrification Corpn. Ltd. 2019		
8.93% Power Grid Corpn. Of India Ltd. 2019		
8.37% National Bank For Agri. And Rural Development 2020		
8.68% LIC Housing Finance Ltd. 2020		
Other Corporate Debt		

Equity HDFC Bank Ltd. ITC Ltd. Housing Development Finance Corpn. Ltd. ICICI Bank I td.

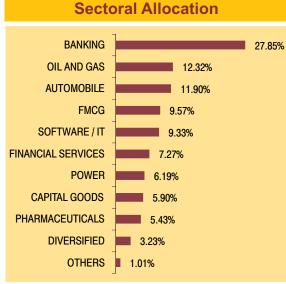
Reliance Industries Ltd. Larsen & Toubro Ltd. State Bank Of India Infosys Ltd. Maruti Suzuki India Ltd. Kotak Mahindra Bank Ltd.

Other Equity

MMI, Deposits, CBLO & Others

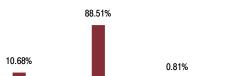
2.57% 2.55% 2.26% 10.89% 31.25% 2.75% 2.66% 2.27% 1.95% 1.93% 1.85% 1.52% 1.47% 1.28% 1.28% 12.30% 6.93%







Maturity Profile



7 years & above





Fund Update:

Less than 2 years

Exposure to equities has increased to 31.25% from 29.71% and MMI has decreased to 6.93% from 8.17% on a MOM basis.

2 to 7 years

Platinum Plus IV fund is continues to be predominantly invested in large cap stocks and highest rated fixed income instruments.

Platinum Premier Fund

SFIN No.ULIF02203/02/10BSLPLATPR1109



AA

AAA

66 09%

7.82% 7.44%

27.93%

Date of Inception: 15-Feb-10 **About The Fund**

OBJECTIVE: To optimise the participation in an actively managed well-diversified equity portfolio of fundamentally strong blue chip companies while using debt instruments and derivatives to lock-in capital appreciations. The use of derivatives will be for hedging purposes only and as approved by the IRDA.

STRATEGY: To dynamically manage the allocation between equities and fixed income instruments, while using derivatives when necessary and for hedging purposes only. The equity investment strategy will revolve around building and actively managing a well-diversified equity portfolio of value & growth driven fundamentally strong blue chip companies by following a research-focused investment approach. On the fixed income side, investments will be made in government securities, high rated corporate bonds and money market instruments.

3.95%

3.60%

2.80%

2.80%

2.78%

2.75%

2.73%

10.96%

35.58%

3.18%

3.03%

2.57%

2.21%

2.19%

2.10%

1.72%

1.68%

1.45%

1.44%

14.00%

6.46%

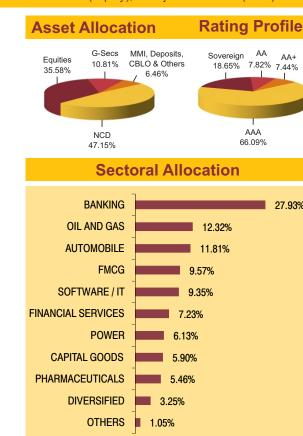
NAV as on 31st January 2017: ₹ 17.5458

Asset held as on 31st January 2017: ₹ 565.18 Cr

FUND MANAGER: Mr. Sumit Poddar (Equity), Mr. Ajit Kumar PPB (Debt)

SECURITIES Holding GOVERNMENT SECURITIES 10.81% 6.35% Government Of India 2020 5.54% 8.19% Government Of India 2020 3.62% 7.8% Government Of India 2020 1.19% 8.15% Government Of India 2022 0.47% CORPORATE DEBT 47.15% 5.85% 4.59% 4.34%

8.37% National Bank For Agri. And Rural Development 2020 8.18% National Bank For Agri. And Rural Development 2020 Housing Development Finance Corpn. Ltd. 2020 8.68% Aditya Birla Nuvo Ltd. 2020 8.3% Steel Authority Of India Ltd. 2020 8.95% Larsen & Toubro Ltd. 2020 8.87% Rural Electrification Corpn. Ltd. 2020 8.7% Power Finance Corpn. Ltd. 2020 8.97% Tata Sons Ltd. 2020 7.93% Power Grid Corpn. Of India Ltd. 2020 Other Corporate Debt Equity HDFC Bank Ltd ITC I td. Housing Development Finance Corpn. Ltd. ICICI Bank Ltd. Reliance Industries Ltd. Larsen & Toubro Ltd. State Bank Of India Infosys Ltd. Kotak Mahindra Bank Ltd. Maruti Suzuki India I td. Other Equity




Modified Duration 2.54 Maturity (in years) 3.17 **Yield to Maturity** 7.09% **Maturity Profile**



Fund Update:

Exposure to equities has increased to 35.58% from 33.70% and MMI has slightly decreased to 6.46% from 6.68% on a MOM basis.

Platinum Premier fund continues to be predominantly invested in large cap stocks and highest rated fixed income instruments.



MMI, Deposits, CBLO & Others

Platinum Advantage Fund

SFIN No.ULIF02408/09/10BSLPLATADV109



About The Fund Date of Inception: 20-Sep-10

OBJECTIVE: To optimize the participation in an actively managed well-diversified equity portfolio of fundamentally strong blue chip companies while using debt instruments and derivatives to lock-in capital appreciations. The use of derivatives will be for hedgingpurposes only and as approved by the IRDA.

STRATEGY: To dynamically manage the allocation between equities and fixed income instruments, while using derivatives when necessary and for hedging purposes only. The equity investment strategy will revolve around building and actively managing awell-diversified equity portfolio of value & growth driven fundamentally strong blue-chipcompanies by following a research-focused investment approach. On the fixed income side, investments will be made in government securities, high rated corporate bonds and money market instruments.

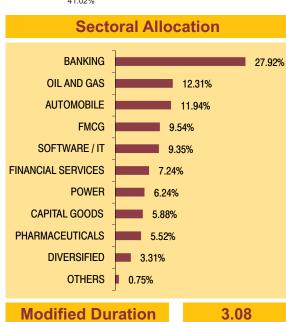
NAV as on 31st January 2017: ₹ 15.4909

Asset held as on 31st January 2017: ₹ 898.92 Cr

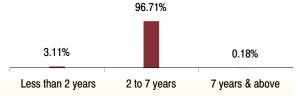
FUND MANAGER: Mr. Sumit Poddar (Equity), Mr. Ajit Kumar PPB (Debt)

Holding SECURITIES GOVERNMENT SECURITIES 21.15% 8.12% Government Of India 2020 17.34% 8.27% Government Of India 2020 2.65% 0.59% 8.43% State Government Of Kerala 2020 8.42% State Government Of Andhra Pradesh 2020 0.58% CORPORATE DEBT 36.56% 8.35% LIC Housing Finance Ltd. 2020 3.98% 8.93% Power Grid Corpn. Of India Ltd. 2020 2.96% 8.85% Power Grid Corpn. Of India Ltd. 2020 2.96% 8.78% Power Finance Corpn. Ltd. 2020 2.94% 8.4% Larsen & Toubro Ltd. 2020 2.90% 8.67% LIC Housing Finance Ltd. 2020 2.87% Rural Electrification Corpn. Ltd. 2020 2.33% 8.18% NTPC Ltd. 2020 1.75% 8.88% LIC Housing Finance Ltd. 2020 1.73% 8.5% Housing Development Finance Corpn. Ltd. 2020 1.71% 10.42% Other Corporate Debt **Equity** 41.02% HDFC Bank Ltd. 3.60% ITC I td. 3.48% Housing Development Finance Corpn. Ltd. 2.97% ICICI Bank Ltd. 2.58% Reliance Industries Ltd. 2.53% Larsen & Toubro Ltd. 2.41% State Bank Of India 1.99% Infosvs Ltd. 1.93% Kotak Mahindra Bank Ltd. 1.70% Maruti Suzuki India Ltd. 1.69% Other Equity 16.14%





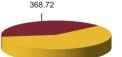




Fund Update:

Exposure to equities has increased to 41.02% from 38.70% and MMI has slightly decreased to 1.26% from 1.75% on a MOM basis.

Platinum advantage fund continues to be predominantly invested in large cap stocks and highest rated fixed income instruments.



MMI, Deposits, CBLO & Others

AUM (in Cr)

Equity

Debt 530.20 1.26%

Foresight Single Pay Fund

SFIN No.ULIF02610/02/11BSLFSITSP1109



About The Fund Date of Inception: 22-Feb-11

OBJECTIVE: To optimise the participation in an actively managed well-diversified equity portfolio of fundamentally strong blue chip companies while using debt instruments and derivatives tolock-in capital appreciations. The use of derivatives will be for hedging purposes only and as approved by the IRDA.

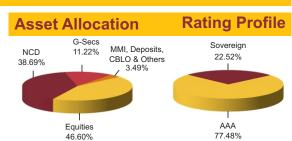
STRATEGY: To optimise the participation in an actively managed well-diversified equity portfolio of fundamentally strong blue chip companies while using debt instruments and derivatives to lock-in capital appreciations. The use of derivatives will be for hedging purposes only and as approved by the IRDA.

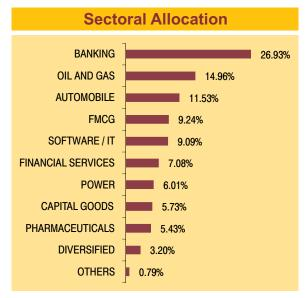
NAV as on 31st January 2017: ₹ 16.3846

Asset held as on 31st January 2017: ₹ 83.57 Cr

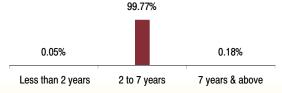
FUND MANAGER: Mr. Dhrumil Shah (Equity), Mr. Ajit Kumar (Debt)

SECURITIES	Holding
GOVERNMENT SECURITIES	11.22%
7.8% Government Of India 2021	7.01%
8.79% Government Of India 2021	2.93%
8.66% State Government Of Andhra Pradesh 2021	1.28%
CORPORATE DEBT	38.69%
9.36% Power Finance Corpn. Ltd. 2021	6.48%
8.54% NHPC Ltd. 2021	6.35%
8.44% Rural Electrification Corpn. Ltd. 2021	6.31%
8.93% Power Grid Corpn. Of India Ltd. 2021	5.79%
8.6% India Infradebt Ltd 2021	5.39%
9.57% Indian Railway Finance Corpn. Ltd. 2021	3.95%
9.15% Export Import Bank Of India 2021	2.57%
8.33% NTPC Ltd. 2021	1.75%
8.49% NTPC Ltd. 2025	0.09%
Equity	46.60%
HDFC Bank Ltd.	3.93%
ITC Ltd.	3.83%
Housing Development Finance Corpn. Ltd.	3.30%
ICICI Bank Ltd.	2.82%
Reliance Industries Ltd.	2.81%
Larsen & Toubro Ltd.	2.67%
State Bank Of India	2.18%
Infosys Ltd.	2.13%









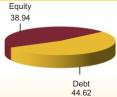


MMI, Deposits, CBLO & Others

Kotak Mahindra Bank Ltd.

Maruti Suzuki India Ltd.

Other Equity



Fund Update:

Exposure to equities has increased to 46.60% from 43.43% and MMI has increased to 3.49% from 2.98% on a MOM basis.

Foresight single pay fund continues to be predominantly invested in large cap stocks and highest rated fixed income instruments.

1.85%

1.85%

19.22%

3.49%

Foresight 5 Pay Fund

SFIN No.ULIF02510/02/11BSLFSIT5P1109



About The Fund Date of Inception: 22-Feb-11

OBJECTIVE: To optimise the participation in an actively managed well-diversified equity portfolio of fundamentally strong blue chip companies while using debt instruments and derivatives tolock-in capital appreciations. The use of derivatives will be for hedging purposes only and as approved by the IRDA.

STRATEGY: To optimise the participation in an actively managed well-diversified equity portfolio of fundamentally strong blue chip companies while using debt instruments and derivatives to lock-in capital appreciations. The use of derivatives will be for hedging purposes only and as approved by the IRDA.

NAV as on 31st January 2017: ₹ 15.2253

FUND MANAGER: Mr. Dhrumil Shah (Equity), Mr. Ajit Kumar PPB (Debt)

Asset held as on 31st January 2017: ₹ 2556.71 Cr	FUND MANAGER: Mr.
SECURITIES	Holding
GOVERNMENT SECURITIES	19.13%
7.8% Government Of India 2021 8.79% Government Of India 2021 7.94% Government Of India 2021 8.66% State Government Of Andhra Pradesh 2021 6.65% Government Of India 2023 8.56% State Government Of Andhra Pradesh 2021 7.8% Government Of India 2020 10.25% Government Of India 2021 8.15% Government Of India 2022 8.24% Government Of India 2018 Other Government Securities	9.48% 4.42% 1.54% 1.00% 0.50% 0.42% 0.28% 0.21% 0.19% 0.17% 0.92%
CORPORATE DEBT	43.19%
9.57% Indian Railway Finance Corpn. Ltd. 2021 8.33% NTPC Ltd. 2021 8.44% Rural Electrification Corpn. Ltd. 2021 8.55% Power Finance Corpn. Ltd. 2021 8.54% NHPC Ltd. 2021 9% Export Import Bank Of India 2019 9.3% Power Grid Corpn. Of India Ltd. 2021 9.75% Larsen & Toubro Ltd. 2022 7.5% Power Finance Corpn. Ltd. 2021 9.61% Power Finance Corpn. Ltd. 2021 Other Corporate Debt	3.62% 1.99% 1.65% 1.61% 1.45% 1.28% 1.27% 1.08% 0.99% 0.92% 27.33%
Equity	35.09%
ITC Ltd. HDFC Bank Ltd. Housing Development Finance Corpn. Ltd. Reliance Industries Ltd. ICICI Bank Ltd. Larsen & Toubro Ltd. Infosys Ltd. State Bank Of India	2.91% 2.90% 2.52% 2.15% 2.10% 2.03% 1.63% 1.61%

Rating Profile Asset Allocation MMI. Deposits. Sovereign G-Secs CBLO & Others AA+ 19.13% 30.85% 2.59% 0.04% 0.01% Equities NCD 43.19% AAA 35.09% 69.10% **Sectoral Allocation BANKING** 26.61% **OIL AND GAS** 15.35% **AUTOMOBILE** 11.49% **FMCG** 9.34% SOFTWARE / IT 9.20% FINANCIAL SERVICES 7.20% **POWER** 6.03% **CAPITAL GOODS** 5.79% **PHARMACEUTICALS** 5.20% **DIVERSIFIED** 3.10% **OTHERS** 0.69% **Modified Duration** 3.40 Maturity (in years) 4.28 **Yield to Maturity** 6.94% **Maturity Profile** 88.24% 10.55% 1.21%

MMI, Deposits, CBLO & Others

Maruti Suzuki India Ltd.

Other Equity

Kotak Mahindra Bank Ltd.

AUM (in Cr)



Fund Update:

Less than 2 years

Exposure to equities has increased to 35.09% from 32.51% and MMI has decreased to 2.59% from 4.38% a MOM basis.

2 to 7 years

7 years & above

Foresight 5 pay fund continues to be predominantly invested in large cap stocks and highest rated fixed income instruments.

1.40%

1.38%

14.44%

2.59%



About The Fund Date of Inception: 16-Dec-09

OBJECTIVE: To optimize the participation in an actively managed well-diversified equity portfolio of fundamentally strong blue chip companies which using debt instruments and derivatives to ensure capital protection after five years. The use of derivatives will be for hedging purposes only and as approved by the IRDA.

STRATEGY: To dynamically manage the allocation between equities and fixed income instruments, while using derivatives when necessary and for hedging purposes only. The equity investment strategy will revolve around building and actively managing a well-diversified equity portfolio of value & growth driven fundamentally strong blue chip companies by following a research-focused investment approach. On the fixed income side, investments will be made in government securities, high rated corporate bonds and money market instruments.

1.87%

NAV as on 31st January 2017: ₹ 17.8528

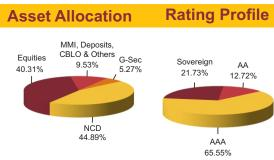
9.63% Rural Electrification Corpn. Ltd. 2019

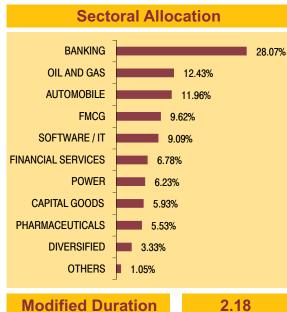
Asset held as on 31st January 2017: ₹ 28.11 Cr FUND MANAGER: Mr. Sumit Poddar (Equity), Mr. Ajit Kumar (Debt)

SECURITIES Holding **GOVERNMENT SECURITIES** 5.27% 7.8% Government Of India 2020 5.27% CORPORATE DEBT 44.89% 8.7% Power Finance Corpn. Ltd. 2020 9.30% 9.25% Power Grid Corpn. Of India Ltd. 2019 7.56% 9.4% Housing Development Finance Corpn. Ltd. 2019 7.40% 8.6% Steel Authority Of India Ltd. 2019 7.30% 8.55% Tata Sons Ltd. 2020 4.01% 8.76% Power Finance Corpn. Ltd. 2019 3.72% 8.37% National Bank For Agri. And Rural Development 2020 3.72%

Equity 40.31% HDFC Bank Ltd. 3.56% ITC Ltd. 3.45% Housing Development Finance Corpn. Ltd. 2.73% ICICI Bank Ltd. 2.53% Reliance Industries Ltd. 2.52% Larsen & Toubro Ltd. 2.39% State Bank Of India 1.97% Infosys Ltd. 1.90% Kotak Mahindra Bank Ltd. 1.66% Maruti Suzuki India Ltd. 1.66% Other Equity 15.93% MMI, Deposits, CBLO & Others 9.53%

AUM (in Cr) Equity 11.33 Debt 16.78







2.56

Fund Update:

Maturity (in years)

Exposure to equities has increased to 40.31% from 37.77% and MMI has decreased to 9.53% from 11.83% on a MOM basis.

Titanium I fund continues to be predominantly invested in large cap stocks and highest rated fixed income instruments.

Titanium II Fund

SFIN No.ULIF02011/12/09BSLITITAN2109



About The Fund Date of Inception: 16-Mar-10

OBJECTIVE: To optimize the participation in an actively managed well-diversified equity portfolio of fundamentally strong blue chip companies which using debt instruments and derivatives to ensure capital protection after five years. The use of derivatives will be for hedging purposes only and as approved by the IRDA.

STRATEGY: To dynamically manage the allocation between equities and fixed incomeinstruments, while using derivatives when necessary and for hedging purposes only. The equity investment strategy will revolve around building and actively managing a well-diversified equity portfolio of value & growth driven fundamentally strong bluechip companies by following a research-focused investment approach. On the fixed income side, investments will be made in government securities, high rated corporate bonds and money market instruments.

NAV as on 31st January 2017: ₹ 17.3535

Asset held as on 31st January 2017: ₹ 7.44 Cr

FUND MANAGER: Mr. Sumit Poddar (Equity), Mr. Ajit Kumar (Debt)

SECURITIES

GOVERNMENT SECURITIES

8.27% Government Of India 2020 7.8% Government Of India 2020

CORPORATE DEBT

8.37% National Bank For Agri. And Rural Development 2020

8.49% NHPC Ltd. 2020

8.75% Reliance Industries Ltd. 2020

Equity

HDFC Bank Ltd.

ITC Ltd.

Housing Development Finance Corpn. Ltd.

ICICI Bank Ltd.

Reliance Industries Ltd.

Larsen & Toubro Ltd.

State Bank Of India

Infosys Ltd.

Maruti Suzuki India Ltd.

Kotak Mahindra Bank Ltd.

Other Equity

MMI, Deposits, CBLO & Others

AUM (in Cr)



Holding

21.89%

14.20% 7.68%

22.57%

9.83% 7.09%

5.65%

43.56%

3.82% 3.69% 3.12%

2.73%

2.65% 2.55%


2.11%

1.82%

1.79%

17.25%

11.99%



Sectoral Allocation

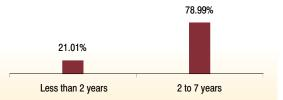


Modified Duration 2.26

Maturity (in years) 2.68

Yield to Maturity 6.51%

Maturity Profile



Fund Update:

Exposure to equities has increased to 43.56% from 40.09% and MMI has decreased to 11.99% from 16.31% on a MOM basis.

Titanium II fund continues to be predominantly invested in large cap stocks and highest rated fixed income instruments.

Titanium III Fund

SFIN No.ULIF02111/12/09BSLITITAN3109



Sovereign

50.60%

28.07%

Date of Inception: 16-Jun-10 **About The Fund**

OBJECTIVE: To optimize the participation in an actively managed well-diversified equity portfolio of fundamentally strong blue chip companies which using debt instruments and derivatives to ensure capital protection after five years. The use of derivatives will be for hedging purposes only and as approved by the IRDA.

STRATEGY: To dynamically manage the allocation between equities and fixed income instruments, while using derivatives when necessary and for hedging purposes only. The equity investment strategy will revolve around building and actively managing a well-diversified equity portfolio of value & growth driven fundamentally strong bluechip companies by following a research-focused investment approach. On the fixed income side, investments will be made in government securities, high rated corporate bonds and money market instruments.

4.27%

4.02%

3.48%

3.05%

2.96%

2.82%

2.35%

2.24%

2.09%

1.99%

18.85%

12.03%

NAV as on 31st January 2017: ₹ 15.5322

Asset held as on 31st January 2017: ₹ 3.67 Cr

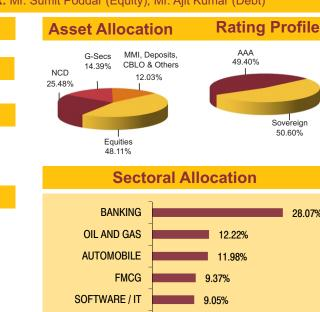
FUND MANAGER: Mr. Sumit Poddar (Equity), Mr. Ajit Kumar (Debt)

Holding SECURITIES GOVERNMENT SECURITIES 14.39% 8.27% Government Of India 2020 14.39% CORPORATE DEBT 25.48% 8.48% 5.72% 5.69% 5.58% 48.11%

 8.95% LIC Housing Finance Ltd. 2020 8.75% Reliance Industries Ltd. 2020 8.37% National Bank For Agri. And Rural Development 2020 8.55% Tata Sons Ltd. 2020 		
Equity		
HDFC Bank Ltd. ITC Ltd. Housing Development Finance Corpn. Ltd. ICICI Bank Ltd. Reliance Industries Ltd. Larsen & Toubro Ltd. State Bank Of India Infosys Ltd. Maruti Suzuki India Ltd. Kotak Mahindra Bank Ltd. Other Equity		
MMI, Deposits, CBLO & Others		



Debt

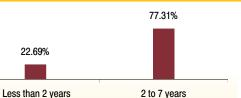






ield to	Maturity	6.78%

Maturity Profile



Exposure to equities has increased to 48.11% from 45.81% and MMI has decreased to 12.03% from 13.75% on a MOM basis.

Titanium III fund continues to be predominantly invested in large cap stocks and highest rated fixed income instruments.

34

Pension Nourish Fund

SFIN No.ULIF00604/03/03BSLNOURISH109



Date of Inception: 12-Mar-03 **About The Fund**

OBJECTIVE: The objective of this Investment Fund Option is to generate consistent returns through active management of fixed income portfolio and focus on creating long-term equity portfolio, which will enhance yield of composite portfolio with minimum risk.

STRATEGY: To invest in fixed income securities with marginal exposure to equity up to 10% at low level of risk. This product is suitable for those who want to preserve their capital and earn steady return on investment through higher exposure to debt securities.

NAV as on 31st January 2017: ₹ 31.6228

BENCHMARK: BSE 100, Crisil Composite Bond Fund Index & Crisil Liquid Fund Index

FUND MANAGER: Mr. Sumit Poddar (Equity), Mr. Ajit Kumar PPB (Debt)

Asset held as on 31st January 2017: ₹ 11.09 Cr Pension Nourish —

AUM (in Cr) Equity 1 09

Asset Allocation Rating Profile Sovereign Equities MMI. Deposits. G-sec 42.97% CBLO & Others 9.85% 37.25% 3.12% 3.46% AAA NCD 53.91%

SECURITIES

Jul-15

Jan-15 Jul-14

GOVERNMENT SECURITIES

8.33% Government Of India 2026 8.28% Government Of India 2027

8.3% Government Of India 2040

7.59% Government Of India 2026

CORPORATE DEBT

8.4% Nuclear Power Corpn. Of India Ltd. 2028 9.04% Rural Electrification Corpn. Ltd. 2019

Jan-13 Jul-13 Jan-14

8.12% ONGC Mangalore Petrochemicals Limited 2019

9.95% Food Corporation Of India 2022

9.37% Power Finance Corpn. Ltd. 2024

10.7% Indian Railway Finance Corpn. Ltd. 2023

8.9% Steel Authority Of India Ltd. 2019

9.74% Tata Sons Ltd. 2024

9.15% Export Import Bank Of India 2022

9.36% Power Finance Corpn. Ltd. 2021

Other Corporate Debt

Holding

37.25%

14.94% 9.93% 7.56%

4.82% 49.44% 9.86%

> 9.49% 9.24% 5.03% 4.00% 3.21%

2.70% 1.98%

1.96% 1.95% 0.01%

9.85%

0.75% 0.67% 0.56% 0.47% 0.43% 0.42% 0.40% 0.39% 0.38% 0.33% 5.06%

3.46%

ICICI Bank Ltd.

HDFC Bank Ltd. ITC I td.

Larsen & Toubro Ltd.

Tata Motors Ltd. State Bank Of India

Housing Development Finance Corpn. Ltd.

Infosys Ltd.

Kotak Mahindra Bank Ltd.

Reliance Industries Ltd.

Other Equity

MMI, Deposits, CBLO & Others

Equity

Fund Update:

Exposure to equities has decreased to 9.85% from 10.51% and MMI has slightly increased to 3.46% from 3.37% on a MOM basis.

Pension nourish fund continues to be predominantly invested in highest rated fixed income instruments.



Pension Growth Fund

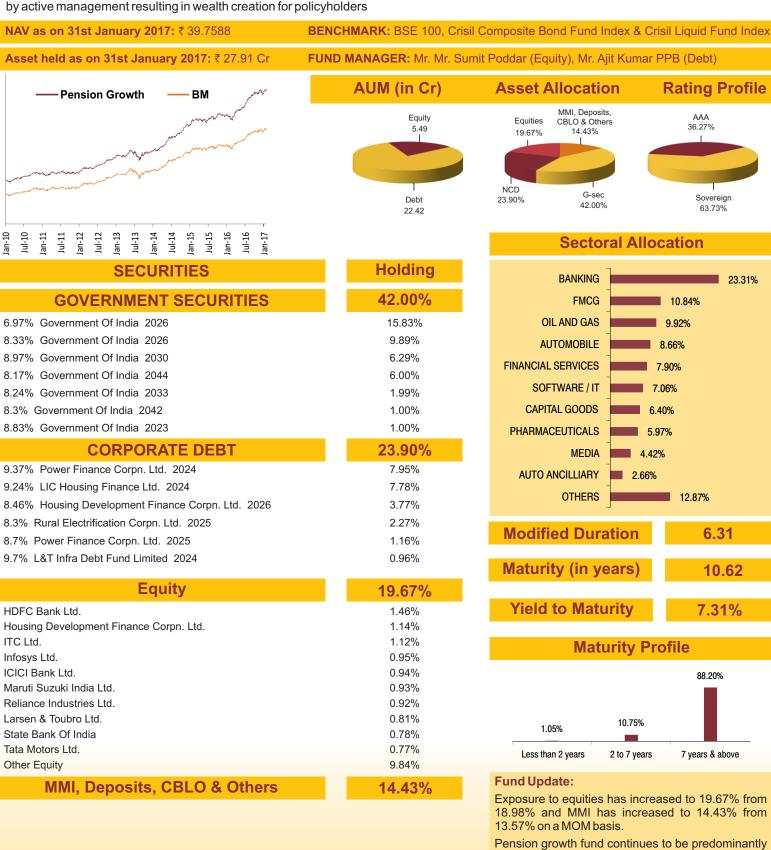
SFIN No.ULIF00504/03/03BSLIGROWTH109



About The Fund Date of Inception: 18-Mar-03

OBJECTIVE: This Investment Fund Option helps you grow your capital through enhanced returns over a medium to long term period through investments in equity and debt instruments, thereby providing a good balance between risk and return. This Investment Fund Option is suitable for those who want to earn a higher return on investment through balanced exposure to equity and debt securities.

STRATEGY: To earn capital appreciation by maintaining diversified equity portfolio and seek to earn regular return on the fixed income portfolio by active management resulting in wealth creation for policyholders



invested in highest rated fixed income instruments.

Pension Enrich Fund

SFIN No.ULIF00404/03/03BSLIENRICH109



Date of Inception: 12-Mar-03 **About The Fund**

OBJECTIVE: This Investment Fund Option helps build your capital and generate better returns at moderate level of risk, over a medium or long-term period through a proper balance of investment in equity and debt.

STRATEGY: To generate better return with moderate level of risk through active management of fixed income portfolio and focus on creating a long-term equity portfolio, which will enhance yield of the composite portfolio with low level of risk.

NAV as on 31st January 2017: ₹ 47.4218

BENCHMARK: BSE 100, Crisil Composite Bond Fund Index & Crisil Liquid Fund Index

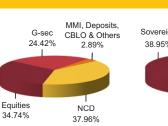
Asset Allocation

FUND MANAGER: Mr. Dhrumil Shah (Equity), Mr. Ajit Kumar PPB (Debt)

Pension Enrich — Jan-13 Jan-12 Jul-12 Jan-14 Jul-14 Jan-15 Jan-16 \exists ≒ Ⅎ

Asset held as on 31st January 2017: ₹ 150.91 Cr

AUM (in Cr) Equity 52.42 Debt





SECURITIES

GOVERNMENT SECURITIES

8.28% Government Of India 2027 7.59% Government Of India 2026 8.3% Government Of India 2042 9.15% Government Of India 2024

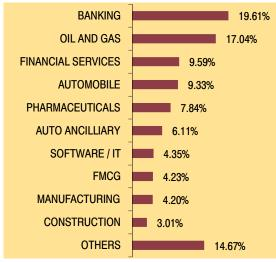
8.6% Government Of India 2028

Holding

98.49

24.42%

9.12% 7.09% 5.20% 1.51% 1.49%



Sectoral Allocation

CORPORATE DEBT 9.25% Power Grid Corpn. Of India Ltd. 2027

9.2% Cholamandalam Investment And Finance Co. Ltd. 2019

8.12% Export Import Bank Of India 2031 9.95% Food Corporation Of India 2022

9.55% Hindalco Industries Ltd. 2022

9.18% Housing Development Finance Corpn. Ltd. 2018

8.74% Mahindra Rural Housing Finance Ltd 2019

8.9% Steel Authority Of India Ltd. 2019

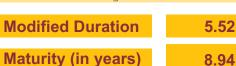
9.81% Power Finance Corpn. Ltd. 2018

9.37% Power Finance Corpn. Ltd. 2024

Other Corporate Debt

37.96%

7.51% 5.08% 3.54% 2.22% 2.12% 2.02% 2.01% 1.99% 1.87% 1.47% 8.14%



Yield to Maturity 7.30%

Maturity Profile

30.21%

2 to 7 years

63.07%

7 years & above

Equity

GAIL (India) Ltd. ICICI Bank Ltd. Tata Motors Ltd. Infosys Ltd.

Reliance Industries Ltd. Indusind Bank Ltd. State Bank Of India

Bharat Forge Ltd.

ITC Ltd.

HDFC Bank Ltd. Other Equity

MMI, Deposits, CBLO & Others

34.74%

1.62% 1.38% 1.32% 1.31% 1.30% 1.27% 1.12% 1.10% 1.10% 1.09% 22.11%

2.89%

Fund Update:

Exposure to equities has increased to 34.74% from 31.30% and MMI has decreased to 2.89% from 3.95% on a MOM basis.

Pension enrich fund continues to be predominantly invested in large cap stocks and highest rated fixed income instruments.

6.72%

Less than 2 years

Annexure as on 31st January 2017

Figures in percentage(%)



i igailee iii pereeintage(70)				msurance	,
Birla Liquid Plus Fund		Birla Sun Life Mutual Fund	1.13	8.37% Rural Electrification Corpn. Ltd. 2020	0.57
		UTI Mutual Fund	0.77	8.95% HDFC Bank Ltd. 2022	0.56
Corporate Debt	8.22	9.75% State Bank Of Bikaner And Jaipur 2019	0.54	9.74% Tata Sons Ltd. 2024	0.52
8.8% ICICI Home Finance Co. Ltd. 2017	4.68	9.75% State Bank Of Bikaner And Jaipur 2018	0.54	8.4% Power Grid Corpn. Of India Ltd. 2030	0.51
9.6% Housing Development Finance Corpn. Ltd. MMI, Deposits, CBLO & Others	91.78	9.75% State Bank Of Bikaner And Jaipur 2019	0.54	8.87% Export Import Bank Of India 2022	0.50
Bharat Financial Inclusion Ltd 2017	8.94	9.75% State Bank Of Bikaner And Jaipur 2018	0.54	8.2% Power Finance Corpn. Ltd. 2025	0.49
State Bank Of Hyderabad 2017	8.12	9.75% State Bank Of Bikaner And Jaipur 2018	0.54	9.37% Power Finance Corpn. Ltd. 2024	0.35
L&T Infrastructure Finance Ltd. 2017	6.82	9.75% State Bank Of Bikaner And Jaipur 2019	0.54	9.45% LIC Housing Finance Ltd. 2022	0.34
L&T Fincorp Ltd 2017	6.22	9.75% State Bank Of Bikaner And Jaipur 2020	0.54	9.25% LIC Housing Finance Ltd. 2022	0.34
8.05% Dcb Bank Limited 2017	5.85	9.75% State Bank Of Bikaner And Jaipur 2018	0.54	8.85% Axis Bank Ltd. 2024	0.33
7.25% HDFC Bank Ltd. 2017	5.85	9.75% State Bank Of Bikaner And Jaipur 2018	0.54	9.5% Housing Development Finance Corpn. Ltd. 210.1% Power Grid Corpn. Of India Ltd. 2022	0.17
Indusind Bank Ltd. 2017	5.21	9.75% State Bank Of Bikaner And Jaipur 2018	0.54	2% Tata Steel Ltd. 2022	0.11
Can Fin Homes Ltd. 2017	4.05	9.75% State Bank Of Bikaner And Jaipur 2018	0.54	270 Tata Oteer Eta. 2022	0.00
7.9% Axis Bank Ltd. 2017	3.51	9.75% State Bank Of Bikaner And Jaipur 2018	0.54	MMI, Deposits, CBLO & Others	4.47
Canara Bank 2017 Corporation Bank 2017	3.49 3.48	9.75% State Bank Of Bikaner And Jaipur 2019	0.54	UTI Mutual Fund	1.21
Kotak Mahindra Invsts. Ltd. 2017	3.42	Cash & Cash Equivalent	8.80	Clearing Corporation Of India Ltd. 2017	0.22
Bank Of Maharashtra 2017	3.25	Blate Leaven Adventure Food		LIC Mutual Fund	0.10
Cholamandalam Investment And Finance Co. Ltd.	. 2017 2.33	Birla Income Advantage Fund		Cash & Cash Equivalent	2.95
Cholamandalam Investment And Finance Co. Ltd.	. 2017 2.03	Government Securities	51.06	Birla Income Advantage Guarante	ed
HDFC Bank Ltd. 2017	2.00	7.59% Government Of India 2029	11.66		
Birla Sun Life Mutual Fund	1.87	6.97% Government Of India 2026	9.75	Government Securities	28.13
LIC Mutual Fund	1.87	8.17% Government Of India 2044	4.91	7.35% Government Of India 2024	9.91
UTI Mutual Fund	1.87	8.24% Government Of India 2033	4.49	7.59% Government Of India 2029	4.54
Reliance Mf Equitas Finance Limited 2017	1.85 1.67	7.88% Government Of India 2030 7.61% Government Of India 2030	4.22 4.21	8.83% Government Of India 2041	4.50
7.9% Axis Bank Ltd. 2017	1.17	8.21% State Government Of Rajasthan 2026	4.21	8.79% Government Of India 2021	3.52
8% Axis Bank Ltd. 2017	1.17	8.13% Government Of India 2045	2.26	8.6% Government Of India 2028	2.14
8% Axis Bank Ltd. 2017	1.17	7.59% Government Of India 2026	1.67	8.13% Government Of India 2045	2.12
Hdb Financial Services Ltd 2017	1.14	6.62% Government Of India 2051	1.49	8.3% Government Of India 2040	1.07
7.4% Corporation Bank 2017	1.11	8.83% Government Of India 2041	0.92	8.17% Government Of India 2044	0.32
7.65% Corporation Bank 2017	1.11	8.97% Government Of India 2030 8.3% Government Of India 2040	0.55 0.52	Corporate Debt	56.98
Cash & Cash Equivalent	1.22	8.28% Government Of India 2027	0.26	8.12% Export Import Bank Of India 2031	5.09
		Corporate Debt	44.47	8.14% Nuclear Power Corpn. Of India Ltd. 2026	4.09
Birla Assure Fund		8.05% NTPC Ltd. 2026	2.48	8.13% Power Grid Corpn. Of India Ltd. 2022	3.96
Covernment Securities	A EC	8.85% Tata Capital Financial Services Limited 2019		9.2% Cholamandalam Investment And Finance Co. Ltd. 2019	3.90
Government Securities 9.2% Government Of India 2030	4.56 4.56	8.12% ONGC Mangalore Petrochemicals Limited 2		8.72% Kotak Mahindra Bank Ltd. 2022	3.01
		9.6% Hindalco Industries Ltd. 2022	1.67	9.13% Cholamandalam Investment And	
Corporate Debt	64.38 5.35	8.2% Power Grid Corpn. Of India Ltd. 2025 8.72% Kotak Mahindra Bank Ltd. 2022	1.65 1.64	Finance Co. Ltd. 2019	2.92
9.81% Power Finance Corpn. Ltd. 20188.12% ONGC Mangalore Petrochemicals Limited		8.45% Housing Development Finance Corpn. Ltd. 2		8.5% Repco Home Finance Ltd 2019	2.86
8.37% Rural Electrification Corpn. Ltd. 2020	2.87	8.75% Housing Development Finance Corpn. Ltd. 2		8.5% NHPC Ltd. 2030 9.25% Power Grid Corpn. Of India Ltd. 2027	2.62 2.16
8.4% Power Grid Corpn. Of India Ltd. 2020	2.87	9.13% Cholamandalam Investment And	202	9.4% Rural Electrification Corpn. Ltd. 2021	2.07
8.4% Larsen & Toubro Ltd. 2020	2.87	Finance Co. Ltd. 2019	1.28	8.2% Power Finance Corpn. Ltd. 2025	2.00
8.5% NHPC Ltd. 2019 8.13% Power Grid Corpn. Of India Ltd. 2020	2.86 2.85	9.55% Hindalco Industries Ltd. 2022	1.25	10.5% AU Financiers (India) Limited 2019	1.96
8.95% Power Finance Corpn. Ltd. 2018	2.81	8.83% Export Import Bank Of India 2023	1.18	8.74% Mahindra Rural Housing Finance Ltd 2019	1.93
9.13% Cholamandalam Investment And		6.99% Ultratech Cement Ltd. 2021	0.93	8.8% ICICI Home Finance Co. Ltd. 2017 8.14% Nuclear Power Corpn. Of India Ltd. 2027	1.91 1.52
Finance Co. Ltd. 2019	2.81	9.34% Rural Electrification Corpn. Ltd. 2024	0.87	9.36% Power Finance Corpn. Ltd. 2021	1.03
8.85% Axis Finance Limited 20198.58% Housing Development Finance Corpn. Ltd	2.81	8.85% NHPC Ltd. 2026	0.87	9.25% Reliance Jio Infocomm Limited 2024	1.03
8.5% Repco Home Finance Ltd 2019	2.75	8.93% Power Grid Corpn. Of India Ltd. 2025	0.86	8.84% Power Finance Corpn. Ltd. 2023	1.02
8.9% Indiabulls Housing Finance Ltd 2021	2.75	8.4% Nuclear Power Corpn. Of India Ltd. 2029	0.86	8.85% Axis Bank Ltd. 2024	1.02
9.63% Rural Electrification Corpn. Ltd. 2019	2.60	8.5% NHPC Ltd. 2026	0.85	8.37% NABARD 2020 8.4% Larsen & Toubro Ltd. 2020	1.00 0.99
8.7% Sundaram Finance Ltd. 2017	1.99	8.4% Power Grid Corpn. Of India Ltd. 2029	0.85	9.44% LIC Housing Finance Ltd. 2019	0.99
9.2% Cholamandalam Investment And Finance Co. Ltd. 2019	1.97	8.4% Power Grid Corpn. Of India Ltd. 20289.25% Reliance Jio Infocomm Limited 2024	0.84 0.84	8.51% India Infradebt Ltd 2021	0.98
8.37% NABARD 2020	1.73	8.4% Power Grid Corpn. Of India Ltd. 2026	0.84	8.49% L&T Infra Debt Fund Limited 2025	0.97
8.74% Mahindra Rural Housing Finance Ltd 201		8.4% Power Grid Corpn. Of India Ltd. 2027	0.84	9% Indiabulls Housing Finance Ltd 2019	0.96
6.99% Ultratech Cement Ltd. 2021	1.64	8.5% NHPC Ltd. 2025	0.84	9.23% LIC Housing Finance Ltd. 2022 9.81% Power Finance Corpn. Ltd. 2018	0.72 0.70
9.3% Power Grid Corpn. Of India Ltd. 2018 10.5% AU Financiers (India) Limited 2019	1.42 1.41	8.65% Power Finance Corpn. Ltd. 2024	0.84	10.7% Indian Railway Finance Corpn. Ltd. 2023	0.70
9.48% Rural Electrification Corpn. Ltd. 2021	1.20	9.39% Power Finance Corpn. Ltd. 2029	0.83	9.48% Rural Electrification Corpn. Ltd. 2021	0.52
9% LIC Housing Finance Ltd. 2020	1.15	8.44% Housing Development Finance Corpn. Ltd. 2	2026 0.82	8.7% Power Grid Corpn. Of India Ltd. 2023	0.51
9.97% HDB Financial Services Ltd 2018	1 1 1	8.65% India Infradebt Ltd 2026	0.81	9.04% Rural Electrification Corpn. Ltd. 2019	0.50
0.000/ I. II. D. II. E	1.14	0.00 / Iliula Ililiauebi Liu 2020	0.01		0.50
8.33% Indian Railway Finance Corpn. Ltd. 2019	1.13	8.13% Power Grid Corpn. Of India Ltd. 2021	0.81	7.93% Power Grid Corpn. Of India Ltd. 2028	0.50
8.33% Indian Railway Finance Corpn. Ltd. 20199% Indiabulls Housing Finance Ltd 201910.1% HDB Financial Services Ltd 2017		8.13% Power Grid Corpn. Of India Ltd. 202110.5% AU Financiers (India) Limited 2019	0.81 0.80	8.85% NHPC Ltd. 2019	0.50
9% Indiabulls Housing Finance Ltd 2019	1.13 1.11	8.13% Power Grid Corpn. Of India Ltd. 2021 10.5% AU Financiers (India) Limited 2019 8.49% L&T Infra Debt Fund Limited 2025	0.81	8.85% NHPC Ltd. 2019 7.6% Axis Bank Ltd. 2023	0.50 0.48
9% Indiabulls Housing Finance Ltd 2019 10.1% HDB Financial Services Ltd 2017 9.75% Tata Motors Ltd. 2020 9.057% L&T Infrastructure Finance Ltd. 2017	1.13 1.11 1.05 1.00 0.96	8.13% Power Grid Corpn. Of India Ltd. 2021 10.5% AU Financiers (India) Limited 2019 8.49% L&T Infra Debt Fund Limited 2025 9.2% Cholamandalam Investment And	0.81 0.80 0.79	8.85% NHPC Ltd. 2019 7.6% Axis Bank Ltd. 2023 MMI, Deposits, CBLO & Others	0.50 0.48 14.89
9% Indiabulls Housing Finance Ltd 2019 10.1% HDB Financial Services Ltd 2017 9.75% Tata Motors Ltd. 2020 9.057% L&T Infrastructure Finance Ltd. 2017 8.71% Can Fin Homes Ltd. 2018	1.13 1.11 1.05 1.00 0.96 0.84	8.13% Power Grid Corpn. Of India Ltd. 2021 10.5% AU Financiers (India) Limited 2019 8.49% L&T Infra Debt Fund Limited 2025 9.2% Cholamandalam Investment And Finance Co. Ltd. 2023	0.81 0.80 0.79	8.85% NHPC Ltd. 2019 7.6% Axis Bank Ltd. 2023	0.50 0.48
9% Indiabulls Housing Finance Ltd 2019 10.1% HDB Financial Services Ltd 2017 9.75% Tata Motors Ltd. 2020 9.057% L&T Infrastructure Finance Ltd. 2017 8.71% Can Fin Homes Ltd. 2018 9.7% Power Finance Corpn. Ltd. 2021	1.13 1.11 1.05 1.00 0.96 0.84 0.60	8.13% Power Grid Corpn. Of India Ltd. 2021 10.5% AU Financiers (India) Limited 2019 8.49% L&T Infra Debt Fund Limited 2025 9.2% Cholamandalam Investment And Finance Co. Ltd. 2023 7.6% ICICI Bank Ltd. 2023	0.81 0.80 0.79 0.79	8.85% NHPC Ltd. 2019 7.6% Axis Bank Ltd. 2023 MMI, Deposits, CBLO & Others Clearing Corporation Of India Ltd. 2017	0.50 0.48 14.89 3.89 2.00 1.91
9% Indiabulls Housing Finance Ltd 2019 10.1% HDB Financial Services Ltd 2017 9.75% Tata Motors Ltd. 2020 9.057% L&T Infrastructure Finance Ltd. 2017 8.71% Can Fin Homes Ltd. 2018 9.7% Power Finance Corpn. Ltd. 2021 MMI, Deposits, CBLO & Others	1.13 1.11 1.05 1.00 0.96 0.84 0.60	8.13% Power Grid Corpn. Of India Ltd. 2021 10.5% AU Financiers (India) Limited 2019 8.49% L&T Infra Debt Fund Limited 2025 9.2% Cholamandalam Investment And Finance Co. Ltd. 2023 7.6% ICICI Bank Ltd. 2023 7.6% Axis Bank Ltd. 2023	0.81 0.80 0.79 0.79 0.78 0.78	8.85% NHPC Ltd. 2019 7.6% Axis Bank Ltd. 2023 MMI, Deposits, CBLO & Others Clearing Corporation Of India Ltd. 2017 Reliance Mf LIC Mutual Fund UTI Mutual Fund	0.50 0.48 14.89 3.89 2.00 1.91 1.74
9% Indiabulls Housing Finance Ltd 2019 10.1% HDB Financial Services Ltd 2017 9.75% Tata Motors Ltd. 2020 9.057% L&T Infrastructure Finance Ltd. 2017 8.71% Can Fin Homes Ltd. 2018 9.7% Power Finance Corpn. Ltd. 2021 MMI, Deposits, CBLO & Others 8.01% Corporation Bank 2017	1.13 1.11 1.05 1.00 0.96 0.84 0.60 31.07 5.50	8.13% Power Grid Corpn. Of India Ltd. 2021 10.5% AU Financiers (India) Limited 2019 8.49% L&T Infra Debt Fund Limited 2025 9.2% Cholamandalam Investment And Finance Co. Ltd. 2023 7.6% ICICI Bank Ltd. 2023 7.6% Axis Bank Ltd. 2023 8.5% LIC Housing Finance Ltd. 2025	0.81 0.80 0.79 0.79 0.78 0.78 0.72	8.85% NHPC Ltd. 2019 7.6% Axis Bank Ltd. 2023 MMI, Deposits, CBLO & Others Clearing Corporation Of India Ltd. 2017 Reliance Mf LIC Mutual Fund UTI Mutual Fund Kotak Mahindra Invsts. Ltd. 2017	0.50 0.48 14.89 3.89 2.00 1.91 1.74 0.93
9% Indiabulls Housing Finance Ltd 2019 10.1% HDB Financial Services Ltd 2017 9.75% Tata Motors Ltd. 2020 9.057% L&T Infrastructure Finance Ltd. 2017 8.71% Can Fin Homes Ltd. 2018 9.7% Power Finance Corpn. Ltd. 2021 MMI, Deposits, CBLO & Others	1.13 1.11 1.05 1.00 0.96 0.84 0.60	8.13% Power Grid Corpn. Of India Ltd. 2021 10.5% AU Financiers (India) Limited 2019 8.49% L&T Infra Debt Fund Limited 2025 9.2% Cholamandalam Investment And Finance Co. Ltd. 2023 7.6% ICICI Bank Ltd. 2023 7.6% Axis Bank Ltd. 2023	0.81 0.80 0.79 0.79 0.78 0.78	8.85% NHPC Ltd. 2019 7.6% Axis Bank Ltd. 2023 MMI, Deposits, CBLO & Others Clearing Corporation Of India Ltd. 2017 Reliance Mf LIC Mutual Fund UTI Mutual Fund	0.50 0.48 14.89 3.89 2.00 1.91 1.74
9% Indiabulls Housing Finance Ltd 2019 10.1% HDB Financial Services Ltd 2017 9.75% Tata Motors Ltd. 2020 9.057% L&T Infrastructure Finance Ltd. 2017 8.71% Can Fin Homes Ltd. 2018 9.7% Power Finance Corpn. Ltd. 2021 MMI, Deposits, CBLO & Others 8.01% Corporation Bank 2017 Bharat Financial Inclusion Ltd 2017	1.13 1.11 1.05 1.00 0.96 0.84 0.60 31.07 5.50 4.18	8.13% Power Grid Corpn. Of India Ltd. 2021 10.5% AU Financiers (India) Limited 2019 8.49% L&T Infra Debt Fund Limited 2025 9.2% Cholamandalam Investment And Finance Co. Ltd. 2023 7.6% ICICI Bank Ltd. 2023 7.6% Axis Bank Ltd. 2023 8.5% LIC Housing Finance Ltd. 2025 7.53% Ultratech Cement Ltd. 2026	0.81 0.80 0.79 0.79 0.78 0.78 0.72 0.63	8.85% NHPC Ltd. 2019 7.6% Axis Bank Ltd. 2023 MMI, Deposits, CBLO & Others Clearing Corporation Of India Ltd. 2017 Reliance Mf LIC Mutual Fund UTI Mutual Fund Kotak Mahindra Invsts. Ltd. 2017 Hdb Financial Services Ltd 2017	0.50 0.48 14.89 3.89 2.00 1.91 1.74 0.93 0.93



Birla Protector Fund		
Government Securities	36.31	
7.88% Government Of India 2030	9.04	ICICI Banl
7.59% Government Of India 2029	5.06	Infosys Ltd
7.59% Government Of India 2026	3.84	Indusind E Tata Motor
8.33% Government Of India 2026	3.04	Reliance I
9.23% Government Of India 2043	2.80	Tata Com
8.28% Government Of India 2027	1.98	Bharat Fo
8.24% Government Of India 2027	1.91	ITC Ltd. Hindustan
7.5% Government Of India 2034	1.70	Housing D
7.95% Government Of India 2032	1.68	Maruti Suz
8.6% Government Of India 2028	1.34	Larsen &
8.3% Government Of India 2042	1.34	Bosch Ltd HDFC Bar
8.83% Government Of India 2041	1.13	State Ban
8.32% Government Of India 2032	0.94	Sun Pharr
8.13% Government Of India 2022	0.41	Cipla Ltd.
7.8% Government Of India 2020	0.10	Mahanaga
Corporate Debt	50.72	Tata Chen GAIL (Indi
2% Tata Steel Ltd. 2022	3.13	Petronet L
9.57% Indian Railway Finance Corpn. Ltd. 2021	2.63	Axis Bank
10.85% Rural Electrification Corpn. Ltd. 2018	2.29	L&T Finan
8.9% Steel Authority Of India Ltd. 2019	1.91	NBCC Ind
8.51% India Infradebt Ltd 2021 8.7% Sundaram Finance Ltd. 2017	1.72	Kotak Mah Ujjivan Fir
9.25% Power Grid Corpn. Of India Ltd. 2027	1.52 1.36	Zee Enter
9.61% Power Finance Corpn. Ltd. 2021	1.30	Indian Oil
9.25% Power Grid Corpn. Of India Ltd. 2021	1.30	Bajaj Auto
9.4% Rural Electrification Corpn. Ltd. 2021	1.30	Jain Irrigat
8.88% Export Import Bank Of India 2022	1.29	Federal Ba
8.85% Axis Bank Ltd. 2024	1.28	Gujarat Mi
9.55% Hindalco Industries Ltd. 2022	1.27	Finolex Ca
9.32% Power Finance Corpn. Ltd. 2019 8.5% NHPC Ltd. 2021	1.26 1.26	Hindalco I
8.45% Housing Development Finance Corpn. Ltd.		S.P. Appar Grasim Inc
8.96% Power Finance Corpn. Ltd. 2019	1.26	Asian Pair
8.85% Bajaj Finance Ltd. 2021	1.24	Mahindra
8.042% Bajaj Finance Ltd. 2021	1.21	India Cem
8.76% HDB Financial Services Ltd 2017	1.20	Engineers Cholaman
7.6% Axis Bank Ltd. 2023	1.08	Sun Tv Ne
9.55% Hindalco Industries Ltd. 2022	1.05	Divis Labo
9.35% Rural Electrification Corpn. Ltd. 2022 9.34% Rural Electrification Corpn. Ltd. 2024	1.02 1.01	Chennai P
9.057% L&T Infrastructure Finance Ltd. 2017	0.96	Aurobindo
9.95% Food Corporation Of India 2022	0.93	Mahindra A Bharat Fin
9.95% Tata Motors Ltd. 2020	0.77	Capital Fir
8.05% NTPC Ltd. 2026	0.76	Persistent
9.5% Housing Development Finance Corpn. Ltd. 2		UPL Limite
8.74% Mahindra Rural Housing Finance Ltd 2019	0.72	Escorts Li
10.1% HDB Financial Services Ltd 2017	0.72	Tech Mahi Shoppers
8.8% ICICI Home Finance Co. Ltd. 2017	0.72	HCL Techi
10.85% Rural Electrification Corpn. Ltd. 2018 9.35% Power Grid Corpn. Of India Ltd. 2018	0.68 0.62	Sanofi Ind
8.84% Axis Finance Limited 2018	0.62	PTC India
8.85% Power Grid Corpn. Of India Ltd. 2022	0.51	Sonata So
9.25% LIC Housing Finance Ltd. 2022	0.51	Amara Ra Ratnaman
8.48% LIC Housing Finance Ltd. 2026	0.50	6% Zee T
8.72% Kotak Mahindra Bank Ltd. 2022	0.50	Ramkrishr
9.65% Cholamandalam Investment And		Indraprast
Finance Co. Ltd. 2018	0.49	MMI,
9.57% LIC Housing Finance Ltd. 2017	0.48	Birla Sun
8.68% National Capital Region Planning Board 208.8% Power Grid Corpn. Of India Ltd. 2019	20 0.48 0.44	Cash & C
9.7% Power Grid Corpn. Of India Ltd. 2019	0.44	
8.65% Rural Electrification Corpn. Ltd. 2020	0.40	
8.7% Power Finance Corpn. Ltd. 2020	0.38	
11% Power Finance Corpn. Ltd. 2018	0.28	G
9.75% Tata Motors Ltd. 2020	0.25	8.28% Gd
8.3% Rural Electrification Corpn. Ltd. 2025	0.25	7.59% Go
8.37% NABARD 2020	0.25	8.17% Go 7.88% Go
8.19% Indian Railway Finance Corpn. Ltd. 20198.33% Indian Railway Finance Corpn. Ltd. 2019	0.25 0.25	7.61% G
8.95% HDFC Bank Ltd. 2022	0.23	8.32% Go
8.71% Can Fin Homes Ltd. 2018	0.24	6.97% Go

8.71% Can Fin Homes Ltd. 2018

8.4% Power Grid Corpn. Of India Ltd. 2030

0.24

0.21

7.95% Government Of India 2032

Equity	9.85
ICICI Bank Ltd.	0.38
Infosys Ltd.	0.37
Indusind Bank Ltd.	0.36
Tata Motors Ltd.	0.36
Reliance Industries Ltd.	0.36
Tata Communications Ltd.	0.33
Bharat Forge Ltd.	0.32
ITC Ltd.	0.31
Hindustan Petroleum Corpn. Ltd.	0.30
Housing Development Finance Corpn. Ltd.	0.29
Maruti Suzuki India Ltd.	0.28
Larsen & Toubro Ltd.	0.28
Bosch Ltd.	0.25
HDFC Bank Ltd.	0.25
State Bank Of India	0.23
Sun Pharmaceutical Inds. Ltd.	0.22
Cipla Ltd.	0.22
Mahanagar Gas Ltd	0.21
Tata Chemicals Ltd.	0.21
GAIL (India) Ltd.	0.19
Petronet LNG Ltd.	0.19
Axis Bank Ltd.	0.17
L&T Finance Holdings Ltd	0.17
NBCC India Limited	0.17
Kotak Mahindra Bank Ltd.	0.17
Ujjivan Financial Services Ltd	0.17
Zee Entertainment Enterprises Ltd.	0.16
Indian Oil Corpn. Ltd.	0.16
Bajaj Auto Ltd.	0.16
Jain Irrigation Systems Ltd.	0.15
Federal Bank Ltd.	0.14
Glenmark Pharmaceuticals Ltd.	0.14
Gujarat Mineral Develpmenmt Corportaion	0.13
Finolex Cables	0.12
Hindalco Industries Ltd.	0.12
S.P. Apparels Limited	0.12
Grasim Industries Ltd.	0.11
Asian Paints Ltd.	0.10
Mahindra And Mahindra Ltd.	0.10
India Cements Ltd.	0.10
Engineers India Ltd.	0.10
Cholamandalam Investment And Finance Co. Ltd.	0.09
Sun Tv Network Ltd.	0.09
Divis Laboratories Ltd.	0.09
Chennai Petroleum Corporation Limited	0.09
Aurobindo Pharma Ltd.	0.08
Mahindra And Mahindra Financial Services Ltd.	0.08
Bharat Financial Inclusion Ltd	0.07
Capital First Limited	0.07
Persistent Systems Ltd.	0.07
UPL Limited	0.06
Escorts Limited	0.06
Tech Mahindra Ltd.	0.06
Shoppers Stop Ltd.	0.05
HCL Technologies Ltd.	0.05
Sanofi India Limited.	0.05
PTC India Financial Services	0.04
Sonata Software Ltd	0.03
Amara Raja Batteries Limited	0.03
Ratnamani Metals & Tubes Limited	0.01
6% Zee Telefilms 2022	0.01
Ramkrishna Forgings Limited	0.003
Indraprastha Gas Ltd.	0.001
MMI, Deposits, CBLO & Others	3.12
Birla Sun Life Mutual Fund	0.10
Cash & Cash Equivalent	3.01
Birla Builder Fund	
Government Securities	33.05
8.28% Government Of India 2027	6.12
7.59% Government Of India 2026	5.49
8.17% Government Of India 2044	3.82
7.88% Government Of India 2030	3.69
7.61% Government Of India 2030	3.68
8.32% Government Of India 2032	2.96
6.97% Government Of India 2026	1.78
8.79% Government Of India 2021	1.68

8.3% Government Of India 2040	1.24
8.08% Government Of India 2022	0.91
7.8% Government Of India 2021	0.10
Corporate Debt 44	.28
8.76% HDB Financial Services Ltd 2017	3.44
9.25% Power Grid Corpn. Of India Ltd. 2027	3.10
8.65% Rural Electrification Corpn. Ltd. 20199.81% Power Finance Corpn. Ltd. 2018	2.902.86
8.5% Indian Railway Finance Corpn. Ltd. 2020	1.91
8.85% Axis Bank Ltd. 2024	1.83
8.12% Export Import Bank Of India 2031	1.83
8.5% NHPC Ltd. 2022	1.81
8.65% India Infradebt Ltd 2020	1.76
8.042% Bajaj Finance Ltd. 2021	1.73
8.45% Housing Development Finance Corpn. Ltd. 2026	1.44
8.4% Larsen & Toubro Ltd. 2020	1.43
8.19% Indian Railway Finance Corpn. Ltd. 2019	1.41
8.9% Steel Authority Of India Ltd. 2019 9.057% L&T Infrastructure Finance Ltd. 2017	1.37
8.8% ICICI Home Finance Co. Ltd. 2017	1.03
9.39% Power Finance Corpn. Ltd. 2029	0.99
8.7% Power Finance Corpn. Ltd. 2020	0.93
9.35% Rural Electrification Corpn. Ltd. 2022	0.93
9.35% Power Grid Corpn. Of India Ltd. 2018	0.89
8.84% Axis Finance Limited 2018	0.87
10.85% Rural Electrification Corpn. Ltd. 2018	0.84
9.95% Tata Motors Ltd. 2020	0.73
8.3% Rural Electrification Corpn. Ltd. 2025	0.72
8.48% LIC Housing Finance Ltd. 2026	0.72
8.72% Kotak Mahindra Bank Ltd. 2022	0.72
8.64% Power Grid Corpn. Of India Ltd. 2018 8.74% Mahindra Rural Housing Finance Ltd 2019	0.70
9.39% Power Finance Corpn. Ltd. 2024	0.57
9.7% Power Finance Corpn. Ltd. 2018	0.54
9.61% Power Finance Corpn. Ltd. 2021	0.37
8.85% Power Grid Corpn. Of India Ltd. 2022	0.37
9.75% Tata Motors Ltd. 2020	0.36
8.12% ONGC Mangalore Petrochemicals Limited 2019	0.35
8.49% L&T Infra Debt Fund Limited 2025	0.35
8.5% Repco Home Finance Ltd 2019	0.34
7.6% Housing Development Finance Corpn. Ltd. 2017	0.21
11.95% Housing Development Finance Corpn. Ltd. 2018 NABARD 2017	0.11
9.74% Tata Sons Ltd. 2024	0.04
8.6% Steel Authority Of India Ltd. 2019	0.04
Equity 19	.84
ICICI Bank Ltd.	0.92
Infosys Ltd.	0.75
Indusind Bank Ltd.	0.72
Tata Motors Ltd. Reliance Industries Ltd.	0.72
Bharat Forge Ltd.	0.63
State Bank Of India	0.62
ITC Ltd.	0.61
Housing Development Finance Corpn. Ltd. Hindustan Petroleum Corpn. Ltd.	0.59
Maruti Suzuki India Ltd.	0.57
Larsen & Toubro Ltd.	0.55
Bosch Ltd. HDFC Bank Ltd.	0.51
Mahanagar Gas Ltd	0.47
Sun Pharmaceutical Inds. Ltd.	0.44
Kotak Mahindra Bank Ltd. Cipla Ltd.	0.44
Cipia Ltd. Tata Chemicals Ltd.	0.43
Cholamandalam Investment And Finance Co. Ltd.	0.40
L&T Finance Holdings Ltd	0.34
NBCC India Limited Axis Bank Ltd.	0.33
Zee Entertainment Enterprises Ltd.	0.33

Birla Sun Life
Insurance

Indian Oil Corpn. Ltd.	0.32	Ujjivan Financial Services Ltd	0.42	8.2% Government Of India 2024	0.01
Petronet LNG Ltd.	0.32	Tata Communications Ltd.	0.41	7.8% Government Of India 2020	0.01
Bajaj Auto Ltd.	0.31	Tata Chemicals Ltd.	0.41	10.7% Government Of India 2020 0.0	000001
Federal Bank Ltd.	0.30	Indusind Bank Ltd.	0.38	Corporate Debt 3	5.22
Jain Irrigation Systems Ltd.	0.29	Bajaj Auto Ltd.	0.37	2% Tata Steel Ltd. 2022	0.98
Finolex Cables	0.28	Bosch Ltd. Aurobindo Pharma Ltd.	0.35 0.35	10.75% Reliance Industries Ltd. 2018	0.84
Glenmark Pharmaceuticals Ltd.	0.28	Indian Oil Corpn. Ltd.	0.30	9.05% State Bank Of India 2020	0.72
Gujarat Mineral Develpmenmt Corportaion	0.27	Escorts Limited	0.29	7.23% Power Finance Corpn. Ltd. 2027	0.72
· · · · · · · · · · · · · · · · · · ·		Britannia Industries Ltd.	0.28	9.1% State Bank Of Mysore 2019	0.46
Cairn India Ltd.	0.27	Zee Entertainment Enterprises Ltd.	0.27	9.48% Rural Electrification Corpn. Ltd. 2021	0.45
Ujjivan Financial Services Ltd	0.26	Bharat Forge Ltd.	0.26	8.55% Indian Railway Finance Corpn. Ltd. 2019	0.43
ITD Cementation India Limited	0.24	Mahanagar Gas Ltd	0.26	7.5% Apollo Tyres Ltd. 2023	0.44
Hindalco Industries Ltd.	0.24	NBCC India Limited	0.25	10.85% Punjab National Bank 2023	0.43
S.P. Apparels Limited	0.23	India Cements Ltd.	0.25	9.02% Rural Electrification Corpn. Ltd. 2022	0.41
Asian Paints Ltd.	0.21	Cipla Ltd. Jain Irrigation Systems Ltd.	0.24 0.24	9.15% Larsen & Toubro Ltd. 2020	0.38
India Cements Ltd.	0.21	Glenmark Pharmaceuticals Ltd.	0.24	9.02% Tata Motors Ltd. 2021	0.38
Mahindra And Mahindra Ltd.	0.21	Sanofi India Limited.	0.24	8.95% Larsen & Toubro Ltd. 2020	0.38
Bse Limited	0.19	Pidilite Industries Ltd.	0.23		0.38
Sun Tv Network Ltd.	0.18	Nestle India Ltd.	0.22	8.27% Rural Electrification Corpn. Ltd. 2025 8.03% Power Finance Corpn. Ltd. 2026	0.38
Divis Laboratories Ltd.	0.18	Teamlease Services Ltd	0.21	8.525% LIC Housing Finance Ltd. 2020	0.37
		NIIT Ltd.	0.19	8.15% Tata Steel Ltd. 2026	0.36
Chennai Petroleum Corporation Limited	0.18	Shoppers Stop Ltd.	0.19		0.34
Aurobindo Pharma Ltd.	0.17	Bharat Financial Inclusion Ltd	0.16	9.35% Rural Electrification Corpn. Ltd. 2022	0.34
Mahindra And Mahindra Financial Services Ltd.	0.15	Sonata Software Ltd	0.16	8.57% Rural Electrification Corpn. Ltd. 2024 9.75% Tata Motors Ltd. 2020	
Bharat Financial Inclusion Ltd	0.13	Hindustan Petroleum Corpn. Ltd.	0.15		0.31
Escorts Limited	0.12	Tech Mahindra Ltd. Mphasis Ltd.	0.13 0.13	8.37% NABARD 2020	0.30
Sonata Software Ltd	0.12	Sunteck Realty Limited	0.13	8.7% Power Finance Corpn. Ltd. 2020	0.30
Grasim Industries Ltd.	0.11	HCL Technologies Ltd.	0.13	10.7% Indian Railway Finance Corpn. Ltd. 2023	0.30
Tech Mahindra Ltd.	0.11	6% Zee Telefilms 2022	0.03	8.36% Power Finance Corpn. Ltd. 2020	0.30
Shoppers Stop Ltd.	0.11			9.9% Housing Development Finance Corpn. Ltd. 2018	0.30
	0.10	MMI, Deposits, CBLO & Others	9.49	8.63% L&T Infra Debt Fund Limited 2026	
PTC India Financial Services		State Bank Of Hyderabad 2017	3.17	8.39% Housing Development Finance Corpn. Ltd. 201	
Amara Raja Batteries Limited	0.06	Birla Sun Life Mutual Fund	2.12	7.6% Axis Bank Ltd. 2023	0.29
6% Zee Telefilms 2022	0.04	Reliance Mf	1.04	11.95% Housing Development Finance Corpn. Ltd. 2018	
Ratnamani Metals & Tubes Limited	0.02	UTI Mutual Fund	0.87	7.6% Tata Sons Ltd. 2021	0.29
Ramkrishna Forgings Limited	0.01	LIC Mutual Fund	0.32	9.55% Hindalco Industries Ltd. 2022	0.28
MAN Democite CDI O 9 Others	0.00	Cash & Cash Equivalent	1.98	9% Export Import Bank Of India 2019	0.27
MMI, Deposits, CBLO & Others	2.83			9.15% Larsen & Toubro Ltd. 2019	0.27
Birla Sun Life Mutual Fund	0.45	Birla Enhancer Fund		8.5% Indian Railway Finance Corpn. Ltd. 2020	0.26
Cash & Cash Equivalent	2.38	Government Securities	25.82	9.15% State Bank Of Patiala 2020	0.24
outil a outil Equivalent	2.00			9.25% LIC Housing Finance Ltd. 2023	0.24
		9.23% Government Of India 2043	3.45	8.48% Power Finance Corpn. Ltd. 2024	0.23
Birla Balancer Fund		8.6% Government Of India 2028	3.04	8.78% Power Finance Corpn. Ltd. 2020	0.23
Billa Balanoci i ana		9.2% Government Of India 2030	2.33	9.3% Housing Development Finance Corpn. Ltd. 2021	
Government Securities	E4.40	8.83% Government Of India 2023	1.91	8.97% Tata Sons Ltd. 2020 8.65% Power Finance Corpn. Ltd. 2024	0.23
				0.05 /6 FOWEI FINANCE COIDII, Ltd. 2024	0.22
Government Securities	51.18	8.17% Government Of India 2044	1.53	·	0.22
8.33% Government Of India 2026	7.06	7.88% Government Of India 2030	1.33	8.65% India Infradebt Ltd 2020	0.22
8.33% Government Of India 2026 8.97% Government Of India 2030	7.06 6.55	7.88% Government Of India 2030 7.95% Government Of India 2032	1.33 1.30	8.65% India Infradebt Ltd 2020 8.44% Can Fin Homes Ltd. 2018	0.22
8.33% Government Of India 2026 8.97% Government Of India 2030 8.2% Government Of India 2022	7.06 6.55 5.79	7.88% Government Of India 2030 7.95% Government Of India 2032 8.26% Government Of India 2027	1.33 1.30 1.02	8.65% India Infradebt Ltd 2020 8.44% Can Fin Homes Ltd. 2018 7.6% ICICI Bank Ltd. 2023	0.22 0.22
8.33% Government Of India 2026 8.97% Government Of India 2030 8.2% Government Of India 2022 8.6% Government Of India 2028	7.06 6.55 5.79 5.39	7.88% Government Of India 2030 7.95% Government Of India 2032 8.26% Government Of India 2027 8.13% Government Of India 2045	1.33 1.30 1.02 0.99	8.65% India Infradebt Ltd 20208.44% Can Fin Homes Ltd. 20187.6% ICICI Bank Ltd. 20238.8% Power Grid Corpn. Of India Ltd. 2019	0.22 0.22 0.21
8.33% Government Of India 2026 8.97% Government Of India 2030 8.2% Government Of India 2022 8.6% Government Of India 2028 8.17% Government Of India 2044	7.06 6.55 5.79 5.39 4.11	 7.88% Government Of India 2030 7.95% Government Of India 2032 8.26% Government Of India 2027 8.13% Government Of India 2045 8.28% Government Of India 2032 	1.33 1.30 1.02 0.99 0.77	8.65% India Infradebt Ltd 2020 8.44% Can Fin Homes Ltd. 2018 7.6% ICICI Bank Ltd. 2023 8.8% Power Grid Corpn. Of India Ltd. 2019 9.1% HDFC Bank Ltd. 2022	0.22 0.22 0.21 0.21
8.33% Government Of India 2026 8.97% Government Of India 2030 8.2% Government Of India 2022 8.6% Government Of India 2028 8.17% Government Of India 2044 7.95% Government Of India 2032	7.06 6.55 5.79 5.39 4.11 3.13	7.88% Government Of India 2030 7.95% Government Of India 2032 8.26% Government Of India 2027 8.13% Government Of India 2045 8.28% Government Of India 2032 8.24% Government Of India 2027	1.33 1.30 1.02 0.99 0.77 0.68	 8.65% India Infradebt Ltd 2020 8.44% Can Fin Homes Ltd. 2018 7.6% ICICI Bank Ltd. 2023 8.8% Power Grid Corpn. Of India Ltd. 2019 9.1% HDFC Bank Ltd. 2022 8.58% Housing Development Finance Corpn. Ltd. 201 	0.22 0.22 0.21 0.21 8 0.20
8.33% Government Of India 2026 8.97% Government Of India 2030 8.2% Government Of India 2022 8.6% Government Of India 2028 8.17% Government Of India 2044 7.95% Government Of India 2032 5.64% Government Of India 2019	7.06 6.55 5.79 5.39 4.11 3.13 3.00	7.88% Government Of India 2030 7.95% Government Of India 2032 8.26% Government Of India 2027 8.13% Government Of India 2045 8.28% Government Of India 2032 8.24% Government Of India 2027 7.06% Government Of India 2046	1.33 1.30 1.02 0.99 0.77 0.68 0.66	 8.65% India Infradebt Ltd. 2020 8.44% Can Fin Homes Ltd. 2018 7.6% ICICI Bank Ltd. 2023 8.8% Power Grid Corpn. Of India Ltd. 2019 9.1% HDFC Bank Ltd. 2022 8.58% Housing Development Finance Corpn. Ltd. 2019 9.43% Indian Railway Finance Corpn. Ltd. 2018 	0.22 0.22 0.21 0.21 8 0.20 0.20
8.33% Government Of India 2026 8.97% Government Of India 2030 8.2% Government Of India 2022 8.6% Government Of India 2028 8.17% Government Of India 2044 7.95% Government Of India 2032 5.64% Government Of India 2019 7.46% Government Of India 2017	7.06 6.55 5.79 5.39 4.11 3.13 3.00 2.41	7.88% Government Of India 2030 7.95% Government Of India 2032 8.26% Government Of India 2027 8.13% Government Of India 2045 8.28% Government Of India 2032 8.24% Government Of India 2027 7.06% Government Of India 2046 8.28% Government Of India 2027	1.33 1.30 1.02 0.99 0.77 0.68 0.66 0.64	8.65% India Infradebt Ltd. 2020 8.44% Can Fin Homes Ltd. 2018 7.6% ICICI Bank Ltd. 2023 8.8% Power Grid Corpn. Of India Ltd. 2019 9.1% HDFC Bank Ltd. 2022 8.58% Housing Development Finance Corpn. Ltd. 2019 9.43% Indian Railway Finance Corpn. Ltd. 2018 8.9% Steel Authority Of India Ltd. 2019	0.22 0.22 0.21 0.21 8 0.20 0.20 0.19
8.33% Government Of India 2026 8.97% Government Of India 2030 8.2% Government Of India 2022 8.6% Government Of India 2028 8.17% Government Of India 2044 7.95% Government Of India 2032 5.64% Government Of India 2019 7.46% Government Of India 2017 8.32% Government Of India 2032	7.06 6.55 5.79 5.39 4.11 3.13 3.00 2.41 2.15	7.88% Government Of India 2030 7.95% Government Of India 2032 8.26% Government Of India 2027 8.13% Government Of India 2045 8.28% Government Of India 2032 8.24% Government Of India 2027 7.06% Government Of India 2046 8.28% Government Of India 2027 8.3% Government Of India 2042	1.33 1.30 1.02 0.99 0.77 0.68 0.66 0.64 0.61	8.65% India Infradebt Ltd 2020 8.44% Can Fin Homes Ltd. 2018 7.6% ICICI Bank Ltd. 2023 8.8% Power Grid Corpn. Of India Ltd. 2019 9.1% HDFC Bank Ltd. 2022 8.58% Housing Development Finance Corpn. Ltd. 2019 9.43% Indian Railway Finance Corpn. Ltd. 2018 8.9% Steel Authority Of India Ltd. 2019 9.15% ICICI Bank Ltd. 2022	0.22 0.22 0.21 0.21 8 0.20 0.20 0.19 0.19
8.33% Government Of India 2026 8.97% Government Of India 2030 8.2% Government Of India 2022 8.6% Government Of India 2028 8.17% Government Of India 2044 7.95% Government Of India 2032 5.64% Government Of India 2019 7.46% Government Of India 2017 8.32% Government Of India 2032 8.3% Government Of India 2042	7.06 6.55 5.79 5.39 4.11 3.13 3.00 2.41 2.15	7.88% Government Of India 2030 7.95% Government Of India 2032 8.26% Government Of India 2027 8.13% Government Of India 2045 8.28% Government Of India 2032 8.24% Government Of India 2027 7.06% Government Of India 2046 8.28% Government Of India 2027 8.3% Government Of India 2042 8.15% Government Of India 2042	1.33 1.30 1.02 0.99 0.77 0.68 0.66 0.64 0.61	8.65% India Infradebt Ltd 2020 8.44% Can Fin Homes Ltd. 2018 7.6% ICICI Bank Ltd. 2023 8.8% Power Grid Corpn. Of India Ltd. 2019 9.1% HDFC Bank Ltd. 2022 8.58% Housing Development Finance Corpn. Ltd. 2019 9.43% Indian Railway Finance Corpn. Ltd. 2018 8.9% Steel Authority Of India Ltd. 2019 9.15% ICICI Bank Ltd. 2022 9.1% State Bank Of India 2019	0.22 0.22 0.21 0.21 8 0.20 0.20 0.19 0.19 0.18
8.33% Government Of India 2026 8.97% Government Of India 2030 8.2% Government Of India 2022 8.6% Government Of India 2028 8.17% Government Of India 2044 7.95% Government Of India 2032 5.64% Government Of India 2019 7.46% Government Of India 2017 8.32% Government Of India 2032	7.06 6.55 5.79 5.39 4.11 3.13 3.00 2.41 2.15	7.88% Government Of India 2030 7.95% Government Of India 2032 8.26% Government Of India 2027 8.13% Government Of India 2045 8.28% Government Of India 2027 7.06% Government Of India 2027 7.06% Government Of India 2046 8.28% Government Of India 2027 8.3% Government Of India 2042 8.15% Government Of India 2022 8.2% Government Of India 2022	1.33 1.30 1.02 0.99 0.77 0.68 0.66 0.64 0.61 0.55	8.65% India Infradebt Ltd 2020 8.44% Can Fin Homes Ltd. 2018 7.6% ICICI Bank Ltd. 2023 8.8% Power Grid Corpn. Of India Ltd. 2019 9.1% HDFC Bank Ltd. 2022 8.58% Housing Development Finance Corpn. Ltd. 2019 9.43% Indian Railway Finance Corpn. Ltd. 2018 8.9% Steel Authority Of India Ltd. 2019 9.15% ICICI Bank Ltd. 2022 9.1% State Bank Of India 2019 8.93% Power Grid Corpn. Of India Ltd. 2025	0.22 0.22 0.21 0.21 8 0.20 0.20 0.19 0.19 0.18 0.18
8.33% Government Of India 2026 8.97% Government Of India 2030 8.2% Government Of India 2022 8.6% Government Of India 2028 8.17% Government Of India 2044 7.95% Government Of India 2044 7.95% Government Of India 2019 7.46% Government Of India 2017 8.32% Government Of India 2032 8.3% Government Of India 2032 8.79% Government Of India 2042	7.06 6.55 5.79 5.39 4.11 3.13 3.00 2.41 2.15 1.79	7.88% Government Of India 2030 7.95% Government Of India 2032 8.26% Government Of India 2027 8.13% Government Of India 2045 8.28% Government Of India 2032 8.24% Government Of India 2027 7.06% Government Of India 2027 7.06% Government Of India 2027 8.3% Government Of India 2022 8.15% Government Of India 2022 8.2% Government Of India 2022 8.3% Government Of India 2025 8.33% Government Of India 2026	1.33 1.30 1.02 0.99 0.77 0.68 0.66 0.64 0.61 0.55 0.39	8.65% India Infradebt Ltd 2020 8.44% Can Fin Homes Ltd. 2018 7.6% ICICI Bank Ltd. 2023 8.8% Power Grid Corpn. Of India Ltd. 2019 9.1% HDFC Bank Ltd. 2022 8.58% Housing Development Finance Corpn. Ltd. 2019 9.43% Indian Railway Finance Corpn. Ltd. 2018 8.9% Steel Authority Of India Ltd. 2019 9.15% ICICI Bank Ltd. 2022 9.1% State Bank Of India 2019 8.93% Power Grid Corpn. Of India Ltd. 2025 8.71% Can Fin Homes Ltd. 2018	0.22 0.22 0.21 0.21 8 0.20 0.20 0.19 0.19 0.18 0.18 0.18
8.33% Government Of India 2026 8.97% Government Of India 2030 8.2% Government Of India 2022 8.6% Government Of India 2028 8.17% Government Of India 2044 7.95% Government Of India 2032 5.64% Government Of India 2019 7.46% Government Of India 2017 8.32% Government Of India 2017 8.32% Government Of India 2042 8.79% Government Of India 2042 8.75% Government Of India 2021 8.15% Government Of India 2022 6.9% Government Of India 2019 7% Government Of India 2022	7.06 6.55 5.79 5.39 4.11 3.13 3.00 2.41 2.15 1.79 1.74 1.70 1.62 1.59	7.88% Government Of India 2030 7.95% Government Of India 2032 8.26% Government Of India 2027 8.13% Government Of India 2045 8.28% Government Of India 2032 8.24% Government Of India 2027 7.06% Government Of India 2027 7.06% Government Of India 2027 8.3% Government Of India 2042 8.15% Government Of India 2042 8.15% Government Of India 2022 8.29% Government Of India 2025 8.33% Government Of India 2026 7.59% Government Of India 2026	1.33 1.30 1.02 0.99 0.77 0.68 0.66 0.64 0.61 0.55 0.39 0.39	8.65% India Infradebt Ltd 2020 8.44% Can Fin Homes Ltd. 2018 7.6% ICICI Bank Ltd. 2023 8.8% Power Grid Corpn. Of India Ltd. 2019 9.1% HDFC Bank Ltd. 2022 8.58% Housing Development Finance Corpn. Ltd. 2019 9.43% Indian Railway Finance Corpn. Ltd. 2018 8.9% Steel Authority Of India Ltd. 2019 9.15% ICICI Bank Ltd. 2022 9.1% State Bank Of India 2019 8.93% Power Grid Corpn. Of India Ltd. 2025 8.71% Can Fin Homes Ltd. 2018 8.72% Kotak Mahindra Bank Ltd. 2022	0.22 0.22 0.21 0.21 8 0.20 0.20 0.19 0.18 0.18 0.18 0.18
8.33% Government Of India 2026 8.97% Government Of India 2030 8.2% Government Of India 2022 8.6% Government Of India 2028 8.17% Government Of India 2028 8.17% Government Of India 2044 7.95% Government Of India 2049 7.46% Government Of India 2019 7.46% Government Of India 2017 8.32% Government Of India 2032 8.3% Government Of India 2042 8.79% Government Of India 2021 8.15% Government Of India 2021 8.15% Government Of India 2022 6.9% Government Of India 2022 8.08% Government Of India 2022	7.06 6.55 5.79 5.39 4.11 3.13 3.00 2.41 2.15 1.79 1.74 1.70 1.62 1.59 1.36	7.88% Government Of India 2030 7.95% Government Of India 2032 8.26% Government Of India 2027 8.13% Government Of India 2045 8.28% Government Of India 2032 8.24% Government Of India 2027 7.06% Government Of India 2027 7.06% Government Of India 2027 8.3% Government Of India 2042 8.15% Government Of India 2042 8.15% Government Of India 2022 8.2% Government Of India 2025 8.33% Government Of India 2026 7.59% Government Of India 2026 8.22% State Government Of Punjab 2026	1.33 1.30 1.02 0.99 0.77 0.68 0.66 0.64 0.61 0.55 0.39 0.39	8.65% India Infradebt Ltd 2020 8.44% Can Fin Homes Ltd. 2018 7.6% ICICI Bank Ltd. 2023 8.8% Power Grid Corpn. Of India Ltd. 2019 9.1% HDFC Bank Ltd. 2022 8.58% Housing Development Finance Corpn. Ltd. 2019 9.43% Indian Railway Finance Corpn. Ltd. 2018 8.9% Steel Authority Of India Ltd. 2019 9.15% ICICI Bank Ltd. 2022 9.1% State Bank Of India 2019 8.93% Power Grid Corpn. Of India Ltd. 2025 8.71% Can Fin Homes Ltd. 2018 8.72% Kotak Mahindra Bank Ltd. 2022 9.7% Tata Sons Ltd. 2022	0.22 0.22 0.21 0.21 8 0.20 0.20 0.19 0.18 0.18 0.18 0.18
8.33% Government Of India 2026 8.97% Government Of India 2030 8.2% Government Of India 2022 8.6% Government Of India 2028 8.17% Government Of India 2044 7.95% Government Of India 2032 5.64% Government Of India 2019 7.46% Government Of India 2017 8.32% Government Of India 2032 8.3% Government Of India 2032 8.79% Government Of India 2042 8.79% Government Of India 2021 8.15% Government Of India 2022 6.9% Government Of India 2019 7% Government Of India 2019 7% Government Of India 2022 8.08% Government Of India 2022 8.88% Government Of India 2022	7.06 6.55 5.79 5.39 4.11 3.13 3.00 2.41 2.15 1.79 1.74 1.70 1.62 1.59 1.36 0.89	7.88% Government Of India 2030 7.95% Government Of India 2032 8.26% Government Of India 2027 8.13% Government Of India 2045 8.28% Government Of India 2032 8.24% Government Of India 2027 7.06% Government Of India 2027 7.06% Government Of India 2027 8.3% Government Of India 2042 8.15% Government Of India 2042 8.15% Government Of India 2022 8.29% Government Of India 2025 8.33% Government Of India 2026 7.59% Government Of India 2026	1.33 1.30 1.02 0.99 0.77 0.68 0.66 0.64 0.61 0.55 0.39 0.39	8.65% India Infradebt Ltd 2020 8.44% Can Fin Homes Ltd. 2018 7.6% ICICI Bank Ltd. 2023 8.8% Power Grid Corpn. Of India Ltd. 2019 9.1% HDFC Bank Ltd. 2022 8.58% Housing Development Finance Corpn. Ltd. 2019 9.43% Indian Railway Finance Corpn. Ltd. 2018 8.9% Steel Authority Of India Ltd. 2019 9.15% ICICI Bank Ltd. 2022 9.1% State Bank Of India 2019 8.93% Power Grid Corpn. Of India Ltd. 2025 8.71% Can Fin Homes Ltd. 2018 8.72% Kotak Mahindra Bank Ltd. 2022	0.22 0.22 0.21 0.21 8 0.20 0.20 0.19 0.18 0.18 0.18 0.18
8.33% Government Of India 2026 8.97% Government Of India 2030 8.2% Government Of India 2022 8.6% Government Of India 2028 8.17% Government Of India 2044 7.95% Government Of India 2032 5.64% Government Of India 2019 7.46% Government Of India 2017 8.32% Government Of India 2017 8.32% Government Of India 2022 8.79% Government Of India 2021 8.15% Government Of India 2022 6.9% Government Of India 2022 6.9% Government Of India 2022 8.08% Government Of India 2022 8.08% Government Of India 2022 8.83% Government Of India 2022 8.83% Government Of India 2023	7.06 6.55 5.79 5.39 4.11 3.13 3.00 2.41 2.15 1.79 1.74 1.70 1.62 1.59 1.36 0.89 0.89	7.88% Government Of India 2030 7.95% Government Of India 2032 8.26% Government Of India 2027 8.13% Government Of India 2045 8.28% Government Of India 2032 8.24% Government Of India 2027 7.06% Government Of India 2027 7.06% Government Of India 2046 8.28% Government Of India 2027 8.3% Government Of India 2022 8.2% Government Of India 2022 8.2% Government Of India 2022 8.33% Government Of India 2026 8.33% Government Of India 2026 8.32% State Government Of Punjab 2026 8.08% Government Of India 2022	1.33 1.30 1.02 0.99 0.77 0.68 0.66 0.64 0.61 0.55 0.39 0.39 0.39 0.38	8.65% India Infradebt Ltd 2020 8.44% Can Fin Homes Ltd. 2018 7.6% ICICI Bank Ltd. 2023 8.8% Power Grid Corpn. Of India Ltd. 2019 9.1% HDFC Bank Ltd. 2022 8.58% Housing Development Finance Corpn. Ltd. 2019 9.43% Indian Railway Finance Corpn. Ltd. 2018 8.9% Steel Authority Of India Ltd. 2019 9.15% ICICI Bank Ltd. 2022 9.1% State Bank Of India 2019 8.93% Power Grid Corpn. Of India Ltd. 2025 8.71% Can Fin Homes Ltd. 2018 8.72% Kotak Mahindra Bank Ltd. 2022 9.7% Tata Sons Ltd. 2022	0.22 0.22 0.21 0.21 8 0.20 0.20 0.19 0.18 0.18 0.18 0.18 0.18 0.17
8.33% Government Of India 2026 8.97% Government Of India 2030 8.2% Government Of India 2022 8.6% Government Of India 2028 8.17% Government Of India 2044 7.95% Government Of India 2044 7.95% Government Of India 2019 7.46% Government Of India 2019 7.46% Government Of India 2017 8.32% Government Of India 2032 8.3% Government Of India 2042 8.79% Government Of India 2021 8.15% Government Of India 2022 6.9% Government Of India 2019 7% Government Of India 2019 7% Government Of India 2022 8.88% Government Of India 2022 8.88% Government Of India 2023 8.28% Government Of India 2032 Corporate Debt	7.06 6.55 5.79 5.39 4.11 3.13 3.00 2.41 2.15 1.79 1.74 1.70 1.62 1.59 1.36 0.89 0.89	7.88% Government Of India 2030 7.95% Government Of India 2032 8.26% Government Of India 2027 8.13% Government Of India 2045 8.28% Government Of India 2032 8.24% Government Of India 2027 7.06% Government Of India 2027 7.06% Government Of India 2046 8.28% Government Of India 2027 8.3% Government Of India 2022 8.15% Government Of India 2022 8.2% Government Of India 2022 8.33% Government Of India 2026 7.59% Government Of India 2026 8.22% State Government Of Punjab 2026 8.08% Government Of India 2022 8.2% Government Of India 2022	1.33 1.30 1.02 0.99 0.77 0.68 0.66 0.64 0.61 0.55 0.39 0.39 0.39 0.39	8.65% India Infradebt Ltd 2020 8.44% Can Fin Homes Ltd. 2018 7.6% ICICI Bank Ltd. 2023 8.8% Power Grid Corpn. Of India Ltd. 2019 9.1% HDFC Bank Ltd. 2022 8.58% Housing Development Finance Corpn. Ltd. 2019 9.43% Indian Railway Finance Corpn. Ltd. 2018 8.9% Steel Authority Of India Ltd. 2019 9.15% ICICI Bank Ltd. 2022 9.1% State Bank Of India 2019 8.93% Power Grid Corpn. Of India Ltd. 2025 8.71% Can Fin Homes Ltd. 2018 8.72% Kotak Mahindra Bank Ltd. 2022 9.7% Tata Sons Ltd. 2022 9.18% Tata Sons Ltd. 2020 9.9% NABARD 2017	0.22 0.22 0.21 0.21 8 0.20 0.19 0.19 0.18 0.18 0.18 0.18 0.17 0.17
8.33% Government Of India 2026 8.97% Government Of India 2030 8.2% Government Of India 2022 8.6% Government Of India 2028 8.17% Government Of India 2024 7.95% Government Of India 2044 7.95% Government Of India 2019 7.46% Government Of India 2019 7.46% Government Of India 2017 8.32% Government Of India 2021 8.39% Government Of India 2022 8.79% Government Of India 2021 8.15% Government Of India 2022 8.9% Government Of India 2022 8.08% Government Of India 2022 8.08% Government Of India 2022 8.83% Government Of India 2022 8.83% Government Of India 2023 8.28% Government Of India 2032 Corporate Debt 9% Export Import Bank Of India 2019	7.06 6.55 5.79 5.39 4.11 3.13 3.00 2.41 2.15 1.79 1.74 1.70 1.62 1.59 1.36 0.89 0.89 4.34	7.88% Government Of India 2030 7.95% Government Of India 2032 8.26% Government Of India 2027 8.13% Government Of India 2045 8.28% Government Of India 2032 8.24% Government Of India 2027 7.06% Government Of India 2027 7.06% Government Of India 2027 8.3% Government Of India 2022 8.3% Government Of India 2022 8.15% Government Of India 2022 8.2% Government Of India 2026 7.59% Government Of India 2026 8.22% State Government Of India 2026 8.28% Government Of India 2026 8.28% Government Of India 2022 8.28% Government Of India 2022 8.28% Government Of India 2022 8.32% Government Of India 2022 8.32% Government Of India 2022	1.33 1.30 1.02 0.99 0.77 0.68 0.66 0.64 0.61 0.55 0.39 0.39 0.39 0.39 0.38 0.37	8.65% India Infradebt Ltd 2020 8.44% Can Fin Homes Ltd. 2018 7.6% ICICI Bank Ltd. 2023 8.8% Power Grid Corpn. Of India Ltd. 2019 9.1% HDFC Bank Ltd. 2022 8.58% Housing Development Finance Corpn. Ltd. 2019 9.43% Indian Railway Finance Corpn. Ltd. 2018 8.9% Steel Authority Of India Ltd. 2019 9.15% ICICI Bank Ltd. 2022 9.1% State Bank Of India 2019 8.93% Power Grid Corpn. Of India Ltd. 2025 8.71% Can Fin Homes Ltd. 2018 8.72% Kotak Mahindra Bank Ltd. 2022 9.7% Tata Sons Ltd. 2022 9.18% Tata Sons Ltd. 2020 9.9% NABARD 2017 8.7% Power Finance Corpn. Ltd. 2020	0.22 0.22 0.21 0.21 8 0.20 0.20 0.19 0.18 0.18 0.18 0.18 0.17 0.17
8.33% Government Of India 2026 8.97% Government Of India 2030 8.2% Government Of India 2022 8.6% Government Of India 2028 8.17% Government Of India 2028 8.17% Government Of India 2044 7.95% Government Of India 2032 5.64% Government Of India 2019 7.46% Government Of India 2017 8.32% Government Of India 2021 8.3% Government Of India 2022 8.79% Government Of India 2021 8.15% Government Of India 2021 8.15% Government Of India 2022 8.9% Government Of India 2022 8.08% Government Of India 2022 8.83% Government Of India 2032 Corporate Debt 9% Export Import Bank Of India 2019 9.39% Power Finance Corpn. Ltd. 2019	7.06 6.55 5.79 5.39 4.11 3.13 3.00 2.41 2.15 1.79 1.74 1.70 1.62 1.59 1.36 0.89 0.89 15.39 4.34 3.38	7.88% Government Of India 2030 7.95% Government Of India 2032 8.26% Government Of India 2027 8.13% Government Of India 2045 8.28% Government Of India 2032 8.24% Government Of India 2027 7.06% Government Of India 2027 7.06% Government Of India 2027 8.3% Government Of India 2022 8.3% Government Of India 2022 8.15% Government Of India 2022 8.29% Government Of India 2026 7.59% Government Of India 2026 8.22% State Government Of India 2026 8.22% State Government Of India 2022 8.2% Government Of India 2022 8.2% Government Of India 2022 8.32% Government Of India 2022 8.32% Government Of India 2022 8.32% Government Of India 2032 5.64% Government Of India 2019 8.4% Government Of India 2024	1.33 1.30 1.02 0.99 0.77 0.68 0.66 0.64 0.61 0.55 0.39 0.39 0.39 0.38 0.37 0.31 0.26 0.26	8.65% India Infradebt Ltd 2020 8.44% Can Fin Homes Ltd. 2018 7.6% ICICI Bank Ltd. 2023 8.8% Power Grid Corpn. Of India Ltd. 2019 9.1% HDFC Bank Ltd. 2022 8.58% Housing Development Finance Corpn. Ltd. 2019 9.43% Indian Railway Finance Corpn. Ltd. 2018 8.9% Steel Authority Of India Ltd. 2019 9.15% ICICI Bank Ltd. 2022 9.1% State Bank Of India 2019 8.93% Power Grid Corpn. Of India Ltd. 2025 8.71% Can Fin Homes Ltd. 2018 8.72% Kotak Mahindra Bank Ltd. 2022 9.7% Tata Sons Ltd. 2022 9.18% Tata Sons Ltd. 2020 9.9% NABARD 2017 8.7% Power Finance Corpn. Ltd. 2020 9.9% Tata Sons Ltd. 2024 8.5% NHPC Ltd. 2029	0.22 0.22 0.21 0.21 8 0.20 0.19 0.18 0.18 0.18 0.18 0.17 0.17 0.16 0.16
8.33% Government Of India 2026 8.97% Government Of India 2030 8.2% Government Of India 2022 8.6% Government Of India 2028 8.17% Government Of India 2028 8.17% Government Of India 2044 7.95% Government Of India 2019 7.46% Government Of India 2019 7.46% Government Of India 2017 8.32% Government Of India 2032 8.3% Government Of India 2042 8.79% Government Of India 2021 8.15% Government Of India 2021 8.15% Government Of India 2022 6.9% Government Of India 2022 8.08% Government Of India 2022 8.08% Government Of India 2022 8.28% Government Of India 2022 8.28% Government Of India 2032 Corporate Debt 9% Export Import Bank Of India 2019 9.39% Power Finance Corpn. Ltd. 2019 9.47% Power Grid Corpn. Of India Ltd. 2022	7.06 6.55 5.79 5.39 4.11 3.13 3.00 2.41 2.15 1.79 1.74 1.70 1.62 1.59 1.36 0.89 0.89 15.39 4.34 3.38 2.63	7.88% Government Of India 2030 7.95% Government Of India 2032 8.26% Government Of India 2027 8.13% Government Of India 2045 8.28% Government Of India 2032 8.24% Government Of India 2027 7.06% Government Of India 2027 7.06% Government Of India 2027 8.3% Government Of India 2042 8.15% Government Of India 2042 8.15% Government Of India 2022 8.29% Government Of India 2026 8.23% Government Of India 2026 8.22% State Government Of Punjab 2026 8.22% State Government Of Punjab 2026 8.28% Government Of India 2022 8.32% Government Of India 2022 8.32% Government Of India 2022 8.32% Government Of India 2032 5.64% Government Of India 2032	1.33 1.30 1.02 0.99 0.77 0.68 0.66 0.64 0.61 0.55 0.39 0.39 0.39 0.38 0.37 0.31 0.26 0.26	8.65% India Infradebt Ltd 2020 8.44% Can Fin Homes Ltd. 2018 7.6% ICICI Bank Ltd. 2023 8.8% Power Grid Corpn. Of India Ltd. 2019 9.1% HDFC Bank Ltd. 2022 8.58% Housing Development Finance Corpn. Ltd. 2019 9.43% Indian Railway Finance Corpn. Ltd. 2018 8.9% Steel Authority Of India Ltd. 2019 9.15% ICICI Bank Ltd. 2022 9.1% State Bank Of India 2019 8.93% Power Grid Corpn. Of India Ltd. 2025 8.71% Can Fin Homes Ltd. 2018 8.72% Kotak Mahindra Bank Ltd. 2022 9.7% Tata Sons Ltd. 2022 9.18% Tata Sons Ltd. 2020 9.9% NABARD 2017 8.7% Power Finance Corpn. Ltd. 2020 9.9% Tata Sons Ltd. 2024	0.22 0.22 0.21 0.21 8 0.20 0.19 0.19 0.18 0.18 0.18 0.18 0.17 0.17 0.16
8.33% Government Of India 2026 8.97% Government Of India 2030 8.2% Government Of India 2022 8.6% Government Of India 2028 8.17% Government Of India 2028 8.17% Government Of India 2044 7.95% Government Of India 2019 7.46% Government Of India 2019 7.46% Government Of India 2017 8.32% Government Of India 2032 8.3% Government Of India 2032 8.79% Government Of India 2021 8.15% Government Of India 2021 8.15% Government Of India 2022 6.9% Government Of India 2022 8.08% Government Of India 2022 8.08% Government Of India 2022 8.28% Government Of India 2023 8.28% Government Of India 2032 Corporate Debt 9% Export Import Bank Of India 2019 9.39% Power Finance Corpn. Ltd. 2019 9.47% Power Grid Corpn. Of India Ltd. 2022	7.06 6.55 5.79 5.39 4.11 3.13 3.00 2.41 2.15 1.79 1.74 1.70 1.62 1.59 1.36 0.89 0.89 15.39 4.34 3.38	7.88% Government Of India 2030 7.95% Government Of India 2032 8.26% Government Of India 2027 8.13% Government Of India 2045 8.28% Government Of India 2032 8.24% Government Of India 2027 7.06% Government Of India 2027 7.06% Government Of India 2027 8.3% Government Of India 2022 8.2% Government Of India 2022 8.2% Government Of India 2022 8.2% Government Of India 2026 7.59% Government Of India 2026 8.22% State Government Of India 2026 8.22% State Government Of Punjab 2026 8.28% Government Of India 2022 8.2% Government Of India 2022 8.32% Government Of India 2022 8.32% Government Of India 2022 8.32% Government Of India 2022 8.34% Government Of India 2024 8.79% Government Of India 2024 8.79% Government Of India 2024	1.33 1.30 1.02 0.99 0.77 0.68 0.66 0.64 0.61 0.55 0.39 0.39 0.39 0.38 0.37 0.31 0.26 0.26 0.26 0.24 0.20	8.65% India Infradebt Ltd 2020 8.44% Can Fin Homes Ltd. 2018 7.6% ICICI Bank Ltd. 2023 8.8% Power Grid Corpn. Of India Ltd. 2019 9.1% HDFC Bank Ltd. 2022 8.58% Housing Development Finance Corpn. Ltd. 2019 9.43% Indian Railway Finance Corpn. Ltd. 2018 8.9% Steel Authority Of India Ltd. 2019 9.15% ICICI Bank Ltd. 2022 9.1% State Bank Of India 2019 8.93% Power Grid Corpn. Of India Ltd. 2025 8.71% Can Fin Homes Ltd. 2018 8.72% Kotak Mahindra Bank Ltd. 2022 9.7% Tata Sons Ltd. 2022 9.18% Tata Sons Ltd. 2020 9.9% NABARD 2017 8.7% Power Finance Corpn. Ltd. 2020 9.9% Tata Sons Ltd. 2024 8.5% NHPC Ltd. 2029 8.5% NHPC Ltd. 2028 9.35% Power Grid Corpn. Of India Ltd. 2021	0.22 0.21 0.21 8 0.20 0.20 0.19 0.19 0.18 0.18 0.18 0.17 0.17 0.16 0.16 0.16 0.16
8.33% Government Of India 2026 8.97% Government Of India 2030 8.2% Government Of India 2022 8.6% Government Of India 2028 8.17% Government Of India 2024 7.95% Government Of India 2044 7.95% Government Of India 2019 7.46% Government Of India 2019 7.46% Government Of India 2017 8.32% Government Of India 2032 8.3% Government Of India 2042 8.79% Government Of India 2021 8.15% Government Of India 2022 6.9% Government Of India 2022 8.88% Government Of India 2022 8.88% Government Of India 2022 8.88% Government Of India 2023 8.28% Government Of India 2032 Corporate Debt 9% Export Import Bank Of India 2019 9.39% Power Finance Corpn. Ltd. 2019 9.47% Power Grid Corpn. Of India Ltd. 2022 8.5% Power Grid Corpn. Of India Ltd. 2021 8.9% Steel Authority Of India Ltd. 2019	7.06 6.55 5.79 5.39 4.11 3.13 3.00 2.41 2.15 1.79 1.74 1.70 1.62 1.59 1.36 0.89 0.89 15.39 4.34 3.38 2.63 1.74 1.60	7.88% Government Of India 2030 7.95% Government Of India 2032 8.26% Government Of India 2027 8.13% Government Of India 2045 8.28% Government Of India 2032 8.24% Government Of India 2027 7.06% Government Of India 2027 7.06% Government Of India 2027 8.3% Government Of India 2022 8.3% Government Of India 2022 8.2% Government Of India 2022 8.2% Government Of India 2026 7.59% Government Of India 2026 7.59% Government Of India 2026 8.22% State Government Of India 2022 8.2% Government Of India 2022 8.2% Government Of India 2022 8.2% Government Of India 2022 8.32% Government Of India 2022 8.32% Government Of India 2022 8.4% Government Of India 2032 5.64% Government Of India 2024 8.79% Government Of India 2021 6.97% Government Of India 2021 6.97% Government Of India 2021	1.33 1.30 1.02 0.99 0.77 0.68 0.66 0.64 0.61 0.55 0.39 0.39 0.39 0.39 0.38 0.37 0.31 0.26 0.26 0.24 0.20	8.65% India Infradebt Ltd 2020 8.44% Can Fin Homes Ltd. 2018 7.6% ICICI Bank Ltd. 2023 8.8% Power Grid Corpn. Of India Ltd. 2019 9.1% HDFC Bank Ltd. 2022 8.58% Housing Development Finance Corpn. Ltd. 2019 9.43% Indian Railway Finance Corpn. Ltd. 2018 8.9% Steel Authority Of India Ltd. 2019 9.15% ICICI Bank Ltd. 2022 9.1% State Bank Of India 2019 8.93% Power Grid Corpn. Of India Ltd. 2025 8.71% Can Fin Homes Ltd. 2018 8.72% Kotak Mahindra Bank Ltd. 2022 9.7% Tata Sons Ltd. 2022 9.18% Tata Sons Ltd. 2020 9.9% NABARD 2017 8.7% Power Finance Corpn. Ltd. 2020 9.9% Tata Sons Ltd. 2024 8.5% NHPC Ltd. 2029 8.5% NHPC Ltd. 2028	0.22 0.22 0.21 0.21 8 0.20 0.19 0.18 0.18 0.18 0.18 0.17 0.17 0.17 0.16 0.16
8.33% Government Of India 2026 8.97% Government Of India 2030 8.2% Government Of India 2022 8.6% Government Of India 2028 8.17% Government Of India 2044 7.95% Government Of India 2044 7.95% Government Of India 2019 7.46% Government Of India 2019 7.46% Government Of India 2017 8.32% Government Of India 2032 8.3% Government Of India 2022 8.79% Government Of India 2021 8.15% Government Of India 2022 6.9% Government Of India 2022 6.9% Government Of India 2019 7% Government Of India 2022 8.88% Government Of India 2022 8.88% Government Of India 2022 8.88% Government Of India 2023 8.28% Government Of India 2032 Corporate Debt 9% Export Import Bank Of India 2019 9.39% Power Finance Corpn. Ltd. 2019 9.47% Power Grid Corpn. Of India Ltd. 2022 9.35% Power Grid Corpn. Of India Ltd. 2021 8.9% Steel Authority Of India Ltd. 2019 10.85% Rural Electrification Corpn. Ltd. 2018	7.06 6.55 5.79 5.39 4.11 3.13 3.00 2.41 2.15 1.79 1.74 1.70 1.62 1.59 1.36 0.89 0.89 15.39 4.34 3.38 2.63 1.74 1.60 1.01	7.88% Government Of India 2030 7.95% Government Of India 2032 8.26% Government Of India 2027 8.13% Government Of India 2045 8.28% Government Of India 2027 7.06% Government Of India 2027 7.06% Government Of India 2027 8.3% Government Of India 2027 8.3% Government Of India 2022 8.3% Government Of India 2022 8.2% Government Of India 2022 8.2% Government Of India 2026 7.59% Government Of India 2026 8.22% State Government Of India 2026 8.22% State Government Of India 2022 8.2% Government Of India 2022 8.2% Government Of India 2022 8.2% Government Of India 2022 8.32% Government Of India 2022 8.32% Government Of India 2022 8.32% Government Of India 2022 8.39% Government Of India 2021 8.4% Government Of India 2024 8.79% Government Of India 2021 6.97% Government Of India 2021 8.35% Government Of India 2026 8.35% Government Of India 2026	1.33 1.30 1.02 0.99 0.77 0.68 0.66 0.64 0.61 0.55 0.39 0.39 0.39 0.38 0.37 0.31 0.26 0.26 0.24 0.20 0.20 0.19	8.65% India Infradebt Ltd 2020 8.44% Can Fin Homes Ltd. 2018 7.6% ICICI Bank Ltd. 2023 8.8% Power Grid Corpn. Of India Ltd. 2019 9.1% HDFC Bank Ltd. 2022 8.58% Housing Development Finance Corpn. Ltd. 2019 9.43% Indian Railway Finance Corpn. Ltd. 2018 8.9% Steel Authority Of India Ltd. 2019 9.15% ICICI Bank Ltd. 2022 9.1% State Bank Of India 2019 8.93% Power Grid Corpn. Of India Ltd. 2025 8.71% Can Fin Homes Ltd. 2018 8.72% Kotak Mahindra Bank Ltd. 2022 9.7% Tata Sons Ltd. 2022 9.18% Tata Sons Ltd. 2020 9.9% NABARD 2017 8.7% Power Finance Corpn. Ltd. 2020 9.9% Tata Sons Ltd. 2024 8.5% NHPC Ltd. 2029 8.5% NHPC Ltd. 2028 9.35% Power Grid Corpn. Of India Ltd. 2021 8.83% Export Import Bank Of India 2023	0.22 0.21 0.21 8 0.20 0.20 0.19 0.19 0.18 0.18 0.18 0.17 0.17 0.16 0.16 0.16 0.16 0.16
8.33% Government Of India 2026 8.97% Government Of India 2030 8.2% Government Of India 2022 8.6% Government Of India 2028 8.17% Government Of India 2024 7.95% Government Of India 2044 7.95% Government Of India 2019 7.46% Government Of India 2019 7.46% Government Of India 2017 8.32% Government Of India 2032 8.3% Government Of India 2042 8.79% Government Of India 2021 8.15% Government Of India 2022 6.9% Government Of India 2022 8.88% Government Of India 2022 8.88% Government Of India 2022 8.88% Government Of India 2023 8.28% Government Of India 2032 Corporate Debt 9% Export Import Bank Of India 2019 9.39% Power Finance Corpn. Ltd. 2019 9.47% Power Grid Corpn. Of India Ltd. 2022 8.5% Power Grid Corpn. Of India Ltd. 2021 8.9% Steel Authority Of India Ltd. 2019	7.06 6.55 5.79 5.39 4.11 3.13 3.00 2.41 2.15 1.79 1.74 1.70 1.62 1.59 1.36 0.89 0.89 15.39 4.34 3.38 2.63 1.74 1.60	7.88% Government Of India 2030 7.95% Government Of India 2032 8.26% Government Of India 2027 8.13% Government Of India 2045 8.28% Government Of India 2027 7.06% Government Of India 2027 7.06% Government Of India 2027 8.3% Government Of India 2027 8.3% Government Of India 2022 8.3% Government Of India 2022 8.15% Government Of India 2022 8.29% Government Of India 2026 8.28% Government Of India 2022 8.38% Government Of India 2022 8.39% Government Of India 2022 8.39% Government Of India 2032 5.64% Government Of India 2024 8.79% Government Of India 2024 8.79% Government Of India 2021 8.35% Government Of India 2022 7% Government Of India 2022 7% Government Of India 2022	1.33 1.30 1.02 0.99 0.77 0.68 0.66 0.64 0.61 0.55 0.39 0.39 0.39 0.38 0.37 0.31 0.26 0.26 0.24 0.20 0.19 0.14	8.65% India Infradebt Ltd 2020 8.44% Can Fin Homes Ltd. 2018 7.6% ICICI Bank Ltd. 2023 8.8% Power Grid Corpn. Of India Ltd. 2019 9.1% HDFC Bank Ltd. 2022 8.58% Housing Development Finance Corpn. Ltd. 2019 9.43% Indian Railway Finance Corpn. Ltd. 2018 8.9% Steel Authority Of India Ltd. 2019 9.15% ICICI Bank Ltd. 2022 9.1% State Bank Of India 2019 8.93% Power Grid Corpn. Of India Ltd. 2025 8.71% Can Fin Homes Ltd. 2018 8.72% Kotak Mahindra Bank Ltd. 2022 9.7% Tata Sons Ltd. 2022 9.18% Tata Sons Ltd. 2020 9.9% NABARD 2017 8.7% Power Finance Corpn. Ltd. 2020 9.9% Tata Sons Ltd. 2024 8.5% NHPC Ltd. 2029 8.5% NHPC Ltd. 2028 9.35% Power Grid Corpn. Of India Ltd. 2021 8.83% Export Import Bank Of India 2023 8.82% Rural Electrification Corpn. Ltd. 2020	0.22 0.21 0.21 8 0.20 0.19 0.19 0.18 0.18 0.18 0.17 0.17 0.16 0.16 0.16 0.16 0.16 0.16
8.33% Government Of India 2026 8.97% Government Of India 2030 8.2% Government Of India 2022 8.6% Government Of India 2028 8.17% Government Of India 2044 7.95% Government Of India 2044 7.95% Government Of India 2019 7.46% Government Of India 2019 7.46% Government Of India 2017 8.32% Government Of India 2032 8.3% Government Of India 2022 8.79% Government Of India 2021 8.15% Government Of India 2022 6.9% Government Of India 2022 6.9% Government Of India 2019 7% Government Of India 2022 8.88% Government Of India 2022 8.88% Government Of India 2022 8.88% Government Of India 2023 8.28% Government Of India 2032 Corporate Debt 9% Export Import Bank Of India 2019 9.39% Power Finance Corpn. Ltd. 2019 9.47% Power Grid Corpn. Of India Ltd. 2022 9.35% Power Grid Corpn. Of India Ltd. 2021 8.9% Steel Authority Of India Ltd. 2019 10.85% Rural Electrification Corpn. Ltd. 2018	7.06 6.55 5.79 5.39 4.11 3.13 3.00 2.41 2.15 1.79 1.74 1.70 1.62 1.59 1.36 0.89 0.89 15.39 4.34 3.38 2.63 1.74 1.60 1.01	7.88% Government Of India 2030 7.95% Government Of India 2032 8.26% Government Of India 2045 8.13% Government Of India 2045 8.28% Government Of India 2027 7.06% Government Of India 2027 7.06% Government Of India 2027 7.06% Government Of India 2046 8.28% Government Of India 2042 8.15% Government Of India 2042 8.15% Government Of India 2022 8.29% Government Of India 2026 8.23% Government Of India 2026 8.22% State Government Of Punjab 2026 8.22% State Government Of Punjab 2026 8.28% Government Of India 2022 8.29% Government Of India 2022 8.32% Government Of India 2022 8.32% Government Of India 2024 8.79% Government Of India 2024 8.79% Government Of India 2021 6.97% Government Of India 2022 8.35% Government Of India 2022 7% Government Of India 2022 7% Government Of India 2022 8.83% Government Of India 2022	1.33 1.30 1.02 0.99 0.77 0.68 0.66 0.64 0.61 0.55 0.39 0.39 0.39 0.38 0.37 0.31 0.26 0.26 0.24 0.20 0.20 0.19 0.14 0.14	8.65% India Infradebt Ltd 2020 8.44% Can Fin Homes Ltd. 2018 7.6% ICICI Bank Ltd. 2023 8.8% Power Grid Corpn. Of India Ltd. 2019 9.1% HDFC Bank Ltd. 2022 8.58% Housing Development Finance Corpn. Ltd. 2019 9.43% Indian Railway Finance Corpn. Ltd. 2018 8.9% Steel Authority Of India Ltd. 2019 9.15% ICICI Bank Ltd. 2022 9.1% State Bank Of India 2019 8.93% Power Grid Corpn. Of India Ltd. 2025 8.71% Can Fin Homes Ltd. 2018 8.72% Kotak Mahindra Bank Ltd. 2022 9.7% Tata Sons Ltd. 2022 9.18% Tata Sons Ltd. 2020 9.9% NABARD 2017 8.7% Power Finance Corpn. Ltd. 2020 9.9% Tata Sons Ltd. 2024 8.5% NHPC Ltd. 2029 8.5% NHPC Ltd. 2029 8.5% NHPC Ltd. 2029 8.35% Power Grid Corpn. Of India Ltd. 2021 8.83% Export Import Bank Of India 2023 8.82% Rural Electrification Corpn. Ltd. 2023 8.14% Nuclear Power Corpn. Of India Ltd. 2026	0.22 0.21 0.21 8 0.20 0.19 0.19 0.18 0.18 0.18 0.17 0.17 0.16 0.16 0.16 0.16 0.16 0.16
8.33% Government Of India 2026 8.97% Government Of India 2030 8.2% Government Of India 2022 8.6% Government Of India 2028 8.17% Government Of India 2024 7.95% Government Of India 2044 7.95% Government Of India 2019 7.46% Government Of India 2019 7.46% Government Of India 2012 8.32% Government Of India 2032 8.3% Government Of India 2042 8.79% Government Of India 2021 8.15% Government Of India 2021 8.15% Government Of India 2022 6.9% Government Of India 2022 8.08% Government Of India 2022 8.08% Government Of India 2022 8.28% Government Of India 2019 9.39% Power Finance Corpn. Ltd. 2019 9.47% Power Grid Corpn. Of India Ltd. 2022 9.35% Power Grid Corpn. Of India Ltd. 2021 8.9% Steel Authority Of India Ltd. 2018 9.36% Power Finance Corpn. Ltd. 2018 9.36% Power Finance Corpn. Ltd. 2018	7.06 6.55 5.79 5.39 4.11 3.13 3.00 2.41 2.15 1.79 1.74 1.70 1.62 1.59 1.36 0.89 0.89 15.39 4.34 3.38 2.63 1.74 1.60 1.01 0.69 23.94 1.84	7.88% Government Of India 2030 7.95% Government Of India 2032 8.26% Government Of India 2027 8.13% Government Of India 2045 8.28% Government Of India 2032 8.24% Government Of India 2027 7.06% Government Of India 2027 7.06% Government Of India 2027 8.3% Government Of India 2022 8.3% Government Of India 2022 8.2% Government Of India 2022 8.2% Government Of India 2026 7.59% Government Of India 2026 8.22% State Government Of India 2026 8.22% State Government Of India 2022 8.2% Government Of India 2022 8.2% Government Of India 2022 8.2% Government Of India 2022 8.32% Government Of India 2022 8.32% Government Of India 2022 8.32% Government Of India 2021 8.37% Government Of India 2021 8.37% Government Of India 2021 6.97% Government Of India 2022 8.35% Government Of India 2022 7% Government Of India 2022 8.35% Government Of India 2022 8.38% Government Of India 2022 8.83% Government Of India 2022 8.83% Government Of India 2021	1.33 1.30 1.02 0.99 0.77 0.68 0.66 0.64 0.61 0.55 0.39 0.39 0.38 0.37 0.31 0.26 0.26 0.24 0.20 0.20 0.19 0.14 0.14 0.13	8.65% India Infradebt Ltd 2020 8.44% Can Fin Homes Ltd. 2018 7.6% ICICI Bank Ltd. 2023 8.8% Power Grid Corpn. Of India Ltd. 2019 9.1% HDFC Bank Ltd. 2022 8.58% Housing Development Finance Corpn. Ltd. 2019 9.43% Indian Railway Finance Corpn. Ltd. 2018 8.9% Steel Authority Of India Ltd. 2019 9.15% ICICI Bank Ltd. 2022 9.1% State Bank Of India 2019 8.93% Power Grid Corpn. Of India Ltd. 2025 8.71% Can Fin Homes Ltd. 2018 8.72% Kotak Mahindra Bank Ltd. 2022 9.7% Tata Sons Ltd. 2022 9.18% Tata Sons Ltd. 2022 9.9% NABARD 2017 8.7% Power Finance Corpn. Ltd. 2020 9.9% NABARD 2017 8.7% Power Finance Corpn. Ltd. 2020 9.9% Tata Sons Ltd. 2024 8.5% NHPC Ltd. 2029 8.5% NHPC Ltd. 2028 9.35% Power Grid Corpn. Of India Ltd. 2021 8.83% Export Import Bank Of India 2023 8.82% Rural Electrification Corpn. Ltd. 2023 8.14% Nuclear Power Corpn. Of India Ltd. 2026 9.6% Hindalco Industries Ltd. 2022	0.22 0.21 0.21 8 0.20 0.19 0.19 0.18 0.18 0.18 0.17 0.17 0.16 0.16 0.16 0.16 0.16 0.16 0.16
8.33% Government Of India 2026 8.97% Government Of India 2030 8.2% Government Of India 2022 8.6% Government Of India 2028 8.17% Government Of India 2024 7.95% Government Of India 2044 7.95% Government Of India 2019 7.46% Government Of India 2019 7.46% Government Of India 2017 8.32% Government Of India 2032 8.3% Government Of India 2022 8.79% Government Of India 2021 8.15% Government Of India 2021 8.15% Government Of India 2022 6.9% Government Of India 2022 8.08% Government Of India 2022 8.08% Government Of India 2022 8.83% Government Of India 2022 8.83% Government Of India 2023 8.28% Government Of India 2023 8.28% Government Of India 2032 Corporate Debt 9% Export Import Bank Of India 2019 9.39% Power Finance Corpn. Ltd. 2019 9.47% Power Grid Corpn. Of India Ltd. 2022 9.35% Power Grid Corpn. Of India Ltd. 2021 8.9% Steel Authority Of India Ltd. 2019 10.85% Rural Electrification Corpn. Ltd. 2018 9.36% Power Finance Corpn. Ltd. 2021 Equity HDFC Bank Ltd. ITC Ltd.	7.06 6.55 5.79 5.39 4.11 3.13 3.00 2.41 2.15 1.79 1.74 1.70 1.62 1.59 1.36 0.89 0.89 15.39 4.34 3.38 2.63 1.74 1.60 1.01 0.69 23.94 1.84 1.54	7.88% Government Of India 2030 7.95% Government Of India 2032 8.26% Government Of India 2027 8.13% Government Of India 2045 8.28% Government Of India 2032 8.24% Government Of India 2027 7.06% Government Of India 2027 7.06% Government Of India 2026 8.28% Government Of India 2022 8.3% Government Of India 2022 8.2% Government Of India 2022 8.2% Government Of India 2026 7.59% Government Of India 2026 7.59% Government Of India 2026 8.22% State Government Of India 2022 8.2% Government Of India 2022 8.2% Government Of India 2022 8.2% Government Of India 2022 8.32% Government Of India 2022 8.32% Government Of India 2022 8.35% Government Of India 2021 6.97% Government Of India 2021 6.97% Government Of India 2021 6.97% Government Of India 2022 8.35% Government Of India 2022 8.35% Government Of India 2022 8.33% Government Of India 2022 8.33% Government Of India 2022 8.33% Government Of India 2023 8.33% Government Of India 2033 9.63% State Government Of Maharashtra 2024	1.33 1.30 1.02 0.99 0.77 0.68 0.66 0.64 0.61 0.55 0.39 0.39 0.39 0.39 0.31 0.26 0.26 0.24 0.20 0.20 0.19 0.14 0.14 0.13 0.12	8.65% India Infradebt Ltd 2020 8.44% Can Fin Homes Ltd. 2018 7.6% ICICI Bank Ltd. 2023 8.8% Power Grid Corpn. Of India Ltd. 2019 9.1% HDFC Bank Ltd. 2022 8.58% Housing Development Finance Corpn. Ltd. 2019 9.43% Indian Railway Finance Corpn. Ltd. 2018 8.9% Steel Authority Of India Ltd. 2019 9.15% ICICI Bank Ltd. 2022 9.1% State Bank Of India 2019 8.93% Power Grid Corpn. Of India Ltd. 2025 8.71% Can Fin Homes Ltd. 2018 8.72% Kotak Mahindra Bank Ltd. 2022 9.7% Tata Sons Ltd. 2022 9.18% Tata Sons Ltd. 2022 9.18% Tata Sons Ltd. 2020 9.9% NABARD 2017 8.7% Power Finance Corpn. Ltd. 2020 9.9% Tata Sons Ltd. 2024 8.5% NHPC Ltd. 2029 8.5% NHPC Ltd. 2028 9.35% Power Grid Corpn. Of India Ltd. 2021 8.83% Export Import Bank Of India 2023 8.82% Rural Electrification Corpn. Ltd. 2026 9.6% Hindalco Industries Ltd. 2022	0.22 0.21 0.21 8 0.20 0.19 0.19 0.18 0.18 0.18 0.17 0.17 0.16 0.16 0.16 0.16 0.16 0.16 0.15 0.15
8.33% Government Of India 2026 8.97% Government Of India 2030 8.2% Government Of India 2022 8.6% Government Of India 2028 8.17% Government Of India 2024 7.95% Government Of India 2044 7.95% Government Of India 2019 7.46% Government Of India 2019 7.46% Government Of India 2017 8.32% Government Of India 2032 8.3% Government Of India 2042 8.79% Government Of India 2021 8.15% Government Of India 2022 6.9% Government Of India 2022 6.9% Government Of India 2022 8.88% Government Of India 2022 8.88% Government Of India 2022 8.88% Government Of India 2023 8.28% Government Of India 2032 Corporate Debt 9% Export Import Bank Of India 2019 9.39% Power Finance Corpn. Ltd. 2019 9.37% Power Grid Corpn. Of India Ltd. 2021 8.9% Steel Authority Of India Ltd. 2021 8.9% Steel Authority Of India Ltd. 2019 10.85% Rural Electrification Corpn. Ltd. 2018 9.36% Power Finance Corpn. Ltd. 2018 9.36% Power Finance Corpn. Ltd. 2021 Equity HDFC Bank Ltd. ITC Ltd. ICICI Bank Ltd.	7.06 6.55 5.79 5.39 4.11 3.13 3.00 2.41 2.15 1.79 1.74 1.70 1.62 1.59 1.36 0.89 0.89 15.39 4.34 3.38 2.63 1.74 1.60 1.01 0.69 23.94 1.84 1.54 1.28	7.88% Government Of India 2030 7.95% Government Of India 2032 8.26% Government Of India 2045 8.13% Government Of India 2045 8.28% Government Of India 2027 7.06% Government Of India 2027 7.06% Government Of India 2027 7.06% Government Of India 2046 8.28% Government Of India 2042 8.15% Government Of India 2042 8.15% Government Of India 2022 8.29% Government Of India 2026 8.23% Government Of India 2026 8.22% State Government Of Punjab 2026 8.22% State Government Of Punjab 2026 8.22% Government Of India 2022 8.32% Government Of India 2022 8.35% Government Of India 2021 8.4% Government Of India 2021 6.97% Government Of India 2021 6.97% Government Of India 2022 7% Government Of India 2022 8.33% Government Of India 2022 8.33% Government Of India 2022 7% Government Of India 2022 8.33% Government Of India 2022 8.33% Government Of India 2022 7% Government Of India 2022 8.33% Government Of India 2022 8.33% Government Of India 2021 8.24% Government Of India 2023 7.94% Government Of India 2021 10.45% Government Of India 2021	1.33 1.30 1.02 0.99 0.77 0.68 0.66 0.64 0.61 0.55 0.39 0.39 0.39 0.38 0.37 0.31 0.26 0.26 0.24 0.20 0.19 0.14 0.14 0.13 0.12 0.12 0.19 0.09 0.08	8.65% India Infradebt Ltd 2020 8.44% Can Fin Homes Ltd. 2018 7.6% ICICI Bank Ltd. 2023 8.8% Power Grid Corpn. Of India Ltd. 2019 9.1% HDFC Bank Ltd. 2022 8.58% Housing Development Finance Corpn. Ltd. 2019 9.43% Indian Railway Finance Corpn. Ltd. 2018 8.9% Steel Authority Of India Ltd. 2019 9.15% ICICI Bank Ltd. 2022 9.1% State Bank Of India 2019 8.93% Power Grid Corpn. Of India Ltd. 2025 8.71% Can Fin Homes Ltd. 2018 8.72% Kotak Mahindra Bank Ltd. 2022 9.7% Tata Sons Ltd. 2022 9.18% Tata Sons Ltd. 2020 9.9% NABARD 2017 8.7% Power Finance Corpn. Ltd. 2020 9.9% Tata Sons Ltd. 2024 8.5% NHPC Ltd. 2029 8.5% NHPC Ltd. 2028 9.35% Power Grid Corpn. Of India Ltd. 2021 8.83% Export Import Bank Of India 2023 8.82% Rural Electrification Corpn. Ltd. 2023 8.14% Nuclear Power Corpn. Of India Ltd. 2026 9.6% Hindalco Industries Ltd. 2022 9.9% Tata Motors Ltd. 2020 9.6% LIC Housing Finance Ltd. 2021	0.22 0.21 0.21 8 0.20 0.20 0.19 0.19 0.18 0.18 0.17 0.17 0.16 0.16 0.16 0.16 0.16 0.16 0.15 0.15
8.33% Government Of India 2026 8.97% Government Of India 2030 8.2% Government Of India 2022 8.6% Government Of India 2028 8.17% Government Of India 2028 8.17% Government Of India 2044 7.95% Government Of India 2049 7.95% Government Of India 2019 7.46% Government Of India 2017 8.32% Government Of India 2022 8.3% Government Of India 2032 8.3% Government Of India 2021 8.15% Government Of India 2021 8.15% Government Of India 2022 8.9% Government Of India 2022 8.88% Government Of India 2022 8.28% Fover Finance Corpn. Ltd. 2019 9.39% Power Finance Corpn. Of India Ltd. 2021 8.9% Steel Authority Of India Ltd. 2011 8.9% Steel Authority Of India Ltd. 2011 8.9% Power Finance Corpn. Ltd. 2018 9.36% Power Finance Corpn. Ltd. 2018 9.36% Power Finance Corpn. Ltd. 2021 Equity HDFC Bank Ltd. ITC Ltd. ICICI Bank Ltd. Larsen & Toubro Ltd.	7.06 6.55 5.79 5.39 4.11 3.13 3.00 2.41 2.15 1.79 1.74 1.70 1.62 1.59 1.36 0.89 0.89 15.39 4.34 3.38 2.63 1.74 1.60 1.01 0.69 23.94 1.84 1.54 1.28 1.19	7.88% Government Of India 2030 7.95% Government Of India 2032 8.26% Government Of India 2045 8.13% Government Of India 2045 8.28% Government Of India 2027 7.06% Government Of India 2027 7.06% Government Of India 2027 7.06% Government Of India 2027 8.3% Government Of India 2042 8.15% Government Of India 2022 8.2% Government Of India 2022 8.2% Government Of India 2026 8.28% Government Of India 2026 8.28% Government Of India 2026 8.29% Government Of India 2026 8.29% Government Of India 2026 8.29% Government Of India 2022 8.2% Government Of India 2022 8.32% Government Of India 2022 8.32% Government Of India 2022 8.379% Government Of India 2024 8.79% Government Of India 2024 8.79% Government Of India 2022 8.35% Government Of India 2022 7% Government Of India 2022 7% Government Of India 2022 8.35% Government Of India 2022 7% Government Of India 2022 7% Government Of India 2021 8.24% Government Of India 2033 9.63% State Government Of Maharashtra 2024 8.29% Government Of India 2023 7.94% Government Of India 2021 10.45% Government Of India 2018 8.19% Government Of India 2018	1.33 1.30 1.02 0.99 0.77 0.68 0.66 0.64 0.61 0.55 0.39 0.39 0.39 0.38 0.37 0.31 0.26 0.26 0.24 0.20 0.19 0.14 0.14 0.13 0.12 0.12 0.09	8.65% India Infradebt Ltd 2020 8.44% Can Fin Homes Ltd. 2018 7.6% ICICI Bank Ltd. 2023 8.8% Power Grid Corpn. Of India Ltd. 2019 9.1% HDFC Bank Ltd. 2022 8.58% Housing Development Finance Corpn. Ltd. 2019 9.43% Indian Railway Finance Corpn. Ltd. 2018 8.9% Steel Authority Of India Ltd. 2019 9.15% ICICI Bank Ltd. 2022 9.1% State Bank Of India 2019 8.93% Power Grid Corpn. Of India Ltd. 2025 8.71% Can Fin Homes Ltd. 2018 8.72% Kotak Mahindra Bank Ltd. 2022 9.7% Tata Sons Ltd. 2022 9.18% Tata Sons Ltd. 2020 9.9% NABARD 2017 8.7% Power Finance Corpn. Ltd. 2020 9.9% Tata Sons Ltd. 2024 8.5% NHPC Ltd. 2029 8.5% NHPC Ltd. 2029 8.5% NHPC Ltd. 2028 9.35% Power Grid Corpn. Of India Ltd. 2021 8.83% Export Import Bank Of India 2023 8.82% Rural Electrification Corpn. Ltd. 2023 8.14% Nuclear Power Corpn. Of India Ltd. 2026 9.6% Hindalco Industries Ltd. 2022 9.9% Tata Motors Ltd. 2020 9.6% LIC Housing Finance Ltd. 2021 8.32% Power Grid Corpn. Of India Ltd. 2021	0.22 0.22 0.21 0.21 8 0.20 0.19 0.19 0.18 0.18 0.18 0.17 0.16 0.16 0.16 0.16 0.16 0.16 0.16 0.16
8.33% Government Of India 2026 8.97% Government Of India 2030 8.2% Government Of India 2022 8.6% Government Of India 2028 8.17% Government Of India 2044 7.95% Government Of India 2044 7.95% Government Of India 2019 7.46% Government Of India 2019 7.46% Government Of India 2012 8.3% Government Of India 2032 8.3% Government Of India 2042 8.79% Government Of India 2021 8.15% Government Of India 2021 8.15% Government Of India 2022 6.9% Government Of India 2022 8.88% Government Of India 2022 8.28% Government Of India 2032 Corporate Debt 9% Export Import Bank Of India 2019 9.39% Power Finance Corpn. Ltd. 2019 9.47% Power Grid Corpn. Of India Ltd. 2022 9.35% Power Grid Corpn. Of India Ltd. 2021 8.9% Steel Authority Of India Ltd. 2018 9.36% Power Finance Corpn. Ltd. 2018 9.36% Power Finance Corpn. Ltd. 2018 9.36% Power Finance Corpn. Ltd. 2021 Equity HDFC Bank Ltd. Larsen & Toubro Ltd. Lousing Development Finance Corpn. Ltd.	7.06 6.55 5.79 5.39 4.11 3.13 3.00 2.41 2.15 1.79 1.74 1.70 1.62 1.59 1.36 0.89 0.89 15.39 4.34 3.38 2.63 1.74 1.60 1.01 0.69 23.94 1.54 1.28 1.19 1.07	7.88% Government Of India 2030 7.95% Government Of India 2032 8.26% Government Of India 2027 8.13% Government Of India 2045 8.28% Government Of India 2032 8.24% Government Of India 2027 7.06% Government Of India 2027 7.06% Government Of India 2027 8.3% Government Of India 2022 8.3% Government Of India 2022 8.2% Government Of India 2022 8.2% Government Of India 2025 8.33% Government Of India 2026 7.59% Government Of India 2026 8.22% State Government Of India 2026 8.22% Government Of India 2022 8.2% Government Of India 2022 8.2% Government Of India 2022 8.32% Government Of India 2022 8.32% Government Of India 2022 8.35% Government Of India 2024 8.75% Government Of India 2021 6.97% Government Of India 2021 6.97% Government Of India 2022 8.33% Government Of India 2022 7.5% Government Of India 2023 7.54% Government Of India 2033 9.63% State Government Of India 2033 9.63% State Government Of India 2023 7.94% Government Of India 2023 7.94% Government Of India 2021 10.45% Government Of India 2021 10.45% Government Of India 2020 10.18% Government Of India 2020	1.33 1.30 1.02 0.99 0.77 0.68 0.66 0.64 0.61 0.55 0.39 0.39 0.39 0.38 0.37 0.31 0.26 0.26 0.24 0.20 0.19 0.14 0.14 0.14 0.14 0.14 0.14 0.14 0.14	8.65% India Infradebt Ltd 2020 8.44% Can Fin Homes Ltd. 2018 7.6% ICICI Bank Ltd. 2023 8.8% Power Grid Corpn. Of India Ltd. 2019 9.1% HDFC Bank Ltd. 2022 8.58% Housing Development Finance Corpn. Ltd. 2019 9.43% Indian Railway Finance Corpn. Ltd. 2018 8.9% Steel Authority Of India Ltd. 2019 9.15% ICICI Bank Ltd. 2022 9.1% State Bank Of India 2019 8.93% Power Grid Corpn. Of India Ltd. 2025 8.71% Can Fin Homes Ltd. 2018 8.72% Kotak Mahindra Bank Ltd. 2022 9.7% Tata Sons Ltd. 2022 9.18% Tata Sons Ltd. 2020 9.9% NABARD 2017 8.7% Power Finance Corpn. Ltd. 2020 9.9% Tata Sons Ltd. 2024 8.5% NHPC Ltd. 2029 8.5% NHPC Ltd. 2029 8.5% NHPC Ltd. 2028 9.35% Power Grid Corpn. Of India Ltd. 2021 8.83% Export Import Bank Of India 2023 8.82% Rural Electrification Corpn. Ltd. 2023 8.14% Nuclear Power Corpn. Of India Ltd. 2026 9.6% Hindalco Industries Ltd. 2022 9.9% Tata Motors Ltd. 2020 9.6% LIC Housing Finance Ltd. 2021 8.32% Power Grid Corpn. Of India Ltd. 2025 8.29% Mahanagar Telephone Nigam Ltd. 2025	0.22 0.22 0.21 0.21 8 0.20 0.19 0.19 0.18 0.18 0.18 0.17 0.17 0.16 0.16 0.16 0.16 0.16 0.16 0.15 0.15 0.15
8.33% Government Of India 2026 8.97% Government Of India 2030 8.2% Government Of India 2022 8.6% Government Of India 2028 8.17% Government Of India 2044 7.95% Government Of India 2044 7.95% Government Of India 2019 7.46% Government Of India 2019 7.46% Government Of India 2017 8.32% Government Of India 2032 8.3% Government Of India 2022 8.79% Government Of India 2021 8.15% Government Of India 2021 8.15% Government Of India 2022 6.9% Government Of India 2022 8.08% Government Of India 2022 8.83% Government Of India 2022 8.83% Government Of India 2022 8.88% Government Of India 2023 8.28% Government Of India 2019 9.39% Power Finance Corpn. Ltd. 2019 9.47% Power Grid Corpn. Of India Ltd. 2022 9.35% Power Grid Corpn. Of India Ltd. 2021 8.9% Steel Authority Of India Ltd. 2019 10.85% Rural Electrification Corpn. Ltd. 2018 9.36% Power Finance Corpn. Ltd. 2021 Equity HDFC Bank Ltd. ITC Ltd. ICICI Bank Ltd. Larsen & Toubro Ltd. Housing Development Finance Corpn. Ltd. State Bank Of India	7.06 6.55 5.79 5.39 4.11 3.13 3.00 2.41 2.15 1.79 1.74 1.70 1.62 1.59 1.36 0.89 0.89 15.39 4.34 3.38 2.63 1.74 1.60 1.01 0.69 23.94 1.84 1.28 1.19 1.07 1.04	7.88% Government Of India 2030 7.95% Government Of India 2032 8.26% Government Of India 2027 8.13% Government Of India 2045 8.28% Government Of India 2027 7.06% Government Of India 2027 7.06% Government Of India 2027 8.3% Government Of India 2027 8.3% Government Of India 2022 8.3% Government Of India 2022 8.2% Government Of India 2022 8.2% Government Of India 2026 7.59% Government Of India 2026 8.22% State Government Of India 2026 8.22% State Government Of India 2022 8.2% Government Of India 2022 8.2% Government Of India 2022 8.2% Government Of India 2022 8.32% Government Of India 2022 8.32% Government Of India 2022 8.39% Government Of India 2022 8.39% Government Of India 2024 8.37% Government Of India 2024 8.37% Government Of India 2024 8.38% Government Of India 2022 7.9% Government Of India 2022 7.9% Government Of India 2022 8.38% Government Of India 2021 8.24% Government Of India 2033 9.63% State Government Of India 2021 10.45% Government Of India 2021 10.45% Government Of India 2020 10.18% Government Of India 2020 10.18% Government Of India 2026 9.15% Government Of India 2026	1.33 1.30 1.02 0.99 0.77 0.68 0.66 0.64 0.61 0.55 0.39 0.39 0.39 0.38 0.37 0.31 0.26 0.26 0.24 0.20 0.19 0.14 0.14 0.14 0.14 0.12 0.19 0.12 0.09 0.08 0.07 0.06 0.06	8.65% India Infradebt Ltd 2020 8.44% Can Fin Homes Ltd. 2018 7.6% ICICI Bank Ltd. 2023 8.8% Power Grid Corpn. Of India Ltd. 2019 9.1% HDFC Bank Ltd. 2022 8.58% Housing Development Finance Corpn. Ltd. 2019 9.43% Indian Railway Finance Corpn. Ltd. 2018 8.9% Steel Authority Of India Ltd. 2019 9.15% ICICI Bank Ltd. 2022 9.1% State Bank Of India 2019 8.93% Power Grid Corpn. Of India Ltd. 2025 8.71% Can Fin Homes Ltd. 2018 8.72% Kotak Mahindra Bank Ltd. 2022 9.7% Tata Sons Ltd. 2022 9.18% Tata Sons Ltd. 2022 9.18% Tata Sons Ltd. 2020 9.9% NABARD 2017 8.7% Power Finance Corpn. Ltd. 2020 9.9% Tata Sons Ltd. 2024 8.5% NHPC Ltd. 2029 8.5% NHPC Ltd. 2029 8.5% NHPC Ltd. 2029 8.35% Power Grid Corpn. Of India Ltd. 2021 8.83% Export Import Bank Of India 2023 8.82% Rural Electrification Corpn. Ltd. 2023 8.14% Nuclear Power Corpn. Of India Ltd. 2026 9.6% Hindalco Industries Ltd. 2022 9.9% Tata Motors Ltd. 2020 9.6% LIC Housing Finance Ltd. 2021 8.32% Power Grid Corpn. Of India Ltd. 2025 8.29% Mahanagar Telephone Nigam Ltd. 2024 9.05% State Bank Of Hyderabad 2020	0.22 0.21 0.21 8 0.20 0.19 0.19 0.18 0.18 0.18 0.17 0.17 0.16 0.16 0.16 0.16 0.16 0.15 0.15 0.15
8.33% Government Of India 2026 8.97% Government Of India 2030 8.2% Government Of India 2022 8.6% Government Of India 2028 8.17% Government Of India 2044 7.95% Government Of India 2044 7.95% Government Of India 2019 7.46% Government Of India 2019 7.46% Government Of India 2017 8.32% Government Of India 2032 8.3% Government Of India 2022 8.79% Government Of India 2021 8.15% Government Of India 2022 6.9% Government Of India 2022 8.88% Government Of India 2023 8.28% Government Of India 2032 Corporate Debt 9% Export Import Bank Of India 2019 9.39% Power Finance Corpn. Ltd. 2019 9.37% Power Grid Corpn. Of India Ltd. 2021 8.9% Steel Authority Of India Ltd. 2021 8.9% Steel Authority Of India Ltd. 2019 10.85% Rural Electrification Corpn. Ltd. 2018 9.36% Power Finance Corpn. Ltd. 2018 9.36% Power Finance Corpn. Ltd. 2021 Equity HDFC Bank Ltd. LITC Ltd. ICICI Bank Ltd. Larsen & Toubro Ltd. Housing Development Finance Corpn. Ltd. State Bank Of India Tata Motors Ltd.	7.06 6.55 5.79 5.39 4.11 3.13 3.00 2.41 2.15 1.79 1.74 1.70 1.62 1.59 1.36 0.89 0.89 15.39 4.34 3.38 2.63 1.74 1.60 1.01 0.69 23.94 1.54 1.28 1.19 1.07	7.88% Government Of India 2030 7.95% Government Of India 2032 8.26% Government Of India 2027 8.13% Government Of India 2045 8.28% Government Of India 2027 7.06% Government Of India 2027 7.06% Government Of India 2027 8.3% Government Of India 2027 8.3% Government Of India 2022 8.3% Government Of India 2022 8.15% Government Of India 2022 8.2% Government Of India 2026 8.28% Government Of India 2022 8.28% Government Of India 2022 8.38% Government Of India 2022 8.39% Government Of India 2022 8.39% Government Of India 2022 8.39% Government Of India 2024 8.79% Government Of India 2024 8.79% Government Of India 2024 8.79% Government Of India 2022 8.35% Government Of India 2022 8.35% Government Of India 2022 8.38% Government Of India 2022 8.38% Government Of India 2022 8.39% State Government Of India 2033 9.63% State Government Of India 2023 7.94% Government Of India 2021 10.45% Government Of India 2021 10.45% Government Of India 2020 10.18% Government Of India 2020 10.18% Government Of India 2020 10.18% Government Of India 2024 8.13% Government Of India 2024 8.13% Government Of India 2024	1.33 1.30 1.02 0.99 0.77 0.68 0.66 0.64 0.61 0.55 0.39 0.39 0.39 0.38 0.37 0.31 0.26 0.26 0.24 0.20 0.19 0.14 0.14 0.13 0.12 0.12 0.09 0.08 0.07 0.06 0.06 0.05	8.65% India Infradebt Ltd 2020 8.44% Can Fin Homes Ltd. 2018 7.6% ICICI Bank Ltd. 2023 8.8% Power Grid Corpn. Of India Ltd. 2019 9.1% HDFC Bank Ltd. 2022 8.58% Housing Development Finance Corpn. Ltd. 2019 9.43% Indian Railway Finance Corpn. Ltd. 2018 8.9% Steel Authority Of India Ltd. 2019 9.15% ICICI Bank Ltd. 2022 9.1% State Bank Of India 2019 8.93% Power Grid Corpn. Of India Ltd. 2025 8.71% Can Fin Homes Ltd. 2018 8.72% Kotak Mahindra Bank Ltd. 2022 9.7% Tata Sons Ltd. 2022 9.18% Tata Sons Ltd. 2022 9.9% NABARD 2017 8.7% Power Finance Corpn. Ltd. 2020 9.9% NABARD 2017 8.7% Power Finance Corpn. Of India Ltd. 2021 8.5% NHPC Ltd. 2029 8.5% NHPC Ltd. 2028 9.35% Power Grid Corpn. Of India Ltd. 2021 8.83% Export Import Bank Of India 2023 8.82% Rural Electrification Corpn. Ltd. 2026 9.6% Hindalco Industries Ltd. 2022 9.9% Tata Motors Ltd. 2020 9.6% LIC Housing Finance Ltd. 2021 8.32% Power Grid Corpn. Of India Ltd. 2025 8.29% Mahanagar Telephone Nigam Ltd. 2024 9.05% State Bank Of Hyderabad 2020 8.3% Rural Electrification Corpn. Ltd. 2025	0.22 0.21 0.21 8 0.20 0.19 0.19 0.18 0.18 0.18 0.17 0.17 0.16 0.16 0.16 0.16 0.16 0.15 0.15 0.15 0.15
8.33% Government Of India 2026 8.97% Government Of India 2030 8.2% Government Of India 2022 8.6% Government Of India 2028 8.17% Government Of India 2044 7.95% Government Of India 2044 7.95% Government Of India 2019 7.46% Government Of India 2019 7.46% Government Of India 2017 8.32% Government Of India 2032 8.3% Government Of India 2022 8.79% Government Of India 2021 8.15% Government Of India 2021 8.15% Government Of India 2022 6.9% Government Of India 2022 8.08% Government Of India 2022 8.83% Government Of India 2022 8.83% Government Of India 2022 8.88% Government Of India 2023 8.28% Government Of India 2019 9.39% Power Finance Corpn. Ltd. 2019 9.47% Power Grid Corpn. Of India Ltd. 2022 9.35% Power Grid Corpn. Of India Ltd. 2021 8.9% Steel Authority Of India Ltd. 2019 10.85% Rural Electrification Corpn. Ltd. 2018 9.36% Power Finance Corpn. Ltd. 2021 Equity HDFC Bank Ltd. ITC Ltd. ICICI Bank Ltd. Larsen & Toubro Ltd. Housing Development Finance Corpn. Ltd. State Bank Of India	7.06 6.55 5.79 5.39 4.11 3.13 3.00 2.41 2.15 1.79 1.74 1.70 1.62 1.59 1.36 0.89 0.89 15.39 4.34 3.38 2.63 1.74 1.60 1.01 0.69 23.94 1.84 1.54 1.28 1.19 1.07 1.04 0.98	7.88% Government Of India 2030 7.95% Government Of India 2032 8.26% Government Of India 2045 8.13% Government Of India 2045 8.28% Government Of India 2027 7.06% Government Of India 2027 7.06% Government Of India 2027 8.3% Government Of India 2046 8.28% Government Of India 2042 8.15% Government Of India 2022 8.3% Government Of India 2022 8.2% Government Of India 2026 8.28% Government Of India 2022 8.38% Government Of India 2022 8.39% Government Of India 2022 8.39% Government Of India 2022 8.39% Government Of India 2024 8.79% Government Of India 2024 8.79% Government Of India 2021 6.97% Government Of India 2022 7% Government Of India 2022 8.38% Government Of India 2022 8.38% Government Of India 2022 7% Government Of India 2022 8.38% Government Of India 2021 8.39% Government Of India 2021 8.29% Government Of India 2021 8.39% Government Of India 2021 8.49% Government Of India 2020 8.15% Government Of India 2020 8.15% Government Of India 2022 8.13% Government Of India 2020 8.15% Government Of India 2022 8.13% Government Of India 2020 8.15% Government Of India 2022 8.13% Government Of India 2020 8.15% Government Of India 2022 8.13% Government Of India 2022 8.13% Government Of India 2022	1.33 1.30 1.02 0.99 0.77 0.68 0.66 0.64 0.61 0.55 0.39 0.39 0.39 0.38 0.37 0.31 0.26 0.26 0.24 0.20 0.19 0.14 0.14 0.13 0.12 0.12 0.19 0.08 0.07 0.06 0.06 0.05 0.05	8.65% India Infradebt Ltd. 2020 8.44% Can Fin Homes Ltd. 2018 7.6% ICICI Bank Ltd. 2023 8.8% Power Grid Corpn. Of India Ltd. 2019 9.1% HDFC Bank Ltd. 2022 8.58% Housing Development Finance Corpn. Ltd. 2019 9.43% Indian Railway Finance Corpn. Ltd. 2018 8.9% Steel Authority Of India Ltd. 2019 9.15% ICICI Bank Ltd. 2022 9.1% State Bank Of India 2019 8.93% Power Grid Corpn. Of India Ltd. 2025 8.71% Can Fin Homes Ltd. 2018 8.72% Kotak Mahindra Bank Ltd. 2022 9.7% Tata Sons Ltd. 2022 9.18% Tata Sons Ltd. 2020 9.9% NABARD 2017 8.7% Power Finance Corpn. Ltd. 2020 9.9% NABARD 2017 8.7% Power Finance Corpn. Ltd. 2020 9.9% Tata Sons Ltd. 2024 8.5% NHPC Ltd. 2028 9.35% Power Grid Corpn. Of India Ltd. 2021 8.83% Export Import Bank Of India 2023 8.82% Rural Electrification Corpn. Ltd. 2023 8.14% Nuclear Power Corpn. Of India Ltd. 2026 9.6% Hindalco Industries Ltd. 2022 9.9% Tata Motors Ltd. 2020 9.6% LIC Housing Finance Ltd. 2021 8.32% Power Grid Corpn. Of India Ltd. 2025 8.29% Mahanagar Telephone Nigam Ltd. 2024 9.05% State Bank Of Hyderabad 2020 8.3% Rural Electrification Corpn. Ltd. 2025 8.78% NTPC Ltd. 2020	0.22 0.21 0.21 8 0.20 0.19 0.19 0.18 0.18 0.18 0.17 0.17 0.16 0.16 0.16 0.16 0.16 0.15 0.15 0.15 0.15
8.33% Government Of India 2026 8.97% Government Of India 2030 8.2% Government Of India 2022 8.6% Government Of India 2028 8.17% Government Of India 2024 7.95% Government Of India 2044 7.95% Government Of India 2019 7.46% Government Of India 2017 8.32% Government Of India 2017 8.32% Government Of India 2032 8.3% Government Of India 2042 8.79% Government Of India 2021 8.15% Government Of India 2021 8.9% Government Of India 2022 8.9% Government Of India 2022 8.88% Government Of India 2022 8.88% Government Of India 2022 8.88% Government Of India 2022 8.28% Government Of India 2019 9.39% Power Finance Corpn. Ltd. 2019 9.47% Power Grid Corpn. Of India Ltd. 2022 9.35% Power Grid Corpn. Of India Ltd. 2021 8.9% Steel Authority Of India Ltd. 2019 9.85% Rural Electrification Corpn. Ltd. 2018 9.36% Power Finance Corpn. Ltd. 2018 9.36% Power Finance Corpn. Ltd. 2018 1. Equity HDFC Bank Ltd. ICICI Bank Ltd. Larsen & Toubro Ltd. Housing Development Finance Corpn. Ltd. State Bank Of India Tata Motors Ltd. Infosys Ltd.	7.06 6.55 5.79 5.39 4.11 3.13 3.00 2.41 2.15 1.79 1.74 1.70 1.62 1.59 1.36 0.89 0.89 15.39 4.34 3.38 2.63 1.74 1.60 1.01 0.69 23.94 1.84 1.28 1.19 1.07 1.04 0.98 0.95 0.88 0.86	7.88% Government Of India 2030 7.95% Government Of India 2032 8.26% Government Of India 2045 8.13% Government Of India 2045 8.28% Government Of India 2027 7.06% Government Of India 2027 7.06% Government Of India 2027 7.06% Government Of India 2046 8.28% Government Of India 2042 8.15% Government Of India 2022 8.3% Government Of India 2022 8.2% Government Of India 2022 8.2% Government Of India 2026 7.59% Government Of India 2026 8.22% State Government Of Punjab 2026 8.22% State Government Of India 2022 8.32% Government Of India 2022 8.32% Government Of India 2022 8.32% Government Of India 2022 8.34% Government Of India 2022 8.35% Government Of India 2024 8.79% Government Of India 2024 8.79% Government Of India 2021 6.97% Government Of India 2022 7% Government Of India 2022 7% Government Of India 2022 8.83% Government Of India 2022 8.83% Government Of India 2021 8.24% Government Of India 2021 8.24% Government Of India 2021 8.25% Government Of India 2021 8.26% Government Of India 2021 8.27% Government Of India 2021 8.28% Government Of India 2021 8.29% Government Of India 2021 8.29% Government Of India 2021 8.29% Government Of India 2020	1.33 1.30 1.02 0.99 0.77 0.68 0.66 0.64 0.61 0.55 0.39 0.39 0.39 0.38 0.37 0.31 0.26 0.26 0.24 0.20 0.19 0.14 0.14 0.13 0.12 0.12 0.12 0.12 0.19 0.08 0.07 0.06 0.06 0.06 0.05 0.05	8.65% India Infradebt Ltd. 2020 8.44% Can Fin Homes Ltd. 2018 7.6% ICICI Bank Ltd. 2023 8.8% Power Grid Corpn. Of India Ltd. 2019 9.1% HDFC Bank Ltd. 2022 8.58% Housing Development Finance Corpn. Ltd. 2019 9.43% Indian Railway Finance Corpn. Ltd. 2018 8.9% Steel Authority Of India Ltd. 2019 9.15% ICICI Bank Ltd. 2022 9.1% State Bank Of India 2019 8.93% Power Grid Corpn. Of India Ltd. 2025 8.71% Can Fin Homes Ltd. 2018 8.72% Kotak Mahindra Bank Ltd. 2022 9.7% Tata Sons Ltd. 2022 9.18% Tata Sons Ltd. 2020 9.9% NABARD 2017 8.7% Power Finance Corpn. Ltd. 2020 9.9% Tata Sons Ltd. 2024 8.5% NHPC Ltd. 2029 8.5% NHPC Ltd. 2029 8.5% Power Grid Corpn. Of India Ltd. 2021 8.83% Export Import Bank Of India 2023 8.82% Rural Electrification Corpn. Ltd. 2023 8.14% Nuclear Power Corpn. Of India Ltd. 2026 9.6% Hindalco Industries Ltd. 2022 9.9% Tata Motors Ltd. 2020 9.6% LIC Housing Finance Ltd. 2021 8.32% Power Grid Corpn. Of India Ltd. 2025 8.29% Mahanagar Telephone Nigam Ltd. 2024 9.05% State Bank Of Hyderabad 2020 8.3% Rural Electrification Corpn. Ltd. 2025 8.78% NTPC Ltd. 2020 8.23% Rural Electrification Corpn. Ltd. 2025	0.22 0.21 0.21 8 0.20 0.19 0.19 0.18 0.18 0.18 0.17 0.16 0.16 0.16 0.16 0.16 0.16 0.15 0.15 0.15 0.15 0.15
8.33% Government Of India 2026 8.97% Government Of India 2030 8.2% Government Of India 2022 8.6% Government Of India 2028 8.17% Government Of India 2024 7.95% Government Of India 2044 7.95% Government Of India 2019 7.46% Government Of India 2017 8.32% Government Of India 2017 8.32% Government Of India 2022 8.3% Government Of India 2022 8.79% Government Of India 2021 8.15% Government Of India 2021 8.9% Government Of India 2022 8.88% Government Of India 2022 8.28% Government Of India 2021 8.28% Government Of India 2021 9.35% Power Finance Corpn. Ltd. 2019 9.47% Power Grid Corpn. Of India Ltd. 2021 8.9% Steel Authority Of India Ltd. 2021 8.9% Steel Authority Of India Ltd. 2019 10.85% Rural Electrification Corpn. Ltd. 2018 9.36% Power Finance Corpn. Ltd. 2018 9.36% Power Finance Corpn. Ltd. 2021 Equity HDFC Bank Ltd. ITC Ltd. ICICI Bank Ltd. Larsen & Toubro Ltd. Housing Development Finance Corpn. Ltd. State Bank Of India Tata Motors Ltd. Infosys Ltd. Reliance Industries Ltd. Kotak Mahindra Bank Ltd. Mahindra And Mahindra Ltd.	7.06 6.55 5.79 5.39 4.11 3.13 3.00 2.41 2.15 1.79 1.74 1.70 1.62 1.59 1.36 0.89 0.89 15.39 4.34 3.38 2.63 1.74 1.60 1.01 0.69 23.94 1.84 1.54 1.28 1.19 1.07 1.04 0.98 0.95 0.88 0.86 0.65	7.88% Government Of India 2030 7.95% Government Of India 2032 8.26% Government Of India 2027 8.13% Government Of India 2045 8.28% Government Of India 2027 7.06% Government Of India 2027 7.06% Government Of India 2027 8.3% Government Of India 2027 8.3% Government Of India 2022 8.2% Government Of India 2022 8.2% Government Of India 2022 8.2% Government Of India 2026 7.59% Government Of India 2026 7.59% Government Of India 2026 8.22% State Government Of India 2022 8.2% Government Of India 2022 8.2% Government Of India 2022 8.2% Government Of India 2022 8.32% Government Of India 2022 8.32% Government Of India 2022 8.33% Government Of India 2022 8.35% Government Of India 2024 8.37% Government Of India 2021 6.97% Government Of India 2022 8.33% Government Of India 2022 8.33% Government Of India 2022 7. Government Of India 2023 7.94% Government Of India 2033 9.63% State Government Of India 2021 10.45% Government Of India 2021 10.45% Government Of India 2020 10.18% Government Of India 2020 10.18% Government Of India 2024 8.13% Government Of India 2020 10.18% Government Of India 2024 8.13% Government Of India 2024 8.13% Government Of India 2024 8.13% Government Of India 2020 10.18% Government Of India 2020 10.18% Government Of India 2021 7.46% Government Of India 2021	1.33 1.30 1.02 0.99 0.77 0.68 0.66 0.64 0.61 0.55 0.39 0.39 0.39 0.38 0.37 0.31 0.26 0.26 0.24 0.20 0.19 0.14 0.14 0.14 0.14 0.14 0.14 0.14 0.14	8.65% India Infradebt Ltd 2020 8.44% Can Fin Homes Ltd. 2018 7.6% ICICI Bank Ltd. 2023 8.8% Power Grid Corpn. Of India Ltd. 2019 9.1% HDFC Bank Ltd. 2022 8.58% Housing Development Finance Corpn. Ltd. 2019 9.43% Indian Railway Finance Corpn. Ltd. 2018 8.9% Steel Authority Of India Ltd. 2019 9.15% ICICI Bank Ltd. 2022 9.1% State Bank Of India 2019 8.93% Power Grid Corpn. Of India Ltd. 2025 8.71% Can Fin Homes Ltd. 2018 8.72% Kotak Mahindra Bank Ltd. 2022 9.7% Tata Sons Ltd. 2022 9.18% Tata Sons Ltd. 2022 9.9% NABARD 2017 8.7% Power Finance Corpn. Ltd. 2020 9.9% NABARD 2017 8.7% Power Finance Corpn. Ltd. 2020 9.9% Tata Sons Ltd. 2024 8.5% NHPC Ltd. 2029 8.5% NHPC Ltd. 2029 8.5% NHPC Ltd. 2029 8.5% NHPC Ltd. 2029 9.35% Power Grid Corpn. Of India Ltd. 2021 8.83% Export Import Bank Of India 2023 8.82% Rural Electrification Corpn. Ltd. 2026 9.6% Hindalco Industries Ltd. 2022 9.9% Tata Motors Ltd. 2020 9.6% LIC Housing Finance Ltd. 2021 8.32% Power Grid Corpn. Of India Ltd. 2024 9.05% State Bank Of Hyderabad 2020 8.3% Rural Electrification Corpn. Ltd. 2025 8.78% NTPC Ltd. 2020 8.23% Rural Electrification Corpn. Ltd. 2025 8.78% NTPC Ltd. 2020 8.23% Rural Electrification Corpn. Ltd. 2025 8.78% NTPC Ltd. 2020 8.23% Rural Electrification Corpn. Ltd. 2025 8.78% NTPC Ltd. 2020 8.23% Power Grid Corpn. Of India Ltd. 2025 8.32% Power Grid Corpn. Of India Ltd. 2025	0.22 0.21 0.21 8 0.20 0.19 0.19 0.18 0.18 0.18 0.17 0.17 0.16 0.16 0.16 0.16 0.16 0.15 0.15 0.15 0.15 0.15 0.15 0.15
8.33% Government Of India 2026 8.97% Government Of India 2030 8.2% Government Of India 2022 8.6% Government Of India 2028 8.17% Government Of India 2044 7.95% Government Of India 2044 7.95% Government Of India 2019 7.46% Government Of India 2019 7.46% Government Of India 2017 8.32% Government Of India 2032 8.3% Government Of India 2042 8.79% Government Of India 2021 8.15% Government Of India 2021 8.15% Government Of India 2022 6.9% Government Of India 2022 8.88% Government Of India 2022 8.89% Faport Import Bank Of India 2019 9.39% Power Finance Corpn. Ltd. 2019 9.47% Power Grid Corpn. Of India Ltd. 2022 9.35% Power Grid Corpn. Of India Ltd. 2021 8.9% Steel Authority Of India Ltd. 2019 9.85% Rural Electrification Corpn. Ltd. 2018 9.36% Power Finance Corpn. Ltd. 2018 9.36% Power Finance Corpn. Ltd. 2018 1. ICICI Bank Ltd. Larsen & Toubro Ltd. Housing Development Finance Corpn. Ltd. State Bank Of India Tata Motors Ltd. Infosys Ltd. Reliance Industries Ltd. Kotak Mahindra Bank Ltd. Mahindra And Mahindra Ltd. Sun Pharmaceutical Inds. Ltd.	7.06 6.55 5.79 5.39 4.11 3.13 3.00 2.41 2.15 1.79 1.74 1.70 1.62 1.59 1.36 0.89 0.89 15.39 4.34 3.38 2.63 1.74 1.60 1.01 0.69 23.94 1.84 1.54 1.28 1.19 1.07 1.04 0.98 0.95 0.88 0.86 0.65 0.64	7.88% Government Of India 2030 7.95% Government Of India 2032 8.26% Government Of India 2045 8.13% Government Of India 2045 8.28% Government Of India 2027 7.06% Government Of India 2027 7.06% Government Of India 2027 8.3% Government Of India 2027 8.3% Government Of India 2022 8.3% Government Of India 2022 8.2% Government Of India 2022 8.2% Government Of India 2026 7.59% Government Of India 2026 8.22% State Government Of India 2026 8.22% State Government Of India 2022 8.2% Government Of India 2022 8.2% Government Of India 2022 8.32% Government Of India 2022 8.38% Government Of India 2024 8.79% Government Of India 2024 8.87% Government Of India 2024 8.38% Government Of India 2022 7.9% Government Of India 2022 7.9% Government Of India 2021 8.24% Government Of India 2033 9.63% State Government Of India 2031 9.63% State Government Of India 2021 10.45% Government Of India 2021 10.45% Government Of India 2020 10.18% Government Of India 2020 10.18% Government Of India 2020 10.18% Government Of India 2022 8.13% Government Of India 2020 10.18% Government Of India 2022 8.13% Government Of India 2020 10.18% Government Of India 2021 10.45% Government Of India 2021 10.45% Government Of India 2024 8.13% Government Of India 2021 10.45% Government Of India 2021	1.33 1.30 1.02 0.99 0.77 0.68 0.66 0.64 0.61 0.55 0.39 0.39 0.39 0.38 0.37 0.31 0.26 0.26 0.24 0.20 0.19 0.14 0.14 0.13 0.12 0.19 0.14 0.14 0.13 0.12 0.09 0.08 0.07 0.06 0.06 0.05 0.05 0.05 0.05 0.05	8.65% India Infradebt Ltd. 2020 8.44% Can Fin Homes Ltd. 2018 7.6% ICICI Bank Ltd. 2023 8.8% Power Grid Corpn. Of India Ltd. 2019 9.1% HDFC Bank Ltd. 2022 8.58% Housing Development Finance Corpn. Ltd. 2019 9.43% Indian Railway Finance Corpn. Ltd. 2018 8.9% Steel Authority Of India Ltd. 2019 9.15% ICICI Bank Ltd. 2022 9.1% State Bank Of India 2019 8.93% Power Grid Corpn. Of India Ltd. 2025 8.71% Can Fin Homes Ltd. 2018 8.72% Kotak Mahindra Bank Ltd. 2022 9.7% Tata Sons Ltd. 2022 9.18% Tata Sons Ltd. 2020 9.9% NABARD 2017 8.7% Power Finance Corpn. Ltd. 2020 9.9% NABARD 2017 8.7% Power Finance Corpn. Ltd. 2020 9.9% Tata Sons Ltd. 2024 8.5% NHPC Ltd. 2029 8.5% NHPC Ltd. 2028 9.35% Power Grid Corpn. Of India Ltd. 2021 8.83% Export Import Bank Of India 2023 8.82% Rural Electrification Corpn. Ltd. 2023 8.14% Nuclear Power Corpn. Of India Ltd. 2026 9.6% Hindalco Industries Ltd. 2022 9.9% Tata Motors Ltd. 2020 9.6% LIC Housing Finance Ltd. 2021 8.32% Power Grid Corpn. Of India Ltd. 2025 8.29% Mahanagar Telephone Nigam Ltd. 2024 9.05% State Bank Of Hyderabad 2020 8.3% Rural Electrification Corpn. Ltd. 2025 8.78% NTPC Ltd. 2020 8.3% Rural Electrification Corpn. Ltd. 2025 8.78% NTPC Ltd. 2020 8.3% Rural Electrification Corpn. Ltd. 2025 8.78% NTPC Ltd. 2020 8.23% Rural Electrification Corpn. Ltd. 2025 8.78% NTPC Ltd. 2020 8.23% Rural Electrification Corpn. Ltd. 2025 8.78% NTPC Ltd. 2020 8.23% Rural Electrification Corpn. Ltd. 2025 8.78% NTPC Ltd. 2020 8.23% Rural Electrification Corpn. Ltd. 2025 8.32% Power Grid Corpn. Of India Ltd. 2020 9.28% Export Import Bank Of India 2018 8.2% Power Grid Corpn. Of India Ltd. 2020	0.22 0.21 0.21 8 0.20 0.19 0.19 0.18 0.18 0.18 0.17 0.17 0.16 0.16 0.16 0.16 0.16 0.15 0.15 0.15 0.15 0.15 0.15 0.15
8.33% Government Of India 2026 8.97% Government Of India 2030 8.2% Government Of India 2022 8.6% Government Of India 2028 8.17% Government Of India 2024 7.95% Government Of India 2044 7.95% Government Of India 2019 7.46% Government Of India 2019 7.46% Government Of India 2012 8.32% Government Of India 2032 8.3% Government Of India 2022 8.79% Government Of India 2021 8.15% Government Of India 2021 8.79% Government Of India 2022 6.9% Government Of India 2022 8.88% Government Of India 2022 8.88% Government Of India 2022 8.88% Government Of India 2023 8.28% Government Of India 2023 8.28% Government Of India 2023 8.28% Government Of India 2019 9.39% Power Finance Corpn. Ltd. 2019 9.47% Power Grid Corpn. Of India Ltd. 2021 9.35% Power Grid Corpn. Of India Ltd. 2021 8.9% Steel Authority Of India Ltd. 2019 10.85% Rural Electrification Corpn. Ltd. 2018 9.36% Power Finance Corpn. Ltd. 2018 9.36% Power Finance Corpn. Ltd. 2021 Equity HDFC Bank Ltd. Larsen & Toubro Ltd. Housing Development Finance Corpn. Ltd. State Bank Of India Tata Motors Ltd. Infosys Ltd. Reliance Industries Ltd. Kotak Mahindra And Mahindra Ltd. Sun Pharmaceutical Inds. Ltd. S.P. Apparels Limited	7.06 6.55 5.79 5.39 4.11 3.13 3.00 2.41 2.15 1.79 1.74 1.70 1.62 1.59 1.36 0.89 0.89 15.39 4.34 3.38 2.63 1.74 1.60 1.01 0.69 23.94 1.54 1.28 1.19 1.07 1.04 0.98 0.95 0.88 0.86 0.65 0.64 0.62	7.88% Government Of India 2030 7.95% Government Of India 2032 8.26% Government Of India 2045 8.13% Government Of India 2045 8.28% Government Of India 2027 7.06% Government Of India 2027 7.06% Government Of India 2027 8.3% Government Of India 2027 8.3% Government Of India 2022 8.3% Government Of India 2022 8.15% Government Of India 2022 8.2% Government Of India 2026 8.28% Government Of India 2026 8.28% Government Of India 2026 8.29% Government Of India 2026 8.22% State Government Of India 2026 8.28% Government Of India 2022 8.30% Government Of India 2022 8.32% Government Of India 2022 8.32% Government Of India 2022 8.39% Government Of India 2022 8.39% Government Of India 2024 8.79% Government Of India 2024 8.79% Government Of India 2024 8.79% Government Of India 2022 8.35% Government Of India 2022 8.35% Government Of India 2022 8.38% Government Of India 2022 8.38% Government Of India 2021 8.24% Government Of India 2033 9.63% State Government Of India 2033 9.63% State Government Of India 2021 10.45% Government Of India 2021 10.45% Government Of India 2020 10.18% Government Of India 2020 10.18% Government Of India 2020 10.18% Government Of India 2022 6.05% Government Of India 2017 7.8% Government Of India 2017 7.8% Government Of India 2017 7.8% Government Of India 2018 8.3% Government Of India 2021 6.25% Government Of India 2018 8.3% Government Of India 2021 6.25% Government Of India 2018 8.3% Government Of India 2021 6.25% Government Of India 2021	1.33 1.30 1.02 0.99 0.77 0.68 0.66 0.64 0.61 0.55 0.39 0.39 0.39 0.38 0.37 0.31 0.26 0.26 0.24 0.20 0.19 0.14 0.14 0.13 0.12 0.19 0.14 0.14 0.13 0.12 0.09 0.08 0.07 0.06 0.05 0.05 0.05 0.05 0.05 0.04 0.04	8.65% India Infradebt Ltd. 2020 8.44% Can Fin Homes Ltd. 2018 7.6% ICICI Bank Ltd. 2023 8.8% Power Grid Corpn. Of India Ltd. 2019 9.1% HDFC Bank Ltd. 2022 8.58% Housing Development Finance Corpn. Ltd. 2019 9.43% Indian Railway Finance Corpn. Ltd. 2018 8.9% Steel Authority Of India Ltd. 2019 9.15% ICICI Bank Ltd. 2022 9.1% State Bank Of India 2019 8.93% Power Grid Corpn. Of India Ltd. 2025 8.71% Can Fin Homes Ltd. 2018 8.72% Kotak Mahindra Bank Ltd. 2022 9.7% Tata Sons Ltd. 2022 9.19% NABARD 2017 8.7% Power Finance Corpn. Ltd. 2020 9.9% NABARD 2017 8.7% Power Finance Corpn. Ltd. 2020 9.9% Tata Sons Ltd. 2024 8.5% NHPC Ltd. 2029 8.5% NHPC Ltd. 2029 8.5% NHPC Ltd. 2028 9.35% Power Grid Corpn. Of India Ltd. 2021 8.83% Export Import Bank Of India 2023 8.82% Rural Electrification Corpn. Ltd. 2023 8.14% Nuclear Power Corpn. Of India Ltd. 2026 9.6% Hindalco Industries Ltd. 2022 9.9% Tata Motors Ltd. 2020 9.6% LIC Housing Finance Ltd. 2021 8.32% Power Grid Corpn. Of India Ltd. 2025 8.29% Mahanagar Telephone Nigam Ltd. 2024 9.05% State Bank Of Hyderabad 2020 8.3% Rural Electrification Corpn. Ltd. 2025 8.78% NTPC Ltd. 2020 8.23% Rural Electrification Corpn. Ltd. 2025 8.37% NTPC Ltd. 2020 8.23% Rural Electrification Corpn. Ltd. 2025 8.32% Power Grid Corpn. Of India Ltd. 2020 8.23% Rural Electrification Corpn. Ltd. 2025 8.32% Power Grid Corpn. Of India Ltd. 2020 8.23% Rural Electrification Corpn. Ltd. 2025 8.32% Power Grid Corpn. Of India Ltd. 2020 8.23% Rural Electrification Corpn. Ltd. 2025 8.23% Rural Electrification Corpn. Ltd. 2020 8.23% Rural Electrification Corpn. Ltd. 2025 8.23% Power Grid Corpn. Of India Ltd. 2020 8.24% Export Import Bank Of India 2018 8.29 Power Grid Corpn. Of India Ltd. 2020	0.22 0.21 0.21 8 0.20 0.19 0.19 0.18 0.18 0.18 0.17 0.16 0.16 0.16 0.16 0.16 0.15 0.15 0.15 0.15 0.15 0.15 0.15 0.15
8.33% Government Of India 2026 8.97% Government Of India 2030 8.2% Government Of India 2022 8.6% Government Of India 2028 8.17% Government Of India 2044 7.95% Government Of India 2044 7.95% Government Of India 2019 7.46% Government Of India 2019 7.46% Government Of India 2017 8.32% Government Of India 2032 8.3% Government Of India 2022 8.79% Government Of India 2021 8.15% Government Of India 2021 8.15% Government Of India 2022 6.9% Government Of India 2022 8.88% Government Of India 2022 8.88% Government Of India 2022 8.88% Government Of India 2023 8.28% Government Of India 2023 8.28% Government Of India 2032 Corporate Debt 9% Export Import Bank Of India 2019 9.39% Power Finance Corpn. Ltd. 2019 9.47% Power Grid Corpn. Of India Ltd. 2021 8.9% Steel Authority Of India Ltd. 2021 8.9% Steel Authority Of India Ltd. 2019 10.85% Rural Electrification Corpn. Ltd. 2018 9.36% Power Finance Corpn. Ltd. 2018 9.36% Power Finance Corpn. Ltd. 2021 Equity HDFC Bank Ltd. ITC Ltd. ICICI Bank Ltd. ICICI Bank Ltd. Housing Development Finance Corpn. Ltd. State Bank Of India Tata Motors Ltd. Infosys Ltd. Reliance Industries Ltd. Kotak Mahindra Bank Ltd. Mahindra And Mahindra Ltd. Sun Pharmaceutical Inds. Ltd. S.P. Apparels Limited Maruti Suzuki India Ltd.	7.06 6.55 5.79 5.39 4.11 3.13 3.00 2.41 2.15 1.79 1.74 1.70 1.62 1.59 1.36 0.89 0.89 15.39 4.34 3.38 2.63 1.74 1.60 1.01 0.69 23.94 1.84 1.28 1.19 1.07 1.04 0.98 0.95 0.88 0.95 0.88 0.65 0.64 0.62 0.60	7.88% Government Of India 2030 7.95% Government Of India 2032 8.26% Government Of India 2045 8.13% Government Of India 2045 8.28% Government Of India 2027 7.06% Government Of India 2027 7.06% Government Of India 2027 7.06% Government Of India 2027 8.3% Government Of India 2046 8.28% Government Of India 2042 8.15% Government Of India 2022 8.3% Government Of India 2022 8.2% Government Of India 2026 8.28% Government Of India 2026 8.22% State Government Of Punjab 2026 8.28% Government Of India 2022 8.32% Government Of India 2022 8.39% Government Of India 2022 8.39% Government Of India 2024 8.79% Government Of India 2024 8.79% Government Of India 2021 6.97% Government Of India 2022 8.38% Government Of India 2022 8.39% Government Of India 2021 8.49% Government Of India 2021 8.19% Government Of India 2021 8.19% Government Of India 2022 8.13% Government Of India 2021 8.13% Government Of India 2019 8.46% Government Of India 2021 8.39% Government Of India 2023 8.24% Government Of India 2018	1.33 1.30 1.02 0.99 0.77 0.68 0.66 0.64 0.61 0.55 0.39 0.39 0.39 0.39 0.37 0.31 0.26 0.26 0.24 0.20 0.19 0.14 0.14 0.13 0.12 0.19 0.12 0.19 0.08 0.07 0.06 0.05 0.05 0.05 0.05 0.05 0.05 0.04 0.04	8.65% India Infradebt Ltd. 2020 8.44% Can Fin Homes Ltd. 2018 7.6% ICICI Bank Ltd. 2023 8.8% Power Grid Corpn. Of India Ltd. 2019 9.1% HDFC Bank Ltd. 2022 8.58% Housing Development Finance Corpn. Ltd. 2019 9.43% Indian Railway Finance Corpn. Ltd. 2018 8.9% Steel Authority Of India Ltd. 2019 9.15% ICICI Bank Ltd. 2022 9.1% State Bank Of India 2019 8.93% Power Grid Corpn. Of India Ltd. 2025 8.71% Can Fin Homes Ltd. 2018 8.72% Kotak Mahindra Bank Ltd. 2022 9.7% Tata Sons Ltd. 2022 9.18% Tata Sons Ltd. 2020 9.9% NABARD 2017 8.7% Power Finance Corpn. Ltd. 2020 9.9% NABARD 2017 8.7% Power Finance Corpn. Ltd. 2020 9.9% Tata Sons Ltd. 2024 8.5% NHPC Ltd. 2029 8.5% NHPC Ltd. 2028 9.35% Power Grid Corpn. Of India Ltd. 2021 8.83% Export Import Bank Of India 2023 8.82% Rural Electrification Corpn. Ltd. 2023 8.14% Nuclear Power Corpn. Of India Ltd. 2026 9.6% Hindalco Industries Ltd. 2022 9.9% Tata Motors Ltd. 2020 9.6% LIC Housing Finance Ltd. 2021 8.32% Power Grid Corpn. Of India Ltd. 2025 8.29% Mahanagar Telephone Nigam Ltd. 2024 9.05% State Bank Of Hyderabad 2020 8.3% Rural Electrification Corpn. Ltd. 2025 8.78% NTPC Ltd. 2020 8.3% Rural Electrification Corpn. Ltd. 2025 8.78% NTPC Ltd. 2020 8.3% Rural Electrification Corpn. Ltd. 2025 8.78% NTPC Ltd. 2020 8.23% Rural Electrification Corpn. Ltd. 2025 8.78% NTPC Ltd. 2020 8.23% Rural Electrification Corpn. Ltd. 2025 8.78% NTPC Ltd. 2020 8.23% Rural Electrification Corpn. Ltd. 2025 8.78% NTPC Ltd. 2020 8.23% Rural Electrification Corpn. Ltd. 2025 8.32% Power Grid Corpn. Of India Ltd. 2020 9.28% Export Import Bank Of India 2018 8.2% Power Grid Corpn. Of India Ltd. 2020	0.22 0.21 0.21 8 0.20 0.19 0.19 0.18 0.18 0.18 0.17 0.16 0.16 0.16 0.16 0.16 0.15
8.33% Government Of India 2026 8.97% Government Of India 2030 8.2% Government Of India 2022 8.6% Government Of India 2028 8.17% Government Of India 2024 7.95% Government Of India 2044 7.95% Government Of India 2032 5.64% Government Of India 2019 7.46% Government Of India 2017 8.32% Government Of India 2022 8.3% Government Of India 2022 8.79% Government Of India 2021 8.15% Government Of India 2022 8.9% Government Of India 2022 8.88% Government Of India 2022 8.28% Government Of India 2021 8.9% Export Import Bank Of India 2019 9.39% Power Finance Corpn. Ltd. 2019 9.47% Power Grid Corpn. Of India Ltd. 2021 8.9% Steel Authority Of India Ltd. 2011 8.9% Steel Authority Of India Ltd. 2011 8.9% Steel Authority Of India Ltd. 2018 9.36% Power Finance Corpn. Ltd. 2018	7.06 6.55 5.79 5.39 4.11 3.13 3.00 2.41 2.15 1.79 1.74 1.70 1.62 1.59 1.36 0.89 0.89 15.39 4.34 3.38 2.63 1.74 1.60 1.01 0.69 23.94 1.84 1.54 1.28 1.19 1.07 1.04 0.98 0.95 0.88 0.86 0.65 0.64 0.62 0.60 0.54	7.88% Government Of India 2030 7.95% Government Of India 2032 8.26% Government Of India 2045 8.13% Government Of India 2027 8.13% Government Of India 2027 7.06% Government Of India 2027 7.06% Government Of India 2027 7.06% Government Of India 2027 8.3% Government Of India 2022 8.3% Government Of India 2022 8.15% Government Of India 2022 8.2% Government Of India 2022 8.2% Government Of India 2026 8.22% State Government Of India 2026 8.22% State Government Of India 2026 8.22% Government Of India 2022 8.32% Government Of India 2022 8.36% Government Of India 2022 8.37% Government Of India 2021 8.4% Government Of India 2021 8.4% Government Of India 2022 8.38% Government Of India 2022 8.38% Government Of India 2022 7% Government Of India 2022 8.38% Government Of India 2022 10.45% Government Of India 2021 10.45% Government Of India 2020 10.18% Government Of India 2021 10.45% Government Of India 2021	1.33 1.30 1.02 0.99 0.77 0.68 0.66 0.64 0.61 0.55 0.39 0.39 0.39 0.38 0.37 0.31 0.26 0.26 0.24 0.20 0.19 0.14 0.14 0.13 0.12 0.12 0.12 0.19 0.08 0.07 0.06 0.06 0.06 0.05 0.05 0.05 0.05 0.05	8.65% India Infradebt Ltd. 2020 8.44% Can Fin Homes Ltd. 2018 7.6% ICICI Bank Ltd. 2023 8.8% Power Grid Corpn. Of India Ltd. 2019 9.1% HDFC Bank Ltd. 2022 8.58% Housing Development Finance Corpn. Ltd. 2019 9.43% Indian Railway Finance Corpn. Ltd. 2018 8.9% Steel Authority Of India Ltd. 2019 9.15% ICICI Bank Ltd. 2022 9.1% State Bank Of India 2019 8.93% Power Grid Corpn. Of India Ltd. 2025 8.71% Can Fin Homes Ltd. 2018 8.72% Kotak Mahindra Bank Ltd. 2022 9.18% Tata Sons Ltd. 2022 9.18% Tata Sons Ltd. 2020 9.9% NABARD 2017 8.7% Power Finance Corpn. Ltd. 2020 9.9% Tata Sons Ltd. 2024 8.5% NHPC Ltd. 2029 8.5% NHPC Ltd. 2028 9.35% Power Grid Corpn. Of India Ltd. 2021 8.83% Export Import Bank Of India 2023 8.82% Rural Electrification Corpn. Ltd. 2023 8.14% Nuclear Power Corpn. Of India Ltd. 2026 9.6% Hindalco Industries Ltd. 2022 9.9% Tata Motors Ltd. 2020 9.9% Tata Motors Ltd. 2020 9.6% LIC Housing Finance Ltd. 2021 8.32% Power Grid Corpn. Of India Ltd. 2024 9.05% State Bank Of Hyderabad 2020 8.3% Rural Electrification Corpn. Ltd. 2025 8.29% Mahanagar Telephone Nigam Ltd. 2024 9.05% State Bank Of Hyderabad 2020 8.3% Rural Electrification Corpn. Ltd. 2025 8.78% NTPC Ltd. 2020 8.23% Rural Electrification Corpn. Ltd. 2025 8.32% Power Grid Corpn. Of India Ltd. 2025 8.32% Power Grid Corpn. Of India Ltd. 2020 9.2% Lat Housing Finance 2020 9.2% L&T Housing Finance 2020 9.2% L&T Housing Finance Ltd. 2018 8.2% Power Grid Corpn. Of India Ltd. 2020 9.2% L&T Housing Finance Ltd. 2018 8.2% Power Grid Corpn. Of India Ltd. 2020	0.22 0.21 0.21 8 0.20 0.19 0.19 0.18 0.18 0.18 0.17 0.16 0.16 0.16 0.16 0.16 0.15 0.15 0.15 0.15 0.15 0.15 0.15 0.15
8.33% Government Of India 2026 8.97% Government Of India 2030 8.2% Government Of India 2022 8.6% Government Of India 2028 8.17% Government Of India 2044 7.95% Government Of India 2044 7.95% Government Of India 2019 7.46% Government Of India 2019 7.46% Government Of India 2012 8.3% Government Of India 2032 8.3% Government Of India 2042 8.79% Government Of India 2021 8.15% Government Of India 2022 6.9% Government Of India 2022 8.88% Government Of India 2022 8.89% Government Of India 2032 Corporate Debt 9% Export Import Bank Of India 2019 9.39% Power Finance Corpn. Ltd. 2019 9.47% Power Grid Corpn. Of India Ltd. 2022 9.35% Power Grid Corpn. Of India Ltd. 2021 8.9% Steel Authority Of India Ltd. 2019 10.85% Rural Electrification Corpn. Ltd. 2018 9.36% Power Finance Corpn. Ltd. 2018 9.36% Power Finance Corpn. Ltd. 2021 Equity HDFC Bank Ltd. ITC Ltd. ICICI Bank Ltd. Larsen & Toubro Ltd. Housing Development Finance Corpn. Ltd. State Bank Of India Tata Motors Ltd. Infosys Ltd. Reliance Industries Ltd. Kotak Mahindra Bank Ltd. Mahindra And Mahindra Ltd. Sun Pharmaceutical Inds. Ltd. S.P. Apparels Limited Maruti Suzuki India Ltd. Axis Bank Ltd. GAlL (India) Ltd.	7.06 6.55 5.79 5.39 4.11 3.13 3.00 2.41 2.15 1.79 1.74 1.70 1.62 1.59 1.36 0.89 0.89 15.39 4.34 3.38 2.63 1.74 1.60 1.01 0.69 23.94 1.84 1.54 1.28 1.19 1.07 1.04 0.98 0.95 0.88 0.86 0.65 0.64 0.62 0.60 0.54 0.52	7.88% Government Of India 2030 7.95% Government Of India 2032 8.26% Government Of India 2045 8.13% Government Of India 2045 8.28% Government Of India 2027 7.06% Government Of India 2027 7.06% Government Of India 2027 8.3% Government Of India 2027 8.3% Government Of India 2022 8.3% Government Of India 2022 8.2% Government Of India 2022 8.2% Government Of India 2026 7.59% Government Of India 2026 7.59% Government Of India 2026 8.22% State Government Of India 2022 8.2% Government Of India 2022 8.2% Government Of India 2022 8.32% Government Of India 2022 8.32% Government Of India 2022 8.32% Government Of India 2022 8.33% Government Of India 2021 8.4% Government Of India 2024 8.79% Government Of India 2021 6.97% Government Of India 2022 8.33% Government Of India 2022 8.33% Government Of India 2022 7% Government Of India 2023 7.94% Government Of India 2033 9.63% State Government Of India 2023 7.94% Government Of India 2023 7.94% Government Of India 2021 10.45% Government Of India 2020 10.18% Government Of India 2020 10.18% Government Of India 2020 10.18% Government Of India 2024 8.13% Government Of India 2020 10.18% Government Of India 2021 6.05% Government Of India 2017 7.8% Government Of India 2017 7.8% Government Of India 2018 8.3% Government Of India 2018	1.33 1.30 1.02 0.99 0.77 0.68 0.66 0.64 0.61 0.55 0.39 0.39 0.39 0.38 0.37 0.31 0.26 0.26 0.24 0.20 0.19 0.14 0.14 0.14 0.14 0.14 0.14 0.14 0.14	8.65% India Infradebt Ltd. 2020 8.44% Can Fin Homes Ltd. 2018 7.6% ICICI Bank Ltd. 2023 8.8% Power Grid Corpn. Of India Ltd. 2019 9.1% HDFC Bank Ltd. 2022 8.58% Housing Development Finance Corpn. Ltd. 2019 9.43% Indian Railway Finance Corpn. Ltd. 2018 8.9% Steel Authority Of India Ltd. 2019 9.15% ICICI Bank Ltd. 2022 9.1% State Bank Of India 2019 8.93% Power Grid Corpn. Of India Ltd. 2025 8.71% Can Fin Homes Ltd. 2018 8.72% Kotak Mahindra Bank Ltd. 2022 9.7% Tata Sons Ltd. 2022 9.18% Tata Sons Ltd. 2020 9.9% NABARD 2017 8.7% Power Finance Corpn. Ltd. 2020 9.9% Tata Sons Ltd. 2024 8.5% NHPC Ltd. 2029 8.5% NHPC Ltd. 2029 8.5% NHPC Ltd. 2029 8.5% NHPC Ltd. 2029 8.5% Rural Electrification Corpn. Ltd. 2023 8.14% Nuclear Power Corpn. Of India Ltd. 2021 8.83% Export Import Bank Of India 2023 8.14% Nuclear Power Corpn. Of India Ltd. 2026 9.6% Hindalco Industries Ltd. 2022 9.9% Tata Motors Ltd. 2020 9.6% LIC Housing Finance Ltd. 2021 8.32% Power Grid Corpn. Of India Ltd. 2024 9.05% State Bank Of Hyderabad 2020 8.3% Rural Electrification Corpn. Ltd. 2025 8.29% Mahanagar Telephone Nigam Ltd. 2024 9.05% State Bank Of Hyderabad 2020 8.3% Rural Electrification Corpn. Ltd. 2025 8.29% NTPC Ltd. 2020 8.23% Rural Electrification Corpn. Ltd. 2025 8.32% Power Grid Corpn. Of India Ltd. 2020 9.28.3% Rural Electrification Corpn. Ltd. 2025 8.32% Power Grid Corpn. Of India Ltd. 2020 9.28.3% Rural Electrification Corpn. Ltd. 2025 8.32% Power Grid Corpn. Of India Ltd. 2020 9.28% Export Import Bank Of India 2018 8.29% Power Grid Corpn. Of India Ltd. 2020 9.4% Blue Dart Express Limited 2018 8.75% Aditya Birla Finance Ltd. 2021	0.22 0.21 0.21 8 0.20 0.19 0.19 0.18 0.18 0.18 0.17 0.17 0.16 0.16 0.16 0.16 0.15 0.15 0.15 0.15 0.15 0.15 0.15 0.15
8.33% Government Of India 2026 8.97% Government Of India 2030 8.2% Government Of India 2022 8.6% Government Of India 2028 8.17% Government Of India 2024 7.95% Government Of India 2044 7.95% Government Of India 2032 5.64% Government Of India 2019 7.46% Government Of India 2017 8.32% Government Of India 2022 8.3% Government Of India 2022 8.79% Government Of India 2021 8.15% Government Of India 2022 8.9% Government Of India 2022 8.88% Government Of India 2022 8.28% Government Of India 2021 8.9% Export Import Bank Of India 2019 9.39% Power Finance Corpn. Ltd. 2019 9.47% Power Grid Corpn. Of India Ltd. 2021 8.9% Steel Authority Of India Ltd. 2011 8.9% Steel Authority Of India Ltd. 2011 8.9% Steel Authority Of India Ltd. 2018 9.36% Power Finance Corpn. Ltd. 2018	7.06 6.55 5.79 5.39 4.11 3.13 3.00 2.41 2.15 1.79 1.74 1.70 1.62 1.59 1.36 0.89 0.89 15.39 4.34 3.38 2.63 1.74 1.60 1.01 0.69 23.94 1.84 1.54 1.28 1.19 1.07 1.04 0.98 0.95 0.88 0.86 0.65 0.64 0.62 0.60 0.54	7.88% Government Of India 2030 7.95% Government Of India 2032 8.26% Government Of India 2027 8.13% Government Of India 2045 8.28% Government Of India 2027 7.06% Government Of India 2027 7.06% Government Of India 2027 7.06% Government Of India 2027 8.3% Government Of India 2022 8.3% Government Of India 2022 8.15% Government Of India 2022 8.2% Government Of India 2026 7.59% Government Of India 2026 8.22% State Government Of India 2026 8.22% State Government Of India 2022 8.32% Government Of India 2022 8.33% Government Of India 2022 8.37% Government Of India 2024 8.37% Government Of India 2024 8.38% Government Of India 2021 6.97% Government Of India 2022 7% Government Of India 2022 7% Government Of India 2021 8.33% Government Of India 2021 8.24% Government Of India 2021 10.45% Government Of India 2021 10.45% Government Of India 2020 10.18% Government Of India 2020 10.5% Government Of India 2020 10.5% Government Of India 2021 10.45% Government Of India 2021 10.45% Government Of India 2021 10.45% Government Of India 2021 10.5% Government Of India 2021 10.45% Government Of India 2021	1.33 1.30 1.02 0.99 0.77 0.68 0.66 0.64 0.61 0.55 0.39 0.39 0.39 0.38 0.37 0.31 0.26 0.26 0.24 0.20 0.19 0.14 0.14 0.13 0.12 0.19 0.14 0.14 0.13 0.12 0.09 0.08 0.07 0.06 0.06 0.05 0.05 0.05 0.05 0.05 0.05	8.65% India Infradebt Ltd. 2020 8.44% Can Fin Homes Ltd. 2018 7.6% ICICI Bank Ltd. 2023 8.8% Power Grid Corpn. Of India Ltd. 2019 9.1% HDFC Bank Ltd. 2022 8.58% Housing Development Finance Corpn. Ltd. 2019 9.43% Indian Railway Finance Corpn. Ltd. 2018 8.9% Steel Authority Of India Ltd. 2019 9.15% ICICI Bank Ltd. 2022 9.1% State Bank Of India 2019 8.93% Power Grid Corpn. Of India Ltd. 2025 8.71% Can Fin Homes Ltd. 2018 8.72% Kotak Mahindra Bank Ltd. 2022 9.7% Tata Sons Ltd. 2022 9.18% Tata Sons Ltd. 2020 9.9% NABARD 2017 8.7% Power Finance Corpn. Ltd. 2020 9.9% NABARD 2017 8.7% Power Finance Corpn. Ltd. 2020 9.9% Tata Sons Ltd. 2024 8.5% NHPC Ltd. 2029 8.5% NHPC Ltd. 2029 8.5% NHPC Ltd. 2028 9.35% Power Grid Corpn. Of India Ltd. 2021 8.83% Export Import Bank Of India 2023 8.82% Rural Electrification Corpn. Ltd. 2023 8.14% Nuclear Power Corpn. Of India Ltd. 2026 9.6% LIC Housing Finance Ltd. 2021 8.32% Power Grid Corpn. Of India Ltd. 2025 8.29% Mahanagar Telephone Nigam Ltd. 2024 9.05% State Bank Of Hyderabad 2020 8.3% Rural Electrification Corpn. Ltd. 2025 8.78% NTPC Ltd. 2020 8.3% Rural Electrification Corpn. Ltd. 2025 8.78% NTPC Ltd. 2020 8.3% Rural Electrification Corpn. Ltd. 2025 8.78% NTPC Ltd. 2020 8.23% Rural Electrification Corpn. Ltd. 2025 8.78% NTPC Ltd. 2020 8.23% Rural Electrification Corpn. Ltd. 2025 8.78% NTPC Ltd. 2020 8.23% Rural Electrification Corpn. Ltd. 2025 8.78% NTPC Ltd. 2020 8.23% Rural Electrification Corpn. Ltd. 2025 8.78% NTPC Ltd. 2020 8.28% Export Import Bank Of India Ltd. 2020 9.29% L&T Housing Finance 2020 9.4% Blue Dart Express Limited 2018 8.75% Aditya Birla Finance Ltd. 2021 9.95% Tata Motors Ltd. 2020	0.22 0.21 0.21 8 0.20 0.19 0.19 0.18 0.18 0.18 0.17 0.17 0.16 0.16 0.16 0.16 0.15 0.15 0.15 0.15 0.15 0.15 0.15 0.15
8.33% Government Of India 2026 8.97% Government Of India 2030 8.2% Government Of India 2022 8.6% Government Of India 2028 8.17% Government Of India 2044 7.95% Government Of India 2049 7.95% Government Of India 2019 7.46% Government Of India 2019 7.46% Government Of India 2017 8.32% Government Of India 2032 8.3% Government Of India 2032 8.3% Government Of India 2021 8.15% Government Of India 2021 8.15% Government Of India 2022 6.9% Government Of India 2022 8.88% Government Of India 2022 8.88% Government Of India 2022 8.88% Government Of India 2023 8.28% Government Of India 2023 8.28% Government Of India 2023 8.28% Government Of India 2019 9.39% Power Finance Corpn. Ltd. 2019 9.47% Power Grid Corpn. Of India Ltd. 2022 9.35% Power Grid Corpn. Of India Ltd. 2021 8.9% Steel Authority Of India Ltd. 2019 10.85% Rural Electrification Corpn. Ltd. 2018 9.36% Power Finance Corpn. Ltd. 2018 9.36% Power Finance Corpn. Ltd. 2021 Equity HDFC Bank Ltd. ITC Ltd. ICICI Bank Ltd. Larsen & Toubro Ltd. Housing Development Finance Corpn. Ltd. State Bank Of India Tata Motors Ltd. Infosys Ltd. Reliance Industries Ltd. Kotak Mahindra And Mahindra Ltd. Sun Pharmaceutical Inds. Ltd. S.P. Apparels Limited Maruti Suzuki India Ltd. Axis Bank Ltd. GAIL (India) Ltd. ITD Cementation India Limited	7.06 6.55 5.79 5.39 4.11 3.13 3.00 2.41 2.15 1.79 1.74 1.70 1.62 1.59 1.36 0.89 0.89 15.39 4.34 3.38 2.63 1.74 1.60 1.01 0.69 23.94 1.54 1.28 1.19 1.07 1.04 0.98 0.95 0.88 0.86 0.65 0.64 0.62 0.60 0.54 0.52 0.44	7.88% Government Of India 2030 7.95% Government Of India 2032 8.26% Government Of India 2045 8.13% Government Of India 2045 8.28% Government Of India 2027 7.06% Government Of India 2027 7.06% Government Of India 2027 8.3% Government Of India 2027 8.3% Government Of India 2022 8.3% Government Of India 2022 8.2% Government Of India 2022 8.2% Government Of India 2026 7.59% Government Of India 2026 7.59% Government Of India 2026 8.22% State Government Of India 2022 8.2% Government Of India 2022 8.2% Government Of India 2022 8.32% Government Of India 2022 8.32% Government Of India 2022 8.32% Government Of India 2022 8.33% Government Of India 2021 8.4% Government Of India 2024 8.79% Government Of India 2021 6.97% Government Of India 2022 8.33% Government Of India 2022 8.33% Government Of India 2022 7% Government Of India 2023 7.94% Government Of India 2033 9.63% State Government Of India 2023 7.94% Government Of India 2023 7.94% Government Of India 2021 10.45% Government Of India 2020 10.18% Government Of India 2020 10.18% Government Of India 2020 10.18% Government Of India 2024 8.13% Government Of India 2020 10.18% Government Of India 2021 6.05% Government Of India 2017 7.8% Government Of India 2017 7.8% Government Of India 2018 8.3% Government Of India 2018	1.33 1.30 1.02 0.99 0.77 0.68 0.66 0.64 0.61 0.55 0.39 0.39 0.39 0.38 0.37 0.31 0.26 0.26 0.24 0.20 0.19 0.14 0.14 0.14 0.14 0.14 0.14 0.14 0.14	8.65% India Infradebt Ltd. 2020 8.44% Can Fin Homes Ltd. 2018 7.6% ICICI Bank Ltd. 2023 8.8% Power Grid Corpn. Of India Ltd. 2019 9.1% HDFC Bank Ltd. 2022 8.58% Housing Development Finance Corpn. Ltd. 2019 9.43% Indian Railway Finance Corpn. Ltd. 2018 8.9% Steel Authority Of India Ltd. 2019 9.15% ICICI Bank Ltd. 2022 9.1% State Bank Of India 2019 8.93% Power Grid Corpn. Of India Ltd. 2025 8.71% Can Fin Homes Ltd. 2018 8.72% Kotak Mahindra Bank Ltd. 2022 9.7% Tata Sons Ltd. 2022 9.18% Tata Sons Ltd. 2020 9.9% NABARD 2017 8.7% Power Finance Corpn. Ltd. 2020 9.9% Tata Sons Ltd. 2024 8.5% NHPC Ltd. 2029 8.5% NHPC Ltd. 2029 8.5% NHPC Ltd. 2029 8.5% NHPC Ltd. 2029 8.5% Rural Electrification Corpn. Ltd. 2023 8.14% Nuclear Power Corpn. Of India Ltd. 2021 8.83% Export Import Bank Of India 2023 8.14% Nuclear Power Corpn. Of India Ltd. 2026 9.6% Hindalco Industries Ltd. 2022 9.9% Tata Motors Ltd. 2020 9.6% LIC Housing Finance Ltd. 2021 8.32% Power Grid Corpn. Of India Ltd. 2024 9.05% State Bank Of Hyderabad 2020 8.3% Rural Electrification Corpn. Ltd. 2025 8.29% Mahanagar Telephone Nigam Ltd. 2024 9.05% State Bank Of Hyderabad 2020 8.3% Rural Electrification Corpn. Ltd. 2025 8.29% NTPC Ltd. 2020 8.23% Rural Electrification Corpn. Ltd. 2025 8.32% Power Grid Corpn. Of India Ltd. 2020 9.28.3% Rural Electrification Corpn. Ltd. 2025 8.32% Power Grid Corpn. Of India Ltd. 2020 9.28.3% Rural Electrification Corpn. Ltd. 2025 8.32% Power Grid Corpn. Of India Ltd. 2020 9.28% Export Import Bank Of India 2018 8.29% Power Grid Corpn. Of India Ltd. 2020 9.4% Blue Dart Express Limited 2018 8.75% Aditya Birla Finance Ltd. 2021	0.22 0.21 0.21 8 0.20 0.19 0.19 0.18 0.18 0.18 0.17 0.17 0.16 0.16 0.16 0.16 0.16 0.15



10.1% HDB Financial Services Ltd 2017	0.15	7.93% Power Grid Corpn. Of India Ltd. 2023	0.07	8.93% Power Grid Corpn. Of India Ltd. 2018	0.02
9.75% Punjab National Bank 2017	0.15	8.54% NHPC Ltd. 2018	0.07	9.65% Cholamandalam Investment And	0.02
8.35% Petronet LNG Ltd. 2018	0.15		0.07	Finance Co. Ltd. 2018	0.02
	0.15	9.25% Power Grid Corpn. Of India Ltd. 2020 9.07% Rural Electrification Corpn. Ltd. 2018	0.07		0.02
8.9% Sundaram Finance Ltd. 2018	0.15	8.55% India Infradebt Ltd 2020	0.07	8.49% L&T Infra Debt Fund Limited 2025 9.057% L&T Infrastructure Finance Ltd. 2017	0.02
8.96% Hero Fincorp Ltd 2018 9.4% Vedanta Limited 2022	0.15	9.5% Housing Development Finance Corpn. Ltd. 2017	0.07	10.1% Power Grid Corpn. Of India Ltd. 2021	0.02
8.07% Energy Efficiency Services Limited 2021	0.15	7.93% Power Grid Corpn. Of India Ltd. 2018	0.07	9.25% Power Grid Corpn. Of India Ltd. 2021	0.02
8.8% ICICI Home Finance Co. Ltd. 2017	0.15	10.4% Punjab National Bank 2017	0.07	9.5% Housing Development Finance Corpn. Ltd. 2	
9.23% LIC Housing Finance Ltd. 2022	0.13	9.7% Housing Development Finance Corpn. Ltd. 2017	0.07	9.36% Power Finance Corpn. Ltd. 2021	0.01
9.7% Power Finance Corpn. Ltd. 2018	0.14	9.33% NABARD 2017	0.07	National Housing Bank 2019	0.01
8.81% HDB Financial Services Ltd 2018	0.14	9.64% Power Grid Corpn. Of India Ltd. 2019	0.07	9.9% Housing Development Finance Corpn. Ltd. 2	
8.95% HDFC Bank Ltd. 2022	0.14	7.25% Nuclear Power Corpn. Of India Ltd. 2031	0.07	NABARD 2017	0.01
9.85% State Bank Of Bikaner And Jaipur 2018	0.14	8.99% Tata Capital Financial Services Limited 2017	0.07	NABARD 2018	0.01
9.44% Power Finance Corpn. Ltd. 2021	0.13	7.25% Nuclear Power Corpn. Of India Ltd. 2030	0.07	8.65% NTPC Ltd. 2019	0.01
9% Punjab National Bank 2019	0.13	7.25% Nuclear Power Corpn. Of India Ltd. 2029	0.07	10.5% AU Financiers (India) Limited 2019	0.01
9.75% Rural Electrification Corpn. Ltd. 2021	0.13	7.93% Power Grid Corpn. Of India Ltd. 2017	0.07	9.25% Power Grid Corpn. Of India Ltd. 2017	0.01
9.45% LIC Housing Finance Ltd. 2022	0.12	7.25% Nuclear Power Corpn. Of India Ltd. 2028	0.07	9.96% Power Finance Corpn. Ltd. 2017	0.01
8.84% Power Grid Corpn. Of India Ltd. 2019	0.12	7.25% Nuclear Power Corpn. Of India Ltd. 2027	0.07	9.04% Rural Electrification Corpn. Ltd. 2019	0.003
9.2% Housing Development Finance Corpn. Ltd. 2018	0.12	8.85% NHPC Ltd. 2017	0.07	8.4% Power Grid Corpn. Of India Ltd. 2023	0.002
8.34% LIC Housing Finance Ltd. 2018	0.12	10.6% Indian Railway Finance Corpn. Ltd. 2018	0.07	8.7% Sundaram Finance Ltd. 2017	0.001
8.68% National Capital Region Planning Board 2020	0.12	9.18% Housing Development Finance Corpn. Ltd. 2018			
8.14% Nuclear Power Corpn. Of India Ltd. 2027	0.12	8.32% Power Grid Corpn. Of India Ltd. 2030	0.07	Equity	29.65
8.13% Power Grid Corpn. Of India Ltd. 2026	0.12	9.39% Rural Electrification Corpn. Ltd. 2019	0.07	ITC Ltd.	2.37
Housing Development Finance Corpn. Ltd. 2017	0.12	9.95% State Bank Of Hyderabad 2018	0.07	HDFC Bank Ltd.	1.95
8.13% Power Grid Corpn. Of India Ltd. 2025	0.11	7.93% Power Grid Corpn. Of India Ltd. 2028	0.07	Reliance Industries Ltd.	1.68
8.13% Power Grid Corpn. Of India Ltd. 2024	0.11	10% HDB Financial Services Ltd 2019	0.07	Larsen & Toubro Ltd.	1.43
8.13% Power Grid Corpn. Of India Ltd. 2023	0.11 0.11	8% Mahindra Vehicle Manufacturers Limited 2017	0.07 0.06	Infosys Ltd.	1.42
9.3% Housing Development Finance Corpn. Ltd. 2017 8.85% Axis Bank Ltd. 2024	0.11	10.25% LIC Housing Finance Ltd. 2017 8.4% Nuclear Power Corpn. Of India Ltd. 2028	0.06	Housing Development Finance Corpn. Ltd.	1.36
10.85% Power Finance Corpn. Ltd. 2018	0.11	9.61% Power Finance Corpn. Ltd. 2021	0.06	ICICI Bank Ltd.	1.28
9.78% State Bank Of Bikaner And Jaipur 2022	0.11	11% Power Finance Corpn. Ltd. 2018	0.06	Maruti Suzuki India Ltd.	1.26
10.15% Kotak Mahindra Prime Ltd. 2017	0.10	9.5% Housing Development Finance Corpn. Ltd. 2022	0.06	State Bank Of India	1.07
9.35% State Bank Of Hyderabad 2023	0.10	9.25% LIC Housing Finance Ltd. 2022	0.06	Tata Motors Ltd.	1.06
9.39% Power Finance Corpn. Ltd. 2029	0.10	8.14% Nuclear Power Corpn. Of India Ltd. 2028	0.06	Kotak Mahindra Bank Ltd.	0.96
8% Housing Development Finance Corpn. Ltd. 2017	0.10	11.08% LIC Housing Finance Ltd. 2018	0.06	GAIL (India) Ltd.	0.92
NABARD 2018	0.10	9.25% Power Grid Corpn. Of India Ltd. 2018	0.06	Sun Pharmaceutical Inds. Ltd.	0.74
7.6% Housing Development Finance Corpn. Ltd. 2017	0.09	10.32% Sundaram Finance Ltd. 2018	0.06	Indian Oil Corpn. Ltd.	0.67
8.46% Housing Development Finance Corpn. Ltd. 2026	0.09	9.35% Punjab National Bank 2023	0.06	Mahindra And Mahindra Ltd.	0.63
9.55% Hindalco Industries Ltd. 2022	0.08	9.95% State Bank Of Travancore 2018	0.06	Tata Communications Ltd.	0.56
8.6% Power Finance Corpn. Ltd. 2019	0.08	8.9% Power Finance Corpn. Ltd. 2018	0.05	Power Grid Corpn. Of India Ltd.	0.51
9.25% Power Grid Corpn. Of India Ltd. 2027	0.08	9% Canara Bank 2018	0.05	HCL Technologies Ltd.	0.51
9.3% State Bank Of Patiala 2022	0.08	9.15% Export Import Bank Of India 2022	0.05	Axis Bank Ltd. Lakshmi Vilas Bank Ltd.	0.50 0.50
8.54% NHPC Ltd. 2029	0.08	8.85% Power Grid Corpn. Of India Ltd. 2020	0.05	Indusind Bank Ltd.	0.30
8.54% NHPC Ltd. 2028	0.08	9.95% Food Corporation Of India 2022	0.05	Grasim Industries Ltd.	0.46
8.54% NHPC Ltd. 2026	80.0	9.68% Power Finance Corpn. Ltd. 2018	0.05	Cholamandalam Investment And Finance Co. Ltd.	0.45
9.34% Housing Development Finance Corpn. Ltd. 2024		9.74% Tata Sons Ltd. 2024	0.05	Bharat Forge Ltd.	0.45
9.7% Power Finance Corpn. Ltd. 2021	0.08	8.55% Power Finance Corpn. Ltd. 2021	0.05	Hindustan Petroleum Corpn. Ltd.	0.41
8.4% Nuclear Power Corpn. Of India Ltd. 2026 9.3% Power Grid Corpn. Of India Ltd. 2022	0.08	8.82% Power Finance Corpn. Ltd. 2020 9.05% Petronet L N G Ltd. 2019	0.05 0.05	Bajaj Auto Ltd.	0.39
8.54% NHPC Ltd. 2027	0.08	9.97% HDB Financial Services Ltd 2018	0.05	NTPC Ltd.	0.37
8.5% NHPC Ltd. 2026	0.08	8.4% Nuclear Power Corpn. Of India Ltd. 2029	0.03	Vedanta Limited	0.37
9.71% Tata Sons Ltd. 2022	0.08	11.15% Housing Development Finance Corpn. Ltd.2018		Hindustan Unilever Ltd.	0.36
9.67% Tata Sons Ltd. 2022	0.08	8.5% NHPC Ltd. 2030	0.04	Zee Entertainment Enterprises Ltd.	0.36
8.54% NHPC Ltd. 2025	0.08	9.75% LIC Housing Finance Ltd. 2017	0.04	Petronet LNG Ltd.	0.35
8.14% Nuclear Power Corpn. Of India Ltd. 2030	0.08	8.13% Power Grid Corpn. Of India Ltd. 2031	0.04	Cipla Ltd.	0.34
9.15% Axis Bank Ltd. 2022	0.08	8.13% Power Grid Corpn. Of India Ltd. 2030	0.04	Glenmark Pharmaceuticals Ltd.	0.34
8.85% NHPC Ltd. 2023	0.08	8.13% Power Grid Corpn. Of India Ltd. 2029	0.04	Tata Chemicals Ltd.	0.33
8.8% Power Grid Corpn. Of India Ltd. 2023	0.08	8.13% Power Grid Corpn. Of India Ltd. 2028	0.04	Tech Mahindra Ltd.	0.33
9.18% Power Finance Corpn. Ltd. 2021	0.08	8.13% Power Grid Corpn. Of India Ltd. 2027	0.04	Ujjivan Financial Services Ltd	0.31
8.54% NHPC Ltd. 2024	0.08	8.13% Power Grid Corpn. Of India Ltd. 2021	0.04	Bajaj Finance Ltd.	0.30
8.54% Nuclear Power Corpn. Of India Ltd. 2023	0.08	8.13% Power Grid Corpn. Of India Ltd. 2022	0.04	Indraprastha Gas Ltd.	0.28
8.49% NHPC Ltd. 2024	0.08	8.13% Power Grid Corpn. Of India Ltd. 2020	0.04	Engineers India Ltd.	0.26
8.54% NHPC Ltd. 2023 8.12% Export Import Bank Of India 2031	0.08 0.08	9.47% Power Grid Corpn. Of India Ltd. 2022 9.3% Power Grid Corpn. Of India Ltd. 2018	0.04 0.03	Tata Steel Ltd.	0.26 0.22
· · · · · · · · · · · · · · · · · · ·		9.95% State Bank Of India 2026		S.P. Apparels Limited	
8.6% Power Finance Corpn. Ltd. 2024 8.49% NHPC Ltd. 2023	0.08	9.45% State Bank Of India 2026	0.03	Divis Laboratories Ltd. NBCC India Limited	0.22 0.18
8.93% NTPC Ltd. 2021	0.08	NABARD 2019	0.03	Coal India Ltd	0.18
8.15% Power Grid Corpn. Of India Ltd. 2030	0.08	9.57% Indian Railway Finance Corpn. Ltd. 2021	0.03	Asian Hotels (East) Ltd.	0.10
8.54% NHPC Ltd. 2022	0.08	8.87% Export Import Bank Of India 2022	0.03	Welspun India Limited	0.13
8.54% NHPC Ltd. 2021	0.08	9% Export Import Bank Of India 2022	0.03	6% Zee Telefilms 2022	0.03
8.49% NHPC Ltd. 2022	0.08	9.63% Rural Electrification Corpn. Ltd. 2019	0.03		0.00
8.54% NHPC Ltd. 2020	0.08	9.81% Power Finance Corpn. Ltd. 2018	0.03	MMI, Deposits, CBLO & Others	9.31
9.2% State Bank Of Hyderabad 2020	0.08	9.51% LIC Housing Finance Ltd. 2019	0.03	Birla Sun Life Mutual Fund	2.65
8.64% Power Grid Corpn. Of India Ltd. 2020	0.08	8.64% Power Grid Corpn. Of India Ltd. 2017	0.03	Goldman Sachs Mutual Fund	1.36
8.75% Reliance Industries Ltd. 2020	0.08	9.7% LIC Housing Finance Ltd. 2017	0.03	LIC Mutual Fund	0.99
8.15% Power Grid Corpn. Of India Ltd. 2025	0.08	8.93% Power Grid Corpn. Of India Ltd. 2029	0.02	Reliance Mf	0.79
8.5% Nuclear Power Corpn. Of India Ltd. 2019	0.08	8.93% Power Grid Corpn. Of India Ltd. 2028	0.02	4% Deutsche Bank Ag 2017	0.72
7.93% Power Grid Corpn. Of India Ltd. 2026	0.08	8.93% Power Grid Corpn. Of India Ltd. 2026	0.02	UTI Mutual Fund	0.66
8.54% NHPC Ltd. 2019	0.08	8.93% Power Grid Corpp. Of India Ltd. 2027	0.02	9.2% Axis Bank Ltd. 2019	0.14
8.49% NHPC Ltd. 2019 8.6% Indian Railway Finance Corpn. Ltd. 2019	0.08	8.93% Power Grid Corpn. Of India Ltd. 2024	0.02 0.02	9.5% Canara Bank 2019	0.07
9.15% Bank Of Baroda 2019	0.08	8.93% Power Grid Corpn. Of India Ltd. 2023 8.93% Power Grid Corpn. Of India Ltd. 2022	0.02	9.75% State Bank Of Bikaner And Jaipur 2019	0.01
7.93% Power Grid Corpn. Of India Ltd. 2027	0.08	8.93% Power Grid Corpn. Of India Ltd. 2022	0.02	9.11% Corporation Bank 2018	0.01
7.93% Power Grid Corpn. Of India Ltd. 2025	0.08	8.93% Power Grid Corpn. Of India Ltd. 2020	0.02	9.11% Corporation Bank 2018	0.01
8.15% Power Grid Corpn. Of India Ltd. 2020	0.08	8.93% Power Grid Corpn. Of India Ltd. 2019	0.02	9.11% Corporation Bank 2018	0.01
7.93% Power Grid Corpn. Of India Ltd. 2024	0.07	8.85% Tata Sons Ltd. 2023	0.02	Clearing Corporation Of India Ltd. 2017	0.003
				Cash & Cash Equivalent	1.87



Birla Creator Fund		MMI, Deposits, CBLO & Others	4.08	Birla Maximiser Fund	
Government Securities 2	22.16	Birla Sun Life Mutual Fund	1.09	Equity	92.77
9.23% Government Of India 2043	5.38	Canara Bank 2017	0.22	ITC Ltd.	6.60
7.61% Government Of India 2030 8.28% Government Of India 2027	3.53 3.01	Cash & Cash Equivalent	2.77	HDFC Bank Ltd. ICICI Bank Ltd.	5.46 5.19
7.88% Government Of India 2030	2.36	·		Reliance Industries Ltd.	4.65
8.6% Government Of India 2028 7.59% Government Of India 2026	1.23 1.05	Birla Magnifier Fund		Infosys Ltd. Maruti Suzuki India Ltd.	4.64 4.30
8.24% Government Of India 2027 8.13% Government Of India 2022	0.98 0.75	Government Securities	0.17	Larsen & Toubro Ltd. Housing Development Finance Corpn. Ltd.	4.22 3.49
8.28% Government Of India 2032	0.73	7.49% Government Of India 2017	0.17	Tata Motors Ltd.	3.49
5.64% Government Of India 2019 8.83% Government Of India 2041	0.67 0.64	7.46% Government Of India 2017	0.01	Kotak Mahindra Bank Ltd. State Bank Of India	2.84 2.74
8.2% Government Of India 2025 8.3% Government Of India 2040	0.47 0.46	Corporate Debt	1.31	GAIL (India) Ltd.	2.47
8.79% Government Of India 2021	0.36	8.6% Tata Motors Ltd. 2018	0.96	Indian Oil Corpn. Ltd. Sun Pharmaceutical Inds. Ltd.	2.38 2.17
8.2% Government Of India 2022 8.08% Government Of India 2022	0.31 0.23	9.6% Housing Development Finance Corpn. Ltd. 2017	0.19	Mahindra And Mahindra Ltd.	1.90
	24.78	8.64% Power Grid Corpn. Of India Ltd. 2017	0.10	Tata Communications Ltd. Tata Chemicals Ltd.	1.80 1.56
9.4% Rural Electrification Corpn. Ltd. 2021	4.27	8.99% Tata Capital Financial Services Limited 2017	0.07	Bharat Forge Ltd.	1.51
8.75% Housing Development Finance Corpn. Ltd. 202 8.51% India Infradebt Ltd 2021	1.57	Faults		Lakshmi Vilas Bank Ltd. Hindustan Petroleum Corpn. Ltd.	1.43 1.42
11% Power Finance Corpn. Ltd. 2018 8.85% Axis Bank Ltd. 2024	1.27 1.17	Equity 7	79.58 5.99	Nestle India Ltd. Power Grid Corpn. Of India Ltd.	1.42 1.36
8.12% Export Import Bank Of India 2031	1.17	Reliance Industries Ltd.	4.53	Grasim Industries Ltd.	1.32
8.5% NHPC Ltd. 2023 8.72% Kotak Mahindra Bank Ltd. 2022	1.16 1.15	HDFC Bank Ltd. Larsen & Toubro Ltd.	4.38 3.65	Cipla Ltd. NTPC Ltd.	1.29 1.28
8.85% Bajaj Finance Ltd. 2021 8.45% Indian Railway Finance Corpn. Ltd. 2018	1.13 1.13	Infosys Ltd.	3.61	Bajaj Auto Ltd.	1.27
8.12% ONGC Mangalore Petrochemicals Limited 2019		Housing Development Finance Corpn. Ltd. ICICI Bank Ltd.	3.42 3.40	HCL Technologies Ltd. Glenmark Pharmaceuticals Ltd.	1.27 1.18
8.9% Steel Authority Of India Ltd. 2019 9.39% Power Finance Corpn. Ltd. 2024	0.98 0.85	Maruti Suzuki India Ltd. State Bank Of India	3.22 2.85	Indusind Bank Ltd.	1.11
8.4% Larsen & Toubro Ltd. 2020	0.68	Tata Motors Ltd.	2.65	Ge Power India Limited Zee Entertainment Enterprises Ltd.	1.07 1.02
8.95% HDFC Bank Ltd. 2022 8.8% ICICI Home Finance Co. Ltd. 2017	0.66 0.66	Kotak Mahindra Bank Ltd. GAIL (India) Ltd.	2.42 2.36	Petronet LNG Ltd.	1.02
9.39% Power Finance Corpn. Ltd. 2029	0.63	Sun Pharmaceutical Inds. Ltd.	1.97	Sanofi India Limited. Bharat Electronics Ltd.	1.01 1.00
10.6% Indian Railway Finance Corpn. Ltd. 2018 9.95% Tata Motors Ltd. 2020	0.58 0.47	Indian Oil Corpn. Ltd. Tata Communications Ltd.	1.80 1.62	Cholamandalam Investment And Finance Co. Ltd.	0.98
8.48% LIC Housing Finance Ltd. 2026	0.46	Mahindra And Mahindra Ltd.	1.62	Aurobindo Pharma Ltd. Indraprastha Gas Ltd.	0.97 0.94
8.74% Mahindra Rural Housing Finance Ltd 2019 8% Housing Development Finance Corpn. Ltd. 2017	0.44 0.44	Power Grid Corpn. Of India Ltd. Axis Bank Ltd.	1.38 1.32	Engineers India Ltd.	0.94
8.85% Power Grid Corpn. Of India Ltd. 2022	0.23	Lakshmi Vilas Bank Ltd.	1.30	Divis Laboratories Ltd. Mphasis Ltd.	0.89 0.89
8.5% Repco Home Finance Ltd 2019 9.75% Tata Motors Ltd. 2020	0.22 0.07	HCL Technologies Ltd. Indusind Bank Ltd.	1.29 1.27	Tata Steel Ltd.	0.84
the second secon	18.98	Grasim Industries Ltd.	1.23	L&T Finance Holdings Ltd Tech Mahindra Ltd.	0.83 0.77
ICICI Bank Ltd. Infosys Ltd.	1.93 1.86	Bharat Forge Ltd. Cholamandalam Investment And Finance Co. Ltd.	1.18 1.13	Ujjivan Financial Services Ltd	0.74
Reliance Industries Ltd. Tata Motors Ltd.	1.82 1.80	Hindustan Petroleum Corpn. Ltd. Bajaj Auto Ltd.	1.11 1.02	NBCC India Limited Bajaj Finance Ltd.	0.73 0.71
Indusind Bank Ltd. Bharat Forge Ltd.	1.76 1.55	NTPC Ltd.	1.00	Shoppers Stop Ltd.	0.70
ITC Ltd. Tata Communications Ltd. Housing Development Finance Corpn. Ltd. Hindustan Petroleum Corpn. Ltd.	1.54 1.49 1.47	Indraprastha Gas Ltd. Hindustan Unilever Ltd.	0.96 0.95	Hindalco Industries Ltd. India Cements Ltd.	0.61 0.50
Hindustan Petroleum Corpn. Ltd. Maruti Suzuki India Ltd.	1.46 1.41	Vedanta Limited	0.94	6% Zee Telefilms 2022	0.13
Larsen & Toubro Ltd. State Bank Of India	1 40	Petronet LNG Ltd. Zee Entertainment Enterprises Ltd.	0.93 0.91		
Bosch Ltd. HDFC Bank Ltd.	1.30 1.28 1.25	Glenmark Pharmaceuticals Ltd.	0.91	MMI, Deposits, CBLO & Others	7.23
Sun Pharmaceutical Inds. Ltd. Mahanagar Gas Ltd	1.11 1.08	Cipla Ltd. Tata Chemicals Ltd.	0.90 0.89	Goldman Sachs Mutual Fund	5.59
Tata Chemicals Ltd. Kotak Mahindra Bank Ltd.	1.05 1.03	BSE Limited GE Power India Limited	0.88 0.85	Birla Sun Life Mutual Fund Clearing Corporation Of India Ltd. 2017	0.96 0.89
Cipla Ltd. GAIL (India) Ltd.	1.01 0.98	Tech Mahindra Ltd.	0.83	UTI Mutual Fund	0.29
Axis Bank Ltd. Petronet LNG Ltd.	0.87 0.85	Ujjivan Financial Services Ltd Sunteck Realty Limited	0.81 0.78	Cash & Cash Equivalent	-0.52
L&T Finance Holdings Ltd	0.85	Bajaj Finance Ltd.	0.75	Birla Maximiser Guaranteed Fu	nd
NBCC India Limited Ujjivan Financial Services Ltd Indian Oil Corpn. Ltd. Zee Entertainment Enterprises Ltd.	0.82 0.81 0.81	Tata Steel Ltd. Engineers India Ltd.	0.69 0.66		
Zee Entertainment Enterprises Ltd. Bajaj Auto Ltd.	0.80 0.78	Welspun India Limited Divis Laboratories Ltd.	0.59 0.55	Corporate Debt	0.05
Zee Entertainment Enterprises Ltd. Bajaj Auto Ltd. Jain Irrigation Systems Ltd. Glenmark Pharmaceuticals Ltd. Federal Bank Ltd. Gujarat Mineral Develpmenmt Corportaion Finolex Cables Hindalco Industries Ltd. S.P. Apparels Limited Asian Paints Ltd. India Cements Ltd. Mahindra And Mahindra Ltd. Engineers India Ltd. Grasim Industries Ltd. Cholamandalam Investment And Finance Co. Ltd. Divis Laboratories Ltd. Sun Tv Network Ltd.	0.72 0.72	L&T Finance Holdings Ltd	0.51	8.49% NTPC Ltd. 2025	0.05
Federal Bank Ltd. Gujarat Mineral Develpmenmt Corportaion	0.68	Coal India Ltd NBCC India Limited	0.49 0.49	Equity	85.39
Finolex Cables Hindalco Industries Ltd.	0.67 0.63 0.59 0.58 0.52 0.51 0.51 0.49	Mphasis Ltd.	0.49	HDFC Bank Ltd. Tata Communications Ltd.	7.50 5.11
S.P. Apparels Limited Asian Paints Ltd.	0.58 0.52	6% Zee Telefilms 2022	0.10	Reliance Industries Ltd.	4.96
India Cements Ltd. Mahindra And Mahindra Ltd.	0.51 0.51	MMI, Deposits, CBLO & Others	8.94	ICICI Bank Ltd. Larsen & Toubro Ltd.	4.85 4.53
Engineers India Ltd. Grasim Industries Ltd.	0.48	Goldman Sachs Mutual Fund	3.78	Infosys Ltd.	4.43
Cholamandalam Investment And Finance Co. Ltd. Divis Laboratories Ltd.	0.47 0.45	Birla Sun Life Mutual Fund Corporation Bank 2017	2.28 1.81	ITC Ltd.	4.17
Sun Tv Network Ltd. Chennai Petroleum Corporation Limited	0.45 0.45	Clearing Corporation Of India Ltd. 2017	1.76	Ultratech Cement Ltd. State Bank Of India	3.23 2.97
Chennai Petroleum Corporation Limited Aurobindo Pharma Ltd. Mahindra And Mahindra Financial Services Ltd.	0.41 0.38	Axis Bank Ltd. 2017	1.62	Maruti Suzuki India Ltd.	2.49
Canital First Limited	0.33	UTI Mutual Fund LIC Mutual Fund	1.23 1.16	Indusind Bank Ltd.	2.15
Bharat Financial Inclusion Ltd Persistent Systems Ltd. UPL Limited Escorts Limited	0.31	State Bank Of Hyderabad 2017	1.16	Kotak Mahindra Bank Ltd. Mahindra And Mahindra Ltd.	2.13 2.07
lech Maningra Ltg.	0.29 0.29 0.28	8.05% Dcb Bank Limited 2017	0.96	Tata Consultancy Services Ltd.	2.07
Shoppers Stop Ltd.	0.25 0.24	Canara Bank 2017 Reliance Mf	0.95 0.93	Hindustan Petroleum Corpn. Ltd. Tata Motors Ltd.	2.04 1.95
Sanofi India Limited. PTC India Financial Services Sonata Software Ltd Amara Raja Batteries Limited Ratnamani Metals & Tubes Limited 6% Zee Telefilms 2022 Parkriches Forgings Limited	0.23	State Bank Of Hyderabad 2017	0.93	GAIL (India) Ltd.	1.95
Sonata Software Ltd Amara Raja Batteries Limited	0.14 0.14	Export Import Bank Of India 2017	0.48	Sun Pharmaceutical Inds. Ltd.	1.82
Ratnamani Metals & Tubes Limited 6% Zee Telefilms 2022	0.05 0.04	Cholamandalam Investment And Finance Co. Ltd. 2017 Cash & Cash Equivalent	7 0.29 0.15	Grasim Industries Ltd. Axis Bank Ltd.	1.80 1.78
Ramkrishna Forgings Limited Indraprastha Gas Ltd.	0.02	7.4% Corporation Bank 2018	0.15	Nestle India Ltd.	1.75
	2.001				

Birla Sun Life
Insurance

Hindustan Unilever Ltd.					
400111	1.60	Lakshmi Vilas Bank Ltd.	1.41	Ambuja Cements Ltd.	0.95
ACC Ltd.	1.36	Jain Irrigation Systems Ltd.	1.41	HCL Technologies Ltd.	0.86
Indraprastha Gas Ltd.	1.25	Sunteck Realty Limited	1.34	Dabur India Ltd.	0.85
Yes Bank Ltd.	1.15	Gujarat Mineral Develpmenmt Corportaion	1.32	Pidilite Industries Ltd.	0.83
Divis Laboratories Ltd.	1.15	United Spirits Ltd.	1.30	NIIT Ltd.	0.81
Indian Oil Corpn. Ltd.	1.14	Ujjivan Financial Services Ltd Ramco Cements Limited	1.26 1.18	Persistent Systems Ltd.	0.81
Oil And Natural Gas Corpn. Ltd.	1.14	Ge Power India Limited	1.16	Glenmark Pharmaceuticals Ltd.	0.80
Engineers India Ltd.	1.11	Hindalco Industries Ltd.	1.14	Finolex Cables	0.78
L&T Finance Holdings Ltd	1.04	S.P. Apparels Limited	1.12	Petronet LNG Ltd.	0.74
Petronet LNG Ltd.	1.01	Persistent Systems Ltd.	1.00	Motherson Sumi Systems Ltd.	0.70
Glenmark Pharmaceuticals Ltd.	0.96	Mahindra And Mahindra Ltd.	0.98	Oil And Natural Gas Corpn. Ltd.	0.69
		Kotak Mahindra Bank Ltd.	0.97	Greaves Cotton Ltd.	0.66
LIC Housing Finance Ltd.	0.93	Axis Bank Ltd.	0.95	Siemens Ltd.	0.59
Cipla Ltd.	0.90	Bajaj Electricals Ltd.	0.95	Grindwell Norton	0.56
Muthoot Finance Ltd.	0.90	Amara Raja Batteries Limited	0.94	Mphasis Ltd.	0.45
Cholamandalam Investment And Finance Co. Ltd.	0.85	Divis Laboratories Ltd.	0.87	Ashok Leyland Ltd.	0.42
Power Grid Corpn. Of India Ltd.	0.84	Chennai Petroleum Corporation Limited	0.87	MMI, Deposits, CBLO & Others	7.45
Bharat Financial Inclusion Ltd	0.84	Aurobindo Pharma Ltd.	0.79		
Ujjivan Financial Services Ltd	0.79	Grasim Industries Ltd.	0.73	Clearing Corporation Of India Ltd. 2017	12.79
Mahindra And Mahindra Financial Services Ltd.	0.70	Gujarat State Fertilizers & Chemicals Ltd	0.69	Cash & Cash Equivalent	-5.34
		Sonata Software Ltd	0.67		
MMI, Deposits, CBLO & Others	14.57	Shoppers Stop Ltd.	0.63	Birla Value & Momentum Fund	
Clearing Corporation Of India Ltd. 2017	11.26				
		Bharat Financial Inclusion Ltd	0.63	Corporate Debt	0.10
UTI Mutual Fund	1.64	Bajaj Finance Ltd.	0.57	8.49% NTPC Ltd. 2025	0.10
Reliance MF	1.64	Bharat Electronics Ltd.	0.56	0.1070 1411 0 Eta. 2020	0.10
		Tata Steel Ltd.	0.56	Equity	89.24
Cash & Cash Equivalent	0.02	Escorts Limited	0.56	Coal India Ltd	5.00
		Mahindra And Mahindra Financial Services Ltd.	0.52		
Birla Super 20 Fund		Tech Mahindra Ltd.	0.45	NHPC Ltd.	4.40
		PTC India Financial Services	0.43	Oracle Financial Services Software Ltd.	4.02
Equity	97.58				
• •		Somany Ceramics Limited	0.30	Mphasis Ltd.	3.98
HDFC Bank Ltd. ITC Ltd.	9.90 9.26	Cairn India Ltd.	0.24	PTC India Ltd.	3.46
	7.44	Ramkrishna Forgings Limited	0.15	Croques Cotton Ltd	2.42
Infosys Ltd. ICICI Bank Ltd.	6.89	Ratnamani Metals & Tubes Limited	0.09	Greaves Cotton Ltd.	3.42
Maruti Suzuki India Ltd.	5.66			Power Finance Corpn. Ltd.	3.34
Larsen & Toubro Ltd.	5.56	MMI, Deposits, CBLO & Others	4.71	PTC India Financial Services	3.28
GAIL (India) Ltd.	5.40	Birla Sun Life Mutual Fund	1.56		
Reliance Industries Ltd.	5.36	Reliance MF	1.25	NIC India Limited	3.27
Nestle India Ltd.	4.58	UTI Mutual Fund	0.62	Gujarat State Fertilizers & Chemicals Ltd	3.23
Kotak Mahindra Bank Ltd.	4.56	State Bank Of Hyderabad 2017 Equitas Finance Limited 2017	0.46 0.44		
Indian Oil Corpn. Ltd.	4.46	Corporation Bank 2017	0.44	Bajaj Corp Ltd.	3.22
Tata Motors Ltd.	4.42	Clearing Corporation Of India Ltd. 2017	0.10	Rural Electrification Corpn. Ltd.	3.15
Tata Chemicals Ltd.	4.33	Axis Bank Ltd. 2017	0.02	·	2.00
State Bank Of India	4.00	Cash & Cash Equivalent	-0.02	Gujarat Industries Power Company Limited	2.99
Sun Pharmaceutical Inds. Ltd.	3.24	Birla Pure Equity Fund		Sun Tv Network Ltd.	2.95
Glenmark Pharmaceuticals Ltd.	3.21	Billa I die Equity I dila		Tata Chemicals Ltd.	2.86
Tata Communications Ltd.	2.72	Equity	02.55		
Bajaj Auto Ltd.	2.47		92.55	Karnataka Bank Ltd.	2.82
Aurobindo Pharma Ltd.	2.27	Reliance Industries Ltd.	5.50	Oil India Ltd.	
Otale Ltd					2.69
Cipla Ltd.	1.84	Indian Oil Corpn. Ltd.	4.08		2.69
		Maruti Suzuki India Ltd.	4.08 3.56	DB Corp Ltd.	2.69 2.48
MMI, Deposits, CBLO & Others	2.42	Maruti Suzuki India Ltd. Nestle India Ltd.	4.08 3.56 3.47	DB Corp Ltd.	
MMI, Deposits, CBLO & Others Reliance MF	2.42 0.64	Maruti Suzuki India Ltd. Nestle India Ltd. GAIL (India) Ltd.	4.08 3.56 3.47 3.45	DB Corp Ltd. Indian Oil Corpn. Ltd.	2.48 2.43
MMI, Deposits, CBLO & Others Reliance MF UTI Mutual Fund	2.42 0.64 0.64	Maruti Suzuki India Ltd. Nestle India Ltd. GAIL (India) Ltd. Larsen & Toubro Ltd.	4.08 3.56 3.47 3.45 3.41	DB Corp Ltd.	2.48
MMI, Deposits, CBLO & Others Reliance MF UTI Mutual Fund Clearing Corporation Of India Ltd. 2017	2.42 0.64 0.64 0.61	Maruti Suzuki İndia Ltd. Nestle India Ltd. GAIL (India) Ltd. Larsen & Toubro Ltd. Rallis India Ltd.	4.08 3.56 3.47 3.45 3.41 2.64	DB Corp Ltd. Indian Oil Corpn. Ltd.	2.48 2.43
MMI, Deposits, CBLO & Others Reliance MF UTI Mutual Fund Clearing Corporation Of India Ltd. 2017 Birla Sun Life Mutual Fund	2.42 0.64 0.64 0.61 0.57	Maruti Suzuki İndia Ltd. Nestle India Ltd. GAIL (India) Ltd. Larsen & Toubro Ltd. Rallis India Ltd. S.P. Apparels Limited	4.08 3.56 3.47 3.45 3.41 2.64 2.56	DB Corp Ltd. Indian Oil Corpn. Ltd. Sonata Software Ltd Oil And Natural Gas Corpn. Ltd.	2.48 2.43 2.42 2.40
MMI, Deposits, CBLO & Others Reliance MF UTI Mutual Fund Clearing Corporation Of India Ltd. 2017	2.42 0.64 0.64 0.61	Maruti Suzuki India Ltd. Nestle India Ltd. GAIL (India) Ltd. Larsen & Toubro Ltd. Rallis India Ltd. S.P. Apparels Limited Hindustan Unilever Ltd.	4.08 3.56 3.47 3.45 3.41 2.64 2.56 2.52	DB Corp Ltd. Indian Oil Corpn. Ltd. Sonata Software Ltd Oil And Natural Gas Corpn. Ltd. Hindustan Zinc Ltd.	2.48 2.43 2.42 2.40 2.25
MMI, Deposits, CBLO & Others Reliance MF UTI Mutual Fund Clearing Corporation Of India Ltd. 2017 Birla Sun Life Mutual Fund	2.42 0.64 0.64 0.61 0.57	Maruti Suzuki India Ltd. Nestle India Ltd. GAIL (India) Ltd. Larsen & Toubro Ltd. Rallis India Ltd. S.P. Apparels Limited Hindustan Unilever Ltd. Britannia Industries Ltd.	4.08 3.56 3.47 3.45 3.41 2.64 2.56 2.52 2.49	DB Corp Ltd. Indian Oil Corpn. Ltd. Sonata Software Ltd Oil And Natural Gas Corpn. Ltd.	2.48 2.43 2.42 2.40
MMI, Deposits, CBLO & Others Reliance MF UTI Mutual Fund Clearing Corporation Of India Ltd. 2017 Birla Sun Life Mutual Fund Cash & Cash Equivalent	2.42 0.64 0.64 0.61 0.57	Maruti Suzuki India Ltd. Nestle India Ltd. GAIL (India) Ltd. Larsen & Toubro Ltd. Rallis India Ltd. S.P. Apparels Limited Hindustan Unilever Ltd. Britannia Industries Ltd. Mahindra And Mahindra Ltd.	4.08 3.56 3.47 3.45 3.41 2.64 2.56 2.52 2.49 2.31	DB Corp Ltd. Indian Oil Corpn. Ltd. Sonata Software Ltd Oil And Natural Gas Corpn. Ltd. Hindustan Zinc Ltd.	2.48 2.43 2.42 2.40 2.25
MMI, Deposits, CBLO & Others Reliance MF UTI Mutual Fund Clearing Corporation Of India Ltd. 2017 Birla Sun Life Mutual Fund	2.42 0.64 0.64 0.61 0.57	Maruti Suzuki India Ltd. Nestle India Ltd. GAIL (India) Ltd. Larsen & Toubro Ltd. Rallis India Ltd. S.P. Apparels Limited Hindustan Unilever Ltd. Britannia Industries Ltd. Mahindra And Mahindra Ltd. Sun Pharmaceutical Inds. Ltd.	4.08 3.56 3.47 3.45 3.41 2.64 2.56 2.52 2.49 2.31 2.31	DB Corp Ltd. Indian Oil Corpn. Ltd. Sonata Software Ltd Oil And Natural Gas Corpn. Ltd. Hindustan Zinc Ltd. NTPC Ltd. Hindustan Petroleum Corpn. Ltd.	2.48 2.43 2.42 2.40 2.25 2.23 2.20
MMI, Deposits, CBLO & Others Reliance MF UTI Mutual Fund Clearing Corporation Of India Ltd. 2017 Birla Sun Life Mutual Fund Cash & Cash Equivalent Birla Multiplier Fund	2.42 0.64 0.64 0.61 0.57 -0.04	Maruti Suzuki India Ltd. Nestle India Ltd. GAIL (India) Ltd. Larsen & Toubro Ltd. Rallis India Ltd. S.P. Apparels Limited Hindustan Unilever Ltd. Britannia Industries Ltd. Mahindra And Mahindra Ltd. Sun Pharmaceutical Inds. Ltd. Crisil Ltd.	4.08 3.56 3.47 3.45 3.41 2.64 2.56 2.52 2.49 2.31 2.31 2.13	DB Corp Ltd. Indian Oil Corpn. Ltd. Sonata Software Ltd Oil And Natural Gas Corpn. Ltd. Hindustan Zinc Ltd. NTPC Ltd.	2.48 2.43 2.42 2.40 2.25 2.23
MMI, Deposits, CBLO & Others Reliance MF UTI Mutual Fund Clearing Corporation Of India Ltd. 2017 Birla Sun Life Mutual Fund Cash & Cash Equivalent Birla Multiplier Fund Equity	2.42 0.64 0.64 0.61 0.57 -0.04	Maruti Suzuki India Ltd. Nestle India Ltd. GAIL (India) Ltd. Larsen & Toubro Ltd. Rallis India Ltd. S.P. Apparels Limited Hindustan Unilever Ltd. Britannia Industries Ltd. Mahindra And Mahindra Ltd. Sun Pharmaceutical Inds. Ltd. Crisil Ltd. UPL Limited	4.08 3.56 3.47 3.45 3.41 2.64 2.56 2.52 2.49 2.31 2.31 2.13 2.03	DB Corp Ltd. Indian Oil Corpn. Ltd. Sonata Software Ltd Oil And Natural Gas Corpn. Ltd. Hindustan Zinc Ltd. NTPC Ltd. Hindustan Petroleum Corpn. Ltd.	2.48 2.43 2.42 2.40 2.25 2.23 2.20
MMI, Deposits, CBLO & Others Reliance MF UTI Mutual Fund Clearing Corporation Of India Ltd. 2017 Birla Sun Life Mutual Fund Cash & Cash Equivalent Birla Multiplier Fund Equity Indian Oil Corpn. Ltd.	2.42 0.64 0.61 0.57 -0.04 95.29 4.06	Maruti Suzuki India Ltd. Nestle India Ltd. GAIL (India) Ltd. Larsen & Toubro Ltd. Rallis India Ltd. S.P. Apparels Limited Hindustan Unilever Ltd. Britannia Industries Ltd. Mahindra And Mahindra Ltd. Sun Pharmaceutical Inds. Ltd. Crisil Ltd. UPL Limited Sanofi India Limited.	4.08 3.56 3.47 3.45 3.41 2.64 2.56 2.52 2.49 2.31 2.31 2.13 2.03 2.00	DB Corp Ltd. Indian Oil Corpn. Ltd. Sonata Software Ltd Oil And Natural Gas Corpn. Ltd. Hindustan Zinc Ltd. NTPC Ltd. Hindustan Petroleum Corpn. Ltd. Gujarat Mineral Develpmenmt Corportaion NMDC Ltd	2.48 2.43 2.42 2.40 2.25 2.23 2.20 1.97 1.97
MMI, Deposits, CBLO & Others Reliance MF UTI Mutual Fund Clearing Corporation Of India Ltd. 2017 Birla Sun Life Mutual Fund Cash & Cash Equivalent Birla Multiplier Fund Equity Indian Oil Corpn. Ltd. Tata Motors Ltd.	2.42 0.64 0.64 0.61 0.57 -0.04 95.29 4.06 3.61	Maruti Suzuki İndia Ltd. Nestle İndia Ltd. GAİL (İndia) Ltd. Larsen & Toubro Ltd. Rallis İndia Ltd. S.P. Apparels Limited Hindustan Unilever Ltd. Britannia İndustries Ltd. Mahindra And Mahindra Ltd. Sun Pharmaceutical İnds. Ltd. Crisil Ltd. UPL Limited Sanofi İndia Limited. Exide İndustries Ltd.	4.08 3.56 3.47 3.45 3.41 2.64 2.56 2.52 2.49 2.31 2.31 2.03 2.03 2.00 1.98	DB Corp Ltd. Indian Oil Corpn. Ltd. Sonata Software Ltd Oil And Natural Gas Corpn. Ltd. Hindustan Zinc Ltd. NTPC Ltd. Hindustan Petroleum Corpn. Ltd. Gujarat Mineral Develpmenmt Corportaion NMDC Ltd ICICI Bank Ltd.	2.48 2.43 2.42 2.40 2.25 2.23 2.20 1.97 1.65
MMI, Deposits, CBLO & Others Reliance MF UTI Mutual Fund Clearing Corporation Of India Ltd. 2017 Birla Sun Life Mutual Fund Cash & Cash Equivalent Birla Multiplier Fund Equity Indian Oil Corpn. Ltd. Tata Motors Ltd. Bharat Forge Ltd.	2.42 0.64 0.64 0.61 0.57 -0.04 95.29 4.06 3.61 3.59	Maruti Suzuki İndia Ltd. Nestle İndia Ltd. GAİL (İndia) Ltd. Larsen & Toubro Ltd. Rallis İndia Ltd. S.P. Apparels Limited Hindustan Unilever Ltd. Britannia İndustries Ltd. Mahindra And Mahindra Ltd. Sun Pharmaceutical İnds. Ltd. Crisil Ltd. UPL Limited Sanofi İndia Limited. Exide İndustries Ltd. Asian Paints Ltd.	4.08 3.56 3.47 3.45 3.41 2.64 2.56 2.52 2.49 2.31 2.31 2.03 2.00 1.98 1.97	DB Corp Ltd. Indian Oil Corpn. Ltd. Sonata Software Ltd Oil And Natural Gas Corpn. Ltd. Hindustan Zinc Ltd. NTPC Ltd. Hindustan Petroleum Corpn. Ltd. Gujarat Mineral Develpmenmt Corportaion NMDC Ltd	2.48 2.43 2.42 2.40 2.25 2.23 2.20 1.97 1.97
MMI, Deposits, CBLO & Others Reliance MF UTI Mutual Fund Clearing Corporation Of India Ltd. 2017 Birla Sun Life Mutual Fund Cash & Cash Equivalent Birla Multiplier Fund Equity Indian Oil Corpn. Ltd. Tata Motors Ltd.	2.42 0.64 0.64 0.61 0.57 -0.04 95.29 4.06 3.61	Maruti Suzuki İndia Ltd. Nestle India Ltd. GAIL (India) Ltd. Larsen & Toubro Ltd. Rallis India Ltd. S.P. Apparels Limited Hindustan Unilever Ltd. Britannia Industries Ltd. Mahindra And Mahindra Ltd. Sun Pharmaceutical Inds. Ltd. Crisil Ltd. UPL Limited Sanofi India Limited. Exide Industries Ltd. Asian Paints Ltd. Gujarat State Fertilizers & Chemicals Ltd	4.08 3.56 3.47 3.45 3.41 2.64 2.56 2.52 2.49 2.31 2.31 2.03 2.00 1.98 1.97	DB Corp Ltd. Indian Oil Corpn. Ltd. Sonata Software Ltd Oil And Natural Gas Corpn. Ltd. Hindustan Zinc Ltd. NTPC Ltd. Hindustan Petroleum Corpn. Ltd. Gujarat Mineral Develpmenmt Corportaion NMDC Ltd ICICI Bank Ltd. Swaraj Engines Limited	2.48 2.43 2.42 2.40 2.25 2.23 2.20 1.97 1.65
MMI, Deposits, CBLO & Others Reliance MF UTI Mutual Fund Clearing Corporation Of India Ltd. 2017 Birla Sun Life Mutual Fund Cash & Cash Equivalent Birla Multiplier Fund Equity Indian Oil Corpn. Ltd. Tata Motors Ltd. Bharat Forge Ltd. Indusind Bank Ltd.	2.42 0.64 0.61 0.57 -0.04 95.29 4.06 3.61 3.59 3.35	Maruti Suzuki India Ltd. Nestle India Ltd. GAIL (India) Ltd. Larsen & Toubro Ltd. Rallis India Ltd. S.P. Apparels Limited Hindustan Unilever Ltd. Britannia Industries Ltd. Mahindra And Mahindra Ltd. Sun Pharmaceutical Inds. Ltd. Crisil Ltd. UPL Limited Sanofi India Limited. Exide Industries Ltd. Asian Paints Ltd. Gujarat State Fertilizers & Chemicals Ltd Cipla Ltd.	4.08 3.56 3.47 3.45 3.41 2.64 2.56 2.52 2.49 2.31 2.13 2.03 2.03 1.98 1.97 1.81	DB Corp Ltd. Indian Oil Corpn. Ltd. Sonata Software Ltd Oil And Natural Gas Corpn. Ltd. Hindustan Zinc Ltd. NTPC Ltd. Hindustan Petroleum Corpn. Ltd. Gujarat Mineral Develpmenmt Corportaion NMDC Ltd ICICI Bank Ltd. Swaraj Engines Limited Deepak Fertilizers And Petrochemicals Corpn. Ltd.	2.48 2.43 2.42 2.40 2.25 2.23 2.20 1.97 1.65 1.51 1.49
MMI, Deposits, CBLO & Others Reliance MF UTI Mutual Fund Clearing Corporation Of India Ltd. 2017 Birla Sun Life Mutual Fund Cash & Cash Equivalent Birla Multiplier Fund Equity Indian Oil Corpn. Ltd. Tata Motors Ltd. Bharat Forge Ltd. Indusind Bank Ltd. State Bank Of India	2.42 0.64 0.61 0.57 -0.04 95.29 4.06 3.61 3.59 3.35 2.98 2.82 2.77	Maruti Suzuki İndia Ltd. Nestle India Ltd. CAIL (India) Ltd. Larsen & Toubro Ltd. Rallis India Ltd. S.P. Apparels Limited Hindustan Unilever Ltd. Britannia Industries Ltd. Mahindra And Mahindra Ltd. Sun Pharmaceutical Inds. Ltd. Crisil Ltd. UPL Limited Sanofi India Limited. Exide Industries Ltd. Asian Paints Ltd. Gujarat State Fertilizers & Chemicals Ltd Cipla Ltd. Tata Chemicals Ltd.	4.08 3.56 3.47 3.45 3.41 2.64 2.56 2.52 2.49 2.31 2.31 2.03 2.00 1.98 1.97 1.81 1.68	DB Corp Ltd. Indian Oil Corpn. Ltd. Sonata Software Ltd Oil And Natural Gas Corpn. Ltd. Hindustan Zinc Ltd. NTPC Ltd. Hindustan Petroleum Corpn. Ltd. Gujarat Mineral Develpmenmt Corportaion NMDC Ltd ICICI Bank Ltd. Swaraj Engines Limited	2.48 2.43 2.42 2.40 2.25 2.23 2.20 1.97 1.97 1.65 1.51
MMI, Deposits, CBLO & Others Reliance MF UTI Mutual Fund Clearing Corporation Of India Ltd. 2017 Birla Sun Life Mutual Fund Cash & Cash Equivalent Birla Multiplier Fund Equity Indian Oil Corpn. Ltd. Tata Motors Ltd. Bharat Forge Ltd. Indusind Bank Ltd. State Bank Of India Hindustan Petroleum Corpn. Ltd. Engineers India Ltd. AIA Engineering Ltd.	2.42 0.64 0.61 0.57 -0.04 95.29 4.06 3.61 3.59 3.35 2.98 2.82 2.77 2.72	Maruti Suzuki İndia Ltd. Nestle İndia Ltd. GAİL (İndia) Ltd. Larsen & Toubro Ltd. Rallis İndia Ltd. S.P. Apparels Limited Hindustan Unilever Ltd. Britannia İndustries Ltd. Mahindra And Mahindra Ltd. Sun Pharmaceutical İnds. Ltd. Crisil Ltd. UPL Limited Sanofi İndia Limited. Exide İndustries Ltd. Asian Paints Ltd. Gujarat State Fertilizers & Chemicals Ltd Cipla Ltd. Tata Chemicals Ltd. V-Mart Retail Ltd	4.08 3.56 3.47 3.45 3.41 2.64 2.56 2.52 2.49 2.31 2.31 2.03 2.03 2.00 1.98 1.97 1.81 1.68 1.64	DB Corp Ltd. Indian Oil Corpn. Ltd. Sonata Software Ltd Oil And Natural Gas Corpn. Ltd. Hindustan Zinc Ltd. NTPC Ltd. Hindustan Petroleum Corpn. Ltd. Gujarat Mineral Develpmenmt Corportaion NMDC Ltd ICICI Bank Ltd. Swaraj Engines Limited Deepak Fertilizers And Petrochemicals Corpn. Ltd.	2.48 2.43 2.42 2.40 2.25 2.23 2.20 1.97 1.65 1.51 1.49
MMI, Deposits, CBLO & Others Reliance MF UTI Mutual Fund Clearing Corporation Of India Ltd. 2017 Birla Sun Life Mutual Fund Cash & Cash Equivalent Birla Multiplier Fund Equity Indian Oil Corpn. Ltd. Tata Motors Ltd. Bharat Forge Ltd. Indusind Bank Ltd. State Bank Of India Hindustan Petroleum Corpn. Ltd. Engineers India Ltd. AIA Engineering Ltd. Bosch Ltd.	2.42 0.64 0.61 0.57 -0.04 95.29 4.06 3.61 3.59 3.35 2.98 2.82 2.77 2.72 2.59	Maruti Suzuki India Ltd. Nestle India Ltd. GAIL (India) Ltd. Larsen & Toubro Ltd. Rallis India Ltd. S.P. Apparels Limited Hindustan Unilever Ltd. Britannia Industries Ltd. Mahindra And Mahindra Ltd. Sun Pharmaceutical Inds. Ltd. Crisil Ltd. UPL Limited Sanofi India Limited. Exide Industries Ltd. Asian Paints Ltd. Gujarat State Fertilizers & Chemicals Ltd Cipla Ltd. V-Mart Retail Ltd Tata Consultancy Services Ltd.	4.08 3.56 3.47 3.45 3.41 2.64 2.56 2.52 2.49 2.31 2.31 2.03 2.00 1.98 1.97 1.81 1.68 1.64 1.56	DB Corp Ltd. Indian Oil Corpn. Ltd. Sonata Software Ltd Oil And Natural Gas Corpn. Ltd. Hindustan Zinc Ltd. NTPC Ltd. Hindustan Petroleum Corpn. Ltd. Gujarat Mineral Develpmenmt Corportaion NMDC Ltd ICICI Bank Ltd. Swaraj Engines Limited Deepak Fertilizers And Petrochemicals Corpn. Ltd. Lakshmi Vilas Bank Ltd. Gateway Distriparks Ltd.	2.48 2.43 2.42 2.40 2.25 2.23 2.20 1.97 1.65 1.51 1.49 1.25 1.01
MMI, Deposits, CBLO & Others Reliance MF UTI Mutual Fund Clearing Corporation Of India Ltd. 2017 Birla Sun Life Mutual Fund Cash & Cash Equivalent Birla Multiplier Fund Equity Indian Oil Corpn. Ltd. Tata Motors Ltd. Bharat Forge Ltd. Indusind Bank Ltd. State Bank Of India Hindustan Petroleum Corpn. Ltd. Engineers India Ltd. AIA Engineering Ltd. Bosch Ltd. GAIL (India) Ltd.	2.42 0.64 0.61 0.57 -0.04 95.29 4.06 3.61 3.59 3.35 2.98 2.82 2.77 2.72 2.59 2.49	Maruti Suzuki İndia Ltd. Nestle İndia Ltd. GAİL (İndia) Ltd. Larsen & Toubro Ltd. Rallis İndia Ltd. S.P. Apparels Limited Hindustan Unilever Ltd. Britannia İndustries Ltd. Mahindra And Mahindra Ltd. Sun Pharmaceutical İnds. Ltd. Crisil Ltd. UPL Limited Sanofi İndia Limited. Exide İndustries Ltd. Asian Paints Ltd. Gujarat State Fertilizers & Chemicals Ltd Cipla Ltd. Tata Chemicals Ltd. V-Mart Retail Ltd	4.08 3.56 3.47 3.45 3.41 2.64 2.56 2.52 2.49 2.31 2.31 2.03 2.00 1.98 1.97 1.81 1.68 1.64 1.56 1.52	DB Corp Ltd. Indian Oil Corpn. Ltd. Sonata Software Ltd Oil And Natural Gas Corpn. Ltd. Hindustan Zinc Ltd. NTPC Ltd. Hindustan Petroleum Corpn. Ltd. Gujarat Mineral Develpmenmt Corportaion NMDC Ltd ICICI Bank Ltd. Swaraj Engines Limited Deepak Fertilizers And Petrochemicals Corpn. Ltd. Lakshmi Vilas Bank Ltd. Gateway Distriparks Ltd. Hero Motocorp Limited	2.48 2.43 2.42 2.40 2.25 2.23 2.20 1.97 1.65 1.51 1.49 1.25 1.01 0.99
MMI, Deposits, CBLO & Others Reliance MF UTI Mutual Fund Clearing Corporation Of India Ltd. 2017 Birla Sun Life Mutual Fund Cash & Cash Equivalent Birla Multiplier Fund Equity Indian Oil Corpn. Ltd. Tata Motors Ltd. Bharat Forge Ltd. Indusind Bank Ltd. State Bank Of India Hindustan Petroleum Corpn. Ltd. Engineers India Ltd. AIA Engineering Ltd. Bosch Ltd. GAIL (India) Ltd. Bajaj Auto Ltd. Bajaj Auto Ltd.	2.42 0.64 0.61 0.57 -0.04 95.29 4.06 3.61 3.59 3.35 2.98 2.82 2.77 2.72 2.59 2.49 2.48	Maruti Suzuki India Ltd. Nestle India Ltd. GAIL (India) Ltd. Larsen & Toubro Ltd. Rallis India Ltd. S.P. Apparels Limited Hindustan Unilever Ltd. Britannia Industries Ltd. Mahindra And Mahindra Ltd. Sun Pharmaceutical Inds. Ltd. Crisil Ltd. UPL Limited Sanofi India Limited. Exide Industries Ltd. Asian Paints Ltd. Gujarat State Fertilizers & Chemicals Ltd Cipla Ltd. Tata Chemicals Ltd. V-Mart Retail Ltd Tata Consultancy Services Ltd. Castrol India Ltd. Ge Power India Limited	4.08 3.56 3.47 3.45 3.41 2.64 2.56 2.52 2.49 2.31 2.31 2.03 2.00 1.98 1.97 1.81 1.68 1.56 1.52 1.47	DB Corp Ltd. Indian Oil Corpn. Ltd. Sonata Software Ltd Oil And Natural Gas Corpn. Ltd. Hindustan Zinc Ltd. NTPC Ltd. Hindustan Petroleum Corpn. Ltd. Gujarat Mineral Develpmenmt Corportaion NMDC Ltd ICICI Bank Ltd. Swaraj Engines Limited Deepak Fertilizers And Petrochemicals Corpn. Ltd. Lakshmi Vilas Bank Ltd. Gateway Distriparks Ltd.	2.48 2.43 2.42 2.40 2.25 2.23 2.20 1.97 1.65 1.51 1.49 1.25 1.01
MMI, Deposits, CBLO & Others Reliance MF UTI Mutual Fund Clearing Corporation Of India Ltd. 2017 Birla Sun Life Mutual Fund Cash & Cash Equivalent Birla Multiplier Fund Equity Indian Oil Corpn. Ltd. Tata Motors Ltd. Bharat Forge Ltd. Indusind Bank Ltd. State Bank Of India Hindustan Petroleum Corpn. Ltd. Engineers India Ltd. AIA Engineering Ltd. Bosch Ltd. GAIL (India) Ltd. Bajaj Auto Ltd. Finolex Cables	2.42 0.64 0.61 0.57 -0.04 95.29 4.06 3.61 3.59 3.35 2.98 2.82 2.77 2.72 2.59 2.49 2.48 2.47	Maruti Suzuki India Ltd. Nestle India Ltd. GAIL (India) Ltd. Larsen & Toubro Ltd. Rallis India Ltd. S.P. Apparels Limited Hindustan Unilever Ltd. Britannia Industries Ltd. Mahindra And Mahindra Ltd. Sun Pharmaceutical Inds. Ltd. Crisil Ltd. UPL Limited Sanofi India Limited. Exide Industries Ltd. Asian Paints Ltd. Gujarat State Fertilizers & Chemicals Ltd Cipla Ltd. Tata Chemicals Ltd. V-Mart Retail Ltd Tata Consultancy Services Ltd. Castrol India Ltd.	4.08 3.56 3.47 3.45 3.41 2.64 2.56 2.52 2.49 2.31 2.31 2.03 2.00 1.98 1.97 1.81 1.68 1.64 1.56 1.52	DB Corp Ltd. Indian Oil Corpn. Ltd. Sonata Software Ltd Oil And Natural Gas Corpn. Ltd. Hindustan Zinc Ltd. NTPC Ltd. Hindustan Petroleum Corpn. Ltd. Gujarat Mineral Develpmenmt Corportaion NMDC Ltd ICICI Bank Ltd. Swaraj Engines Limited Deepak Fertilizers And Petrochemicals Corpn. Ltd. Lakshmi Vilas Bank Ltd. Gateway Distriparks Ltd. Hero Motocorp Limited SJVN Limited	2.48 2.43 2.42 2.40 2.25 2.23 2.20 1.97 1.97 1.65 1.51 1.49 1.25 1.01 0.99 0.98
MMI, Deposits, CBLO & Others Reliance MF UTI Mutual Fund Clearing Corporation Of India Ltd. 2017 Birla Sun Life Mutual Fund Cash & Cash Equivalent Birla Multiplier Fund Equity Indian Oil Corpn. Ltd. Tata Motors Ltd. Bharat Forge Ltd. Indusind Bank Ltd. State Bank Of India Hindustan Petroleum Corpn. Ltd. Engineers India Ltd. AIA Engineering Ltd. Bosch Ltd. GAIL (India) Ltd. Bajaj Auto Ltd. Finolex Cables Mahanagar Gas Ltd	2.42 0.64 0.61 0.57 -0.04 95.29 4.06 3.61 3.59 3.35 2.98 2.82 2.77 2.72 2.59 2.49 2.48 2.47 2.47 2.44	Maruti Suzuki İndia Ltd. Nestle India Ltd. GAIL (India) Ltd. Larsen & Toubro Ltd. Rallis India Ltd. S.P. Apparels Limited Hindustan Unilever Ltd. Britannia Industries Ltd. Mahindra And Mahindra Ltd. Sun Pharmaceutical Inds. Ltd. Crisil Ltd. UPL Limited Sanofi India Limited. Exide Industries Ltd. Asian Paints Ltd. Gujarat State Fertilizers & Chemicals Ltd Cipla Ltd. Tata Chemicals Ltd. V-Mart Retail Ltd Tata Consultancy Services Ltd. Castrol India Ltd. Ge Power India Limited Mahindra Holidays And Resorts India Ltd.	4.08 3.56 3.47 3.45 3.41 2.64 2.56 2.52 2.49 2.31 2.13 2.03 2.00 1.98 1.97 1.81 1.68 1.52 1.47 1.46 1.43	DB Corp Ltd. Indian Oil Corpn. Ltd. Sonata Software Ltd Oil And Natural Gas Corpn. Ltd. Hindustan Zinc Ltd. NTPC Ltd. Hindustan Petroleum Corpn. Ltd. Gujarat Mineral Develpmenmt Corportaion NMDC Ltd ICICI Bank Ltd. Swaraj Engines Limited Deepak Fertilizers And Petrochemicals Corpn. Ltd. Lakshmi Vilas Bank Ltd. Gateway Distriparks Ltd. Hero Motocorp Limited SJVN Limited Castrol India Ltd.	2.48 2.43 2.42 2.40 2.25 2.23 2.20 1.97 1.65 1.51 1.49 1.25 1.01 0.99 0.98 0.89
MMI, Deposits, CBLO & Others Reliance MF UTI Mutual Fund Clearing Corporation Of India Ltd. 2017 Birla Sun Life Mutual Fund Cash & Cash Equivalent Birla Multiplier Fund Equity Indian Oil Corpn. Ltd. Tata Motors Ltd. Bharat Forge Ltd. Indusind Bank Ltd. State Bank Of India Hindustan Petroleum Corpn. Ltd. Engineers India Ltd. AIA Engineering Ltd. Bosch Ltd. GAIL (India) Ltd. Bajaj Auto Ltd. Finolex Cables Mahanagar Gas Ltd Sanofi India Limited.	2.42 0.64 0.61 0.57 -0.04 95.29 4.06 3.61 3.59 3.35 2.98 2.82 2.77 2.72 2.59 2.49 2.48 2.47 2.44 2.20	Maruti Suzuki India Ltd. Nestle India Ltd. GAIL (India) Ltd. Larsen & Toubro Ltd. Rallis India Ltd. S.P. Apparels Limited Hindustan Unilever Ltd. Britannia Industries Ltd. Mahindra And Mahindra Ltd. Sun Pharmaceutical Inds. Ltd. Crisil Ltd. UPL Limited Sanofi India Limited. Exide Industries Ltd. Asian Paints Ltd. Gujarat State Fertilizers & Chemicals Ltd Cipla Ltd. V-Mart Retail Ltd Tata Consultancy Services Ltd. Castrol India Ltd. Ge Power India Limited Mahindra Holidays And Resorts India Ltd. AIA Engineering Ltd.	4.08 3.56 3.47 3.45 3.41 2.64 2.56 2.52 2.49 2.31 2.31 2.03 2.00 1.98 1.97 1.81 1.68 1.64 1.56 1.52 1.47	DB Corp Ltd. Indian Oil Corpn. Ltd. Sonata Software Ltd Oil And Natural Gas Corpn. Ltd. Hindustan Zinc Ltd. NTPC Ltd. Hindustan Petroleum Corpn. Ltd. Gujarat Mineral Develpmenmt Corportaion NMDC Ltd ICICI Bank Ltd. Swaraj Engines Limited Deepak Fertilizers And Petrochemicals Corpn. Ltd. Lakshmi Vilas Bank Ltd. Gateway Distriparks Ltd. Hero Motocorp Limited SJVN Limited	2.48 2.43 2.42 2.40 2.25 2.23 2.20 1.97 1.97 1.65 1.51 1.49 1.25 1.01 0.99 0.98
MMI, Deposits, CBLO & Others Reliance MF UTI Mutual Fund Clearing Corporation Of India Ltd. 2017 Birla Sun Life Mutual Fund Cash & Cash Equivalent Birla Multiplier Fund Equity Indian Oil Corpn. Ltd. Tata Motors Ltd. Bharat Forge Ltd. Indusind Bank Ltd. State Bank Of India Hindustan Petroleum Corpn. Ltd. Engineers India Ltd. AIA Engineering Ltd. Bosch Ltd. GAIL (India) Ltd. Bajaj Auto Ltd. Finolex Cables Mahanagar Gas Ltd Sanofi India Limited. India Cements Ltd.	2.42 0.64 0.61 0.57 -0.04 95.29 4.06 3.61 3.59 3.35 2.98 2.82 2.77 2.72 2.59 2.49 2.48 2.47 2.44 2.20 2.06	Maruti Suzuki India Ltd. Nestle India Ltd. GAIL (India) Ltd. Larsen & Toubro Ltd. Rallis India Ltd. S.P. Apparels Limited Hindustan Unilever Ltd. Britannia Industries Ltd. Mahindra And Mahindra Ltd. Sun Pharmaceutical Inds. Ltd. Crisil Ltd. UPL Limited Sanofi India Limited. Exide Industries Ltd. Asian Paints Ltd. Gujarat State Fertilizers & Chemicals Ltd Cipla Ltd. Tata Chemicals Ltd. V-Mart Retail Ltd Tata Consultancy Services Ltd. Castrol India Limited Mahindra Holidays And Resorts India Ltd. AIA Engineering Ltd. Bharat Electronics Ltd.	4.08 3.56 3.47 3.45 3.41 2.64 2.56 2.52 2.49 2.31 2.31 2.03 2.00 1.98 1.97 1.81 1.68 1.56 1.52 1.47 1.46 1.43 1.41	DB Corp Ltd. Indian Oil Corpn. Ltd. Sonata Software Ltd Oil And Natural Gas Corpn. Ltd. Hindustan Zinc Ltd. NTPC Ltd. Hindustan Petroleum Corpn. Ltd. Gujarat Mineral Develpmenmt Corportaion NMDC Ltd ICICI Bank Ltd. Swaraj Engines Limited Deepak Fertilizers And Petrochemicals Corpn. Ltd. Lakshmi Vilas Bank Ltd. Gateway Distriparks Ltd. Hero Motocorp Limited SJVN Limited Castrol India Ltd.	2.48 2.43 2.42 2.40 2.25 2.23 2.20 1.97 1.65 1.51 1.49 1.25 1.01 0.99 0.98 0.89
Reliance MF UTI Mutual Fund Clearing Corporation Of India Ltd. 2017 Birla Sun Life Mutual Fund Cash & Cash Equivalent Birla Multiplier Fund Equity Indian Oil Corpn. Ltd. Tata Motors Ltd. Bharat Forge Ltd. Indusind Bank Ltd. State Bank Of India Hindustan Petroleum Corpn. Ltd. Engineers India Ltd. AIA Engineering Ltd. Bosch Ltd. GAIL (India) Ltd. Bajaj Auto Ltd. Finolex Cables Mahanagar Gas Ltd Sanofi India Limited. India Cements Ltd. India Cements Ltd. Tata Chemicals Ltd.	2.42 0.64 0.61 0.57 -0.04 95.29 4.06 3.61 3.59 3.35 2.98 2.82 2.77 2.72 2.59 2.49 2.48 2.47 2.44 2.20 2.06 2.02	Maruti Suzuki India Ltd. Nestle India Ltd. GAIL (India) Ltd. Larsen & Toubro Ltd. Rallis India Ltd. S.P. Apparels Limited Hindustan Unilever Ltd. Britannia Industries Ltd. Mahindra And Mahindra Ltd. Sun Pharmaceutical Inds. Ltd. Crisil Ltd. UPL Limited Sanofi India Limited. Exide Industries Ltd. Asian Paints Ltd. Gujarat State Fertilizers & Chemicals Ltd Cipla Ltd. Tata Chemicals Ltd. V-Mart Retail Ltd Tata Consultancy Services Ltd. Castrol India Limited Mahindra Holidays And Resorts India Ltd. AIA Engineering Ltd. Bharat Electronics Ltd. NBCC India Limited	4.08 3.56 3.47 3.45 3.41 2.64 2.56 2.52 2.49 2.31 2.31 2.03 2.00 1.98 1.97 1.81 1.68 1.56 1.52 1.47 1.46 1.43 1.41	DB Corp Ltd. Indian Oil Corpn. Ltd. Sonata Software Ltd Oil And Natural Gas Corpn. Ltd. Hindustan Zinc Ltd. NTPC Ltd. Hindustan Petroleum Corpn. Ltd. Gujarat Mineral Develpmenmt Corportaion NMDC Ltd ICICI Bank Ltd. Swaraj Engines Limited Deepak Fertilizers And Petrochemicals Corpn. Ltd. Lakshmi Vilas Bank Ltd. Gateway Distriparks Ltd. Hero Motocorp Limited SJVN Limited Castrol India Ltd. Credit Analysis And Research Ltd	2.48 2.43 2.42 2.40 2.25 2.23 2.20 1.97 1.97 1.65 1.51 1.49 1.25 1.01 0.99 0.98 0.89 0.86
MMI, Deposits, CBLO & Others Reliance MF UTI Mutual Fund Clearing Corporation Of India Ltd. 2017 Birla Sun Life Mutual Fund Cash & Cash Equivalent Birla Multiplier Fund Equity Indian Oil Corpn. Ltd. Tata Motors Ltd. Bharat Forge Ltd. Indusind Bank Ltd. State Bank Of India Hindustan Petroleum Corpn. Ltd. Engineers India Ltd. AIA Engineering Ltd. Bosch Ltd. GAIL (India) Ltd. Bajaj Auto Ltd. Finolex Cables Mahanagar Gas Ltd Sanofi India Limited. India Cements Ltd.	2.42 0.64 0.61 0.57 -0.04 95.29 4.06 3.61 3.59 3.35 2.98 2.82 2.77 2.72 2.59 2.49 2.48 2.47 2.44 2.20 2.06	Maruti Suzuki İndia Ltd. Nestle India Ltd. GAIL (India) Ltd. Larsen & Toubro Ltd. Rallis India Ltd. S.P. Apparels Limited Hindustan Unilever Ltd. Britannia Industries Ltd. Mahindra And Mahindra Ltd. Sun Pharmaceutical Inds. Ltd. Crisil Ltd. UPL Limited Sanofi India Limited. Exide Industries Ltd. Asian Paints Ltd. Gujarat State Fertilizers & Chemicals Ltd Cipla Ltd. Tata Chemicals Ltd. V-Mart Retail Ltd Tata Consultancy Services Ltd. Castrol India Limited Mahindra Holidays And Resorts India Ltd. AIA Engineering Ltd. Bharat Electronics Ltd. NBCC India Ltmited SKF India Ltd.	4.08 3.56 3.47 3.45 3.41 2.64 2.56 2.52 2.49 2.31 2.31 2.03 2.00 1.98 1.97 1.81 1.68 1.64 1.56 1.52 1.47 1.46 1.43 1.41 1.41 1.40 1.40	DB Corp Ltd. Indian Oil Corpn. Ltd. Sonata Software Ltd Oil And Natural Gas Corpn. Ltd. Hindustan Zinc Ltd. NTPC Ltd. Hindustan Petroleum Corpn. Ltd. Gujarat Mineral Develpmenmt Corportaion NMDC Ltd ICICI Bank Ltd. Swaraj Engines Limited Deepak Fertilizers And Petrochemicals Corpn. Ltd. Lakshmi Vilas Bank Ltd. Gateway Distriparks Ltd. Hero Motocorp Limited SJVN Limited Castrol India Ltd. Credit Analysis And Research Ltd	2.48 2.43 2.42 2.40 2.25 2.23 2.20 1.97 1.97 1.65 1.51 1.49 1.25 1.01 0.99 0.98 0.89 0.86
MMI, Deposits, CBLO & Others Reliance MF UTI Mutual Fund Clearing Corporation Of India Ltd. 2017 Birla Sun Life Mutual Fund Cash & Cash Equivalent Birla Multiplier Fund Equity Indian Oil Corpn. Ltd. Tata Motors Ltd. Bharat Forge Ltd. Indusind Bank Ltd. State Bank Of India Hindustan Petroleum Corpn. Ltd. Engineers India Ltd. AIA Engineering Ltd. Bosch Ltd. GAIL (India) Ltd. Bajaj Auto Ltd. Finolex Cables Mahanagar Gas Ltd Sanofi India Limited. India Cements Ltd. Tata Chemicals Ltd. Cholamandalam Investment And Finance Co. Ltd.	2.42 0.64 0.61 0.57 -0.04 95.29 4.06 3.61 3.59 3.35 2.98 2.82 2.77 2.72 2.59 2.49 2.48 2.47 2.44 2.20 2.06 2.02 2.01	Maruti Suzuki İndia Ltd. Nestle India Ltd. GAIL (India) Ltd. Larsen & Toubro Ltd. Rallis India Ltd. S.P. Apparels Limited Hindustan Unilever Ltd. Britannia Industries Ltd. Mahindra And Mahindra Ltd. Sun Pharmaceutical Inds. Ltd. Crisil Ltd. UPL Limited Sanofi India Limited. Exide Industries Ltd. Asian Paints Ltd. Gujarat State Fertilizers & Chemicals Ltd Cipla Ltd. Tata Chemicals Ltd. V-Mart Retail Ltd Tata Consultancy Services Ltd. Castrol India Ltd. Ge Power India Limited Mahindra Holidays And Resorts India Ltd. AIA Engineering Ltd. Bharat Electronics Ltd. NBCC India Ltmited SKF India Ltd. Bajaj Auto Ltd.	4.08 3.56 3.47 3.45 3.41 2.64 2.56 2.52 2.49 2.31 2.31 2.13 2.03 2.00 1.98 1.97 1.81 1.68 1.64 1.56 1.52 1.47 1.46 1.43 1.41 1.40 1.40 1.32	DB Corp Ltd. Indian Oil Corpn. Ltd. Sonata Software Ltd Oil And Natural Gas Corpn. Ltd. Hindustan Zinc Ltd. NTPC Ltd. Hindustan Petroleum Corpn. Ltd. Gujarat Mineral Develpmenmt Corportaion NMDC Ltd ICICI Bank Ltd. Swaraj Engines Limited Deepak Fertilizers And Petrochemicals Corpn. Ltd. Lakshmi Vilas Bank Ltd. Gateway Distriparks Ltd. Hero Motocorp Limited SJVN Limited Castrol India Ltd. Credit Analysis And Research Ltd	2.48 2.43 2.42 2.40 2.25 2.23 2.20 1.97 1.65 1.51 1.49 1.25 1.01 0.99 0.98 0.89 0.86 0.18
MMI, Deposits, CBLO & Others Reliance MF UTI Mutual Fund Clearing Corporation Of India Ltd. 2017 Birla Sun Life Mutual Fund Cash & Cash Equivalent Birla Multiplier Fund Equity Indian Oil Corpn. Ltd. Tata Motors Ltd. Bharat Forge Ltd. Indusind Bank Ltd. State Bank Of India Hindustan Petroleum Corpn. Ltd. Engineers India Ltd. AIA Engineering Ltd. Bosch Ltd. GAIL (India) Ltd. Bajaj Auto Ltd. Finolex Cables Mahanagar Gas Ltd Sanofi India Limited. India Cements Ltd. Tata Chemicals Ltd. Cholamandalam Investment And Finance Co. Ltd. Petronet LNG Ltd.	2.42 0.64 0.61 0.57 -0.04 95.29 4.06 3.61 3.59 3.35 2.98 2.77 2.72 2.59 2.49 2.48 2.47 2.44 2.20 2.06 2.02 2.01 1.98	Maruti Suzuki İndia Ltd. Nestle India Ltd. GAIL (India) Ltd. Larsen & Toubro Ltd. Rallis India Ltd. S.P. Apparels Limited Hindustan Unilever Ltd. Britannia Industries Ltd. Mahindra And Mahindra Ltd. Sun Pharmaceutical Inds. Ltd. Crisil Ltd. UPL Limited Sanofi India Limited. Exide Industries Ltd. Asian Paints Ltd. Gujarat State Fertilizers & Chemicals Ltd Cipla Ltd. V-Mart Retail Ltd Tata Chemicals Ltd. V-Mart Retail Ltd Tata Consultancy Services Ltd. Castrol India Ltd. Ge Power India Limited Mahindra Holidays And Resorts India Ltd. AIA Engineering Ltd. Bharat Electronics Ltd. NBCC India Limited SKF India Ltd. Bajaj Auto Ltd. NIIT Technolgies Ltd	4.08 3.56 3.47 3.45 3.41 2.64 2.56 2.52 2.49 2.31 2.31 2.13 2.03 2.00 1.98 1.97 1.81 1.68 1.64 1.56 1.52 1.47 1.46 1.43 1.41 1.41 1.40 1.32 1.32	DB Corp Ltd. Indian Oil Corpn. Ltd. Sonata Software Ltd Oil And Natural Gas Corpn. Ltd. Hindustan Zinc Ltd. NTPC Ltd. Hindustan Petroleum Corpn. Ltd. Gujarat Mineral Develpmenmt Corportaion NMDC Ltd ICICI Bank Ltd. Swaraj Engines Limited Deepak Fertilizers And Petrochemicals Corpn. Ltd. Lakshmi Vilas Bank Ltd. Gateway Distriparks Ltd. Hero Motocorp Limited SJVN Limited Castrol India Ltd. Credit Analysis And Research Ltd Indraprastha Medical Corporation Limited	2.48 2.43 2.42 2.40 2.25 2.23 2.20 1.97 1.97 1.65 1.51 1.49 1.25 1.01 0.99 0.98 0.89 0.86 0.18
MMI, Deposits, CBLO & Others Reliance MF UTI Mutual Fund Clearing Corporation Of India Ltd. 2017 Birla Sun Life Mutual Fund Cash & Cash Equivalent Birla Multiplier Fund Equity Indian Oil Corpn. Ltd. Tata Motors Ltd. Bharat Forge Ltd. Indusind Bank Ltd. State Bank Of India Hindustan Petroleum Corpn. Ltd. Engineers India Ltd. AIA Engineering Ltd. Bosch Ltd. GAIL (India) Ltd. Bajaj Auto Ltd. Finolex Cables Mahanagar Gas Ltd Sanofi India Limited. India Cements Ltd. Tata Chemicals Ltd. Cholamandalam Investment And Finance Co. Ltd. Petronet LNG Ltd. Sun Tv Network Ltd.	2.42 0.64 0.64 0.61 0.57 -0.04 95.29 4.06 3.35 2.98 2.82 2.77 2.72 2.59 2.49 2.48 2.47 2.44 2.44 2.20 2.06 2.02 2.01 1.98 1.87	Maruti Suzuki India Ltd. Nestle India Ltd. GAIL (India) Ltd. Larsen & Toubro Ltd. Rallis India Ltd. S.P. Apparels Limited Hindustan Unilever Ltd. Britannia Industries Ltd. Mahindra And Mahindra Ltd. Sun Pharmaceutical Inds. Ltd. Crisil Ltd. UPL Limited Sanofi India Limited. Exide Industries Ltd. Asian Paints Ltd. Gujarat State Fertilizers & Chemicals Ltd Cipla Ltd. Tata Chemicals Ltd. V-Mart Retail Ltd Tata Consultancy Services Ltd. Castrol India Limited Mahindra Holidays And Resorts India Ltd. AIA Engineering Ltd. Bharat Electronics Ltd. NBCC India Limited SKF India Ltd. Bajaj Auto Ltd. NIIT Technolgies Ltd Indraprastha Gas Ltd. India Ltd.	4.08 3.56 3.47 3.45 3.41 2.64 2.56 2.52 2.49 2.31 2.31 2.13 2.03 2.00 1.98 1.97 1.81 1.68 1.64 1.56 1.52 1.47 1.46 1.43 1.41 1.40 1.40 1.32 1.32 1.32	DB Corp Ltd. Indian Oil Corpn. Ltd. Sonata Software Ltd Oil And Natural Gas Corpn. Ltd. Hindustan Zinc Ltd. NTPC Ltd. Hindustan Petroleum Corpn. Ltd. Gujarat Mineral Develpmenmt Corportaion NMDC Ltd ICICI Bank Ltd. Swaraj Engines Limited Deepak Fertilizers And Petrochemicals Corpn. Ltd. Lakshmi Vilas Bank Ltd. Gateway Distriparks Ltd. Hero Motocorp Limited SJVN Limited Castrol India Ltd. Credit Analysis And Research Ltd Indraprastha Medical Corporation Limited	2.48 2.43 2.42 2.40 2.25 2.23 2.20 1.97 1.65 1.51 1.49 1.25 1.01 0.99 0.98 0.89 0.86 0.18
MMI, Deposits, CBLO & Others Reliance MF UTI Mutual Fund Clearing Corporation Of India Ltd. 2017 Birla Sun Life Mutual Fund Cash & Cash Equivalent Birla Multiplier Fund Equity Indian Oil Corpn. Ltd. Tata Motors Ltd. Bharat Forge Ltd. Indusind Bank Ltd. State Bank Of India Hindustan Petroleum Corpn. Ltd. Engineers India Ltd. AlA Engineering Ltd. Bosch Ltd. GAIL (India) Ltd. Bajaj Auto Ltd. Finolex Cables Mahanagar Gas Ltd Sanofi India Limited. India Cements Ltd. Tata Chemicals Ltd. Cholamandalam Investment And Finance Co. Ltd. Petronet LNG Ltd. Sun Tv Network Ltd. Nestle India Ltd.	2.42 0.64 0.61 0.57 -0.04 95.29 4.06 3.61 3.59 3.35 2.82 2.77 2.72 2.59 2.49 2.48 2.47 2.44 2.20 2.06 2.02 2.01 1.98 1.87 1.87 1.87	Maruti Suzuki İndia Ltd. Nestle India Ltd. GAIL (India) Ltd. Larsen & Toubro Ltd. Rallis India Ltd. S.P. Apparels Limited Hindustan Unilever Ltd. Britannia Industries Ltd. Mahindra And Mahindra Ltd. Sun Pharmaceutical Inds. Ltd. Crisil Ltd. UPL Limited Sanofi India Limited. Exide Industries Ltd. Asian Paints Ltd. Gujarat State Fertilizers & Chemicals Ltd Cipla Ltd. Tata Chemicals Ltd. V-Mart Retail Ltd Tata Consultancy Services Ltd. Castrol India Limited Mahindra Holidays And Resorts India Ltd. AIA Engineering Ltd. Bharat Electronics Ltd. NBCC India Limited SKF India Ltd. Bajaj Auto Ltd. NIIT Technolgies Ltd Indraprastha Gas Ltd. Jubilant Foodworks Ltd.	4.08 3.56 3.47 3.45 3.41 2.64 2.56 2.52 2.49 2.31 2.31 2.13 2.03 2.00 1.98 1.97 1.81 1.68 1.64 1.56 1.52 1.47 1.46 1.43 1.41 1.41 1.40 1.40 1.32 1.32 1.32 1.28 1.27	DB Corp Ltd. Indian Oil Corpn. Ltd. Sonata Software Ltd Oil And Natural Gas Corpn. Ltd. Hindustan Zinc Ltd. NTPC Ltd. Hindustan Petroleum Corpn. Ltd. Gujarat Mineral Develpmenmt Corportaion NMDC Ltd ICICI Bank Ltd. Swaraj Engines Limited Deepak Fertilizers And Petrochemicals Corpn. Ltd. Lakshmi Vilas Bank Ltd. Gateway Distriparks Ltd. Hero Motocorp Limited SJVN Limited Castrol India Ltd. Credit Analysis And Research Ltd Indraprastha Medical Corporation Limited MMI, Deposits, CBLO & Others Clearing Corporation Of India Ltd. 2017	2.48 2.43 2.42 2.40 2.25 2.23 2.20 1.97 1.97 1.65 1.51 1.49 1.25 1.01 0.99 0.98 0.89 0.86 0.18
Reliance MF UTI Mutual Fund Clearing Corporation Of India Ltd. 2017 Birla Sun Life Mutual Fund Cash & Cash Equivalent Birla Multiplier Fund Equity Indian Oil Corpn. Ltd. Tata Motors Ltd. Bharat Forge Ltd. Indusind Bank Ltd. State Bank Of India Hindustan Petroleum Corpn. Ltd. Engineers India Ltd. AIA Engineering Ltd. Bosch Ltd. GAIL (India) Ltd. Bajaj Auto Ltd. Finolex Cables Mahanagar Gas Ltd Sanofi India Limited. India Cements Ltd. Tata Chemicals Ltd. Cholamandalam Investment And Finance Co. Ltd. Petronet LNG Ltd. Nestle India Ltd. L&T Finance Holdings Ltd Welspun India Limited Sun Pharmaceutical Inds. Ltd.	2.42 0.64 0.61 0.57 -0.04 95.29 4.06 3.61 3.59 3.35 2.98 2.82 2.77 2.72 2.59 2.49 2.44 2.20 2.06 2.02 2.01 1.98 1.87 1.81 1.70 1.68 1.67	Maruti Suzuki İndia Ltd. Nestle India Ltd. GAIL (India) Ltd. Larsen & Toubro Ltd. Rallis India Ltd. S.P. Apparels Limited Hindustan Unilever Ltd. Britannia Industries Ltd. Mahindra And Mahindra Ltd. Sun Pharmaceutical Inds. Ltd. Crisil Ltd. UPL Limited Sanofi India Limited. Exide Industries Ltd. Asian Paints Ltd. Gujarat State Fertilizers & Chemicals Ltd Cipla Ltd. Tata Chemicals Ltd. V-Mart Retail Ltd Tata Consultancy Services Ltd. Castrol India Ltimited Mahindra Holidays And Resorts India Ltd. AIA Engineering Ltd. Bharat Electronics Ltd. NBCC India Limited SKF India Ltd. Bajaj Auto Ltd. NIIT Technolgies Ltd Indraprastha Gas Ltd. Jubilant Foodworks Ltd. Wonderla Holidays Ltd	4.08 3.56 3.47 3.45 3.41 2.64 2.56 2.52 2.49 2.31 2.13 2.03 2.00 1.98 1.97 1.81 1.68 1.52 1.47 1.46 1.43 1.41 1.40 1.32 1.32 1.32 1.28 1.27 1.26	DB Corp Ltd. Indian Oil Corpn. Ltd. Sonata Software Ltd Oil And Natural Gas Corpn. Ltd. Hindustan Zinc Ltd. NTPC Ltd. Hindustan Petroleum Corpn. Ltd. Gujarat Mineral Develpmenmt Corportaion NMDC Ltd ICICI Bank Ltd. Swaraj Engines Limited Deepak Fertilizers And Petrochemicals Corpn. Ltd. Lakshmi Vilas Bank Ltd. Gateway Distriparks Ltd. Hero Motocorp Limited SJVN Limited Castrol India Ltd. Credit Analysis And Research Ltd Indraprastha Medical Corporation Limited MMI, Deposits, CBLO & Others Clearing Corporation Of India Ltd. 2017 Birla Sun Life Mutual Fund	2.48 2.43 2.42 2.40 2.25 2.23 2.20 1.97 1.97 1.65 1.51 1.49 1.25 1.01 0.99 0.98 0.89 0.86 0.18 10.66 5.97 2.48
MMI, Deposits, CBLO & Others Reliance MF UTI Mutual Fund Clearing Corporation Of India Ltd. 2017 Birla Sun Life Mutual Fund Cash & Cash Equivalent Birla Multiplier Fund Equity Indian Oil Corpn. Ltd. Tata Motors Ltd. Bharat Forge Ltd. Indusind Bank Ltd. State Bank Of India Hindustan Petroleum Corpn. Ltd. Engineers India Ltd. AlA Engineering Ltd. Bosch Ltd. GAIL (India) Ltd. Bajaj Auto Ltd. Finolex Cables Mahanagar Gas Ltd Sanofi India Limited. India Cements Ltd. Tata Chemicals Ltd. Cholamandalam Investment And Finance Co. Ltd. Petronet LNG Ltd. Sun Tv Network Ltd. Nestle India Ltd. L&T Finance Holdings Ltd Welspun India Limited Sun Pharmaceutical Inds. Ltd. NBCC India Limited NBCC India Limited	2.42 0.64 0.61 0.57 -0.04 95.29 4.06 3.61 3.59 2.82 2.77 2.72 2.72 2.49 2.48 2.47 2.44 2.20 2.06 2.02 2.01 1.98 1.87 1.81 1.70 1.68 1.67 1.59	Maruti Suzuki İndia Ltd. Nestle India Ltd. GAIL (India) Ltd. Larsen & Toubro Ltd. Rallis India Ltd. S.P. Apparels Limited Hindustan Unilever Ltd. Britannia Industries Ltd. Mahindra And Mahindra Ltd. Sun Pharmaceutical Inds. Ltd. Crisil Ltd. UPL Limited Sanofi India Limited. Exide Industries Ltd. Asian Paints Ltd. Gujarat State Fertilizers & Chemicals Ltd Cipla Ltd. Tata Chemicals Ltd. V-Mart Retail Ltd Tata Consultancy Services Ltd. Castrol India Ltimited Mahindra Holidays And Resorts India Ltd. AIA Engineering Ltd. Bharat Electronics Ltd. NBCC India Limited SKF India Ltd. Bajaj Auto Ltd. NIIT Technolgies Ltd Indraprastha Gas Ltd. Jubilant Foodworks Ltd. Wonderla Holidays Ltd Divis Laboratories Ltd.	4.08 3.56 3.47 3.45 3.41 2.64 2.56 2.52 2.49 2.31 2.31 2.13 2.03 2.00 1.98 1.97 1.81 1.68 1.64 1.56 1.52 1.47 1.46 1.43 1.41 1.40 1.40 1.40 1.40 1.40 1.40 1.28 1.27 1.26 1.24	DB Corp Ltd. Indian Oil Corpn. Ltd. Sonata Software Ltd Oil And Natural Gas Corpn. Ltd. Hindustan Zinc Ltd. NTPC Ltd. Hindustan Petroleum Corpn. Ltd. Gujarat Mineral Develpmenmt Corportaion NMDC Ltd ICICI Bank Ltd. Swaraj Engines Limited Deepak Fertilizers And Petrochemicals Corpn. Ltd. Lakshmi Vilas Bank Ltd. Gateway Distriparks Ltd. Hero Motocorp Limited SJVN Limited Castrol India Ltd. Credit Analysis And Research Ltd Indraprastha Medical Corporation Limited MMI, Deposits, CBLO & Others Clearing Corporation Of India Ltd. 2017	2.48 2.43 2.42 2.40 2.25 2.23 2.20 1.97 1.97 1.65 1.51 1.49 1.25 1.01 0.99 0.98 0.89 0.86 0.18
MMI, Deposits, CBLO & Others Reliance MF UTI Mutual Fund Clearing Corporation Of India Ltd. 2017 Birla Sun Life Mutual Fund Cash & Cash Equivalent Birla Multiplier Fund Equity Indian Oil Corpn. Ltd. Tata Motors Ltd. Bharat Forge Ltd. Indusind Bank Ltd. State Bank Of India Hindustan Petroleum Corpn. Ltd. Engineers India Ltd. AIA Engineering Ltd. Bosch Ltd. GAIL (India) Ltd. Bajaj Auto Ltd. Finolex Cables Mahanagar Gas Ltd Sanofi India Limited. India Cements Ltd. Tata Chemicals Ltd. Cholamandalam Investment And Finance Co. Ltd. Petronet LNG Ltd. Sun Tv Network Ltd. Nestle India Ltd. L&T Finance Holdings Ltd Welspun India Limited Sun Pharmaceutical Inds. Ltd. NBCC India Limited Cipla Ltd.	2.42 0.64 0.61 0.57 -0.04 95.29 4.06 3.61 3.59 3.35 2.98 2.82 2.77 2.72 2.49 2.48 2.47 2.44 2.20 2.06 2.02 2.01 1.98 1.87 1.81 1.70 1.68 1.67 1.59 1.59 1.59	Maruti Suzuki İndia Ltd. Nestle India Ltd. GAIL (India) Ltd. Larsen & Toubro Ltd. Rallis India Ltd. S.P. Apparels Limited Hindustan Unilever Ltd. Britannia Industries Ltd. Mahindra And Mahindra Ltd. Sun Pharmaceutical Inds. Ltd. Crisil Ltd. UPL Limited Sanofi India Limited. Exide Industries Ltd. Asian Paints Ltd. Gujarat State Fertilizers & Chemicals Ltd Cipla Ltd. V-Mart Retail Ltd Tata Chemicals Ltd. V-Mart Retail Ltd Tata Consultancy Services Ltd. Castrol India Ltd. Ge Power India Limited Mahindra Holidays And Resorts India Ltd. AIA Engineering Ltd. Bharat Electronics Ltd. NBCC India Limited SKF India Ltd. Bajaj Auto Ltd. NIIT Technolgies Ltd Indraprastha Gas Ltd. Jubilant Foodworks Ltd. Wonderla Holidays Ltd Divis Laboratories Ltd. Grasim Industries Ltd.	4.08 3.56 3.47 3.45 3.41 2.64 2.56 2.52 2.49 2.31 2.31 2.13 2.03 2.00 1.98 1.97 1.81 1.68 1.64 1.56 1.52 1.47 1.46 1.43 1.41 1.41 1.40 1.32 1.32 1.28 1.27 1.26 1.24 1.20	DB Corp Ltd. Indian Oil Corpn. Ltd. Sonata Software Ltd Oil And Natural Gas Corpn. Ltd. Hindustan Zinc Ltd. NTPC Ltd. Hindustan Petroleum Corpn. Ltd. Gujarat Mineral Develpmenmt Corportaion NMDC Ltd ICICI Bank Ltd. Swaraj Engines Limited Deepak Fertilizers And Petrochemicals Corpn. Ltd. Lakshmi Vilas Bank Ltd. Gateway Distriparks Ltd. Hero Motocorp Limited SJVN Limited Castrol India Ltd. Credit Analysis And Research Ltd Indraprastha Medical Corporation Limited MMI, Deposits, CBLO & Others Clearing Corporation Of India Ltd. 2017 Birla Sun Life Mutual Fund UTI Mutual Fund	2.48 2.43 2.42 2.40 2.25 2.23 2.20 1.97 1.97 1.65 1.51 1.49 1.25 1.01 0.99 0.98 0.89 0.86 0.18 10.66 5.97 2.48 2.14
MMI, Deposits, CBLO & Others Reliance MF UTI Mutual Fund Clearing Corporation Of India Ltd. 2017 Birla Sun Life Mutual Fund Cash & Cash Equivalent Birla Multiplier Fund Equity Indian Oil Corpn. Ltd. Tata Motors Ltd. Bharat Forge Ltd. Indusind Bank Ltd. State Bank Of India Hindustan Petroleum Corpn. Ltd. Engineers India Ltd. AIA Engineering Ltd. Bosch Ltd. GAIL (India) Ltd. Bajaj Auto Ltd. Finolex Cables Mahanagar Gas Ltd Sanofi India Limited. India Cements Ltd. Tata Chemicals Ltd. Cholamandalam Investment And Finance Co. Ltd. Petronet LNG Ltd. Sun Tv Network Ltd. Nestle India Ltd. L&T Finance Holdings Ltd Welspun India Limited Sun Pharmaceutical Inds. Ltd. NBCC India Limited Cipla Ltd. Zee Entertainment Enterprises Ltd.	2.42 0.64 0.61 0.57 -0.04 95.29 4.06 3.61 3.59 3.35 2.98 2.82 2.77 2.72 2.59 2.49 2.48 2.47 2.44 2.20 2.06 2.02 2.01 1.98 1.87 1.70 1.68 1.67 1.59 1.58 1.59	Maruti Suzuki India Ltd. Nestle India Ltd. GAIL (India) Ltd. Larsen & Toubro Ltd. Rallis India Ltd. S.P. Apparels Limited Hindustan Unilever Ltd. Britannia Industries Ltd. Mahindra And Mahindra Ltd. Sun Pharmaceutical Inds. Ltd. Crisil Ltd. UPL Limited Sanofi India Limited. Exide Industries Ltd. Asian Paints Ltd. Gujarat State Fertilizers & Chemicals Ltd Cipla Ltd. Tata Chemicals Ltd. V-Mart Retail Ltd Tata Consultancy Services Ltd. Castrol India Limited Mahindra Holidays And Resorts India Ltd. AIA Engineering Ltd. Bharat Electronics Ltd. NBCC India Limited SKF India Ltd. Bajaj Auto Ltd. NIIT Technolgies Ltd Indraprastha Gas Ltd. Uvonderla Holidays Ltd Grasim Industries Ltd. Grasim Industries Ltd. Grasim Industries Ltd. Grasim Industries Ltd.	4.08 3.56 3.47 3.45 3.41 2.64 2.56 2.52 2.49 2.31 2.31 2.13 2.03 2.00 1.98 1.97 1.81 1.68 1.64 1.56 1.52 1.47 1.46 1.43 1.41 1.41 1.40 1.32 1.32 1.32 1.28 1.27 1.26 1.24 1.20 1.17	DB Corp Ltd. Indian Oil Corpn. Ltd. Sonata Software Ltd Oil And Natural Gas Corpn. Ltd. Hindustan Zinc Ltd. NTPC Ltd. Hindustan Petroleum Corpn. Ltd. Gujarat Mineral Develpmenmt Corportaion NMDC Ltd ICICI Bank Ltd. Swaraj Engines Limited Deepak Fertilizers And Petrochemicals Corpn. Ltd. Lakshmi Vilas Bank Ltd. Gateway Distriparks Ltd. Hero Motocorp Limited SJVN Limited Castrol India Ltd. Credit Analysis And Research Ltd Indraprastha Medical Corporation Limited MMI, Deposits, CBLO & Others Clearing Corporation Of India Ltd. 2017 Birla Sun Life Mutual Fund UTI Mutual Fund LIC Mutual Fund	2.48 2.43 2.42 2.40 2.25 2.23 2.20 1.97 1.97 1.65 1.51 1.49 1.25 1.01 0.99 0.98 0.89 0.86 0.18 10.66 5.97 2.48 2.14 1.40
MMI, Deposits, CBLO & Others Reliance MF UTI Mutual Fund Clearing Corporation Of India Ltd. 2017 Birla Sun Life Mutual Fund Cash & Cash Equivalent Birla Multiplier Fund Equity Indian Oil Corpn. Ltd. Tata Motors Ltd. Bharat Forge Ltd. Indusind Bank Ltd. State Bank Of India Hindustan Petroleum Corpn. Ltd. Engineers India Ltd. AlA Engineering Ltd. Bosch Ltd. GAIL (India) Ltd. Bajaj Auto Ltd. Finolex Cables Mahanagar Gas Ltd Sanofi India Limited. India Cements Ltd. Tata Chemicals Ltd. Cholamandalam Investment And Finance Co. Ltd. Petronet LNG Ltd. Nestle India Ltd. L&T Finance Holdings Ltd Welspun India Limited Sun Pharmaceutical Inds. Ltd. NBCC India Limited Cipla Ltd. Zee Entertainment Enterprises Ltd. Federal Bank Ltd.	2.42 0.64 0.61 0.57 -0.04 95.29 4.06 3.61 3.59 2.82 2.77 2.72 2.59 2.49 2.48 2.47 2.44 2.20 2.06 2.02 2.01 1.98 1.87 1.81 1.70 1.68 1.67 1.59 1.59 1.58 1.59 1.58 1.59	Maruti Suzuki India Ltd. Nestle India Ltd. GAIL (India) Ltd. Larsen & Toubro Ltd. Rallis India Ltd. S.P. Apparels Limited Hindustan Unilever Ltd. Britannia Industries Ltd. Mahindra And Mahindra Ltd. Sun Pharmaceutical Inds. Ltd. Crisil Ltd. UPL Limited Sanofi India Limited. Exide Industries Ltd. Asian Paints Ltd. Gujarat State Fertilizers & Chemicals Ltd Cipla Ltd. Tata Chemicals Ltd. V-Mart Retail Ltd Tata Consultancy Services Ltd. Castrol India Ltd. Ge Power India Limited Mahindra Holidays And Resorts India Ltd. AIA Engineering Ltd. Bharat Electronics Ltd. NBCC India Ltmited SKF India Ltd. Bajaj Auto Ltd. NIIT Technolgies Ltd Indraprastha Gas Ltd. Jubilant Foodworks Ltd. Wonderla Holidays Ltd Divis Laboratories Ltd. Grasim Industries Ltd. Aurobindo Pharma Ltd. Mahanagar Gas Ltd	4.08 3.56 3.47 3.45 3.41 2.64 2.56 2.52 2.49 2.31 2.31 2.13 2.03 2.00 1.98 1.97 1.81 1.68 1.64 1.56 1.52 1.47 1.46 1.43 1.41 1.41 1.40 1.40 1.32 1.32 1.28 1.27 1.26 1.24 1.20 1.17 1.16	DB Corp Ltd. Indian Oil Corpn. Ltd. Sonata Software Ltd Oil And Natural Gas Corpn. Ltd. Hindustan Zinc Ltd. NTPC Ltd. Hindustan Petroleum Corpn. Ltd. Gujarat Mineral Develpmenmt Corportaion NMDC Ltd ICICI Bank Ltd. Swaraj Engines Limited Deepak Fertilizers And Petrochemicals Corpn. Ltd. Lakshmi Vilas Bank Ltd. Gateway Distriparks Ltd. Hero Motocorp Limited SJVN Limited Castrol India Ltd. Credit Analysis And Research Ltd Indraprastha Medical Corporation Limited MMI, Deposits, CBLO & Others Clearing Corporation Of India Ltd. 2017 Birla Sun Life Mutual Fund UTI Mutual Fund	2.48 2.43 2.42 2.40 2.25 2.23 2.20 1.97 1.97 1.65 1.51 1.49 1.25 1.01 0.99 0.98 0.89 0.86 0.18 10.66 5.97 2.48 2.14
MMI, Deposits, CBLO & Others Reliance MF UTI Mutual Fund Clearing Corporation Of India Ltd. 2017 Birla Sun Life Mutual Fund Cash & Cash Equivalent Birla Multiplier Fund Equity Indian Oil Corpn. Ltd. Tata Motors Ltd. Bharat Forge Ltd. Indusind Bank Ltd. State Bank Of India Hindustan Petroleum Corpn. Ltd. Engineers India Ltd. AIA Engineering Ltd. Bosch Ltd. GAIL (India) Ltd. Bajaj Auto Ltd. Finolex Cables Mahanagar Gas Ltd Sanofi India Limited. India Cements Ltd. Tata Chemicals Ltd. Cholamandalam Investment And Finance Co. Ltd. Petronet LNG Ltd. Sun Tv Network Ltd. Nestle India Ltd. L&T Finance Holdings Ltd Welspun India Limited Sun Pharmaceutical Inds. Ltd. NBCC India Limited Cipla Ltd. Zee Entertainment Enterprises Ltd.	2.42 0.64 0.61 0.57 -0.04 95.29 4.06 3.61 3.59 3.35 2.98 2.82 2.77 2.72 2.59 2.49 2.48 2.47 2.44 2.20 2.06 2.02 2.01 1.98 1.87 1.70 1.68 1.67 1.59 1.58 1.59	Maruti Suzuki India Ltd. Nestle India Ltd. GAIL (India) Ltd. Larsen & Toubro Ltd. Rallis India Ltd. S.P. Apparels Limited Hindustan Unilever Ltd. Britannia Industries Ltd. Mahindra And Mahindra Ltd. Sun Pharmaceutical Inds. Ltd. Crisil Ltd. UPL Limited Sanofi India Limited. Exide Industries Ltd. Asian Paints Ltd. Gujarat State Fertilizers & Chemicals Ltd Cipla Ltd. Tata Chemicals Ltd. V-Mart Retail Ltd Tata Consultancy Services Ltd. Castrol India Limited Mahindra Holidays And Resorts India Ltd. AIA Engineering Ltd. Bharat Electronics Ltd. NBCC India Ltd. SKF India Ltd. Bajaj Auto Ltd. NIIT Technolgies Ltd Indraprastha Gas Ltd. Uvonderla Holidays Ltd Divis Laboratories Ltd. Grasim Industries Ltd. Aurobindo Pharma Ltd. Mahanagar Gas Ltd Unichem Laboratories Limited	4.08 3.56 3.47 3.45 3.41 2.64 2.56 2.52 2.49 2.31 2.31 2.13 2.03 2.00 1.98 1.97 1.81 1.68 1.52 1.47 1.46 1.43 1.41 1.40 1.32 1.32 1.28 1.27 1.26 1.24 1.20 1.17 1.16 1.12	DB Corp Ltd. Indian Oil Corpn. Ltd. Sonata Software Ltd Oil And Natural Gas Corpn. Ltd. Hindustan Zinc Ltd. NTPC Ltd. Hindustan Petroleum Corpn. Ltd. Gujarat Mineral Develpmenmt Corportaion NMDC Ltd ICICI Bank Ltd. Swaraj Engines Limited Deepak Fertilizers And Petrochemicals Corpn. Ltd. Lakshmi Vilas Bank Ltd. Gateway Distriparks Ltd. Hero Motocorp Limited SJVN Limited Castrol India Ltd. Credit Analysis And Research Ltd Indraprastha Medical Corporation Limited MMI, Deposits, CBLO & Others Clearing Corporation Of India Ltd. 2017 Birla Sun Life Mutual Fund UTI Mutual Fund LIC Mutual Fund	2.48 2.43 2.42 2.40 2.25 2.23 2.20 1.97 1.97 1.65 1.51 1.49 1.25 1.01 0.99 0.98 0.89 0.86 0.18 10.66 5.97 2.48 2.14 1.40

Annexure as on 31st January 2017

Figures in percentage(%)



Divis Asset Allegation Fund		Oil And Natural Gas Corpn. Ltd.	1.99	Equity	29.07
Birla Asset Allocation Fund		Kotak Mahindra Bank Ltd.	1.94	HDFC Bank Ltd.	2.60
Government Securities	19.00	Axis Bank Ltd.	1.92	ITC Ltd.	2.55
9.16% State Government Of Rajasthan 2028	13.44	State Bank Of India	1.81	Housing Development Finance Corpn. Ltd.	2.03
8.24% Government Of India 2033	2.86	Bharti Airtel Ltd.	1.72	Reliance Industries Ltd.	1.95
8.28% Government Of India 2032	2.19	Power Grid Corpn. Of India Ltd.	1.65	ICICI Bank Ltd.	1.83
7.88% Government Of India 2030	0.51	Asian Paints Ltd.	1.59	Larsen & Toubro Ltd.	1.77
Corporate Debt	9.36	Indusind Bank Ltd.	1.51	State Bank Of India	1.44
8.4% Power Grid Corpn. Of India Ltd. 2030 8.4% Nuclear Power Corpn. Of India Ltd. 2026	3.06	NTPC Ltd.	1.45	Infosys Ltd.	1.41 1.20
8.45% Housing Development Finance Corpn. Ltd.		Coal India Ltd Hero Motocorp Limited	1.43 1.42	Tata Motors Ltd. Kotak Mahindra Bank Ltd.	1.20
8.32% Power Grid Corpn. Of India Ltd. 2030	1.27	Bajaj Auto Ltd.	1.38	Maruti Suzuki India Ltd.	1.19
Equity	54.42	Dr. Reddys Laboratories Ltd.	1.36	GAIL (India) Ltd.	1.18
ITC Ltd. HDFC Bank Ltd.	4.05 3.53	Ultratech Cement Ltd.	1.35	Sun Pharmaceutical Inds. Ltd.	1.11
ICICI Bank Ltd.	3.16	Bharat Petroleum Corpn. Ltd.	1.27	Power Grid Corpn. Of India Ltd.	1.01
Infosys Ltd. Reliance Industries Ltd.	2.74 2.34	Lupin Ltd.	1.27	Grasim Industries Ltd.	0.92
Kotak Mahindra Bank Ltd. State Bank Of India	2.06 2.04	HCL Technologies Ltd.	1.24	Axis Bank Ltd.	0.89
Larsen & Toubro Ltd.	2.01	Tata Steel Ltd.	1.12	NTPC Ltd.	0.80
Housing Development Finance Corpn. Ltd. GAIL (India) Ltd.	1.80 1.74	Yes Bank Ltd.	1.06	Hindustan Petroleum Corpn. Ltd.	0.67
Maruti Suzúki India Ltd.	1.68	Cipla Ltd.	1.05	Mahindra And Mahindra Ltd. HCL Technologies Ltd.	0.63 0.59
Tata Motors Ltd. Bajaj Finance Ltd.	1.46 1.27	Grasim Industries Ltd.	1.02	Bajaj Auto Ltd.	0.39
Indian Oil Corpn. Ltd. Asian Paints Ltd.	1.16	Zee Entertainment Enterprises Ltd.	0.97	Cipla Ltd.	0.43
Mahindra And Mahindra Ltd.	1.16 1.09	Adani Ports And Special Economic Zone Ltd Hindalco Industries Ltd.	0.96 0.89	Hindustan Unilever Ltd.	0.32
Sun Pharmaceutical Inds. Ltd. Indusind Bank Ltd.	1.08 0.96		0.89	Tech Mahindra Ltd.	0.31
Hindustan Unilever Ltd.	0.93	Wipro Ltd. GAIL (India) Ltd.	0.81	Tata Consultancy Services Ltd.	0.31
Axis Bank Ltd. Cipla Ltd.	0.93 0.86	Tech Mahindra Ltd.	0.79	Bharti Airtel Ltd.	0.17
Nestle India Ltd.	0.79	Bosch Ltd.	0.68	6% Zee Telefilms 2022	0.07
NIIT Technolgies Ltd Bajaj Auto Ltd.	0.78 0.77	Eicher Motors Ltd.	0.67	MMI, Deposits, CBLO & Others	14.72
Tata Consultancy Services Ltd. HCL Technologies Ltd.	0.74 0.63	Ambuja Cements Ltd.	0.64	9% Corporation Bank 2018	3.93
Rallis India Ltd.	0.62	Tata Power Co. Ltd.	0.53	8.5% Bank Of Baroda 2018	3.58
Britannia Industries Ltd. Tata Chemicals Ltd.	0.62 0.59	ACC Ltd.	0.47	Birla Sun Life Mutual Fund	2.11
Blue Star Ltd.	0.59	Idea Cellular Ltd.	0.47	8.75% Bank Of India 2018	0.39
Zee Entertainment Enterprises Ltd. Exide Industries Ltd.	0.59 0.58	Bharat Heavy Electricals Ltd.	0.45	8.75% Corporation Bank 2018	0.39
Tata Steel Ltd.	0.58 0.56	Aurobindo Pharma Ltd.	0.45	8.75% Corporation Bank 2018	0.39
Divis Laboratories Ltd. Motherson Sumi Systems Ltd.	0.55	Tata Motors Ltd.	0.42	9% State Bank Of Bikaner And Jaipur 2018	0.20 3.73
Hindustan Petroleum Corpn. Ltd. Gujarat State Fertilizers & Chemicals Ltd	0.54 0.53	Bharti Infratel Ltd	0.39	Cash & Cash Equivalent	3.73
NTPC Ltd.	0.53	Bank Of Baroda	0.38	Birla Platinum Plus 2 Fund	
Pidilite Industries Ltd. Ambuja Cements Ltd.	0.52 0.47	MMI, Deposits, CBLO & Others	3.14		0.70
Glenmark Pharmaceuticals Ltd. Dabur India Ltd.	0.47 0.47	Clearing Corporation Of India Ltd. 2017 Reliance MF	1.35 0.94	Government Securities	3.70
Aurobindo Pharma Ltd.	0.44	UTI Mutual Fund	0.87 -0.01	5.69% Government Of India 2018 6.05% Government Of India 2019	1.46 0.83
UPL Limited Grasim Industries Ltd.	0.39 0.39	Cash & Cash Equivalent	-0.01	7.83% Government Of India 2019	0.83
Crisil Ltd.	0.37	Birla Platinum Plus 1 Fund		6.05% Government Of India 2019	0.52
Power Grid Corpn. Of India Ltd. NBCC India Limited	0.37 0.31	Government Securities	4.82	8.24% Government Of India 2018	0.19
Ashok Leyland Ltd.	0.30			Corporate Debt	
		8 24% Government Of India 2018		0.01,000.000	51.99
L&T Finance Holdings Ltd	0.28	8.24% Government Of India 2018 7.83% Government Of India 2018	2.66 2.15	NABARD 2019	6.30
L&T Finance Holdings Ltd ACC Ltd. Hindalco Industries Ltd.	0.28 0.26 0.25	7.83% Government Of India 2018	2.15	The second secon	
ACC Ltd. Hindalco Industries Ltd. Oil And Natural Gas Corpn. Ltd.	0.26 0.25 0.23	7.83% Government Of India 2018 5.69% Government Of India 2018	2.15 0.01	NABARD 2019 National Housing Bank 2018 9.7% Power Finance Corpn. Ltd. 2018 NABARD 2018	6.30 6.03 4.57 3.29
ACC Ltd. Hindalco Industries Ltd.	0.26 0.25 0.23 0.20	7.83% Government Of India 2018 5.69% Government Of India 2018 Corporate Debt	2.15 0.01 51.40	NABARD 2019 National Housing Bank 2018 9.7% Power Finance Corpn. Ltd. 2018	6.30 6.03 4.57
ACC Ltd. Hindalco Industries Ltd. Oil And Natural Gas Corpn. Ltd. Jubilant Foodworks Ltd. V-Mart Retail Ltd	0.26 0.25 0.23 0.20 0.08	7.83% Government Of India 2018 5.69% Government Of India 2018 Corporate Debt NABARD 2017	2.15 0.01 51.40 7.20	NABARD 2019 National Housing Bank 2018 9.7% Power Finance Corpn. Ltd. 2018 NABARD 2018 8.55% Indian Railway Finance Corpn. Ltd. 2019 8.93% Power Grid Corpn. Of India Ltd. 2018 7.57% Ultratech Cement Ltd. 2019	6.30 6.03 4.57 3.29 2.15 2.15 2.11
ACC Ltd. Hindalco Industries Ltd. Oil And Natural Gas Corpn. Ltd. Jubilant Foodworks Ltd. V-Mart Retail Ltd MMI, Deposits, CBLO & Others	0.26 0.25 0.23 0.20 0.08	7.83% Government Of India 2018 5.69% Government Of India 2018 Corporate Debt NABARD 2017 9.05% Sundaram Finance Ltd. 2018	2.15 0.01 51.40 7.20 5.99	NABARD 2019 National Housing Bank 2018 9.7% Power Finance Corpn. Ltd. 2018 NABARD 2018 8.55% Indian Railway Finance Corpn. Ltd. 2019 8.93% Power Grid Corpn. Of India Ltd. 2018 7.57% Ultratech Cement Ltd. 2019 9.35% Power Grid Corpn. Of India Ltd. 2018	6.30 6.03 4.57 3.29 2.15 2.15 2.11 1.83
ACC Ltd. Hindalco Industries Ltd. Oil And Natural Gas Corpn. Ltd. Jubilant Foodworks Ltd. V-Mart Retail Ltd MMI, Deposits, CBLO & Others Clearing Corporation Of India Ltd. 2017	0.26 0.25 0.23 0.20 0.08 17.22 9.29	7.83% Government Of India 2018 5.69% Government Of India 2018 Corporate Debt NABARD 2017 9.05% Sundaram Finance Ltd. 2018 9.3% Power Grid Corpn. Of India Ltd. 2018	2.15 0.01 51.40 7.20 5.99 5.79	NABARD 2019 National Housing Bank 2018 9.7% Power Finance Corpn. Ltd. 2018 NABARD 2018 8.55% Indian Railway Finance Corpn. Ltd. 2019 8.93% Power Grid Corpn. Of India Ltd. 2018 7.57% Ultratech Cement Ltd. 2019 9.35% Power Grid Corpn. Of India Ltd. 2018 9.43% Indian Railway Finance Corpn. Ltd. 2018 10.85% Rural Electrification Corpn. Ltd. 2018	6.30 6.03 4.57 3.29 2.15 2.15 2.11 1.83 1.74 1.67
ACC Ltd. Hindalco Industries Ltd. Oil And Natural Gas Corpn. Ltd. Jubilant Foodworks Ltd. V-Mart Retail Ltd MMI, Deposits, CBLO & Others Clearing Corporation Of India Ltd. 2017 ICICI Bank Ltd. 2017	0.26 0.25 0.23 0.20 0.08 17.22 9.29 3.44	7.83% Government Of India 2018 5.69% Government Of India 2018 Corporate Debt NABARD 2017 9.05% Sundaram Finance Ltd. 2018 9.3% Power Grid Corpn. Of India Ltd. 2018 9.43% Indian Railway Finance Corpn. Ltd. 2018	2.15 0.01 51.40 7.20 5.99 5.79 4.07	NABARD 2019 National Housing Bank 2018 9.7% Power Finance Corpn. Ltd. 2018 NABARD 2018 8.55% Indian Railway Finance Corpn. Ltd. 2019 8.93% Power Grid Corpn. Of India Ltd. 2018 7.57% Ultratech Cement Ltd. 2019 9.35% Power Grid Corpn. Of India Ltd. 2018 9.43% Indian Railway Finance Corpn. Ltd. 2018 10.85% Rural Electrification Corpn. Ltd. 2018 LIC Housing Finance Ltd. 2018	6.30 6.03 4.57 3.29 2.15 2.11 1.83 1.74 1.67
ACC Ltd. Hindalco Industries Ltd. Oil And Natural Gas Corpn. Ltd. Jubilant Foodworks Ltd. V-Mart Retail Ltd MMI, Deposits, CBLO & Others Clearing Corporation Of India Ltd. 2017 ICICI Bank Ltd. 2017 Reliance MF	0.26 0.25 0.23 0.20 0.08 17.22 9.29 3.44 1.66	7.83% Government Of India 2018 5.69% Government Of India 2018 Corporate Debt NABARD 2017 9.05% Sundaram Finance Ltd. 2018 9.3% Power Grid Corpn. Of India Ltd. 2018 9.43% Indian Railway Finance Corpn. Ltd. 2018 8.95% Power Finance Corpn. Ltd. 2018	2.15 0.01 51.40 7.20 5.99 5.79 4.07 3.62	NABARD 2019 National Housing Bank 2018 9.7% Power Finance Corpn. Ltd. 2018 NABARD 2018 8.55% Indian Railway Finance Corpn. Ltd. 2019 8.93% Power Grid Corpn. Of India Ltd. 2018 7.57% Ultratech Cement Ltd. 2019 9.35% Power Grid Corpn. Of India Ltd. 2018 9.43% Indian Railway Finance Corpn. Ltd. 2018 10.85% Rural Electrification Corpn. Ltd. 2018 LIC Housing Finance Ltd. 2018 9.81% Power Finance Corpn. Ltd. 2018 9.65% Housing Development Finance Corpn. Ltd.	6.30 6.03 4.57 3.29 2.15 2.15 2.11 1.83 1.74 1.67 1.46 1.30
ACC Ltd. Hindalco Industries Ltd. Oil And Natural Gas Corpn. Ltd. Jubilant Foodworks Ltd. V-Mart Retail Ltd MMI, Deposits, CBLO & Others Clearing Corporation Of India Ltd. 2017 ICICI Bank Ltd. 2017 Reliance MF UTI Mutual Fund	0.26 0.25 0.23 0.20 0.08 17.22 9.29 3.44 1.66 1.65	7.83% Government Of India 2018 5.69% Government Of India 2018 Corporate Debt NABARD 2017 9.05% Sundaram Finance Ltd. 2018 9.3% Power Grid Corpn. Of India Ltd. 2018 9.43% Indian Railway Finance Corpn. Ltd. 2018	2.15 0.01 51.40 7.20 5.99 5.79 4.07	NABARD 2019 National Housing Bank 2018 9.7% Power Finance Corpn. Ltd. 2018 NABARD 2018 8.55% Indian Railway Finance Corpn. Ltd. 2019 8.93% Power Grid Corpn. Of India Ltd. 2018 7.57% Ultratech Cement Ltd. 2019 9.35% Power Grid Corpn. Of India Ltd. 2018 9.43% Indian Railway Finance Corpn. Ltd. 2018 10.85% Rural Electrification Corpn. Ltd. 2018 LIC Housing Finance Ltd. 2018 9.81% Power Finance Corpn. Ltd. 2018 9.65% Housing Development Finance Corpn. Ltd. 10.6% Indian Railway Finance Corpn. Ltd. 2018	6.30 6.03 4.57 3.29 2.15 2.11 1.83 1.74 1.67 1.46 1.30 2019 1.14
ACC Ltd. Hindalco Industries Ltd. Oil And Natural Gas Corpn. Ltd. Jubilant Foodworks Ltd. V-Mart Retail Ltd MMI, Deposits, CBLO & Others Clearing Corporation Of India Ltd. 2017 ICICI Bank Ltd. 2017 Reliance MF	0.26 0.25 0.23 0.20 0.08 17.22 9.29 3.44 1.66	7.83% Government Of India 2018 5.69% Government Of India 2018 Corporate Debt NABARD 2017 9.05% Sundaram Finance Ltd. 2018 9.3% Power Grid Corpn. Of India Ltd. 2018 9.43% Indian Railway Finance Corpn. Ltd. 2018 8.95% Power Finance Corpn. Ltd. 2018	2.15 0.01 51.40 7.20 5.99 5.79 4.07 3.62 3.61	NABARD 2019 National Housing Bank 2018 9.7% Power Finance Corpn. Ltd. 2018 NABARD 2018 8.55% Indian Railway Finance Corpn. Ltd. 2019 8.93% Power Grid Corpn. Of India Ltd. 2018 7.57% Ultratech Cement Ltd. 2019 9.35% Power Grid Corpn. Of India Ltd. 2018 9.43% Indian Railway Finance Corpn. Ltd. 2018 9.43% Indian Railway Finance Corpn. Ltd. 2018 10.85% Rural Electrification Corpn. Ltd. 2018 LIC Housing Finance Ltd. 2018 9.81% Power Finance Corpn. Ltd. 2018 9.65% Housing Development Finance Corpn. Ltd. 2018 9.63% Export Import Bank Of India 2018 9.63% LIC Housing Finance Ltd. 2019	6.30 6.03 4.57 3.29 2.15 2.15 2.11 1.83 1.74 1.67 1.46 1.30 2019 1.14 1.10 1.09
ACC Ltd. Hindalco Industries Ltd. Oil And Natural Gas Corpn. Ltd. Jubilant Foodworks Ltd. V-Mart Retail Ltd MMI, Deposits, CBLO & Others Clearing Corporation Of India Ltd. 2017 ICICI Bank Ltd. 2017 Reliance MF UTI Mutual Fund Birla Sun Life Mutual Fund	0.26 0.25 0.23 0.20 0.08 17.22 9.29 3.44 1.66 1.65 0.40	7.83% Government Of India 2018 5.69% Government Of India 2018 Corporate Debt NABARD 2017 9.05% Sundaram Finance Ltd. 2018 9.3% Power Grid Corpn. Of India Ltd. 2018 9.43% Indian Railway Finance Corpn. Ltd. 2018 8.95% Power Finance Corpn. Ltd. 2018 8.3% NABARD 2018	2.15 0.01 51.40 7.20 5.99 5.79 4.07 3.62 3.61	NABARD 2019 National Housing Bank 2018 9.7% Power Finance Corpn. Ltd. 2018 NABARD 2018 8.55% Indian Railway Finance Corpn. Ltd. 2019 8.93% Power Grid Corpn. Of India Ltd. 2018 7.57% Ultratech Cement Ltd. 2019 9.35% Power Grid Corpn. Of India Ltd. 2018 9.43% Indian Railway Finance Corpn. Ltd. 2018 9.43% Indian Railway Finance Corpn. Ltd. 2018 LIC Housing Finance Ltd. 2018 9.81% Power Finance Corpn. Ltd. 2018 9.81% Power Finance Corpn. Ltd. 2018 9.65% Housing Development Finance Corpn. Ltd. 10.6% Indian Railway Finance Corpn. Ltd. 2018 9.63% Export Import Bank Of India 2018 9.63% LIC Housing Finance Ltd. 2019 8.8% Power Grid Corpn. Of India Ltd. 2018	6.30 6.03 4.57 3.29 2.15 2.11 1.83 1.74 1.67 1.46 1.30 2019 1.14 1.10 1.09
ACC Ltd. Hindalco Industries Ltd. Oil And Natural Gas Corpn. Ltd. Jubilant Foodworks Ltd. V-Mart Retail Ltd MMI, Deposits, CBLO & Others Clearing Corporation Of India Ltd. 2017 ICICI Bank Ltd. 2017 Reliance MF UTI Mutual Fund Birla Sun Life Mutual Fund Cash & Cash Equivalent	0.26 0.25 0.23 0.20 0.08 17.22 9.29 3.44 1.66 1.65 0.40 0.79	7.83% Government Of India 2018 5.69% Government Of India 2018 Corporate Debt NABARD 2017 9.05% Sundaram Finance Ltd. 2018 9.3% Power Grid Corpn. Of India Ltd. 2018 9.43% Indian Railway Finance Corpn. Ltd. 2018 8.95% Power Finance Corpn. Ltd. 2018 8.3% NABARD 2018 9.18% Housing Development Finance Corpn. Ltd.	2.15 0.01 51.40 7.20 5.99 5.79 4.07 3.62 3.61	NABARD 2019 National Housing Bank 2018 9.7% Power Finance Corpn. Ltd. 2018 NABARD 2018 8.55% Indian Railway Finance Corpn. Ltd. 2019 8.93% Power Grid Corpn. Of India Ltd. 2018 7.57% Ultratech Cement Ltd. 2019 9.35% Power Grid Corpn. Of India Ltd. 2018 9.43% Indian Railway Finance Corpn. Ltd. 2018 9.43% Indian Railway Finance Corpn. Ltd. 2018 10.85% Rural Electrification Corpn. Ltd. 2018 11. Housing Finance Ltd. 2018 9.81% Power Finance Corpn. Ltd. 2018 9.65% Housing Development Finance Corpn. Ltd. 2018 9.63% Export Import Bank Of India 2018 9.63% LIC Housing Finance Ltd. 2019 8.8% Power Grid Corpn. Of India Ltd. 2018 8.49% NHPC Ltd. 2018 8.49% Axis Finance Limited 2019	6.30 6.03 4.57 3.29 2.15 2.15 2.11 1.83 1.74 1.67 1.46 1.30 2019 1.14 1.10 1.09 1.08 1.07
ACC Ltd. Hindalco Industries Ltd. Oil And Natural Gas Corpn. Ltd. Jubilant Foodworks Ltd. V-Mart Retail Ltd MMI, Deposits, CBLO & Others Clearing Corporation Of India Ltd. 2017 ICICI Bank Ltd. 2017 Reliance MF UTI Mutual Fund Birla Sun Life Mutual Fund	0.26 0.25 0.23 0.20 0.08 17.22 9.29 3.44 1.66 1.65 0.40 0.79	7.83% Government Of India 2018 5.69% Government Of India 2018 Corporate Debt NABARD 2017 9.05% Sundaram Finance Ltd. 2018 9.3% Power Grid Corpn. Of India Ltd. 2018 9.43% Indian Railway Finance Corpn. Ltd. 2018 8.95% Power Finance Corpn. Ltd. 2018 8.3% NABARD 2018 9.18% Housing Development Finance Corpn. Ltd. 8.71% HDB Financial Services Ltd 2018	2.15 0.01 51.40 7.20 5.99 5.79 4.07 3.62 3.61 . 2018 3.48 2.00	NABARD 2019 National Housing Bank 2018 9.7% Power Finance Corpn. Ltd. 2018 NABARD 2018 8.55% Indian Railway Finance Corpn. Ltd. 2019 8.93% Power Grid Corpn. Of India Ltd. 2018 7.57% Ultratech Cement Ltd. 2019 9.35% Power Grid Corpn. Of India Ltd. 2018 9.43% Indian Railway Finance Corpn. Ltd. 2018 9.43% Indian Railway Finance Corpn. Ltd. 2018 LIC Housing Finance Ltd. 2018 9.81% Power Finance Corpn. Ltd. 2018 9.65% Housing Development Finance Corpn. Ltd. 10.6% Indian Railway Finance Corpn. Ltd. 2018 9.63% Export Import Bank Of India 2018 9.63% LIC Housing Finance Ltd. 2019 8.8% Power Grid Corpn. Of India Ltd. 2018 8.49% NHPC Ltd. 2018 8.85% Axis Finance Limited 2019 8.71% HDB Financial Services Ltd. 2018	6.30 6.03 4.57 3.29 2.15 2.11 1.83 1.74 1.67 1.46 1.30 2019 1.14 1.10 1.09 1.08 1.07 1.07
ACC Ltd. Hindalco Industries Ltd. Oil And Natural Gas Corpn. Ltd. Jubilant Foodworks Ltd. V-Mart Retail Ltd MMI, Deposits, CBLO & Others Clearing Corporation Of India Ltd. 2017 ICICI Bank Ltd. 2017 Reliance MF UTI Mutual Fund Birla Sun Life Mutual Fund Cash & Cash Equivalent	0.26 0.25 0.23 0.20 0.08 17.22 9.29 3.44 1.66 1.65 0.40 0.79	7.83% Government Of India 2018 5.69% Government Of India 2018 Corporate Debt NABARD 2017 9.05% Sundaram Finance Ltd. 2018 9.3% Power Grid Corpn. Of India Ltd. 2018 9.43% Indian Railway Finance Corpn. Ltd. 2018 8.95% Power Finance Corpn. Ltd. 2018 8.39 NABARD 2018 9.18% Housing Development Finance Corpn. Ltd 8.71% HDB Financial Services Ltd 2018 8.39% Gruh Finance Ltd. 2018	2.15 0.01 51.40 7.20 5.99 5.79 4.07 3.62 3.61 . 2018 3.48 2.00 2.00	NABARD 2019 National Housing Bank 2018 9.7% Power Finance Corpn. Ltd. 2018 NABARD 2018 8.55% Indian Railway Finance Corpn. Ltd. 2019 8.93% Power Grid Corpn. Of India Ltd. 2018 7.57% Ultratech Cement Ltd. 2019 9.35% Power Grid Corpn. Of India Ltd. 2018 9.43% Indian Railway Finance Corpn. Ltd. 2018 10.85% Rural Electrification Corpn. Ltd. 2018 LIC Housing Finance Ltd. 2018 9.81% Power Finance Corpn. Ltd. 2018 9.65% Housing Development Finance Corpn. Ltd. 2018 9.63% Export Import Bank Of India 2018 9.63% LIC Housing Finance Ltd. 2019 8.8% Power Grid Corpn. Of India Ltd. 2018 8.49% NHPC Ltd. 2018 8.85% Axis Finance Limited 2019 8.71% HDB Financial Services Ltd 2018 8.39% Housing Development Finance Corpn. Ltd. 8.5% HDB Financial Services Ltd 2018	6.30 6.03 4.57 3.29 2.15 2.15 2.11 1.83 1.74 1.67 1.46 1.30 2019 1.14 1.10 1.09 1.08 1.07 1.06 1.06 2019 1.05 1.05
ACC Ltd. Hindalco Industries Ltd. Oil And Natural Gas Corpn. Ltd. Jubilant Foodworks Ltd. V-Mart Retail Ltd MMI, Deposits, CBLO & Others Clearing Corporation Of India Ltd. 2017 ICICI Bank Ltd. 2017 Reliance MF UTI Mutual Fund Birla Sun Life Mutual Fund Cash & Cash Equivalent	0.26 0.25 0.23 0.20 0.08 17.22 9.29 3.44 1.66 1.65 0.40 0.79	7.83% Government Of India 2018 5.69% Government Of India 2018 Corporate Debt NABARD 2017 9.05% Sundaram Finance Ltd. 2018 9.3% Power Grid Corpn. Of India Ltd. 2018 9.43% Indian Railway Finance Corpn. Ltd. 2018 8.95% Power Finance Corpn. Ltd. 2018 8.3% NABARD 2018 9.18% Housing Development Finance Corpn. Ltd 8.71% HDB Financial Services Ltd 2018 8.39% Gruh Finance Ltd. 2018 8.96% Hero Fincorp Ltd 2018	2.15 0.01 51.40 7.20 5.99 5.79 4.07 3.62 3.61 2018 3.48 2.00 2.00 1.99	NABARD 2019 National Housing Bank 2018 9.7% Power Finance Corpn. Ltd. 2018 NABARD 2018 8.55% Indian Railway Finance Corpn. Ltd. 2019 8.93% Power Grid Corpn. Of India Ltd. 2018 7.57% Ultratech Cement Ltd. 2019 9.35% Power Grid Corpn. Of India Ltd. 2018 9.43% Indian Railway Finance Corpn. Ltd. 2018 9.43% Indian Railway Finance Corpn. Ltd. 2018 10.85% Rural Electrification Corpn. Ltd. 2018 11. Housing Finance Ltd. 2018 9.81% Power Finance Corpn. Ltd. 2018 9.85% Housing Development Finance Corpn. Ltd. 2018 9.63% Export Import Bank Of India 2018 9.63% LIC Housing Finance Ltd. 2019 8.8% Power Grid Corpn. Of India Ltd. 2018 9.63% Axis Finance Limited 2019 8.71% HDB Financial Services Ltd 2018 8.39% Housing Development Finance Corpn. Ltd. 8.39% Housing Development Finance Corpn. Ltd. 8.5% HDB Financial Services Ltd 2018 11.25% Power Finance Corpn. Ltd. 2018	6.30 6.03 4.57 3.29 2.15 2.15 2.11 1.83 1.74 1.67 1.46 1.30 2019 1.14 1.10 1.09 1.08 1.07 1.07 1.06 1.06
ACC Ltd. Hindalco Industries Ltd. Oil And Natural Gas Corpn. Ltd. Jubilant Foodworks Ltd. V-Mart Retail Ltd MMI, Deposits, CBLO & Others Clearing Corporation Of India Ltd. 2017 ICICI Bank Ltd. 2017 Reliance MF UTI Mutual Fund Birla Sun Life Mutual Fund Cash & Cash Equivalent Birla Capped Nifty Index Fund Equity	0.26 0.25 0.23 0.20 0.08 17.22 9.29 3.44 1.66 1.65 0.40 0.79	7.83% Government Of India 2018 5.69% Government Of India 2018 Corporate Debt NABARD 2017 9.05% Sundaram Finance Ltd. 2018 9.3% Power Grid Corpn. Of India Ltd. 2018 9.43% Indian Railway Finance Corpn. Ltd. 2018 8.95% Power Finance Corpn. Ltd. 2018 8.3% NABARD 2018 9.18% Housing Development Finance Corpn. Ltd 8.71% HDB Financial Services Ltd 2018 8.39% Gruh Finance Ltd. 2018 8.96% Hero Fincorp Ltd 2018 8.34% LIC Housing Finance Ltd. 2018	2.15 0.01 51.40 7.20 5.99 5.79 4.07 3.62 3.61 2018 3.48 2.00 2.00 1.99 1.99	NABARD 2019 National Housing Bank 2018 9.7% Power Finance Corpn. Ltd. 2018 NABARD 2018 8.55% Indian Railway Finance Corpn. Ltd. 2019 8.93% Power Grid Corpn. Of India Ltd. 2018 7.57% Ultratech Cement Ltd. 2019 9.35% Power Grid Corpn. Of India Ltd. 2018 9.43% Indian Railway Finance Corpn. Ltd. 2018 10.85% Rural Electrification Corpn. Ltd. 2018 LIC Housing Finance Ltd. 2018 9.81% Power Finance Corpn. Ltd. 2018 9.65% Housing Development Finance Corpn. Ltd. 10.6% Indian Railway Finance Corpn. Ltd. 2018 9.63% Export Import Bank Of India 2018 9.63% LIC Housing Finance Ltd. 2019 8.8% Power Grid Corpn. Of India Ltd. 2018 8.49% NHPC Ltd. 2018 8.85% Axis Finance Limited 2019 9.71% HDB Financial Services Ltd 2018 11.25% Power Finance Corpn. Ltd. 2018 11.25% Power Finance Corpn. Ltd. 2018 9% Export Import Bank Of India 2019 9.15% Larsen & Toubro Ltd. 2019	6.30 6.03 4.57 3.29 2.15 2.15 2.11 1.83 1.74 1.67 1.46 1.30 2019 1.14 1.10 1.09 1.08 1.07 1.07 1.06 1.06 2019 1.05 0.96 0.87 0.80
ACC Ltd. Hindalco Industries Ltd. Oil And Natural Gas Corpn. Ltd. Jubilant Foodworks Ltd. V-Mart Retail Ltd MMI, Deposits, CBLO & Others Clearing Corporation Of India Ltd. 2017 ICICI Bank Ltd. 2017 Reliance MF UTI Mutual Fund Birla Sun Life Mutual Fund Cash & Cash Equivalent Birla Capped Nifty Index Func Equity ITC Ltd.	0.26 0.25 0.23 0.20 0.08 17.22 9.29 3.44 1.66 1.65 0.40 0.79	7.83% Government Of India 2018 5.69% Government Of India 2018 Corporate Debt NABARD 2017 9.05% Sundaram Finance Ltd. 2018 9.3% Power Grid Corpn. Of India Ltd. 2018 9.43% Indian Railway Finance Corpn. Ltd. 2018 8.95% Power Finance Corpn. Ltd. 2018 8.3% NABARD 2018 9.18% Housing Development Finance Corpn. Ltd. 2018 8.71% HDB Financial Services Ltd 2018 8.39% Gruh Finance Ltd. 2018 8.96% Hero Fincorp Ltd 2018 8.34% LIC Housing Finance Ltd. 2018 11.25% Power Finance Corpn. Ltd. 2018 10.85% Rural Electrification Corpn. Ltd. 2018	2.15 0.01 51.40 7.20 5.99 5.79 4.07 3.62 3.61 . 2018 3.48 2.00 2.00 1.99 1.99 1.90	NABARD 2019 National Housing Bank 2018 9.7% Power Finance Corpn. Ltd. 2018 NABARD 2018 8.55% Indian Railway Finance Corpn. Ltd. 2019 8.93% Power Grid Corpn. Of India Ltd. 2018 7.57% Ultratech Cement Ltd. 2019 9.35% Power Grid Corpn. Of India Ltd. 2018 9.43% Indian Railway Finance Corpn. Ltd. 2018 9.43% Indian Railway Finance Corpn. Ltd. 2018 10.85% Rural Electrification Corpn. Ltd. 2018 11.0 Housing Finance Ltd. 2018 9.81% Power Finance Corpn. Ltd. 2018 9.65% Housing Development Finance Corpn. Ltd. 2018 9.63% Export Import Bank Of India 2018 9.63% LIC Housing Finance Ltd. 2019 8.89 Power Grid Corpn. Of India Ltd. 2018 8.49% NHPC Ltd. 2018 8.49% NHPC Ltd. 2018 8.39% Housing Development Finance Corpn. Ltd. 8.39% Housing Development Finance Corpn. Ltd. 8.39% Housing Development Finance Corpn. Ltd. 8.5% HDB Financial Services Ltd 2018 11.25% Power Finance Corpn. Ltd. 2018 9% Export Import Bank Of India 2019 9.15% Larsen & Toubro Ltd. 2019 NABARD 2019	6.30 6.03 4.57 3.29 2.15 2.15 2.11 1.83 1.74 1.67 1.46 1.30 2019 1.14 1.10 1.09 1.08 1.07 1.07 1.06 2019 1.05 0.87 0.87 0.80 0.71
ACC Ltd. Hindalco Industries Ltd. Oil And Natural Gas Corpn. Ltd. Jubilant Foodworks Ltd. V-Mart Retail Ltd MMI, Deposits, CBLO & Others Clearing Corporation Of India Ltd. 2017 ICICI Bank Ltd. 2017 Reliance MF UTI Mutual Fund Birla Sun Life Mutual Fund Cash & Cash Equivalent Birla Capped Nifty Index Fund Equity ITC Ltd. HDFC Bank Ltd.	0.26 0.25 0.23 0.20 0.08 17.22 9.29 3.44 1.66 1.65 0.40 0.79 96.86 7.97 6.29	7.83% Government Of India 2018 5.69% Government Of India 2018 Corporate Debt NABARD 2017 9.05% Sundaram Finance Ltd. 2018 9.3% Power Grid Corpn. Of India Ltd. 2018 9.43% Indian Railway Finance Corpn. Ltd. 2018 8.95% Power Finance Corpn. Ltd. 2018 8.3% NABARD 2018 9.18% Housing Development Finance Corpn. Ltd. 2018 8.71% HDB Financial Services Ltd 2018 8.39% Gruh Finance Ltd. 2018 8.96% Hero Fincorp Ltd 2018 8.34% LIC Housing Finance Ltd. 2018 11.25% Power Finance Corpn. Ltd. 2018 10.85% Rural Electrification Corpn. Ltd. 2018 9.81% Power Finance Corpn. Ltd. 2018	2.15 0.01 51.40 7.20 5.99 5.79 4.07 3.62 3.61 . 2018 3.48 2.00 2.00 1.99 1.99 1.90 1.42 0.99	NABARD 2019 National Housing Bank 2018 9.7% Power Finance Corpn. Ltd. 2018 NABARD 2018 8.55% Indian Railway Finance Corpn. Ltd. 2019 8.93% Power Grid Corpn. Of India Ltd. 2018 7.57% Ultratech Cement Ltd. 2019 9.35% Power Grid Corpn. Of India Ltd. 2018 9.43% Indian Railway Finance Corpn. Ltd. 2018 10.85% Rural Electrification Corpn. Ltd. 2018 LIC Housing Finance Ltd. 2018 9.81% Power Finance Corpn. Ltd. 2018 9.65% Housing Development Finance Corpn. Ltd. 10.6% Indian Railway Finance Corpn. Ltd. 2018 9.63% Export Import Bank Of India 2018 9.63% LIC Housing Finance Ltd. 2019 8.8% Power Grid Corpn. Of India Ltd. 2018 8.49% NHPC Ltd. 2018 8.85% Axis Finance Limited 2019 9.71% HDB Financial Services Ltd 2018 11.25% Power Finance Corpn. Ltd. 2018 11.25% Power Finance Corpn. Ltd. 2018 9% Export Import Bank Of India 2019 9.15% Larsen & Toubro Ltd. 2019	6.30 6.03 4.57 3.29 2.15 2.11 1.83 1.74 1.67 1.46 1.30 2019 1.14 1.10 1.09 1.08 1.07 1.06 2019 1.05 0.96 0.87 0.80 0.71
ACC Ltd. Hindalco Industries Ltd. Oil And Natural Gas Corpn. Ltd. Jubilant Foodworks Ltd. V-Mart Retail Ltd MMI, Deposits, CBLO & Others Clearing Corporation Of India Ltd. 2017 ICICI Bank Ltd. 2017 Reliance MF UTI Mutual Fund Birla Sun Life Mutual Fund Cash & Cash Equivalent Birla Capped Nifty Index Fund Equity ITC Ltd. HDFC Bank Ltd. Reliance Industries Ltd.	0.26 0.25 0.23 0.20 0.08 17.22 9.29 3.44 1.66 1.65 0.40 0.79 96.86 7.97 6.29 6.27	7.83% Government Of India 2018 5.69% Government Of India 2018 Corporate Debt NABARD 2017 9.05% Sundaram Finance Ltd. 2018 9.3% Power Grid Corpn. Of India Ltd. 2018 9.43% Indian Railway Finance Corpn. Ltd. 2018 8.95% Power Finance Corpn. Ltd. 2018 8.3% NABARD 2018 9.18% Housing Development Finance Corpn. Ltd. 8.71% HDB Financial Services Ltd 2018 8.39% Gruh Finance Ltd. 2018 8.96% Hero Fincorp Ltd 2018 8.34% LIC Housing Finance Ltd. 2018 11.25% Power Finance Corpn. Ltd. 2018 11.85% Rural Electrification Corpn. Ltd. 2018 9.81% Power Finance Corpn. Ltd. 2018 NABARD 2018	2.15 0.01 51.40 7.20 5.99 5.79 4.07 3.62 3.61 . 2018 3.48 2.00 2.00 1.99 1.99 1.90 1.42 0.99 0.81	NABARD 2019 National Housing Bank 2018 9.7% Power Finance Corpn. Ltd. 2018 NABARD 2018 8.55% Indian Railway Finance Corpn. Ltd. 2019 8.93% Power Grid Corpn. Of India Ltd. 2018 7.57% Ultratech Cement Ltd. 2019 9.35% Power Grid Corpn. Of India Ltd. 2018 9.43% Indian Railway Finance Corpn. Ltd. 2018 10.85% Rural Electrification Corpn. Ltd. 2018 LIC Housing Finance Ltd. 2018 9.81% Power Finance Corpn. Ltd. 2018 9.65% Housing Development Finance Corpn. Ltd. 2018 9.63% Export Import Bank Of India 2018 9.63% Export Import Bank Of India 2018 9.63% LIC Housing Finance Ltd. 2019 8.8% Power Grid Corpn. Of India Ltd. 2018 8.49% NHPC Ltd. 2018 8.39% Axis Finance Limited 2019 8.71% HDB Financial Services Ltd 2018 8.39% Housing Development Finance Corpn. Ltd. 8.5% Axis Finance Limited 2019 9.75% Power Finance Corpn. Ltd. 2018 9% Export Import Bank Of India 2019 9.15% Larsen & Toubro Ltd. 2019 9.25% Power Grid Corpn. Of India Ltd. 2018 9.25% Power Grid Corpn. Of India Ltd. 2018 9.25% Power Grid Corpn. Of India Ltd. 2018 9.88 Housing Development Finance Corpn. Ltd. 9.63% Rural Electrification Corpn. Ltd. 2019	6.30 6.03 4.57 3.29 2.15 2.15 2.11 1.83 1.74 1.67 1.46 1.30 2019 1.14 1.10 1.09 1.08 1.07 1.06 2019 1.05 0.96 0.87 0.80 0.71 0.65 2018 0.53 0.39
ACC Ltd. Hindalco Industries Ltd. Oil And Natural Gas Corpn. Ltd. Jubilant Foodworks Ltd. V-Mart Retail Ltd MMI, Deposits, CBLO & Others Clearing Corporation Of India Ltd. 2017 ICICI Bank Ltd. 2017 Reliance MF UTI Mutual Fund Birla Sun Life Mutual Fund Cash & Cash Equivalent Birla Capped Nifty Index Fund Equity ITC Ltd. HDFC Bank Ltd. Reliance Industries Ltd. Housing Development Finance Corpn. Ltd.	0.26 0.25 0.23 0.20 0.08 17.22 9.29 3.44 1.66 1.65 0.40 0.79 96.86 7.97 6.29 6.27 5.31 5.12 4.31	7.83% Government Of India 2018 5.69% Government Of India 2018 Corporate Debt NABARD 2017 9.05% Sundaram Finance Ltd. 2018 9.3% Power Grid Corpn. Of India Ltd. 2018 9.43% Indian Railway Finance Corpn. Ltd. 2018 8.95% Power Finance Corpn. Ltd. 2018 8.3% NABARD 2018 9.18% Housing Development Finance Corpn. Ltd 8.71% HDB Financial Services Ltd 2018 8.39% Gruh Finance Ltd. 2018 8.96% Hero Fincorp Ltd 2018 8.34% LIC Housing Finance Ltd. 2018 11.25% Power Finance Corpn. Ltd. 2018 11.25% Power Finance Corpn. Ltd. 2018 9.81% Power Finance Corpn. Ltd. 2018 NABARD 2018 8.6% LIC Housing Finance Ltd. 2018	2.15 0.01 51.40 7.20 5.99 5.79 4.07 3.62 3.61 . 2018 3.48 2.00 2.00 1.99 1.99 1.90 1.42 0.99 0.81 0.80	NABARD 2019 National Housing Bank 2018 9.7% Power Finance Corpn. Ltd. 2018 NABARD 2018 8.55% Indian Railway Finance Corpn. Ltd. 2019 8.93% Power Grid Corpn. Of India Ltd. 2018 7.57% Ultratech Cement Ltd. 2019 9.35% Power Grid Corpn. Of India Ltd. 2018 9.43% Indian Railway Finance Corpn. Ltd. 2018 9.43% Indian Railway Finance Corpn. Ltd. 2018 10.85% Rural Electrification Corpn. Ltd. 2018 LIC Housing Finance Ltd. 2018 9.81% Power Finance Corpn. Ltd. 2018 9.65% Housing Development Finance Corpn. Ltd. 2018 9.63% Export Import Bank Of India 2018 9.63% Export Import Bank Of India 2018 9.63% LIC Housing Finance Ltd. 2019 8.8% Power Grid Corpn. Of India Ltd. 2018 8.49% NHPC Ltd. 2018 8.85% Axis Finance Limited 2019 8.71% HDB Financial Services Ltd 2018 1.25% Power Finance Corpn. Ltd. 2018 11.25% Power Finance Corpn. Ltd. 2019 9.15% Larsen & Toubro Ltd. 2019 9.15% Larsen & Toubro Ltd. 2019 9.25% Power Grid Corpn. Of India Ltd. 2018 9.25% Power Grid Corpn. Of India Ltd. 2018 9.18% Housing Development Finance Corpn. Ltd.	6.30 6.03 4.57 3.29 2.15 2.15 2.11 1.83 1.74 1.67 1.46 1.30 2019 1.14 1.10 1.09 1.08 1.07 1.07 1.06 2019 1.05 0.96 0.87 0.87 0.80 0.71 0.65 2018 0.53
ACC Ltd. Hindalco Industries Ltd. Oil And Natural Gas Corpn. Ltd. Jubilant Foodworks Ltd. V-Mart Retail Ltd MMI, Deposits, CBLO & Others Clearing Corporation Of India Ltd. 2017 ICICI Bank Ltd. 2017 Reliance MF UTI Mutual Fund Birla Sun Life Mutual Fund Cash & Cash Equivalent Birla Capped Nifty Index Fund Equity ITC Ltd. HDFC Bank Ltd. Reliance Industries Ltd. Housing Development Finance Corpn. Ltd. Infosys Ltd. Larsen & Toubro Ltd. ICICI Bank Ltd.	0.26 0.25 0.23 0.20 0.08 17.22 9.29 3.44 1.66 1.65 0.40 0.79 96.86 7.97 6.29 6.27 5.31 5.12 4.31 3.87	7.83% Government Of India 2018 5.69% Government Of India 2018 Corporate Debt NABARD 2017 9.05% Sundaram Finance Ltd. 2018 9.3% Power Grid Corpn. Of India Ltd. 2018 9.43% Indian Railway Finance Corpn. Ltd. 2018 8.95% Power Finance Corpn. Ltd. 2018 8.3% NABARD 2018 9.18% Housing Development Finance Corpn. Ltd 8.71% HDB Financial Services Ltd 2018 8.39% Gruh Finance Ltd. 2018 8.39% Hero Fincorp Ltd 2018 8.34% LIC Housing Finance Ltd. 2018 11.25% Power Finance Corpn. Ltd. 2018 11.25% Power Finance Corpn. Ltd. 2018 10.85% Rural Electrification Corpn. Ltd. 2018 9.81% Power Finance Corpn. Ltd. 2018 NABARD 2018 8.6% LIC Housing Finance Ltd. 2018 8.6% LIC Housing Finance Ltd. 2018	2.15 0.01 51.40 7.20 5.99 5.79 4.07 3.62 3.61 2018 3.48 2.00 2.00 1.99 1.99 1.90 1.42 0.99 0.81 0.80	NABARD 2019 National Housing Bank 2018 9.7% Power Finance Corpn. Ltd. 2018 NABARD 2018 8.55% Indian Railway Finance Corpn. Ltd. 2019 8.93% Power Grid Corpn. Of India Ltd. 2018 7.57% Ultratech Cement Ltd. 2019 9.35% Power Grid Corpn. Of India Ltd. 2018 9.43% Indian Railway Finance Corpn. Ltd. 2018 10.85% Rural Electrification Corpn. Ltd. 2018 LIC Housing Finance Ltd. 2018 9.81% Power Finance Corpn. Ltd. 2018 9.65% Housing Development Finance Corpn. Ltd. 2018 9.63% Export Import Bank Of India 2018 9.63% Export Import Bank Of India 2018 9.63% LIC Housing Finance Ltd. 2019 8.8% Power Grid Corpn. Of India Ltd. 2018 8.85% Axis Finance Limited 2019 8.71% HDB Financial Services Ltd 2018 8.39% Housing Development Finance Corpn. Ltd. 8.5% HDB Financial Services Ltd 2018 11.25% Power Finance Corpn. Ltd. 2018 9% Export Import Bank Of India 2019 9.15% Larsen & Toubro Ltd. 2019 9.25% Power Grid Corpn. Of India Ltd. 2018 9.18% Housing Development Finance Corpn. Ltd. 9.63% Rural Electrification Corpn. Ltd. 2019 9.25% Power Grid Corpn. Of India Ltd. 2019 9.38% Power Grid Corpn. Of India Ltd. 2019 9.39% Power Grid Corpn. Of India Ltd. 2019 9.39% Power Grid Corpn. Of India Ltd. 2019 9.39% Power Grid Corpn. Of India Ltd. 2019 9.39% Power Grid Corpn. Of India Ltd. 2019	6.30 6.03 4.57 3.29 2.15 2.15 2.11 1.83 1.74 1.67 1.46 1.30 2019 1.14 1.10 1.09 1.08 1.07 1.07 1.06 0.87 0.80 0.71 0.65 0.87 0.80 0.71 0.65 0.30 0.30 0.30 0.30 0.30 0.30 0.30
ACC Ltd. Hindalco Industries Ltd. Oil And Natural Gas Corpn. Ltd. Jubilant Foodworks Ltd. V-Mart Retail Ltd MMI, Deposits, CBLO & Others Clearing Corporation Of India Ltd. 2017 ICICI Bank Ltd. 2017 Reliance MF UTI Mutual Fund Birla Sun Life Mutual Fund Cash & Cash Equivalent Birla Capped Nifty Index Fund Equity ITC Ltd. HDFC Bank Ltd. Reliance Industries Ltd. Housing Development Finance Corpn. Ltd. Infosys Ltd. Larsen & Toubro Ltd. ICICI Bank Ltd. Tata Motors Ltd.	0.26 0.25 0.23 0.20 0.08 17.22 9.29 3.44 1.66 1.65 0.40 0.79 96.86 7.97 6.29 6.27 5.31 5.12 4.31 3.87 3.67	7.83% Government Of India 2018 5.69% Government Of India 2018 Corporate Debt NABARD 2017 9.05% Sundaram Finance Ltd. 2018 9.3% Power Grid Corpn. Of India Ltd. 2018 9.43% Indian Railway Finance Corpn. Ltd. 2018 8.95% Power Finance Corpn. Ltd. 2018 8.3% NABARD 2018 9.18% Housing Development Finance Corpn. Ltd 8.71% HDB Financial Services Ltd 2018 8.39% Gruh Finance Ltd. 2018 8.39% Hero Fincorp Ltd 2018 8.34% LIC Housing Finance Ltd. 2018 11.25% Power Finance Corpn. Ltd. 2018 10.85% Rural Electrification Corpn. Ltd. 2018 9.81% Power Finance Corpn. Ltd. 2018 NABARD 2018 8.6% LIC Housing Finance Ltd. 2018 8.6% LIC Housing Finance Ltd. 2018 8.58% Housing Development Finance Corpn. Ltd. 2018	2.15 0.01 51.40 7.20 5.99 5.79 4.07 3.62 3.61 2018 3.48 2.00 2.00 1.99 1.99 1.90 1.42 0.99 0.81 0.80 . 2018 0.80 0.75	NABARD 2019 National Housing Bank 2018 9.7% Power Finance Corpn. Ltd. 2018 NABARD 2018 8.55% Indian Railway Finance Corpn. Ltd. 2019 8.93% Power Grid Corpn. Of India Ltd. 2018 7.57% Ultratech Cement Ltd. 2019 9.35% Power Grid Corpn. Of India Ltd. 2018 9.43% Indian Railway Finance Corpn. Ltd. 2018 9.43% Indian Railway Finance Corpn. Ltd. 2018 9.81% Power Finance Ltd. 2018 9.81% Power Finance Corpn. Ltd. 2018 9.65% Housing Development Finance Corpn. Ltd. 2018 9.65% Housing Development Finance Corpn. Ltd. 2018 9.63% Export Import Bank Of India 2018 9.63% LIC Housing Finance Ltd. 2019 8.8% Power Grid Corpn. Of India Ltd. 2018 8.85% Axis Finance Limited 2019 8.71% HDB Financial Services Ltd 2018 8.39% Housing Development Finance Corpn. Ltd. 8.5% HDB Financial Services Ltd 2018 8.39% Housing Development Finance Corpn. Ltd. 9.5% Power Finance Corpn. Ltd. 2018 9. Export Import Bank Of India 2019 9.15% Larsen & Toubro Ltd. 2019 9.25% Power Grid Corpn. Of India Ltd. 2018 9.18% Housing Development Finance Corpn. Ltd. 9.18% Housing Development Finance Corpn. Ltd. 9.18% Rural Electrification Corpn. Ltd. 2019 NABARD 2019 10.85% Rural Electrification Corpn. Ltd. 2018 10.75% Reliance Industries Ltd. 2018	6.30 6.03 4.57 3.29 2.15 2.15 2.11 1.83 1.74 1.67 1.46 1.30 2019 1.14 1.10 1.09 1.08 1.07 1.06 1.06 2019 1.05 0.96 0.87 0.80 0.71 0.65 2018 0.30 0.39 0.36 0.30 0.24 0.20
ACC Ltd. Hindalco Industries Ltd. Oil And Natural Gas Corpn. Ltd. Jubilant Foodworks Ltd. V-Mart Retail Ltd MMI, Deposits, CBLO & Others Clearing Corporation Of India Ltd. 2017 ICICI Bank Ltd. 2017 Reliance MF UTI Mutual Fund Birla Sun Life Mutual Fund Cash & Cash Equivalent Birla Capped Nifty Index Fund Equity ITC Ltd. HDFC Bank Ltd. Reliance Industries Ltd. Housing Development Finance Corpn. Ltd. Infosys Ltd. Larsen & Toubro Ltd. ICICI Bank Ltd. Tata Motors Ltd. Tata Consultancy Services Ltd.	0.26 0.25 0.23 0.20 0.08 17.22 9.29 3.44 1.66 1.65 0.40 0.79 96.86 7.97 6.29 6.27 5.31 5.12 4.31 3.87 3.67 3.22	7.83% Government Of India 2018 5.69% Government Of India 2018 Corporate Debt NABARD 2017 9.05% Sundaram Finance Ltd. 2018 9.3% Power Grid Corpn. Of India Ltd. 2018 9.43% Indian Railway Finance Corpn. Ltd. 2018 8.95% Power Finance Corpn. Ltd. 2018 8.3% NABARD 2018 9.18% Housing Development Finance Corpn. Ltd 8.71% HDB Financial Services Ltd 2018 8.39% Gruh Finance Ltd. 2018 8.39% Hero Fincorp Ltd 2018 8.34% LIC Housing Finance Ltd. 2018 11.25% Power Finance Corpn. Ltd. 2018 11.25% Power Finance Corpn. Ltd. 2018 9.81% Power Finance Corpn. Ltd. 2018 9.81% Power Finance Corpn. Ltd. 2018 8.6% LIC Housing Finance Ltd. 2018 8.6% LIC Housing Finance Ltd. 2018 8.6% LIC Housing Finance Ltd. 2018 8.58% Housing Development Finance Corpn. Ltd. 2018 9.68% Power Finance Corpn. Ltd. 2018	2.15 0.01 51.40 7.20 5.99 5.79 4.07 3.62 3.61 2018 3.48 2.00 2.00 1.99 1.99 1.90 1.42 0.99 0.81 0.80 0.75 0.73	NABARD 2019 National Housing Bank 2018 9.7% Power Finance Corpn. Ltd. 2018 NABARD 2018 8.55% Indian Railway Finance Corpn. Ltd. 2019 8.93% Power Grid Corpn. Of India Ltd. 2018 7.57% Ultratech Cement Ltd. 2019 9.35% Power Grid Corpn. Of India Ltd. 2018 9.43% Indian Railway Finance Corpn. Ltd. 2018 9.43% Indian Railway Finance Corpn. Ltd. 2018 10.85% Rural Electrification Corpn. Ltd. 2018 LIC Housing Finance Ltd. 2018 9.81% Power Finance Corpn. Ltd. 2018 9.65% Housing Development Finance Corpn. Ltd. 2018 9.63% Export Import Bank Of India 2018 9.63% Export Import Bank Of India 2018 9.63% LIC Housing Finance Ltd. 2019 8.8% Power Grid Corpn. Of India Ltd. 2018 8.49% NHPC Ltd. 2018 8.85% Axis Finance Limited 2019 9.71% HDB Financial Services Ltd 2018 11.25% Power Finance Corpn. Ltd. 2018 9% Export Import Bank Of India 2019 9.15% Larsen & Toubro Ltd. 2019 9.15% Larsen & Toubro Ltd. 2019 9.25% Power Grid Corpn. Of India Ltd. 2018 9.18% Housing Development Finance Corpn. Ltd. 2018 9.18% Housing Development Finance Corpn. Ltd. 2018 9.18% Housing Development Finance Corpn. Ltd. 2018 9.18% Housing Development Finance Corpn. Ltd. 2019 9.25% Power Grid Corpn. Of India Ltd. 2019 9.25% Rural Electrification Corpn. Ltd. 2019 10.85% Rural Electrification Corpn. Ltd. 2018 10.75% Reliance Industries Ltd. 2018 10.75% Rural Electrification Corpn. Ltd. 2019 8.65% Rural Electrification Corpn. Ltd. 2019	6.30 6.03 4.57 3.29 2.15 2.15 2.11 1.83 1.74 1.67 1.46 1.30 2019 1.14 1.10 1.09 1.08 1.07 1.06 2019 1.05 0.96 0.87 0.87 0.80 0.71 0.65 2018 0.53 0.39 0.36 0.30 0.24 0.20 0.11
ACC Ltd. Hindalco Industries Ltd. Oil And Natural Gas Corpn. Ltd. Jubilant Foodworks Ltd. V-Mart Retail Ltd MMI, Deposits, CBLO & Others Clearing Corporation Of India Ltd. 2017 ICICI Bank Ltd. 2017 Reliance MF UTI Mutual Fund Birla Sun Life Mutual Fund Cash & Cash Equivalent Birla Capped Nifty Index Fund Equity ITC Ltd. HDFC Bank Ltd. Reliance Industries Ltd. Housing Development Finance Corpn. Ltd. Infosys Ltd. Larsen & Toubro Ltd. ICICI Bank Ltd. Tata Motors Ltd. Tata Consultancy Services Ltd. Maruti Suzuki India Ltd.	0.26 0.25 0.23 0.20 0.08 17.22 9.29 3.44 1.66 1.65 0.40 0.79 96.86 7.97 6.29 6.27 5.31 5.12 4.31 3.87 3.67 3.22 2.80	7.83% Government Of India 2018 5.69% Government Of India 2018 Corporate Debt NABARD 2017 9.05% Sundaram Finance Ltd. 2018 9.3% Power Grid Corpn. Of India Ltd. 2018 9.43% Indian Railway Finance Corpn. Ltd. 2018 8.95% Power Finance Corpn. Ltd. 2018 8.3% NABARD 2018 9.18% Housing Development Finance Corpn. Ltd 8.71% HDB Financial Services Ltd 2018 8.39% Gruh Finance Ltd. 2018 8.39% Hero Fincorp Ltd 2018 8.34% LIC Housing Finance Ltd. 2018 11.25% Power Finance Corpn. Ltd. 2018 10.85% Rural Electrification Corpn. Ltd. 2018 9.81% Power Finance Corpn. Ltd. 2018 NABARD 2018 8.6% LIC Housing Finance Ltd. 2018 8.6% LIC Housing Finance Ltd. 2018 8.58% Housing Development Finance Corpn. Ltd. 2018	2.15 0.01 51.40 7.20 5.99 5.79 4.07 3.62 3.61 2018 3.48 2.00 2.00 1.99 1.99 1.90 1.42 0.99 0.81 0.80 . 2018 0.80 0.75	NABARD 2019 National Housing Bank 2018 9.7% Power Finance Corpn. Ltd. 2018 NABARD 2018 8.55% Indian Railway Finance Corpn. Ltd. 2019 8.93% Power Grid Corpn. Of India Ltd. 2018 7.57% Ultratech Cement Ltd. 2019 9.35% Power Grid Corpn. Of India Ltd. 2018 9.43% Indian Railway Finance Corpn. Ltd. 2018 9.43% Indian Railway Finance Corpn. Ltd. 2018 9.43% Indian Railway Finance Corpn. Ltd. 2018 9.81% Power Finance Ltd. 2018 9.81% Power Finance Corpn. Ltd. 2018 9.65% Housing Development Finance Corpn. Ltd. 10.6% Indian Railway Finance Corpn. Ltd. 2018 9.63% Export Import Bank Of India 2018 9.63% LIC Housing Finance Ltd. 2019 8.8% Power Grid Corpn. Of India Ltd. 2018 8.49% NHPC Ltd. 2018 8.85% Axis Finance Limited 2019 8.71% HDB Financial Services Ltd 2018 8.39% Housing Development Finance Corpn. Ltd. 5.5% HDB Financial Services Ltd 2018 9.15% Export Import Bank Of India 2019 9.15% Larsen & Toubro Ltd. 2019 9.25% Power Grid Corpn. Of India Ltd. 2018 9.18% Housing Development Finance Corpn. Ltd. 9.18% Housing Development Finance Corpn. Ltd. 9.18% Rural Electrification Corpn. Ltd. 2019 7.93% Power Grid Corpn. Of India Ltd. 2019 9.25% Rural Electrification Corpn. Ltd. 2019 9.35% Rural Electrification Corpn. Ltd. 2018 9.04% Rural Electrification Corpn. Ltd. 2018 9.65% Rural Electrification Corpn. Ltd. 2019 9.65% Rural Electrification Corpn. Ltd. 2019 9.65% Rural Electrification Corpn. Ltd. 2019 9.65% Rural Electrification Corpn. Ltd. 2019 9.65% Rural Electrification Corpn. Ltd. 2019 9.65% Rural Electrification Corpn. Ltd. 2019	6.30 6.30 6.03 4.57 3.29 2.15 2.15 2.15 2.11 1.83 1.74 1.67 1.46 1.30 2019 1.14 1.10 1.09 1.08 1.07 1.06 1.06 2019 1.05 0.96 0.87 0.80 0.71 0.65 2018 0.30 0.30 0.30 0.24 0.20 0.11 0.11
ACC Ltd. Hindalco Industries Ltd. Oil And Natural Gas Corpn. Ltd. Jubilant Foodworks Ltd. V-Mart Retail Ltd MMI, Deposits, CBLO & Others Clearing Corporation Of India Ltd. 2017 ICICI Bank Ltd. 2017 Reliance MF UTI Mutual Fund Birla Sun Life Mutual Fund Cash & Cash Equivalent Birla Capped Nifty Index Fund Equity ITC Ltd. HDFC Bank Ltd. Reliance Industries Ltd. Housing Development Finance Corpn. Ltd. Infosys Ltd. Larsen & Toubro Ltd. ICICI Bank Ltd. Tata Motors Ltd. Tata Consultancy Services Ltd. Maruti Suzuki India Ltd. Sun Pharmaceutical Inds. Ltd.	0.26 0.25 0.23 0.20 0.08 17.22 9.29 3.44 1.66 1.65 0.40 0.79 96.86 7.97 6.29 6.27 5.31 5.12 4.31 3.87 3.67 3.22 2.80 2.49	7.83% Government Of India 2018 5.69% Government Of India 2018 Corporate Debt NABARD 2017 9.05% Sundaram Finance Ltd. 2018 9.3% Power Grid Corpn. Of India Ltd. 2018 9.43% Indian Railway Finance Corpn. Ltd. 2018 8.95% Power Finance Corpn. Ltd. 2018 8.3% NABARD 2018 9.18% Housing Development Finance Corpn. Ltd 8.71% HDB Financial Services Ltd 2018 8.39% Gruh Finance Ltd. 2018 8.39% Hero Fincorp Ltd 2018 8.34% LIC Housing Finance Ltd. 2018 11.25% Power Finance Corpn. Ltd. 2018 11.25% Power Finance Corpn. Ltd. 2018 9.81% Power Finance Corpn. Ltd. 2018 9.81% Power Finance Corpn. Ltd. 2018 8.6% LIC Housing Finance Ltd. 2018 8.6% LIC Housing Finance Ltd. 2018 8.6% LIC Housing Finance Ltd. 2018 8.58% Housing Development Finance Corpn. Ltd. 2018 9.68% Power Finance Corpn. Ltd. 2018	2.15 0.01 51.40 7.20 5.99 5.79 4.07 3.62 3.61 2018 3.48 2.00 2.00 1.99 1.99 1.90 1.42 0.99 0.81 0.80 0.75 0.73	NABARD 2019 National Housing Bank 2018 9.7% Power Finance Corpn. Ltd. 2018 NABARD 2018 8.55% Indian Railway Finance Corpn. Ltd. 2019 8.93% Power Grid Corpn. Of India Ltd. 2018 7.57% Ultratech Cement Ltd. 2019 9.35% Power Grid Corpn. Of India Ltd. 2018 9.43% Indian Railway Finance Corpn. Ltd. 2018 9.43% Indian Railway Finance Corpn. Ltd. 2018 10.85% Rural Electrification Corpn. Ltd. 2018 LIC Housing Finance Ltd. 2018 9.65% Housing Development Finance Corpn. Ltd. 2018 9.63% Export Import Bank Of India 2018 9.63% Export Import Bank Of India 2018 9.63% LIC Housing Finance Ltd. 2019 8.8% Power Grid Corpn. Of India Ltd. 2018 8.89% NHPC Ltd. 2018 8.89% NHPC Ltd. 2018 8.39% Housing Development Finance Corpn. Ltd. 2018 9.55% HDB Financial Services Ltd 2018 11.25% Power Finance Corpn. Ltd. 2018 9.55% Larsen & Toubro Ltd. 2019 9.15% Larsen & Toubro Ltd. 2019 9.25% Power Grid Corpn. Of India Ltd. 2018 9.28% Power Grid Corpn. Of India Ltd. 2018 9.18% Housing Development Finance Corpn. Ltd. 2018 9.25% Power Grid Corpn. Of India Ltd. 2018 9.25% Power Grid Corpn. Of India Ltd. 2019 9.25% Power Grid Corpn. Of India Ltd. 2019 9.25% Power Grid Corpn. Of India Ltd. 2019 9.25% Power Grid Corpn. Of India Ltd. 2019 9.39% Power Grid Corpn. Of India Ltd. 2019 9.25% Power Grid Corpn. Of India Ltd. 2019 9.25% Rural Electrification Corpn. Ltd. 2019 10.85% Rural Electrification Corpn. Ltd. 2018 10.75% Reliance Industries Ltd. 2018 10.75% Reliance Industries Ltd. 2018 10.85% Rural Electrification Corpn. Ltd. 2019 10.85% Rural Electrification Corpn. Ltd. 2019 10.85% Rural Electrification Corpn. Ltd. 2019 10.85% Rural Electrification Corpn. Ltd. 2019 10.85% Rural Electrification Corpn. Ltd. 2019	6.30 6.03 4.57 3.29 2.15 2.15 2.15 2.15 1.67 1.46 1.30 2019 1.14 1.10 1.09 1.08 1.07 1.07 1.06 2019 1.05 0.96 0.87 0.80 0.71 0.65 2018 0.53 0.39 0.36 0.30 0.24 0.20 0.11 0.11 0.11 0.11 0.09 0.08
ACC Ltd. Hindalco Industries Ltd. Oil And Natural Gas Corpn. Ltd. Jubilant Foodworks Ltd. V-Mart Retail Ltd MMI, Deposits, CBLO & Others Clearing Corporation Of India Ltd. 2017 ICICI Bank Ltd. 2017 Reliance MF UTI Mutual Fund Birla Sun Life Mutual Fund Cash & Cash Equivalent Birla Capped Nifty Index Fund Equity ITC Ltd. HDFC Bank Ltd. Reliance Industries Ltd. Housing Development Finance Corpn. Ltd. Infosys Ltd. Larsen & Toubro Ltd. ICICI Bank Ltd. Tata Motors Ltd. Tata Consultancy Services Ltd. Maruti Suzuki India Ltd. Sun Pharmaceutical Inds. Ltd. Hindustan Unilever Ltd.	0.26 0.25 0.23 0.20 0.08 17.22 9.29 3.44 1.66 1.65 0.40 0.79 96.86 7.97 6.29 6.27 5.31 5.12 4.31 3.87 3.67 3.22 2.80 2.49 2.21	7.83% Government Of India 2018 5.69% Government Of India 2018 Corporate Debt NABARD 2017 9.05% Sundaram Finance Ltd. 2018 9.3% Power Grid Corpn. Of India Ltd. 2018 9.43% Indian Railway Finance Corpn. Ltd. 2018 8.95% Power Finance Corpn. Ltd. 2018 8.3% NABARD 2018 9.18% Housing Development Finance Corpn. Ltd 8.71% HDB Financial Services Ltd 2018 8.39% Gruh Finance Ltd. 2018 8.39% Hero Fincorp Ltd 2018 8.34% LIC Housing Finance Ltd. 2018 11.25% Power Finance Corpn. Ltd. 2018 11.25% Power Finance Corpn. Ltd. 2018 9.81% Power Finance Corpn. Ltd. 2018 9.81% Power Finance Corpn. Ltd. 2018 8.6% LIC Housing Finance Ltd. 2018 8.6% LIC Housing Finance Ltd. 2018 8.6% LIC Housing Finance Ltd. 2018 8.6% LIC Housing Finance Ltd. 2018 8.68% Rural Electrification Corpn. Ltd. 2018 9.68% Power Finance Corpn. Ltd. 2018	2.15 0.01 51.40 7.20 5.99 5.79 4.07 3.62 3.61 . 2018 3.48 2.00 2.00 1.99 1.99 1.90 1.42 0.99 0.81 0.80 . 2018 0.80 0.75 0.73 0.66	NABARD 2019 National Housing Bank 2018 9.7% Power Finance Corpn. Ltd. 2018 NABARD 2018 8.55% Indian Railway Finance Corpn. Ltd. 2019 8.93% Power Grid Corpn. Of India Ltd. 2018 7.57% Ultratech Cement Ltd. 2019 9.35% Power Grid Corpn. Of India Ltd. 2018 9.43% Indian Railway Finance Corpn. Ltd. 2018 9.43% Indian Railway Finance Corpn. Ltd. 2018 9.43% Indian Railway Finance Corpn. Ltd. 2018 9.81% Power Finance Ltd. 2018 9.81% Power Finance Corpn. Ltd. 2018 9.65% Housing Development Finance Corpn. Ltd. 10.6% Indian Railway Finance Corpn. Ltd. 2018 9.63% Export Import Bank Of India 2018 9.63% LIC Housing Finance Ltd. 2019 8.8% Power Grid Corpn. Of India Ltd. 2018 8.49% NHPC Ltd. 2018 8.85% Axis Finance Limited 2019 8.71% HDB Financial Services Ltd 2018 8.39% Housing Development Finance Corpn. Ltd. 5.5% HDB Financial Services Ltd 2018 9.15% Export Import Bank Of India 2019 9.15% Larsen & Toubro Ltd. 2019 9.25% Power Grid Corpn. Of India Ltd. 2018 9.18% Housing Development Finance Corpn. Ltd. 9.18% Housing Development Finance Corpn. Ltd. 9.18% Housing Development Finance Corpn. Ltd. 9.18% Rural Electrification Corpn. Ltd. 2019 7.93% Power Grid Corpn. Of India Ltd. 2018 9.35% Rural Electrification Corpn. Ltd. 2019 9.25% Rural Electrification Corpn. Ltd. 2019 9.25% Rural Electrification Corpn. Ltd. 2019 9.25% Rural Electrification Corpn. Ltd. 2019 9.25% Rural Electrification Corpn. Ltd. 2019 9.25% Rural Electrification Corpn. Ltd. 2019 9.25% Rural Electrification Corpn. Ltd. 2019 9.25% Rural Electrification Corpn. Ltd. 2019 9.25% Rural Electrification Corpn. Ltd. 2019 9.25% Rural Electrification Corpn. Ltd. 2019 9.25% Rural Electrification Corpn. Ltd. 2019 9.25% Rural Electrification Corpn. Ltd. 2019 9.25% Rural Electrification Corpn. Ltd. 2019 9.25% Power Finance Corpn. Ltd. 2019	6.30 6.30 6.03 4.57 3.29 2.15 2.15 2.11 1.83 1.74 1.67 1.46 1.30 1.09 1.08 1.07 1.06 1.06 1.06 1.06 1.06 1.05 0.96 0.87 0.80 0.71 0.65 2018 0.30 0.30 0.30 0.30 0.30 0.24 0.20 0.11 0.11 0.11 0.09 0.08 0.08 0.09 0.08 0.09 0.08 0.00 0.11 0.11 0.09 0.08 0.00 0.08 0.00 0.01
ACC Ltd. Hindalco Industries Ltd. Oil And Natural Gas Corpn. Ltd. Jubilant Foodworks Ltd. V-Mart Retail Ltd MMI, Deposits, CBLO & Others Clearing Corporation Of India Ltd. 2017 ICICI Bank Ltd. 2017 Reliance MF UTI Mutual Fund Birla Sun Life Mutual Fund Cash & Cash Equivalent Birla Capped Nifty Index Fund Equity ITC Ltd. HDFC Bank Ltd. Reliance Industries Ltd. Housing Development Finance Corpn. Ltd. Infosys Ltd. Larsen & Toubro Ltd. ICICI Bank Ltd. Tata Motors Ltd. Tata Consultancy Services Ltd. Maruti Suzuki India Ltd. Sun Pharmaceutical Inds. Ltd.	0.26 0.25 0.23 0.20 0.08 17.22 9.29 3.44 1.66 1.65 0.40 0.79 96.86 7.97 6.29 6.27 5.31 5.12 4.31 3.87 3.67 3.22 2.80 2.49	7.83% Government Of India 2018 5.69% Government Of India 2018 Corporate Debt NABARD 2017 9.05% Sundaram Finance Ltd. 2018 9.3% Power Grid Corpn. Of India Ltd. 2018 9.43% Indian Railway Finance Corpn. Ltd. 2018 8.95% Power Finance Corpn. Ltd. 2018 8.3% NABARD 2018 9.18% Housing Development Finance Corpn. Ltd. 8.71% HDB Financial Services Ltd 2018 8.39% Gruh Finance Ltd. 2018 8.39% Gruh Finance Ltd. 2018 8.39% Hero Fincorp Ltd 2018 8.34% LIC Housing Finance Ltd. 2018 11.25% Power Finance Corpn. Ltd. 2018 10.85% Rural Electrification Corpn. Ltd. 2018 9.81% Power Finance Ltd. 2018 8.6% LIC Housing Finance Ltd. 2018 8.6% LIC Housing Finance Ltd. 2018 8.6% LIC Housing Finance Ltd. 2018 8.6% LIC Housing Finance Ltd. 2018 8.6% Power Finance Corpn. Ltd. 2018 9.68% Power Finance Corpn. Ltd. 2018 9.68% Power Finance Corpn. Ltd. 2018	2.15 0.01 51.40 7.20 5.99 5.79 4.07 3.62 3.61 2018 3.48 2.00 2.00 1.99 1.99 1.90 1.42 0.99 0.81 0.80 0.75 0.73 0.66 0.41	NABARD 2019 National Housing Bank 2018 9.7% Power Finance Corpn. Ltd. 2018 NABARD 2018 8.55% Indian Railway Finance Corpn. Ltd. 2019 8.93% Power Grid Corpn. Of India Ltd. 2018 7.57% Ultratech Cement Ltd. 2019 9.35% Power Grid Corpn. Of India Ltd. 2018 9.43% Indian Railway Finance Corpn. Ltd. 2018 9.43% Indian Railway Finance Corpn. Ltd. 2018 10.85% Rural Electrification Corpn. Ltd. 2018 LIC Housing Finance Ltd. 2018 9.65% Housing Development Finance Corpn. Ltd. 2018 9.63% Export Import Bank Of India 2018 9.63% Export Import Bank Of India 2018 9.63% LIC Housing Finance Ltd. 2019 8.8% Power Grid Corpn. Of India Ltd. 2018 8.89% NHPC Ltd. 2018 8.89% NHPC Ltd. 2018 8.39% Housing Development Finance Corpn. Ltd. 2018 9.55% HDB Financial Services Ltd 2018 11.25% Power Finance Corpn. Ltd. 2018 9.55% Larsen & Toubro Ltd. 2019 9.15% Larsen & Toubro Ltd. 2019 9.25% Power Grid Corpn. Of India Ltd. 2018 9.28% Power Grid Corpn. Of India Ltd. 2018 9.18% Housing Development Finance Corpn. Ltd. 2018 9.25% Power Grid Corpn. Of India Ltd. 2018 9.25% Power Grid Corpn. Of India Ltd. 2019 9.25% Power Grid Corpn. Of India Ltd. 2019 9.25% Power Grid Corpn. Of India Ltd. 2019 9.25% Power Grid Corpn. Of India Ltd. 2019 9.39% Power Grid Corpn. Of India Ltd. 2019 9.25% Power Grid Corpn. Of India Ltd. 2019 9.25% Rural Electrification Corpn. Ltd. 2019 10.85% Rural Electrification Corpn. Ltd. 2018 10.75% Reliance Industries Ltd. 2018 10.75% Reliance Industries Ltd. 2018 10.85% Rural Electrification Corpn. Ltd. 2019 10.85% Rural Electrification Corpn. Ltd. 2019 10.85% Rural Electrification Corpn. Ltd. 2019 10.85% Rural Electrification Corpn. Ltd. 2019 10.85% Rural Electrification Corpn. Ltd. 2019	6.30 6.03 4.57 3.29 2.15 2.15 2.15 2.11 1.83 1.74 1.67 1.46 1.30 2019 1.14 1.10 1.09 1.08 1.07 1.07 1.06 2019 1.05 0.96 0.87 0.80 0.71 0.65 2018 0.53 0.39 0.36 0.30 0.24 0.20 0.11 0.11 0.11 0.11 0.09 0.08



Equity	31.48			Equity	31.25
HDFC Bank Ltd.	2.76	10% HDB Financial Services Ltd 2019	0.09	HDFC Bank Ltd.	2.75
ITC Ltd.	2.71	9% Indiabulls Housing Finance Ltd 2019	0.09	ITC Ltd.	2.66
Housing Development Finance Corpn. Ltd.	2.31	9.35% Power Grid Corpn. Of India Ltd. 2018	0.06	Housing Development Finance Corpn. Ltd.	2.27
Reliance Industries Ltd.	2.07	9.44% Power Finance Corpn. Ltd. 2021 9.45% State Bank Of India 2026	0.04 0.02	ICICI Bank Ltd.	1.95
ICICI Bank Ltd.	1.94	11.25% Power Finance Corpn. Ltd. 2018	0.02	Reliance Industries Ltd. Larsen & Toubro Ltd.	1.93 1.85
Larsen & Toubro Ltd.	1.88	Equity	30.97	State Bank Of India	1.52
State Bank Of India	1.53	HDFC Bank Ltd.	2.71	Infosys Ltd.	1.47
Infosys Ltd. Tata Motors Ltd.	1.49 1.28	ITC Ltd.	2.64	Maruti Suzuki India Ltd.	1.28
Kotak Mahindra Bank Ltd.	1.28	Housing Development Finance Corpn. Ltd.	2.27	Kotak Mahindra Bank Ltd.	1.28
Maruti Suzuki India Ltd.	1.27	Reliance Industries Ltd.	1.93	Tata Motors Ltd.	1.26
GAIL (India) Ltd.	1.25	ICICI Bank Ltd.	1.92	GAIL (India) Ltd. Axis Bank Ltd.	1.23 1.21
Axis Bank Ltd.	1.24	Larsen & Toubro Ltd. State Bank Of India	1.83 1.50	Sun Pharmaceutical Inds. Ltd.	1.21
Sun Pharmaceutical Inds. Ltd.	1.19	Infosys Ltd.	1.50	Power Grid Corpn. Of India Ltd.	1.08
Power Grid Corpn. Of India Ltd.	1.07	Maruti Suzuki India Ltd.	1.46	Grasim Industries Ltd.	1.01
Grasim Industries Ltd.	0.99	Kotak Mahindra Bank Ltd.	1.26	NTPC Ltd.	0.85
NTPC Ltd.	0.85	Tata Motors Ltd.	1.25	Hindustan Petroleum Corpn. Ltd.	0.69
Hindustan Petroleum Corpn. Ltd.	0.70	GAIL (India) Ltd.	1.23	Mahindra And Mahindra Ltd. HCL Technologies Ltd.	0.68 0.66
Mahindra And Mahindra Ltd.	0.67	Axis Bank Ltd.	1.21	Bajaj Auto Ltd.	0.50
HCL Technologies Ltd.	0.65	Sun Pharmaceutical Inds. Ltd.	1.19	Cipla Ltd.	0.49
Bajaj Auto Ltd. Tech Mahindra Ltd.	0.51	Power Grid Corpn. Of India Ltd.	1.07	Tech Mahindra Ltd.	0.47
Cipla Ltd.	0.48 0.46	Grasim Industries Ltd.	1.00	Hindustan Unilever Ltd.	0.33
Hindustan Unilever Ltd.	0.40	NTPC Ltd.	0.84	Tata Consultancy Services Ltd.	0.32
Tata Consultancy Services Ltd.	0.32	Hindustan Petroleum Corpn. Ltd.	0.69	Bharti Airtel Ltd. 6% Zee Telefilms 2022	0.18 0.13
Bharti Airtel Ltd.	0.18	Mahindra And Mahindra Ltd.	0.67	6% Zee feleiliffis 2022	0.13
6% Zee Telefilms 2022	0.07	HCL Technologies Ltd.	0.65	MMI, Deposits, CBLO & Others	6.93
MMI, Deposits, CBLO & Others	12.84	Bajaj Auto Ltd.	0.50	9% Corporation Bank 2019	2.44
8.5% Corporation Bank 2018	4.19	Tech Mahindra Ltd.	0.47	LIC Mutual Fund	0.83
9% Corporation Bank 2018 8.5% Bank Of Baroda 2018	2.08 1.89	Cipla Ltd.	0.46		
Birla Sun Life Mutual Fund	1.26	Hindustan Unilever Ltd. Tata Consultancy Services Ltd.	0.33 0.32	Reliance Mf	0.56
UTI Mutual Fund Reliance MF	1.04 0.46	Bharti Airtel Ltd.	0.32	8.75% Bank Of Baroda 2019	0.24
8.75% Corporation Bank 2019	0.21	6% Zee Telefilms 2022	0.12	9.75% State Bank Of Bikaner And Jaipur 2019	0.24
Cash & Cash Equivalent	1.72	MMI, Deposits, CBLO & Others	14.48	Cash & Cash Equivalent	2.61
Birla Platinum Plus 3 Fund		8.5% Corporation Bank 2019	3.68	Birla Platinum Premier Fund	
Diria Flatinani Flato o Fana		Reliance MF UTI Mutual Fund	1.83 1.82	0	40.04
Government Securities	6.78	9% Corporation Bank 2019 Birla Sun Life Mutual Fund	1.82 0.46	Government Securities	10.81
6.9% Government Of India 2019	5.24	9.75% State Bank Of Bikaner And Jaipur 2019	0.18	6.35% Government Of India 2020 8.19% Government Of India 2020	5.54 3.62
6.05% Government Of India 2019 5.64% Government Of India 2019	1.08	9.75% State Bank Of Bikaner And Jaipur 2019 9.75% State Bank Of Bikaner And Jaipur 2019	0.18 0.18	7.8% Government Of India 2020	1.19
6.05% Government Of India 2019	0.23 0.13	9.75% State Bank Of Bikaner And Jaipur 2019 9.75% State Bank Of Bikaner And Jaipur 2019	0.18 0.18	8.15% Government Of India 2022	0.47
7.8% Government Of India 2020	0.10	9.75% State Bank Of Bikaner And Jaipur 2019	0.18	Corporate Debt	47.15
Corporate Debt	47.77	9.75% State Bank Of Bikaner And Jaipur 2019 9.75% State Bank Of Bikaner And Jaipur 2019	0.18 0.18	8.37% NABARD 2020	5.85
8.33% Indian Railway Finance Corpn. Ltd. 2019	4.13	9.75% State Bank Of Bikaner And Jaipur 2019	0.18	8.18% NABARD 2020	4.59
National Housing Bank 2019	3.96	Clearing Corporation Of India Ltd. 2017 9.75% State Bank Of Bikaner And Jaipur 2019	0.16 0.01	Housing Development Finance Corpn. Ltd. 2020 8.68% Aditya Birla Nuvo Ltd. 2020	4.34 3.95
8.97% LIC Housing Finance Ltd. 2019 8.65% NTPC Ltd. 2019	3.39 2.83	Cash & Cash Equivalent	3.07	8.3% Steel Authority Of India Ltd. 2020	3.60
8.2% Small Industries Development Bank Of Indi				8.95% Larsen & Toubro Ltd. 2020	2.80
7.57% Ultratech Cement Ltd. 2019	2.77	Birla Platinum Plus 4 Fund		8.87% Rural Electrification Corpn. Ltd. 2020	2.80
NABARD 2019 9.39% Power Finance Corpn. Ltd. 2019	2.14 2.12	Government Securities	12.68	8.7% Power Finance Corpn. Ltd. 2020 8.97% Tata Sons Ltd. 2020	2.78 2.75
8.85% Power Grid Corpn. Of India Ltd. 2019	1.91	8.19% Government Of India 2020	6.40	7.93% Power Grid Corpn. Of India Ltd. 2020	2.73
8.6% Indian Railway Finance Corpn. Ltd. 2019	1.90	6.9% Government Of India 2019	3.11 2.44	9.3% Power Grid Corpn. Of India Ltd. 2020	1.90
9.43% Tata Sons Ltd. 2019 8.76% Power Finance Corpn. Ltd. 2019	1.89 1.72	6.35% Government Of India 2020 6.05% Government Of India 2019	0.49	8.55% India Infradebt Ltd 2020	1.81
9.44% LIC Housing Finance Ltd. 2019	1.61	8.24% Government Of India 2018 Corporate Debt	0.25 49.15	Rural Electrification Corpn. Ltd. 2020 8.78% NTPC Ltd. 2020	0.94 0.93
9.35% Power Grid Corpn. Of India Ltd. 2019	1.54	9.04% Rural Electrification Corpn. Ltd. 2019	5.14	8.55% Indian Railway Finance Corpn. Ltd. 2020	0.93
9.63% Rural Electrification Corpn. Ltd. 2019 NABARD 2019	1.02 1.00	9.32% Power Finance Corpn. Ltd. 2019	5.06	9.3% Steel Authority Of India Ltd. 2020	0.93
NABARD 2019	0.98	9.05% Petronet LNG Ltd. 2019	4.84	8.99% Tata Sons Ltd. 2020	0.92
9.81% Power Finance Corpn. Ltd. 2018	0.95	NABARD 2019	4.31	8.5% Housing Development Finance Corpn. Ltd. 2	
8.19% Indian Railway Finance Corpn. Ltd. 2019 8.39% Gruh Finance Ltd. 2018	0.94 0.92	8.68% Aditya Birla Nuvo Ltd. 20209.4% Housing Development Finance Corpn. Ltd.	4.01 2019 3.81	8.75% Reliance Industries Ltd. 2020 9.2% Power Grid Corpn. Of India Ltd. 2020	0.74 0.38
NABARD 2018	0.85	9.63% Rural Electrification Corpn. Ltd. 2019	3.70	8.95% Bajaj Finance Ltd. 2020	0.37
7.93% Power Grid Corpn. Of India Ltd. 2019	0.62	8.93% Power Grid Corpn. Of India Ltd. 2019	2.57	8.49% NTPC Ltd. 2025	0.12
9.51% LIC Housing Finance Ltd. 2019 NABARD 2019	0.57 0.54	8.37% NABARD 2020	2.55	8.49% NHPC Ltd. 2020	0.09
9.3% Power Grid Corpn. Of India Ltd. 2019	0.48	8.68% LIC Housing Finance Ltd. 2020 9.39% Power Finance Corpn. Ltd. 2019	2.26 2.07		
8.64% Power Grid Corpn. Of India Ltd. 2019	0.47	8.97% LIC Housing Finance Ltd. 2019	1.77	Equity	35.58
9.95% State Bank Of India 2026 8.68% Aditya Birla Nuvo Ltd. 2020	0.40 0.40	8.49% NHPC Ltd. 2019	1.27	HDFC Bank Ltd.	3.18
8.4% Power Grid Corpn. Of India Ltd. 2019	0.40	8.65% Steel Authority Of India Ltd. 2019	1.26	ITC Ltd. Housing Development Finance Corpn. Ltd.	3.03
9.18% Housing Development Finance Corpn. Ltd	1. 2018 0.37	8.8% Larsen & Toubro Ltd. 2020 9.15% Larsen & Toubro Ltd. 2019	1.05 0.99	Housing Development Finance Corpn. Ltd. ICICI Bank Ltd.	2.57 2.21
9.25% Power Grid Corpn. Of India Ltd. 2019 8.6% Steel Authority Of India Ltd. 2019	0.29 0.28	9.95% State Bank Of India 2026	0.54	Reliance Industries Ltd.	2.19
9.25% Power Grid Corpn. Of India Ltd. 2018	0.28	9.2% Power Grid Corpn. Of India Ltd. 2020	0.52	Larsen & Toubro Ltd.	2.10
9.15% Larsen & Toubro Ltd. 2019	0.19	8.64% Indian Railway Finance Corpn. Ltd. 2021 8.85% NHPC Ltd. 2019	0.47 0.36	State Bank Of India	1.72
8.64% Power Grid Corpn. Of India Ltd. 2018 8.3% NABARD 2018	0.19 0.19	8.7% Power Finance Corpn. Ltd. 2020	0.36	Infosys Ltd.	1.68
9.5% Housing Development Finance Corpn. Ltd.		8.96% Power Finance Corpn. Ltd. 2019	0.18	Kotak Mahindra Bank Ltd.	1.45
9.7% LIC Housing Finance Ltd. 2017	0.18	8.34% LIC Housing Finance Ltd. 2018	0.12	Maruti Suzuki India Ltd.	1.44
9% Export Import Bank Of India 2019	0.17	8.6% Steel Authority Of India Ltd. 2019	0.05	Tata Motors Ltd.	1.42



GAIL (India) Ltd.	1.41	Hindustan Petroleum Corpn. Ltd.	0.90	Maruti Suzuki India Ltd.	1.82
Sun Pharmaceutical Inds. Ltd.	1.39	Mahindra And Mahindra Ltd.	0.90	Kotak Mahindra Bank Ltd.	1.79
Axis Bank Ltd.	1.37	HCL Technologies Ltd.	0.87	Tata Motors Ltd.	1.76
Power Grid Corpn. Of India Ltd.	1.22	Bajaj Auto Ltd.	0.66	Sun Pharmaceutical Inds. Ltd.	1.74
Grasim Industries Ltd.	1.16	Cipla Ltd.	0.65	GAIL (India) Ltd.	1.70
NTPC Ltd.	0.96	Tech Mahindra Ltd.	0.62	Axis Bank Ltd. Grasim Industries Ltd.	1.67 1.52
Hindustan Petroleum Corpn. Ltd.	0.78	Hindustan Unilever Ltd.	0.43 0.42	Power Grid Corpn. Of India Ltd.	1.52
Mahindra And Mahindra Ltd.	0.77	Tata Consultancy Services Ltd. Bharti Airtel Ltd.	0.42	NTPC Ltd.	1.20
HCL Technologies Ltd.	0.74	6% Zee Telefilms 2022	0.07	Hindustan Petroleum Corpn. Ltd.	0.95
Bajaj Auto Ltd.	0.57			Mahindra And Mahindra Ltd.	0.95
Cipla Ltd.	0.56	MMI, Deposits, CBLO & Others	1.26	HCL Technologies Ltd.	0.93
Tech Mahindra Ltd.	0.54	Clearing Corporation Of India Ltd. 2017	0.12	Cipla Ltd.	0.70
Hindustan Unilever Ltd.	0.37	· ·	1.15	Bajaj Auto Ltd. Tech Mahindra Ltd.	0.67 0.55
Tata Consultancy Services Ltd.	0.37	Cash & Cash Equivalent	1.15	Hindustan Unilever Ltd.	0.46
Bharti Airtel Ltd.	0.21			Tata Consultancy Services Ltd.	0.46
6% Zee Telefilms 2022	0.17	Birla Titanium 1 Fund		Bharti Airtel Ltd.	0.26
MMI Danasita CRI O 8 Others	6.46	Covernment Securities	E 27	6% Zee Telefilms 2022	0.20
MMI, Deposits, CBLO & Others	6.46	Government Securities	5.27	MMI, Deposits, CBLO & Others	11.99
9% Corporation Bank 2020	2.65	7.8% Government Of India 2020	5.27	Clearing Corporation Of India Ltd. 2017	11.82
UTI Mutual Fund	0.22	Corporate Debt	44.89 9.30	Cash & Cash Equivalent	0.17
Cash & Cash Equivalent	3.58	8.7% Power Finance Corpn. Ltd. 20209.25% Power Grid Corpn. Of India Ltd. 2019	7.56	Birla Titanium 3 Fund	
		9.4% Housing Development Finance Corpn. Ltd.		Sind Hamain of and	
Birla Platinum Advantage Fund	k	8.6% Steel Authority Of India Ltd. 2019	7.30	Government Securities	14.39
		8.55% Tata Sons Ltd. 2020	4.01	8.27% Government Of India 2020	14.39
Government Securities	21.15	8.76% Power Finance Corpn. Ltd. 2019	3.72	Corporate Debt	25.48
8.12% Government Of India 2020	17.34	8.37% NABARD 2020	3.72	8.95% LIC Housing Finance Ltd. 2020	8.48
8.27% Government Of India 2020	2.65	9.63% Rural Electrification Corpn. Ltd. 2019	1.87	8.75% Reliance Industries Ltd. 2020	5.72
8.43% State Government Of Kerala 2020 8.42% State Government Of Andhra Pradesh 202	0.59 20 0.58	Equity	40.31	8.37% NABARD 2020	5.69
Corporate Debt	36.56	HDFC Bank Ltd.	3.56	8.55% Tata Sons Ltd. 2020	5.58
8.35% LIC Housing Finance Ltd. 2020	3.98	ITC Ltd.	3.45	Equity	48.11
8.93% Power Grid Corpn. Of India Ltd. 2020	2.96	Housing Development Finance Corpn. Ltd.	2.73	HDFC Bank Ltd.	4.27
8.85% Power Grid Corpn. Of India Ltd. 2020	2.96	ICICI Bank Ltd.	2.53	ITC Ltd. Housing Development Finance Corpn. Ltd.	4.02 3.48
8.78% Power Finance Corpn. Ltd. 2020	2.94	Reliance Industries Ltd.	2.52 2.39	ICICI Bank Ltd.	3.46
8.4% Larsen & Toubro Ltd. 2020	2.90	Larsen & Toubro Ltd. State Bank Of India	1.97	Reliance Industries Ltd.	2.96
8.67% LIC Housing Finance Ltd. 2020	2.87	Infosys Ltd.	1.90	Larsen & Toubro Ltd.	2.82
Rural Electrification Corpn. Ltd. 2020	2.33	Kotak Mahindra Bank Ltd.	1.66	State Bank Of India	2.35
8.18% NTPC Ltd. 2020 8.88% LIC Housing Finance Ltd. 2020	1.75 1.73	Maruti Suzuki India Ltd.	1.66	Infosys Ltd.	2.24
8.5% Housing Development Finance Corpn. Ltd. 2		Tata Motors Ltd.	1.63	Maruti Suzuki India Ltd.	2.09
8.49% NHPC Ltd. 2020	1.53	Sun Pharmaceutical Inds. Ltd.	1.60	Kotak Mahindra Bank Ltd. Tata Motors Ltd.	1.99 1.95
9.81% Power Finance Corpn. Ltd. 2018	1.28	GAIL (India) Ltd. Axis Bank Ltd.	1.60 1.58	Sun Pharmaceutical Inds. Ltd.	1.94
8.8% Rural Electrification Corpn. Ltd. 2020	1.18	Power Grid Corpn. Of India Ltd.	1.40	GAIL (India) Ltd.	1.87
8.6% India Infradebt Ltd 2021	1.14	Grasim Industries Ltd.	1.34	Axis Bank Ltd.	1.86
Housing Development Finance Corpn. Ltd. 2020 8.8% Rural Electrification Corpn. Ltd. 2020	0.68 0.59	NTPC Ltd.	1.11	Power Grid Corpn. Of India Ltd.	1.69
8.95% LIC Housing Finance Ltd. 2020	0.59	Hindustan Petroleum Corpn. Ltd.	0.90	Grasim Industries Ltd.	1.61
8.5% NHPC Ltd. 2020	0.58	Mahindra And Mahindra Ltd.	0.88	NTPC Ltd.	1.34
8.95% Housing Development Finance Corpn. Ltd.		HCL Technologies Ltd.	0.86	Hindustan Petroleum Corpn. Ltd. Mahindra And Mahindra Ltd.	1.05 1.05
9.1% Tata Sons Ltd. 2020	0.58	Bajaj Auto Ltd. Cipla Ltd.	0.65 0.63	HCL Technologies Ltd.	1.03
8.9% Housing Development Finance Corpn. Ltd. 2		Tech Mahindra Ltd.	0.03	Cipla Ltd.	0.77
9.25% Power Grid Corpn. Of India Ltd. 2020	0.36	Hindustan Unilever Ltd.	0.43	Bajaj Auto Ltd.	0.68
9.15% Larsen & Toubro Ltd. 2019 8.8% Larsen & Toubro Ltd. 2020	0.36 0.12	Tata Consultancy Services Ltd.	0.41	Tech Mahindra Ltd.	0.58
8.36% Power Finance Corpn. Ltd. 2020	0.12	Bharti Airtel Ltd.	0.24	Tata Consultancy Services Ltd.	0.49
8.49% NTPC Ltd. 2025	0.10	6% Zee Telefilms 2022	0.18	Hindustan Unilever Ltd. Bharti Airtel Ltd.	0.49
9% Export Import Bank Of India 2019	0.05	MMI, Deposits, CBLO & Others	9.53	Bharti Airtel Ltd. 6% Zee Telefilms 2022	0.28 0.16
9.32% Power Finance Corpn. Ltd. 2019	0.01	Clearing Corporation Of India Ltd. 2017 Reliance MF	7.19 1.98	MMI, Deposits, CBLO & Others	12.03
Equity	41.02	Cash & Cash Equivalent	0.37		
HDFC Bank Ltd. ITC Ltd.	3.60 3.48	Birla Titanium 2 Fund		Clearing Corporation Of India Ltd. 2017 Cash & Cash Equivalent	11.70 0.32
Housing Development Finance Corpn. Ltd.	2.97	Government Securities	21.89	·	
ICICI Bank Ltd.	2.58	8.27% Government Of India 2020	14.20	Birla Foresight Fund - SP	
Reliance Industries Ltd.	2.53	7.8% Government Of India 2020	7.68	Government Securities	11.22
Larsen & Toubro Ltd.	2.41	Corporate Debt	22.57	7.8% Government Of India 2021	7.01
State Bank Of India	1.99	8.37% NABARD 2020	9.83	8.79% Government Of India 2021	2.93
Infosys Ltd. Kotak Mahindra Bank Ltd.	1.93 1.70	8.49% NHPC Ltd. 2020	7.09	8.66% State Government Of Andhra Pradesh 202	
Maruti Suzuki India Ltd.	1.70	8.75% Reliance Industries Ltd. 2020	5.65	Corporate Debt	38.69
Tata Motors Ltd.	1.65	Equity	43.56	9.36% Power Finance Corpn. Ltd. 2021 8.54% NHPC Ltd. 2021	6.48 6.35
Sun Pharmaceutical Inds. Ltd.	1.62	HDFC Bank Ltd.	3.82	8.44% Rural Electrification Corpn. Ltd. 2021	6.31
GAIL (India) Ltd.	1.62	ITC Ltd.	3.69	8.93% Power Grid Corpn. Of India Ltd. 2021	5.79
Axis Bank Ltd.	1.59	Housing Development Finance Corpn. Ltd. ICICI Bank Ltd.	3.12 2.73	8.6% India Infradebt Ltd 2021	5.39
Power Grid Corpn. Of India Ltd.	1.43	Reliance Industries Ltd.	2.65	9.57% Indian Railway Finance Corpn. Ltd. 2021	3.95
Grasim Industries Ltd.	1.36	Larsen & Toubro Ltd.	2.55	9.15% Export Import Bank Of India 2021	2.57
NTPC Ltd.	1.13	State Bank Of India Infosys Ltd.	2.11 2.03	8.33% NTPC Ltd. 2021 8.49% NTPC Ltd. 2025	1.75 0.09
		,	00	U.TJ/O INTI O LIU. ZUZU	0.09



Figures in percentage(%)	gures in percentage(%) Insurance		e		
Equity	46.60			Equity	35.09
HDFC Bank Ltd.	3.93	9.15% Export Import Bank Of India 2022	0.46	ITC Ltd.	2.91
ITC Ltd.	3.83	8.34% LIC Housing Finance Ltd. 2018	0.45	HDFC Bank Ltd.	2.90
Housing Development Finance Corpn. Ltd.	3.30	8.93% Power Grid Corpn. Of India Ltd. 2021 9.95% Indian Railway Finance Corpn. Ltd. 2022	0.44 0.44	Housing Development Finance Corpn. Ltd.	2.52
ICICI Bank Ltd.	2.82	9.25% Power Grid Corpn. Of India Ltd. 2021	0.43	Reliance Industries Ltd.	2.15
Reliance Industries Ltd.	2.81	9.35% Power Grid Corpn. Of India Ltd. 2020	0.42	ICICI Bank Ltd.	2.10
Larsen & Toubro Ltd. State Bank Of India	2.67 2.18	9.15% Export Import Bank Of India 2021 9.3% LIC Housing Finance Ltd. 2022	0.42 0.42	Larsen & Toubro Ltd.	2.03
Infosys Ltd.	2.13	8.84% Power Grid Corpn. Of India Ltd. 2021	0.42	Infosys Ltd.	1.63
Kotak Mahindra Bank Ltd.	1.85	8.5% NHPC Ltd. 2021 National Housing Bank 2019	0.41 0.41	State Bank Of India	1.61
Maruti Suzuki India Ltd.	1.85	8.2% Power Grid Corpn. Of India Ltd. 2022	0.41	Maruti Suzuki India Ltd.	1.40
Tata Motors Ltd.	1.82	7.66% LIC Housing Finance Ltd. 2021	0.39	Kotak Mahindra Bank Ltd.	1.38
Sun Pharmaceutical Inds. Ltd.	1.82	8.4% Larsen & Toubro Ltd. 2020 8.55% Tata Sons Ltd. 2020	0.39 0.35	GAIL (India) Ltd.	1.37
GAIL (India) Ltd.	1.79 1.76	9.74% Tata Sons Ltd. 2024	0.34	Axis Bank Ltd.	1.35
Axis Bank Ltd. Power Grid Corpn. Of India Ltd.	1.76	9.95% State Bank Of India 2026	0.34	Tata Motors Ltd.	1.33
Grasim Industries Ltd.	1.49	8.64% Indian Railway Finance Corpn. Ltd. 2021 8.84% Power Grid Corpn. Of India Ltd. 2018	0.34 0.32	Sun Pharmaceutical Inds. Ltd.	1.31
Indian Oil Corpn. Ltd.	1.37	9.02% Rural Electrification Corpn. Ltd. 2022	0.27	Power Grid Corpn. Of India Ltd.	1.18
NTPC Ltd.	1.24	8.49% NHPC Ltd. 2020	0.25	Indian Oil Corpn. Ltd.	1.10
Hindustan Petroleum Corpn. Ltd.	1.00	9.39% Rural Electrification Corpn. Ltd. 2019 9.18% Nuclear Power Corpn. Of India Ltd. 2025	0.22	Grasim Industries Ltd.	1.09
Mahindra And Mahindra Ltd.	0.98	9.95% Food Corporation Of India 2022	0.22	NTPC Ltd.	0.93
HCL Technologies Ltd. Bajaj Auto Ltd.	0.96 0.72	9.25% Power Grid Corpn. Of India Ltd. 2022	0.21 0.21	Hindustan Petroleum Corpn. Ltd.	0.77
Cipla Ltd.	0.72	9.64% Power Grid Corpn. Of India Ltd. 2021 9.27% Indian Railway Finance Corpn. Ltd. 2021	0.21	Mahindra And Mahindra Ltd.	0.74
Tech Mahindra Ltd.	0.68	9.81% Power Finance Corpn. Ltd. 2018	0.21	HCL Technologies Ltd.	0.72
Hindustan Unilever Ltd.	0.48	9.04% Export Import Bank Of India 2022 9.15% Export Import Bank Of India 2021	0.21 0.21	Bajaj Auto Ltd.	0.55
Tata Consultancy Services Ltd.	0.47	9.15% Export Import Bank Of India 2021	0.21	Tech Mahindra Ltd.	0.52
Bharti Airtel Ltd.	0.26	8.85% Power Grid Corpn. Of India Ltd. 2022	0.21	Cipla Ltd.	0.52
6% Zee Telefilms 2022	0.11	9.18% Power Finance Corpn. Ltd. 2021 8.85% Power Grid Corpn. Of India Ltd. 2021	0.21 0.21	Hindustan Unilever Ltd.	0.36 0.36
MMI, Deposits, CBLO & Others	3.49	9.1% L&T Shipbuilding Ltd 2023	0.21	Tata Consultancy Services Ltd.	0.36
		8.5% NHPC Ltd. 2022	0.21	Bharti Airtel Ltd. 6% Zee Telefilms 2022	0.20
Clearing Corporation Of India Ltd. 2017	0.02	8.85% NHPC Ltd. 2020 8.5% Indian Railway Finance Corpn. Ltd. 2020	0.21 0.21	MMI, Deposits, CBLO & Others	2.59
Cash & Cash Equivalent	3.46	8.4% Power Grid Corpn. Of India Ltd. 2021	0.21		1.16
		8.85% Tata Sons Ltd. 2023	0.21	Birla Sun Life Mutual Fund	
		8.9% LIC Housing Finance Ltd. 2020 7.93% Power Grid Corpn. Of India Ltd. 2022	0.20	9.5% Canara Bank 2019	0.20
Birla Foresight Fund - FP		8.85% NHPC Ltd. 2018	0.20	Clearing Corporation Of India Ltd. 2017	0.14
Government Securities	19.13	6.99% Ultratech Cement Ltd. 2021 9.35% Power Grid Corpn. Of India Ltd. 2021	0.19 0.19	Cash & Cash Equivalent	1.10
7.8% Government Of India 2021	9.48	8.36% Power Finance Corpn. Ltd. 2020	0.16		
8.79% Government Of India 2021	4.42	9.35% Rural Electrification Corpn. Ltd. 2022	0.15	Birla Pension Nourish Fund	
7.94% Government Of India 2021	1.54	9.64% Power Grid Corpn. Of India Ltd. 2018 9.2% Power Finance Corpn. Ltd. 2021	0.14 0.13	Covernment Securities	27.25
8.66% State Government Of Andhra Pradesh 2026.65% Government Of India 2023	21 1.00 0.50	9.15% Export Import Bank Of India 2021	0.13	Government Securities	37.25
8.56% State Government Of Andhra Pradesh 202		8.85% NHPC Ltd. 2019 8.6% LIC Housing Finance Ltd. 2018	0.13 0.12	8.33% Government Of India 2026 8.28% Government Of India 2027	14.94 9.93
7.8% Government Of India 2020	0.28	9.5% Housing Development Finance Corpn. Ltd. 2017	0.12	8.3% Government Of India 2027	7.56
10.25% Government Of India 2021 8.15% Government Of India 2022	0.21 0.19	10.6% Indian Railway Finance Corpn. Ltd. 2018	0.10	7.59% Government Of India 2026	4.82
8.24% Government Of India 2018	0.17	9.3% Power Grid Corpn. Of India Ltd. 2019 8.4% Power Grid Corpn. Of India Ltd. 2023	0.10	Corporate Debt	49.44
6.35% Government Of India 2020 8.08% Government Of India 2022	0.12 0.11	9.5% Housing Development Finance Corpn. Ltd. 2017		8.4% Nuclear Power Corpn. Of India Ltd. 2028	9.86
6.05% Government Of India 2019	0.11	10.1% Power Grid Corpn. Of India Ltd. 2021	0.10	9.04% Rural Electrification Corpn. Ltd. 2019	9.49
8.12% Government Of India 2020	0.10	8.7% Power Finance Corpn. Ltd. 2020 9.25% Power Grid Corpn. Of India Ltd. 2017	0.09	8.12% ONGC Mangalore Petrochemicals Limited	
6.9% Government Of India 2019 8.2% Government Of India 2023	0.10 0.09	9.25% LIC Housing Finance Ltd. 2022	0.08	9.95% Food Corporation Of India 2022	5.03
8.13% Government Of India 2022	0.06	9.25% Power Grid Corpn. Of India Ltd. 2019 9.35% Power Grid Corpn. Of India Ltd. 2019	80.0 80.0	9.37% Power Finance Corpn. Ltd. 2024	4.00
8.2% Government Of India 2022 8.27% Government Of India 2020	0.05 0.04	8.82% Power Finance Corpn. Ltd. 2020	0.08	10.7% Indian Railway Finance Corpn. Ltd. 2023	3.21
8.19% Government Of India 2020	0.04	9.15% Larsen & Toubro Ltd. 2019	0.08	8.9% Steel Authority Of India Ltd. 2019	2.70
5.64% Government Of India 2019	0.04	9.29% LIC Housing Finance Ltd. 2024 9.63% Rural Electrification Corpn. Ltd. 2019	0.06	9.74% Tata Sons Ltd. 2024	1.98
5.69% Government Of India 2018 8.83% Government Of India 2023	0.03 0.02	8.37% NABARD 2020	0.06	9.15% Export Import Bank Of India 2022	1.96
6.05% Government Of India 2019	0.01	8.7% Power Finance Corpn. Ltd. 2020	0.06	9.36% Power Finance Corpn. Ltd. 2021	1.95
8.35% Government Of India 2022	0.0004 0.0004	8.37% Rural Electrification Corpn. Ltd. 2020 9.45% State Bank Of India 2026	0.06	8.49% NTPC Ltd. 2025	0.01
7.16% Government Of India 2023 Corporate Debt		9.5% Housing Development Finance Corpn. Ltd. 2022	0.06	Equity	9.85
9.57% Indian Railway Finance Corpn. Ltd. 2021	43.19 3.62	9.35% Power Grid Corpn. Of India Ltd. 2018 8.95% LIC Housing Finance Ltd. 2020	0.05 0.04	HDFC Bank Ltd.	0.75
8.33% NTPC Ltd. 2021	1.99	11.25% Power Finance Corpn. Ltd. 2018	0.04	ITC Ltd. ICICI Bank Ltd.	0.67 0.56
8.44% Rural Electrification Corpn. Ltd. 2021	1.65	11.95% Housing Development Finance Corpn. Ltd. 201		Larsen & Toubro Ltd.	0.47
8.55% Power Finance Corpn. Ltd. 2021 8.54% NHPC Ltd. 2021	1.61 1.45	9.2% Power Grid Corpn. Of India Ltd. 2020 8.65% Rural Electrification Corpn. Ltd. 2019	0.04 0.04	Tata Motors Ltd.	0.43
9% Export Import Bank Of India 2019	1.28	8.9% Power Finance Corpn. Ltd. 2018	0.04	State Bank Of India Housing Development Finance Corpn. Ltd.	0.42 0.40
9.3% Power Grid Corpn. Of India Ltd. 2021	1.27	8.49% NTPC Ltd. 2025	0.03	Infosys Ltd.	0.39
9.75% Larsen & Toubro Ltd. 2022 7.5% Power Finance Corpn. Ltd. 2021	1.08 0.99	8.58% Housing Development Finance Corpn. Ltd. 20189.3% Power Grid Corpn. Of India Ltd. 2018	0.03	Kotak Mahindra Bank Ltd.	0.38
9.61% Power Finance Corpn. Ltd. 2021	0.92	8.49% L&T Infra Debt Fund Limited 2025	0.03	Reliance Industries Ltd.	0.33
9.48% Rural Electrification Corpn. Ltd. 2021 9.3% Export Import Bank Of India 2022	0.87 0.85	8.68% Aditya Birla Nuvo Ltd. 2020 8.6% India Infradebt Ltd 2021	0.02	Maruti Suzuki India Ltd. S.P. Apparels Limited	0.27 0.25
9.9% Housing Development Finance Corpn. Ltd.	2021 0.85	9.34% Rural Electrification Corpn. Ltd. 2024	0.02	Axis Bank Ltd.	0.24
8.49% NHPC Ltd. 2021 7.6% Axis Bank Ltd. 2023	0.83 0.78	10.85% Rural Electrification Corpn. Ltd. 2018 8.96% Power Finance Corpn. Ltd. 2019	0.02	Sun Pharmaceutical Inds. Ltd.	0.23
7.6% Axis Bank Ltd. 2023 7.6% Tata Sons Ltd. 2021	0.78	7.74% Indian Railway Finance Corpn. Ltd. 2019	0.02	GAIL (India) Ltd. ITD Cementation India Limited	0.22 0.19
Rural Electrification Corpn. Ltd. 2020	0.76	8.64% Power Grid Corpn. Of India Ltd. 2018	0.02	Ujjivan Financial Services Ltd	0.18
9.25% Power Grid Corpn. Of India Ltd. 2018 9.9% Housing Development Finance Corpn. Ltd.	0.65 2021 0.64	8.75% Reliance Industries Ltd. 2020 9.32% Power Finance Corpn. Ltd. 2019	0.02 0.01	Mahindra And Mahindra Ltd.	0.18
9.4% Rural Electrification Corpn. Ltd. 2021	0.64	9.04% Rural Electrification Corpn. Ltd. 2019	0.01	Tata Communications Ltd. Bajaj Finance Ltd.	0.18 0.18
9.6% LIC Housing Finance Ltd. 2021	0.63	8.95% Power Finance Corpn. Ltd. 2018	0.01	Tata Chemicals Ltd.	0.18
8.1% NTPC Ltd. 2021 8.75% LIC Housing Finance Ltd. 2021	0.61 0.61	8.95% HDFC Bank Ltd. 2022 8.6% Steel Authority Of India Ltd. 2019	0.01	Indusind Bank Ltd.	0.16
9.18% Housing Development Finance Corpn. Ltd.	2018 0.51	9.75% Rural Electrification Corpn. Ltd. 2021	0.004	Aurobindo Pharma Ltd. Bajaj Auto Ltd.	0.15 0.15
	2018 0.48	10.7% HDFC Bank Ltd. 2018	0.004	Dajaj Auto Liu.	0.10
9.2% Housing Development Finance Corpn. Ltd. 29.36% Power Finance Corpn. Ltd. 2021	0.46	10.7 % TIBI O Balik Eta. 2010	0.00.	Bosch Ltd.	0.14

Annexure as on 31st January 2017

Figures in percentage(%)



Indian Oil Corpn. Ltd.	0.13
Escorts Limited	0.13
Zee Entertainment Enterprises Ltd.	0.12
Britannia Industries Ltd.	0.11
Sanofi India Limited.	0.11
NBCC India Limited	0.11
Bharat Forge Ltd.	0.11
Cipla Ltd.	0.11
Mahanagar Gas Ltd	0.11
Nestle India Ltd.	0.11
Glenmark Pharmaceuticals Ltd.	0.10
Pidilite Industries Ltd.	0.10
India Cements Ltd.	0.10
Bharat Financial Inclusion Ltd	0.10
Teamlease Services Ltd	0.10
NIIT Ltd.	0.09
Shoppers Stop Ltd.	0.08
Sonata Software Ltd	0.07
Hindustan Petroleum Corpn. Ltd.	0.07
Sunteck Realty Limited	0.06
Mphasis Ltd.	0.05
HCL Technologies Ltd.	0.05
Tech Mahindra Ltd.	0.05
6% Zee Telefilms 2022	0.01

wiwii, Deposits, CBLO & Others	3.46
UTI Mutual Fund	0.98
Cash & Cash Equivalent	2.48

Birla Pension Growth Fund

Government Securities 42.00 6.97% Government Of India 2026 15.83 8.33% Government Of India 2026 9.89 8.97% Government Of India 2030 6.29 8.17% Government Of India 2044 6.00 8.24% Government Of India 2033 1.99 8.3% Government Of India 2042 1.00 8.83% Government Of India 2023 1.00 Corporate Debt 9.37% Power Finance Corpn. Ltd. 2024 7.95

Corporate Debt	23.90
9.37% Power Finance Corpn. Ltd. 2024	7.95
9.24% LIC Housing Finance Ltd. 2024	7.78
8.46% Housing Development Finance Corpn. Ltd.	2026 3.77
8.3% Rural Electrification Corpn. Ltd. 2025	2.27
8.7% Power Finance Corpn. Ltd. 2025	1.16
9.7% L&T Infra Debt Fund Limited 2024	0.96
Equity	19.67

9.7 /6 L&T IIIII a Debt Fullu Liiliiteu 2024	0.90
Equity	19.67
HDFC Bank Ltd.	1.46
Housing Development Finance Corpn. Ltd.	1.14
ITC Ltd.	1.12
Infosys Ltd.	0.95
ICICI Bank Ltd.	0.94
Maruti Suzuki India Ltd.	0.93
Reliance Industries Ltd.	0.92
Larsen & Toubro Ltd.	0.81
State Bank Of India	0.78
Tata Motors Ltd.	0.77
Kotak Mahindra Bank Ltd.	0.58
Indian Oil Corpn. Ltd.	0.52
Sun Pharmaceutical Inds. Ltd.	0.51
Mahanagar Gas Ltd	0.51
Indusind Bank Ltd.	0.50
Grasim Industries Ltd.	0.46
Zee Entertainment Enterprises Ltd.	0.45
Engineers India Ltd.	0.45
Nestle India Ltd.	0.44
Tata Chemicals Ltd.	0.44
Tech Mahindra Ltd.	0.44
LIC Housing Finance Ltd.	0.41
Sun Tv Network Ltd.	0.38
Multi Commodity Exchange Of India Ltd.	0.37
Bharat Forge Ltd.	0.36
Pidilite Industries Ltd.	0.35
Axis Bank Ltd.	0.32
Finolex Cables	0.32
United Spirits Ltd.	0.27
Tata Steel Ltd.	0.26
Divis Laboratories Ltd.	0.25
NBCC India Limited	0.22
Hindustan Unilever Ltd.	0.22
Glenmark Pharmaceuticals Ltd.	0.21
Cipla Ltd.	0.21
Gujarat State Fertilizers & Chemicals Ltd	0.19
Bosch Ltd.	0.16
6% Zee Telefilms 2022	0.03

MMI, Deposits, CBLO & Others	14.43
9.75% State Bank Of Bikaner And Jaipur 2019	3.55
9.75% State Bank Of Bikaner And Jaipur 2019	3.37
Reliance MF	0.77
Cash & Cash Equivalent	6.74
Birla Pension Enrich Fund	
Government Securities	24.42
8.28% Government Of India 2027	9.12
7.59% Government Of India 2026	7.09
8.3% Government Of India 2042 9.15% Government Of India 2024	5.20 1.51
8.6% Government Of India 2028	1.49
Corporate Debt	37.96
9.25% Power Grid Corpn. Of India Ltd. 2027	7.51
9.2% Cholamandalam Investment And	
Finance Co. Ltd. 2019	5.08
8.12% Export Import Bank Of India 2031	3.54
9.95% Food Corporation Of India 2022	2.22
9.55% Hindalco Industries Ltd. 2022	2.12
9.18% Housing Development Finance Corpn. Ltd	. 2018 2.02
8.74% Mahindra Rural Housing Finance Ltd 2019	9 2.01
8.9% Steel Authority Of India Ltd. 2019	1.99
9.81% Power Finance Corpn. Ltd. 2018	1.87
9.37% Power Finance Corpn. Ltd. 2024	1.47
8.05% NTPC Ltd. 2026	1.40
8.4% Larsen & Toubro Ltd. 2020	1.38
10.7% Indian Railway Finance Corpn. Ltd. 2023	1.18
9.02% Rural Electrification Corpn. Ltd. 2022	0.86
9.15% Export Import Bank Of India 2022	0.72
8.72% Kotak Mahindra Bank Ltd. 2022	0.70
8.13% Power Grid Corpn. Of India Ltd. 2022	0.69
8.49% L&T Infra Debt Fund Limited 2025	0.67

9.7% L&T Infra Debt Fund Limited 2024

0.53

Equity	34.74
GAIL (India) Ltd.	1.62
ICICI Bank Ltd.	1.38
Tata Motors Ltd.	1.32
Infosys Ltd.	1.31
Reliance Industries Ltd.	1.30
Indusind Bank Ltd.	1.27
State Bank Of India	1.12
Bharat Forge Ltd.	1.10
ITC Ltd.	1.10
HDFC Bank Ltd.	1.09
Hindustan Petroleum Corpn. Ltd.	1.04
Maruti Suzuki India Ltd.	1.00
Larsen & Toubro Ltd.	1.00
Bosch Ltd.	0.91
Housing Development Finance Corpn. Ltd.	0.89
Sun Pharmaceutical Inds. Ltd.	0.81
Kotak Mahindra Bank Ltd.	0.80
Cipla Ltd.	0.79
Tata Chemicals Ltd.	0.74
Cholamandalam Investment And Finance Co. Ltd.	
L&T Finance Holdings Ltd	0.61
Axis Bank Ltd.	0.61
Petronet LNG Ltd.	0.60
Nbcc India Limited	0.59
Indian Oil Corpn. Ltd.	0.58
Zee Entertainment Enterprises Ltd.	0.58
Bajaj Auto Ltd.	0.56
Federal Bank Ltd.	0.54
Finolex Cables	0.51
Cairn India Ltd.	0.51
Glenmark Pharmaceuticals Ltd.	0.51
Jain Irrigation Systems Ltd.	0.51
Ujjivan Financial Services Ltd	0.47
Gujarat Mineral Develpmenmt Corportaion	0.47
ITD Cementation India Limited	0.46
S.P. Apparels Limited	0.42
Hindalco Industries Ltd.	0.42
Asian Paints Ltd.	0.37
Mahindra And Mahindra Ltd.	0.36
India Cements Ltd.	0.36

Sun Tv Network Ltd.	0.32
Divis Laboratories Ltd.	0.32
Chennai Petroleum Corporation Limited	0.32
Aurobindo Pharma Ltd.	0.29
Mahanagar Gas Ltd	0.27
Mahindra And Mahindra Financial Services Ltd.	0.27
Bharat Financial Inclusion Ltd	0.23
Sonata Software Ltd	0.22
Escorts Limited	0.21
Grasim Industries Ltd.	0.20
Tech Mahindra Ltd.	0.20
Shoppers Stop Ltd.	0.20
PTC India Financial Services	0.13
Amara Raja Batteries Limited	0.10
6% Zee Telefilms 2022	0.04
Ratnamani Metals & Tubes Limited	0.03
Ramkrishna Forgings Limited	0.01
MMI, Deposits, CBLO & Others	2.89
HDB Financial Services Ltd 2017	0.32
Cash & Cash Equivalent	2.57
·	