

LIFE INSURANCE





PROTECTING INVESTING FINANCING ADVISING

Index	Page No.
Market Outlook	1
Fund Management Details	3
Investment Performance	4
Liquid Plus	6
Assure Fund	7
Income Advantage Fund	8
Income Advantage Guaranteed Fund	9
Protector Fund	10
Builder Fund	11
Balancer Fund	12
Enhancer Fund	13
Creator Fund	14
Magnifier Fund	15
Maximiser Fund	16
Maximiser Guaranteed Fund	17
Super 20 Fund	18
Multiplier Fund	19
Pure Equity Fund	20
Value & Momentum Fund	21
Capped Nifty Index Fund	22
Asset Allocation Fund	23
Platinum Plus II Fund	24
Platinum Plus III Fund	25
Platinum Plus IV Fund	26
Platinum Premier Fund	27
Platinum Advantage Fund	28
Foresight Single Pay Fund	29
Foresight 5 Pay Fund	30
Titanium I Fund	31
Titanium II Fund	32
Titanium III Fund	33
Pension Nourish Fund	34
Pension Growth Fund	35
Pension Enrich Fund	36
Annexure	37

Market Update

Economy Review

The key events in the month were -

Domestic factors

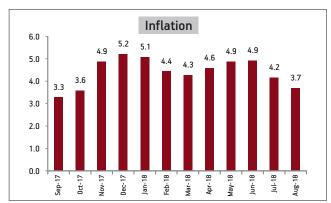
- a) Current Account Deficit and Import Duty Hike: India's current account deficit (CAD) widened to a four-quarter high at 2.4% of gross domestic product (GDP) in the April-June'18 period. The Union government increased the basic customs duty on 19 non-essential items. The total value of imports of these items in FY18 was \$13bn and the rationale behind this move is to curb imports in order to balance the CAD.
- b) Monsoon: Monsoon rainfall for 2018 ended up being 9% below average. Out of 36 meteorological subdivisions, rainfall has been excess/normal in 24 and deficient in 12 meteorological sub-divisions. Rainfall has been significantly below normal in East & North East India. Kharif crop sowing acreage is down 2% yoy.
- c) GST: Total GST collection was INR 944bn in August compared to INR 940bn in July. H1FY19 GST collection is 14% below budgeted figure of INR 1.12tn/month which poses significant challenge to the fiscal deficit target of 3.3%. The GST Council has set up a seven-member ministerial panel to examine the legality of imposing a new tax on certain goods and services to raise resources for natural calamity-hit states like Kerala.

Global factors

- a) US: Fed raised interest rates third time this year by 25bps taking the Fed rate range to 2.00-2.25%. US growth forecast was raised for 2018 from 2.8% to 3.1% and for 2019 from 2.4% to 2.5%.
- b) Trade War: US tariffed China on \$200bn and China retaliated with tariffs on \$60bn on US imports. US has now announced another \$267bn of additional tariffs on China.
- c) Crude Oil: Brent crude oil prices breached the \$85 per barrel, first time in last four years. Global oil markets remained tense because of the looming U.S. sanctions against Iran's oil exports.

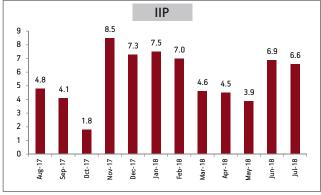
Domestic macro economic data.

Inflation (CPI) for August'18 came in at 3.69% against 4.17% in July'18. This was due to subdued prices of vegetable and pulses.



Source: Tradingeconomics.com

On the economy front, IIP decreased to 6.6% in July'18 vs 6.9% in June'18.



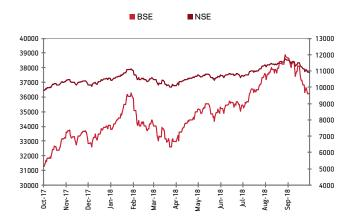
Source: Tradingeconomics.com

Outlook for Equities

In September, Indian markets saw a deep correction - Sensex fell around 6.3% and Nifty fell around 6.4% due to debt repayment default by IL&FS. The IL&FS fiasco led to potential liquidity issues for NBFCs. Government moves to supersede existing IL&FS board and the six new board of directors will take over the company immediately.

FIIs continued to be net sellers in the month of September' 2018. They sold around \$1.3bn in September' 18, taking the CYTD net outflow to \$2bn. While, DIIs has been investing constantly, they invested \$1.1bn in September'18 taking the CYTD tally to \$12.2bn.

Post the recent correction, Sensex is trading at 17x FY20e earnings closer to its 15 year average. We expect earnings growth of 18-20% CAGR for FY19 and FY20 but there could be risks ahead due to slowdown in credit growth by NBFCs. Liquidity issues in credit market, rising crude oil price, currency depreciation and tariff war remains an overhang. Investors in Equity funds can continue to invest for long-term as GDP and corporate earnings are expected to revive from current levels.



INDEX	28-Sep-18	31-Aug-18	% Change	
Nifty	10930.45	11680.50	-6.42%	
Sensex	36227.14	38645.07	-6.26%	
BSE 100	11140.99	12016.97	-7.29%	
Dow Jones	26458.31	25964.82	1.90%	
Nikkei	24120.04	22865.15	5.49%	
Hang Seng	lang Seng 27788.52		-0.36%	
Nasdaq	8046.35	8109.54	-0.78%	

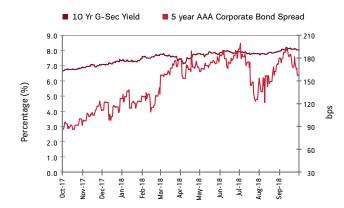
Outlook for Debt

Fixed income markets have been mired by volatile movements in the year. CPI inflation which is targeted for a range by RBI has risen to near 4% mostly contained by favorable food inflation. Brent crude has been on a consistent uptrend (27% up CYTD) and USD-INR (12% up CYTD) has reacted to consequent widening current account deficit. ECB relaxation measures were announced by RBI which has so far failed to stem the tide.

Liquidity in the system has been near neutral for a while with likelihood of the same turning negative. RBI has stepped in with relaxation in FALLCR and regular OMO purchases of Gsec of which INR 500bn has been conducted and INR 360bn is scheduled.

Fiscal concerns are continuing even as Government has announced a lower than expected borrowing for second half of the fiscal at INR 2.47tn. GST collections near the INR 940bn mark pose concerns. Apart from domestic environment and elections round the corner; dollar strength, pressure on EM's and rising US yields cause strain on domestic bond yields.

Yield on the 10 year Government bond has risen to 8.02% on September 28, 2018 from 7.95% on August 31, 2018. Current environment points towards a shift of range in yields towards 8.00% to 8.30% in the near term and corporate bond spread over gsec is likely to be near 65 basis points.



Key Indices	28-Sep-18	31-Aug-18	% Change
10 Year G-Sec	8.02%	7.95%	0.87%
5 Year G-Sec	8.07%	8.01%	0.74%
90 Day T Bill	6.99%	6.81%	2.58%
364 Day T-Bill	7.65%	7.31%	4.44%
Call Rates	6.46%	6.34%	1.86%

Fund Management Details

Debt Funds	SFIN No	Fund Manager
Liquid Plus	ULIF02807/10/11BSLLIQPLUS109	Ms. Richa Sharma
Assure Fund	ULIF01008/07/05BSLIASSURE109	Ms. Richa Sharma
Income Advantage Fund	ULIF01507/08/08BSLIINCADV109	Ms. Richa Sharma
Income Advantage Guaranteed Fund	ULIF03127/08/13BSLIINADGT109	Ms. Richa Sharma

Balanced Funds	SFIN No	Fund Manager			
		Equity	Debt		
Protector Fund	ULIF00313/03/01BSLPROTECT109	Mr. Sandeep Jain	Ms. Richa Sharma		
Builder Fund	ULIF00113/03/01BSLBUILDER109	Mr. Sandeep Jain	Ms. Richa Sharma		
Balancer Fund	ULIF00931/05/05BSLBALANCE109	Mr. Deven Sangoi	Ms. Richa Sharma		
Enhancer Fund	ULIF00213/03/01BSLENHANCE109	Mr. Deven Sangoi	Ms. Richa Sharma		
Creator Fund	ULIF00704/02/04BSLCREATOR109	Mr. Trilok Agarwal	Ms. Richa Sharma		

Equity Funds	SFIN No	Fund Manager				
=43		Equity	Debt			
Magnifier Fund	ULIF00826/06/04BSLIIMAGNI109	Mr. Deven Sangoi	Ms. Richa Sharma			
Maximiser Fund	ULIF01101/06/07BSLIINMAXI109	Mr. Sameer Mistry	-			
Maximiser Guaranteed Fund	ULIF03027/08/13BSLIMAXGT109	Mr. Sameer Mistry	-			
Super 20 Fund	ULIF01723/06/09BSLSUPER20109	Mr. Sameer Mistry	-			
Multiplier Fund	ULIF01217/10/07BSLINMULTI109	Mr. Bhaumik Bhatia	-			
Pure Equity Fund	ULIF02707/10/11BSLIPUREEQ109	Mr. Trilok Agarwal	-			
Value & Momentum Fund	ULIF02907/10/11BSLIVALUEM109	Mr. Deven Sangoi	-			
Capped Nifty Index Fund	ULIF03530/10/14BSLICNFIDX109	Mr. Deven Sangoi	-			

Asset allocation Fund	SFIN No	Fund Manager			
	5 1.5	Equity	Debt		
Asset Allocation Fund	ULIF03430/10/14BSLIASTALC109	Mr. Trilok Agarwal	Ms. Richa Sharma		

Pension Funds	SFIN No	Fund Manager			
1 Gilorett i allias		Equity	Debt		
Pension Nourish Fund	ULIF00604/03/03BSLNOURISH109	Mr. Deven Sangoi	Ms. Richa Sharma		
Pension Growth Fund	ULIF00504/03/03BSLIGROWTH109	Mr. Deven Sangoi	Ms. Richa Sharma		
Pension Enrich Fund	ULIF00404/03/03BSLIENRICH109	Mr. Trilok Agarwal	Ms. Richa Sharma		

Guaranteed NAV Funds	SFIN No	Fund Manager			
	5s	Equity	Debt		
Platinum Plus II Fund	ULIF01425/02/08BSLIIPLAT2109	Mr. Deven Sangoi	Ms. Richa Sharma		
Platinum Plus III Fund	ULIF01628/04/09BSLIIPLAT3109	Mr. Deven Sangoi	Ms. Richa Sharma		
Platinum Plus IV Fund	ULIF01816/09/09BSLIIPLAT4109	Mr. Deven Sangoi	Ms. Richa Sharma		
Platinum Premier Fund	ULIF02203/02/10BSLPLATPR1109	Mr. Deven Sangoi	Ms. Richa Sharma		
Platinum Advantage Fund	ULIF02408/09/10BSLPLATADV109	Mr. Deven Sangoi	Ms. Richa Sharma		
Foresight Single Pay Fund	ULIF02610/02/11BSLFSITSP1109	Mr. Deven Sangoi	Ms. Richa Sharma		
Foresight 5 Pay Fund	ULIF02510/02/11BSLFSIT5P1109	Mr. Deven Sangoi	Ms. Richa Sharma		
Titanium I Fund	ULIF01911/12/09BSLITITAN1109	Mr. Deven Sangoi	Ms. Richa Sharma		
Titanium II Fund	ULIF02011/12/09BSLITITAN2109	Mr. Deven Sangoi	Ms. Richa Sharma		
Titanium III Fund	ULIF02111/12/09BSLITITAN3109	Mr. Deven Sangoi	Ms. Richa Sharma		

Fund Manager	No. of Funds Managed							
Fully Maliage	Debt Fund	Balanced Fund	Equity Fund	Asset allocation fund	Guaranteed NAV Fund	Pension Fund		
Mr. Deven Sangoi	-	2	3	-	10	2		
Mr. Sameer Mistry	-	0	3	-	-	-		
Mr. Trilok Agarwal	-	1	1	1	-	1		
Mr. Sandeep Jain	-	2	-	-	-	-		
Mr. Bhaumik Bhatia	-	-	1	-	-	-		
Ms. Richa Sharma	4	5	1	1	10	3		

Performance at a glance as on 30th September 2018

Individual Funds

Figures in percentage (%)

Returns	Period	Liquid Plus	ВМ	Assure	ВМ	Income Advantage	ВМ	Income Advantage Guarantee	Protector	ВМ
	1 month	0.41	0.50	0.26	-0.12	0.21	-0.22	-0.02	-0.82	-1.00
Absolute	3 months	1.59	1.55	1.52	1.06	1.17	0.76	1.08	0.82	0.75
	6 months	3.25	3.08	2.41	1.32	0.41	0.09	0.31	0.46	0.38
	1 Year	6.47	6.02	5.17	3.10	1.48	0.73	1.24	1.29	1.03
	2 Years	6.54	5.76	6.11	4.74	3.58	3.57	3.61	4.47	4.13
0400	3 Years	6.86	6.00	6.91	5.84	6.12	5.51	5.83	6.70	5.98
CAGR	4 Years	7.12	6.34	7.33	6.54	7.79	6.73	7.16	7.89	6.87
	5 Years	7.45	6.72	7.80	7.00	8.22	7.37	-	9.02	7.94
	Since Inception	7.50	7.00	8.71	6.81	9.44	7.09	7.81	8.28	7.26

Returns	Period	Builder	ВМ	Balancer	ВМ	Enhancer	ВМ	Creator	ВМ	Magnifier	ВМ
	1 month	-1.69	-1.70	-1.88	-2.07	-2.75	-2.42	-3.82	-3.82	-6.46	-6.22
Absolute	3 months	0.83	0.83	0.89	0.80	0.40	0.84	0.90	0.97	0.05	1.14
	6 months	1.27	1.02	1.25	1.20	0.92	1.52	2.65	2.77	3.32	4.99
	1 Year	2.48	1.96	2.95	2.13	2.43	2.59	4.23	4.39	8.29	7.65
	2 Years	5.65	4.96	5.74	5.07	5.84	5.48	8.01	7.07	12.11	9.75
04.00	3 Years	7.91	6.51	7.85	6.47	7.55	6.72	9.21	7.69	11.55	9.13
CAGR	4 Years	8.83	7.04	8.59	6.82	7.82	6.89	9.14	7.14	9.59	7.01
	5 Years	10.47	8.54	10.59	8.53	9.92	8.82	12.46	9.94	14.98	11.56
	Since Inception	10.01	8.15	9.71	7.77	10.85	9.05	11.90	9.22	13.00	12.16

Returns	Period	Maximiser	вм	Maximiser Guarantee		вм	Multiplier		Pure Equity	Value Momentum		Capped Nifty Index	Asset Allocation
	1 month	-7.47	-6.62	-6.59	-6.41	-5.69	-11.34	-12.55	-7.25	-8.71	-6.62	-5.80	-1.34
Absolute	3 months	0.40	1.10	1.34	2.54	1.87	-5.10	-5.17	0.29	-4.92	1.10	2.97	1.05
	6 months	2.90	5.09	4.67	9.75	8.47	-9.15	-7.93	-0.80	-10.23	5.09	8.81	0.82
	1 Year	8.07	7.73	8.33	14.65	13.27	-3.32	-5.32	5.54	-9.49	7.73	12.47	5.63
	2 Years	11.99	9.98	10.72	13.61	11.66	10.12	4.23	11.01	5.62	9.98	12.40	8.61
0400	3 Years	11.07	9.30	10.16	11.73	9.43	14.02	7.98	12.07	9.95	9.30	11.06	10.44
CAGR	4 Years	9.02	6.93	8.69	9.15	6.41	14.83	8.89	11.36	8.30	6.93	-	-
	5 Years	15.60	11.98	-	14.76	11.16	24.77	16.80	18.90	17.73	11.98	-	-
	Since Inception	9.60	7.51	12.45	11.85	8.96	11.62	6.57	16.85	12.22	10.38	11.42	10.90

			OFIN				
Fund Name	Weightage	Index	Weightage	Index	Weightage	Index	SFIN
Liquid Plus	-	-	- 1	-	100%	Crisil Liquid Fund Index	ULIF02807/10/11BSLLIQPLUS109
Assure	-	-	100%	Crisil Short Term Bond Fund Index	-	-	ULIF01008/07/05BSLIASSURE109
Income Advantage	-	-	80%	Crisil Composite Bond Fund Index	20%	Crisil Liquid Fund Index	ULIF01507/08/08BSLIINCADV109
Income Advantage Guaranteed	-	-	-	-	-	-	ULIF03127/08/13BSLIINADGT109
Protector	10%	BSE 100	80%	Crisil Composite Bond Fund Index	10%	Crisil Liquid Fund Index	ULIF00313/03/01BSLPROTECT109
Builder	20%	BSE 100	70%	Crisil Composite Bond Fund Index	10%	Crisil Liquid Fund Index	ULIF00113/03/01BSLBUILDER109
Balancer	25%	BSE 100	65%	Crisil Composite Bond Fund Index	10%	Crisil Liquid Fund Index	ULIF00931/05/05BSLBALANCE109
Enhancer	30%	BSE 100	60%	Crisil Composite Bond Fund Index	10%	Crisil Liquid Fund Index	ULIF00213/03/01BSLENHANCE109
Creator	50%	BSE 100	40%	Crisil Composite Bond Fund Index	10%	Crisil Liquid Fund Index	ULIF00704/02/04BSLCREATOR109
Magnifier	85%	BSE 100	-	-	15%	Crisil Liquid Fund Index	ULIF00826/06/04BSLIIMAGNI109
Maximiser	90%	BSE 100	-	-	10%	Crisil Liquid Fund Index	ULIF01101/06/07BSLIINMAXI109
Maximiser Guaranteed	-	-	-	-	-	-	ULIF03027/08/13BSLIMAXGT109
Super 20	90%	BSE Sensex	-	_	10%	Crisil Liquid Fund Index	ULIF01723/06/09BSLSUPER20109
Multiplier	90%	Nifty Midcap 100	-	-	10%	Crisil Liquid Fund Index	ULIF01217/10/07BSLINMULTI109
Pure Equity	-	-	-	-	-	-	ULIF02707/10/11BSLIPUREEQ109
Value & Momentum	90%	BSE 100	-	-	10%	Crisil Liquid Fund Index	ULIF02907/10/11BSLIVALUEM109
Asset Allocation	-	-	-	-	-	-	ULIF03430/10/14BSLIASTALC109
Capped Nifty Index	-	-	-	-	-	-	ULIF03530/10/14BSLICNFIDX109

Disclaimer

This document is issued by ABSLI. While all reasonable care has been taken in preparing this document, no responsibility or liability is accepted for errors of fact or for any opinion expressed herein. This document is for information purposes only. It does not constitute any offer, recommendation or solicitation to any person to enter into any transaction or adopt any investment strategy, nor does it constitute any prediction of likely future movements in NAVs. Past performance is not necessarily indicative of future performance. We have reviewed the report, and in so far as it includes current or historical information, it is believed to be reliable though its accuracy or completeness cannot be guaranteed. Neither Aditya Birla Sun Life Insurance Company Limited, nor any person connected with it, accepts any liability arising from the use of this document. You are advised to make your own independent judgment with respect to any matter contained herein. The investment risk in investment portfolio is borne by the policyholder. The name of the funds do not in any way indicate their quality, future prospects or returns. The premium paid in unit linked life insurance policies are subject to investment risk associated with capital markets and the unit price of the units may go up or down based on the performance of investment find and factors influencing the capital market and the policyholder is responsible for his/her decisions Insurance is the subject matter of solicitation.

BEWARE OF SPURIOUS PHONE CALLS AND FICTITIOUS/FRAUDULENT OFFERS: IRDA clarifies to public that IRDA or its officials do not involve inactivities like sale of any kind of insurance or financial products nor invest premiums. IRDA does not announce any bonus. Public receiving such phone calls are requested to lodge a police complaint along with details of phone call, number.

Performance at a glance as on 30th September 2018

Guaranteed NAV Funds

Figures in percentage (%)

Returns	Period	Platinum Plus II	Platinum Plus III	Platinum Plus IV	Platinum Premier	Platinum Advantage
	1 month	-2.80	-2.94	-2.90	-2.83	-2.27
Absolute	3 months	1.62	1.42	1.43	1.18	1.24
	6 months	5.13	4.79	4.55	3.83	3.26
	1 Year	7.70	7.33	7.02	6.19	5.28
	2 Years	8.27	8.13	7.93	7.56	7.47
04.00	3 Years	7.81	7.81	7.74	7.17	7.21
CAGR	4 Years	7.32	7.13	6.95	6.59	6.46
	5 Years	12.20	12.15	12.23	12.16	12.52
	Since Inception	11.43	9.19	8.15	8.36	7.34

Returns	Period	Foresight - Single Pay	Foresight - 5 Pay	Titanium I	Titanium II	Titanium III
	1 month	-2.36	-2.32	-3.79	-4.10	-4.49
Absolute _	3 months	1.33	1.08	1.44	1.22	1.47
	6 months	2.89	2.62	5.39	5.24	5.95
	1 Year	5.12	4.48	7.83	7.42	8.80
	2 Years	7.79	6.90	8.61	8.44	9.34
0400	3 Years	7.69	7.18	8.33	8.24	9.20
CAGR -	4 Years	6.34	6.59	7.71	7.51	8.09
	5 Years	12.00	10.66	12.55	12.30	11.77
	Since Inception	8.64	7.32	8.70	8.58	7.65

Pension Funds

Figures in percentage (%)

Returns	Period	Pension - Nourish	ВМ	Pension - Growth	ВМ	Pension - Enrich	вм
	1 month	-0.85	-1.00	-1.30	-1.70	-2.56	-2.77
Absolute	3 months	1.20	0.75	1.29	0.83	0.70	0.88
	6 months	0.93	0.38	1.78	1.02	1.57	1.83
	1 Year	2.11	1.03	4.19	1.96	2.65	3.04
	2 Years	4.75	4.13	6.43	4.96	6.61	5.88
0400	3 Years	6.84	5.98	8.34	6.51	8.98	6.97
CAGR	4 Years	8.12	6.87	9.04	7.04	9.39	6.96
	5 Years	9.22	7.94	10.65	8.54	11.82	9.11
	Since Inception	8.13	7.20	10.01	8.29	11.29	9.66

Fund Name			OFIN				
rund Name	Weightage	Index	Weightage	Index	Weightage	Index	SFIN
Platinum Plus II	-	-	-	-	-	-	ULIF01425/02/08BSLIIPLAT2109
Platinum Plus III	-	-	-	-	-	-	ULIF01628/04/09BSLIIPLAT3109
Platinum Plus IV	-	-	-	-	-	-	ULIF01816/09/09BSLIIPLAT4109
Platinum Premier	-	-	-	-	-	-	ULIF02203/02/10BSLPLATPR1109
Platinum Advantage	-	-	-	-	-	-	ULIF02408/09/10BSLPLATADV109
Foresight - Single Pay	-	-	-	-	-	-	ULIF02610/02/11BSLFSITSP1109
Foresight - 5 Pay	-	-	-	-	-	-	ULIF02510/02/11BSLFSIT5P1109
Titanium I	-	-	-	-	-	-	ULIF01911/12/09BSLITITAN1109
Titanium II	-	-	-	-	-	-	ULIF02011/12/09BSLITITAN2109
Titanium III	-	-	-	-	-	-	ULIF02111/12/09BSLITITAN3109
Pension Nourish	10%	BSE 100	80%	Crisil Composite Bond Fund Index	10%	Crisil Liquid Fund Index	ULIF00604/03/03BSLNOURISH109
Pension Growth	20%	BSE 100	70%	Crisil Composite Bond Fund Index	10%	Crisil Liquid Fund Index	ULIF00504/03/03BSLIGROWTH109
Pension Enrich	35%	BSE 100	55%	Crisil Composite Bond Fund Index	10%	Crisil Liquid Fund Index	ULIF00404/03/03BSLIENRICH109

Disclaimer

This document is issued by ABSLI. While all reasonable care has been taken in preparing this document, no responsibility or liability is accepted for errors of fact or for any opinion expressed herein. This document is for information purposes only, It does not constitute any offer, recommendation or solicitation to any person to enter into any transaction or adopt any investment strategy, nor does it constitute any prediction of likely future movements in NAVs. Past performance is not necessarily indicative of future performance. We have reviewed the report, and in so far as it includes current or historical information, it is believed to be reliable though its accuracy or completeness cannot be guaranteed. Neither Aditya Birla Sun Life Insurance Company Limited, nor any person connected with it, accepts any liability arising from the use of this document. You are advised to make your own independent judgment with respect to any matter contained herein. The investment risk in investment portfolio is bome by the policyholder. The name of the funds do not in any way indicate their quality, future prospects or returns. The premium paid in unit linked life insurance policies are subject to investment risk associated with capital markets and the unit price of the units may go up or down based on the performance of investment fund and factors influencing the capital market and the policyholder is responsible for his/her decisions Insurance is the subject matter of solicitation.

BEWARE OF SPURIOUS PHONE CALLS AND FICTITIOUS/FRAJUDILENT OFFERS: IRDA clarifies to public that IRDA or its officials do not involve inactivities like sale of any kind of insurance or financial products nor invest premiums. IRDA does not announce any bonus. Public receiving such phone calls are requested to lodge a police complaint along with details of phone call, number.

Date of Inception: 09-Mar-12

OBJECTIVE: To provide superior risk-adjusted returns with low volatility at a high level of safety and liquidity through investments in high quality short term fixed income instruments – upto one year maturity.

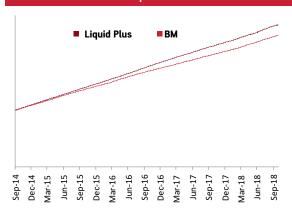
STRATEGY: Fund will invest in high quality short-term fixed income instruments – upto one year maturity. The endeavour will be to optimize returns while providing liquidity and safety with very low risk profile.

NAV as on 30th September 2018: ₹ 16.0741

BENCHMARK: Crisil Liquid Fund Index

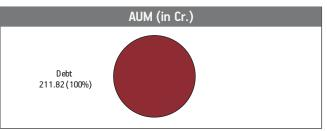
Asset held as on 30th September 2018: ₹ 211.82 Cr





Asset Allocation	Rating Profile
MMI, Deposits, CBLO & Others 37.72% NCD 62.28%	AA- 9.20% A1+ 26.67%

SECURITIES	Holding
CORPORATE DEBT	62.28%
8.12% ONGC Mangalore Petrochemicals Limited	
NCD (MD 10/06/2019)	8.27%
8.90% Steel Authority Of India (MD 01/05/2019)	
Call FR 01/05	7.10%
7.85% NABARD NCD (MD 31/05/2019)	7.03%
8.55% IRFC NCD (MD 15/01/2019)	4.73%
7.85% Power Finance Corporation Ltd NCD (MD 15/04/2019)	4.70%
7.72% IRFC NCD (MD 07/06/2019) Series 128	4.46%
9.02% REC. Ltd. NCD (MD 18/06/2019)	3.31%
7.85% HDFC Ltd NCD (MD 21/06/2019)	2.81%
8.65% HDB Financial Services Limited NCD (MD 12/02/2019)	2.37%
7.33% HDFC Ltd. NCD MD (11/12/2018)	2.36%
Other Corporate Debt	15.15%
MMI, Deposits, CBLO & Others	37.72%



Maturity (in years)	0.60
Yield to Maturity	8.33%
Modified Duration	0.33
Maturity Profil	e
100.00%	

Less than 2 years

Fund Update:

The average maturity of the fund has slightly increased at 0.60 years from 0.58 years on a MOM basis.

Liquid plus fund continues to be predominantly invested in highest rated fixed income instruments.

About The Fund Date of Inception: 12-Sep-05

OBJECTIVE: To provide capital conservation at a high level of safety and liquidity through judicious investments in high quality short-term debt.

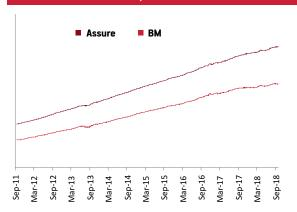
STRATEGY: To generate better return with low level of risk through investment into fixed interest securities having short-term maturity profile.

NAV as on 30th September 2018: ₹ 29.7470

BENCHMARK: Crisil Short Term Bond Fund Index

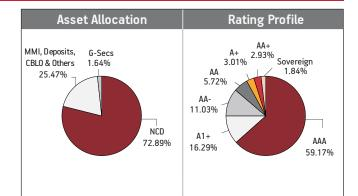
FUND MANAGER: Ms. Richa Sharma


Asset held as on 30th September 2018: ₹ 187.83 Cr



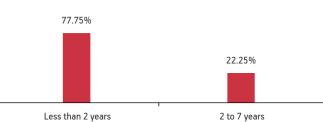
SECURITIES	Holding
GOVERNMENT SECURITIES	1.64%
9.23% State Developement -Gujrat 2022 (MD 30/03/2022) 9.14% State Developement -Andhra Pradesh 2022	1.00%
(MD 25/04/2022)	0.64%
CORPORATE DEBT	72.89%

CORPORATE DEBT	72.89%
8.90% Steel Authority Of India (MD 01/05/2019)	
Call FR 01/05	9.28%
7.90% NIRMA Ltd NCD SR III (MD 28/02/2020)	4.18%
8.12% ONGC Mangalore Petrochemicals Limited NCD	
(MD 10/06/2	3.71%
7.79% HDB Fin.Ser.Ltd NCD SR-A/1/104 Op 1	
(MD 14/06/2019)	2.91%
9.10% Fullerton India Credit Co.Ltd.NCD	
(15/12/2021)S-680pt-II	2.58%
9.75% U.P.Power Corp Series B (MD 20/10/20)	2.68%
8.85% Axis Finance Limited (MD 29/01/19)	2.67%
8.50% NHPC Ltd NCD SR-T STRRP A (MD 14/07/2019)	2.65%
8.40% Power Grid Corporation NCD (MD 27/05/2020) [B]	2.65%
8.40% Larsen & Toubro Ltd NCD (MD 24/09/2020)	2.65%
Other Corporate Debt	36.83%
MMI, Deposits, CBLO & Others	25.47%





maturity (in years)	1.43				
Yield to Maturity	8.65%				
•					
Modified Duration	1.09				
Mountou Duration	1.55				
Maturity Profile					



Fund Update:

The average maturity of the fund has slightly increased to 1.43 years from 1.38 years on a MOM basis.

Assure fund continues to be predominantly invested in highest rated fixed income instruments.

About The Fund Date of Inception: 22-Aug-08

OBJECTIVE: To provide capital preservation and regular income, at a high level of safety over a medium term horizon by investing in high quality debt instruments

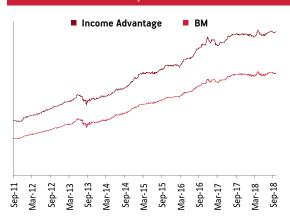
STRATEGY: To actively manage the fund by building a portfolio of fixed income instruments with medium term duration. The fund will invest in government securities, high rated corporate bonds, high quality money market instruments and other fixed income securities. The quality of the assets purchased would aim to minimize the credit risk and liquidity risk of the portfolio. The fund will maintain reasonable level of liquidity.

NAV as on 30th September 2018: ₹ 24.8877

BENCHMARK: Crisil Composite Bond Fund Index & Crisil Liquid Fund Index

Asset held as on 30th September 2018: ₹ 643.96 Cr

FUND MANAGER: Ms. Richa Sharma



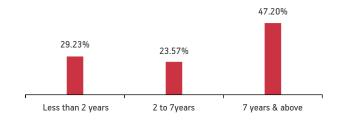
Asset Allocation	Rating Profile
MMI, Deposits, CBL0 & Others 11.28% NCD 46.73% G-Secs 41.99%	AA- 6.91% Sovereig AAA 38.22%

SECURITIES	Holding
GOVERNMENT SECURITIES	41.99%
7.17% GOI 2028 (MD 08/01/2028)	14.62%
7.59% GOI 2026 (MD 11/01/2026)	7.74%
7.61% GOI 2030 (MD 09/05/2030)	5.21%
7.88% GOI 2030 (MD 19/03/2030)	3.79%
8.15% State Developement Loan-Tamilnadu 2028	
(MD 09/05/2028)	3.77%
6.79% GOI 2027 (MD 15/05/2027)	3.57%
7.59% GOI 2029 (MD 20/03/2029)	1.48%
6.57% GOI 2033 (MD 05/12/2033)	0.66%
8.97% GOI 2030 (MD 05/12/2030)	0.49%
6.68% GOI 2031 (MD 17/09/2031)	0.28%
Other Government Securities	0.37%
CORPORATE DEBT	46.73%
8 82% Rural Electrification Corpn. Ltd. NCD (MD 12/04/202)	3) 3.87%

AUM (IN Cr.)
Debt 643.96 (100%)

6.68% GOI 2031 (MD 17/09/2031)	0.28%
Other Government Securities	0.37%
CORPORATE DEBT	46.73%
8.82% Rural Electrification Corpn. Ltd. NCD (MD 12/04/2023	3.87%
HDFC Ltd. ZCB (MD 10/05/2021)Series P-010	3.54%
Housing Developement Finance Corp ZCB SR-Q 013	
(MD09/03/2020)	3.47%
LIC Housing Finance Ltd. ZCB Opt-1 (MD 25/03/2021)	3.04%
LIC Housing Finance Ltd. TR 363 ZCB (MD 25/02/2020)	2.40%
8.25% Tata Sons Ltd. NCD (MD 23/03/2022)	2.29%
8.05% NTPC Ltd NCD (MD 05/05/2026)-Series 60	2.22%
8.33% Hinduja Leyland Finance Limited (MD 27/09/2019)	2.00%
9.25% Reliance Jio Infocomm Limited NCD (MD 16/06/2024	1.89%
8.12% ONGC Mangalore Petrochemicals Limited	
NCD (MD 10/06/2	1.78%
Other Corporate Debt	20.24%
MMI, Deposits, CBLO & Others	11.28%





Fund Update:

Exposure to G-secs has slightly increased to 41.99% from 41.26% and MMI has increased to 11.28% from 5.54% on a M0M basis.

Income Advantage fund continues to be predominantly invested in highest rated fixed income instruments.

About The Fund Date of Inception: 01-Jan-14

OBJECTIVE: To provide capital preservation and regular income, at a high level of safety over a medium term horizon by investing in high quality debt instruments

STRATEGY: To actively manage the fund by building a portfolio of fixed income instruments with medium term duration. The fund will invest in government securities, high rated corporate bonds, high quality money market instruments and other fixed income securities. The quality of the assets purchased would aim to minimize the credit risk and liquidity risk of the portfolio. The fund will maintain reasonable level of liquidity.

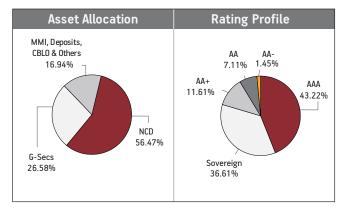
NAV as on 30th September 2018: ₹ 14.2907


Asset held as on 30th September 2018: ₹ 155.89 Cr

SECURITIES	Holding
GOVERNMENT SECURITIES	26.58%
7.35% GOI (MD 22/06/2024).	6.20%
7.59% GOI 2029 (MD 20/03/2029)	5.83%
8.17% GOI 2044 (MD 01/12/2044)	3.35%
7.61% GOI 2030 (MD 09/05/2030)	3.07%
8.83% GOI 2041 (MD 12/12/2041)	2.70%
8.79% GOI 2021 (MD 08/11/2021)	2.22%
8.60% GOI 2028 (MD 02/06/2028)	1.32%
8.13% GOI 2045 (MD 22/06/2045)	1.26%
8.30% GOI 2040 (MD 02/07/2040)	0.64%

CORPORATE DEBT	56.47%
8.50% Repco Home Finance Ltd NCD (MD 04/10/2019)	3.18%
7.55% Tube Investments Of India Ltd NCD (MD 20/02/202	20) 3.15%
8.29% MTNL NCD (MD 28/11/2024) Series IV-D 2014	3.14%
7.63% PNB Housing Finance Ltd NCD (MD 15/12/2020)	3.14%
7.89% Can Fin Homes Ltd. NCD MD (18/05/2022) Series 6	3.11%
8.12% Export Import Bank Of India NCD	
(MD 25/04/2031) SR-T02	3.02%
9.20% Cholamandalam Invt And Fin Co Ltd NCD	
(MD 29/03/2019)	2.57%
8.13% Power Grid Corporation NCD (MD 25/04/2022) [C]	2.51%
8.14% Nuclear Power Corpn Of India Ltd	
(MD 25/03/2026) SR-X	2.48%
9.13% Cholamandalam Investment And Finance Co. Ltd.	
NCD (MD 31/05/2019)	1.92%
Other Corporate Debt	28.24%
MMI, Deposits, CBLO & Others	16.94%

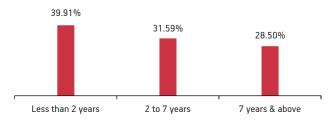
FUND MANAGER: Ms. Richa Sharma





Maturity (in years)	6.33
Yield to Maturity	8.38%
Modified Duration	3.81
Modified Duration	3.81





Fund Update:

Exposure to G-secs has slightly decreased to 26.58% from 26.88% and MMI has increased to 16.94% from 15.90% on a MOM basis.

Income Advantage Guaranteed fund continues to be predominantly invested in highest rated fixed income instruments.

About The Fund Date of Inception: 22-Mar-01

OBJECTIVE: To generate consistent returns through active management of a fixed income portfolio and focus on creating a long-term equity portfolio, which will enhance the yield of the composite portfolio with minimum risk appetite.

STRATEGY: To invest in fixed income securities with marginal exposure to equity up to 10% at low level of risk. This investment fund is suitable for those who want to preserve their capital and earn steady return on investment through higher exposure to debt securities.

NAV as on 30th September 2018: ₹ 40.3462

BENCHMARK: BSE 100, Crisil Composite Bond Fund Index & Crisil Liquid Fund Index

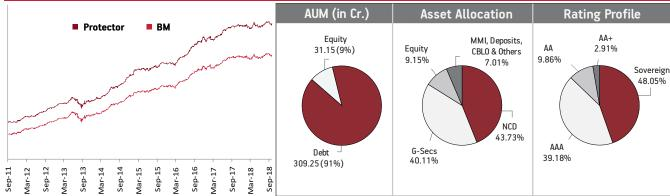
Asset held as on 30th September 2018: ₹ 340.41 Cr FUND MANAGER: Mr. Sandeep Jain (Equity), Ms. Richa Sharma (Debt)

1.49%

0.26%

4.45%

7.01%



Š	Σ	Š	Σ	Š	Σ	Š	Σ	Š	Σ	Š	Σ	Ň	Σ	Š	
					SE	CU	RITI	IES						Н	lolding
			GC	VE	RNM	1EN	T S	ECU	RIT	IES				L	40.11%
8 8 8 8 8 8 8 8 8 8 8 8 8 8 8 8 8 8 8 8	7.88% 7.59% 9.23% 7.59% 3.28% 3.24% 3.33% 7.95% 3.60% 3.30% Other	GO G	202 204 202 202 (ME 203 203 204	9 (M 3 (M 6 (M 7 (M 15/ 6 (M 2 (2 8 (M 2 (M	MD 20 MD 23 MD 11 MD 21 MD 09 8/08 MD 02 MD 31	0/03 8/12 1/01 1/09 2/027 8/20 8/20 1/12	/202 /204 /202 /202 /) /202 32) /202 /204	29) 33) 26) 27) 26)							10.04% 5.62% 3.04% 2.85% 2.22% 2.15% 1.93% 1.85% 1.51% 1.47% 7.44%
				CO	ORP	OR.	ATE	DE	ВТ					4	43.73%
8	2% Ta 9.57% 3.51% 7.99%	IRF Ind	C NC ia In	D (M frade	ID 31 ebt L	/05, td N	/202 CD (1	1) MD 1	0/05	5/202	21) S	RI			4.11% 3.00% 2.05%
ç	7.99 ⁹ 9.25% 9.61%	Ρον	ver 0	Grid (•				,		1.63% 1.50% 1.49%

9.25% Power Grid Corporation NCD (MD 26/12/2021)	1.48%
9.32% Power Finance Corporation Ltd (MD 17/09/2019)	1.48%
9.55% Hindalco Industries Ltd. NCD (MD 25/04/2022)	1.47%
Other Corporate Debt	24.03%
EQUITY	9.15%
HDFC Bank Limited	0.90%
Reliance Industries Limited	0.89%
Infosys Limited	0.56%
Housing Development Finance Corporation	0.52%
ITC Limited	0.39%
ICICI Bank Limited	0.31%
Tata Consultancy Services Limited	0.31%
IndusInd Bank Limited	0.28%
Sun Pharmaceuticals Industries Limited	0.27%

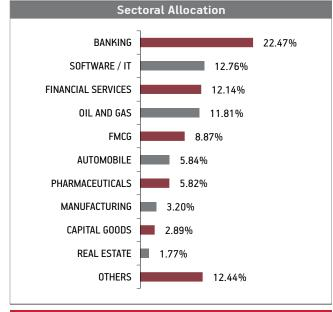
9.40% Rural Electrification Corpn. Ltd. NCD (MD 17/07/2021)

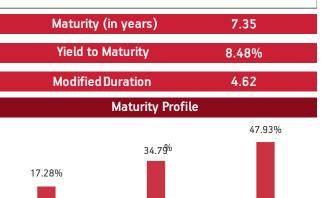
Refer annexure for complete portfolio details.

MMI, Deposits, CBLO & Others

Larsen & Toubro Limited

Other Equity





Less than 2 years Fund Update:

Exposure to G-secs has increased to 40.11% from 39.96% and MMI has increased to 7.01% from 6.42% on a MOM basis.

2 to 7 years

7 years & above

Protector fund continues to be predominantly invested in highest rated fixed income instruments.

About The Fund Date of Inception: 22-Mar-01

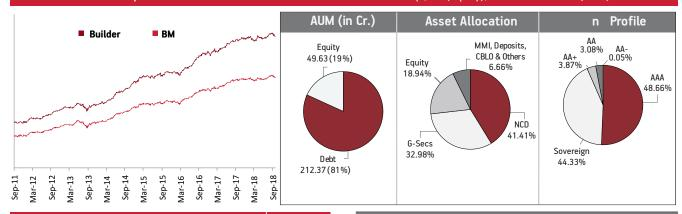
OBJECTIVE: To build your capital and generate better returns at moderate level of risk, over a medium or long-term period through a balance of investment in equity and debt.

STRATEGY: To generate better return with moderate level of risk through active management of fixed income portfolio and focus on creating long term equity portfolio, which will enhance yield of composite portfolio with low level of risk appetite.

NAV as on 30th September 2018: ₹ 53.3083

BENCHMARK: BSE 100, Crisil Composite Bond Fund Index & Crisil Liquid Fund Index

Asset held as on 30th September 2018: ₹ 262.00 Cr FUND MANAGER: Mr. Sandeep Jain (Equity), Ms. Richa Sharma (Debt)

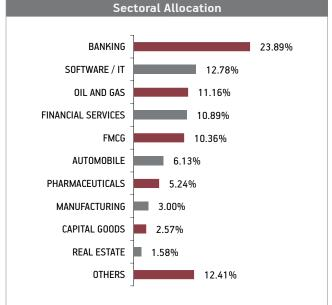


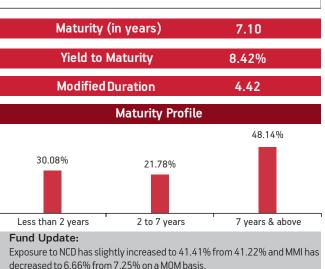
SECURITIES	Holding
GOVERNMENT SECURITIES	32.98%
8.28% GOI 2027 (MD 21/09/2027)	6.25%
7.59% GOI 2026 (MD 11/01/2026)	5.56%
6.97% GOI 2026 (MD 06/09/2026)	4.99%
8.17% GOI 2044 (MD 01/12/2044)	3.76%
7.88% GOI 2030 (MD 19/03/2030)	3.73%
8.32% GOI (MD 02/08/2032)	2.98%
8.79% GOI 2021 (MD 08/11/2021)	1.75%
7.95% GOI 2032 (28/08/2032)	1.58%
8.30% GOI 2040 (MD 02/07/2040)	1.33%
8.08% GOI (MD 02/08/2022)	0.95%
Other Government Securities	0.11%
CORPORATE DEBT	41.41%

CORPORATE DEBT	41.41%
8.65% RECL Ltd NCD (MD 15/01/2019)	3.13%
9.25% Power Grid Corporation Ltd NCD (MD 09/03/2027)	3.11%
9.81% Power Finance Corporation Ltd (MD 07/10/2018)	3.05%
7.99% Tata Motors Fin Ltd NCD. Zero Coupon	
(7.99% XIRR) NCD	2.12%
8.50% IRFC NCD (MD 22/06/2020)	2.02%
8.65% India Infradebt Ltd NCD (MD 21/08/2020)	1.90%
8.85% Axis Bank NCD (MD 05/12/2024)	1.90%
8.50% NHPC Ltd NCD SR-T STRRP D (MD 14/07/2022)	1.88%
8.042% Bajaj Finance Limited NCD (Option I)	
(MD 10/05/2021)	1.87%
8.29% MTNL NCD (MD 28/11/2024) Series IV-D 2014	1.87%
Other Corporate Debt	18.54%
FOLITY	18 94%

EQUITY	18.94%
HDFC Bank Limited	1.81%
Reliance Industries Limited	1.73%
ITC Limited	1.13%
Infosys Limited	1.07%
Housing Development Finance Corporation	1.04%
Tata Consultancy Services Limited	0.86%
Bandhan Bank Ltd	0.65%
Mahindra & Mahindra Limited	0.54%
IndusInd Bank Limited	0.52%
Kotak Mahindra Bank Limited	0.51%
Other Equity	9.09%
MMI, Deposits, CBLO & Others	6.66%

Refer annexure for complete portfolio details.





Builder fund continues to be predominantly invested in highest rated fixed income instruments.

About The Fund Date of Inception: 18-Jul-05

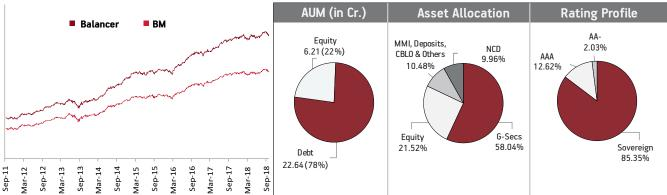
OBJECTIVE: The objective of this investment fund is to achieve value creation of the policyholder at an average risk level over medium to long-term period.

STRATEGY: The strategy is to invest predominantly in debt securities with an additional exposure to equity, maintaining medium term duration profile of the portfolio.

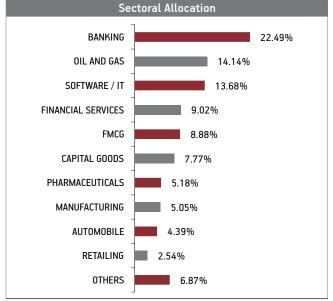
NAV as on 30th September 2018: ₹ 34.0300

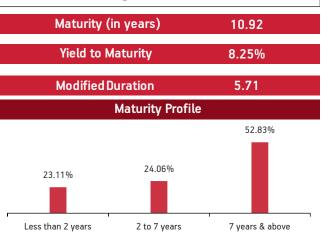
BENCHMARK: BSE 100, Crisil Composite Bond Fund Index & Crisil Liquid Fund Index

Asset held as on 30th September 2018: ₹ 28.85 Cr FUND MANAGER: Mr. Deven Sangoi (Equity), Ms. Richa Sharma (Debt)



Sep	Mar	Sep	Mar	Sep	Mar	Sep	Mar	Sep	Mar	Sep	Mar	Sep	Mar	Sep		
					SE	CU	RIT	IES						Н	lolding	
			GC	VEI	RNN	1EN	T S	ECU	RIT	ES				Ţ	58.04%	
8	3.17%	GOI	204	4 (N	1D 0	1/12	/204	4)							8.37%	
8	3.33%	GOI	202	6 (N	1D 09	9/07	/202	26)							7.00%	
	3.97%			•				30)							6.42%	
	3.20%		•				,	2)							5.93%	
).23% 3.60%			•											5.67% 5.34%	
	.00% .95%			•				.0)							3.04%	
	.64%			•			,								2.42%	
8	3.32%	GOI	(ME	02/	08/2	032)								2.09%	
	3.79%			•				21)							1.77%	
C)ther	Gove	ernm	ent	Secu	ıritie	S								9.99%	
				CO	DRP	OR	ATE	DE	BT					,	9.96%	
g	1.39%	Pov	ver F	inan	се С	orpo	ratio	n Lt	d NC	D (M	D 27	/08/	2019	3)	3.48%	
Ö	1.47%	Pov	ver 0	Grid (Corpo	orati	on Li	td NO	D (N	1D 31	1/03	/202	2)		2.64%	
Ö	.35%	Pov	ver 0	Grid (Corpo	orati	on N	CD (I	MD 2	9/08	/202	21)			1.75%	
	3.90%			utho	rity (of Ind	dia (I	MD 0	1/05	/201	19)					
_	all F	,													1.38%	
Ĝ	1.36%	Pov	ver F	inan	се С	orpn	. Ltc	I. NCI) (M	D 01,	/08/	2021	l)		0.70%	
						ΕQΙ	'TIL	Y						1	21.52%	
	Reliar					ited									2.16%	
	IDFC														2.11%	
	nfosy Iousii				ont E	inan	۰۰ ۲	orno	ratio	n					1.56% 1.39%	
	TC Lir	_		Jhiii	ent r	IIIdi	LE L	urpu	IdliU	П					1.28%	
	CICI E		-	ted											1.04%	
L	.arseı	n & T	oub	ro Li	mite	d									0.92%	
_	iun P							Limi	ted						0.68%	
	íotak						_								0.57%	
	/lahin			hind	Ira Li	mite	d								0.54%	
L)ther	⊏qui	Ly												9.27%	





Fund Update:

Exposure to equities has decreased to 21.52% from 25.15% and MMI has increased to 10.48% from 8.13% on a M0M basis.

Balancer fund continues to be predominantly invested in highest rated fixed income instruments.

Refer annexure for complete portfolio details.

MMI, Deposits, CBLO & Others

10.48%

About The Fund Date of Inception: 22-Mar-01

OBJECTIVE: To grow capital through enhanced returns over a medium to long-term period through investments in equity and debt instruments, thereby providing a good balance between risk and return. This investment fund is suitable for those who want to earn higher return on investment through balanced exposure to equity and debt securities.

STRATEGY: To earn capital appreciation by maintaining a diversified equity portfolio and seek to earn regular returns on the fixed income portfolio by active management resulting in wealth creation for policy owners.

NAV as on 30th September 2018: ₹ 60.8905

BENCHMARK: BSE 100, Crisil Composite Bond Fund Index & Crisil Liquid Fund Index

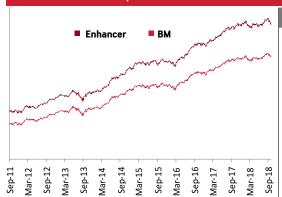
1.83%

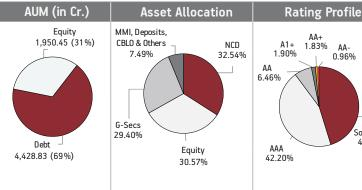
AA-0.96%

Sovereign

46.66%

Asset held as on 30th September 2018: ₹ 6379.28 Cr FUND MANAGER: Mr. Deven Sangoi (Equity), Ms. Richa Sharma (Debt)



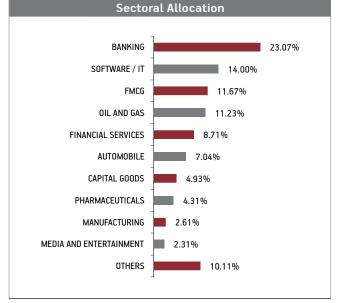


SECURITIES	Holding
GOVERNMENT SECURITIES	29.40%
9.23% GOI 2043 (MD 23/12/2043)	3.04%
8.60% GOI 2028 (MD 02/06/2028)	3.00%
7.17% GOI 2028 (MD 08/01/2028)	2.59%
8.83% GOI 2023 (MD 25/11/2023)	1.91%
9.20% GOI 2030 (MD 30/09/2030)	1.60%
6.97% GOI 2026 (MD 06/09/2026)	1.36%
7.88% GOI 2030 (MD 19/03/2030)	1.30%
7.59% GOI 2029 (MD 20/03/2029)	1.13%
8.26% GOI 2027 (MD 02/08/2027)	1.01%
8.40% GOI 2024 (MD 28/07/2024)	0.95%
Other Government Securities	11.50%

CORPORATE DEBT	32.54%
2% Tata Steel Ltd NCD (MD 23/04/2022)	1.13%
9.05% SBI Perpetual NCD (Call- 27/01/2020)	
Step Up Rate 9.55	0.75%
9.55% Hindalco Industries Ltd. NCD (MD 25/04/2022)	0.68%
7.23% Power Finance Corpn. Ltd. NCD	
(MD 05/01/2027) (SR:155)	0.57%
9.10% SBI Perpetual NCD Call/Step-Up 25/11/2019	0.47%
7.50% Apollo Tyres Limited Maturity 20Th Oct 2023	0.44%
9.39% Power Finance Corporation Ltd NCD (MD 27/08/2029	9) 0.42%
8.75% Larsen & Toubro Ltd Part Pay Step-up 9.15	
NCD 11/05/2020	0.39%
9.02% REC. Ltd. NCD (MD 19/11/2022)	0.39%
8.65% Larsen & Tubro Ltd. Reset 8.95% (MD 26/05/2020)	0.39%
Other Corporate Debt	26.91%
	l .

EQUITY	30.57%
HDFC Bank Limited	2.84%
Reliance Industries Limited	2.73%
Infosys Limited	2.18%
ITC Limited	2.14%
Housing Development Finance Corporation	1.93%
Tata Consultancy Services Limited	1.15%
Larsen & Toubro Limited	1.11%
Mahindra & Mahindra Limited	0.92%
ICICI Bank Limited	0.92%
Maruti Suzuki India Limited	0.77%
Other Equity	13.89%
MMI, Deposits, CBLO & Others	7.49%

Refer annexure for complete portfolio details.



Maturity (in years)	7.64
Yield to Maturity	8.46%
Modified Duration	4.66



Fund Update:

Exposure to equities has decreased to 30.57% from 32.68% and MMI has increased to 7.49% from 6.57% on a MOM basis.

Enhancer fund continues to be predominantly invested in highest rated fixed income instruments.

Date of Inception: 23-Feb-04

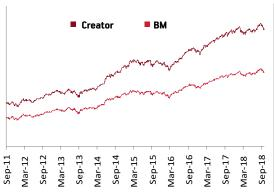
OBJECTIVE: To achieve optimum balance between growth and stability to provide long-term capital appreciation with balanced level of risk by investing in fixed income securities and high quality equity security. This fund option is for those who are willing to take average to high level of risk to earn attractive returns over a long period of time.

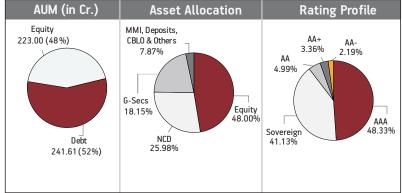
STRATEGY: To invest into fixed income securities & maintaining diversified equity portfolio along with active fund management of the policyholder's wealth in long run.

NAV as on 30th September 2018: ₹ 51.7065

BENCHMARK: BSE 100, Crisil Composite Bond Fund Index & Crisil Liquid Fund Index

Asset held as on 30th September 2018: ₹ 464.61 Cr FUND MANAGER: Mr. Trilok Agarwal (Equity), Ms. Richa Sharma (Debt)



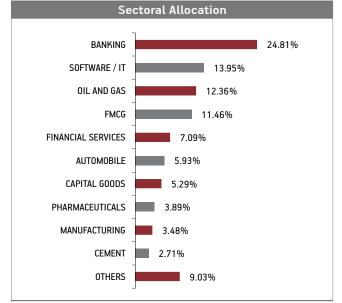


SECURITIES	Holding
GOVERNMENT SECURITIES	18.15%
9.23% GOI 2043 (MD 23/12/2043)	3.69%
8.28% GOI 2027 (MD 21/09/2027)	2.71%
8.33% GOI 2026 (MD 09/07/2026)	2.17%
6.97% GOI 2026 (MD 06/09/2026)	2.01%
8.60% GOI 2028 (MD 02/06/2028)	1.11%
7.88% GOI 2030 (MD 19/03/2030)	1.05%
7.59% GOI 2026 (MD 11/01/2026)	0.94%
8.24% GOI (MD 15/02/2027)	0.89%
8.13% GOI (MD 21/09/2022)	0.70%
8.28% GOI (MD 15/02/2032)	0.65%
Other Government Securities	2.24%
CORPORATE DEBT	25.98%
0 (00) DEC 1 : 1 NCD (ND 4E (0E (2024)	2.020/

CORPORATE DEBT	25.98%
9.40% REC. Ltd. NCD (MD 17/07/2021)	3.92%
8.75% HDFC Ltd. NCD (04/03/2021)(Series P-002)	
(Put Opt 14/0)	2.15%
8.29% MTNL NCD (MD 28/11/2024) Series IV-D 2014	2.11%
8.51% India Infradebt Ltd NCD (MD 10/05/2021) SR I	1.50%
8.50% Repco Home Finance Ltd NCD (MD 04/10/2019)	1.28%
7.69% BPCL Ltd NCD (MD 16/01/2023)-2018-Series I	1.24%
8.45% IRFC NCD (MD 26/12/2018)	1.08%
8.85% Bajaj Finance Limited NCD	
(MD 23/03/2021)(Series 159-)	1.08%
8.85% Axis Bank NCD (MD 05/12/2024)	1.07%
8.72% Kotak Mahindra Bank Ltd NCD (MD 14/01/2022)	1.07%
Other Corporate Debt	9.49%

EQUITY	48.00%
HDFC Bank Limited	4.63%
Reliance Industries Limited	4.14%
Infosys Limited	2.88%
ITC Limited	2.73%
Housing Development Finance Corporation	2.30%
ICICI Bank Limited	1.94%
Larsen & Toubro Limited	1.75%
Kotak Mahindra Bank Limited	1.38%
Tata Consultancy Services Limited	1.37%
Mahindra & Mahindra Limited	1.26%
Other Equity	23.61%
MMI, Deposits, CBLO & Others	7.87%

Refer annexure for complete portfolio details.



Maturity (in years)	6.99
Yield to Maturity	8.54%
Modified Duration	4.20



Fund Update:

Exposure to equities has decreased to 48.00% from 49.17% and MMI has slightly increased to 7.87% from 7.62% on a MOM basis.

Creator fund continues to be predominantly invested in large cap stocks and maintains a well diversified portfolio with investments made across various About The Fund Date of Inception: 12-Aug-04

OBJECTIVE: To maximize wealth by actively managing a diversified equity portfolio.

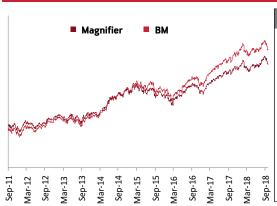
STRATEGY: To invest in high quality equity security to provide long-term capital appreciation with high level of risk. This fund is suitable for those who want to have wealth maximization over long-term period with equity market dynamics.

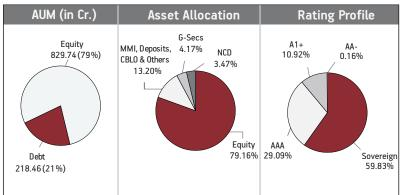
NAV as on 30th September 2018: ₹ 56.2893

BENCHMARK: BSE 100 & Crisil Liquid Fund Index

Asset held as on 30th September 2018: ₹ 1048.20 Cr

FUND MANAGER: Mr. Deven Sangoi (Equity), Ms. Richa Sharma (Debt)

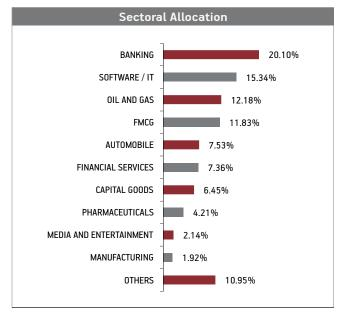




SECURITIES	Holding
GOVERNMENT SECURITIES	4.17%
364 Days Tbill (MD 18/07/2019)	1.81%
182 Days Tbill (MD 27/12/2018)	1.41%
182 Days Tbill (MD 17/01/2019)	0.94%
5.64% GOI (MD 02/01/2019)	0.02%

CORPORATE DEBT	3.47%
8.80% RECL Ltd NCD (MD 06/10/2019)	0.95%
7.56% LIC Housing Finance Ltd NCD TR-333 (MD 21/12/2018	3) 0.76%
7.085%LIC Housing Finance Ltd NCD TR-3480p-II	
(MD 23/04/2019)	0.43%
9.81% Power Finance Corporation Ltd (MD 07/10/2018)	0.39%
7.85% HDFC Ltd NCD (MD 21/06/2019)	0.28%
9.63% REC. Ltd. NCD (MD 05/02/2019)	0.18%
11.25% Power Finance Corporation Ltd NCD (MD 28/11/2018	3) 0.10%
9.9% HDFC Ltd NCD (MD 29/12/2018)	0.10%
9.02% Rural Electrification Corpn. Ltd. NCD (MD 18/06/2019)	0.10%
8.65% RECL Ltd NCD (MD 15/01/2019)	0.09%
Other Corporate Debt	0.10%

EQUITY	79.16%
Reliance Industries Limited	7.22%
HDFC Bank Limited	6.82%
Infosys Limited	5.66%
ITC Limited	5.66%
Housing Development Finance Corporation	4.21%
Tata Consultancy Services Limited	2.97%
Larsen & Toubro Limited	2.87%
ICICI Bank Limited	2.43%
Mahindra & Mahindra Limited	2.39%
Maruti Suzuki India Limited	2.37%
Other Equity	36.56%
MMI, Deposits, CBLO & Others	13.20%





Fund Update:

Exposure to equities has decreased to 79.16% from 80.52% and MMI has increased to 13.20% from 11.66% on a MOM basis.

Magnifier fund continues to be predominantly invested in large cap stocks and maintains a well diversified portfolio with investments made across various sectors.

Modified Duration of the Fund is 0.12.

About The Fund Date of Inception: 12-Jun-07

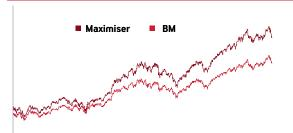
OBJECTIVE: To provide long term capital appreciation by actively managing a well-diversified equity portfolio of fundamentally strong blue chip companies. Further, the fund seeks to provide a cushion against the sudden volatility in the equities through some investments in short term money market instruments.

STRATEGY: To build and actively manage a well-diversified equity portfolio of value and growth driven stocks by following a research focused investment approach. While appreciating the high risk associated with equities, the fund would attempt to maximize the risk-return pay off for the long-term advantage of the policyholders. The fund will also explore the option of having exposure to quality mid cap stocks. The non-equity portion of the fund will be invested in good rated (P1/A1 & above) money market instruments and fixed deposits. The fund will also maintain a reasonable level of liquidity.

NAV as on 30th September 2018: ₹ 28.1993

BENCHMARK: BSE 100 & Crisil Liquid Fund Index

Asset held as on 30th September 2018: ₹ 1817.04 Cr

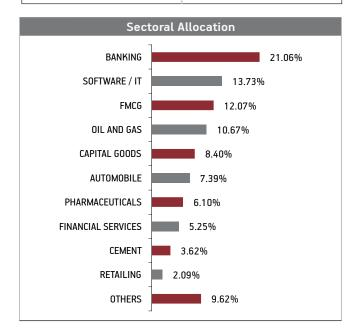




SECONTILES	
EQUITY	94.65%
Reliance Industries Limited	7.88%
HDFC Bank Limited	7.80%
ITC Limited	6.17%
Infosys Limited	5.61%
ICICI Bank Limited	3.44%
Tata Consultancy Services Limited	3.36%
Housing Development Finance Corporation	3.13%
Larsen & Toubro Limited	3.10%
Maruti Suzuki India Limited	3.04%
Mahindra & Mahindra Limited	2.75%
Other Equity	48.37%
MMI, Deposits, CBLO & Others	5.35%

Asset Allocation MMI, Deposits, CBLO & Others 5.35% Equity 97.22(5%)

FUND MANAGER: Mr. Sameer Mistry





Fund Update:

Exposure to equities has slightly increased to 94.65% from 94.31% and MMI has slightly decreased to 5.35% from 5.69% on a MOM basis.

Maximiser fund is predominantly invested in large cap stocks and maintains a well diversified portfolio with investments made across various sectors.

About The Fund Date of Inception: 01-Jan-14

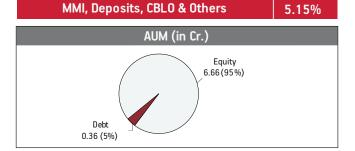
OBJECTIVE: To provide long term capital appreciation by actively managing a well-diversified equity portfolio of fundamentally strong bluechip companies. Further, the fund seeks to provide a cushion against the sudden volatility in the equities through some investments in short-term money market instruments.

STRATEGY: To build and actively manage a well-diversified equity portfolio of value and growth driven stocks by following a research focused investment approach. While appreciating the high risk associated with equities, the fund would attempt to maximise the risk-return pay off for the long-term advantage of the policyholders. The fund will also explore the option of having exposure to quality mid-cap stocks. The non-equity portion of the fund will be invested in good rated (P1/A1 & above) money market instruments and fixed deposits. The fund will also maintain a reasonable level of liquidity.

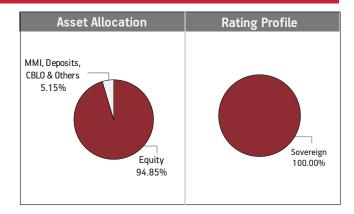
NAV as on 30th September 2018: ₹ 17.4542

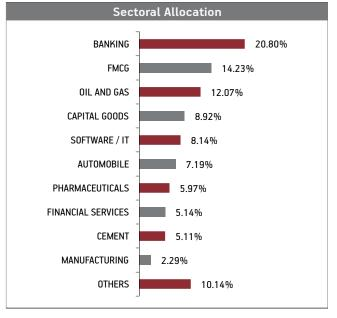
Asset held as on 30th September 2018: ₹ 7.02 Cr

SECURITIES	Holding
EQUITY	94.85%
HDFC Bank Limited	8.82%
Reliance Industries Limited	8.26%
ITC Limited	6.40%
Infosys Limited	4.90%
Mahindra & Mahindra Limited	4.31%
Larsen & Toubro Limited	4.16%
ICICI Bank Limited	4.04%
Housing Development Finance Corporation	3.69%
Tata Consultancy Services Limited	2.82%
Maruti Suzuki India Limited	2.51%
Other Equity	44.94%

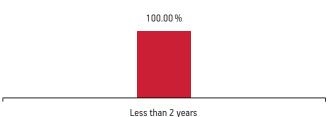


FUND MANAGER: Mr. Sameer Mistry





Maturity Profile



Less than 2 ye

Fund Update:

Exposure to equities has decreased to 94.85% from 95.36% and MMI has increased to 5.15% from 4.64% on a MOM basis.

Maximiser Guaranteed fund is predominantly invested in large cap stocks and maintains a well diversified portfolio with investments made across various sectors.

About The Fund Date of Inception: 06-Jul-09

OBJECTIVE: To generate long-term capital appreciation for policy holders by making investments in fundamentally strong and liquid large cap companies.

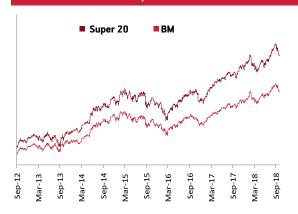
STRATEGY: To build and actively manage an equity portfolio of 20 fundamentally strong large cap stocks in terms of market capitalization by following an in-depth research-focused investment approach. The fund will attempt to adequately diversify across sectors. The fund will invest in companies having financial strength, robust, efficient & visionary management, enjoying competitive advantage along with good growth prospects & adequate market liquidity. The fund will adopt a disciplined yet flexible long-term approach towards investing with a focus on generating long-term capital appreciation. The non-equity portion of the fund will be invested in high rated money market instruments and fixed deposits. The fund will also maintain reasonable level of liquidity.

NAV as on 30th September 2018: ₹ 28.1472

BENCHMARK: BSE Sensex & Crisil Liquid Fund Index

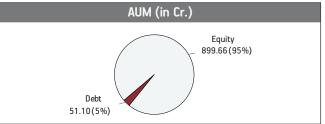
Asset held as on 30th September 2018: ₹ 950.76 Cr

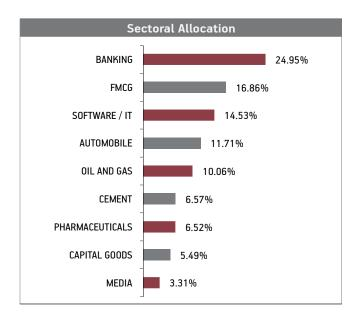




Asset Allocation	
MMI, Deposits, CBL0 & Others 5.37% Equity 94.63%	

SECURITIES	Holding
EQUITY	94.63%
Reliance Industries Limited	9.51%
HDFC Bank Limited	9.48%
ITC Limited	8.86%
Infosys Limited	8.19%
Tata Consultancy Services Limited	5.56%
Larsen & Toubro Limited	5.19%
Mahindra & Mahindra Limited	4.85%
Kotak Mahindra Bank Limited	4.51%
Hindustan Unilever Limited	4.50%
ICICI Bank Limited	4.12%
Other Equity	29.85%
MMI. Deposits. CBLO & Others	5.37%





Fund Update:

Exposure to equities has increased to 94.63% from 93.88% and MMI has decreased to 5.37% from 6.12% on a MOM basis.

Super 20 fund is predominantly invested in large cap stocks and maintains a concentrated portfolio.

About The Fund Date of Inception: 30-0ct-07

OBJECTIVE: To provide long-term wealth maximization by actively managing a well-diversified equity portfolio, predominantly comprising of companies whose market capitalisation is close to Rs. 1000 crores and above.

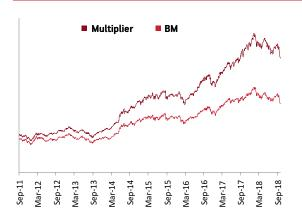
STRATEGY: To build and actively manage a well-diversified equity portfolio of value and growth driven stocks by following a research driven investment approach. The investments would be predominantly made in mid-cap stocks, with an option to invest 30% in large-cap stocks as well. While appreciating the high risk associated with equities, the fund would attempt to maximize the risk-return pay-off for the long-term advantage of the policyholders. The fund will also maintain reasonable level of liquidity.

NAV as on 30th September 2018: ₹ 33.2527

BENCHMARK: Nifty Midcap 100 & Crisil Liquid Fund Index

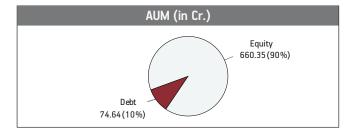
Asset held as on 30th September 2018: ₹ 734.99 Cr

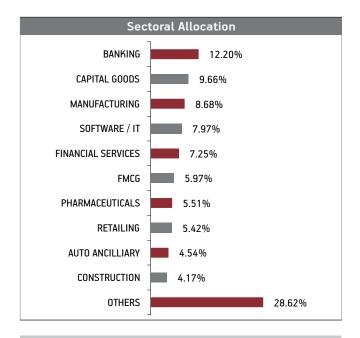




Asset Allocation	
MMI, Deposits,	
CBLO & Others	
10.16% —	
Equity 89.84%	

SECURITIES	Holding
EQUITY	89.84%
Crompton Greaves Consumer Electricals Limited	2.75%
Majesco Limited	2.74%
RBL Bank Limited	2.51%
IndusInd Bank Limited	2.48%
Future Retail Limited	2.47%
Delta Corp Limited	2.25%
ITC Limited	2.25%
Container Corporation Of India Limited	2.15%
Mahindra N Mahindra Financial Services Limited	2.14%
Asian Paints Limited	2.11%
Other Equity	65.99%
MMI, Deposits, CBLO & Others	10.16%





Fund Update:

Exposure to equities has decreased to 89.84% from 98.64% and MMI has increased to 10.16% from 1.36% on M0M basis.

Multiplier fund is predominantly invested in high quality mid cap stocks and maintains a well diversified portfolio with investments made across various sectors.

About The Fund Date of Inception: 09-Mar-12

OBJECTIVE: To provide long-term wealth creation by actively managing portfolio through investment in selective businesses. Fund will not invest in businesses that provide goods or services in gambling, lottery /contests, animal produce, liquor, tobacco, entertainment like films or hotels, banks and financial institutions.

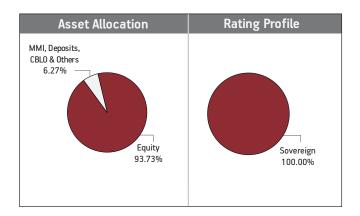
STRATEGY: To build and actively manage a well-diversified equity portfolio of value and growth driven fundamentally strong companies by following a research-focused investment approach. Equity investments in companies will be made in strict compliance with the objective of the fund. The fund will not invest in banks and financial institutions and companies whose interest income exceeds 3% of total revenues. Investment in leveraged-firms is restrained on the provision that heavily indebted companies ought to serve a considerable amount of their revenue in interest payments.

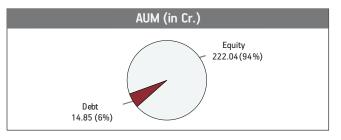
NAV as on 30th September 2018: ₹ 27.8005

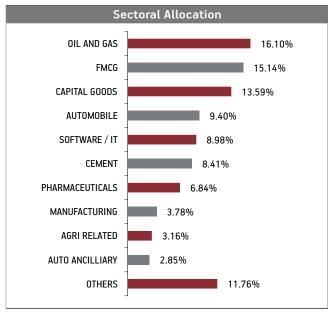
Asset held as on 30th September 2018: ₹ 236.89 Cr

SECURITIES	Holding
EQUITY	93.73%
Reliance Industries Limited	8.63%
Larsen & Toubro Limited	4.61%
Maruti Suzuki India Limited	3.44%
Mahindra & Mahindra Limited	3.23%
Asian Paints Limited	3.05%
Hindustan Unilever Limited	3.01%
Ambuja Cements Limited	2.98%
Nestle India Limited	2.81%
Petronet LNG Limited	2.50%
Ultratech Cement Limited	2.49%
Other Equity	56.98%
MMI, Deposits, CBLO & Others	6.27%

FUND MANAGER: Mr. Trilok Agarwal







Fund Update:

Exposure to equities has increased to 93.73% from 87.86% and MMI has decreased to 6.27% from 12.14% on a M0M basis.

Pure Equity fund maintains a diversified portfolio across various sectors excluding Media, Financial and Liquor sector.

About The Fund Date of Inception: 09-Mar-12

OBJECTIVE: To provide long-term wealth maximization by managing a well-diversified equity portfolio predominantly comprising of deep value stocks with strong price and earnings momentum.

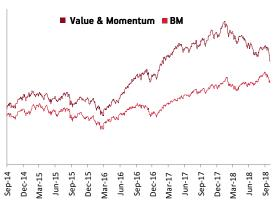
STRATEGY: To build and manage a well-diversified equity portfolio of value and momentum driven stocks by following a prudent mix of qualitative and quantitative investment factors. This strategy has outperformed the broader market indices over long-term. The fund would seek to identify companies, which have attractive business fundamentals, competent management and prospects of robust future growth and are yet available at a discount to their intrinsic value and display good momentum. The fund will also maintain reasonable levels of liquidity.

NAV as on 30th September 2018: ₹ 21.3123

BENCHMARK: BSE 100 & Crisil Liquid Fund Index

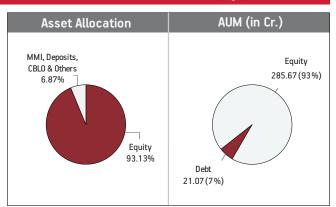
Asset held as on 30th September 2018: ₹ 306.74 Cr

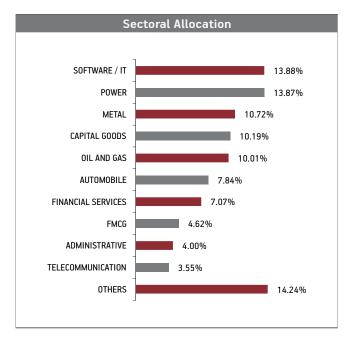




and the state of t	~~~\ ~~~\
Sep-14 Mar-15 Jun-15 Sep-15 Dec-15 Mar-16 Jun-16 Sep-16 Dec-16 Mar-17 Jun-17 Sep-17 Jun-17	Sep-18 -
SECURITIES	Но
EOUITY	93

SECURITIES	Holding
EQUITY	93.13%
Infosys Limited	7.62%
Hero Motocorp Limited	7.30%
NTPC Limited	5.36%
BSE Limited	4.32%
Bajaj Corp Limited	4.30%
Vedanta Limited	4.04%
NLC India Limited	3.97%
Care Ratings Limited	3.73%
PTC India Limited	3.59%
Greaves Cotton Limited	3.58%
Other Equity	45.32%
MMI, Deposits, CBLO & Others	6.87%







Fund Update:

Exposure to equities has increased to 93.13% from 92.81% and MMI has decreased to 6.87% from 7.19% on a MOM basis.

Value & Momentum fund is predominantly invested in quality midcap stocks complying with value criteria.

About The Fund Date of Inception: 24-Sep-15

OBJECTIVE: To provide capital appreciation by investing in a portfolio of equity shares that form part of a capped nifty Index.

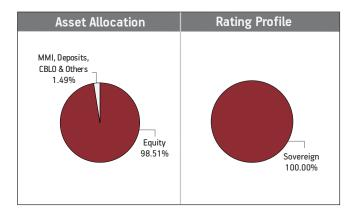
STRATEGY: To invest in all the equity shares that form part of the Capped Nifty in the same proportion as the Capped Nifty. The Capped Nifty Index will have all 50 companies that form part of Nifty index and will be rebalanced on a quarterly basis. The index composition will change with every change in the price of Nifty constituents. Rebalancing to meet the capping requirements will be done on a quarterly basis.

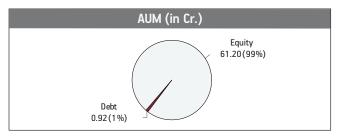
NAV as on 30th September 2018: ₹ 13.8620

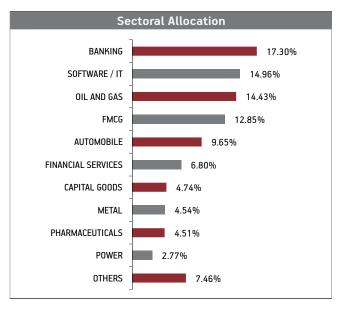
Asset held as on 30th September 2018: ₹ 62.13 Cr

SECURITIES	Holding
EQUITY	98.51%
Reliance Industries Limited	9.49%
ITC Limited	7.56%
HDFC Bank Limited	6.52%
Infosys Limited	6.16%
Tata Consultancy Services Limited	5.22%
Larsen & Toubro Limited	4.67%
Housing Development Finance Corporation	4.47%
Hindustan Unilever Limited	3.42%
ICICI Bank Limited	3.10%
Maruti Suzuki India Limited	2.90%
Other Equity	45.00%
MMI, Deposits, CBLO & Others	1.49%

FUND MANAGER: Mr. Deven Sangoi







Fund Update:

Exposure to equities has slightly increased to 98.51% from 98.05% and MMI has slightly decreased to 1.49% from 1.95% on a MOM basis.

Capped Nifty Index fund continues to be invested in all equity shares forming part of the nifty index.

About The Fund Date of Inception: 24-Sep-15

OBJECTIVE: To provide capital appreciation by investing in a suitable mix of cash, debt and equities. The investment strategy will involve a flexible policy for allocating assets among equities, bonds and cash.

STRATEGY: To appropriately allocate money between equity, debt and money market instruments, to take advantage of the movement of asset prices resulting from changing financial and economic conditions.

NAV as on 30th September 2018: ₹ 13.6649

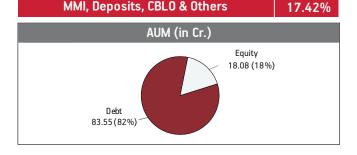
Asset held as on 30th September 2018: ₹ 101.63 Cr

FUND MANAGER: Mr. Trilok Agarwal (Equity), Ms. Richa Sharma (Debt)

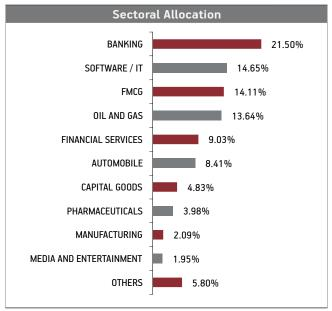
SECURITIES	Holding
GOVERNMENT SECURITIES	38.69%
8.40% GOI 2024 (MD 28/07/2024) 6.68% GOI 2031 (MD 17/09/2031) 9.16% State Developement -Rajasthan 2028 SPL SDL	9.94% 8.72%
(MD 18/10/2) 7.80% GOI (MD 03/05/2020)	5.07% 4.92% 4.85%
8.17% GOI 2044 (MD 01/12/2044) 6.35%GOI 2020 (MD 2/01/2020) 8.24% GOI 2033 (MD 10/11/2033)	4.85% 3.09% 1.08%
8.28% GOI (MD 15/02/2032) 7.88% GOI 2030 (MD 19/03/2030)	0.83% 0.19%

CORPORATE DEBT 26.10%	6
8.70% Power Grid Corporation NCD (MD 15/07/2028) [C] 4.86%	
7.89% Can Fin Homes Ltd. NCD MD (18/05/2022) Series 6 4.77%	
7.69% BPCL Ltd NCD (MD 16/01/2023)-2018—Series I 3.77%	
7.99% Tata Motors Fin Ltd NCD. Zero Coupon	
(7.99% XIRR) NCD 3.28%	
8.50% Indiabulls Housing Finance Ltd NCD SR I-010	
(MD 27/03/2020) 2.74%	
8.05% Repco Home Finance Ltd NCD Series 4	
(MD 03/08/2020) 1.93%	
8.40% Power Grid Corporation NCD (MD 27/05/2030) [L] 1.14%	
LIC Housing Finance Ltd. ZCB Opt-1 (MD 25/03/2021) 1.01%	
8.40% Nuclear Power Corp Of India Ltd (B)	
(MD 28/11/2026) SE 0.97%	
8.45% HDFC Ltd. NCD MD (18/05/2026) (Series P - 012) 0.96%	
Other Corporate Debt 0.67%	

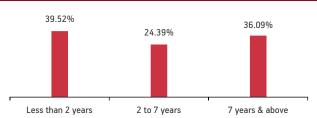
EQUITY	17.79%
Reliance Industries Limited	1.70%
HDFC Bank Limited	1.66%
ITC Limited	1.08%
Infosys Limited	1.07%
Housing Development Finance Corporation	0.88%
Mahindra & Mahindra Limited	0.86%
ICICI Bank Limited	0.76%
Larsen & Toubro Limited	0.60%
Tata Consultancy Services Limited	0.53%
Bajaj Finance Limited	0.52%
Other Equity	8.14%
1444 D 34 CDL 0 0 044	



Asset Allocation Rating Profile MMI, Deposits, CBLO & Others 17.42% 2.68% $\Delta \Delta +$ 4.56% Equity Sovereign 17.79% 63.69% AAA 29.06% G-Secs 38.69% NCD 26 10%



Maturity (in years)	7.22	
Yield to Maturity	8.08%	
Modified Duration	4.40	
Maturity Profile		



Fund Update:

Exposure to equities has decreased to 17.79% from 18.33% and MMI has increased to 17.42% from 16.62% on a M0M basis.

Asset Allocation fund continues to be predominantly invested in large cap stocks and highest rated fixed income instruments.

About The Fund Date of Inception: 08-Sep-08

OBJECTIVE: To optimize the participation in an actively managed well diversified equity portfolio of fundamentally strong blue chip companies while using debt instruments & derivatives to lock - in capital appreciations.

STRATEGY: To have an optimum mix of equities & fixed income instruments, with up to 100% exposure in both equities & fixed income assets & up to 40% in Money Market Instruments (MMI). At inception, 80%-100% of investible amount to be invested in equities with dynamic rebalancing of asset allocation thereafter. Utmost thrust to be laid on building a good quality portfolio. The fund would be managed within internal & regulatory guidelines.

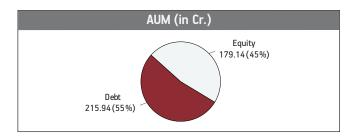
NAV as on 30th September 2018: ₹ 29.7171

Asset held as on 30th September 2018: ₹ 395.08 Cr

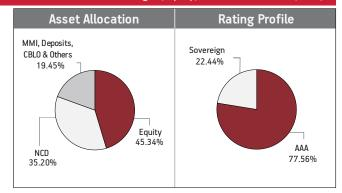
FUND MANAGER: Mr. Deven Sangoi (Equity), Ms. Richa Sharma (Debt)

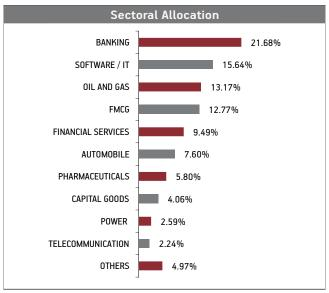
SECURITIES	Holding
CORPORATE DEBT	35.20%
NABARD ZCB (MD 01/01/2019)	8.54%
National Housing Bank ZCB (MD 24/12/2018)	8.16%
7.57% Ultratech Cement Ltd NCD (MD 13/08/2019)	2.50%
LIC Housing Finance Ltd. ZCB (MD 26/11/2018)	2.00%
9.65% HDFC Ltd NCD (MD 19/01/2019)	1.35%
9.63% LIC Housing Finance Ltd NCD (MD 22/01/2019)	1.27%
8.85% Axis Finance Limited (MD 29/01/19)	1.27%
9.63% Export Import Bank Of India NCD (MD 29/11/2018)	1.27%
11.25% Power Finance Corporation Ltd NCD	
(MD 28/11/2018)	1.09%
8.50% HDB Financial Services Limited NCD (MD 29/10/2018) 1.01%
Other Corporate Debt	6.74%
FOILITY	45 340%

Other Corporate Debt	6.74%
EQUITY	45.34%
Reliance Industries Limited	4.63%
HDFC Bank Limited	4.09%
ITC Limited	3.78%
Housing Development Finance Corporation	3.69%
Infosys Limited	3.58%
Tata Consultancy Services Limited	2.75%
ICICI Bank Limited	1.96%
Larsen & Toubro Limited	1.84%
Mahindra & Mahindra Limited	1.63%
Kotak Mahindra Bank Limited	1.51%
Other Equity	15.89%

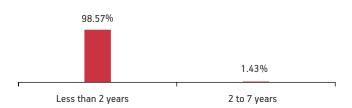


MMI, Deposits, CBLO & Others





Maturity (in years)	0.27	
Yield to Maturity	7.11%	
Modified Duration	0.09	
Maturity Profile		



Fund Update:

Exposure to equities has decreased to 45.34% from 47.34% and MMI has increased to 19.45% from 13.23% on a MOM basis.

Platinum Plus II fund continues to be predominantly invested in large cap stocks and highest rated fixed income instruments.

Refer annexure for complete portfolio details.

19.45%

About The Fund Date of Inception: 15-May-09

OBJECTIVE: To optimize the participation in an actively managed well-diversified equity portfolio of fundamentally strong blue chip companies while using debt instruments and derivatives to lock in capital appreciations. The use of derivatives will be for hedging purposes & and as approved by the IRDA.

STRATEGY: To have an optimum mix of equities & fixed income instruments, with up to 100% exposure in both equities & fixed income assets & up to 40% in Money Market Instruments (MMI). At inception, 80%-100% of investible amount to be invested in equities with dynamic rebalancing of asset allocation thereafter. Utmost thrust to be laid on building a good quality portfolio. The fund would be managed within internal & regulatory guidelines.

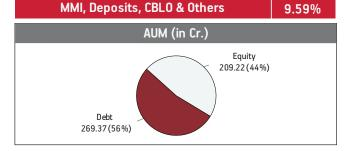
NAV as on 30th September 2018: ₹ 22.8203

Asset held as on 30th September 2018: ₹ 478.59 Cr

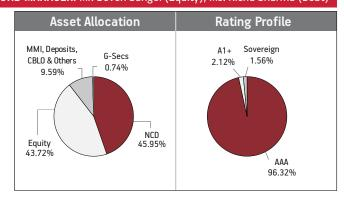
SECURITIES	Holding
GOVERNMENT SECURITIES	0.74%
5.64% GOI (MD 02/01/2019)	0.27%
6.90% GOI (MD 13/07/2019)	0.19%
7.80% GOI (MD 03/05/2020)	0.19%
6 05% GOL (MD 02/02/2019)	n ng%

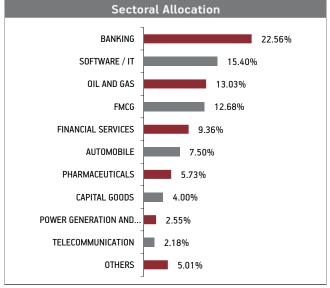
CORPORATE DEBT	45.95%
National Housing Bank ZCB (MD 31/03/2019)	5.01%
8.65% NTPC Ltd NCD (MD 04/02/2019)	3.14%
8.97% LIC Housing Finance Ltd. NCD (MD 29/10/2019)	
Put (28/1)	3.14%
7.57% Ultratech Cement Ltd NCD (MD 13/08/2019)	3.10%
NABARD ZCB (MD 01/02/2019)	2.72%
9.39% Power Finance Corporation Ltd NCD (MD 27/08/2019	9) 2.31%
9.43% Tata Sons Ltd. NCD (MD 02/06/2019)	2.10%
8.85% Power Grid Corpn. Of India Ltd. NCD (MD 19/10/2019	2.09%
8.39% GRUH Finance Ltd NCD (MD 01/11/18)	
Comp Ann 31 Mar	2.09%
8.60% IRFC Ltd NCD (MD 11/06/2019)	2.09%
Other Corporate Debt	18.15%

EQUITY	43.72%
Reliance Industries Limited	4.40%
HDFC Bank Limited	3.88%
ITC Limited	3.60%
Housing Development Finance Corporation	3.51%
Infosys Limited	3.42%
Tata Consultancy Services Limited	2.59%
ICICI Bank Limited	1.86%
Larsen & Toubro Limited	1.75%
Kotak Mahindra Bank Limited	1.71%
Mahindra & Mahindra Limited	1.55%
Other Equity	15.45%



FUND MANAGER: Mr. Deven Sangoi (Equity), Ms. Richa Sharma (Debt)





Maturity (in years)	0.71
Yield to Maturity	8.30%
Modified Duration	0.52
Maturity Profi	le
99.14%	

0.86%
Less than 2 years 7 years & above

Fund Update:

Exposure to equities has decreased to 43.72% from 46.91% and MMI has increased to 9.59% from 7.95% on a MOM basis.

Platinum Plus III fund continues to be predominantly invested in large cap stocks and highest rated fixed income instruments.

About The Fund Date of Inception: 15-Sep-09

OBJECTIVE: To optimize the participation in an actively managed well diversified equity portfolio of fundamentally strong blue chip companies while using debt instruments & derivatives to lock-in capital appreciations

STRATEGY: To have an optimum mix of equities & fixed income instruments, with up to 100% exposure in both equities & fixed income assets & up to 40% in Money Market Instruments (MMI). At inception, 80%-100% of investible amount to be invested in equities with dynamic rebalancing of asset allocation thereafter. Utmost thrust to be laid on building a good quality portfolio. The fund would be managed within internal & regulatory guidelines.

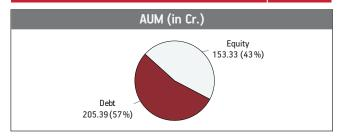
NAV as on 30th September 2018: ₹ 20.3072

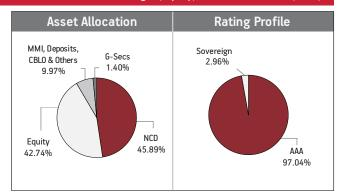
Asset held as on 30th September 2018: ₹ 358.73 Cr

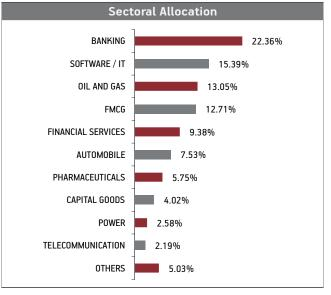
FUND MANAGER: Mr. Deven Sangoi (Equity), Ms. Richa Sharma (Debt)
--

SECURITIES	Holding
GOVERNMENT SECURITIES	1.40%
8.19% GOI 2020 (MD 16/01/2020)	1.40%
CORPORATE DEBT	45.89%
9.04% REC. Ltd. NCD (MD 12/10/2019) 9.32% Power Finance Corporation Ltd (MD 17/09/2019) NABARD ZCB (MD 01/01/2019) 9.05% Petronet LNG Ltd NCD (MD 28/10/2019) 9.40% HDFC Ltd NCD (MD 26/08/2019) Put 26/08/2016 Series M - 8.68% Grasim Industries Ltd. NCD (MD 02/02/2020) 8.93% Power Grid Corporation Of India Ltd NCD (MD 20/10/2019) 8.37% NABARD NCD (MD 22/06/2020) 16C 8.68% LIC Housing Finance Ltd. NCD (MD 30/03/2020) 8.49% NHPC Ltd NCD (MD 26/11/2019) (SR S1) Other Corporate Debt	5.59% 5.49% 5.47% 5.30% 4.23% 3.42% 2.79% 2.77% 2.50% 1.39% 6.93%
EQUITY	42.74%
Reliance Industries Limited HDFC Bank Limited ITC Limited Housing Development Finance Corporation	4.32% 3.81% 3.51% 3.44%

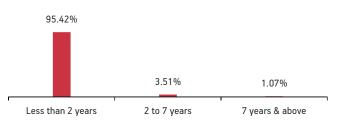
EQUITY	42.74%
Reliance Industries Limited	4.32%
HDFC Bank Limited	3.81%
ITC Limited	3.51%
Housing Development Finance Corporation	3.44%
Infosys Limited	3.33%
Tata Consultancy Services Limited	2.54%
ICICI Bank Limited	1.83%
Larsen & Toubro Limited	1.72%
Kotak Mahindra Bank Limited	1.68%
Mahindra & Mahindra Limited	1.52%
Other Equity	15.05%
MMI, Deposits, CBLO & Others	9.97%







Maturity (in years)	1.13
Yield to Maturity	8.62%
Modified Duration	0.90
Maturity Profile	



Fund Update:

Exposure to equities has decreased to 42.74% from 45.78% and MMI has increased to 9.97% from 8.53% on a MOM basis.

Platinum Plus IV fund is continues to be predominantly invested in large cap stocks and highest rated fixed income instruments.

About The Fund Date of Inception: 15-Feb-10

OBJECTIVE: To optimise the participation in an actively managed well-diversified equity portfolio of fundamentally strong blue chip companies while using debt instruments and derivatives to lock-in capital appreciations. The use of derivatives will be for hedging purposes only and as approved by the IRDA.

STRATEGY: To dynamically manage the allocation between equities and fixed income instruments, while using derivatives when necessary and for hedging purposes only. The equity investment strategy will revolve around building and actively managing a well-diversified equity portfolio of value & growth driven fundamentally strong blue chip companies by following a research-focused investment approach. On the fixed income side, investments will be made in government securities, high rated corporate bonds and money market instruments.


NAV as on 30th September 2018: ₹ 19.9948

Asset held as on 30th September 2018: ₹ 436.66 Cr

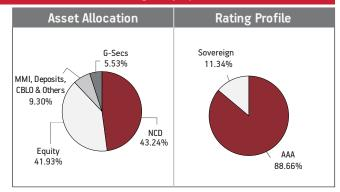
SECURITIES	Holding
GOVERNMENT SECURITIES	5.53%
6.35% GOI 2020 (MD 2/01/2020) 7.80% GOI (MD 03/05/2020) 8.19% GOI 2020 (MD 16/01/2020) 8.15% GOI 2022 (MD 11/06/2022)	2.55% 1.48% 1.04% 0.47%

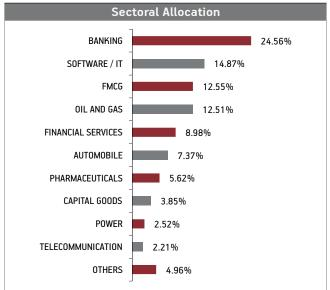
CORPORATE DEBT	43.24%
HDFC Ltd. ZCB (MD 15/01/2020) Series N-003	6.25%
8.18% NABARD NCD (MD 10/02/2020)	5.68%
8.37% NABARD NCD (MD 22/06/2020) 16C	4.03%
8.68% Grasim Industries Ltd. NCD (MD 02/02/2020)	3.77%
8.68% LIC Housing Finance Ltd. NCD (MD 30/03/2020)	3.52%
8.97% Tata Sons Ltd. NCD (MD 15/07/2020)	3.45%
8.65% Larsen & Tubro Ltd. Reset 8.95% (MD 26/05/2020)	3.44%
7.93% Power Grid Corporation NCD (MD 20/05/2020) [D]	3.39%
9.30% Power Grid Corpn. Of India Ltd. NCD (MD 28/06/2020	2.31%
Rural Electrification Corpn Ltd ZCB (MD 15/12/2020)	1.31%
Other Corporate Debt	6.10%

EQUITY	41.93%
HDFC Bank Limited	4.53%
Reliance Industries Limited	4.06%
ITC Limited	3.33%
Housing Development Finance Corporation	3.23%
Infosys Limited	3.10%
Tata Consultancy Services Limited	2.46%
ICICI Bank Limited	1.72%
Kotak Mahindra Bank Limited	1.63%
Larsen & Toubro Limited	1.61%
Mahindra & Mahindra Limited	1.43%
Other Equity	14.82%
MMI Denosits CRI 0 & Others	0.20%

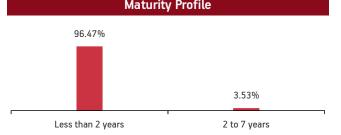


FUND MANAGER: Mr. Deven Sangoi (Equity), Ms. Richa Sharma (Debt)





Maturity (in years)	1.54	
Yield to Maturity	8.66%	
Modified Duration	1.28	
Materials Burfills		



Fund Update:

Exposure to equities has decreased to 41.93% from 44.69% and MMI has increased to 9.30% from 8.81% on a MOM basis.

Platinum Premier fund continues to be predominantly invested in large cap stocks and highest rated fixed income instruments.

About The Fund Date of Inception: 20-Sep-10

OBJECTIVE: To optimize the participation in an actively managed well-diversified equity portfolio of fundamentally strong blue chip companies while using debt instruments and derivatives to lock-in capital appreciations. The use of derivatives will be for hedgingpurposes only and as approved by the IRDA

STRATEGY: To dynamically manage the allocation between equities and fixed income instruments, while using derivatives when necessary and for hedging purposes only. The equity investment strategy will revolve around building and actively managing awell-diversified equity portfolio of value & growth driven fundamentally strong blue-chipcompanies by following a research-focused investment approach. On the fixed income side, investments will be made in government securities, high rated corporate bonds and money market instruments.

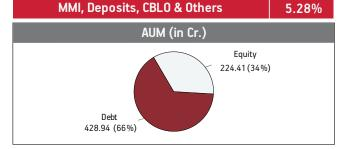
NAV as on 30th September 2018: ₹ 17.6692

Asset held as on 30th September 2018: ₹ 653.35 Cr

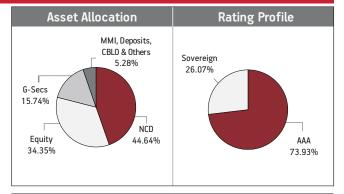
SECURITIES	Holding
GOVERNMENT SECURITIES	15.74%
8.12% GOI 2020 (MD 10/12/2020)	12.22%
7.80% GOI (MD 03/05/2020)	1.59%
8.43% State Developement -Kerala 2020 (MD 10/11/2020)	0.77%
8.42% State Developement -Andhra Pradesh 2020	
(MD 25/08/2020)	0.77%
8 27% GOL 2020 (MD 09/06/2020)	0.39%

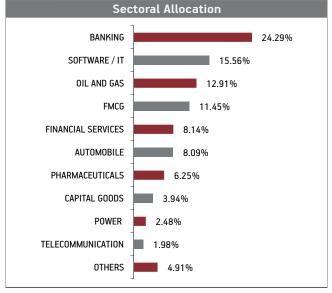
CORPORATE DEBT	44.64%
8.93% Power Grid Corporation Of India Ltd NCD	
(MD 20/10/2020)	3.84%
8.85% Power Grid Corpn. Of India Ltd. NCD (MD 19/10/202	0) 3.83%
8.78% Power Finance Corpn. Ltd. NCD (MD 15/11/2020)	3.83%
8.67% LIC Housing Finance Ltd. NCD (MD 26/08/2020)	3.82%
8.40% Larsen & Toubro Ltd NCD (MD 24/09/2020)	3.80%
REC. Ltd ZCB (MD 15/12/2020)	3.45%
8.35% LIC Housing Finance Ltd. NCD (MD 23/10/2020)	3.34%
7.50% ICICI Home Finance Company Ltd NCD (MD 26/06/2	020) 3.00%
8.88% LIC Housing Finance Ltd. NCD (MD 13/10/2020)	2.30%
8.18% NTPC Ltd NCD (MD 31/12/2020)-Series 58	2.27%
Other Corporate Debt	11.16%

EQUITY	34.35%
HDFC Bank Limited	3.70%
Reliance Industries Limited	3.40%
Infosys Limited	2.79%
ITC Limited	2.77%
Housing Development Finance Corporation	2.35%
Tata Consultancy Services Limited	1.99%
Kotak Mahindra Bank Limited	1.55%
ICICI Bank Limited	1.44%
Larsen & Toubro Limited	1.35%
Mahindra & Mahindra Limited	1.20%
Other Equity	11.80%



FUND MANAGER: Mr. Deven Sangoi (Equity), Ms. Richa Sharma (Debt)





Maturity (in years)	2.05	
Yield to Maturity	8.54%	
Modified Duration	1.76	
Maturity Profile		
	67.53%	



Fund Update:

Exposure to equities has decreased to 34.35% from 36.64% and MMI has increased to 5.28% from 3.89% on a MOM basis.

Platinum advantage fund continues to be predominantly invested in large cap stocks and highest rated fixed income instruments.

Date of Inception: 22-Feb-11

OBJECTIVE: To optimise the participation in an actively managed well-diversified equity portfolio of fundamentally strong blue chip companies while using debt instruments and derivatives to lock-in capital appreciations. The use of derivatives will be for hedging purposes only and as approved by the IRDA

STRATEGY: To dynamically manage the allocation between equities and fixed income instruments, while using derivatives when necessary and for hedging purposes only. The equity investment strategy will revolve around building and actively managing a well-diversified equity portfolio of value & growth driven fundamentally strong blue-chip companies by following a research-focused investment approach. On the fixed income side, investments will be made in government securities, high rated corporate bonds and money market instruments.

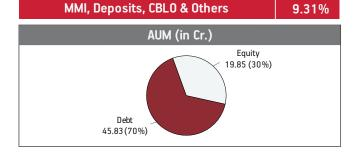
NAV as on 30th September 2018: ₹ 18.7793

Asset held as on 30th September 2018: ₹ 65.68 Cr

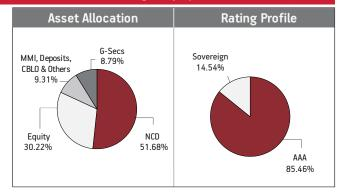
SECURITIES	Holding
GOVERNMENT SECURITIES	8.79%
7.80% GOI (MD 11/04/2021)	4.69%
8.79% GOI 2021 (MD 08/11/2021)	2.57%
8.66% State Developement -Andhra Pradesh 2021	
(MD 06/07/2021)	1.54%

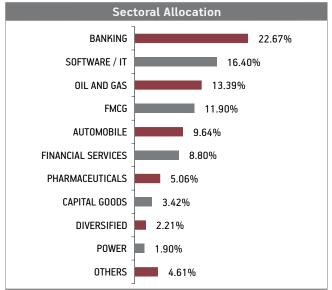
CORPORATE DEBT	51.68%
9.36% Power Finance Corpn. Ltd. NCD (MD 01/08/2021)	7.70%
8.54% NHPC Ltd NCD (MD 26/11/2021) (SR S2)	7.55%
8.44% REC. Ltd. NCD (MD 04/12/2021)	7.53%
7.48% Benett Coleman & Co Ltd NCD (MD 26/04/2021)	7.38%
8.93% Power Grid Corporation Of India Ltd NCD	
(MD 20/10/2021)	6.86%
8.60% India Infradebt Ltd NCD (MD 08/01/2021) Series I	6.37%
9.57% IRFC NCD (MD 31/05/2021)	4.66%
9.15% Export Import Bank Of India NCD (MD 08/03/2021)	3.06%
8.33% NTPC Ltd NCD (MD 24/02/2021)-Series 59	0.30%
9.40% HDFC Ltd NCD (MD 26/08/2019)	
Put 26/08/2016 Series M -	0.15%
Other Corporate Debt	0.10%

EQUITY	30.22%
Reliance Industries Limited	3.03%
HDFC Bank Limited	2.81%
Infosys Limited	2.51%
ITC Limited	2.31%
Housing Development Finance Corporation	2.19%
Tata Consultancy Services Limited	2.12%
ICICI Bank Limited	1.51%
Mahindra & Mahindra Limited	1.26%
Larsen & Toubro Limited	1.03%
Maruti Suzuki India Limited	0.93%
Other Equity	10.53%

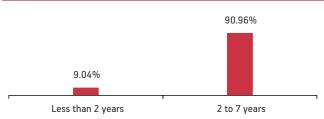


FUND MANAGER: Mr. Deven Sangoi (Equity), Ms. Richa Sharma (Debt)





Maturity (in years)	2.80	
Yield to Maturity	8.70%	
Modified Duration	2.29	
Maturity Profile		



Fund Update:

Exposure to equities has decreased to 30.22% from 36.97% and MMI has increased to 9.31% from 3.93% on a MOM basis.

Foresight single pay fund continues to be predominantly invested in large cap stocks and highest rated fixed income instruments.

Date of Inception: 22-Feb-11

OBJECTIVE: To optimise the participation in an actively managed well-diversified equity portfolio of fundamentally strong blue chip companies while using debt instruments and derivatives to lock-in capital appreciations. The use of derivatives will be for hedging purposes only and as approved by the

STRATEGY: To dynamically manage the allocation between equities and fixed income instruments, while using derivatives when necessary and for hedging purposes only. The equity investment strategy will revolve around building and actively managing a well-diversified equity portfolio of value & growth driven fundamentally strong blue-chip companies by following a research-focused investment approach. On the fixed income side, investments will be made in government securities, high rated corporate bonds and money market instruments.

NAV as on 30th September 2018: ₹ 17.1180

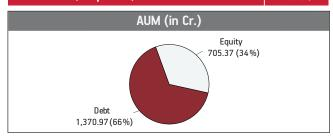
Asset held as on 30th September 2018: ₹ 2076.34 Cr

FUND MANAGER: Mr.	Dovon Cangoi /	Equity/ Mc Dic	ha Charma (Dobt)
FUND MANAGER: MI.	Devell Saligul (c	EUUILV <i>I.</i> IVIS. KIL	.11a 311a1111a (DEDL <i>)</i>

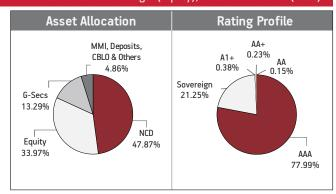
SECURITIES	Holding
GOVERNMENT SECURITIES	13.29%
8.12% GOI 2020 (MD 10/12/2020) 7.80% GOI (MD 11/04/2021) 8.79% GOI 2021 (MD 08/11/2021)	3.63% 2.77% 2.15%
8.66% State Developement -Andhra Pradesh 2021 (MD 06/07/2021) 7.94% GOI Bond 24-05-2021 6.65% Fertiliser GOI Bond 2023 (MD 29/01/2023)	1.17% 1.07% 0.59%
8.56% State Developement -Andhra Pradesh 2021 (MD 10/08/2021) 7.80% GOI (MD 03/05/2020) 9.95% Food Corporation Of India NCD (MD 07/03/2022) 10.25% GOI (MD 30/05/2021)	0.48% 0.33% 0.25% 0.24%
Other Government Securities	0.61%

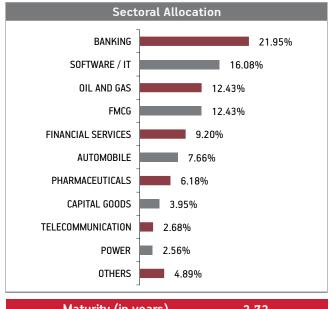
CORPORATE DEBT	47.87%
CONTONATE BEDT	47.07 /0
9.57% IRFC NCD (MD 31/05/2021)	4.22%
8.33% NTPC Ltd NCD (MD 24/02/2021)-Series 59	2.37%
7.48% Benett Coleman & Co Ltd NCD (MD 26/04/2021)	2.10%
8.44% Rural Electrification Corpn. Ltd. NCD (MD 04/12/202	1) 1.91%
8.55% Power Finance Corpn. Ltd. NCD	
(09/12/2021) Series 124	1.86%
8.54% NHPC Ltd NCD (MD 26/11/2021) (SR S2)	1.67%
9.90 HDFC Ltd. NCD (MD 10/06/2021)	1.31%
9.75% Larsen & Toubro Ltd NCD (MD 11/04/2022)	
Stepup Forrati	1.23%
8.38608% Indiabulls Housing Finance Ltd NCD	
(15/03/2020)SI-017	1.20%
7.50% Power Finance Corpn. Ltd. NCD (Series: 150 Option: A	A) 1.16%
Other Corporate Debt	28.83%

EQUITY	33.97%
Reliance Industries Limited	3.18%
HDFC Bank Limited	2.98%
Infosys Limited	2.88%
ITC Limited	2.80%
Housing Development Finance Corporation	2.68%
Tata Consultancy Services Limited	2.02%
ICICI Bank Limited	1.43%
Kotak Mahindra Bank Limited	1.38%
Larsen & Toubro Limited	1.34%
Sun Pharmaceuticals Industries Limited	1.08%
Other Equity	12.21%
MMI, Deposits, CBLO & Others	4.86%

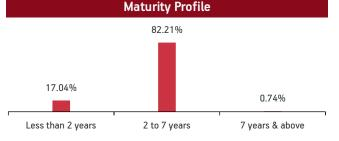


Refer annexure for complete portfolio details.





Maturity (in years)	2.72
Yield to Maturity	8.61%
Modified Duration	2.22



Fund Update:

Exposure to equities has decreased to 33.97% from 35.62% and MMI has increased to 4.86% from 3.77% on a MOM basis.

Foresight 5 pay fund continues to be predominantly invested in large cap stocks and highest rated fixed income instruments.

Date of Inception: 16-Dec-09

OBJECTIVE: To optimize the participation in an actively managed well-diversified equity portfolio of fundamentally strong blue chip companies which using debt instruments and derivatives to ensure capital protection after five years. The use of derivatives will be for hedging purposes only and as approved by the IRDA.

STRATEGY: To dynamically manage the allocation between equities and fixed income instruments, while using derivatives when necessary and for hedging purposes only. The equity investment strategy will revolve around building and actively managing a well-diversified equity portfolio of value & growth driven fundamentally strong blue-chip companies by following a research-focused investment approach. On the fixed income side, investments will be made in government securities, high rated corporate bonds and money market instruments.


NAV as on 30th September 2018: ₹ 20.8246

Asset held as on 30th September 2018: ₹ 23.74 Cr

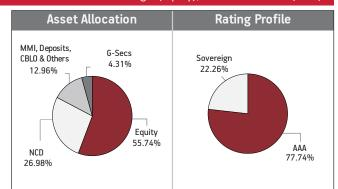
SECURITIES	Holding
GOVERNMENT SECURITIES	4.31%
7.80% GOI (MD 03/05/2020)	4.31%

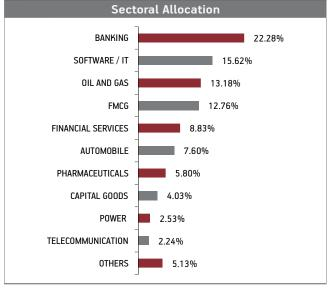
CORPORATE DEBT	26.98%
9.25% Power Grid Corporation NCD (MD 26/12/2019)	8.47%
8.70% Power Finance Corpn Ltd NCD (MD 15/01/2020)	4.63%
9.40% HDFC Ltd NCD (MD 26/08/2019)	
Put 26/08/2016 Series M -	4.23%
8.76% Power Finance Corpn. Ltd. NCD (MD 07/11/2019)	3.79%
8.55% Tata Sons Ltd. NCD (MD 31/08/2020)	3.78%
8.37% NABARD NCD (MD 22/06/2020) 16C	2.09%

EQUITY	55.74%
Reliance Industries Limited	5.66%
HDFC Bank Limited	4.98%
ITC Limited	4.62%
Infosys Limited	4.41%
Housing Development Finance Corporation	4.18%
Tata Consultancy Services Limited	3.36%
ICICI Bank Limited	2.39%
Kotak Mahindra Bank Limited	2.25%
Larsen & Toubro Limited	2.25%
Mahindra & Mahindra Limited	1.99%
Other Equity	19.66%

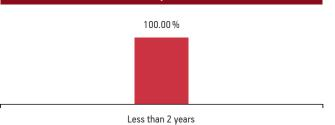


FUND MANAGER: Mr. Deven Sangoi (Equity), Ms. Richa Sharma (Debt)





Maturity (in years)	1.21	
Yield to Maturity	8.24%	
Modified Duration	1.06	
Maturity Profile		



Fund Update:

Exposure to equities has decreased to 55.74% from 59.11% and MMI has increased to 12.96% from 10.95% on a M0M basis.

Titanium I fund continues to be predominantly invested in large cap stocks and highest rated fixed income instruments.

Date of Inception: 16-Mar-10

OBJECTIVE: To optimize the participation in an actively managed well-diversified equity portfolio of fundamentally strong blue chip companies which using debt instruments and derivatives to ensure capital protection after five years. The use of derivatives will be for hedging purposes only and as approved by the IRDA.

STRATEGY: To dynamically manage the allocation between equities and fixed income instruments, while using derivatives when necessary and for hedging purposes only. The equity investment strategy will revolve around building and actively managing a well-diversified equity portfolio of value & growth driven fundamentally strong blue-chip companies by following a research-focused investment approach. On the fixed income side, investments will be made in government securities, high rated corporate bonds and money market instruments.

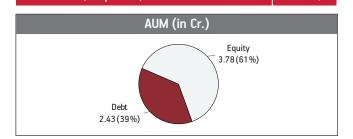
NAV as on 30th September 2018: ₹ 20.2139

Asset held as on 30th September 2018: ₹ 6.21 Cr

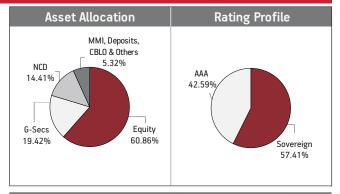
SECURITIES	Holding
GOVERNMENT SECURITIES	19.42%
8.27% GOI 2020 (MD 09/06/2020)	16.20%
7.80% GOI (MD 03/05/2020)	3.22%

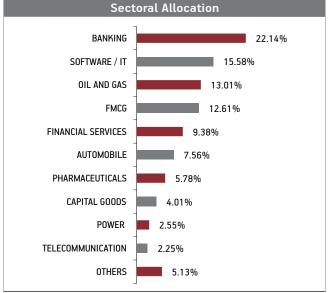
CORPORATE DEBT	14.41%
8.49% NHPC Ltd NCD (MD 26/11/2020) (SR S1)	8.01%
8.37% NABARD NCD (MD 22/06/2020) 16C	6.40%

EQUITY	60.86%
Reliance Industries Limited	6.11%
HDFC Bank Limited	5.39%
ITC Limited	4.98%
Housing Development Finance Corporation	4.91%
Infosys Limited	4.80%
Tata Consultancy Services Limited	3.68%
ICICI Bank Limited	2.59%
Kotak Mahindra Bank Limited	2.45%
Larsen & Toubro Limited	2.44%
Mahindra & Mahindra Limited	2.16%
Other Equity	21.35%
MMI, Deposits, CBLO & Others	5.32%

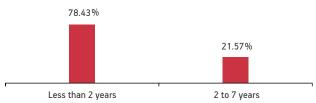


FUND MANAGER: Mr. Deven Sangoi (Equity), Ms. Richa Sharma (Debt)





Maturity (in years)	1.79
Yield to Maturity	8.23%
Modified Duration	1.57
Maturity Profile	;



Fund Update:

Exposure to equities has decreased to 60.86% from 62.83% and MMI has slightly decreased to 5.32% and from 5.67% on a M0M basis.

Titanium II fund continues to be predominantly invested in large cap stocks and highest rated fixed income instruments.

Date of Inception: 16-Jun-10

OBJECTIVE: To optimize the participation in an actively managed well-diversified equity portfolio of fundamentally strong blue chip companies which using debt instruments and derivatives to ensure capital protection after five years. The use of derivatives will be for hedging purposes only and as approved by the IRDA.

STRATEGY: To dynamically manage the allocation between equities and fixed income instruments, while using derivatives when necessary and for hedging purposes only. The equity investment strategy will revolve around building and actively managing a well-diversified equity portfolio of value & growth driven fundamentally strong blue-chip companies by following a research-focused investment approach. On the fixed income side, investments will be made in government securities, high rated corporate bonds and money market instruments.

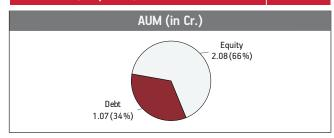
NAV as on 30th September 2018: ₹ 18.4278

Asset held as on 30th September 2018: ₹ 3.15 Cr

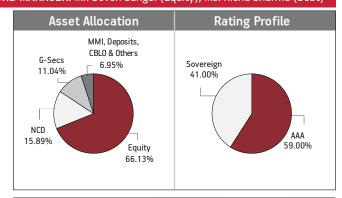
SECURITIES	Holding
GOVERNMENT SECURITIES	11.04%
8.27% GOI 2020 (MD 09/06/2020)	11.04%

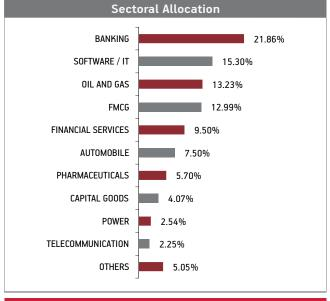
CORPORATE DEBT	15.89%
8.95% LIC Housing Finance Ltd NCD (MD 15/09/2020)	9.57%
8.37% NABARD NCD (MD 22/06/2020) 16C	6.32%

EQUITY	66.13%
Reliance Industries Limited	6.77%
HDFC Bank Limited	5.99%
ITC Limited	5.54%
Housing Development Finance Corporation	5.39%
Infosys Limited	5.12%
Tata Consultancy Services Limited	3.90%
ICICI Bank Limited	2.85%
Larsen & Toubro Limited	2.69%
Kotak Mahindra Bank Limited	2.55%
Mahindra & Mahindra Limited	2.38%
Other Equity	22.95%
MMI, Deposits, CBLO & Others	6.95%

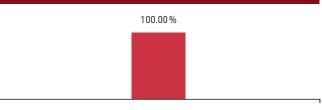


FUND MANAGER: Mr. Deven Sangoi (Equity), Ms. Richa Sharma (Debt)





Maturity (in years)	1.79
Yield to Maturity	8.38%
Modified Duration	1.59
Maturity Profi	le



Less than 2 years

Fund Update:

Exposure to equities has decreased to 66.13% from 69.82% and MMI has increased to 6.95% from 4.47% on a MOM basis.

Titanium III fund continues to be predominantly invested in large cap stocks and highest rated fixed income instruments.

About The Fund Date of Inception: 12-Mar-03

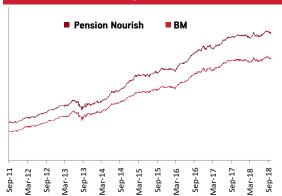
OBJECTIVE: The objective of this Investment Fund Option is to generate consistent returns through active management of fixed income portfolio and focus on creating long-term equity portfolio, which will enhance yield of composite portfolio with minimum risk.

STRATEGY: To invest in fixed income securities with marginal exposure to equity up to 10% at low level of risk. This product is suitable for those who want to preserve their capital and earn steady return on investment through higher exposure to debt securities.

NAV as on 30th September 2018: ₹ 33.7725

BENCHMARK: BSE 100, Crisil Composite Bond Fund Index & Crisil Liquid Fund Index

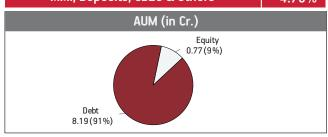
Asset held as on 30th September 2018: ₹ 8.96 Cr FUND MANAGER: Mr. Deven Sangoi (Equity), Ms. Richa Sharma (Debt)

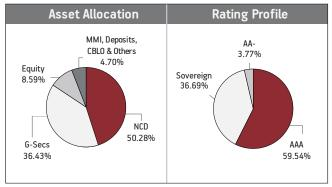


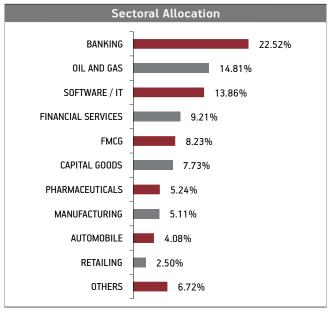
SECURITIES	Holding
GOVERNMENT SECURITIES	36.43%
8.33% GOI 2026 (MD 09/07/2026) 8.28% GOI 2027 (MD 21/09/2027) 9.95% Food Corporation Of India NCD (MD 07/03/2022) 7.59% GOI 2026 (MD 11/01/2026) 8.30% GOI 2040 (MD 02/07/2040)	16.89% 6.74% 5.75% 4.82% 2.23%

CORPORATE DEBT	50.28%
8.40% Nuclear Power Corp Of India Ltd (D)	
(MD 28/11/2028) SE	9.85%
9.04% REC. Ltd. NCD (MD 12/10/2019)	8.95%
8.12% ONGC Mangalore Petrochemicals Limited	
NCD (MD 10/06/2019)	7.78%
8.00% Reliance Jio Infocomm Limited NCD (MD 16/04/2023)	
9.37% Power Finance Corporation Ltd NCD (MD 19/08/2024)	
10.70% IRFC NCD (MD 11/09/2023)	3.61%
8.90% Steel Authority Of India (MD 01/05/2019)	
Call FR 01/05	3.34%
9.74% Tata Sons Ltd. NCD (MD 13/01/2024)	2.31%
9.36% Power Finance Corpn. Ltd. NCD (MD 01/08/2021)	2.26%
9.15% Export Import Bank Of India NCD (MD 05/09/2022)	2.25%
Other Corporate Debt	0.01%
FOULTY	O FOR

EQUITY	8.59%
Reliance Industries Limited	0.88%
HDFC Bank Limited	0.84%
Infosys Limited	0.64%
Housing Development Finance Corporation	0.56%
ITC Limited	0.44%
ICICI Bank Limited	0.42%
Larsen & Toubro Limited	0.37%
Sun Pharmaceuticals Industries Limited	0.28%
Kotak Mahindra Bank Limited	0.23%
Asian Paints Limited	0.22%
Other Equity	3.72%
MMI. Deposits. CBLO & Others	4.70%







Maturity (in years) Yield to Maturity Modified Duration		5.75
		8.49%
		3.98
	Maturity Profile	
24.69%	29.52%	45.80%

Fund Update:

Less than 2 years

Exposure to equities has decreased to 8.59% from 10.07% and MMI has increased to 4.70% from 3.09% on a MOM basis.

2 to 7 years

7 years & above

Pension nourish fund continues to be predominantly invested in highest rated fixed income instruments.

About The Fund Date of Inception: 18-Mar-03

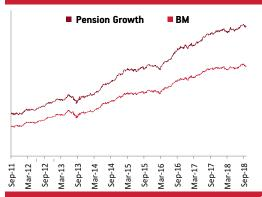
OBJECTIVE: This Investment Fund Option helps you grow your capital through enhanced returns over a medium to long term period through investments in equity and debt instruments, thereby providing a good balance between risk and return. This Investment Fund Option is suitable for those who want to earn a higher return on investment through balanced exposure to equity and debt securities.

STRATEGY: To earn capital appreciation by maintaining diversified equity portfolio and seek to earn regular return on the fixed income portfolio by active management resulting in wealth creation for policyholders.

NAV as on 30th September 2018: ₹ 44.0635

BENCHMARK: BSE 100, Crisil Composite Bond Fund Index & Crisil Liquid Fund Index

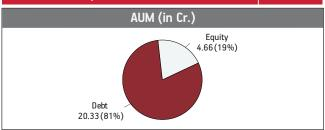
Asset held as on 30th September 2018: ₹ 24.99 Cr FUND MANAGER: Mr. Deven Sangoi (Equity), Ms. Richa Sharma (Debt)



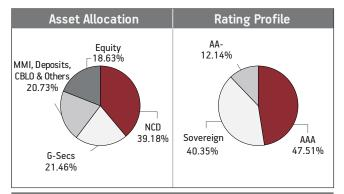
SECURITIES	Holding
GOVERNMENT SECURITIES	21.46%
7.59% GOI 2029 (MD 20/03/2029)	8.61%
8.83% GOI 2041 (MD 12/12/2041)	3.99%
7.50% GOI 2034 (10/08/2034)	3.04%
8.24% GOI 2033 (MD 10/11/2033)	2.00%
8.28% GOI 2027 (MD 21/09/2027)	1.08%
8.83% GOI 2023 (MD 25/11/2023)	1.03%
8.30% GOI 2042 (MD 31/12/2042)	1.00%
6.01% GOI 2028 (MD 25/03/2028)	0.71%
CODDODATE DERT	39 18%

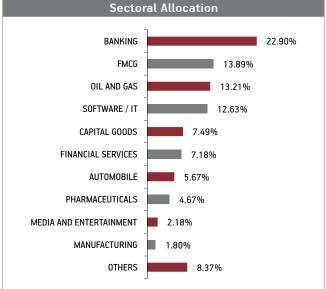
CURPURATE DEDI		39.10%
9.37% Power Finance Corporation Ltd NCD (MD 19/08/2024	1)	8.16%
8.90% Steel Authority Of India (MD 01/05/2019)		
Call FR 01/05		7.98%
7.52% NHPC Ltd NCD SR-V2 STRRP A (MD 06/06/2023)		5.31%
HDFC Ltd. ZCB (MD 10/05/2021)Series P-010		4.80%
9.24% LIC Housing Finance Ltd NCD (MD 30/09/2024)		4.06%
7.89% Can Fin Homes Ltd. NCD MD (18/05/2022) Series 6		2.33%
8.30% Rural Electrification Corpn. Ltd. NCD (MD 10/04/2025	5)	2.33%
7.79% HDB Fin.Ser.Ltd NCD SR-A/1/104 Op 1		
(MD 14/06/2019)		1.99%
8.70% Power Finance Corporation Ltd. NCD (MD 14/05/2025)	5)	1.19%
9.70% L&T Infra Debt Fund Ltd NCD	•	
(MD 10/06/2024) Option		1.03%

EQUITY	18.63%
Reliance Industries Limited	1.97%
HDFC Bank Limited	1.71%
Infosys Limited	1.32%
Housing Development Finance Corporation	1.17%
Larsen & Toubro Limited	0.87%
ITC Limited	0.84%
Mahindra & Mahindra Limited	0.73%
Kotak Mahindra Bank Limited	0.72%
Tata Consultancy Services Limited	0.70%
IndusInd Bank Limited	0.64%
Other Equity	7.97%
MMI Deposite CRLO & Others	20 720/



Refer annexure for complete portfolio details.





Maturity (in years)	6.65
Yield to Maturity	8.47%
Modified Duration	4.12



Fund Update:

Exposure to equities has decreased to 18.63% from 19.49% and MMI has increased to 20.73% from 19.39% on a MOM basis.

Pension growth fund continues to be predominantly invested in highest rated

About The Fund Date of Inception: 12-Mar-03

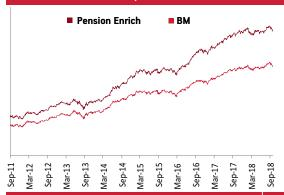
OBJECTIVE: This Investment Fund Option helps build your capital and generate better returns at moderate level of risk, over a medium or long-term period through a proper balance of investment in equity and debt.

STRATEGY: To generate better return with moderate level of risk through active management of fixed income portfolio and focus on creating a longterm equity portfolio, which will enhance yield of the composite portfolio with low level of risk.

NAV as on 30th September 2018: ₹ 52.8172

BENCHMARK: BSE 100, Crisil Composite Bond Fund Index & Crisil Liquid Fund Index

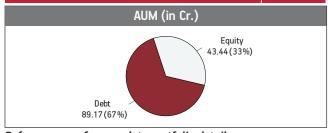
Asset held as on 30th September 2018: ₹ 132.61 Cr FUND MANAGER: Mr. Trilok Agarwal (Equity), Ms. Richa Sharma (Debt)



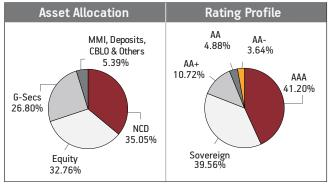
SECURITIES	Holding
GOVERNMENT SECURITIES	26.80%
8.28% GOI 2027 (MD 21/09/2027)	9.49%
7.59% GOI 2026 (MD 11/01/2026)	7.32%
8.30% GOI 2042 (MD 31/12/2042)	4.52%
9.95% Food Corporation Of India NCD (MD 07/03/2022)	2.33%
9.15% GOI 2024 (MD 14/11/2024)	1.59%
8.60% GOI 2028 (MD 02/06/2028)	1.55%

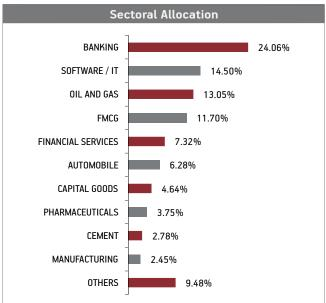
CORPORATE DEBT	35.05%
9.25% Power Grid Corporation Ltd NCD (MD 09/03/2027)	7.68%
9.20% Cholamandalam Invt And Fin Co Ltd NCD	
(MD 29/03/2019)	4.75%
8.12% Export Import Bank Of India NCD (MD 25/04/2031)	
SR-T02	3.41%
9.55% Hindalco Industries Ltd. NCD (MD 25/04/2022)	2.27%
8.90% Steel Authority Of India (MD 01/05/2019)	
Call FR 01/05	2.25%
9.81% Power Finance Corporation Ltd (MD 07/10/2018)	2.04%
8.74% Mahindra Rural Housing Finance NCD (MD 05/08/20	
9.37% Power Finance Corporation Ltd NCD (MD 19/08/2024	,
8.40% Larsen & Toubro Ltd NCD (MD 24/09/2020)	1.50%
8.05% NTPC Ltd NCD (MD 05/05/2026)-Series 60	1.44%
Other Corporate Debt	6.30%
ENHITY	22 760/

EQUITY	32.76%
HDFC Bank Limited	3.32%
Reliance Industries Limited	2.90%
Infosys Limited	2.07%
ITC Limited	2.02%
Housing Development Finance Corporation	1.61%
ICICI Bank Limited	1.26%
Larsen & Toubro Limited	1.21%
Kotak Mahindra Bank Limited	1.09%
Tata Consultancy Services Limited	0.96%
Mahindra & Mahindra Limited	0.95%
Other Equity	15.38%
MMI, Deposits, CBLO & Others	5.39%

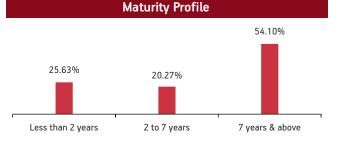


Refer annexure for complete portfolio details.





Maturity (in years)	7.28
Yield to Maturity	8.57%
Modified Duration	4.53



Fund Update:

Exposure to equities has decreased to 32.76% from 33.64% and MMI has decreased to 5.39% from 6.06% on a MOM basis.

Pension enrich fund continues to be predominantly invested in large cap stocks and highest rated fixed income instruments.

Liquid Plus Fund	
Corporate Debt	62.28
8.12% ONGC Mangalore Petrochemicals Limited NCD	8.27
(MD 10/06/2019)	0.27
8.90% Steel Authority Of India (MD 01/05/2019) CALL	7.10
FR 01/05	
7.85% NABARD NCD (MD 31/05/2019)	7.03
8.55% IRFC NCD (MD 15/01/2019)	4.73
7.85% Power Finance Corporation Ltd NCD	4.70
(MD 15/04/2019)	4.70
7.72% IRFC NCD (MD 07/06/2019) Series 128	4.46
9.02% Rural Electrification Corpn. Ltd. NCD	3.31
(MD 18/06/2019)	J.J I
7.85% HDFC Ltd NCD (MD 21/06/2019)	2.81
8.65% HDB Financial Services Limited NCD	2.37
(MD 12/02/2019)	2.37
7.33% HDFC Ltd. NCD MD (11/12/2018)	2.36
7.79% HDB Fin.Ser.Ltd NCD SR-A/1/104 Op 1	2.34
(MD 14/06/2019)	2.34
7.085%LIC Housing Finance Ltd NCD Tr-348 0P-II	2.34
(MD 23/04/2019)	2.54
7.8% Power Finance Corporation Ltd NCD	1.87
(MD 07/06/2019)	1.07
9.40% Blue Dart Express Limited NCD (MD 20/11/2018)	1.18
Series N	
9.81% Power Finance Corporation Ltd (MD 07/10/2018)	1.18
9.51% LIC Housing Finance Ltd NCD (MD 24/07/2019)	0.95
11.25% Power Finance Corporation Ltd NCD	0.95
(MD 28/11/2018)	
9.15% Larsen & Toubro Ltd NCD (MD 05/01/2019)	0.95
7.56% LIC Housing Finance Ltd NCD Tr-333	0.94
(MD 21/12/2018)	
7.60% HDFC Ltd NCD-Series R 014 (MD 26/06/2020)	0.93
10.50% AU Small Finance Bank Limited NCD	0.71
(MD 19/04/2019)	0.71
8.64% Power Grid NCD MD (08/07/2019)	0.71
8.70% Power Finance Corpn Ltd NCD (MD 15/01/2020)	0.09
MMI. Deposits. CBLO & Others	37.72

MMI, Deposits, CBLO & Others	37.72
Reliance Industries Ltd CP (MD 01/03/2019)	6.04
Axis Bank CD (MD 06/03/2019)	3.43
Kotak Mahindra Prime Ltd CP (MD 11/09/2019)	3.28
Housing Developement Finance Cor Ltd CP	2.29
(MD 28/02/2019) Fullerton India Credit Co. Ltd. CP (MD 03/05/2019)	2.26
Small Industries Development Bank Of India CD (MD28/05/19)	2.24
Hero Fincorp Limited CP (MD 21/06/2019)	2.23
Aditya Birla Sun Life Liquid Fund - Growth	1.89
Reliance Liquid Fund-Growth Option	1.42
SBI Liquid Fund - Regular Plan - Growth	0.97
8.50% Corp Bank FD QTR Comp (MD 15/05/2019) (FV 1.01 Crs)	0.95
8.50% Ujjivan Small Finance Bank-FD (MD 11/09/2019)	0.94
7.85% DCB Bank (MD 14/08/2020)	0.94
Indiabulls Housing Finance Ltd CP (MD 14/06/2019)	0.89
Kotak Liquid Regular Plan Growth	0.49
9.75% State Bank Of Bikaner FD QTR Comp (MD 21/05/2019)	0.47
8.75% Bank Of Baroda FD Comp (MD 17/09/2019) FV (99 Lac)	0.47
9.75% State Bank Of Bikaner FD QTR Comp (MD 27/05/2019)	0.47
Cash & Cash Equivalent	6.05

Government Securities 1.64	Assure Fund	
MD 30/03/2022) 1.00	Government Securities	1.64
Corporate Debt 72.89	. ,	1.00
8.90% Steel Authority Of India (MD 01/05/2019) CALL FR 01/05 7.90% NIRMA Ltd NCD SR III (MD 28/02/2020) 4.18 8.12% ONGC Mangalore Petrochemicals Limited NCD (MD 10/06/2019) 7.79% HDB Fin.Ser.Ltd NCD SR-A/1/104 0p 1	•	0.64
FR 01/05 9.28 7.99% NIRMA Ltd NCD SR III (MD 28/02/2020) 4.18 8.12% 0NGC Mangalore Petrochemicals Limited NCD (MD 10/06/2019) 3.71 7.79% HDB Fin.Ser.Ltd NCD SR-A/1/104 0p 1	Corporate Debt	72.89
8.12% ONGC Mangalore Petrochemicals Limited NCD (MD 10/06/2019) 3.71 7.79% HDB Fin.Ser.Ltd NCD SR-A/1/104 0p 1 2 91		9.28
(MD 10/06/2019) 3.71 7.79% HDB Fin.Ser.Ltd NCD SR-A/1/104 Op 1 2 91	7.90% NIRMA Ltd NCD SR III (MD 28/02/2020)	4.18
2 91	9	3.71
(MD 14/06/2019)		2.91
9.10% Fullerton India Credit Co.Ltd.NCD(15/12/2021) S-68 Opt-II 2.68	* * * * * * * * * * * * * * * * * * * *	2.68
9.75% U.P.Power Corp Series B (MD 20/10/2020) 2.68		2.68

8.85% Axis Finance Limited (MD 29/01/19)	2.67
8.50% NHPC Ltd NCD SR-T STRRP A (MD 14/07/2019)	2.65
8.40% Power Grid Corporation NCD (MD 27/05/2020) [B]	2.65
8.40% Larsen & Toubro Ltd NCD (MD 24/09/2020)	2.65
8.37% Rural Electrification Corpn. Ltd. NCD	2.65
(MD 14/08/2020) 7.48% GRUH Finance Ltd NCD (MD 10/06/19) F-013	2.64
8.13% Power Grid Corporation NCD (MD 25/04/2020) [A]	2.64
8.30% GAIL (India) Ltd. NCD 2015-Series-1(A)	2.04
(MD 23/02/2022)	2.62
7.60% HDFC Ltd NCD-Series R 014 (MD 26/06/2020)	2.61
7.55% Tube Investments Of India Ltd NCD	2.64
(MD 20/02/2020)	2.61
7.89% Can Fin Homes Ltd. NCD MD (18/05/2022) Series 6	2.58
7.24% Rural Electrification Corpn. Ltd. NCD	2.55
(MD 21/10/2021)	2.55
9.63% Rural Electrification Corpn. Ltd. NCD	2.41
(MD 05/02/2019)	2.41
Housing Developement Finance Corp ZCB SR-Q	2.38
013(MD09/03/2020)	
8.37% NABARD NCD (MD 22/06/2020) 16C	1.59
7.63% PNB Housing Finance Ltd NCD (MD 15/12/2020)	1.56
6.99% Ultratech Cement Ltd NCD (MD 24/11/2021)	1.52
HDFC Ltd. ZCB (MD 10/05/2021)Series P-010	1.28
9.00% LIC Housing Finance Ltd NCD (MD 23/11/2020)	1.07
9.97% HDB Financial Services Limited NCD	1.07
(MD 28/12/2018)	
9.75% Tata Motors Ltd NCD (MD 24/05/2020)	0.91
9.70% Power Finance Corpn. Ltd. NCD (MD 09/06/2021)	0.54
9.61% Power Finance Corporation Ltd (MD 29/06/2021)	0.54
10.50% AU Small Finance Bank Limited NCD	0.54
(MD 19/04/2019)	0.54
7.8% Power Finance Corporation Ltd NCD	0.53
(MD 07/06/2019)	
MMI, Deposits, CBLO & Others	25.47

MMI, Deposits, CBLO & Others	25.47
Ujjivan Small Finance Bank Ltd Cd (MD 15/03/2019)	6.69
NABARD CD (MD 11/06/19)	4.28
Small Industries Development Bank Of India CD (MD 28/05/19)	3.54
SBI Liquid Fund - Regular Plan - Growth	2.09
Reliance Liquid Fund-Growth Option	1.79
8.50% Ujjivan Small Finance Bank-FD (MD 11/09/2019)	1.06
9.75% State Bank Of Bikaner FD QTR Comp (MD 23/05/2019)	0.53
9.75% State Bank Of Bikaner FD QTR Comp (MD 13/02/2020)	0.53
9.75% State Bank Of Bikaner FD QTR Comp (MD 12/09/2019)	0.53
Cash & Cash Equivalent	4.43

	income Advantage i unu	
	Government Securities	41.99
	7.17% GOI 2028 (MD 08/01/2028)	14.62
	7.59% GOI 2026 (MD 11/01/2026)	7.74
	7.61% GOI 2030 (MD 09/05/2030)	5.21
	7.88% GOI 2030 (MD 19/03/2030)	3.79
	8.15% State Developement Loan-Tamilnadu 2028	3.77
	(MD 09/05/2028)	3.77
	6.79% GOI 2027 (MD 15/05/2027)	3.57
	7.59% GOI 2029 (MD 20/03/2029)	1.48
	6.57% GOI 2033 (MD 05/12/2033)	0.66
	8.97% GOI 2030 (MD 05/12/2030)	0.49
	6.68% GOI 2031 (MD 17/09/2031)	0.28
	8.28% GOI 2027 (MD 21/09/2027)	0.23
	8.24% GOI 2033 (MD 10/11/2033)	0.14
í		

Corporate Debt	46.73
8.82% Rural Electrification Corpn. Ltd. NCD	3.87
(MD 12/04/2023)	3.07
HDFC Ltd. ZCB (MD 10/05/2021) Series P-010	3.54
Housing Developement Finance Corp ZCB SR-Q 013	3.47
(MD 09/03/2020)	5.47
LIC Housing Finance Ltd. ZCB Opt-1 (MD 25/03/2021)	3.04
LIC Housing Finance Ltd. Tr 363 ZCB (MD 25/02/2020)	2.40
8.25% Tata Sons Ltd. NCD (MD 23/03/2022)	2.29
8.05% NTPC Ltd NCD (MD 05/05/2026)-Series 60	2.22
8.33% Hinduja Leyland Finance Limited (MD 27/09/2019)	2.00
9.25% Reliance Jio Infocomm Limited NCD	1.89
(MD 16/06/2024)	1.09
8.12% ONGC Mangalore Petrochemicals Limited NCD	1.78
(MD 10/06/2019)	1./0
7.99% Tata Motors Fin Ltd NCD. Zero Coupon	1.73
(7.99% XIRR) NCD	1./3

9.13% Cholamandalam Investment And Finance Co. Ltd. NCD (MD 31/05/2019)	1.24
8.90% Steel Authority Of India (MD 01/05/2019) CALL FR 01/05	1.24
10.50% AU Small Finance Bank Limited NCD (MD 19/04/2019)	0.78
9.75% U.P.Power Corp Series D (MD 20/10/22)	0.78
9.75% U.P.Power Corp Series C (MD 20/10/21)	0.78
8.63% HDB Financial Services Limited NCD	0.77
(MD 17/06/2019)	0.77
9.30% Steel Authority Of India (MD 25/05/2020)	0.77
8.85% NHPC Ltd NCD R-2 STRRP 14 (MD 11/02/2026)	0.77
8.50% Repco Home Finance Ltd NCD (MD 04/10/2019)	0.77
8.65% Steel Authority Of India (MD 30/12/2019)	0.77
7.90% NIRMA Ltd NCD SR III (MD 28/02/2020)	0.76
8.55% LIC Housing Finance Ltd. NCD (MD 14/08/2025)	0.76
8.29% Mtnl NCD (MD 28/11/2024) Series IV-D 2014	0.76
8.44% HDFC Ltd. NCD MD (01/06/2026) Put 01/12/2017 SR P - 15	0.76
7.99% Power Finance Corpn.Ltd.NCD S-176(A&B)	0.75
(MD 20/12/2022) 7.60% ICICI Bank Ltd NCD (MD 07/10/2023)	0.74
8.50% LIC Housing Finance Ltd. NCD (MD 24/02/2025)	0.74
Put Option	0.67
8.60% Steel Authority Of India (MD 19/11/2019)	0.57
9.70% Tata Sons Ltd. NCD (MD 25/07/2022)	0.56
9.75% Tata Motors Ltd NCD (MD 24/05/2020)	0.55
8.37% Rural Electrification Corpn. Ltd. NCD (MD 14/08/2020)	0.54
9.74% Tata Sons Ltd. NCD (MD 13/01/2024)	0.48
8.87% Export Import Bank Of India NCD (MD 10/10/2022)	0.47
8.20% Power Finance Corpn. Ltd. NCD (MD 10/03/2025)	0.45
9.37% Power Finance Corporation Ltd NCD	0.32
(MD 19/08/2024)	0.32
9.25% LIC Housing Finance Ltd NCD (MD 12/11/2022)	0.31
8.85% Axis Bank NCD (MD 05/12/2024)	0.31
2% Tata Steel Ltd NCD (MD 23/04/2022)	0.09
	1

MMI, Deposits, CBLO & Others	11.28
SBI Liquid Fund - Regular Plan - Growth	2.33
Aditya Birla Sun Life Liquid Fund - Growth	2.33
HDFC Liquid Fund-Growth	0.78
Reliance Liquid Fund-Growth Option	0.78
Kotak Liquid Regular Plan Growth	0.73
9.75% State Bank Of Bikaner FD QTR Comp (MD 13/05/2019)	0.15
9.75% SBI FD QTR Comp (MD 15/05/2019)	0.15
9.75% State Bank Of Bikaner FD QTR Comp (MD 13/09/2019)	0.15
9.75% State Bank Of Bikaner FD QTR Comp (MD 10/05/2019)	0.15
8.75% Corp Bank FD QTR Comp (MD 20/03/2019) (FV 99 Lac)	0.15
9.75% State Bank Of Bikaner FD QTR Comp (MD 14/05/2019)	0.15
9.75% State Bank Of Bikaner FD QTR Comp (MD 09/05/2019)	0.15
9.75% State Bank Of Bikaner FD QTR Comp (MD 11/09/2019)	0.15
Cash & Cash Equivalent	3.11

Income Advantage Guaranteed	
Government Securities	26.58
7.35% GOI (MD 22/06/2024).	6.20
7.59% GOI 2029 (MD 20/03/2029)	5.83
8.17% GOI 2044 (MD 01/12/2044)	3.35
7.61% GOI 2030 (MD 09/05/2030)	3.07
8.83% GOI 2041 (MD 12/12/2041)	2.70
8.79% GOI 2021 (MD 08/11/2021)	2.22
8.60% GOI 2028 (MD 02/06/2028)	1.32
8.13% GOI 2045 (MD 22/06/2045)	1.26
8.30% GOI 2040 (MD 02/07/2040)	0.64

Corporate Debt	56.47
8.50% Repco Home Finance Ltd NCD (MD 04/10/2019)	3.18
7.55% Tube Investments Of India Ltd NCD	3 15
(MD 20/02/2020)	J.1J
8.29% MTNL NCD (MD 28/11/2024) Series IV-D 2014	3.14
7.63% PNB Housing Finance Ltd NCD (MD 15/12/2020)	3.14
7.89% Can Fin Homes Ltd. NCD MD (18/05/2022) Series 6	3.11
8.12% Export Import Bank Of India NCD (MD 25/04/2031)	3.02
SR-T02	3.02
9.20% Cholamandalam Invt And Fin Co Ltd NCD	2 57
(MD 29/03/2019)	2.57

MMI, Deposits, CBLO & Others	16.94
7.93% Power Grid Corporation NCD (MD 20/05/2028) [L]	0.30
7.60% Axis Bank Ltd NCD (MD 20/10/2023)	0.30
8.70% Power Grid Corporation NCD (MD 15/07/2023) [B]	0.32
8.85% NHPC Ltd NCD (MD 11/02/2019) (SR R2)	0.32
9.48% REC Ltd. NCD (MD 10/08/2021)	0.33
10.70% IRFC NCD (MD 11/09/2023)	0.35
(MD 12/10/2019)	0.39
9.04% Rural Electrification Corpn. Ltd. NCD	
10.10% Power Grid Corporation NCD (12/06/2022)	0.43
9.23% LIC Housing Finance Ltd NCD (MD 13/12/2022)	0.45
8.49% L&T Infra Debt Fund Ltd NCD (MD 28/01/2025)	0.63
8.37% NABARD NCD (MD 22/06/2020) 16C	0.64
8.40% Larsen & Toubro Ltd NCD (MD 24/09/2020)	0.64
8.85% Axis Bank NCD (MD 05/12/2024)	0.64
8.51% India Infradebt Ltd NCD (MD 10/05/2021) SR I	0.64
8.84% Power Finance Corporation Ltd NCD (MD 04/03/2023)	0.64
7.54% GRUH Finance Ltd NCD (MD 15/03/19) F-011	0.64
(MD 21/06/2019)	
9.00% Indiabulls Housing Finance Ltd NCD	0.64
9.44% LIC Housing Finance Ltd NCD (MD 30/08/2019)	0.65
9.36% Power Finance Corpn. Ltd. NCD (MD 01/08/2021)	0.65
(MD 16/06/2024)	0.65
(MD 09/03/2020) 9.25% Reliance Jio Infocomm Limited NCD	
Housing Developement Finance Corp ZCB SR-Q 013	0.72
SR-XX	0.33
8.14% Nuclear Power Corpn Of India Ltd (MD 25/03/2027)	0.93
8.20% Power Finance Corpn. Ltd. NCD (MD 10/03/2025)	1.24
(MD 03/08/2020)	1.26
(MD 05/08/2019) 8.05% Repco Home Finance Ltd NCD Series 4	
8.74% Mahindra Rural Housing Finance NCD	1.28
(MD 19/04/2019)	1.29
10.50% AU Small Finance Bank Limited NCD	1 20
(MD 17/07/2021)	1.30
9.25% Power Grid Corporation Ltd NCD (MD 09/03/2027) 9.40% Rural Electrification Corpn. Ltd. NCD	1.31
(7.99% XIRR) NCD	
7.99% Tata Motors Fin Ltd NCD. Zero Coupon	1.43
8.50% NHPC Ltd NCD SR-T STRRP L (MD 14/07/2030)	1.56
7.90% NIRMA Ltd NCD SR III (MD 28/02/2020)	1.89
8.72% Kotak Mahindra Bank Ltd NCD (MD 14/01/2022)	1.92
(MD 27/03/2020)	1.92
8.50% Indiabulls Housing Finance Ltd NCD SR I-010	
9.13% Cholamandalam Investment And Finance Co. Ltd. NCD (MD 31/05/2019)	1.92
SR-X	
8.14% Nuclear Power Corpn Of India Ltd (MD 25/03/2026)	2.48
8.13% Power Grid Corporation NCD (MD 25/04/2022) [C]	

16.94
6.04
2.57
2.57
1.93
1.28
2.56

Protector Fund

Government Securities	40.11
7.88% GOI 2030 (MD 19/03/2030)	10.04
7.59% GOI 2029 (MD 20/03/2029)	5.62
9.23% GOI 2043 (MD 23/12/2043)	3.04
7.59% GOI 2026 (MD 11/01/2026)	2.85
8.28% GOI 2027 (MD 21/09/2027)	2.22
8.24% GOI (MD 15/02/2027)	2.15
8.33% GOI 2026 (MD 09/07/2026)	1.93
7.95% GOI 2032 (28.08.2032)	1.85
8.60% GOI 2028 (MD 02/06/2028)	1.51
8.30% GOI 2042 (MD 31/12/2042)	1.47
7.50% GOI 2034 (10.08.2034)	1.37
6.79% GOI 2027 (MD 15/05/2027)	1.35
8.83% GOI 2041 (MD 12/12/2041)	1.23
9.95% Food Corporation Of India NCD (MD 07/03/2022)	1.06
8.32% GOI (MD 02/08/2032)	1.03
6.79% GOI 2029 (MD 26/12/2029)	0.80
8.13% GOI (MD 21/09/2022)	0.48
7.80% GOI (MD 03/05/2020)	0.12
Corporate Debt	43.73

2% Tata Steel Ltd NCD (MD 23/04/2022)	4.11
9.57% IRFC NCD (MD 31/05/2021)	3.00
8.51% India Infradebt Ltd NCD (MD 10/05/2021) SR I	2.05
7.99% Tata Motors Fin Ltd NCD. Zero Coupon	1.63
(7.99% XIRR) NCD	
9.25% Power Grid Corporation Ltd NCD (MD 09/03/2027)	1.50
9.61% Power Finance Corporation Ltd (MD 29/06/2021)	1.49
9.40% Rural Electrification Corpn. Ltd. NCD	1.49
(MD 17/07/2021) 9.25% Power Grid Corporation NCD (MD 26/12/2021)	1.48
9.32% Power Finance Corporation Ltd (MD 17/09/2019)	1.48
9.55% Hindalco Industries Ltd. NCD (MD 25/04/2022)	1.47
8.96% Power Finance Corporation Ltd NCD	
(MD 21/10/2019)	1.47
8.88% Export Import Bank Of India NCD (MD 18/10/2022)	1.47
8.85% Bajaj Finance Limited NCD (MD 23/03/2021)	1 /7
(Series 159-)	1.47
8.85% Axis Bank NCD (MD 05/12/2024)	1.46
8.50% NHPC Ltd NCD SR-T STRRP C (MD 14/07/2021)	1.46
8.042% Bajaj Finance Limited NCD (Option I)	1.44
(MD 10/05/2021)	
7.40% GRUH Finance Ltd NCD (MD 30/09/20) F-010	1.44
8.45% HDFC Ltd. NCD MD (18/05/2026) (Series P - 012)	1.43
7.60% Axis Bank Ltd NCD (MD 20/10/2023)	1.25
9.35% Rural Electrification Corpn. Ltd. NCD	1.16
(MD 15/06/2022)	0.98
7.17% NHAI NCD MD (23/12/2021) 9.95% Tata Motors Ltd. NCD (MD 02/03/2020)	
8.74% Mahindra Rural Housing Finance NCD	0.89
(MD 05/08/2019)	0.88
8.50% Repco Home Finance Ltd NCD (MD 04/10/2019)	0.88
8.05% Repco Home Finance Ltd NCD Series 4	
(MD 03/08/2020)	0.86
8.05% NTPC Ltd NCD (MD 05/05/2026)-Series 60	0.84
9.25% LIC Housing Finance Ltd NCD (MD 12/11/2022)	0.59
8.85% Power Grid Corpn. Of India Ltd. NCD	0.59
(MD 19/10/2022)	
7.54% GRUH Finance Ltd NCD (MD 15/03/19) F-011	0.59
8.72% Kotak Mahindra Bank Ltd NCD (MD 14/01/2022)	0.58
8.65% Rural Electrification Corpn. Ltd. NCD	0.47
(MD 22/01/2020) 8.70% Power Finance Corporation Ltd. NCD	
(MD 14/05/2020)	0.44
9.75% Tata Motors Ltd NCD (MD 24/05/2020)	0.30
8.19% IRFC NCD (MD 27/04/2019)	0.29
8.37% NABARD NCD (MD 22/06/2020) 16C	0.29
8.30% Rural Electrification Corpn. Ltd. NCD	
(MD 10/04/2025)	0.28
8.40% Power Grid Corporation NCD (MD 27/05/2030) [L]	0.23
Equity	9.15
Equity	9.13

Equity	9.15
HDFC Bank Limited	0.90
Reliance Industries Limited	0.89
Infosys Limited	0.56
Housing Development Finance Corporation	0.52
ITC Limited	0.39
ICICI Bank Limited	0.31
Tata Consultancy Services Limited	0.31
IndusInd Bank Limited	0.28
Sun Pharmaceuticals Industries Limited	0.27
Larsen & Toubro Limited	0.26
Mahindra & Mahindra Limited	0.22
Maruti Suzuki India Limited	0.22
Bajaj Finance Limited	0.20
Kotak Mahindra Bank Limited	0.19
State Bank of India	0.18
Asian Paints Limited	0.18
Delta Corp Limited	0.16
Chambal Fertilisers N Chemicals Limited	0.15
Future Retail Limited	0.14
Nestle India Limited	0.13
Tech Mahindra Limited	0.13
Ujjivan Financial Services Limited	0.13
Container Corporation Of India Limited	0.13
Majesco Limited	0.12
GAIL (India) Limited	0.12
Hindustan Unilever Limited	0.11
NTPC Limited	0.11
Khadim India Limited	0.10
ACC Limited	0.10
Dr Reddy Laboratories	0.10
Indian Hotels Co. Limited	0.10

Axis Bank Limited	0.10
Marico Limited	0.10
Bajaj Finserv Limited	0.10
ICICI Lombard General Insurance Company Limited	0.09
Tata Steel Limited	0.09
Divis Laboratories Limited	0.09
Eicher Motors Limited	0.09
Bandhan Bank Ltd	0.09
Sun Tv Network Limited	0.09
S.P.Apparels Limited	0.09
Minda Corporation Limited	0.09
KNR Constructions Limited	0.08
Castrol India Limited	0.08
Cholamandalam Investment And Finance Company	0.07
Limited	0.07
Sonata Software Limited	0.07
Cadila Healthcare Limited	0.07
Persistent Systems Limited	0.05
6% Zee Entertainment Enterprises Ltd Cum Red Non Con	0.01
Pref Share	0.01
Fine Organics Ltd	0.01
MMI, Deposits, CBLO & Others	7.01

MMI, Deposits, CBLO & Others	7.01
CBLO - 01 Oct 2018	2.38
Reliance Liquid Fund-Growth Option	0.59
SBI Liquid Fund - Regular Plan - Growth	0.59
HDFC Liquid Fund-Growth	0.59
Kotak Liquid Regular Plan Growth	0.59
Cash & Cash Equivalent	2.28

Builder Fund Government Securities 8.28% GOI 2027 (MD 21/09/2027) 6.25 7.59% GOI 2026 (MD 11/01/2026) 5.56 6.97% GOI 2026 (MD 06/09/2026) 4.99 8.17% GOI 2044 (MD 01/12/2044) 3.76 7.88% GOI 2030 (MD 19/03/2030) 3.73 8.32% GOI (MD 02/08/2032) 2.98 8.79% GOI 2021 (MD 08/11/2021) 1.75 7.95% GOI 2032 (28.08.2032) 1.58 8.30% GOI 2040 (MD 02/07/2040) 1.33 8.08% GOI (MD 02/08/2022) 0.95

0.11

7.80% GOI (MD 11/04/2021)

Corporate Debt	41.41
8.65% RECI Ltd NCD (MD 15/01/2019)	3.13
9.25% Power Grid Corporation Ltd NCD (MD 09/03/2027)	3.11
9.81% Power Finance Corporation Ltd (MD 07/10/2018)	3.05
7.99% Tata Motors Fin Ltd NCD. Zero Coupon	212
(7.99% XIRR) NCD	2.12
8.50% IRFC NCD (MD 22/06/2020)	2.02
8.65% India Infradebt Ltd NCD (MD 21/08/2020)	1.90
8.85% Axis Bank NCD (MD 05/12/2024)	1.90
8.50% NHPC Ltd NCD SR-T STRRP D (MD 14/07/2022)	1.88
8.042% Bajaj Finance Limited NCD (Option I)	1.87
(MD 10/05/2021)	1.07
8.29% MTNL NCD (MD 28/11/2024) Series Iv-D 2014	1.87
7.40% GRUH Finance Ltd NCD (MD 30/09/20) F-010	1.87
8.12% Export Import Bank Of India NCD (MD 25/04/2031)	1.80
SR-T02	1.00
8.19% IRFC NCD (MD 27/04/2019)	1.53
8.40% Larsen & Toubro Ltd NCD (MD 24/09/2020)	1.52
8.45% HDFC Ltd. NCD MD (18/05/2026) (Series P - 012)	1.49
8.50% Repco Home Finance Ltd NCD (MD 04/10/2019)	1.14
8.70% Power Finance Corporation Ltd. NCD	0.99
(MD 14/05/2020)	0.55
9.39% Power Finance Corporation Ltd NCD	0.99
(MD 27/08/2029)	0.00
9.35% Rural Electrification Corpn. Ltd. NCD	0.97
(MD 15/06/2022)	0.77
9.95% Tata Motors Ltd. NCD (MD 02/03/2020)	0.77
8.74% Mahindra Rural Housing Finance NCD	0.76
(MD 05/08/2019) 8.72% Kotak Mahindra Bank Ltd NCD (MD 14/01/2022)	0.76
8.30% Rural Electrification Corpn. Ltd. NCD	0.76
(MD 10/04/2025)	0.74
9.39% Power Finance Corporation Ltd NCD	
(MD 27/08/2024)	0.58
7.17% NHAI NCD MD (23/12/2021)	0.55
9.61% Power Finance Corporation Ltd (MD 29/06/2021)	0.39
9.75% Tata Motors Ltd NCD (MD 24/05/2020)	0.38
5.7 5 75 7545 MODOIS Eta 1105 (MD 24705/2020)	0.50

8.85% Power Grid Corpn. Of India Ltd. NCD (MD 19/10/2022)	0.38
8.12% ONGC Mangalore Petrochemicals Limited NCD (MD 10/06/2019)	0.38
8.49% L&T Infra Debt Fund Ltd NCD (MD 28/01/2025)	0.37
11.95% HDFC Ltd NCD (MD 26/11/2018)	0.12
9.74% Tata Sons Ltd. NCD (MD 13/01/2024)	0.04
8.60% Steel Authority Of India (MD 19/11/2019)	0.04

Equity	18.94
HDFC Bank Limited	1.81
Reliance Industries Limited	1.73
ITC Limited	1.13
Infosys Limited	1.07
Housing Development Finance Corporation	1.04
Tata Consultancy Services Limited	0.86
Bandhan Bank Ltd	0.65
Mahindra & Mahindra Limited	0.54
IndusInd Bank Limited	0.52
Kotak Mahindra Bank Limited	0.51
Sun Pharmaceuticals Industries Limited	0.49
Larsen & Toubro Limited	0.49
Maruti Suzuki India Limited	0.43
Bajaj Finance Limited	0.39
ICICI Bank Limited	0.36
Asian Paints Limited	0.36
State Bank of India	0.33
Delta Corp Limited	0.30
Chambal Fertilisers N Chemicals Limited	0.30
Nestle India Limited	0.29
Future Retail Limited	0.26
Tech Mahindra Limited	0.26
Sonata Software Limited	0.25
Ujjivan Financial Services Limited	0.25
Majesco Limited	0.24
GAIL (India) Limited	0.24
Container Corporation Of India Limited	0.23
Hindustan Unilever Limited	0.22
NTPC Limited	0.21
ACC Limited	0.20
Khadim India Limited	0.20
Axis Bank Limited	0.19
Marico Limited	0.19
Bajaj Finserv Limited	0.19
Indian Hotels Co. Limited	0.19
ICICI Lombard General Insurance Company Limited	0.19
Divis Laboratories Limited	0.19
Tata Steel Limited	0.19
Eicher Motors Limited	0.18
Dr Reddy Laboratories	0.18
Sun Tv Network Limited	0.17
S.P.Apparels Limited	0.16
DCB Bank Limited	0.16
KNR Constructions Limited	0.16
Castrol India Limited	0.15
Cadila Healthcare Limited	0.13
Minda Corporation Limited	0.11
7.5% Vedanta Ltd Red Pref Share (26/10/2018)	0.04
6% Zee Entertainment Enterprises Ltd Cum Red Non Con	0.04
Pref Share	0.02
HG Infra Engineering Ltd	0.02
Fine Organics Ltd	0.02
MMI, Deposits, CBLO & Others	6.66
Aditya Birla Sun Life Liquid Fund - Growth	1.53
SRI Liquid Fund - Regular Plan - Growth	1 26

Balancer Fund	
Government Securities	58.04
8.17% GOI 2044 (MD 01/12/2044)	8.37
8.33% GOI 2026 (MD 09/07/2026)	7.00
8.97% GOI 2030 (MD 05/12/2030)	6.42
8.20% GOI (MD 15/02/2022)	5.93
9.23% GOI 2043 (MD 23/12/2043)	5.67
8.60% GOI 2028 (MD 02/06/2028)	5.34
7.95% GOI 2032 (28.08.2032)	3.04
5.64% GOI (MD 02/01/2019)	2.42
8.32% GOI (MD 02/08/2032)	2.09

1.26

0.82

3.06

SBI Liquid Fund - Regular Plan - Growth

Reliance Liquid Fund-Growth Option

Cash & Cash Equivalent

8.79% GOI 2021 (MD 08/11/2021)	1.77
8.15% GOI 2022 (MD 11/06/2022)	1.74
8.30% GOI 2042 (MD 31/12/2042)	1.73
6.90% GOI (MD 13/07/2019)	1.72
7% Fertilizer Co SPL GOI 2022 (MD 10/12/2022)	1.65
8.08% GOI (MD 02/08/2022)	1.39
8.83% GOI 2023 (MD 25/11/2023)	0.89
8.28% GOI (MD 15/02/2032)	0.87

Corporate Debt	9.96
9.39% Power Finance Corporation Ltd NCD	3 48
(MD 27/08/2019)	3.40
9.47% Power Grid Corporation Ltd NCD (MD 31/03/2022)	2.64
9.35% Power Grid Corporation NCD (MD 29/08/2021)	1.75
8.90% Steel Authority Of India (MD 01/05/2019) CALL	1.38
FR 01/05	1.30
9.36% Power Finance Corpn. Ltd. NCD (MD 01/08/2021)	0.70
Equity	21.52

,	
Equity	21.52
Reliance Industries Limited	2.16
HDFC Bank Limited	2.11
Infosys Limited	1.56
Housing Development Finance Corporation	1.39
ITC Limited	1.28
ICICI Bank Limited	1.04
Larsen & Toubro Limited	0.92
Sun Pharmaceuticals Industries Limited	0.68
Kotak Mahindra Bank Limited	0.57
Mahindra & Mahindra Limited	0.54
Asian Paints Limited	0.51
Crompton Greaves Consumer Electricals Limited	0.51
Marico Limited	0.51
Industrial Bank Limited	0.50
Dr Reddy Laboratories	0.43
State Bank of India	0.43
Maruti Suzuki India Limited	0.41
KPIT Technologies Limited	0.38
Delta Corp Limited	0.37
GAIL (India) Limited	0.35
Bajaj Finance Limited	0.34
Future Retail Limited	0.31
Bharti Airtel Limited	0.30
Wipro Limited	0.29
Ultratech Cement Limited	0.28
Indian Oil Corporation Limited	0.27
NTPC Limited	0.26
Majesco Limited	0.26
Petronet LNG Limited	0.26
Khadim India Limited	0.25
Dixon Technologies (India) Ltd	0.24
Axis Bank Limited	0.24
Titan Company Limited	0.24
Cyient Limited	0.24
Sonata Software Limited	0.23
Persistent Systems Limited	0.22
Ujjivan Financial Services Limited	0.22
S.P.Apparels Limited	0.21
Dabur India Limited	0.12
Welspun India Limited 6% Zee Entertainment Enterprises Ltd Cum Red Non Con	0.12
Pref Share	0.03
MMI, Deposits, CBLO & Others	10.48

MMI, Deposits, CBLO & Others	10.48
Reliance Liquid Fund-Growth Option	4.35
HDFC Liquid Fund-Growth	3.47
Aditya Birla Sun Life Liquid Fund - Growth	0.90
Cash & Cash Equivalent	1.76
Enhancer Fund	

Government Securities	29.40
9.23% GOI 2043 (MD 23/12/2043)	3.04
8.60% GOI 2028 (MD 02/06/2028)	3.00
7.17% GOI 2028 (MD 08/01/2028)	2.59
8.83% GOI 2023 (MD 25/11/2023)	1.91
9.20% GOI 2030 (MD 30/09/2030)	1.60
6.97% GOI 2026 (MD 06/09/2026)	1.36
7.88% GOI 2030 (MD 19/03/2030)	1.30
7.59% GOI 2029 (MD 20/03/2029)	1.13
8.26% GOI 2027 (MD - 02/08/2027)	1.01
8.40% GOI 2024 (MD 28/07/2024)	0.95

8.17% GOI 2044 (MD 01/12/2044)	0.76
7.06% GOI 2046 (MD 10/10/2046)	0.75
8.33% GOI 2026 (MD 09/07/2026)	0.74
8.28% GOI (MD 15/02/2032)	0.73
8.28% GOI 2027 (MD 21/09/2027)	0.70
8.24% GOI (MD 15/02/2027)	0.67
6.79% GOI 2029 (MD 26/12/2029)	0.59
8.15% GOI 2022 (MD 11/06/2022)	0.56
8.30% GOI 2042 (MD 31/12/2042)	0.52
8.20% GOI 2025 (MD 24/09/2025)	0.39
8.22% State Developement -Punjab SPL 2026	0.38
(MD 30/03/2026)	0.50
7.59% GOI 2026 (MD 11/01/2026)	0.38
8.08% GOI (MD 02/08/2022)	0.38
8.33% GOI 2036 (07/06/2036)	0.36
6.68% GOI 2031 (MD 17/09/2031)	0.35
8.20% GOI (MD 15/02/2022)	0.32
8.83% GOI 2041 (MD 12/12/2041)	0.24
8.79% GOI 2021 (MD 08/11/2021)	0.20
7.95% GOI 2032 (28.08.2032)	0.20
8.35% GOI 2022 (M/D. 14.05.2022)	0.19
8.32% GOI (MD 02/08/2032)	0.18
8.43% State Developement Loan-Tn2028	0.15
(MD 07/03/2028)	
7% Fertilizer Co SPL GOI 2022 (MD 10/12/2022)	0.15
7.73% GOI 2034 (MD 19/12/2034)	0.15
8.13% GOI 2045 (MD 22/06/2045)	0.15
6.62% GOI 2051 (MD 28/11/2051)	0.13
8.24% GOI 2033 (MD 10/11/2033)	0.13
9.63% State Developement -Maharashtra 2024	0.12
(MD 12/02/2024)	
8.20% GOI Oil SPL Bond 2023 (MD - 10/11/2023)	0.12
8.30% GOI 2040 (MD 02/07/2040)	0.09
8.91% State Developement -Andhra Pradesh 2022	0.08
(MD 21/11/2022) 8.85% State Developement Loan-Maharashtra 2022	
	0.08
(MD 03/10/2022) 9.95% Food Corporation Of India NCD (MD 07/03/2022)	0.08
8.19% GOI 2020 (MD 16/01/2020)	0.07
10.18% GOI 2026 (M/D. 11.09.2026)	
	0.06
8.13% GOI (MD 21/09/2022)	0.06
7.80% GOI (MD 11/04/2021)	0.05
8.30% Fertilizer Co GOI (MD 07/12/2023)	0.05
6.13% GOI 2028 (MD 04.06.2028)	0.03
8.03% FCI SPL Bonds (MD 15/12/2024)	0.03
8.97% GOI 2030 (MD 05/12/2030)	0.02
5.64% GOI (MD 02/01/2019)	0.02
7.50% GOI 2034 (10.08.2034)	0.02
8.15% GOI FCI SB Bonds (MD 16/10/2022)	0.01
7.94% GOI Bond 24-05-2021	0.01
6.30% GOI 2023 (MD 09/04/2023)	0.01
8.20% GOI Oil (MD 12/02/2024)	0.01
8.40% Oil Mkt Co GOI Bond 2026 (MD 29/03/2026)	0.01
7.80% GOI (MD 03/05/2020)	0.01
7.95% GOI Fertilizers Co SPL Bonds (MD 18/02/2026)	0.002
8.23% FCI GOI Bond 2027 (MD 12/02/2027)	0.002
8.00% Oil Mkt Co GOI Bond 2026	0.001
6.90% Oil Mkt Co GOI Bond 2026 (MD 04/02/2026)	0.001
10.70% GOI 22/04/2020	0.001
6.01% GOI 2028 (MD 25/03/2028)	0.0004
7.40% GOI 2035 (MD 09/09/2035)	0.0003
Corporate Debt	32.54
	•
2% Tata Steel Ltd NCD (MD 23/04/2022) 9.05% SBI Perpetual NCD (Call- 27/01/2020) Step Up	1.13
	0.75
Rate 9.55 9.55% Hindalco Industries Ltd. NCD (MD 25/04/2022)	0.68
7.23% Power Finance Corpn. Ltd. NCD (MD 05/01/2027)	0.00
(SR:155)	0.57
9.10% SBI Perpetual NCD Call/Step-Up 25/11/2019	0.47
7.50% Apollo Tyres Limited Maturity 20Th Oct 2023	0.44
9.39% Power Finance Corporation Ltd NCD	
(MD 27/08/2029)	0.42
8.75% Larsen & Toubro Ltd Part Pay Stepup 9.15 NCD	0.00
11/05/202	0.39
9.02% Rural Electrification Corpn. Ltd. NCD	
	U 30
(MD 19/11/2022)	0.39
8.65% Larsen & Tubro Ltd. Reset 8.95%	
8.65% Larsen & Tubro Ltd. Reset 8.95% (MD 26/05/2020)	0.39
8.65% Larsen & Tubro Ltd. Reset 8.95%	

Aditya Birla Fashion & Retail Ltd ZCB (MD 14/08/2021)	0.39
8.39% NABARD NCD (MD 19/07/2021) Series 19D	0.39
9.02% Tata Motors Ltd NCD (MD 10/12/2021)	0.39
8.03% Power Finance Corporation Ltd NCD	0.38
(MD 02/05/2026) (Put)	0.50
8.27% Rural Electrification Corpn. Ltd. NCD	0.38
(MD 06/02/2025)	0.27
7.60% Axis Bank Ltd NCD (MD 20/10/2023)	0.37
Kotak Mahindra Investments Ltd 0% NCD	0.37
(MD 26/07/2019) 8.15% Tata Steel Ltd NCD (MD 01/10/2026)	0.36
7.30% Power Grid Corporation NCD (MD 19/06/2027)	0.35
8.72% Kotak Mahindra Bank Ltd NCD (MD 14/01/2022) 9.35% Rural Electrification Corpn. Ltd. NCD	0.34
(MD 15/06/2022)	0.34
9.75% Tata Motors Ltd NCD (MD 24/05/2020)	0.32
8.39% HDFC Ltd NCD (MD 15/03/19) Series 0-008	0.32
8.70% Power Finance Corpn Ltd NCD (MD 15/01/2020)	0.31
8.37% NABARD NCD (MD 22/06/2020) 16C	0.31
8.36% Power Finance Corpn. Ltd. NCD (MD 04/09/2020)	0.31
8.30% Steel Authority Of India (MD 21/01/2020) 8.63% L&T Infra Debt Fund Ltd NCD (MD 07/01/2026)	0.31
Series	0.31
8.50% IRFC NCD (MD 22/06/2020)	0.31
8.57% Rural Electrification Corpn. Ltd. NCD	0.51
(MD 21/12/2024)	0.31
7.95% LIC Housing Finance Ltd. NCD (MD 24/03/2022)	0.31
7.60% Tata Sons Ltd. NCD (MD 14/12/2021)	0.30
10.70% IRFC NCD (MD 11/09/2023)	0.30
11.95% HDFC Ltd NCD (MD 26/11/2018)	0.29
7.75% LIC Housing Finance Ltd NCD (MD 23/11/2027)	
Tr 353	0.29
9.15% Larsen & Toubro Ltd NCD (MD 05/01/2019)	0.28
9.15% SBI Perp NCD Call 18/01/2020 Stepup 9.65	0.25
Bharti Telecom Ltd. ZCB (MD 19/02/2021) Series 2	0.24
9.25% LIC Housing Finance Ltd NCD (MD 01/01/2023)	0.24
9.25% Reliance Jio Infocomm Limited NCD	
(MD 16/06/2024)	0.24
9.30% HDFC Ltd NCD (MD 18/01/2021)	0.24
8.97% Tata Sons Ltd. NCD (MD 15/07/2020)	0.24
8.85% Tata Capital Financial Services Ltd NCD	0.24
(MD 03/05/2019)	0.24
8.78% Power Finance Corpn. Ltd. NCD (MD 15/11/2020)	0.24
8.65% India Infradebt Ltd NCD (MD 21/08/2020)	0.23
8.48% Power Finance Corpn. Ltd. NCD (09/12/2024)	0.23
Series 124	
7.60% ICICI Bank Ltd NCD (MD 07/10/2023)	0.22
8.70% Power Finance Corporation Ltd. NCD	0.20
(MD 14/05/2020)	
9.1% SBI Perpetual NCD (Call- 14/08/2019) Step Up	0.19
Rate 9.6%	0.10
9.15% ICICI Bank Ltd NCD (MD 31/12/2022)	0.19
8.50% Repco Home Finance Ltd NCD (MD 04/10/2019)	0.10
	0.19
9.70% Tata Sons Ltd. NCD (MD 25/07/2022)	0.19
8.93% Power Grid Corporation Of India Ltd NCD	
8.93% Power Grid Corporation Of India Ltd NCD (MD 20/10/2025)	0.18
8.93% Power Grid Corporation Of India Ltd NCD (MD 20/10/2025) 9.81% Power Finance Corporation Ltd (MD 07/10/2018)	0.18 0.18 0.18
8.93% Power Grid Corporation Of India Ltd NCD (MD 20/10/2025) 9.81% Power Finance Corporation Ltd (MD 07/10/2018) 9.18% Tata Sons Ltd. NCD (MD 23/11/2020)	0.18 0.18 0.18 0.17
8.93% Power Grid Corporation Of India Ltd NCD (MD 20/10/2025) 9.81% Power Finance Corporation Ltd (MD 07/10/2018) 9.18% Tata Sons Ltd. NCD (MD 23/11/2020) 8.82% Rural Electrification Corpn. Ltd. NCD	0.18 0.18 0.18
8.93% Power Grid Corporation Of India Ltd NCD (MD 20/10/2025) 9.81% Power Finance Corporation Ltd (MD 07/10/2018) 9.18% Tata Sons Ltd. NCD (MD 23/11/2020) 8.82% Rural Electrification Corpn. Ltd. NCD MD 12/04/2023)	0.18 0.18 0.18 0.17 0.17
8.93% Power Grid Corporation Of India Ltd NCD (MD 20/10/2025) 9.81% Power Finance Corporation Ltd (MD 07/10/2018) 9.18% Tata Sons Ltd. NCD (MD 23/11/2020) 8.82% Rural Electrification Corpn. Ltd. NCD MD 12/04/2023) 9.90% Tata Sons Ltd. NCD (MD 20/03/2024)	0.18 0.18 0.18 0.17 0.17 0.16
8.93% Power Grid Corporation Of India Ltd NCD (MD 20/10/2025) 9.81% Power Finance Corporation Ltd (MD 07/10/2018) 9.18% Tata Sons Ltd. NCD (MD 23/11/2020) 8.82% Rural Electrification Corpn. Ltd. NCD MD 12/04/2023) 9.90% Tata Sons Ltd. NCD (MD 20/03/2024) 9.60% LIC Housing Finance Ltd NCD (MD 07/03/2021)	0.18 0.18 0.18 0.17 0.17 0.16 0.16
8.93% Power Grid Corporation Of India Ltd NCD (MD 20/10/2025) 9.81% Power Finance Corporation Ltd (MD 07/10/2018) 9.18% Tata Sons Ltd. NCD (MD 23/11/2020) 8.82% Rural Electrification Corpn. Ltd. NCD MD 12/04/2023) 9.90% Tata Sons Ltd. NCD (MD 20/03/2024) 9.60% LIC Housing Finance Ltd NCD (MD 07/03/2021) 9.35% Power Grid Corporation NCD (MD 29/08/2021)	0.18 0.18 0.18 0.17 0.17 0.16 0.16 0.16
8.93% Power Grid Corporation Of India Ltd NCD (MD 20/10/2025) 9.81% Power Finance Corporation Ltd (MD 07/10/2018) 9.18% Tata Sons Ltd. NCD (MD 23/11/2020) 8.82% Rural Electrification Corpn. Ltd. NCD MD 12/04/2023) 9.90% Tata Sons Ltd. NCD (MD 20/03/2024) 9.60% LIC Housing Finance Ltd NCD (MD 07/03/2021) 9.35% Power Grid Corporation NCD (MD 29/08/2021) 9.90% Tata Motors Ltd NCD (MD 07/05/2020)	0.18 0.18 0.18 0.17 0.17 0.16 0.16 0.16 0.16
8.93% Power Grid Corporation Of India Ltd NCD (MD 20/10/2025) 9.81% Power Finance Corporation Ltd (MD 07/10/2018) 9.18% Tata Sons Ltd. NCD (MD 23/11/2020) 8.82% Rural Electrification Corpn. Ltd. NCD MD 12/04/2023) 9.90% Tata Sons Ltd. NCD (MD 20/03/2024) 9.60% LIC Housing Finance Ltd NCD (MD 07/03/2021) 9.35% Power Grid Corporation NCD (MD 29/08/2021) 9.90% Tata Motors Ltd NCD (MD 07/05/2020) 9.05% SBI Perpetual Call 20/09/20 Step Up 50Bps	0.18 0.18 0.17 0.17 0.16 0.16 0.16 0.16 0.16
8.93% Power Grid Corporation Of India Ltd NCD (MD 20/10/2025) 9.81% Power Finance Corporation Ltd (MD 07/10/2018) 9.18% Tata Sons Ltd. NCD (MD 23/11/2020) 8.82% Rural Electrification Corpn. Ltd. NCD MD 12/04/2023) 9.90% Tata Sons Ltd. NCD (MD 20/03/2024) 9.60% LIC Housing Finance Ltd NCD (MD 07/03/2021) 9.35% Power Grid Corporation NCD (MD 29/08/2021) 9.90% Tata Motors Ltd NCD (MD 07/05/2020) 9.05% SBI Perpetual Call 20/09/20 Step Up 50Bps 9.20% L&T Housing Finance NCD (MD 16/01/2020)	0.18 0.18 0.17 0.17 0.16 0.16 0.16 0.16 0.16 0.16
8.93% Power Grid Corporation Of India Ltd NCD (MD 20/10/2025) 9.81% Power Finance Corporation Ltd (MD 07/10/2018) 9.18% Tata Sons Ltd. NCD (MD 23/11/2020) 8.82% Rural Electrification Corpn. Ltd. NCD MD 12/04/2023) 9.90% Tata Sons Ltd. NCD (MD 20/03/2024) 9.60% LIC Housing Finance Ltd NCD (MD 07/03/2021) 9.35% Power Grid Corporation NCD (MD 29/08/2021) 9.90% Tata Motors Ltd NCD (MD 07/05/2020) 9.05% SBI Perpetual Call 20/09/20 Step Up 508ps 9.20% L&T Housing Finance NCD (MD 16/01/2020) 9.60% Hindalco Industries Ltd. NCD (MD 02/08/2022)	0.18 0.18 0.17 0.17 0.16 0.16 0.16 0.16 0.16
8.93% Power Grid Corporation Of India Ltd NCD (MD 20/10/2025) 9.81% Power Finance Corporation Ltd (MD 07/10/2018) 9.18% Tata Sons Ltd. NCD (MD 23/11/2020) 8.82% Rural Electrification Corpn. Ltd. NCD MD 12/04/2023) 9.90% Tata Sons Ltd. NCD (MD 20/03/2024) 9.60% LIC Housing Finance Ltd NCD (MD 07/03/2021) 9.35% Power Grid Corporation NCD (MD 29/08/2021) 9.90% Tata Motors Ltd NCD (MD 07/05/2020) 9.05% SBI Perpetual Call 20/09/20 Step Up 50Bps 9.20% L&T Housing Finance NCD (MD 16/01/2020) 9.60% Hindalco Industries Ltd. NCD (MD 02/08/2022) 8.75% Indiabulls Housing Finance Ltd NCD SR L	0.18 0.18 0.17 0.17 0.16 0.16 0.16 0.16 0.16 0.16
8.93% Power Grid Corporation Of India Ltd NCD (MD 20/10/2025) 9.81% Power Finance Corporation Ltd (MD 07/10/2018) 9.18% Tata Sons Ltd. NCD (MD 23/11/2020) 8.82% Rural Electrification Corpn. Ltd. NCD MD 12/04/2023) 9.90% Tata Sons Ltd. NCD (MD 20/03/2024) 9.60% LIC Housing Finance Ltd NCD (MD 07/03/2021) 9.35% Power Grid Corporation NCD (MD 29/08/2021) 9.90% Tata Motors Ltd NCD (MD 07/05/2020) 9.05% SBI Perpetual Call 20/09/20 Step Up 50Bps 9.20% L&T Housing Finance NCD (MD 16/01/2020) 9.60% Hindalco Industries Ltd. NCD (MD 02/08/2022) 8.75% Indiabulls Housing Finance Ltd NCD SR L	0.18 0.18 0.17 0.17 0.16 0.16 0.16 0.16 0.16 0.16 0.16
8.93% Power Grid Corporation Of India Ltd NCD (MD 20/10/2025) 9.81% Power Finance Corporation Ltd (MD 07/10/2018) 9.18% Tata Sons Ltd. NCD (MD 23/11/2020) 8.82% Rural Electrification Corpn. Ltd. NCD MD 12/04/2023) 9.90% Tata Sons Ltd. NCD (MD 20/03/2024) 9.60% LIC Housing Finance Ltd NCD (MD 07/03/2021) 9.35% Power Grid Corporation NCD (MD 07/08/2021) 9.90% Tata Motors Ltd NCD (MD 07/05/2020) 9.05% SBI Perpetual Call 20/09/20 Step Up 50Bps 9.20% L&T Housing Finance NCD (MD 16/01/2020) 9.60% Hindalco Industries Ltd. NCD (MD 02/08/2022) 8.75% Indiabulls Housing Finance Ltd NCD SR L (MD 21/02/2020) 8.78% NTPC Ltd NCD (MD 09/03/2020)	0.18 0.18 0.17 0.17 0.16 0.16 0.16 0.16 0.16 0.16 0.16 0.16 0.16
8.93% Power Grid Corporation Of India Ltd NCD (MD 20/10/2025) 9.81% Power Finance Corporation Ltd (MD 07/10/2018) 9.18% Tata Sons Ltd. NCD (MD 23/11/2020) 8.82% Rural Electrification Corpn. Ltd. NCD MD 12/04/2023) 9.90% Tata Sons Ltd. NCD (MD 20/03/2024) 9.60% LIC Housing Finance Ltd NCD (MD 07/03/2021) 9.35% Power Grid Corporation NCD (MD 09/08/2021) 9.90% Tata Motors Ltd NCD (MD 07/05/2020) 9.05% SBI Perpetual Call 20/09/20 Step Up 50Bps 9.20% L&T Housing Finance NCD (MD 16/01/2020) 9.60% Hindalco Industries Ltd. NCD (MD 02/08/2022) 8.75% Indiabulls Housing Finance Ltd NCD SR L (MD 21/02/2020) 8.78% NTPC Ltd NCD (MD 09/03/2020) 9.90% HDFC Ltd NCD (MD 09/03/2020)	0.18 0.18 0.17 0.17 0.16 0.16 0.16 0.16 0.16 0.16 0.16 0.16 0.16 0.16 0.16
8.93% Power Grid Corporation Of India Ltd NCD (MD 20/10/2025) 9.81% Power Finance Corporation Ltd (MD 07/10/2018) 9.18% Tata Sons Ltd. NCD (MD 23/11/2020) 8.82% Rural Electrification Corpn. Ltd. NCD MD 12/04/2023) 9.90% Tata Sons Ltd. NCD (MD 20/03/2024) 9.60% LIC Housing Finance Ltd NCD (MD 07/03/2021) 9.35% Power Grid Corporation NCD (MD 29/08/2021) 9.90% Tata Motors Ltd NCD (MD 07/05/2020) 9.05% SBI Perpetual Call 20/09/20 Step Up 50Bps 9.20% L&T Housing Finance NCD (MD 16/01/2020) 9.60% Hindalco Industries Ltd. NCD (MD 02/08/2022) 8.75% Indiabulls Housing Finance Ltd NCD SR L (MD 21/02/2020) 8.78% NTPC Ltd NCD (MD 09/03/2020) 9.90% HDFC Ltd NCD (MD 03/12/2018) 8.20% Power Grid Corporation NCD (MD 23/01/2020)	0.18 0.18 0.17 0.17 0.16 0.16 0.16 0.16 0.16 0.16 0.16 0.16 0.16
8.93% Power Grid Corporation Of India Ltd NCD (MD 20/10/2025) 9.81% Power Finance Corporation Ltd (MD 07/10/2018) 9.18% Tata Sons Ltd. NCD (MD 23/11/2020) 8.82% Rural Electrification Corpn. Ltd. NCD MD 12/04/2023) 9.90% Tata Sons Ltd. NCD (MD 20/03/2024) 9.60% LIC Housing Finance Ltd NCD (MD 07/03/2021) 9.35% Power Grid Corporation NCD (MD 09/08/2021) 9.90% Tata Motors Ltd NCD (MD 07/05/2020) 9.05% SBI Perpetual Call 20/09/20 Step Up 50Bps 9.20% L&T Housing Finance NCD (MD 16/01/2020) 9.60% Hindalco Industries Ltd. NCD (MD 02/08/2022) 8.75% Indiabulls Housing Finance Ltd NCD SR L (MD 21/02/2020) 8.78% NTPC Ltd NCD (MD 09/03/2020) 9.90% HDFC Ltd NCD (MD 09/03/2020)	0.18 0.18 0.17 0.17 0.16 0.16 0.16 0.16 0.16 0.16 0.16 0.16 0.16 0.16 0.16 0.16
8.93% Power Grid Corporation Of India Ltd NCD (MD 20/10/2025) 9.81% Power Finance Corporation Ltd (MD 07/10/2018) 9.18% Tata Sons Ltd. NCD (MD 23/11/2020) 8.82% Rural Electrification Corpn. Ltd. NCD MD 12/04/2023) 9.90% Tata Sons Ltd. NCD (MD 20/03/2024) 9.60% LIC Housing Finance Ltd NCD (MD 07/03/2021) 9.35% Power Grid Corporation NCD (MD 09/08/2021) 9.90% Tata Motors Ltd NCD (MD 07/05/2020) 9.05% SBI Perpetual Call 20/09/20 Step Up 50Bps 9.20% L&T Housing Finance NCD (MD 16/01/2020) 9.60% Hindalco Industries Ltd. NCD (MD 02/08/2022) 8.75% Indiabulls Housing Finance Ltd NCD SR L (MD 21/02/2020) 8.78% NTPC Ltd NCD (MD 09/03/2020) 9.90% HDFC Ltd NCD (MD 09/03/2020) 9.90% HDFC Ltd NCD (MD 03/12/2018) 8.20% Power Grid Corporation NCD (MD 23/01/2020) SR.XLVIII S 8.75% Aditya Birla Finance Ltd NCD (MD 24/06/2021) C4 FY2016	0.18 0.18 0.17 0.17 0.16 0.16 0.16 0.16 0.16 0.16 0.16 0.16 0.16 0.16 0.16
8.93% Power Grid Corporation Of India Ltd NCD (MD 20/10/2025) 9.81% Power Finance Corporation Ltd (MD 07/10/2018) 9.18% Tata Sons Ltd. NCD (MD 23/11/2020) 8.82% Rural Electrification Corpn. Ltd. NCD MD 12/04/2023) 9.90% Tata Sons Ltd. NCD (MD 20/03/2024) 9.60% LIC Housing Finance Ltd NCD (MD 07/03/2021) 9.35% Power Grid Corporation NCD (MD 29/08/2021) 9.90% Tata Motors Ltd NCD (MD 07/05/2020) 9.05% SBI Perpetual Call 20/09/20 Step Up 50Bps 9.20% L&T Housing Finance NCD (MD 16/01/2020) 9.60% Hindalco Industries Ltd. NCD (MD 02/08/2022) 8.75% Indiabulls Housing Finance Ltd NCD SR L (MD 21/02/2020) 9.90% HDFC Ltd NCD (MD 09/03/2020) 9.90% HDFC Ltd NCD (MD 23/12/2018) 8.20% Power Grid Corporation NCD (MD 23/01/2020) SR-XLVIII S 8.75% Aditya Birla Finance Ltd NCD (MD 24/06/2021)	0.18 0.18 0.18 0.17 0.17 0.16 0.16 0.16 0.16 0.16 0.16 0.16 0.16
8.93% Power Grid Corporation Of India Ltd NCD (MD 20/10/2025) 9.81% Power Finance Corporation Ltd (MD 07/10/2018) 9.18% Tata Sons Ltd. NCD (MD 23/11/2020) 8.82% Rural Electrification Corpn. Ltd. NCD MD 12/04/2023) 9.90% Tata Sons Ltd. NCD (MD 20/03/2024) 9.60% LIC Housing Finance Ltd NCD (MD 07/03/2021) 9.35% Power Grid Corporation NCD (MD 29/08/2021) 9.90% Tata Motors Ltd NCD (MD 07/05/2020) 9.05% SBI Perpetual Call 20/09/20 Step Up 50Bps 9.20% L8T Housing Finance NCD (MD 16/01/2020) 9.60% Hindalco Industries Ltd. NCD (MD 02/08/2022) 8.75% Indiabulls Housing Finance Ltd NCD SR L (MD 21/02/2020) 8.78% NTPC Ltd NCD (MD 09/03/2020) 9.90% HDFC Ltd NCD (MD 09/03/2020) 9.90% HDFC Ltd NCD (MD 23/12/2018) 8.20% Power Grid Corporation NCD (MD 23/01/2020) SR-XLVIII S 8.75% Aditya Birla Finance Ltd NCD (MD 24/06/2021) C4 FY2016 8.32% Power Grid Corporation Of India Ltd NCD (MD 23/12/2020)	0.18 0.18 0.17 0.17 0.16 0.16 0.16 0.16 0.16 0.16 0.16 0.16
8.93% Power Grid Corporation Of India Ltd NCD (MD 20/10/2025) 9.81% Power Finance Corporation Ltd (MD 07/10/2018) 9.18% Tata Sons Ltd. NCD (MD 23/11/2020) 8.82% Rural Electrification Corpn. Ltd. NCD MD 12/04/2023) 9.90% Tata Sons Ltd. NCD (MD 20/03/2024) 9.60% LIC Housing Finance Ltd NCD (MD 07/03/2021) 9.35% Power Grid Corporation NCD (MD 29/08/2021) 9.90% Tata Motors Ltd NCD (MD 07/05/2020) 9.05% SBI Perpetual Call 20/09/20 Step Up 50Bps 9.20% L&T Housing Finance NCD (MD 16/01/2020) 9.60% Hindalco Industries Ltd. NCD (MD 02/08/2022) 8.75% Indiabulls Housing Finance Ltd NCD SR L (MD 21/02/2020) 9.90% HDFC Ltd NCD (MD 09/03/2020) 9.90% HDFC Ltd NCD (MD 03/12/2018) 8.20% Power Grid Corporation NCD (MD 23/01/2020) SR-XLVIII S 8.75% Aditya Birla Finance Ltd NCD (MD 24/06/2021) C4 FY2016 8.32% Power Grid Corporation Of India Ltd NCD (MD 23/12/2020) 8.70% Power Grid Corporation NCD (MD 15/07/2028) [C]	0.18 0.18 0.18 0.17 0.17 0.16 0.16 0.16 0.16 0.16 0.16 0.16 0.16
8.93% Power Grid Corporation Of India Ltd NCD (MD 20/10/2025) 9.81% Power Finance Corporation Ltd (MD 07/10/2018) 9.18% Tata Sons Ltd. NCD (MD 23/11/2020) 8.82% Rural Electrification Corpn. Ltd. NCD MD 12/04/2023) 9.90% Tata Sons Ltd. NCD (MD 20/03/2024) 9.60% LIC Housing Finance Ltd NCD (MD 07/03/2021) 9.35% Power Grid Corporation NCD (MD 29/08/2021) 9.90% Tata Motors Ltd NCD (MD 07/05/2020) 9.05% SBI Perpetual Call 20/09/20 Step Up 50Bps 9.20% L&T Housing Finance NCD (MD 16/01/2020) 9.60% Hindalco Industries Ltd. NCD (MD 02/08/2022) 8.75% Indiabulls Housing Finance Ltd NCD SR L (MD 21/02/2020) 9.90% HDFC Ltd NCD (MD 09/03/2020) 9.90% HDFC Ltd NCD (MD 23/12/2018) 8.20% Power Grid Corporation NCD (MD 23/01/2020) SR-XLVIII S 8.75% Aditya Birla Finance Ltd NCD (MD 24/06/2021) C4 FY2016 8.32% Power Grid Corporation Of India Ltd NCD (MD 23/12/2020) 8.70% Power Grid Corporation NCD (MD 15/07/2028) [C] 10.70% HDFC Bank Ltd NCD (MD 26/12/2018)	0.18 0.18 0.18 0.17 0.17 0.17 0.16 0.16 0.16 0.16 0.16 0.16 0.16 0.16
8.93% Power Grid Corporation Of India Ltd NCD (MD 20/10/2025) 9.81% Power Finance Corporation Ltd (MD 07/10/2018) 9.18% Tata Sons Ltd. NCD (MD 23/11/2020) 8.82% Rural Electrification Corpn. Ltd. NCD MD 12/04/2023) 9.90% Tata Sons Ltd. NCD (MD 20/03/2024) 9.60% LIC Housing Finance Ltd NCD (MD 07/03/2021) 9.35% Power Grid Corporation NCD (MD 09/08/2021) 9.90% Tata Motors Ltd NCD (MD 07/05/2020) 9.05% SBI Perpetual Call 20/09/20 Step Up 50Bps 9.20% L&T Housing Finance NCD (MD 16/01/2020) 9.60% Hindalco Industries Ltd. NCD (MD 02/08/2022) 8.75% Indiabulls Housing Finance Ltd NCD SR L (MD 21/02/2020) 8.78% NTPC Ltd NCD (MD 09/03/2020) 9.90% HDFC Ltd NCD (MD 09/03/2020) 9.90% HDFC Ltd NCD (MD 23/12/2018) 8.20% Power Grid Corporation NCD (MD 23/01/2020) SR-XLVIII S 8.75% Aditya Birla Finance Ltd NCD (MD 24/06/2021) C4 FY2016 8.32% Power Grid Corporation Of India Ltd NCD (MD 23/12/2020) 8.70% Power Grid Corporation NCD (MD 15/07/2028) [C] 10.70% HDFC Bank Ltd NCD (MD 26/12/2018) 8.29% MTNL NCD (MD 28/11/2024) Series Iv-D 2014	0.18 0.18 0.18 0.17 0.17 0.16 0.16 0.16 0.16 0.16 0.16 0.16 0.16
8.93% Power Grid Corporation Of India Ltd NCD (MD 20/10/2025) 9.81% Power Finance Corporation Ltd (MD 07/10/2018) 9.18% Tata Sons Ltd. NCD (MD 23/11/2020) 8.82% Rural Electrification Corpn. Ltd. NCD MD 12/04/2023) 9.90% Tata Sons Ltd. NCD (MD 20/03/2024) 9.60% LIC Housing Finance Ltd NCD (MD 07/03/2021) 9.35% Power Grid Corporation NCD (MD 29/08/2021) 9.90% Tata Motors Ltd NCD (MD 07/05/2020) 9.05% SBI Perpetual Call 20/09/20 Step Up 50Bps 9.20% L&T Housing Finance NCD (MD 16/01/2020) 9.60% Hindalco Industries Ltd. NCD (MD 02/08/2022) 8.75% Indiabulls Housing Finance Ltd NCD SR L (MD 21/02/2020) 9.90% HDFC Ltd NCD (MD 09/03/2020) 9.90% HDFC Ltd NCD (MD 23/12/2018) 8.20% Power Grid Corporation NCD (MD 23/01/2020) SR-XLVIII S 8.75% Aditya Birla Finance Ltd NCD (MD 24/06/2021) C4 FY2016 8.32% Power Grid Corporation Of India Ltd NCD (MD 23/12/2020) 8.70% Power Grid Corporation NCD (MD 15/07/2028) [C] 10.70% HDFC Bank Ltd NCD (MD 26/12/2018)	0.18 0.18 0.18 0.17 0.17 0.17 0.16 0.16 0.16 0.16 0.16 0.16 0.16 0.16

8.50% NHPC Ltd NCD SR-T STRRP J (MD 14/07/2028)	0.15
8.50% NHPC Ltd NCD SR-T STRRP K (MD 14/07/2029)	0.15
8.30% Rural Electrification Corpn. Ltd. NCD (MD 10/04/2025)	0.15
8.32% Power Grid Corporation Of India Ltd NCD	0.15
(MD 23/12/2025) 8.14% Nuclear Power Corpn Of India Ltd	0.15
(MD 25/03/2026) SR-X 8.23% Rural Electrification Corpn. Ltd. NCD	0.15
MD 23/01/2025) 9.95% Tata Motors Ltd. NCD (MD 02/03/2020)	0.15
8.25% Eid Parry India (MD 27/04/2021)	0.15
8.07% Energy Efficiency Services Ltd NCD STRPP B (MD 20/09/2021)	0.15
9.23% LIC Housing Finance Ltd NCD (MD 13/12/2022)	0.15
7.86% LIC Housing Finance Ltd. NCD (MD 17/05/2027)	0.15
7.20% Power Grid Corporation NCD (MD 09/08/2027)	0.14
9.00% Punjab National Bank NCD (Perpetual)	0.14
Call/Step-Up 27/1 9.75% Rural Electrification Corpn. Ltd. NCD	0.13
(MD 11/11/2021) 9.45% LIC Housing Finance Ltd NCD (MD 30/01/2022)	0.13
8.13% Power Grid Corporation NCD (MD 25/04/2023) [D]	0.13
8.14% Nuclear Power Corpn Of India Ltd (MD 25/03/2027)	0.11
SR-XX 8 13% Power Grid Corporation NCD (MD 25/04/2024) [E]	
8.13% Power Grid Corporation NCD (MD 25/04/2024) [E]	0.11
8.13% Power Grid Corporation NCD (MD 25/04/2025) [F]	0.11
8.13% Power Grid Corporation NCD (MD 25/04/2026) [G] 8.83% Export Import Bank Of India NCD (MD 09/01/2023)	0.11
8.85% Axis Bank NCD (MD 05/12/2024)	0.11
8.35% LIC Housing Finance Ltd. NCD (MD 23/10/2020)	0.11
8.49% L&T Infra Debt Fund Ltd NCD (MD 28/01/2025) 8.03% Kotak Mahindra Prime Ltd NCD S-2	0.10
(MD 14/02/2019)	0.09
7.79% HDB Fin.Ser.Ltd NCD SR-A/1/104 Op 1 (MD 14/06/2019)	0.09
8.46% HDFC Ltd. NCD MD (15/06/2026)Put 15/07/2017 SR P - 16	0.09
6.99% Ultratech Cement Ltd NCD (MD 24/11/2021)	0.09
9.15% Export Import Bank Of India NCD (MD 05/09/2022)	0.09
8.60% Power Finance Corporation Ltd NCD (MD 07/08/2019)	0.09
9.70% HDB Fin.Ser.Ltd NCD T-II S-2014I/1/7 Sub (MD 20/06/2024)	0.08
9.75% Cholamandalam Invt And Fin Co Ltd NCD (MD 23/08/2028)	0.08
9.71% Tata Sons Ltd. NCD (MD 29/08/2022)	0.08
9.67% Tata Sons Ltd. NCD (MD 13/09/2022)	0.08
9.70% Power Finance Corpn. Ltd. NCD (MD 09/06/2021)	0.08
9.34% HDFC Ltd. NCD MD (28/08/2024)	0.08
9.25% Power Grid Corporation Ltd NCD (MD 09/03/2027)	0.08
9.30% India Infradebt Ltd NCD (MD 19/06/2024) Series I	0.08
9.30% Power Grid Corpn. Of India Ltd. NCD (MD 28/06/2022)	0.08
9.15% Axis Bank NCD (MD 31/12/2022)	0.08
9.18% Power Finance Corporation Ltd NCD	0.08
(MD 15/04/2021) 9.20% State Bank Of Hyderabad NCD Perpetual	
(MD 24/02/2020) 8.93% NTPC Ltd NCD (MD 19/01/2021)	0.08
9.20% Cholamandalam Invt And Fin Co Ltd NCD	0.08
(MD 09/11/2023) 9.15% Bank Of Baroda Perpetual NCD Step Up 9.65%	0.08
Reset 23/11 8.90% Indiabulls Housing Finance Ltd NCD SR. III B	
(MD 26/09 8.54% NHPC Ltd NCD (MD 26/11/2018) (SR S2)	0.08
9.13% Cholamandalam Investment And Finance Co. Ltd.	0.08
NCD (MD 31/05/2019) 8.75% Reliance Industries Ltd NCD (MD 07/05/2020)	0.08
8.50% Nuclear Power Corpn NCD (MD 16/11/2019)	0.08
8.64% Power Grid NCD MD (08/07/2020)	0.08
8.85% NHPC Ltd NCD (MD 11/02/2023) (SR R2)	0.08
8.49% NHPC Ltd NCD (MD 26/11/2019) (SR S1)	0.08
8.55% India Infradebt Ltd NCD (MD 04/02/2020)	0.08
8.65% India Infradebt Ltd NCD (MD 21/03/2026) Series II	0.08
8.54% NHPC Ltd NCD (MD 26/11/2020) (SR S2)	0.08
8.80% Power Grid Corporation Of India Ltd NCD (MD 13/03/2023)	0.08
8.54% Nuclear Power Corporation Of India Limited	0.08
(MD 15/03/2023) 8.15% Power Grid Corporation NCD (MD 09/03/2020)	0.08
8.54% NHPC Ltd NCD (MD 26/11/2021) (SR S2)	0.08
8.54% NHPC Ltd NCD (MD 26/11/2022) (SR S2)	0.08

8.49% NHPC Ltd NCD (MD 26/11/2022) (SR S1)	0.08
8.60% Power Finance Corporation Ltd NCD	0.08
(MD 07/08/2024) 8.54% NHPC Ltd NCD (MD 26/11/2023) (SR S2)	0.08
8.49% NHPC Ltd NCD (MD 26/11/2023) (SR S1)	0.08
8.54% NHPC Ltd NCD (MD 26/11/2024) (SR S2)	0.08
8.40% Nuclear Power Corp Of India Ltd (B)	0.08
(MD 28/11/2026) SE 8.12% Export Import Bank Of India NCD	
(MD 25/04/2031) SR-T02	0.08
8.54% NHPC Ltd NCD (MD 26/11/2025) (SR S2)	0.08
8.49% NHPC Ltd NCD (MD 26/11/2024) (SR S1)	0.08
7.40% GRUH Finance Ltd NCD (MD 30/09/20) F-010	0.08
8.54% NHPC Ltd NCD (MD 26/11/2026) (SR S2)	0.08
8.54% NHPC Ltd NCD (MD 26/11/2028) (SR S2)	0.08
8.50% NHPC Ltd NCD SR-T STRRP H (MD 14/07/2026) 8.54% NHPC Ltd NCD (MD 26/11/2027) (SR S2)	0.08
8.54% NHPC Ltd NCD (MD 26/11/2029) (SR S2)	0.08
8.30% GAIL (India) Ltd.Ic NCD (MD 23/02/2024)	
Call - 23/0	0.08
8.30% GAIL (India) Ltd.Id NCD (MD 23/02/2025) Call -	0.08
23/0	
7.85% Indian Hotels Co Ltd (MD 15/04/2022) S-1 7.93% Power Grid Corporation NCD (MD 20/05/2023) [G]	0.08
8.15% Power Grid Corporation NCD (MD 20/03/2025) [6]	0.08
9.25% Power Grid Corporation NCD (MD 26/12/2020)	0.08
7.93% Power Grid Corporation NCD (MD 20/05/2024) [H]	0.07
7.93% Power Grid Corporation NCD (MD 20/05/2025) [I]	0.07
8.15% Power Grid Corporation NCD (MD 09/03/2030)	0.07
7.93% Power Grid Corporation NCD (MD 20/05/2026) [J]	0.07
7.93% Power Grid Corporation NCD (MD 20/05/2027) [K]	0.07
9.20% Cholamandalam Invt And Fin Co Ltd NCD	0.07
(MD 29/03/2019) 9.39% Rural Electrification Corpn. Ltd. NCD	
(MD 20/07/2019)	0.07
7.25% Nuclear Power Corpn Of India Ltd	0.07
(MD 15/12/2027) SR-X 10.00% HDB Financial Services Limited NCD	
(MD 15/02/2019)	0.07
7.25% Nuclear Power Corpn Of India Ltd	0.07
(MD 15/12/2028) SR-X	0.07
8.55% IRFC NCD (MD 15/01/2019)	0.07
7.25% Nuclear Power Corpn Of India Ltd (MD 15/12/2029) SR-X	0.07
7.25% Nuclear Power Corpn Of India Ltd	0.07
(MD 15/12/2030) SR-X	0.07
7.25% Nuclear Power Corpn Of India Ltd (MD 15/12/2031) SR-X	0.07
8.32% Power Grid Corporation Of India Ltd NCD (
MD 23/12/2030)	0.07
7.93% Power Grid Corporation NCD (MD 20/05/2028) [L]	0.07
9.50 HDFC Ltd. NCD (MD 04/07/2022)	0.06
9.61% Power Finance Corporation Ltd (MD 29/06/2021)	0.06
9.25% LIC Housing Finance Ltd NCD (MD 12/11/2022)	0.06
8.40% Nuclear Power Corp Of India Ltd (D) (MD 28/11/2028) SE	0.06
7.53% Ultratech Cement Ltd NCD (MD 21/08/2026)	0.06
8.85% Power Grid Corpn. Of India Ltd. NCD	0.05
(MD 19/10/2020)	-
9.48% REC Ltd. NCD (MD 10/08/2021)	0.05
9.74% Tata Sons Ltd. NCD (MD 13/01/2024)	0.05
□ 9.97% HUB Financial Services Limited NCD	0.05
9.97% HDB Financial Services Limited NCD (MD 28/12/2018)	
9.97% HDB Financial Services Limited NCD (MD 28/12/2018) 8.84% Power Grid Corpn. Of India Ltd. NCD	0.05
(MD 28/12/2018) 8.84% Power Grid Corpn. Of India Ltd. NCD (MD 21/10/2019)	0.05
(MD 28/12/2018) 8.84% Power Grid Corpn. Of India Ltd. NCD (MD 21/10/2019) 9.05% Petronet Lng Ltd NCD (MD 28/10/2019)	0.05
(MD 28/12/2018) 8.84% Power Grid Corpn. Of India Ltd. NCD (MD 21/10/2019) 9.05% Petronet Lng Ltd NCD (MD 28/10/2019) 8.82% Power Finance Corporation Ltd NCD	
(MD 28/12/2018) 8.84% Power Grid Corpn. Of India Ltd. NCD (MD 21/10/2019) 9.05% Petronet Lng Ltd NCD (MD 28/10/2019)	0.05
(MD 28/12/2018) 8.84% Power Grid Corpn. Of India Ltd. NCD (MD 21/10/2019) 9.05% Petronet Lng Ltd NCD (MD 28/10/2019) 8.82% Power Finance Corporation Ltd NCD (MD 20/02/2020) 8.55% Power Finance Corpn. Ltd. NCD (09/12/2021) Series 124	0.05
(MD 28/12/2018) 8.84% Power Grid Corpn. Of India Ltd. NCD (MD 21/10/2019) 9.05% Petronet Lng Ltd NCD (MD 28/10/2019) 8.82% Power Finance Corporation Ltd NCD (MD 20/02/2020) 8.55% Power Finance Corpn. Ltd. NCD (09/12/2021) Series 124 8.45% Bajaj Finance Limited Sub Tier II NCD	0.05
(MD 28/12/2018) 8.84% Power Grid Corpn. Of India Ltd. NCD (MD 21/10/2019) 9.05% Petronet Lng Ltd NCD (MD 28/10/2019) 8.82% Power Finance Corporation Ltd NCD (MD 20/02/2020) 8.55% Power Finance Corpn. Ltd. NCD (09/12/2021) Series 124 8.45% Bajaj Finance Limited Sub Tier II NCD (MD 29/09/2026)	0.05 0.05 0.05 0.05
(MD 28/12/2018) 8.84% Power Grid Corpn. Of India Ltd. NCD (MD 21/10/2019) 9.05% Petronet Lng Ltd NCD (MD 28/10/2019) 8.82% Power Finance Corporation Ltd NCD (MD 20/02/2020) 8.55% Power Finance Corpn. Ltd. NCD (09/12/2021) Series 124 8.45% Bajaj Finance Limited Sub Tier II NCD (MD 29/09/2026) 8.40% Nuclear Power Corp Of India Ltd (E) (MD 28/11/2029) SE	0.05 0.05 0.05
(MD 28/12/2018) 8.84% Power Grid Corpn. Of India Ltd. NCD (MD 21/10/2019) 9.05% Petronet Lng Ltd NCD (MD 28/10/2019) 8.82% Power Finance Corporation Ltd NCD (MD 20/02/2020) 8.55% Power Finance Corpn. Ltd. NCD (09/12/2021) Series 124 8.45% Bajaj Finance Limited Sub Tier II NCD (MD 29/09/2026) 8.40% Nuclear Power Corp Of India Ltd (E) (MD 28/11/2029) SE 9.34% Rural Electrification Corpn. Ltd. NCD	0.05 0.05 0.05 0.05 0.05
(MD 28/12/2018) 8.84% Power Grid Corpn. Of India Ltd. NCD (MD 21/10/2019) 9.05% Petronet Lng Ltd NCD (MD 28/10/2019) 8.82% Power Finance Corporation Ltd NCD (MD 20/02/2020) 8.55% Power Finance Corpn. Ltd. NCD (09/12/2021) Series 124 8.45% Bajaj Finance Limited Sub Tier II NCD (MD 29/09/2026) 8.40% Nuclear Power Corp Of India Ltd (E) (MD 28/11/2029) SE 9.34% Rural Electrification Corpn. Ltd. NCD (MD 25/08/2024)	0.05 0.05 0.05 0.05 0.04 0.04
(MD 28/12/2018) 8.84% Power Grid Corpn. Of India Ltd. NCD (MD 21/10/2019) 9.05% Petronet Lng Ltd NCD (MD 28/10/2019) 8.82% Power Finance Corporation Ltd NCD (MD 20/02/2020) 8.55% Power Finance Corpn. Ltd. NCD (09/12/2021) Series 124 8.45% Bajaj Finance Limited Sub Tier II NCD (MD 29/09/2026) 8.40% Nuclear Power Corp Of India Ltd (E) (MD 28/11/2029) SE 9.34% Rural Electrification Corpn. Ltd. NCD (MD 25/08/2024) 8.13% Power Grid Corporation NCD (MD 25/04/2020) [A]	0.05 0.05 0.05 0.05 0.04 0.04
(MD 28/12/2018) 8.84% Power Grid Corpn. Of India Ltd. NCD (MD 21/10/2019) 9.05% Petronet Lng Ltd NCD (MD 28/10/2019) 8.82% Power Finance Corporation Ltd NCD (MD 20/02/2020) 8.55% Power Finance Corpn. Ltd. NCD (09/12/2021) Series 124 8.45% Bajaj Finance Limited Sub Tier II NCD (MD 29/09/2026) 8.40% Nuclear Power Corp Of India Ltd (E) (MD 28/11/2029) SE 9.34% Rural Electrification Corpn. Ltd. NCD (MD 25/08/2024) 8.13% Power Grid Corporation NCD (MD 25/04/2020) [A] NABARD ZCB (MD 01/01/2019)	0.05 0.05 0.05 0.05 0.04 0.04 0.04
(MD 28/12/2018) 8.84% Power Grid Corpn. Of India Ltd. NCD (MD 21/10/2019) 9.05% Petronet Lng Ltd NCD (MD 28/10/2019) 8.82% Power Finance Corporation Ltd NCD (MD 20/02/2020) 8.55% Power Finance Corpn. Ltd. NCD (09/12/2021) Series 124 8.45% Bajaj Finance Limited Sub Tier II NCD (MD 29/09/2026) 8.40% Nuclear Power Corp Of India Ltd (E) (MD 28/11/2029) SE 9.34% Rural Electrification Corpn. Ltd. NCD (MD 25/08/2024) 8.13% Power Grid Corporation NCD (MD 25/04/2020) [A] NABARD ZCB (MD 01/01/2019) 8.13% Power Grid Corporation NCD (MD 25/04/2022) [C]	0.05 0.05 0.05 0.05 0.04 0.04 0.04 0.04 0.04
(MD 28/12/2018) 8.84% Power Grid Corpn. Of India Ltd. NCD (MD 21/10/2019) 9.05% Petronet Lng Ltd NCD (MD 28/10/2019) 8.82% Power Finance Corporation Ltd NCD (MD 20/02/2020) 8.55% Power Finance Corpn. Ltd. NCD (09/12/2021) Series 124 8.45% Bajaj Finance Limited Sub Tier II NCD (MD 29/09/2026) 8.40% Nuclear Power Corp Of India Ltd (E) (MD 28/11/2029) SE 9.34% Rural Electrification Corpn. Ltd. NCD (MD 25/08/2024) 8.13% Power Grid Corporation NCD (MD 25/04/2020) [A] NABARD ZCB (MD 01/01/2019)	0.05 0.05 0.05 0.05 0.04 0.04 0.04
(MD 28/12/2018) 8.84% Power Grid Corpn. Of India Ltd. NCD (MD 21/10/2019) 9.05% Petronet Lng Ltd NCD (MD 28/10/2019) 8.82% Power Finance Corporation Ltd NCD (MD 20/02/2020) 8.55% Power Finance Corpn. Ltd. NCD (09/12/2021) Series 124 8.45% Bajaj Finance Limited Sub Tier II NCD (MD 29/09/2026) 8.40% Nuclear Power Corp Of India Ltd (E) (MD 28/11/2029) SE 9.34% Rural Electrification Corpn. Ltd. NCD (MD 25/08/2024) 8.13% Power Grid Corporation NCD (MD 25/04/2020) [A] NABARD ZCB (MD 01/01/2019) 8.13% Power Grid Corporation NCD (MD 25/04/2022) [C] 8.50% NHPC Ltd NCD SR-T STRRP L (MD 14/07/2030)	0.05 0.05 0.05 0.05 0.04 0.04 0.04 0.04 0.04 0.04

8.13% Power Grid Corporation NCD (MD 25/04/2031) [L]	0.04
	0.04
9.05% Power Finance Corpn. Ltd. NCD (15/12/2020)	0.04
7.52% NHPC Ltd NCD SR-V2 STRRP E (MD 06/06/2027)	0.04
9.47% Power Grid Corporation Ltd NCD (MD 31/03/2022)	0.04
9.95% State Bank of India NCD (MD 16/03/2026) Call 16/03/202	0.03
9.45% State Bank of India NCD (MD 16/03/2026) Call 16/03/202	0.03
9.57% IRFC NCD (MD 31/05/2021)	0.03
9.63% Rural Electrification Corpn. Ltd. NCD	
(MD 05/02/2019)	0.03
9.51% LIC Housing Finance Ltd NCD (MD 24/07/2019)	0.03
9.00% Export Import Bank Of India NCD (MD 07/02/2022)	0.03
8.87% Export Import Bank Of India NCD (MD 10/10/2022)	0.03
8.05% Repco Home Finance Ltd NCD Series 4	0.03
(MD 03/08/2020) 8.93% Power Grid Corporation Of India Ltd NCD	0.03
(MD 20/10/2029) 8.93% Power Grid Corporation Of India Ltd NCD	0.02
(MD 20/10/2020)	0.02
8.93% Power Grid Corporation Of India Ltd NCD (MD 20/10/2021)	0.02
8.93% Power Grid Corporation Of India Ltd NCD	0.02
(MD 20/10/2019) 8.93% Power Grid Corporation Of India Ltd NCD	0.02
(MD 20/10/2028) 8.93% Power Grid Corporation Of India Ltd NCD	
(MD 20/10/2022) 8.93% Power Grid Corporation Of India Ltd NCD	0.02
(MD 20/10/2023)	0.02
8.93% Power Grid Corporation Of India Ltd NCD (MD 20/10/2018)	0.02
8.93% Power Grid Corporation Of India Ltd NCD (MD 20/10/2027)	0.02
8.93% Power Grid Corporation Of India Ltd NCD	0.02
(MD 20/10/2026) 8.93% Power Grid Corporation Of India Ltd NCD	0.02
(MD 20/10/2024) Power Finance Corporation Ltd Tx SR-19 ZCB	
(MD 30/12/2022)	0.02
8.85% Tata Sons Ltd. NCD (MD 02/05/2023)	0.02
8.84% Power Finance Corporation Ltd NCD	0.02
(MD 04/03/2023) 10.10% Power Grid Corporation Ltd NCD (MD 13/05/2021)	
10.10% Power Grid Corporation Ltd NCD (MD 12/06/2021) 9.7% Power Finance Corpn. Ltd.112-C NCD	0.02
(MD 31/01/2021)	0.02
9.25% Power Grid Corporation NCD (MD 26/12/2019)	0.02
8.98% Power Finance Corpn Ltd NCD (MD 08/10/24)	
Put (08/10/2024)	0.02
National Housing Bank ZCB (MD 31/03/2019)	0.02
7.52% NHPC Ltd NCD SR-V2 STRRP A (MD 06/06/2023)	0.0
9.36% Power Finance Corpn. Ltd. NCD (MD 01/08/2021)	0.0
·	2.0
9.90% HDFC Ltd. (MD 11/11/20/1)	0.01
9.90% HDFC Ltd. (MD 11/11/2021) 8.65% Rural Electrification Corpn. Ltd. NCD	0.0
8.65% Rural Electrification Corpn. Ltd. NCD (MD 22/01/2020)	0.0
8.65% Rural Electrification Corpn. Ltd. NCD (MD 22/01/2020) 8.65% NTPC Ltd NCD (MD 04/02/2019)	
8.65% Rural Electrification Corpn. Ltd. NCD (MD 22/01/2020)	0.0
8.65% Rural Electrification Corpn. Ltd. NCD (MD 22/01/2020) 8.65% NTPC Ltd NCD (MD 04/02/2019) 10.50% AU Small Finance Bank Limited NCD (MD 19/04/2019) 8.74% Mahindra Rural Housing Finance NCD	0.0
8.65% Rural Electrification Corpn. Ltd. NCD (MD 22/01/2020) 8.65% NTPC Ltd NCD (MD 04/02/2019) 10.50% AU Small Finance Bank Limited NCD (MD 19/04/2019) 8.74% Mahindra Rural Housing Finance NCD (MD 05/08/2019) 7.085% LIC Housing Finance Ltd NCD Tr-3480P-II	0.01
8.65% Rural Electrification Corpn. Ltd. NCD (MD 22/01/2020) 8.65% NTPC Ltd NCD (MD 04/02/2019) 10.50% AU Small Finance Bank Limited NCD (MD 19/04/2019) 8.74% Mahindra Rural Housing Finance NCD (MD 05/08/2019)	0.0° 0.0° 0.0° 0.0°
8.65% Rural Electrification Corpn. Ltd. NCD (MD 22/01/2020) 8.65% NTPC Ltd NCD (MD 04/02/2019) 10.50% AU Small Finance Bank Limited NCD (MD 19/04/2019) 8.74% Mahindra Rural Housing Finance NCD (MD 05/08/2019) 7.085% LIC Housing Finance Ltd NCD Tr-3480P-II (MD 23/04/2019)	0.0° 0.0° 0.0° 0.0°
8.65% Rural Electrification Corpn. Ltd. NCD (MD 22/01/2020) 8.65% NTPC Ltd NCD (MD 04/02/2019) 10.50% AU Small Finance Bank Limited NCD (MD 19/04/2019) 8.74% Mahindra Rural Housing Finance NCD (MD 05/08/2019) 7.085% LIC Housing Finance Ltd NCD Tr-3480P-II (MD 23/04/2019) 9.04% Rural Electrification Corpn. Ltd. NCD (MD 12/10/2019) 8.49% NTPC Ltd Bonus NCD Part Redemption MD (25/03/2025) (FV)	0.0° 0.0° 0.0° 0.0° 0.0° 0.00
8.65% Rural Electrification Corpn. Ltd. NCD (MD 22/01/2020) 8.65% NTPC Ltd NCD (MD 04/02/2019) 10.50% AU Small Finance Bank Limited NCD (MD 19/04/2019) 8.74% Mahindra Rural Housing Finance NCD (MD 05/08/2019) 7.085% LIC Housing Finance Ltd NCD Tr-3480P-II (MD 23/04/2019) 9.04% Rural Electrification Corpn. Ltd. NCD (MD 12/10/2019) 8.49% NTPC Ltd Bonus NCD Part Redemption MD (25/03/2025) (FV) 8.40% Power Grid Corporation NCD (MD 27/05/2023) [E]	0.0° 0.0° 0.0° 0.0° 0.00° 0.000 0.000
8.65% Rural Electrification Corpn. Ltd. NCD (MD 22/01/2020) 8.65% NTPC Ltd NCD (MD 04/02/2019) 10.50% AU Small Finance Bank Limited NCD (MD 19/04/2019) 8.74% Mahindra Rural Housing Finance NCD (MD 05/08/2019) 7.085% LIC Housing Finance Ltd NCD Tr-3480P-II (MD 23/04/2019) 9.04% Rural Electrification Corpn. Ltd. NCD (MD 12/10/2019) 8.49% NTPC Ltd Bonus NCD Part Redemption MD (25/03/2025) (FV)	0.0° 0.0° 0.0° 0.0° 0.0° 0.00
8.65% Rural Electrification Corpn. Ltd. NCD (MD 22/01/2020) 8.65% NTPC Ltd NCD (MD 04/02/2019) 10.50% AU Small Finance Bank Limited NCD (MD 19/04/2019) 8.74% Mahindra Rural Housing Finance NCD (MD 05/08/2019) 7.085% LIC Housing Finance Ltd NCD Tr-3480P-II (MD 23/04/2019) 9.04% Rural Electrification Corpn. Ltd. NCD (MD 12/10/2019) 8.49% NTPC Ltd Bonus NCD Part Redemption MD (25/03/2025) (FV) 8.40% Power Grid Corporation NCD (MD 27/05/2023) [E]	0.0° 0.0° 0.0° 0.0° 0.0° 0.00 0.00 0.00
8.65% Rural Electrification Corpn. Ltd. NCD (MD 22/01/2020) 8.65% NTPC Ltd NCD (MD 04/02/2019) 10.50% AU Small Finance Bank Limited NCD (MD 19/04/2019) 8.74% Mahindra Rural Housing Finance NCD (MD 05/08/2019) 7.085% LIC Housing Finance Ltd NCD Tr-3480P-II (MD 23/04/2019) 9.04% Rural Electrification Corpn. Ltd. NCD (MD 12/10/2019) 8.49% NTPC Ltd Bonus NCD Part Redemption MD (25/03/2025) (FV) 8.40% Power Grid Corporation NCD (MD 27/05/2023) [E] Equity HDFC Bank Limited	0.0° 0.0° 0.0° 0.0° 0.00° 0.000 0.000 30.5
8.65% Rural Electrification Corpn. Ltd. NCD (MD 22/01/2020) 8.65% NTPC Ltd NCD (MD 04/02/2019) 10.50% AU Small Finance Bank Limited NCD (MD 19/04/2019) 8.74% Mahindra Rural Housing Finance NCD (MD 05/08/2019) 7.085% LIC Housing Finance Ltd NCD Tr-3480P-II (MD 23/04/2019) 9.04% Rural Electrification Corpn. Ltd. NCD (MD 12/10/2019) 8.49% NTPC Ltd Bonus NCD Part Redemption MD (25/03/2025) (FV) 8.40% Power Grid Corporation NCD (MD 27/05/2023) [E] Equity HDFC Bank Limited Reliance Industries Limited	0.0° 0.0° 0.0° 0.0° 0.00 0.00 0.00 30.5 2.84 2.73 2.18
8.65% Rural Electrification Corpn. Ltd. NCD (MD 22/01/2020) 8.65% NTPC Ltd NCD (MD 04/02/2019) 10.50% AU Small Finance Bank Limited NCD (MD 19/04/2019) 8.74% Mahindra Rural Housing Finance NCD (MD 05/08/2019) 7.085% LIC Housing Finance Ltd NCD Tr-3480P-II (MD 23/04/2019) 9.04% Rural Electrification Corpn. Ltd. NCD (MD 12/10/2019) 8.49% NTPC Ltd Bonus NCD Part Redemption MD (25/03/2025) (FV) 8.40% Power Grid Corporation NCD (MD 27/05/2023) [E] Equity HDFC Bank Limited Reliance Industries Limited Infosys Limited Infosys Limited	0.0°0 0.0°0
8.65% Rural Electrification Corpn. Ltd. NCD (MD 22/01/2020) 8.65% NTPC Ltd NCD (MD 04/02/2019) 10.50% AU Small Finance Bank Limited NCD (MD 19/04/2019) 8.74% Mahindra Rural Housing Finance NCD (MD 05/08/2019) 7.085% LIC Housing Finance Ltd NCD Tr-3480P-II (MD 23/04/2019) 9.04% Rural Electrification Corpn. Ltd. NCD (MD 12/10/2019) 8.49% NTPC Ltd Bonus NCD Part Redemption MD (25/03/2025) (FV) 8.40% Power Grid Corporation NCD (MD 27/05/2023) [E] Equity HDFC Bank Limited Reliance Industries Limited Infosys Limited Housing Development Finance Corporation	0.0° 0.0° 0.0° 0.0° 0.0° 0.0° 0.0° 0.0°
8.65% Rural Electrification Corpn. Ltd. NCD (MD 22/01/2020) 8.65% NTPC Ltd NCD (MD 04/02/2019) 10.50% AU Small Finance Bank Limited NCD (MD 19/04/2019) 8.74% Mahindra Rural Housing Finance NCD (MD 05/08/2019) 7.085% LIC Housing Finance Ltd NCD Tr-3480P-II (MD 23/04/2019) 9.04% Rural Electrification Corpn. Ltd. NCD (MD 12/10/2019) 8.49% NTPC Ltd Bonus NCD Part Redemption MD (25/03/2025) (FV) 8.40% Power Grid Corporation NCD (MD 27/05/2023) [E] Equity HDFC Bank Limited Reliance Industries Limited Infosys Limited Housing Development Finance Corporation Tata Consultancy Services Limited	0.0° 0.0° 0.0° 0.0° 0.0° 0.0° 0.0° 0.0°
8.65% Rural Electrification Corpn. Ltd. NCD (MD 22/01/2020) 8.65% NTPC Ltd NCD (MD 04/02/2019) 10.50% AU Small Finance Bank Limited NCD (MD 19/04/2019) 8.74% Mahindra Rural Housing Finance NCD (MD 05/08/2019) 7.085% LIC Housing Finance Ltd NCD Tr-3480P-II (MD 23/04/2019) 9.04% Rural Electrification Corpn. Ltd. NCD (MD 12/10/2019) 8.49% NTPC Ltd Bonus NCD Part Redemption MD (25/03/2025) (FV) 8.40% Power Grid Corporation NCD (MD 27/05/2023) [E] Equity HDFC Bank Limited Reliance Industries Limited Infosys Limited Housing Development Finance Corporation Tata Consultancy Services Limited Larsen & Toubro Limited	0.0° 0.0° 0.0° 0.0° 0.0° 0.0° 0.0° 0.0°
8.65% Rural Electrification Corpn. Ltd. NCD (MD 22/01/2020) 8.65% NTPC Ltd NCD (MD 04/02/2019) 10.50% AU Small Finance Bank Limited NCD (MD 19/04/2019) 8.74% Mahindra Rural Housing Finance NCD (MD 05/08/2019) 7.085% LIC Housing Finance Ltd NCD Tr-3480P-II (MD 23/04/2019) 9.04% Rural Electrification Corpn. Ltd. NCD (MD 12/10/2019) 8.49% NTPC Ltd Bonus NCD Part Redemption MD (25/03/2025) (FV) 8.40% Power Grid Corporation NCD (MD 27/05/2023) [E] Equity HDFC Bank Limited Reliance Industries Limited Infosys Limited ITC Limited Housing Development Finance Corporation Tata Consultancy Services Limited Larsen & Toubro Limited Mahindra & Mahindra Limited	0.0° 0.0° 0.0° 0.0° 0.0° 0.0° 0.0° 0.0°
8.65% Rural Electrification Corpn. Ltd. NCD (MD 22/01/2020) 8.65% NTPC Ltd NCD (MD 04/02/2019) 10.50% AU Small Finance Bank Limited NCD (MD 19/04/2019) 8.74% Mahindra Rural Housing Finance NCD (MD 05/08/2019) 7.085% LIC Housing Finance Ltd NCD Tr-3480P-II (MD 23/04/2019) 9.04% Rural Electrification Corpn. Ltd. NCD (MD 12/10/2019) 8.49% NTPC Ltd Bonus NCD Part Redemption MD (25/03/2025) (FV) 8.40% Power Grid Corporation NCD (MD 27/05/2023) [E] Equity HDFC Bank Limited Reliance Industries Limited Infosys Limited ITC Limited Housing Development Finance Corporation Tata Consultancy Services Limited Larsen & Toubro Limited Mahindra & Mahindra Limited ICICI Bank Limited	0.0° 0.0° 0.0° 0.0° 0.0° 0.0° 0.0° 0.0°
8.65% Rural Electrification Corpn. Ltd. NCD (MD 22/01/2020) 8.65% NTPC Ltd NCD (MD 04/02/2019) 10.50% AU Small Finance Bank Limited NCD (MD 19/04/2019) 8.74% Mahindra Rural Housing Finance NCD (MD 05/08/2019) 9.04% Rural Electrification Corpn. Ltd. NCD (MD 12/04/2019) 9.04% Rural Electrification Corpn. Ltd. NCD (MD 12/10/2019) 8.49% NTPC Ltd Bonus NCD Part Redemption MD (25/03/2025) (FV) 8.40% Power Grid Corporation NCD (MD 27/05/2023) [E] Equity HDFC Bank Limited Reliance Industries Limited Infosys Limited ITC Limited Housing Development Finance Corporation Tata Consultancy Services Limited Larsen & Toubro Limited Mahindra & Mahindra Limited ICICI Bank Limited Maruti Suzuki India Limited Maruti Suzuki India Limited	0.0° 0.0° 0.0° 0.0° 0.0° 0.0° 0.0° 0.0°
8.65% Rural Electrification Corpn. Ltd. NCD (MD 22/01/2020) 8.65% NTPC Ltd NCD (MD 04/02/2019) 10.50% AU Small Finance Bank Limited NCD (MD 19/04/2019) 8.74% Mahindra Rural Housing Finance NCD (MD 05/08/2019) 7.085% LIC Housing Finance Ltd NCD Tr-3480P-II (MD 23/04/2019) 9.04% Rural Electrification Corpn. Ltd. NCD (MD 12/10/2019) 8.49% NTPC Ltd Bonus NCD Part Redemption MD (25/03/2025) (FV) 8.40% Power Grid Corporation NCD (MD 27/05/2023) [E] Equity HDFC Bank Limited Reliance Industries Limited Infosys Limited ITC Limited Housing Development Finance Corporation Tata Consultancy Services Limited Larsen & Toubro Limited Mahindra & Mahindra Limited ICICI Bank Limited Maruti Suzuki India Limited Maruti Suzuki India Limited Sun Pharmaceuticals Industries Limited	0.0° 0.0° 0.0° 0.0° 0.0° 0.0° 0.0° 0.0°
8.65% Rural Electrification Corpn. Ltd. NCD (MD 22/01/2020) 8.65% NTPC Ltd NCD (MD 04/02/2019) 10.50% AU Small Finance Bank Limited NCD (MD 19/04/2019) 8.74% Mahindra Rural Housing Finance NCD (MD 05/08/2019) 7.085% LIC Housing Finance Ltd NCD Tr-3480P-II (MD 23/04/2019) 9.04% Rural Electrification Corpn. Ltd. NCD (MD 12/10/2019) 8.49% NTPC Ltd Bonus NCD Part Redemption MD (25/03/2025) (FV) 8.40% Power Grid Corporation NCD (MD 27/05/2023) [E] Equity HDFC Bank Limited Reliance Industries Limited Infosys Limited ITC Limited Housing Development Finance Corporation Tata Consultancy Services Limited Larsen & Toubro Limited Mahindra & Mahindra Limited ICICI Bank Limited Maruti Suzuki India Limited Sun Pharmaceuticals Industries Limited Kotak Mahindra Bank Limited	0.0° 0.0° 0.0° 0.0° 0.0° 0.0° 0.0° 0.0°
8.65% Rural Electrification Corpn. Ltd. NCD (MD 22/01/2020) 8.65% NTPC Ltd NCD (MD 04/02/2019) 10.50% AU Small Finance Bank Limited NCD (MD 19/04/2019) 8.74% Mahindra Rural Housing Finance NCD (MD 05/08/2019) 7.085% LIC Housing Finance Ltd NCD Tr-3480P-II (MD 23/04/2019) 9.04% Rural Electrification Corpn. Ltd. NCD (MD 12/10/2019) 8.49% NTPC Ltd Bonus NCD Part Redemption MD (25/03/2025) (FV) 8.40% Power Grid Corporation NCD (MD 27/05/2023) [E] Equity HDFC Bank Limited Reliance Industries Limited Infosys Limited ITC Limited Housing Development Finance Corporation Tata Consultancy Services Limited Larsen & Toubro Limited Mahindra & Mahindra Limited ICLI Bank Limited Maruti Suzuki India Limited Maruti Suzuki India Limited Sun Pharmaceuticals Industries Limited	0.0° 0.0° 0.0° 0.0° 0.0° 0.0° 0.0° 0.0°

Axis Bank Limited	0.54
Hindustan Unilever Limited	0.54
GAIL (India) Limited	0.53
Asian Paints Limited	0.49
Hero Motocorp Limited	0.46
NTPC Limited	0.45
Sunteck Realty Limited	0.45
Lakshmi Vilas Bank Limited	0.41
Dabur India Limited	0.40
Ambuja Cements Limited	0.39
Grasim Industries Limited	0.37
Marico Limited	0.36
Welspun India Limited	0.36
Future Retail Limited	0.34
Mphasis Limited	0.33
Zee Entertainment Enterprises Limited	0.30
Engineers India Limited	0.30
Persistent Systems Limited	0.27
MRF Limited	0.27
Ujjivan Financial Services Limited	0.24
Bajaj Finance Limited	0.23
Music Broadcast Limited	0.22
Bandhan Bank Ltd	0.21
Delta Corp Limited	0.19
Tech Mahindra Limited	0.19
Vedanta Limited	0.18
Asian Hotels (East) Limited	0.18
Petronet LNG Limited	0.18
Karur Vysya Bank Limited	0.17
Tata Steel Limited	0.17
Cyient Limited	0.16
Mahindra N Mahindra Financial Services Limited	0.15
Sun Tv Network Limited	0.15
Aditya Birla Capital Limited	0.11
Kalpataru Power Transmission Limited	0.10
HG Infra Engineering Ltd	0.09
S.P.Apparels Limited	0.07
6% Zee Entertainment Enterprises Ltd Cum Red Non Con	0.03
Pref Share Navkar Corporation Limited	0.03
Tata Steel Ltd Partly Paid Shares	0.03
Tata Steet Ltd Fartty Faid Shares	0.01
MMI, Deposits, CBLO & Others	7.49
Aditya Birla Sun Life Liquid Fund - Growth	1.69
P*Sharos Bank Boos	0.48

MMI, Deposits, CBLO & Others	7.49
Aditya Birla Sun Life Liquid Fund - Growth	1.69
R*Shares Bank Bees	0.48
HDFC Bank Limited CD (MD 08/03/2019)	0.38
IndusInd Bank Limited CD (MD 14/06/2019)	0.37
CBLO - 01 Oct 2018	0.26
Ujjivan Small Finance Bank Ltd CD (MD 27/12/2018)	0.23
NABARD CD (MD 14/02/19)	0.23
Reliance Liquid Fund-Growth Option	0.20
HDFC Liquid Fund-Growth	0.16
Kotak Liquid Regular Plan Growth	0.16
9.20% Axis Bank Ltd. QTR Cmpd FD (MD 06/03/2019) (F.V 5 Cr)	0.16
SBI Liquid Fund - Regular Plan - Growth	0.13
9.50% Canara Bank FD Comp (MD 11/02/2019)	0.08
Cash & Cash Equivalent	2.97

Creator Fund

Government Securities	18.15
9.23% GOI 2043 (MD 23/12/2043)	3.69
8.28% GOI 2027 (MD 21/09/2027)	2.71
8.33% GOI 2026 (MD 09/07/2026)	2.17
6.97% GOI 2026 (MD 06/09/2026)	2.01
8.60% GOI 2028 (MD 02/06/2028)	1.11
7.88% GOI 2030 (MD 19/03/2030)	1.05
7.59% GOI 2026 (MD 11/01/2026)	0.94
8.24% GOI (MD 15/02/2027)	0.89
8.13% GOI (MD 21/09/2022)	0.70
8.28% GOI (MD 15/02/2032)	0.65
8.83% GOI 2041 (MD 12/12/2041)	0.57
8.20% GOI 2025 (MD 24/09/2025)	0.43
8.30% GOI 2040 (MD 02/07/2040)	0.41
8.79% GOI 2021 (MD 08/11/2021)	0.33
8.20% GOI (MD 15/02/2022)	0.29
8.08% GOI (MD 02/08/2022)	0.22
Corporate Debt	25.98

Facilities	40.00
(MD 27/03/2020)	0.04
8.50% Indiabulls Housing Finance Ltd NCD SR I-010	0.04
9.75% Tata Motors Ltd NCD (MD 24/05/2020)	0.06
(MD 19/10/2022)	0.21
8.85% Power Grid Corpn. Of India Ltd. NCD	0.42
(MD 05/08/2019) 7.90% NIRMA Ltd NCD SR III (MD 28/02/2020)	0.42
8.74% Mahindra Rural Housing Finance NCD	0.43
9.95% Tata Motors Ltd. NCD (MD 02/03/2020)	0.43
(MD 27/08/2029)	
9.39% Power Finance Corporation Ltd NCD	0.56
8.40% Larsen & Toubro Ltd NCD (MD 24/09/2020)	0.64
8.12% ONGC Mangalore Petrochemicals Limited NCD (MD 10/06/2019)	0.75
(MD 27/08/2024)	0.77
FR 01/05 9.39% Power Finance Corporation Ltd NCD	0.97
8.90% Steel Authority Of India (MD 01/05/2019) CALL	0.97
SR-T02	1.01
(MD 20/02/2020) 8.12% Export Import Bank Of India NCD (MD 25/04/2031)	
7.55% Tube Investments Of India Ltd NCD	1.06
8.50% NHPC Ltd NCD SR-T STRRP E (MD 14/07/2023)	1.06
7.48% GRUH Finance Ltd NCD (MD 10/06/19) F-013	1.07
8.72% Kotak Mahindra Bank Ltd NCD (MD 14/01/2022)	1.07
8.85% Axis Bank NCD (MD 05/12/2024)	1.07
8.85% Bajaj Finance Limited NCD (MD 23/03/2021) (Series 159-)	1.08
8.45% IRFC NCD (MD 26/12/2018)	1.08
7.69% BPCL Ltd NCD (MD 16/01/2023)-2018-Series I	1.24
8.50% Repco Home Finance Ltd NCD (MD 04/10/2019)	1.28
8.51% India Infradebt Ltd NCD (MD 10/05/2021) SR I	1.50
8.29% MTNL NCD (MD 28/11/2024) Series IV-D 2014	2.11
(Put Opt 14/0)	2.15
(MD 17/07/2021) 8.75% HDFC Ltd. NCD (04/03/2021)(Series P-002)	
9.40% Rural Electrification Corpn. Ltd. NCD	3.92

Equity	48.00
HDFC Bank Limited	4.63
Reliance Industries Limited	4.14
Infosys Limited	2.88
ITC Limited	2.73
Housing Development Finance Corporation	2.30
ICICI Bank Limited	1.94
Larsen & Toubro Limited	1.75
Kotak Mahindra Bank Limited	1.38
Tata Consultancy Services Limited	1.37
Mahindra & Mahindra Limited	1.26
IndusInd Bank Limited	1.25
Maruti Suzuki India Limited	1.16
State Bank of India	1.06
Sun Pharmaceuticals Industries Limited	0.92
Bandhan Bank Ltd	0.87
Cyient Limited	0.81
Axis Bank Limited	0.77
Hindustan Unilever Limited	0.77
Asian Paints Limited	0.75
Nestle India Limited	0.75
ACC Limited	0.74
Delta Corp Limited	0.73
Marico Limited Petronet LNG Limited	0.73
Majesco Limited	0.70
Future Retail Limited	0.67
GAIL (India) Limited	0.60
Fine Organics Ltd	0.58
Tech Mahindra Limited	0.56
Ujjivan Financial Services Limited	0.56
Ambuja Cements Limited	0.56
Bajaj Finserv Limited	0.54
Container Corporation Of India Limited	0.54
Chambal Fertilisers N Chemicals Limited	0.53
Dabur India Limited	0.50
	0.30
Mahanagar Gas Limited Divis Laboratories Limited	0.49
NMDC Limited	0.49
	0.49
Dr Reddy Laboratories Crompton Greaves Consumer Electricals Limited	0.45
Hero Motocorp Limited	0.43
Zee Entertainment Enterprises Limited	0.42
Mphasis Limited	0.41
S.P.Apparels Limited	0.40
NTPC Limited	0.36
1111 0 21111100	0.50

Kalpataru Power Transmission Limited	0.35
Steel Authority Of India Limited	0.34
MRF Limited	0.33
6% Zee Entertainment Enterprises Ltd Cum Red Non Con Pref Share	0.03
MMI, Deposits, CBLO & Others	7.87
Aditya Birla Sun Life Liquid Fund - Growth	2.15
Aditya Birla Sun Life Liquid Fund - Growth SBI Liquid Fund - Regular Plan - Growth	2.15 2.04
SBI Liquid Fund - Regular Plan - Growth	2.04
SBI Liquid Fund - Regular Plan - Growth Reliance Liquid Fund-Growth Option	2.04

Magnifier Fund	
Government Securities	4.17
364 Days TBILL (MD 18/07/2019)	1.81
182 Days TBILL (MD 27/12/2018)	1.41
182 Days TBILL (MD 17/01/2019)	0.94
5.64% GOI (MD 02/01/2019)	0.02
Corporate Debt	3.47
Corporate Debt 8.80% RECL Ltd NCD (MD 06/10/2019)	3. 47 0.95
·	
8.80% RECL Ltd NCD (MD 06/10/2019) 7.56% LIC Housing Finance Ltd NCD Tr-333	0.95
8.80% RECI Ltd NCD (MD 06/10/2019) 7.56% LIC Housing Finance Ltd NCD Tr-333 (MD 21/12/2018) 7.085% LIC Housing Finance Ltd NCD Tr-348 0P-II	0.95

8.80% RECI Ltd NCD (MD 06/10/2019)	0.95
7.56% LIC Housing Finance Ltd NCD Tr-333	0.76
(MD 21/12/2018)	0.76
7.085% LIC Housing Finance Ltd NCD Tr-348 0P-II	0.43
(MD 23/04/2019)	0.43
9.81% Power Finance Corporation Ltd (MD 07/10/2018)	0.39
7.85% HDFC Ltd NCD (MD 21/06/2019)	0.28
9.63% Rural Electrification Corpn. Ltd. NCD	0.10
(MD 05/02/2019)	0.18
11.25% Power Finance Corporation Ltd NCD	0.10
(MD 28/11/2018)	0.10
9.9% HDFC Ltd NCD (MD 29/12/2018)	0.10
9.02% Rural Electrification Corpn. Ltd. NCD	0.10
(MD 18/06/2019)	0.10
8.65% RECI Ltd NCD (MD 15/01/2019)	0.09
9.40% HDFC Ltd NCD (MD 26/08/2019) Put 26/08/2016	0.04
Series M -	0.04
9.51% LIC Housing Finance Ltd NCD (MD 24/07/2019)	0.03
8.60% Steel Authority Of India (MD 19/11/2019)	0.02
8.12% ONGC Mangalore Petrochemicals Limited NCD	0.01
(MD 10/06/2019)	0.01
Faccion	70.16
Equity	79.16

Equity	79.16
Reliance Industries Limited	7.22
HDFC Bank Limited	6.82
Infosys Limited	5.66
ITC Limited	5.66
Housing Development Finance Corporation	4.21
Tata Consultancy Services Limited	2.97
Larsen & Toubro Limited	2.87
ICICI Bank Limited	2.43
Mahindra & Mahindra Limited	2.39
Maruti Suzuki India Limited	2.37
Sun Pharmaceuticals Industries Limited	1.89
Kotak Mahindra Bank Limited	1.87
IndusInd Bank Limited	1.46
Dr Reddy Laboratories	1.45
Hindustan Unilever Limited	1.41
State Bank of India	1.39
Axis Bank Limited	1.39
GAIL (India) Limited	1.36
Mphasis Limited	1.31
Asian Paints Limited	1.27
Hero Motocorp Limited	1.20
NTPC Limited	1.13
Dabur India Limited	1.03
Ambuja Cements Limited	1.00
GE Power India Limited	0.97
Grasim Industries Limited	0.95
Future Retail Limited	0.91
Marico Limited	0.91
Sun Tv Network Limited	0.83
MRF Limited	0.82
Tata Steel Limited	0.82
Zee Entertainment Enterprises Limited	0.79
Sunteck Realty Limited	0.76
Engineers India Limited	0.73
Delta Corp Limited	0.70

Ujjivan Financial Services Limited	0.62
Welspun India Limited	0.61
Indian Oil Corporation Limited	0.60
Bajaj Finance Limited	0.59
Majesco Limited	0.58
Persistent Systems Limited	0.58
Mahindra Logistics Limited	0.57
Cyient Limited	0.55
Bandhan Bank Ltd	0.55
Kalpataru Power Transmission Limited	0.54
Tech Mahindra Limited	0.50
Vedanta Limited	0.46
Petronet LNG Limited	0.46
Indian Hotels Co. Limited	0.46
Mahindra N Mahindra Financial Services Limited	0.41
6% Zee Entertainment Enterprises Ltd Cum Red Non Con	0.08
Pref Share	0.00
Navkar Corporation Limited	0.08
Tata Steel Ltd Partly Paid Shares	0.01
MMI, Deposits, CBLO & Others	13.20
R*Shares Bank Bees	3.07

R*Shares Bank Bees	3.07
CBLO - 01 Oct 2018	2.92
Aditya Birla Sun Life Liquid Fund - Growth	1.43
SBI Liquid Fund - Regular Plan - Growth	1.43
HDFC Liquid Fund-Growth	1.43
Reliance Industries Ltd CP (MD 01/03/2019)	0.83
Kotak Liquid Regular Plan Growth	0.48
GRUH Finance Ltd. CP (MD 18/03/2019)	0.46
Cash & Cash Equivalent	1.14
Maximiser Fund	

Maximiser Fund	
Equity	94.65
Reliance Industries Limited	7.88
HDFC Bank Limited	7.80
ITC Limited	6.17
Infosys Limited	5.61
ICICI Bank Limited	3.44
Tata Consultancy Services Limited	3.36
Housing Development Finance Corporation	3.13
Larsen & Toubro Limited	3.10
Maruti Suzuki India Limited	3.04
Mahindra & Mahindra Limited	2.75
Kotak Mahindra Bank Limited	2.50
Axis Bank Limited	2.31
Hindustan Unilever Limited	2.24
IndusInd Bank Limited	1.96
Sun Pharmaceuticals Industries Limited	1.57
GAIL (India) Limited	1.49
Asian Paints Limited	1.42
Ultratech Cement Limited	1.28
GE Power India Limited	1.28
State Bank of India	1.27
Hero Motocorp Limited	1.21
Shoppers Stop Limited	1.11
Cipla Limited FV 2	1.09
Sanofi India Limited	1.09
Ambuja Cements Limited	1.08
ACC Limited	1.07
NTPC Limited	1.06
Indian Hotels Co. Limited	1.06
Dr Reddy Laboratories	1.05
Tech Mahindra Limited	1.01
Nestle India Limited	1.00
Divis Laboratories Limited	0.97
Sun Tv Network Limited	0.97
Engineers India Limited	0.92
Future Retail Limited	0.87
Cyient Limited	0.84
Mphasis Limited	0.84
Kalpataru Power Transmission Limited	0.83
Zee Entertainment Enterprises Limited	0.81
Mahindra N Mahindra Financial Services Limited	0.80
Chambal Fertilisers N Chemicals Limited	0.76
Persistent Systems Limited	0.75
KEC International Limited	0.75
ITD Cementation India Limited	0.75
Indian Oil Corporation Limited	0.73
Tata Chemicals Limited	0.73
Marico Limited	0.73

Delta Corp Limited	0.70
Bandhan Bank Ltd	0.65
Ujjivan Financial Services Limited	0.65
Mahindra Logistics Limited	0.65
CESC Limited	0.61
Dabur India Limited	0.59
Majesco Limited	0.59
Blue Star Limited	0.56
Crompton Greaves Consumer Electricals Limited	0.50
SBI Life Insurance Company Limited	0.39
Navkar Corporation Limited	0.17
6% Zee Entertainment Enterprises Ltd Cum Red Non Con Pref Share	0.10

MMI, Deposits, CBLO & Others	5.35
R*Shares Bank Bees	4.35
SBI Liquid Fund - Regular Plan - Growth	0.33
Reliance Liquid Fund-Growth Option	0.28
Aditya Birla Sun Life Liquid Fund - Growth	0.28
Kotak Liquid Regular Plan Growth	0.11
HDFC Liquid Fund-Growth	0.11
Cash & Cash Equivalent	-0.10

Maximiser Guaranteed Fund	
Equity	94.85
HDFC Bank Limited	8.82
Reliance Industries Limited	8.26
ITC Limited	6.40
Infosys Limited	4.90
Mahindra & Mahindra Limited	4.31
Larsen & Toubro Limited	4.16
ICICI Bank Limited	4.04
Housing Development Finance Corporation	3.69
Tata Consultancy Services Limited	2.82
Maruti Suzuki India Limited	2.51
IndusInd Bank Limited	2.46
Kotak Mahindra Bank Limited	2.43
Ambuja Cements Limited	2.35
Sun Pharmaceuticals Industries Limited	2.28
Hindustan Unilever Limited	2.10
Nestle India Limited	2.02
State Bank of India	1.98
GAIL (India) Limited	1.95
Asian Paints Limited	1.51
ACC Limited	1.50
Cipla Limited FV 2	1.49
Dabur India Limited	1.47
Grasim Industries Limited	1.40
Hindalco Industries Limited	1.37
Zee Entertainment Enterprises Limited	1.30
Mahindra Logistics Limited	1.29
Engineers India Limited	1.24
Indian Oil Corporation Limited	1.24
KEC International Limited	1.18
Sterlite Technologies Limited	1.18
GE Power India Limited	1.15
Aurobindo Pharma Limited	1.01
Marico Limited	1.00
Ultratech Cement Limited	0.99
Future Retail Limited	0.95
Indian Hotels Co. Limited	0.95
Tata Chemicals Limited	0.91
Dr Reddy Laboratories	0.88
Chambal Fertilisers N Chemicals Limited	0.86
SBI Life Insurance Company Limited	0.81
Blue Star Limited	0.72
ITD Cementation India Limited	0.58
Ujjivan Financial Services Limited	0.37
MMI, Deposits, CBLO & Others	5.15

Super 20 Fund	
Equity	94.63
Reliance Industries Limited	9.51
HDFC Bank Limited	9.48
ITC Limited	8.86

CBLO - 01 Oct 2018 Cash & Cash Equivalent

Infosys Limited	8.19
Tata Consultancy Services Limited	5.56
Larsen & Toubro Limited	5.19
Mahindra & Mahindra Limited	4.85
Kotak Mahindra Bank Limited	4.51
Hindustan Unilever Limited	4.50
ICICI Bank Limited	4.12
Ambuja Cements Limited	3.97
Maruti Suzuki India Limited	3.61
Sun Pharmaceuticals Industries Limited	3.27
IndusInd Bank Limited	3.20
Zee Entertainment Enterprises Limited	3.13
Cipla Limited FV 2	2.91
Hero Motocorp Limited	2.62
Nestle India Limited	2.59
Axis Bank Limited	2.31
Ultratech Cement Limited	2.25
MMI, Deposits, CBLO & Others	5.37
R*Shares Bank Bees	4.55
SBI Liquid Fund - Regular Plan - Growth	0.53
Kotak Liquid Regular Plan Growth	0.52
Aditya Birla Sun Life Liquid Fund - Growth	0.48
Cash & Cash Equivalent	-0.70

Multiplier Fund	
Equity	89.84
Crompton Greaves Consumer Electricals Limited	2.75
Majesco Limited	2.74
RBL Bank Limited	2.51
IndusInd Bank Limited	2.48
Future Retail Limited	2.47
Delta Corp Limited	2.25
ITC Limited	2.25
Container Corporation Of India Limited	2.15
Mahindra N Mahindra Financial Services Limited	2.14
Asian Paints Limited	2.11
ACC Limited	2.10
City Union Bank	2.08
Eicher Motors Limited	2.08
HDFC Bank Limited	2.03
Marico Limited	2.03
Chambal Fertilisers N Chemicals Limited	1.94
MRF Limited	1.93
Sun Tv Network Limited	1.88
Bandhan Bank Ltd	1.86
Biocon Limited	1.83
Khadim India Limited	1.78
GE Power India Limited	1.77
Cyient Limited	1.71
Kalpataru Power Transmission Limited	1.66
HG Infra Engineering Ltd	1.65
Tata Chemicals Limited	1.64
Indian Hotels Co. Limited	1.58
Sterlite Technologies Limited	1.58
Hero Motocorp Limited	1.55
Tech Mahindra Limited	1.52
Indraprastha Gas Limited	1.49
Fine Organics Ltd	1.47
Divis Laboratories Limited	1.46
Voltas Limited	1.45
Steel Authority Of India Limited	1.44
Jubilant Foodworks Limited	1.44
AU Small Finance Bank Limited	1.39
Ujjivan Financial Services Limited	1.32
CESC Limited	1.26
Prism Johnson Limited	1.26
KNR Constructions Limited	1.23
KPIT Technologies Limited	1.18
Minda Corporation Limited	1.10
GAIL (India) Limited	1.07
AIA Engineering Limited	1.05
Exide Industries Limited	1.05
Dabur India Limited	1.01
NMDC Limited	1.00
Mahindra Logistics Limited	1.00
Dr Reddy Laboratories	1.00
Bajaj Finserv Limited	0.98
Shoppers Stop Limited	0.97

S.P.Apparels Limited	0.95
Sunteck Realty Limited	0.86
Aavas Financiers Limited	0.68
Sanofi India Limited	0.66
MMI, Deposits, CBLO & Others	10.16
CBLO - 01 Oct 2018	4.31
Reliance Liquid Fund-Growth Option	1.36
Aditya Birla Sun Life Liquid Fund - Growth	1.36
SBI Liquid Fund - Regular Plan - Growth	1.36
HDFC Liquid Fund-Growth	0.68
Kotak Liquid Regular Plan Growth	0.68
Cash & Cash Equivalent	0.40
Pure Equity Fund	

Equity	93.73
Reliance Industries Limited	8.63
Larsen & Toubro Limited	4.61
Maruti Suzuki India Limited	3.44
Mahindra & Mahindra Limited	3.23
Asian Paints Limited	3.05
Hindustan Unilever Limited	3.01
Ambuja Cements Limited	2.98
Nestle India Limited	2.81
Petronet LNG Limited	2.50
Ultratech Cement Limited	2.49
Cyient Limited	2.48
ACC Limited	2.41
Hero Motocorp Limited	2.14
Future Retail Limited	2.08
Crompton Greaves Consumer Electricals Limited	2.01
Mahanagar Gas Limited	1.99
GAIL (India) Limited	1.98
NMDC Limited	1.94
Container Corporation Of India Limited	1.78
MRF Limited	1.77
Mphasis Limited	1.73
Marico Limited	1.72
Tata Chemicals Limited	1.71
Divis Laboratories Limited	1.70
Bajaj Corp Limited	1.67
Majesco Limited	1.67
PI Industries Limited	1.64
Kalpataru Power Transmission Limited	1.44
Britannia Industries Limited	1.43
Dr Reddy Laboratories	1.37
AlA Engineering Limited	1.36
Colgate Palmolive India Limited	1.34
Rallis India Limited	1.32
GE Power India Limited	1.30
Orient Electric Limited	1.29
Sun Pharmaceuticals Industries Limited	1.24
HG Infra Engineering Ltd	1.16
Cipla Limited FV 2	1.15
KPIT Technologies Limited	1.08
Tech Mahindra Limited	1.06
S.P.Apparels Limited	1.01
Grasim Industries Limited	0.95
Sanofi India Limited	0.95
Minda Corporation Limited	0.89
Dabur India Limited	0.87
Schaeffler India Limited	0.81
KNR Constructions Limited	0.76
Bharat Heavy Electricals Limited	0.72
Navkar Corporation Limited	0.65
Persistent Systems Limited	0.40
MMI, Deposits, CBLO & Others	6.27
CBLO - 01 Oct 2018	18.72
Cash & Cash Equivalent	-12.45

Value & Momentum Fund	
Equity	93.13
Infosys Limited	7.62
Hero Motocorp Limited	7.30
NTPC Limited	5.36
BSE Limited	4.32
Bajaj Corp Limited	4.30

Vedanta Limited	4.04
NLC India Limited	3.97
Care Ratings Limited	3.73
PTC India Limited	3.59
Greaves Cotton Limited	3.58
Oil And Natural Gas Corporation Limited	3.56
Bharti Infratel Limited	3.30
National Aluminium Company Limited	3.30
Oracle Financial Services Software Limited	3.19
Karnataka Bank Limited	3.15
Tata Chemicals Limited	2.95
Engineers India Limited	2.49
Reliance Nippon Life Assets Management Ltd	2.26
Castrol India Limited	2.18
Coal India Limited	2.01
Bharat Heavy Electricals Limited	1.94
Indian Oil Corporation Limited	1.90
Hindustan Petroleum Corporation Limited FV10	1.68
Cochin Shipyard Limited	1.48
Accelya Kale Solutions Limited	1.35
Sonata Software Limited	1.21
Gateway Distriparks Limited	1.15
Gujarat Pipavav Port Limited	1.07
Indraprastha Medical Corporation Limited	1.06
NMDC Limited	0.97
Chennai Petroleum Corporation Limited	0.90
Gujarat Mineral Development Corporation Limited	0.80
SQS India BFSI Limited	0.77
Gandhi Special Tubes Limited	0.63
MMI Parasita CRI 0 8 Others	6.07
MMI, Deposits, CBLO & Others	6.87
SBI Liquid Fund - Regular Plan - Growth	2.80
Aditya Birla Sun Life Liquid Fund - Growth	2.61
Reliance Liquid Fund-Growth Option	2.03
Cash & Cash Equivalent	-0.57

Capped Nifty Index Fund	
Equity	98.51
Reliance Industries Limited	9.49
ITC Limited	7.56
HDFC Bank Limited	6.52
Infosys Limited	6.16
Tata Consultancy Services Limited	5.22
Larsen & Toubro Limited	4.67
Housing Development Finance Corporation	4.47
Hindustan Unilever Limited	3.42
ICICI Bank Limited	3.10
Maruti Suzuki India Limited	2.90
Kotak Mahindra Bank Limited	2.39
Mahindra & Mahindra Limited	2.31
Sun Pharmaceuticals Industries Limited	1.98
Axis Bank Limited	1.69
Asian Paints Limited	1.68
NTPC Limited	1.51
State Bank of India	1.50
Oil And Natural Gas Corporation Limited	1.44
HCL Technologies Limited	1.35
Bharti Airtel Limited	1.29
IndusInd Bank Limited	1.29
Tata Steel Limited	1.26
Vedanta Limited	1.24
Power Grid Corporation Of India Limited	1.22
Ultratech Cement Limited	1.22
Tata Motors Limited	1.19
Grasim Industries Limited	1.16
Tech Mahindra Limited	1.12
Hero Motocorp Limited	1.10
Bajaj Auto Limited	1.05
Bajaj Finserv Limited	1.05
Coal India Limited	1.00
Titan Company Limited	0.97
Hindalco Industries Limited	0.97
GAIL (India) Limited	0.96
Cipla Limited FV 2	0.96
Eicher Motors Limited	0.95
Indian Oil Corporation Limited	0.94
Wipro Limited	0.89
Dr Reddy Laboratories	0.88
Bharat Petroleum Corporation Limited	0.84

Bajaj Finance Limited	0.76
Zee Entertainment Enterprises Limited	0.70
UPL Limited	0.70
Adani Ports And Special Economic Zone Limited	0.67
Bharti Infratel Limited	0.64
Lupin Limited	0.62
Yes Bank Limited	0.56
Hindustan Petroleum Corporation Limited FV10	0.54
Indiabulls Housing Finance Limited	0.42
MMI, Deposits, CBLO & Others	1.49
CBLO - 01 Oct 2018	2.56
Cash & Cash Equivalent	-1.07

Asset Allocation Fund	
Government Securities	38.69
8.40% GOI 2024 (MD 28/07/2024)	9.94
6.68% GOI 2031 (MD 17/09/2031)	8.72
9.16% State Developement -Rajasthan 2028 SPL SDL (MD 18/10/2028)	5.07
7.80% GOI (MD 03/05/2020)	4.92
8.17% GOI 2044 (MD 01/12/2044)	4.85
6.35%GOI 2020 (MD 2/01/2020)	3.09
8.24% GOI 2033 (MD 10/11/2033)	1.08
8.28% GOI (MD 15/02/2032)	0.83
7.88% GOI 2030 (MD 19/03/2030)	0.19

7.88% GOI 2030 (MD 19/03/2030)	0.19
Corporate Debt	26.10
8.70% Power Grid Corporation NCD (MD 15/07/2028) [C]	4.86
7.89% Can Fin Homes Ltd. NCD MD (18/05/2022) Series 6	4.77
7.69% BPCL Ltd NCD (MD 16/01/2023)-2018-Series I	3.77
7.99% Tata Motors Fin Ltd NCD. Zero Coupon (7.99% XIRR) NCD	3.28
8.50% Indiabulls Housing Finance Ltd NCD SR I-010 (MD 27/03/2020)	2.74
8.05% Repco Home Finance Ltd NCD Series 4 (MD 03/08/2020)	1.93
8.40% Power Grid Corporation NCD (MD 27/05/2030) [L]	1.14
LIC Housing Finance Ltd. ZCB Opt-1 (MD 25/03/2021)	1.01
8.40% Nuclear Power Corp Of India Ltd (B) (MD 28/11/2026) SE	0.97
8.45% HDFC Ltd. NCD MD (18/05/2026) (Series P - 012)	0.96
8.32% Power Grid Corporation Of India Ltd NCD (MD 23/12/2030)	0.47
9.15% Export Import Bank Of India NCD (MD 05/09/2022)	0.20

Equity	17.79
Reliance Industries Limited	1.70
HDFC Bank Limited	1.66
ITC Limited	1.08
Infosys Limited	1.07
Housing Development Finance Corporation	0.88
Mahindra & Mahindra Limited	0.86
ICICI Bank Limited	0.76
Larsen & Toubro Limited	0.60
Tata Consultancy Services Limited	0.53
Bajaj Finance Limited	0.52
Maruti Suzuki India Limited	0.46
Mphasis Limited	0.42
Asian Paints Limited	0.41
State Bank of India	0.41
Colgate Palmolive India Limited	0.40
Mahanagar Gas Limited	0.39
Cyient Limited	0.38
Marico Limited	0.37
Kotak Mahindra Bank Limited	0.35
Zee Entertainment Enterprises Limited	0.35
IndusInd Bank Limited	0.35
GAIL (India) Limited	0.34
NTPC Limited	0.33
Bajaj Corp Limited	0.32
ACC Limited	0.31
Axis Bank Limited	0.31
Nestle India Limited	0.31
Delta Corp Limited	0.28
Dr Reddy Laboratories	0.28
Sun Pharmaceuticals Industries Limited	0.26
Crompton Greaves Consumer Electricals Limited	0.26
Bajaj Finserv Limited	0.21
Majesco Limited	0.20

Hero Motocorp Limited	0.18
Divis Laboratories Limited	0.17
Navkar Corporation Limited	0.12
MMI, Deposits, CBLO & Others	17.42
CBLO - 01 Oct 2018	7.09
Reliance Liquid Fund-Growth Option	1.97
SBI Liquid Fund - Regular Plan - Growth	1.97
HDFC Liquid Fund-Growth	1.97
Kotak Liquid Regular Plan Growth	1.97
Aditya Birla Sun Life Liquid Fund - Growth	0.98
Cash & Cash Equivalent	1.47

	Platinum Plus 2 Fund	
	Corporate Debt	35.20
	NABARD ZCB (MD 01/01/2019)	8.54
	National Housing Bank ZCB (MD 24/12/2018)	8.16
	7.57% Ultratech Cement Ltd NCD (MD 13/08/2019)	2.50
	LIC Housing Finance Ltd. ZCB (MD 26/11/2018)	2.00
	9.65% HDFC Ltd NCD (MD 19/01/2019)	1.35
	9.63% LIC Housing Finance Ltd NCD (MD 22/01/2019)	1.27
	8.85% Axis Finance Limited (MD 29/01/19)	1.27
	9.63% Export Import Bank Of India NCD (MD 29/11/2018)	1.27
	11.25% Power Finance Corporation Ltd NCD	1.09
	(MD 28/11/2018)	1.03
	8.50% HDB Financial Services Limited NCD	1.01
	(MD 29/10/2018)	0.00
	NABARD ZCB (MD 31/03/2019)	0.96
	9.70% Power Finance Corporation Ltd NCD (MD 15/12/2018) - SE	0.94
	9.15% Larsen & Toubro Ltd NCD (MD 05/01/2019)	0.94
	9.81% Power Finance Corporation Ltd (MD 07/10/2018)	0.89
	9.25% Power Grid Corporation NCD (MD 26/12/2020)	0.77
	9.63% Rural Electrification Corpn. Ltd. NCD	0.48
	(MD 05/02/2019)	0.46
	7.93% Power Grid Corporation NCD (MD 20/05/2019) [C]	0.43
	NABARD ZCB (MD 01/03/2019)	0.41
	8.03% Kotak Mahindra Prime Ltd NCD S-2	0.38
	(MD 14/02/2019)	0.30
	9.04% Rural Electrification Corpn. Ltd. NCD	0.13
	(MD 12/10/2019)	
	8.65% RECL Ltd NCD (MD 15/01/2019)	0.13
	NABARD ZCB (MD 01/02/2019)	0.12
	9.40% HDFC Ltd NCD (MD 26/08/2019) Put 26/08/2016 Series M -	0.08
	10.75% Reliance Industries Ltd NCD (MD 08/12/2018)	0.08
ì	10.70% HDEC D L. L. INCD (MD 30/12/2010)	0.00

10.7 3 /6 Medianice industries Eta Meb (MB 00/ 12/2010)	0.00
10.70% HDFC Bank Ltd NCD (MD 26/12/2018)	0.03
Equity	45.3
Reliance Industries Limited	4.63
HDFC Bank Limited	4.09
ITC Limited	3.78
Housing Development Finance Corporation	3.69
Infosys Limited	3.58
Tata Consultancy Services Limited	2.75
ICICI Bank Limited	1.96
Larsen & Toubro Limited	1.84
Mahindra & Mahindra Limited	1.63
Kotak Mahindra Bank Limited	1.51
Sun Pharmaceuticals Industries Limited	1.46
Maruti Suzuki India Limited	1.21
NTPC Limited	1.17
Hindustan Unilever Limited	1.17
State Bank of India	1.11
Bharti Airtel Limited	1.02
Grasim Industries Limited	0.93
Asian Paints Limited	0.84
IndusInd Bank Limited	0.81
Zee Entertainment Enterprises Limited	0.80
GAIL (India) Limited	0.77
HCL Technologies Limited	0.76
Dr Reddy Laboratories	0.71
Bajaj Finance Limited	0.61
Oil And Natural Gas Corporation Limited	0.56
Bajaj Auto Limited	0.49
Lupin Limited	0.46
Ambuja Cements Limited	0.46
Lakshmi Vilas Bank Limited	0.36
Hero Motocorp Limited	0.12

6% Zee Entertainment Enterprises Ltd Cum Red Non Con Pref Share	0.07
MMI, Deposits, CBLO & Others	19.45
CBLO - 01 Oct 2018	10.19
Reliance Liquid Fund-Growth Option	2.03
SBI Liquid Fund - Regular Plan - Growth	2.03
HDFC Liquid Fund-Growth	2.03
Kotak Liquid Regular Plan Growth	2.03

Kotak Liquid Regular Plan Growth	2.03
Cash & Cash Equivalent	1.16
Platinum Plus 3 Fund	
Government Securities	0.74
5.64% GOI (MD 02/01/2019)	0.27
6.90% GOI (MD 13/07/2019)	0.19
7.80% GOI (MD 03/05/2020)	0.19
6.05% GOI (MD 02/02/2019)	0.09
Corporate Debt	45.95
National Housing Bank ZCB (MD 31/03/2019)	5.01
8.65% NTPC Ltd NCD (MD 04/02/2019)	3.14
8.97% LIC Housing Finance Ltd. NCD (MD 29/10/2019)	21/
Put (28/1)	3.14
7.57% Ultratech Cement Ltd NCD (MD 13/08/2019)	3.10
NABARD ZCB (MD 01/02/2019)	2.72
9.39% Power Finance Corporation Ltd NCD	2.31
(MD 27/08/2019)	
9.43% Tata Sons Ltd. NCD (MD 02/06/2019)	2.10
8.85% Power Grid Corpn. Of India Ltd. NCD	2.09
(MD 19/10/2019) 8.39% GRUH Finance Ltd NCD (MD 01/11/18) Comp Ann	
31 Mar	2.09
8.60% IRFC Ltd NCD (MD 11/06/2019)	2.09
8.76% Power Finance Corpn. Ltd. NCD (MD 07/11/2019)	1.88
9.44% LIC Housing Finance Ltd NCD (MD 30/08/2019)	1.79
9.35% Power Grid NCD MD (29/08/2019)	1.68
7.54% GRUH Finance Ltd NCD (MD 15/03/19) F-011	1.46
NABARD ZCB (MD 01/01/2019)	1.28
NABARD ZCB (MD 31/03/2019)	1.24
9.81% Power Finance Corporation Ltd (MD 07/10/2018)	1.05
8.19% IRFC NCD (MD 27/04/2019)	1.04
9.63% Rural Electrification Corpn. Ltd. NCD	
(MD 0E/02/2010)	1.01
(MD 05/02/2019)	
NABARD ZCB (MD 01/03/2019)	0.69
	0.69 0.69
NABARD ZCB (MD 01/03/2019) 7.93% Power Grid Corporation NCD (MD 20/05/2019) [C] 9.51% LIC Housing Finance Ltd NCD (MD 24/07/2019)	
NABARD ZCB (MD 01/03/2019) 7.93% Power Grid Corporation NCD (MD 20/05/2019) [C] 9.51% LIC Housing Finance Ltd NCD (MD 24/07/2019) 9.30% Power Grid Corpn. Of India Ltd. NCD	0.69 0.63
NABARD ZCB (MD 01/03/2019) 7.93% Power Grid Corporation NCD (MD 20/05/2019) [C] 9.51% LIC Housing Finance Ltd NCD (MD 24/07/2019) 9.30% Power Grid Corpn. Of India Ltd. NCD (MD 28/06/2019)	0.69
NABARD ZCB (MD 01/03/2019) 7.93% Power Grid Corporation NCD (MD 20/05/2019) [C] 9.51% LIC Housing Finance Ltd NCD (MD 24/07/2019) 9.30% Power Grid Corpn. Of India Ltd. NCD (MD 28/06/2019) 9.00% Indiabulls Housing Finance Ltd NCD	0.69 0.63
NABARD ZCB (MD 01/03/2019) 7.93% Power Grid Corporation NCD (MD 20/05/2019) [C] 9.51% LIC Housing Finance Ltd NCD (MD 24/07/2019) 9.30% Power Grid Corpn. Of India Ltd. NCD (MD 28/06/2019) 9.00% Indiabulls Housing Finance Ltd NCD (MD 21/06/2019)	0.69 0.63 0.52 0.52
NABARD ZCB (MD 01/03/2019) 7.93% Power Grid Corporation NCD (MD 20/05/2019) [C] 9.51% LIC Housing Finance Ltd NCD (MD 24/07/2019) 9.30% Power Grid Corpn. Of India Ltd. NCD (MD 28/06/2019) 9.00% Indiabulls Housing Finance Ltd NCD (MD 21/06/2019) 8.64% Power Grid NCD MD (08/07/2019)	0.69 0.63 0.52 0.52
NABARD ZCB (MD 01/03/2019) 7.93% Power Grid Corporation NCD (MD 20/05/2019) [C] 9.51% LIC Housing Finance Ltd NCD (MD 24/07/2019) 9.30% Power Grid Corpn. Of India Ltd. NCD (MD 28/06/2019) 9.00% Indiabulls Housing Finance Ltd NCD (MD 21/06/2019) 8.64% Power Grid NCD MD (08/07/2019) 8.68% Grasim Industries Ltd. NCD (MD 02/02/2020)	0.69 0.63 0.52 0.52
NABARD ZCB (MD 01/03/2019) 7.93% Power Grid Corporation NCD (MD 20/05/2019) [C] 9.51% LIC Housing Finance Ltd NCD (MD 24/07/2019) 9.30% Power Grid Corpn. Of India Ltd. NCD (MD 28/06/2019) 9.00% Indiabults Housing Finance Ltd NCD (MD 21/06/2019) 8.64% Power Grid NCD MD (08/07/2019) 8.64% Forsaim Industries Ltd. NCD (MD 02/02/2020) 9.95% State Bank of India NCD (MD 16/03/2026) Call	0.69 0.63 0.52 0.52
NABARD ZCB (MD 01/03/2019) 7.93% Power Grid Corporation NCD (MD 20/05/2019) [C] 9.51% LIC Housing Finance Ltd NCD (MD 24/07/2019) 9.30% Power Grid Corpn. Of India Ltd. NCD (MD 28/06/2019) 9.00% Indiabulls Housing Finance Ltd NCD (MD 21/06/2019) 8.64% Power Grid NCD MD (08/07/2019) 8.68% Grasim Industries Ltd. NCD (MD 02/02/2020) 9.95% State Bank of India NCD (MD 16/03/2026) Call 16/03/202	0.69 0.63 0.52 0.52 0.52 0.44 0.43
NABARD ZCB (MD 01/03/2019) 7.93% Power Grid Corporation NCD (MD 20/05/2019) [C] 9.51% LIC Housing Finance Ltd NCD (MD 24/07/2019) 9.30% Power Grid Corpn. Of India Ltd. NCD (MD 28/06/2019) 9.00% Indiabulls Housing Finance Ltd NCD (MD 21/06/2019) 8.64% Power Grid NCD MD (08/07/2019) 8.68% Grasim Industries Ltd. NCD (MD 02/02/2020) 9.95% State Bank of India NCD (MD 16/03/2026) Call 16/03/202 8.40% Power Grid Corporation NCD (MD 27/05/2019) [A]	0.69 0.63 0.52 0.52 0.52 0.44 0.43
NABARD ZCB (MD 01/03/2019) 7.93% Power Grid Corporation NCD (MD 20/05/2019) [C] 9.51% LIC Housing Finance Ltd NCD (MD 24/07/2019) 9.30% Power Grid Corpn. Of India Ltd. NCD (MD 28/06/2019) 9.00% Indiabulls Housing Finance Ltd NCD (MD 21/06/2019) 8.64% Power Grid NCD MD (08/07/2019) 8.64% Power Grid NCD MD (08/07/2019) 9.95% State Bank of India NCD (MD 02/02/2020) 9.95% State Bank of India NCD (MD 16/03/2026) Call 16/03/202 8.40% Power Grid Corporation NCD (MD 27/05/2019) [A] 9.25% Power Grid Corporation NCD (MD 26/12/2019)	0.69 0.63 0.52 0.52 0.52 0.44 0.43
NABARD ZCB (MD 01/03/2019) 7.93% Power Grid Corporation NCD (MD 20/05/2019) [C] 9.51% LIC Housing Finance Ltd NCD (MD 24/07/2019) 9.30% Power Grid Corpn. Of India Ltd. NCD (MD 28/06/2019) 9.00% Indiabults Housing Finance Ltd NCD (MD 21/06/2019) 8.64% Power Grid NCD MD (08/07/2019) 8.64% Power Grid NCD MD (08/07/2019) 8.68% Grasim Industries Ltd. NCD (MD 02/02/2020) 9.95% State Bank of India NCD (MD 16/03/2026) Call 16/03/202 8.40% Power Grid Corporation NCD (MD 27/05/2019) [A] 9.25% Power Grid Corporation NCD (MD 26/12/2019) 9.15% Larsen & Toubro Ltd NCD (MD 05/01/2019)	0.69 0.63 0.52 0.52 0.52 0.44 0.43 0.42 0.31
NABARD ZCB (MD 01/03/2019) 7.93% Power Grid Corporation NCD (MD 20/05/2019) [C] 9.51% LIC Housing Finance Ltd NCD (MD 24/07/2019) 9.30% Power Grid Corpn. Of India Ltd. NCD (MD 28/06/2019) 9.00% Indiabults Housing Finance Ltd NCD (MD 21/06/2019) 8.64% Power Grid NCD MD (08/07/2019) 8.64% Power Grid NCD MD (08/07/2019) 8.68% Grasim Industries Ltd. NCD (MD 02/02/2020) 9.95% State Bank of India NCD (MD 16/03/2026) Call 16/03/202 8.40% Power Grid Corporation NCD (MD 27/05/2019) [A] 9.25% Power Grid Corporation NCD (MD 26/12/2019) 9.15% Larsen & Toubro Ltd NCD (MD 05/01/2019) 8.36% Power Finance Corpn. Ltd. NCD (MD 04/09/2020)	0.69 0.63 0.52 0.52 0.52 0.44 0.43 0.42 0.31 0.21 0.15
NABARD ZCB (MD 01/03/2019) 7.93% Power Grid Corporation NCD (MD 20/05/2019) [C] 9.51% LIC Housing Finance Ltd NCD (MD 24/07/2019) 9.30% Power Grid Corpn. Of India Ltd. NCD (MD 28/06/2019) 9.00% Indiabulls Housing Finance Ltd NCD (MD 21/06/2019) 8.64% Power Grid NCD MD (08/07/2019) 8.64% Power Grid NCD MD (08/07/2019) 9.95% State Bank of India NCD (MD 02/02/2020) 9.95% State Bank of India NCD (MD 16/03/2026) Call 16/03/202 8.40% Power Grid Corporation NCD (MD 27/05/2019) [A] 9.25% Power Grid Corporation NCD (MD 26/12/2019) 9.15% Larsen & Toubro Ltd NCD (MD 05/01/2019) 8.36% Power Finance Corpn. Ltd. NCD (MD 04/09/2020) 8.95% LIC Housing Finance Ltd NCD (MD 15/09/2020)	0.69 0.63 0.52 0.52 0.52 0.44 0.43 0.42 0.31 0.21 0.15
NABARD ZCB (MD 01/03/2019) 7.93% Power Grid Corporation NCD (MD 20/05/2019) [C] 9.51% LIC Housing Finance Ltd NCD (MD 24/07/2019) 9.30% Power Grid Corpn. Of India Ltd. NCD (MD 28/06/2019) 9.00% Indiabults Housing Finance Ltd NCD (MD 21/06/2019) 8.64% Power Grid NCD MD (08/07/2019) 8.64% Power Grid NCD MD (08/07/2019) 8.68% Grasim Industries Ltd. NCD (MD 02/02/2020) 9.95% State Bank of India NCD (MD 16/03/2026) Call 16/03/202 8.40% Power Grid Corporation NCD (MD 27/05/2019) [A] 9.25% Power Grid Corporation NCD (MD 26/12/2019) 9.15% Larsen & Toubro Ltd NCD (MD 05/01/2019) 8.36% Power Finance Corpn. Ltd. NCD (MD 04/09/2020)	0.69 0.63 0.52 0.52 0.52 0.44 0.43 0.42 0.31 0.21 0.15
NABARD ZCB (MD 01/03/2019) 7.93% Power Grid Corporation NCD (MD 20/05/2019) [C] 9.51% LIC Housing Finance Ltd NCD (MD 24/07/2019) 9.30% Power Grid Corpn. Of India Ltd. NCD (MD 28/06/2019) 9.00% Indiabulls Housing Finance Ltd NCD (MD 21/06/2019) 8.64% Power Grid NCD MD (08/07/2019) 8.68% Grasim Industries Ltd. NCD (MD 02/02/2020) 9.95% State Bank of India NCD (MD 16/03/2026) Call 16/03/202 8.40% Power Grid Corporation NCD (MD 27/05/2019) [A] 9.25% Power Grid Corporation NCD (MD 26/12/2019) 9.15% Larsen & Toubro Ltd NCD (MD 05/01/2019) 8.36% Power Finance Corpn. Ltd. NCD (MD 04/09/2020) 8.95% LIC Housing Finance Ltd NCD (MD 16/03/2026) Call	0.69 0.63 0.52 0.52 0.52 0.44 0.43 0.42 0.31 0.21 0.15
NABARD ZCB (MD 01/03/2019) 7.93% Power Grid Corporation NCD (MD 20/05/2019) [C] 9.51% LIC Housing Finance Ltd NCD (MD 24/07/2019) 9.30% Power Grid Corpn. Of India Ltd. NCD (MD 28/06/2019) 9.00% Indiabulls Housing Finance Ltd NCD (MD 21/06/2019) 8.64% Power Grid NCD MD (08/07/2019) 8.68% Grasim Industries Ltd. NCD (MD 02/02/2020) 9.95% State Bank of India NCD (MD 16/03/2026) Call 16/03/202 8.40% Power Grid Corporation NCD (MD 27/05/2019) [A] 9.25% Power Grid Corporation NCD (MD 26/12/2019) 9.15% Larsen & Toubro Ltd NCD (MD 05/01/2019) 8.36% Power Finance Corpn. Ltd. NCD (MD 04/09/2020) 8.95% LIC Housing Finance Ltd NCD (MD 15/09/2020) 9.45% State Bank of India NCD (MD 16/03/2026) Call 16/03/202	0.69 0.63 0.52 0.52 0.44 0.43 0.42 0.31 0.21 0.13 0.02
NABARD ZCB (MD 01/03/2019) 7.93% Power Grid Corporation NCD (MD 20/05/2019) [C] 9.51% LIC Housing Finance Ltd NCD (MD 24/07/2019) 9.30% Power Grid Corpn. Of India Ltd. NCD (MD 28/06/2019) 9.00% Indiabulls Housing Finance Ltd NCD (MD 21/06/2019) 8.64% Power Grid NCD MD (08/07/2019) 8.68% Grasim Industries Ltd. NCD (MD 02/02/2020) 9.95% State Bank of India NCD (MD 16/03/2026) Call 16/03/202 8.40% Power Grid Corporation NCD (MD 27/05/2019) [A] 9.25% Power Grid Corporation NCD (MD 26/12/2019) 9.15% Larsen & Toubro Ltd NCD (MD 05/01/2019) 8.36% Power Finance Corpn. Ltd. NCD (MD 04/09/2020) 8.95% LIC Housing Finance Ltd NCD (MD 16/03/2026) Call 16/03/202 9.32% Power Finance Corporation Ltd (MD 17/09/2019) 9.45% State Bank of India NCD (MD 16/03/2026) Call 16/03/202 9.32% Power Finance Corporation Ltd (MD 17/09/2019) 9.40% HDFC Ltd NCD (MD 26/08/2019) Put 26/08/2016 Series M -	0.69 0.63 0.52 0.52 0.52 0.44 0.43 0.42 0.31 0.21 0.15 0.13
NABARD ZCB (MD 01/03/2019) 7.93% Power Grid Corporation NCD (MD 20/05/2019) [C] 9.51% LIC Housing Finance Ltd NCD (MD 24/07/2019) 9.30% Power Grid Corpn. Of India Ltd. NCD (MD 28/06/2019) 9.00% Indiabulls Housing Finance Ltd NCD (MD 21/06/2019) 8.64% Power Grid NCD MD (08/07/2019) 8.68% Grasim Industries Ltd. NCD (MD 02/02/2020) 9.95% State Bank of India NCD (MD 16/03/2026) Call 16/03/202 8.40% Power Grid Corporation NCD (MD 27/05/2019) [A] 9.25% Power Grid Corporation NCD (MD 26/12/2019) 9.15% Larsen & Toubro Ltd NCD (MD 05/01/2019) 8.36% Power Finance Corpn. Ltd. NCD (MD 04/09/2020) 8.95% LIC Housing Finance Ltd NCD (MD 16/03/2026) Call 16/03/202 9.32% Power Finance Corporation Ltd (MD 17/09/2019) 9.45% State Bank of India NCD (MD 16/03/2026) Call 16/03/202 9.32% Power Finance Corporation Ltd (MD 17/09/2019) 9.40% HDFC Ltd NCD (MD 26/08/2019) Put 26/08/2016 Series M -	0.69 0.63 0.52 0.52 0.44 0.43 0.42 0.31 0.21 0.15 0.13 0.02
NABARD ZCB (MD 01/03/2019) 7.93% Power Grid Corporation NCD (MD 20/05/2019) [C] 9.51% LIC Housing Finance Ltd NCD (MD 24/07/2019) 9.30% Power Grid Corpn. Of India Ltd. NCD (MD 28/06/2019) 9.00% Indiabults Housing Finance Ltd NCD (MD 21/06/2019) 8.64% Power Grid NCD MD (08/07/2019) 8.64% Power Grid NCD MD (08/07/2019) 8.68% Grasim Industries Ltd. NCD (MD 02/02/2020) 9.95% State Bank of India NCD (MD 16/03/2026) Call 16/03/202 8.40% Power Grid Corporation NCD (MD 27/05/2019) [A] 9.25% Power Grid Corporation NCD (MD 26/12/2019) 9.15% Larsen & Toubro Ltd NCD (MD 05/01/2019) 8.36% Power Finance Corpn. Ltd. NCD (MD 15/09/2020) 8.95% LIC Housing Finance Ltd NCD (MD 15/09/2020) 9.45% State Bank of India NCD (MD 16/03/2026) Call 16/03/202 9.32% Power Finance Corporation Ltd (MD 17/09/2019) 9.40% HDFC Ltd NCD (MD 26/08/2019) Put 26/08/2016 Series M - 11.25% Power Finance Corporation Ltd NCD	0.69 0.63 0.52 0.52 0.44 0.43 0.42 0.31 0.21 0.13 0.02
NABARD ZCB (MD 01/03/2019) 7.93% Power Grid Corporation NCD (MD 20/05/2019) [C] 9.51% LIC Housing Finance Ltd NCD (MD 24/07/2019) 9.30% Power Grid Corpn. Of India Ltd. NCD (MD 28/06/2019) 9.00% Indiabulls Housing Finance Ltd NCD (MD 21/06/2019) 8.64% Power Grid NCD MD (08/07/2019) 8.68% Grasim Industries Ltd. NCD (MD 02/02/2020) 9.95% State Bank of India NCD (MD 16/03/2026) Call 16/03/202 8.40% Power Grid Corporation NCD (MD 27/05/2019) [A] 9.25% Power Grid Corporation NCD (MD 26/12/2019) 9.15% Larsen & Toubro Ltd NCD (MD 05/01/2019) 8.36% Power Finance Corpn. Ltd. NCD (MD 04/09/2020) 9.45% State Bank of India NCD (MD 16/03/2026) Call 16/03/202 9.45% State Bank of India NCD (MD 16/03/2026) Call 16/03/202 9.32% Power Finance Corpn. Ltd. NCD (MD 17/09/2019) 9.40% HDFC Ltd NCD (MD 26/08/2019) Put 26/08/2016 Series M - 11.25% Power Finance Corporation Ltd NCD (MD 28/11/2018) 11.25% Power Finance Corporation Ltd NCD	0.69 0.63 0.52 0.52 0.44 0.43 0.42 0.31 0.21 0.15 0.13 0.02
NABARD ZCB (MD 01/03/2019) 7.93% Power Grid Corporation NCD (MD 20/05/2019) [C] 9.51% LIC Housing Finance Ltd NCD (MD 24/07/2019) 9.30% Power Grid Corpn. Of India Ltd. NCD (MD 28/06/2019) 9.00% Indiabults Housing Finance Ltd NCD (MD 21/06/2019) 8.64% Power Grid NCD MD (08/07/2019) 8.64% Power Grid NCD MD (08/07/2019) 8.68% Grasim Industries Ltd. NCD (MD 02/02/2020) 9.95% State Bank of India NCD (MD 16/03/2026) Call 16/03/202 8.40% Power Grid Corporation NCD (MD 27/05/2019) [A] 9.25% Power Grid Corporation NCD (MD 26/12/2019) 9.15% Larsen & Toubro Ltd NCD (MD 05/01/2019) 8.36% Power Finance Corpn. Ltd. NCD (MD 15/09/2020) 8.95% LIC Housing Finance Ltd NCD (MD 15/09/2020) 9.45% State Bank of India NCD (MD 16/03/2026) Call 16/03/202 9.32% Power Finance Corporation Ltd (MD 17/09/2019) 9.40% HDFC Ltd NCD (MD 26/08/2019) Put 26/08/2016 Series M - 11.25% Power Finance Corporation Ltd NCD (MD 28/11/2018)	0.69 0.63 0.52 0.52 0.44 0.43 0.42 0.31 0.21 0.15 0.13 0.02 0.02
NABARD ZCB (MD 01/03/2019) 7.93% Power Grid Corporation NCD (MD 20/05/2019) [C] 9.51% LIC Housing Finance Ltd NCD (MD 24/07/2019) 9.30% Power Grid Corpn. Of India Ltd. NCD (MD 28/06/2019) 9.00% Indiabulls Housing Finance Ltd NCD (MD 21/06/2019) 8.64% Power Grid NCD MD (08/07/2019) 8.68% Grasim Industries Ltd. NCD (MD 02/02/2020) 9.95% State Bank of India NCD (MD 16/03/2026) Call 16/03/202 8.40% Power Grid Corporation NCD (MD 27/05/2019) [A] 9.25% Power Grid Corporation NCD (MD 26/12/2019) 9.15% Larsen & Toubro Ltd NCD (MD 05/01/2019) 8.36% Power Finance Corpn. Ltd. NCD (MD 04/09/2020) 8.95% LIC Housing Finance Ltd NCD (MD 15/09/2020) 9.45% State Bank of India NCD (MD 16/03/2026) Call 16/03/202 9.45% State Bank of India NCD (MD 16/03/2026) Call 16/03/202 9.32% Power Finance Corporation Ltd (MD 17/09/2019) 9.40% HDFC Ltd NCD (MD 26/08/2019) Put 26/08/2016 Series M - 11.25% Power Finance Corporation Ltd NCD (MD 28/11/2018) 11.25% Power Finance Corporation Ltd NCD	0.69 0.63 0.52 0.52 0.44 0.43 0.42 0.31 0.21 0.13 0.02 0.02
NABARD ZCB (MD 01/03/2019) 7.93% Power Grid Corporation NCD (MD 20/05/2019) [C] 9.51% LIC Housing Finance Ltd NCD (MD 24/07/2019) 9.30% Power Grid Corpn. Of India Ltd. NCD (MD 28/06/2019) 9.00% Indiabults Housing Finance Ltd NCD (MD 21/06/2019) 8.64% Power Grid NCD MD (08/07/2019) 8.64% Power Grid NCD MD (08/07/2019) 8.68% Grasim Industries Ltd. NCD (MD 02/02/2020) 9.95% State Bank of India NCD (MD 16/03/2026) Call 16/03/202 8.40% Power Grid Corporation NCD (MD 27/05/2019) [A] 9.25% Power Grid Corporation NCD (MD 26/12/2019) 9.15% Larsen & Toubro Ltd NCD (MD 05/01/2019) 8.36% Power Finance Corpn. Ltd. NCD (MD 16/03/2020) 8.95% LIC Housing Finance Ltd NCD (MD 15/09/2020) 9.45% State Bank of India NCD (MD 16/03/2026) Call 16/03/202 9.32% Power Finance Corporation Ltd (MD 17/09/2019) 9.40% HDFC Ltd NCD (MD 26/08/2019) Put 26/08/2016 Series M - 11.25% Power Finance Corporation Ltd NCD (MD 28/11/2018)	0.69 0.63 0.52 0.52 0.44 0.43 0.42 0.31 0.21 0.15 0.13 0.02 0.02
NABARD ZCB (MD 01/03/2019) 7.93% Power Grid Corporation NCD (MD 20/05/2019) [C] 9.51% LIC Housing Finance Ltd NCD (MD 24/07/2019) 9.30% Power Grid Corpn. Of India Ltd. NCD (MD 28/06/2019) 9.00% Indiabults Housing Finance Ltd NCD (MD 21/06/2019) 8.64% Power Grid NCD MD (08/07/2019) 8.64% Power Grid NCD MD (08/07/2019) 8.66% Grasim Industries Ltd. NCD (MD 02/02/2020) 9.95% State Bank of India NCD (MD 16/03/2026) Call 16/03/202 8.40% Power Grid Corporation NCD (MD 27/05/2019) [A] 9.25% Power Grid Corporation NCD (MD 26/12/2019) 9.15% Larsen & Toubro Ltd NCD (MD 05/01/2019) 8.36% Power Finance Corpn. Ltd. NCD (MD 15/09/2020) 8.95% LIC Housing Finance Ltd NCD (MD 15/09/2020) 9.45% State Bank of India NCD (MD 16/03/2026) Call 16/03/202 9.32% Power Finance Corporation Ltd (MD 17/09/2019) 9.40% HDFC Ltd NCD (MD 26/08/2019) Put 26/08/2016 Series M - 11.25% Power Finance Corporation Ltd NCD (MD 28/11/2018) Equity	0.69 0.63 0.52 0.52 0.44 0.43 0.42 0.31 0.21 0.15 0.13 0.02 0.02 0.02
NABARD ZCB (MD 01/03/2019) 7.93% Power Grid Corporation NCD (MD 20/05/2019) [C] 9.51% LIC Housing Finance Ltd NCD (MD 24/07/2019) 9.30% Power Grid Corpn. Of India Ltd. NCD (MD 28/11/2018) 9.00% Indiabulls Housing Finance Ltd NCD (MD 21/06/2019) 9.00% Indiabulls Housing Finance Ltd NCD (MD 21/06/2019) 8.64% Power Grid NCD MD (08/07/2019) 8.68% Grasim Industries Ltd. NCD (MD 02/02/2020) 9.95% State Bank of India NCD (MD 16/03/2026) Call 16/03/202 8.40% Power Grid Corporation NCD (MD 27/05/2019) [A] 9.25% Power Grid Corporation NCD (MD 26/12/2019) 9.15% Larsen & Toubro Ltd NCD (MD 05/01/2019) 8.36% Power Finance Corpn. Ltd. NCD (MD 04/09/2020) 8.95% LIC Housing Finance Ltd NCD (MD 15/09/2020) 9.45% State Bank of India NCD (MD 16/03/2026) Call 16/03/202 19.32% Power Finance Corporation Ltd (MD 17/09/2019) 9.40% HDFC Ltd NCD (MD 26/08/2019) Put 26/08/2016 Series M - 11.25% Power Finance Corporation Ltd NCD (MD 28/11/2018) Equity Reliance Industries Limited	0.69 0.63 0.52 0.52 0.44 0.43 0.42 0.31 0.21 0.15 0.13 0.02 0.02 0.02
NABARD ZCB (MD 01/03/2019) 7.93% Power Grid Corporation NCD (MD 20/05/2019) [C] 9.51% LIC Housing Finance Ltd NCD (MD 24/07/2019) 9.30% Power Grid Corpn. Of India Ltd. NCD (MD 28/06/2019) 9.00% Indiabulls Housing Finance Ltd NCD (MD 21/06/2019) 8.64% Power Grid NCD MD (08/07/2019) 8.68% Grasim Industries Ltd. NCD (MD 02/02/2020) 9.95% State Bank of India NCD (MD 16/03/2026) Call 16/03/202 8.40% Power Grid Corporation NCD (MD 27/05/2019) [A] 9.25% Power Grid Corporation NCD (MD 26/12/2019) 9.15% Larsen & Toubro Ltd NCD (MD 05/01/2019) 8.36% Power Finance Corpn. Ltd. NCD (MD 04/09/2020) 8.95% LIC Housing Finance Ltd NCD (MD 16/03/2026) Call 16/03/202 9.32% Power Finance Corporation Ltd (MD 17/09/2019) 9.45% State Bank of India NCD (MD 16/03/2026) Call 16/03/202 9.32% Power Finance Corporation Ltd (MD 17/09/2019) 9.40% HDFC Ltd NCD (MD 26/08/2019) Put 26/08/2016 Series M 11.25% Power Finance Corporation Ltd NCD (MD 28/11/2018) Equity Reliance Industries Limited HDFC Bank Limited ITC Limited	0.69 0.63 0.52 0.52 0.44 0.43 0.42 0.31 0.15 0.13 0.02 0.02 0.02 0.02 43.72 4.40 3.88
NABARD ZCB (MD 01/03/2019) 7.93% Power Grid Corporation NCD (MD 20/05/2019) [C] 9.51% LIC Housing Finance Ltd NCD (MD 24/07/2019) 9.30% Power Grid Corpn. Of India Ltd. NCD (MD 28/06/2019) 9.00% Indiabults Housing Finance Ltd NCD (MD 21/06/2019) 8.64% Power Grid NCD MD (08/07/2019) 8.68% Grasim Industries Ltd. NCD (MD 02/02/2020) 9.95% State Bank of India NCD (MD 16/03/2026) Call 16/03/202 8.40% Power Grid Corporation NCD (MD 27/05/2019) [A] 9.25% Power Grid Corporation NCD (MD 27/05/2019) [A] 9.25% Power Grid Corporation NCD (MD 05/01/2019) 8.36% Power Finance Corpn. Ltd. NCD (MD 04/09/2020) 8.95% LIC Housing Finance Ltd NCD (MD 15/09/2020) 9.45% State Bank of India NCD (MD 16/03/2026) Call 16/03/202 9.32% Power Finance Corporation Ltd (MD 17/09/2019) 9.40% HDFC Ltd NCD (MD 26/08/2019) Put 26/08/2016 Series M - 11.25% Power Finance Corporation Ltd NCD (MD 28/11/2018)	0.69 0.63 0.52 0.52 0.44 0.43 0.42 0.31 0.21 0.13 0.02 0.02 0.02 0.02 43.72 4.40 3.88 3.60 3.51
NABARD ZCB (MD 01/03/2019) 7.93% Power Grid Corporation NCD (MD 20/05/2019) [C] 9.51% LIC Housing Finance Ltd NCD (MD 24/07/2019) 9.30% Power Grid Corpn. Of India Ltd. NCD (MD 28/06/2019) 9.00% Indiabults Housing Finance Ltd NCD (MD 21/06/2019) 8.64% Power Grid NCD MD (08/07/2019) 8.68% Grasim Industries Ltd. NCD (MD 02/02/2020) 9.95% State Bank of India NCD (MD 16/03/2026) Call 16/03/202 8.40% Power Grid Corporation NCD (MD 27/05/2019) [A] 9.25% Power Grid Corporation NCD (MD 26/12/2019) 9.15% Larsen & Toubro Ltd NCD (MD 05/01/2019) 8.36% Power Finance Corpn. Ltd. NCD (MD 04/09/2020) 8.95% LIC Housing Finance Ltd NCD (MD 15/09/2020) 9.45% State Bank of India NCD (MD 16/03/2026) Call 16/03/202 9.32% Power Finance Corporation Ltd (MD 17/09/2019) 9.40% HDFC Ltd NCD (MD 26/08/2019) Put 26/08/2016 Series M 11.25% Power Finance Corporation Ltd NCD (MD 28/11/2018) 11.25% Power Finance Corporation Ltd NCD (MD 28/11/2018) Equity Reliance Industries Limited HDFC Bank Limited ITC Limited HOusing Development Finance Corporation	0.69 0.63 0.52 0.52 0.44 0.43 0.42 0.31 0.21 0.13 0.02 0.02 0.02 0.02 0.02 43.72 4.40 3.88 3.60 3.51 3.42
NABARD ZCB (MD 01/03/2019) 7.93% Power Grid Corporation NCD (MD 20/05/2019) [C] 9.51% LIC Housing Finance Ltd NCD (MD 24/07/2019) 9.30% Power Grid Corpn. Of India Ltd. NCD (MD 28/06/2019) 9.00% Indiabults Housing Finance Ltd NCD (MD 21/06/2019) 8.64% Power Grid NCD MD (08/07/2019) 8.64% Power Grid NCD MD (08/07/2019) 8.66% Grasim Industries Ltd. NCD (MD 02/02/2020) 9.95% State Bank of India NCD (MD 16/03/2026) Call 16/03/202 8.40% Power Grid Corporation NCD (MD 27/05/2019) [A] 9.25% Power Grid Corporation NCD (MD 26/12/2019) 9.15% Larsen & Toubro Ltd NCD (MD 05/01/2019) 8.36% Power Finance Corpn. Ltd. NCD (MD 04/09/2020) 8.95% LIC Housing Finance Ltd NCD (MD 15/09/2020) 9.45% State Bank of India NCD (MD 16/03/2026) Call 16/03/202 9.32% Power Finance Corporation Ltd (MD 17/09/2019) 9.40% HDFC Ltd NCD (MD 26/08/2019) Put 26/08/2016 Series M - 11.25% Power Finance Corporation Ltd NCD (MD 28/11/2018) 11.25% Power Finance Corporation Ltd NCD (MD 28/11/2018)	0.69 0.63 0.52 0.52 0.52 0.44 0.43 0.42 0.31 0.21 0.15 0.13 0.02 0.02 0.02 0.02 43.72 4.40 3.88 3.60 3.51 3.42 2.59
NABARD ZCB (MD 01/03/2019) 7.93% Power Grid Corporation NCD (MD 20/05/2019) [C] 9.51% LIC Housing Finance Ltd NCD (MD 24/07/2019) 9.30% Power Grid Corpn. Of India Ltd. NCD (MD 28/06/2019) 9.00% Indiabults Housing Finance Ltd NCD (MD 21/06/2019) 8.64% Power Grid NCD MD (08/07/2019) 8.68% Grasim Industries Ltd. NCD (MD 02/02/2020) 9.95% State Bank of India NCD (MD 16/03/2026) Call 16/03/202 8.40% Power Grid Corporation NCD (MD 27/05/2019) [A] 9.25% Power Grid Corporation NCD (MD 26/12/2019) 9.15% Larsen & Toubro Ltd NCD (MD 05/01/2019) 8.36% Power Finance Corpn. Ltd. NCD (MD 04/09/2020) 8.95% LIC Housing Finance Ltd NCD (MD 15/09/2020) 9.45% State Bank of India NCD (MD 16/03/2026) Call 16/03/202 9.32% Power Finance Corporation Ltd (MD 17/09/2019) 9.40% HDFC Ltd NCD (MD 26/08/2019) Put 26/08/2016 Series M 11.25% Power Finance Corporation Ltd NCD (MD 28/11/2018) 11.25% Power Finance Corporation Ltd NCD (MD 28/11/2018) Equity Reliance Industries Limited HDFC Bank Limited ITC Limited HOusing Development Finance Corporation	0.69 0.63 0.52 0.52 0.44 0.43 0.42 0.31 0.21 0.13 0.02 0.02 0.02 0.02 0.02 43.72 4.40 3.88 3.60 3.51 3.42

Kotak Mahindra Bank Limited Mahindra & Mahindra Limited

Sun Pharmaceuticals Industries Limited

1.71

1.55

1.38

Maruti Suzuki India Limited	1.15
Hindustan Unilever Limited	1.14
NTPC Limited	1.12
State Bank of India	1.06
IndusInd Bank Limited	1.01
Bharti Airtel Limited	0.95
Grasim Industries Limited	0.88
Asian Paints Limited	0.81
Zee Entertainment Enterprises Limited	0.76
GAIL (India) Limited	0.76
HCL Technologies Limited	0.73
Dr Reddy Laboratories	0.68
Bajaj Finance Limited	0.58
Oil And Natural Gas Corporation Limited	0.53
Bajaj Auto Limited	0.46
Lupin Limited	0.44
Ambuja Cements Limited	0.43
Lakshmi Vilas Bank Limited	0.34
Hero Motocorp Limited	0.12
6% Zee Entertainment Enterprises Ltd Cum Red Non Con Pref Share	0.11

MMI, Deposits, CBLO & Others	9.59
9.00% Corp Bank FD QTR Comp (MD 15/05/2019)	2.09
(F.V. 5Cr)	2.03
HDFC Liquid Fund-Growth	1.36
Kotak Liquid Regular Plan Growth	1.25
HDFC Bank Limited CD (MD 08/03/2019)	1.01
9.75% State Bank Of Bikaner FD QTR Comp	0.01
(MD 17/09/2019)	0.01
9.75% State Bank Of Bikaner FD QTR Comp	0.01
(MD 17/09/2019)	0.01
Cash & Cash Equivalent	3.87

r tatillalli r tao i r alla	
Government Securities	1.40
8.19% GOI 2020 (MD 16/01/2020)	1.40
	1.5.00

0.1370 001 2020 (NID 10/01/2020)	1.40
Corporate Debt	45.89
9.04% Rural Electrification Corpn. Ltd. NCD	5.59
(MD 12/10/2019)	
9.32% Power Finance Corporation Ltd (MD 17/09/2019)	5.49
NABARD ZCB (MD 01/01/2019)	5.47
9.05% Petronet LNG Ltd NCD (MD 28/10/2019)	5.30
9.40% HDFC Ltd NCD (MD 26/08/2019) Put 26/08/2016 Series M -	4.23
8.68% Grasim Industries Ltd. NCD (MD 02/02/2020)	3.42
8.93% Power Grid Corporation Of India Ltd NCD (MD 20/10/2019)	2.79
8.37% NABARD NCD (MD 22/06/2020) 16C	2.77
8.68% LIC Housing Finance Ltd. NCD (MD 30/03/2020)	2.50
8.49% NHPC Ltd NCD (MD 26/11/2019) (Sr S1)	1.39
7.40% GRUH Finance Ltd NCD (MD 30/09/20) F-010	1.36
8.80% Larsen & Toubro Ltd NCD (MD 13/04/2020)	1.14
9.15% Larsen & Toubro Ltd NCD (MD 05/01/2019)	1.09
9.39% Power Finance Corporation Ltd NCD (MD 27/08/2019)	0.84
9.95% State Bank of India NCD (MD 16/03/2026) Call 16/03/2026	0.57
9.20% Power Grid Corpn. Of India Ltd. NCD	0.56
(MD 12/03/2020)	0.50
8.64% IRFC NCD (MD 17/05/2021) (Series 52 B)	0.50
8.85% NHPC Ltd NCD (MD 11/02/2019) (SR R2)	0.39
8.70% Power Finance Corpn Ltd NCD (MD 15/01/2020)	0.28
8.96% Power Finance Corporation Ltd NCD (MD 21/10/2019)	0.20

Equity	42.74
Reliance Industries Limited	4.32
HDFC Bank Limited	3.81
ITC Limited	3.51
Housing Development Finance Corporation	3.44
Infosys Limited	3.33
Tata Consultancy Services Limited	2.54
ICICI Bank Limited	1.83
Larsen & Toubro Limited	1.72
Kotak Mahindra Bank Limited	1.68
Mahindra & Mahindra Limited	1.52
Sun Pharmaceuticals Industries Limited	1.36
Hindustan Unilever Limited	1.13
Maruti Suzuki India Limited	1.12
NTPC Limited	1.10

State Bank of India	1.04
Bharti Airtel Limited	0.94
IndusInd Bank Limited	0.88
Grasim Industries Limited	0.86
Asian Paints Limited	0.79
Zee Entertainment Enterprises Limited	0.75
GAIL (India) Limited	0.74
HCL Technologies Limited	0.71
Dr Reddy Laboratories	0.66
Bajaj Finance Limited	0.57
Oil And Natural Gas Corporation Limited	0.51
Bajaj Auto Limited	0.46
Lupin Limited	0.44
Ambuja Cements Limited	0.42
Lakshmi Vilas Bank Limited	0.33
6% Zee Entertainment Enterprises Ltd Cum Red Non Con Pref Share	0.12
Hero Motocorp Limited	0.11
MAIL Donnaide CDI O C Others	0.07
MMI, Deposits, CBLO & Others	9.97
9.00% Corp Bank FD QTR Comp (MD 17/09/2019)	2.79
(F.V. 5Cr)	
SBI Liquid Fund - Regular Plan - Growth	1.70
Kotak Liquid Regular Plan Growth	1.39
Cash & Cash Equivalent	4.09

Platinum Premier Fund	
Government Securities	5.53
6.35%GOI 2020 (MD 2/01/2020)	2.55
7.80% GOI (MD 03/05/2020)	1.48
8.19% GOI 2020 (MD 16/01/2020)	1.04
8.15% GOI 2022 (MD 11/06/2022)	0.47
Cornorate Deht	43 24

8.18% NABARD NCD (MD 10/0Z/2020) 8.37% NABARD NCD (MD 22/06/2020) 16C 8.68% Grasim Industries Ltd. NCD (MD 02/0Z/2020) 8.66% Grasim Industries Ltd. NCD (MD 30/03/2020) 8.97% Tata Sons Ltd. NCD (MD 15/07/2020) 8.97% Tata Sons Ltd. NCD (MD 15/07/2020) 9.30% Power Grid Corporation NCD (MD 20/05/2020) [D] 9.30% Power Grid Corporation NCD (MD 20/05/2020) [D] 9.30% Power Grid Corporation NCD (MD 20/05/2020) [D] 8.99% Tata Sons Ltd. NCD (MD 07/06/2020) 8.99% Tata Sons Ltd. NCD (MD 07/06/2020) 8.78% NTPC Ltd NCD (MD 09/03/2020) 8.75% Reliance Industries Ltd NCD (MD 07/05/2020) 8.50% Indiabulls Housing Finance Ltd NCD SR I-010 (MD 27/03/2020) 8.95% Bajaj Finance Limited NCD (MD 15/09/2020) 8.95% Bajaj Finance Limited NCD (MD 15/09/2020) 8.95% LIC Housing Finance Ltd NCD (MD 15/09/2020) 8.49% NTPC Ltd Bonus NCD Part Redemption MD (25/03/2025) (Fv)	Corporate Debt	43.24
8.37% NABARD NCD (MD 22/06/2020) 16C 8.68% Grasim Industries Ltd. NCD (MD 02/02/2020) 33 8.68% LIC Housing Finance Ltd. NCD (MD 30/03/2020) 32 8.97% Tata Sons Ltd. NCD (MD 15/07/2020) 33 8.97% Tata Sons Ltd. NCD (MD 15/07/2020) 36.65% Larsen & Tubro Ltd. Reset 8.95% (MD 26/05/2020) 7.93% Power Grid Corporation NCD (MD 20/05/2020) [D] 39.30% Power Grid Corpn. Of India Ltd. NCD (MD 28/06/2020) 20 Rural Electrification Corpn Ltd ZCB (MD 15/12/2020) 12 8.99% Tata Sons Ltd. NCD (MD 07/06/2020) 13 8.78% NTPC Ltd NCD (MD 09/03/2020) 12 8.75% Reliance Industries Ltd NCD (MD 07/05/2020) 13 8.50% Indiabulls Housing Finance Ltd NCD SR I-010 (MD 27/03/2020) 20 8.95% Bajaj Finance Limited NCD (MD 15/09/2020) 20 8.95% LIC Housing Finance Ltd NCD (MD 15/09/2020) 20 8.95% LIC Housing Finance Ltd NCD (MD 15/09/2020) 20 8.95% LIC Housing Finance Ltd NCD (MD 15/09/2020) 20 8.95% LIC Housing Finance Ltd NCD (MD 15/09/2020) 20 8.49% NTPC Ltd Bonus NCD Part Redemption MD (25/03/2025) (Fv)	HDFC Ltd. ZCB (MD 15/01/2020) Series N-003	6.25
8.68% Grasim Industries Ltd. NCD (MD 02/02/2020) 8.68% LIC Housing Finance Ltd. NCD (MD 30/03/2020) 3.8.97% Tata Sons Ltd. NCD (MD 15/07/2020) 3.6.5% Larsen & Tubro Ltd. Reset 8.95% (MD 26/05/2020) 7.93% Power Grid Corporation NCD (MD 20/05/2020) [D] 9.30% Power Grid Corporation NCD (MD 20/05/2020) [D] 9.30% Power Grid Corpn. Of India Ltd. NCD (MD 28/06/2020) Rural Electrification Corpn Ltd ZCB (MD 15/12/2020) 18.99% Tata Sons Ltd. NCD (MD 07/06/2020) 18.78% NTPC Ltd NCD (MD 09/03/2020) 18.75% Reliance Industries Ltd NCD (MD 07/05/2020) 18.75% Reliance Industries Ltd NCD (MD 07/05/2020) 18.95% Blajaj Finance Ltd NCD (MD 10/04/2020) 18.95% Blajaj Finance Limited NCD (MD 15/09/2020) 18.95% LIC Housing Finance Ltd NCD (MD 15/09/2020) 19.95% LIC Housing Finance Ltd NCD (MD 15/09/2020)	8.18% NABARD NCD (MD 10/02/2020)	5.68
8.68% LIC Housing Finance Ltd. NCD (MD 30/03/2020) 8.97% Tata Sons Ltd. NCD (MD 15/07/2020) 8.65% Larsen & Tubro Ltd. Reset 8.95% (MD 26/05/2020) 9.30% Power Grid Corporation NCD (MD 20/05/2020) [D] 9.30% Power Grid Corpon. Of India Ltd. NCD (MD 28/06/2020) Rural Electrification Corpn Ltd ZCB (MD 15/12/2020) 8.99% Tata Sons Ltd. NCD (MD 07/06/2020) 8.79% NTPC Ltd NCD (MD 09/03/2020) 8.75% Reliance Industries Ltd NCD (MD 07/05/2020) 8.75% Reliance Industries Ltd NCD (MD 07/05/2020) 8.50% Indiabults Housing Finance Ltd NCD SR I-010 (MD 27/03/2020) 8.95% Bajaj Finance Limited NCD (MD 10/04/2020) 8.95% LIC Housing Finance Ltd NCD (MD 15/09/2020) 8.49% NTPC Ltd Bonus NCD Part Redemption MD (25/03/2025) (Fv)	8.37% NABARD NCD (MD 22/06/2020) 16C	4.03
8.97% Tata Sons Ltd. NCD (MD 15/07/2020) 8.65% Larsen & Tubro Ltd. Reset 8.95% (MD 26/05/2020) 7.93% Power Grid Corporation NCD (MD 20/05/2020) [D] 9.30% Power Grid Corpon. Of India Ltd. NCD (MD 28/06/2020) Rural Electrification Corpon Ltd ZCB (MD 15/12/2020) 1 8.99% Tata Sons Ltd. NCD (MD 07/06/2020) 1 8.78% NTPC Ltd NCD (MD 09/03/2020) 1 8.75% Reliance Industries Ltd NCD (MD 07/05/2020) 1 8.75% Reliance Industries Ltd NCD (MD 07/05/2020) 1 8.50% Indiabulls Housing Finance Ltd NCD SR I-010 (MD 27/03/2020) 1 8.95% Bajaj Finance Limited NCD (MD 10/04/2020) 1 8.95% Bajaj Finance Limited NCD (MD 15/09/2020) 1 8.95% LIC Housing Finance Ltd NCD (MD 15/09/2020) 1 8.95% LIC Housing Finance Ltd NCD (MD 15/09/2020) 1 8.95% LIC Housing Finance Ltd NCD (MD 15/09/2020) 1 8.95% NPC Ltd Bonus NCD Part Redemption MD (25/03/2025) (Fv)	8.68% Grasim Industries Ltd. NCD (MD 02/02/2020)	3.77
8.65% Larsen & Tubro Ltd. Reset 8.95% (MD 26/05/2020) 7.93% Power Grid Corporation NCD (MD 20/05/2020) [D] 9.30% Power Grid Corpon. Of India Ltd. NCD (MD 28/06/2020) Rural Electrification Corpn Ltd ZCB (MD 15/12/2020) 8.99% Tata Sons Ltd. NCD (MD 07/06/2020) 1.8.78% NTPC Ltd NCD (MD 09/03/2020) 1.8.75% Reliance Industries Ltd NCD (MD 07/05/2020) 8.75% Reliance Industries Ltd NCD (MD 07/05/2020) 8.50% Indiabulls Housing Finance Ltd NCD SR I-010 (MD 27/03/2020) 8.95% Bajaj Finance Limited NCD (MD 15/09/2020) 8.95% LIC Housing Finance Ltd NCD (MD 15/09/2020) 8.49% NTPC Ltd Bonus NCD Part Redemption MD (25/03/2025) (Fv)	8.68% LIC Housing Finance Ltd. NCD (MD 30/03/2020)	3.52
(MD 26/05/2020) 7.93% Power Grid Corporation NCD (MD 20/05/2020) [D] 3.30% Power Grid Corpo. Of India Ltd. NCD (MD 28/06/2020) Rural Electrification Corpn Ltd ZCB (MD 15/12/2020) 8.99% Tata Sons Ltd. NCD (MD 07/06/2020) 1.8.78% NTPC Ltd NCD (MD 09/03/2020) 1.5.55% IRFC NCD (MD 03/02/2020) 1.7.55% Reliance Industries Ltd NCD (MD 07/05/2020) 1.5.55% Indiabulls Housing Finance Ltd NCD SR I-010 (MD 27/03/2020) 1.5.95% Bajaj Finance Limited NCD (MD 10/04/2020) 1.5.95% LIC Housing Finance Ltd NCD (MD 15/09/2020)	8.97% Tata Sons Ltd. NCD (MD 15/07/2020)	3.45
9.30% Power Grid Corpn. Of India Ltd. NCD (MD 28/06/2020) Rural Electrification Corpn Ltd ZCB (MD 15/12/2020) 8.99% Tata Sons Ltd. NCD (MD 07/06/2020) 18.79% NTPC Ltd NCD (MD 09/03/2020) 18.55% IRFC NCD (MD 03/02/2020) 18.75% Reliance Industries Ltd NCD (MD 07/05/2020) 18.75% Reliance Industries Ltd NCD (MD 07/05/2020) 18.50% Indiabults Housing Finance Ltd NCD SR I-010 (MD 27/03/2020) 18.95% Bajaj Finance Limited NCD (MD 10/04/2020) 18.95% LIC Housing Finance Ltd NCD (MD 15/09/2020) 18.95% LIC Housing Finance Ltd NCD (MD 15/09/2020) 18.49% NTPC Ltd Bonus NCD Part Redemption MD (25/03/2025) (Fv)		3.44
(MD 28/06/2020) Rural Electrification Corpn Ltd ZCB (MD 15/12/2020) 8.99% Tata Sons Ltd. NCD (MD 07/06/2020) 1.875% NTPC Ltd NCD (MD 09/03/2020) 1.8.75% RFC NCD (MD 03/02/2020) 1.8.75% Reliance Industries Ltd NCD (MD 07/05/2020) 1.8.50% Indiabulls Housing Finance Ltd NCD SR I-010 (MD 27/03/2020) 1.9.95% Bajaj Finance Limited NCD (MD 10/04/2020) 1.9.95% LIC Housing Finance Ltd NCD (MD 15/09/2020)	7.93% Power Grid Corporation NCD (MD 20/05/2020) [D]	3.39
Rural Electrification Corpn Ltd ZCB (MD 15/12/2020) 18.99% Tata Sons Ltd. NCD (MD 07/06/2020) 18.789% NTPC Ltd NCD (MD 09/03/2020) 18.559% IRFC NCD (MD 03/02/2020) 18.559% IRFC NCD (MD 03/02/2020) 18.759% Reliance Industries Ltd NCD (MD 07/05/2020) 18.509% Indiabulls Housing Finance Ltd NCD SR I-010 (MD 27/03/2020) 18.595% Bajaj Finance Limited NCD (MD 10/04/2020) 18.959% LIC Housing Finance Ltd NCD (MD 15/09/2020) 18.499% NTPC Ltd Bonus NCD Part Redemption MD (25/03/2025) (Fv) 17.500 (MD 15/09/2020) 18.509% NTPC Ltd Bonus NCD Part Redemption MD (25/03/2025) (Fv) 17.500 (MD 15/09/2020) 17.500 (MD 15/09/2020) 17.500 (MD 15/09/2020) 18.509% NTPC Ltd Bonus NCD Part Redemption MD (25/03/2025) (Fv)	·	2.31
8.99% Tata Sons Ltd. NCD (MD 07/06/2020) 8.78% NTPC Ltd NCD (MD 09/03/2020) 1.8.55% IRFC NCD (MD 03/02/2020) 1.8.75% Reliance Industries Ltd NCD (MD 07/05/2020) 8.50% Indiabulls Housing Finance Ltd NCD SR I-010 (MD 27/03/2020) 8.95% Bajaj Finance Limited NCD (MD 10/04/2020) 8.95% LIC Housing Finance Ltd NCD (MD 15/09/2020) 8.49% NTPC Ltd Bonus NCD Part Redemption MD (25/03/2025) (Fv)		1.31
8.55% IRFC NCD (MD 03/02/2020) 8.75% Reliance Industries Ltd NCD (MD 07/05/2020) 8.50% Indiabults Housing Finance Ltd NCD SR I-010 (MD 27/03/2020) 8.95% Bajaj Finance Limited NCD (MD 10/04/2020) 8.95% Bajaj Finance Limited NCD (MD 15/09/2020) 8.95% LIC Housing Finance Ltd NCD (MD 15/09/2020) 8.49% NTPC Ltd Bonus NCD Part Redemption MD (25/03/2025) (Fv)		1.15
8.75% Reliance Industries Ltd NCD (MD 07/05/2020) 8.50% Indiabulls Housing Finance Ltd NCD SR I-010 (MD 27/03/2020) 8.95% Bajaj Finance Limited NCD (MD 10/04/2020) 8.95% LIC Housing Finance Ltd NCD (MD 15/09/2020) 8.49% NTPC Ltd Bonus NCD Part Redemption MD (25/03/2025) (Fv)	8.78% NTPC Ltd NCD (MD 09/03/2020)	1.15
8.50% Indiabulls Housing Finance Ltd NCD SR I-010 (MD 27/03/2020) 8.95% Bajaj Finance Limited NCD (MD 10/04/2020) 8.95% LIC Housing Finance Ltd NCD (MD 15/09/2020) 8.49% NTPC Ltd Bonus NCD Part Redemption MD (25/03/2025) (Fv)	8.55% IRFC NCD (MD 03/02/2020)	1.14
(MD 27/03/2020) 8.95% Bajaj Finance Limited NCD (MD 10/04/2020) 8.95% LIC Housing Finance Ltd NCD (MD 15/09/2020) 8.49% NTPC Ltd Bonus NCD Part Redemption MD (25/03/2025) (Fv)	8.75% Reliance Industries Ltd NCD (MD 07/05/2020)	0.92
8.95% LIC Housing Finance Ltd NCD (MD 15/09/2020) C 8.49% NTPC Ltd Bonus NCD Part Redemption MD (25/03/2025) (Fv)	_	0.91
8.49% NTPC Ltd Bonus NCD Part Redemption MD (25/03/2025) (Fv)	8.95% Bajaj Finance Limited NCD (MD 10/04/2020)	0.46
(25/03/2025) (Fv)	8.95% LIC Housing Finance Ltd NCD (MD 15/09/2020)	0.23
Faulty 6		0.14
Equity	Equity	41.93

Equity	41.93
HDFC Bank Limited	4.53
Reliance Industries Limited	4.06
ITC Limited	3.33
Housing Development Finance Corporation	3.23
Infosys Limited	3.10
Tata Consultancy Services Limited	2.46
ICICI Bank Limited	1.72
Kotak Mahindra Bank Limited	1.63
Larsen & Toubro Limited	1.61
Mahindra & Mahindra Limited	1.43
Sun Pharmaceuticals Industries Limited	1.28
Hindustan Unilever Limited	1.18
Maruti Suzuki India Limited	1.06
NTPC Limited	1.06
IndusInd Bank Limited	1.04
State Bank of India	0.98
Bharti Airtel Limited	0.93
Grasim Industries Limited	0.80
Asian Paints Limited	0.75
Zee Entertainment Enterprises Limited	0.70
GAIL (India) Limited	0.68
HCL Technologies Limited	0.67
Dr Reddy Laboratories	0.62
Bajaj Finance Limited	0.54

0.000/ C D FD 0TD C (MD 12/02/2020)	
MMI, Deposits, CBLO & Others	9.30
Hero Motocorp Limited	0.11
Pref Share	0.17
6% Zee Entertainment Enterprises Ltd Cum Red Non Con	0.17
Lakshmi Vilas Bank Limited	0.39
Ambuja Cements Limited	0.41
Lupin Limited	0.46
Bajaj Auto Limited	0.49
Oil And Natural Gas Corporation Limited	0.50

MMI, Deposits, CBLO & Others	9.30
9.00% Corp Bank FD QTR Comp (MD 12/02/2020)	3.44
(F.V. 5Cr) HDFC Liquid Fund-Growth	1.15
Kotak Liquid Regular Plan Growth	1.06
Cash & Cash Equivalent	3.65

i tatilialli Advalltage i alla	
Government Securities	15.74
8.12% GOI 2020 (MD 10/12/2020)	12.22
7.80% GOI (MD 03/05/2020)	1.59
8.43% State Developement -Kerala 2020	0.77
(MD 10/11/2020)	0.77
8.42% State Developement -Andhra Pradesh 2020	0.77
(MD 25/08/2020)	0.77
8.27% GOI 2020 (MD 09/06/2020)	0.39

8.27% GOI 2020 (MD 09/06/2020)	0.39
Corporate Debt	44.64
8.93% Power Grid Corporation Of India Ltd NCD (MD 20/10/2020)	3.84
8.85% Power Grid Corpn. Of India Ltd. NCD	
(MD 19/10/2020)	3.83
8.78% Power Finance Corpn. Ltd. NCD (MD 15/11/2020)	3.83
8.67% LIC Housing Finance Ltd. NCD (MD 26/08/2020)	3.82
8.40% Larsen & Toubro Ltd NCD (MD 24/09/2020)	3.80
Rural Electrification Corpn Ltd ZCB (MD 15/12/2020)	3.45
8.35% LIC Housing Finance Ltd. NCD (MD 23/10/2020)	3.34
7.50% ICICI Home Finance Company Ltd NCD	3.00
(MD 26/06/2020)	
8.88% LIC Housing Finance Ltd. NCD (MD 13/10/2020)	2.30
8.18% NTPC Ltd NCD (MD 31/12/2020)-Series 58	2.27
8.49% NHPC Ltd NCD (MD 26/11/2020) (Sr S1)	1.98
8.80% Rural Electrification Corporation Limited NCD	1.53
(MD 25/10/2020)	
6.95% Reliance Industries Ltd NCD (MD 14/12/2020)	1.48
HDFC Ltd. ZCB (MD 15/01/2020) Series N-003	1.04
7.68% Fullerton India Credit Co. Ltd. NCD (MD 14/08/2020) SR	0.83
9.10% Tata Sons Ltd. NCD (MD 06/09/2020)	0.77
8.95% HDFC Ltd. NCD MD (19/10/2020)	0.77
8.50% NHPC Ltd NCD SR-T STRRP B (MD 14/07/2020)	0.76
8.95% LIC Housing Finance Ltd NCD (MD 15/09/2020)	0.52
7.17%Reliance Industries Ltd NCD Ppd Series-D	
(MD 08/11/2022)	0.29
8.37% NABARD NCD (MD 22/06/2020) 16C	0.24
9.15% Larsen & Toubro Ltd NCD (MD 05/01/2019)	0.17
9.20% Power Grid Corpn. Of India Ltd. NCD	0.15
(MD 12/03/2020)	0.13
8.80% Larsen & Toubro Ltd NCD (MD 13/04/2020)	0.15
8.49% NTPC Ltd Bonus NCD Part Redemption MD	0.13
(25/03/2025) (FV)	
9.90 HDFC Ltd. NCD (MD 10/06/2021)	0.11
8.50% IRFC NCD (MD 22/06/2020)	0.11
8.55% Tata Sons Ltd. NCD (MD 31/08/2020)	0.05
8.36% Power Finance Corpn. Ltd. NCD (MD 04/09/2020)	0.05
8.75% Reliance Industries Ltd NCD (MD 07/05/2020)	0.03
E-mile-	2/ 25

Equity	34.35
HDFC Bank Limited	3.70
Reliance Industries Limited	3.40
Infosys Limited	2.79
ITC Limited	2.77
Housing Development Finance Corporation	2.35
Tata Consultancy Services Limited	1.99
Kotak Mahindra Bank Limited	1.55
ICICI Bank Limited	1.44
Larsen & Toubro Limited	1.35
Mahindra & Mahindra Limited	1.20
Sun Pharmaceuticals Industries Limited	1.08
Maruti Suzuki India Limited	0.88
NTPC Limited	0.85
State Bank of India	0.82
Bharti Airtel Limited	0.68

Annexure as on 30th Septembel	r Zu
Grasim Industries Limited	0.6
Bajaj Auto Limited	0.6
Asian Paints Limited	0.6
Zee Entertainment Enterprises Limited	0.5
GAIL (India) Limited	0.5
Lupin Limited	0.5
HCL Technologies Limited	0.5
Hindustan Unilever Limited	0.5
Dr Reddy Laboratories	0.5
IndusInd Bank Limited	0.4
Oil And Natural Gas Corporation Limited	0.4
Bajaj Finance Limited	0.4
Ambuja Cements Limited	0.3
Lakshmi Vilas Bank Limited	0.3
Hero Motocorp Limited	0.0
6% Zee Entertainment Enterprises Ltd Cum Red Non Con Pref Share	0.0
MMI, Deposits, CBLO & Others	5.2
HDFC Liquid Fund-Growth	0.7
Kotak Liquid Regular Plan Growth	0.6
SBI Liquid Fund - Regular Plan - Growth	0.6
Cash & Cash Equivalent	3.2
Titanium 1 Fund	
Government Securities	4.3
7.80% GOI (MD 03/05/2020)	4.3
Corporate Debt	26.
9.25% Power Grid Corporation NCD (MD 26/12/2019)	8.4
8.70% Power Finance Corpn Ltd NCD (MD 15/01/2020)	4.6
9.40% HDFC Ltd NCD (MD 26/08/2019) Put 26/08/2016 Series M -	4.2
8.76% Power Finance Corpn. Ltd. NCD (MD 07/11/2019)	3.7
8.55% Tata Sons Ltd. NCD (MD 31/08/2020)	3.7

8.55% Tata Sons Ltd. NCD (MD 31/08/2020)	3.78
8.37% NABARD NCD (MD 22/06/2020) 16C	2.09
Equity	55.74
Reliance Industries Limited	5.66
HDFC Bank Limited	4.98
ITC Limited	4.62
Infosys Limited	4.41
Housing Development Finance Corporation	4.18
Tata Consultancy Services Limited	3.36
ICICI Bank Limited	2.39
Kotak Mahindra Bank Limited	2.25
Larsen & Toubro Limited	2.25
Mahindra & Mahindra Limited	1.99
Sun Pharmaceuticals Industries Limited	1.78
Maruti Suzuki India Limited	1.49
Hindustan Unilever Limited	1.45
NTPC Limited	1.41
State Bank of India	1.36
Bharti Airtel Limited	1.25
Grasim Industries Limited	1.15
Asian Paints Limited	1.05
GAIL (India) Limited	1.00
IndusInd Bank Limited	0.99
Zee Entertainment Enterprises Limited	0.98
HCL Technologies Limited	0.93
Dr Reddy Laboratories	0.87
Bajaj Finance Limited	0.75
Oil And Natural Gas Corporation Limited	0.69
Bajaj Auto Limited	0.61
Lupin Limited	0.58
Ambuia Cements Limited	0.56
Lakshmi Vilas Bank Limited	0.45
6% Zee Entertainment Enterprises Ltd Cum Red Non Con	
Pref Share	0.17
Hero Motocorp Limited	0.15
MMI, Deposits, CBLO & Others	12.96
CBLO - 01 Oct 2018	3.41
Aditya Birla Sun Life Liquid Fund - Growth	1.69
CDI Lieurid Fund Demules Dies Counth	1.00

Cash & Cash Equivalent	2.81
Titanium 2 Fund	
Government Securities	19.42

1.69

1.69

1.69

SBI Liquid Fund - Regular Plan - Growth

Kotak Liquid Regular Plan Growth

HDFC Liquid Fund-Growth

8.27% GOI 2020 (MD 09/06/2020) 7.80% GOI (MD 03/05/2020)	16.2
Corporate Debt 8.49% NHPC Ltd NCD (MD 26/11/2020) (SR S1)	8.0
8.37% NABARD NCD (MD 22/06/2020) 16C	6.40
Equity	60.8
Reliance Industries Limited	6.1
HDFC Bank Limited	5.39
ITC Limited	4.98
Housing Development Finance Corporation	4.9
Infosys Limited Tata Consultancy Services Limited	4.80
ICICI Bank Limited	2.59
Kotak Mahindra Bank Limited	2.45
Larsen & Toubro Limited	2.44
Mahindra & Mahindra Limited Sun Pharmaceuticals Industries Limited	2.16
Maruti Suzuki India Limited	1.66
Hindustan Unilever Limited	1.57
NTPC Limited	1.55
State Bank of India	1.46
Bharti Airtel Limited Grasim Industries Limited	1.37
Asian Paints Limited	1.13
IndusInd Bank Limited	1.09
Zee Entertainment Enterprises Limited	1.0
GAIL (India) Limited	1.0
HCL Technologies Limited Dr Reddy Laboratories	0.98
Bajaj Finance Limited	0.8
Oil And Natural Gas Corporation Limited	0.7
Bajaj Auto Limited	0.6
Lupin Limited	0.62
Ambuja Cements Limited	0.6
Lakshmi Vilas Bank Limited 6% Zee Entertainment Enterprises Ltd Cum Red Non Con	0.49
Pref Share	0.19
Hero Motocorp Limited	0.14
MMI, Deposits, CBLO & Others	5.3
SBI Liquid Fund - Regular Plan - Growth	1.69
Aditya Birla Sun Life Liquid Fund - Growth Cash & Cash Equivalent	1.6° 2.02
	2.01
Titanium 3 Fund	
Government Securities	11.0
8.27% GOI 2020 (MD 09/06/2020)	
8.27% GOI 2020 (MD 09/06/2020)	11.0
8.27% GOI 2020 (MD 09/06/2020) Corporate Debt	11.0
8.27% GOI 2020 (MD 09/06/2020) Corporate Debt 8.95% LIC Housing Finance Ltd NCD (MD 15/09/2020)	11.0 15.8 9.5
8.27% GOI 2020 (MD 09/06/2020) Corporate Debt 8.95% LIC Housing Finance Ltd NCD (MD 15/09/2020) 8.37% NABARD NCD (MD 22/06/2020) 16C	11.0 15.8 9.57 6.32
8.27% GOI 2020 (MD 09/06/2020) Corporate Debt 8.95% LIC Housing Finance Ltd NCD (MD 15/09/2020) 8.37% NABARD NCD (MD 22/06/2020) 16C Equity	11.0 15.8 9.57 6.32 66.1
8.27% GOI 2020 (MD 09/06/2020) Corporate Debt 8.95% LIC Housing Finance Ltd NCD (MD 15/09/2020) 8.37% NABARD NCD (MD 22/06/2020) 16C Equity Reliance Industries Limited	11.0 15.8 9.5 6.3 66.1 6.7
8.27% GOI 2020 (MD 09/06/2020) Corporate Debt 8.95% LIC Housing Finance Ltd NCD (MD 15/09/2020) 8.37% NABARD NCD (MD 22/06/2020) 16C Equity Reliance Industries Limited HDFC Bank Limited	11.0 15.8 9.5: 6.3: 66.1 5.9:
8.27% GOI 2020 (MD 09/06/2020) Corporate Debt 8.95% LIC Housing Finance Ltd NCD (MD 15/09/2020) 8.37% NABARD NCD (MD 22/06/2020) 16C Equity Reliance Industries Limited HDFC Bank Limited HTC Limited Housing Development Finance Corporation	11.0 15.8 9.5 6.3 66.1 6.7 5.99 5.5 5.3
8.27% GOI 2020 (MD 09/06/2020) Corporate Debt 8.95% LIC Housing Finance Ltd NCD (MD 15/09/2020) 8.37% NABARD NCD (MD 22/06/2020) 16C Equity Reliance Industries Limited HDFC Bank Limited ITC Limited Housing Development Finance Corporation Infosys Limited	11.0 15.8 9.5 63.3 66.1 6.77 5.99 5.54 5.38
8.27% GOI 2020 (MD 09/06/2020) Corporate Debt 8.95% LIC Housing Finance Ltd NCD (MD 15/09/2020) 8.37% NABARD NCD (MD 22/06/2020) 16C Equity Reliance Industries Limited HDFC Bank Limited ITC Limited Housing Development Finance Corporation Infosys Limited Tata Consultancy Services Limited	11.0 15.8 9.5 6.3 66.1 6.7 5.9 5.5 5.3 5.11 3.9
8.27% GOI 2020 (MD 09/06/2020) Corporate Debt 8.95% LIC Housing Finance Ltd NCD (MD 15/09/2020) 8.37% NABARD NCD (MD 22/06/2020) 16C Equity Reliance Industries Limited HDFC Bank Limited ITC Limited Housing Development Finance Corporation Infosys Limited Tata Consultancy Services Limited ICICI Bank Limited	11.0 15.8 9.5: 6.3: 66.1 6.7: 5.9: 5.5: 5.3: 5.11 3.9: 2.8:
8.27% GOI 2020 (MD 09/06/2020) Corporate Debt 8.95% LIC Housing Finance Ltd NCD (MD 15/09/2020) 8.37% NABARD NCD (MD 22/06/2020) 16C Equity Reliance Industries Limited HDFC Bank Limited HDFC Bank Limited Housing Development Finance Corporation Infosys Limited Tata Consultancy Services Limited ICICI Bank Limited Larsen & Toubro Limited Kotak Mahindra Bank Limited	11.0 15.8 9.5 6.3 66.1 6.7 5.9 5.5 5.3 5.1 3.9 2.8 2.6 2.5
8.27% GOI 2020 (MD 09/06/2020) Corporate Debt 8.95% LIC Housing Finance Ltd NCD (MD 15/09/2020) 8.37% NABARD NCD (MD 22/06/2020) 16C Equity Reliance Industries Limited HDFC Bank Limited ITC Limited Housing Development Finance Corporation Infosys Limited Tata Consultancy Services Limited ICICI Bank Limited LICIE Bank Limited Kotak Mahindra Bank Limited Mahindra & Mahindra Limited	11.0 15.8 9.5 6.3 66.1 6.7 5.9 5.5 5.3 5.1 3.9 2.8 2.6 2.5 2.3
8.27% GOI 2020 (MD 09/06/2020) Corporate Debt 8.95% LIC Housing Finance Ltd NCD (MD 15/09/2020) 8.37% NABARD NCD (MD 22/06/2020) 16C Equity Reliance Industries Limited HDFC Bank Limited ITC Limited Housing Development Finance Corporation Infosys Limited Tata Consultancy Services Limited ICICI Bank Limited LICICI Bank Limited Larsen & Toubro Limited Kotak Mahindra Bank Limited Mahindra & Mahindra Limited Sun Pharmaceuticals Industries Limited	11.0 15.8 9.5; 6.3; 66.1 6.7; 5.9; 5.5; 5.3; 5.1; 3.9; 2.8; 2.6; 2.3; 2.1;
8.27% GOI 2020 (MD 09/06/2020) Corporate Debt 8.95% LIC Housing Finance Ltd NCD (MD 15/09/2020) 8.37% NABARD NCD (MD 22/06/2020) 16C Equity Reliance Industries Limited HDFC Bank Limited HDFC Bank Limited ITC Limited Housing Development Finance Corporation Infosys Limited Tata Consultancy Services Limited ICICI Bank Limited Larsen & Toubro Limited Kotak Mahindra Bank Limited Mahindra & Mahindra Limited Sun Pharmaceuticals Industries Limited Hindustan Unilever Limited	11.0 15.8 9.5; 6.3; 66.1; 5.9; 5.5; 5.1; 3.9; 2.8; 2.5; 2.3; 2.1; 1.7;
8.27% GOI 2020 (MD 09/06/2020) Corporate Debt 8.95% LIC Housing Finance Ltd NCD (MD 15/09/2020) 8.37% NABARD NCD (MD 22/06/2020) 16C Equity Reliance Industries Limited HDFC Bank Limited HOLISH Development Finance Corporation Infosys Limited Tata Consultancy Services Limited LICICI Bank Limited Larsen & Toubro Limited Kotak Mahindra Bank Limited Mahindra & Mahindra Limited Sun Pharmaceuticals Industries Limited Hindustan Unilever Limited NTPC Limited	11.00 15.8 9.57 6.32 66.1 6.77 5.99 5.54 3.90 2.89 2.69 2.38 2.13 1.79
8.27% GOI 2020 (MD 09/06/2020) Corporate Debt 8.95% LIC Housing Finance Ltd NCD (MD 15/09/2020) 8.37% NABARD NCD (MD 22/06/2020) 16C Equity Reliance Industries Limited HDFC Bank Limited HTC Limited Housing Development Finance Corporation Infosys Limited Tata Consultancy Services Limited ICICI Bank Limited Larsen & Toubro Limited Kotak Mahindra Bank Limited Mahindra & Mahindra Limited Sun Pharmaceuticals Industries Limited Hindustan Unilever Limited MTPC Limited Maruti Suzuki India Limited	11.0 15.8 9.57 6.32 66.1 6.77 5.99 5.54 2.81 2.66 2.59 2.38 2.11 1.79 1.68 1.64
8.27% GOI 2020 (MD 09/06/2020) Corporate Debt 8.95% LIC Housing Finance Ltd NCD (MD 15/09/2020) 8.37% NABARD NCD (MD 22/06/2020) 16C Equity Reliance Industries Limited HDFC Bank Limited HDFC Bank Limited HOUSING Development Finance Corporation Infosys Limited Tata Consultancy Services Limited ICICI Bank Limited Larsen & Toubro Limited Kotak Mahindra Bank Limited Mahindra & Mahindra Limited Sun Pharmaceuticals Industries Limited Hindustan Unilever Limited NTPC Limited Maruti Suzuki India Limited Maruti Suzuki India Limited Bharti Airtel Limited State Bank of India	11.0.15.E.
8.27% GOI 2020 (MD 09/06/2020) Corporate Debt 8.95% LIC Housing Finance Ltd NCD (MD 15/09/2020) 8.37% NABARD NCD (MD 22/06/2020) 16C Equity Reliance Industries Limited HDFC Bank Limited HDFC Bank Limited HOUSING Development Finance Corporation Infosys Limited Tata Consultancy Services Limited ICICI Bank Limited LICICI Bank Limited Kotak Mahindra Bank Limited Mahindra & Mahindra Limited Sun Pharmaceuticals Industries Limited Hindustan Unilever Limited NTPC Limited Maruti Suzuki India Limited Bharti Airtel Limited State Bank of India Grasim Industries Limited	11.0.15.E.
8.27% GOI 2020 (MD 09/06/2020) Corporate Debt 8.95% LIC Housing Finance Ltd NCD (MD 15/09/2020) 8.37% NABARD NCD (MD 22/06/2020) 16C Equity Reliance Industries Limited HDFC Bank Limited HDFC Bank Limited HOUSING Development Finance Corporation Infosys Limited Tata Consultancy Services Limited ICICI Bank Limited Larsen & Toubro Limited Kotak Mahindra Bank Limited Mahindra & Mahindra Limited Sun Pharmaceuticals Industries Limited HINDUSTAN United MARUTI Suzuki India Limited Maruti Suzuki India Limited Bharti Airtel Limited State Bank of India Grasim Industries Limited Asian Paints Limited	11.0.15.E.
8.27% GOI 2020 (MD 09/06/2020) Corporate Debt 8.95% LIC Housing Finance Ltd NCD (MD 15/09/2020) 8.37% NABARD NCD (MD 22/06/2020) 16C Equity Reliance Industries Limited HDFC Bank Limited HDFC Bank Limited HOUSING Development Finance Corporation Infosys Limited Tata Consultancy Services Limited (ICICI Bank Limited LICICI Bank Limited Kotak Mahindra Bank Limited Mahindra & Mahindra Limited Sun Pharmaceuticals Industries Limited HINDUSTRIAN HOUSEN	11.0.15.E.
8.27% GOI 2020 (MD 09/06/2020) Corporate Debt 8.95% LIC Housing Finance Ltd NCD (MD 15/09/2020) 8.37% NABARD NCD (MD 22/06/2020) 16C Equity Reliance Industries Limited HDFC Bank Limited ITC Limited Housing Development Finance Corporation Infosys Limited Tata Consultancy Services Limited ICICI Bank Limited Larsen & Toubro Limited Kotak Mahindra Bank Limited Mahindra & Mahindra Limited Sun Pharmaceuticals Industries Limited Hindustan Unilever Limited MTPC Limited Maruti Suzuki India Limited Bharti Airtel Limited State Bank of India Grasim Industries Limited Asian Paints Limited GAlL (India) Limited IndusInd Bank Limited IndusInd Bank Limited IndusInd Bank Limited	11.0.11.11.11.11.11.11.11.11.11.11.11.11
8.27% GOI 2020 (MD 09/06/2020) Corporate Debt 8.95% LIC Housing Finance Ltd NCD (MD 15/09/2020) 8.37% NABARD NCD (MD 22/06/2020) 16C Equity Reliance Industries Limited HDFC Bank Limited HDFC Bank Limited HOUSING Development Finance Corporation Infosys Limited Tata Consultancy Services Limited ICICI Bank Limited Larsen & Toubro Limited Kotak Mahindra Bank Limited Mahindra & Mahindra Limited Sun Pharmaceuticals Industries Limited Hindustan Unilever Limited NTPC Limited Maruti Suzuki India Limited Maruti Suzuki India Limited Bharti Airtel Limited State Bank of India Grasim Industries Limited GAIL (India) Limited GAIL (India) Limited IndusInd Bank Limited IndusInd Bank Limited IndusInd Bank Limited	11.0.15.E.
8.27% GOI 2020 (MD 09/06/2020) Corporate Debt 8.95% LIC Housing Finance Ltd NCD (MD 15/09/2020) 8.37% NABARD NCD (MD 22/06/2020) 16C	11.0.11.11.11.11.11.11.11.11.11.11.11.11

	(%)
Bajaj Auto Limited	0.76
Lupin Limited	0.68
Ambuja Cements Limited Lakshmi Vilas Bank Limited	0.65
Hero Motocorp Limited	0.19
6% Zee Entertainment Enterprises Ltd Cum Red Non Con	
Pref Share	0.15
MMI, Deposits, CBLO & Others	6.95
SBI Liquid Fund - Regular Plan - Growth	2.37
Kotak Liquid Regular Plan Growth	1.81
Aditya Birla Sun Life Liquid Fund - Growth	0.80
Cash & Cash Equivalent	1.97
Foresight Fund - SP	
Government Securities	8.79
7.80% GOI (MD 11/04/2021)	4.69
8.79% GOI 2021 (MD 08/11/2021)	2.57
8.66% State Developement -Andhra Pradesh 2021	1.54
(MD 06/07/2021)	
Corporate Debt	51.68
9.36% Power Finance Corpn. Ltd. NCD (MD 01/08/2021)	7.70
8.54% NHPC Ltd NCD (MD 26/11/2021) (SR S2) 8.44% Rural Electrification Corpn. Ltd. NCD	7.55
(MD 04/12/2021)	7.53
7.48% Benett Coleman & Co Ltd NCD (MD 26/04/2021)	7.38
8.93% Power Grid Corporation Of India Ltd NCD	6.86
(MD 20/10/2021 8.60% India Infradebt Ltd NCD (MD 08/01/2021) Series I	6.37
9.57% IRFC NCD (MD 31/05/2021)	4.66
9.15% Export Import Bank Of India NCD (MD 08/03/2021)	3.06
8.33% NTPC Ltd NCD (MD 24/02/2021)-Series 59	0.30
9.40% HDFC Ltd NCD (MD 26/08/2019) Put 26/08/2016	0.15
Series M - 8.49% NTPC Ltd Bonus NCD Part Redemption MD	
(25/03/2025) (FV)	0.10
Equity	30.22
Reliance Industries Limited	3.03
HDFC Bank Limited	2.81
Information and	
Infosys Limited	2.51
ITC Limited	2.31
ITC Limited Housing Development Finance Corporation	2.31 2.19
ITC Limited Housing Development Finance Corporation Tata Consultancy Services Limited	2.31 2.19 2.12
ITC Limited Housing Development Finance Corporation	2.31 2.19
ITC Limited Housing Development Finance Corporation Tata Consultancy Services Limited ICICI Bank Limited	2.31 2.19 2.12 1.51
ITC Limited Housing Development Finance Corporation Tata Consultancy Services Limited ICICI Bank Limited Mahindra & Mahindra Limited Larsen & Toubro Limited Maruti Suzuki India Limited	2.31 2.19 2.12 1.51 1.26 1.03 0.93
ITC Limited Housing Development Finance Corporation Tata Consultancy Services Limited ICICI Bank Limited Mahindra & Mahindra Limited Larsen & Toubro Limited Maruti Suzuki India Limited State Bank of India	2.31 2.19 2.12 1.51 1.26 1.03 0.93 0.86
ITC Limited Housing Development Finance Corporation Tata Consultancy Services Limited ICICI Bank Limited Mahindra & Mahindra Limited Larsen & Toubro Limited Maruti Suzuki India Limited State Bank of India Kotak Mahindra Bank Limited	2.31 2.19 2.12 1.51 1.26 1.03 0.93 0.86 0.81
ITC Limited Housing Development Finance Corporation Tata Consultancy Services Limited ICICI Bank Limited Mahindra & Mahindra Limited Larsen & Toubro Limited Maruti Suzuki India Limited State Bank of India Kotak Mahindra Bank Limited Grasim Industries Limited	2.31 2.19 2.12 1.51 1.26 1.03 0.93 0.86 0.81 0.67
ITC Limited Housing Development Finance Corporation Tata Consultancy Services Limited ICICI Bank Limited Mahindra & Mahindra Limited Larsen & Toubro Limited Maruti Suzuki India Limited State Bank of India Kotak Mahindra Bank Limited	2.31 2.19 2.12 1.51 1.26 1.03 0.93 0.86 0.81
ITC Limited Housing Development Finance Corporation Tata Consultancy Services Limited ICICI Bank Limited Mahindra & Mahindra Limited Larsen & Toubro Limited Maruti Suzuki India Limited State Bank of India Kotak Mahindra Bank Limited Grasim Industries Limited Hindustan Unilever Limited	2.31 2.19 2.12 1.51 1.26 1.03 0.93 0.86 0.81 0.67
ITC Limited Housing Development Finance Corporation Tata Consultancy Services Limited ICICI Bank Limited Mahindra & Mahindra Limited Larsen & Toubro Limited Maruti Suzuki India Limited State Bank of India Kotak Mahindra Bank Limited Grasim Industries Limited Hindustan Unilever Limited Sun Pharmaceuticals Industries Limited Bajaj Auto Limited Asian Paints Limited	2.31 2.19 2.12 1.51 1.26 1.03 0.93 0.86 0.81 0.67 0.67 0.66 0.63
ITC Limited Housing Development Finance Corporation Tata Consultancy Services Limited ICICI Bank Limited Mahindra & Mahindra Limited Larsen & Toubro Limited Maruti Suzuki India Limited State Bank of India Kotak Mahindra Bank Limited Grasim Industries Limited Hindustan Unilever Limited Sun Pharmaceuticals Industries Limited Bajaj Auto Limited Asian Paints Limited NTPC Limited	2.31 2.19 2.12 1.51 1.26 1.03 0.93 0.86 0.81 0.67 0.67 0.66 0.63 0.62
ITC Limited Housing Development Finance Corporation Tata Consultancy Services Limited ICICI Bank Limited Mahindra & Mahindra Limited Larsen & Toubro Limited Maruti Suzuki India Limited State Bank of India Kotak Mahindra Bank Limited Grasim Industries Limited Hindustan Unilever Limited Sun Pharmaceuticals Industries Limited Bajaj Auto Limited NTPC Limited IndusInd Bank Limited	2.31 2.19 2.12 1.51 1.26 1.03 0.93 0.86 0.81 0.67 0.67 0.66 0.63 0.62 0.57
ITC Limited Housing Development Finance Corporation Tata Consultancy Services Limited ICICI Bank Limited Mahindra & Mahindra Limited Larsen & Toubro Limited Maruti Suzuki India Limited State Bank of India Kotak Mahindra Bank Limited Grasim Industries Limited Hindustan Unilever Limited Sun Pharmaceuticals Industries Limited Bajaj Auto Limited Asian Paints Limited IndusInd Bank Limited In Reddy Laboratories	2.31 2.19 2.12 1.51 1.26 1.03 0.93 0.86 0.81 0.67 0.67 0.66 0.63 0.62 0.57
ITC Limited Housing Development Finance Corporation Tata Consultancy Services Limited ICICI Bank Limited Mahindra & Mahindra Limited Larsen & Toubro Limited Maruti Suzuki India Limited State Bank of India Kotak Mahindra Bank Limited Grasim Industries Limited Hindustan Unilever Limited Sun Pharmaceuticals Industries Limited Bajaj Auto Limited NTPC Limited IndusInd Bank Limited	2.31 2.19 2.12 1.51 1.26 1.03 0.93 0.86 0.81 0.67 0.67 0.66 0.63 0.62 0.57
ITC Limited Housing Development Finance Corporation Tata Consultancy Services Limited ICICI Bank Limited Mahindra & Mahindra Limited Larsen & Toubro Limited Maruti Suzuki India Limited State Bank of India Kotak Mahindra Bank Limited Grasim Industries Limited Hindustan Unilever Limited Sun Pharmaceuticals Industries Limited Bajaj Auto Limited Asian Paints Limited NTPC Limited IndusInd Bank Limited Dr Reddy Laboratories Oil And Natural Gas Corporation Limited Bajaj Finance Limited	2.31 2.19 2.12 1.51 1.26 1.03 0.93 0.86 0.81 0.67 0.66 0.63 0.62 0.57 0.53 0.53
ITC Limited Housing Development Finance Corporation Tata Consultancy Services Limited ICICI Bank Limited Mahindra & Mahindra Limited Larsen & Toubro Limited Maruti Suzuki India Limited State Bank of India Kotak Mahindra Bank Limited Grasim Industries Limited Hindustan Unilever Limited Sun Pharmaceuticals Industries Limited Bajaj Auto Limited Asian Paints Limited NTPC Limited IndusInd Bank Limited Dr Reddy Laboratories Oil And Natural Gas Corporation Limited Gall (India) Limited Bajaj Finance Limited	2.31 2.19 2.12 1.51 1.26 1.03 0.93 0.86 0.81 0.67 0.66 0.63 0.62 0.57 0.53 0.52 0.51
ITC Limited Housing Development Finance Corporation Tata Consultancy Services Limited ICICI Bank Limited Mahindra & Mahindra Limited Larsen & Toubro Limited Maruti Suzuki India Limited State Bank of India Kotak Mahindra Bank Limited Grasim Industries Limited Hindustan Unilever Limited Sun Pharmaceuticals Industries Limited Bajaj Auto Limited Asian Paints Limited IndusInd Bank Limited Dr Reddy Laboratories Oil And Natural Gas Corporation Limited GAIL (India) Limited Bajaj Finance Limited Bharti Airtel Limited Bharti Airtel Limited Ambuja Cements Limited	2.31 2.19 2.12 1.51 1.26 1.03 0.93 0.86 0.87 0.67 0.66 0.63 0.62 0.53 0.52 0.51 0.54 0.47
ITC Limited Housing Development Finance Corporation Tata Consultancy Services Limited ICICI Bank Limited Mahindra & Mahindra Limited Larsen & Toubro Limited Maruti Suzuki India Limited State Bank of India Kotak Mahindra Bank Limited Grasim Industries Limited Hindustan Unilever Limited Sun Pharmaceuticals Industries Limited Bajaj Auto Limited Asian Paints Limited NTPC Limited IndusInd Bank Limited Dr Reddy Laboratories Oil And Natural Gas Corporation Limited Bajaj Finance Limited Bajaj Finance Limited Bahati Airtel Limited Bahati Airtel Limited Ambuja Cements Limited Zee Entertainment Enterprises Limited	2.31 2.19 2.12 1.51 1.26 1.03 0.93 0.86 0.81 0.67 0.66 0.63 0.62 0.57 0.53 0.52 0.51 0.51 0.47
ITC Limited Housing Development Finance Corporation Tata Consultancy Services Limited ICICI Bank Limited Mahindra & Mahindra Limited Larsen & Toubro Limited Maruti Suzuki India Limited State Bank of India Kotak Mahindra Bank Limited Grasim Industries Limited Hindustan Unilever Limited Sun Pharmaceuticals Industries Limited Bajaj Auto Limited Asian Paints Limited IndusInd Bank Limited Dr Reddy Laboratories Oil And Natural Gas Corporation Limited GAIL (India) Limited Bajaj Finance Limited Bharti Airtel Limited Bharti Airtel Limited Ambuja Cements Limited	2.31 2.19 2.12 1.51 1.26 1.03 0.93 0.86 0.87 0.67 0.66 0.63 0.62 0.53 0.52 0.51 0.54 0.47
ITC Limited Housing Development Finance Corporation Tata Consultancy Services Limited ICICI Bank Limited Mahindra & Mahindra Limited Larsen & Toubro Limited Maruti Suzuki India Limited State Bank of India Kotak Mahindra Bank Limited Grasim Industries Limited Hindustan Unilever Limited Sun Pharmaceuticals Industries Limited Bajaj Auto Limited Asian Paints Limited NTPC Limited IndusInd Bank Limited Dr Reddy Laboratories Oil And Natural Gas Corporation Limited Bajaj Finance Limited Bahati Airtel Limited Bahati Airtel Limited Lupin Limited Lupin Limited Lakshmi Vilas Bank Limited HCL Technologies Limited HCL Technologies Limited HCL Technologies Limited	2.31 2.19 2.12 1.51 1.26 1.03 0.93 0.86 0.81 0.67 0.66 0.63 0.62 0.57 0.53 0.52 0.51 0.51 0.47 0.47
ITC Limited Housing Development Finance Corporation Tata Consultancy Services Limited ICICI Bank Limited Mahindra & Mahindra Limited Larsen & Toubro Limited Maruti Suzuki India Limited State Bank of India Kotak Mahindra Bank Limited Grasim Industries Limited Hindustan Unilever Limited Sun Pharmaceuticals Industries Limited Bajaj Auto Limited Asian Paints Limited NTPC Limited NTPC Limited IndusInd Bank Limited Dr Reddy Laboratories Oil And Natural Gas Corporation Limited Bajaj Finance Limited Baharti Airtel Limited Ambuja Cements Limited Lupin Limited Lupin Limited Luskshmi Vilas Bank Limited Luskshmi Vilas Bank Limited HCL Technologies Limited 6% Zee Entertainment Enterprises Ltd Cum Red Non Con	2.31 2.19 2.12 1.51 1.26 1.03 0.93 0.86 0.81 0.67 0.66 0.63 0.62 0.57 0.52 0.51 0.47 0.47
ITC Limited Housing Development Finance Corporation Tata Consultancy Services Limited ICICI Bank Limited Mahindra & Mahindra Limited Larsen & Toubro Limited Maruti Suzuki India Limited State Bank of India Kotak Mahindra Bank Limited Grasim Industries Limited Hindustan Unilever Limited Sun Pharmaceuticals Industries Limited Bajaj Auto Limited Asian Paints Limited NTPC Limited IndusInd Bank Limited Dr Reddy Laboratories Oil And Natural Gas Corporation Limited GAIL (India) Limited Bajaj Finance Limited Bajaj Finance Limited Sun Pharmaceuticals Industries Limited Limited Limited Limited Limited Limited Limited Limited Ambuja Cements Limited Lakshmi Vilas Bank Limited Lakshmi Vilas Bank Limited HCL Technologies Limited HCL Technologies Limited 6% Zee Entertainment Enterprises Ltd Cum Red Non Con Pref Share	2.31 2.19 2.12 1.51 1.26 1.03 0.93 0.86 0.81 0.67 0.66 0.63 0.62 0.57 0.51 0.51 0.47 0.47 0.41 0.40 0.35 0.33
ITC Limited Housing Development Finance Corporation Tata Consultancy Services Limited ICICI Bank Limited Mahindra & Mahindra Limited Larsen & Toubro Limited Maruti Suzuki India Limited State Bank of India Kotak Mahindra Bank Limited Grasim Industries Limited Hindustan Unilever Limited Sun Pharmaceuticals Industries Limited Bajaj Auto Limited Asian Paints Limited NTPC Limited IndusInd Bank Limited Dr Reddy Laboratories Oil And Natural Gas Corporation Limited Bajaj Finance Limited Bahari Airtel Limited Ambuja Cements Limited Lupin Limited Lupin Limited Lakshmi Vilas Bank Limited Lakshmi Vilas Bank Limited HCL Technologies Limited 6% Zee Entertainment Enterprises Ltd Cum Red Non Con Pref Share Hero Motocorp Limited	2.31 2.19 2.12 1.51 1.26 1.03 0.93 0.86 0.81 0.67 0.66 0.63 0.62 0.57 0.53 0.52 0.51 0.47 0.41 0.40 0.35 0.33
ITC Limited Housing Development Finance Corporation Tata Consultancy Services Limited ICICI Bank Limited Mahindra & Mahindra Limited Larsen & Toubro Limited Maruti Suzuki India Limited State Bank of India Kotak Mahindra Bank Limited Grasim Industries Limited Hindustan Unilever Limited Sun Pharmaceuticals Industries Limited Bajaj Auto Limited Asian Paints Limited NTPC Limited IndusInd Bank Limited Dr Reddy Laboratories Oil And Natural Gas Corporation Limited Bajaj Finance Limited Baharti Airtel Limited Ambuja Cements Limited Lupin Limited Lupin Limited Lakshmi Vilas Bank Limited Lushshmi Vilas Bank Limited HCL Technologies Limited 6% Zee Entertainment Enterprises Ltd Cum Red Non Con Pref Share Hero Motocorp Limited MMI, Deposits, CBLO & Others	2.31 2.19 2.12 1.51 1.26 1.03 0.93 0.86 0.67 0.66 0.63 0.62 0.57 0.51 0.51 0.47 0.41 0.40 0.35 0.33 0.33 0.31
ITC Limited Housing Development Finance Corporation Tata Consultancy Services Limited ICICI Bank Limited Mahindra & Mahindra Limited Larsen & Toubro Limited Maruti Suzuki India Limited State Bank of India Kotak Mahindra Bank Limited Grasim Industries Limited Hindustan Unilever Limited Sun Pharmaceuticals Industries Limited Bajaj Auto Limited Asian Paints Limited NTPC Limited IndusInd Bank Limited Dr Reddy Laboratories Oil And Natural Gas Corporation Limited GAIL (India) Limited Bajaj Finance Limited Bajaj Finance Limited CANL (India) Limited Bajaj Finance Limited Lakshmi Vilas Bank Limited Lupin Limited Lakshmi Vilas Bank Limited HCL Technologies Limited HCL Technologies Limited HCL Technologies Limited HCL Technologies Limited Hero Motocorp Limited MMI, Deposits, CBLO & Others Reliance Liquid Fund-Growth Option	2.31 2.19 2.12 1.51 1.26 1.03 0.93 0.86 0.81 0.67 0.66 0.63 0.62 0.57 0.51 0.51 0.47 0.47 0.47 0.47 0.41 0.40 0.35 0.33 0.33 0.31 0.09
ITC Limited Housing Development Finance Corporation Tata Consultancy Services Limited ICICI Bank Limited Mahindra & Mahindra Limited Larsen & Toubro Limited Maruti Suzuki India Limited State Bank of India Kotak Mahindra Bank Limited Grasim Industries Limited Hindustan Unilever Limited Sun Pharmaceuticals Industries Limited Bajaj Auto Limited Asian Paints Limited NTPC Limited IndusInd Bank Limited Dr Reddy Laboratories Oil And Natural Gas Corporation Limited GAIL (India) Limited Bajaj Finance Limited Bharti Airtel Limited Bharti Airtel Limited Lupin Limited Lupin Limited Lupin Limited Lupin Limited HCL Technologies Limited HCL Technologies Limited HCL Technologies Limited MMI, Deposits, CBLO & Others Reliance Liquid Fund-Growth Option Kotak Liquid Regular Plan Growth	2.31 2.19 2.12 1.51 1.26 1.03 0.93 0.86 0.81 0.67 0.66 0.63 0.62 0.57 0.51 0.47 0.47 0.41 0.40 0.35 0.33 0.33 0.11 0.09
ITC Limited Housing Development Finance Corporation Tata Consultancy Services Limited ICICI Bank Limited Mahindra & Mahindra Limited Larsen & Toubro Limited Maruti Suzuki India Limited State Bank of India Kotak Mahindra Bank Limited Grasim Industries Limited Hindustan Unilever Limited Sun Pharmaceuticals Industries Limited Bajaj Auto Limited Asian Paints Limited NTPC Limited IndusInd Bank Limited Dr Reddy Laboratories Oil And Natural Gas Corporation Limited GAIL (India) Limited Bajaj Finance Limited Bharti Airtel Limited Zee Entertainment Enterprises Limited Lupin Limited Lakshmi Vilas Bank Limited HCL Technologies Limited HCL Technologies Limited MMI, Deposits, CBLO & Others Reliance Liquid Fund-Growth Option	2.31 2.19 2.12 1.51 1.26 1.03 0.93 0.86 0.81 0.67 0.66 0.63 0.62 0.57 0.51 0.51 0.47 0.47 0.47 0.47 0.41 0.40 0.35 0.33 0.33 0.31 0.09
ITC Limited Housing Development Finance Corporation Tata Consultancy Services Limited ICICI Bank Limited Mahindra & Mahindra Limited Larsen & Toubro Limited Maruti Suzuki India Limited State Bank of India Kotak Mahindra Bank Limited Grasim Industries Limited Hindustan Unilever Limited Sun Pharmaceuticals Industries Limited Bajaj Auto Limited Asian Paints Limited NTPC Limited IndusInd Bank Limited IndusInd Bank Limited Or Reddy Laboratories Oil And Natural Gas Corporation Limited Bajaj Finance Limited Bharti Airtel Limited Bharti Airtel Limited Lambuja Cements Limited Lupin Limited Lupin Limited Leshmi Vilas Bank Limited HCL Technologies Limited HCL Technologies Limited HCL Technologies Limited MMI, Deposits, CBLO & Others Reliance Liquid Fund - Growth SBI Liquid Fund - Regular Plan - Growth SBI Liquid Fund - Regular Plan - Growth Cash & Cash Equivalent	2.31 2.19 2.12 1.51 1.26 1.03 0.93 0.86 0.81 0.67 0.66 0.63 0.62 0.57 0.53 0.52 0.51 0.47 0.47 0.41 0.40 0.35 0.33 0.33 0.31 0.99
ITC Limited Housing Development Finance Corporation Tata Consultancy Services Limited ICICI Bank Limited Mahindra & Mahindra Limited Larsen & Toubro Limited Maruti Suzuki India Limited State Bank of India Kotak Mahindra Bank Limited Grasim Industries Limited Hindustan Unilever Limited Sun Pharmaceuticals Industries Limited Bajaj Auto Limited Asian Paints Limited NTPC Limited IndusInd Bank Limited Dr Reddy Laboratories Oil And Natural Gas Corporation Limited Bajaj Finance Limited Bahari Airtel Limited Ambuja Cements Limited Lupin Limited Lupin Limited Lushshmi Vilas Bank Limited Lupin Limited 6% Zee Entertainment Enterprises Limited HCL Technologies Limited 6% Zee Entertainment Enterprises Ltd Cum Red Non Con Pref Share Hero Motocorp Limited MMI, Deposits, CBLO & Others Reliance Liquid Fund - Growth SBI Liquid Fund - Regular Plan - Growth Cash & Cash Equivalent	2.31 2.19 2.12 1.51 1.26 1.03 0.93 0.86 0.67 0.66 0.63 0.62 0.57 0.51 0.51 0.47 0.41 0.40 0.35 0.33 0.33 0.11 0.09 9.31 2.44 1.88 1.52 3.47
ITC Limited Housing Development Finance Corporation Tata Consultancy Services Limited ICICI Bank Limited Mahindra & Mahindra Limited Larsen & Toubro Limited Maruti Suzuki India Limited State Bank of India Kotak Mahindra Bank Limited Grasim Industries Limited Hindustan Unilever Limited Sun Pharmaceuticals Industries Limited Bajaj Auto Limited Asian Paints Limited NTPC Limited IndusInd Bank Limited Dr Reddy Laboratories Oil And Natural Gas Corporation Limited Bajaj Finance Limited Baharti Airtel Limited Ambuja Cements Limited Ambuja Cements Limited Eashari Vilas Bank Limited Lupin Limited Lushshmi Vilas Bank Limited 6% Zee Entertainment Enterprises Limited Eakshmi Vilas Bank Limited MMI, Deposits, CBLO & Others Reliance Liquid Fund-Growth Option Kotak Liquid Regular Plan - Growth Cash & Cash Equivalent Foresight Fund - FP Government Securities	2.31 2.19 2.12 1.51 1.26 1.03 0.93 0.86 0.67 0.66 0.63 0.62 0.57 0.51 0.47 0.41 0.40 0.35 0.33 0.31 0.99 1.067 0.67 0.69 0.79 0.49 0.49 0.39
ITC Limited Housing Development Finance Corporation Tata Consultancy Services Limited ICICI Bank Limited Mahindra & Mahindra Limited Larsen & Toubro Limited Maruti Suzuki India Limited State Bank of India Kotak Mahindra Bank Limited Grasim Industries Limited Hindustan Unilever Limited Sun Pharmaceuticals Industries Limited Bajaj Auto Limited Asian Paints Limited NTPC Limited IndusInd Bank Limited Dr Reddy Laboratories Oil And Natural Gas Corporation Limited Bajaj Finance Limited Bahari Airtel Limited Ambuja Cements Limited Lupin Limited Lupin Limited Lushshmi Vilas Bank Limited Lupin Limited 6% Zee Entertainment Enterprises Limited HCL Technologies Limited 6% Zee Entertainment Enterprises Ltd Cum Red Non Con Pref Share Hero Motocorp Limited MMI, Deposits, CBLO & Others Reliance Liquid Fund - Growth SBI Liquid Fund - Regular Plan - Growth Cash & Cash Equivalent	2.31 2.19 2.12 1.51 1.26 1.03 0.93 0.86 0.67 0.66 0.63 0.62 0.57 0.51 0.51 0.47 0.41 0.40 0.35 0.33 0.33 0.11 0.09 9.31 2.44 1.88 1.52 3.47

8.79% GOI 2021 (MD 08/11/2021)	2.15
8.66% State Developement -Andhra Pradesh 2021	1.17
(MD 06/07/2021)	1.07
7.94% GOI Bond 24-05-2021	
6.65% Fertiliser GOI Bond 2023 (MD 29/01/2023) 8.56% State Developement -Andhra Pradesh 2021	0.59
(MD 10/08/2021)	0.48
7.80% GOI (MD 03/05/2020)	0.33
9.95% Food Corporation Of India NCD (MD 07/03/2022)	0.25
10.25% GOI (MD 30/05/2021)	0.24
6.90% GOI (MD 13/07/2019)	0.12
8.20% GOI Oil SPL Bond 2023 (MD - 10/11/2023)	0.11
8.13% GOI (MD 21/09/2022)	0.07
6.05% GOI (MD 02/02/2019)	0.06
8.20% GOI (MD 15/02/2022)	0.05
8.27% GOI 2020 (MD 09/06/2020)	0.05
8.19% GOI 2020 (MD 16/01/2020)	0.05
8.08% GOI (MD 02/08/2022)	0.05
5.64% GOI (MD 02/01/2019)	0.04
8.83% GOI 2023 (MD 25/11/2023)	0.02
8.35% GOI 2022 (M/D. 14.05.2022)	0.000
7.16% GOI 2023 (MD 20/05/2023)	0.000
6 . 51:	45.0
Corporate Debt	47.8
9.57% IRFC NCD (MD 31/05/2021)	4.22
8.33% NTPC Ltd NCD (MD 24/02/2021)-Series 59	2.37
7.48% Benett Coleman & Co Ltd NCD (MD 26/04/2021)	2.10
8.44% Rural Electrification Corpn. Ltd. NCD	1.91
(MD 04/12/2021) 8 55% Power Finance Corpn Ltd, NCD (09/12/2021)	
8.55% Power Finance Corpn. Ltd. NCD (09/12/2021)	1.86
Series 124 8.54% NHPC Ltd NCD (MD 26/11/2021) (SR S2)	1.67
9.90 HDFC Ltd. NCD (MD 10/06/2021)	1.31
9.75% Larsen & Toubro Ltd NCD (MD 11/04/2022)	
Stepup Forrati	1.23
8.38608% Indiabulls Housing Finance Ltd NCD	1.20
(15/03/2020) SI-017	1.20
7.50% Power Finance Corpn. Ltd. NCD	1.16
(Series: 150 Option: A)	
9.61% Power Finance Corporation Ltd (MD 29/06/2021)	1.15
LIC Housing Finance Ltd. ZCB Opt-1 (MD 25/03/2021)	1.15
Rural Electrification Corpn Ltd ZCB (MD 15/12/2020)	1.00
8.49% NHPC Ltd NCD (MD 26/11/2021) (Sr S1)	0.95
7.60% Tata Sons Ltd. NCD (MD 14/12/2021)	0.93
9.90% HDFC Ltd. (MD 11/11/2021)	0.74
9.60% LIC Housing Finance Ltd NCD (MD 07/03/2021)	0.73
7.46% PNB Housing Finance Ltd NCD (MD 30/04/2020)	0.71
8.10% NTPC Ltd NCD (MD 27/05/2021) SR 61 STRPP A	0.71
9.36% Power Finance Corpn. Ltd. NCD (MD 01/08/2021) National Housing Bank ZCB (MD 31/03/2019)	0.56
9.15% Export Import Bank Of India NCD (MD 05/09/2022)	0.52
8.93% Power Grid Corporation Of India Ltd NCD	0.32
(MD 20/10/2021)	0.51
7.89% Can Fin Homes Ltd. NCD MD (18/05/2022) Series 6	0.50
9.30% L&T Infra Debt Fund NCD Opt:2 (MD 26/06/2024)	0.49
9.30% LIC Housing Finance Ltd NCD (MD 14/09/2022)	0.49
9.25% Power Grid Corporation NCD (MD 26/12/2021)	0.49
9.15% Axis Bank NCD (MD 31/12/2022)	0.49
9.15% Export Import Bank Of India NCD (MD 25/02/2021)	0.48
8.75% HDFC Ltd. NCD (04/03/2021)(Series P-002)	0.40
(Put Opt 14/0)	0.48
7.66% LIC Housing Finance Ltd. NCD (MD 21/10/2021)	0.47
Put 21/11	
8.40% Larsen & Toubro Ltd NCD (MD 24/09/2020)	0.45
8.68% Grasim Industries Ltd. NCD (MD 02/02/2020)	0.44
8.55% Tata Sons Ltd. NCD (MD 31/08/2020)	0.42
9.74% Tata Sons Ltd. NCD (MD 13/01/2024)	0.40
8.64% IRFC NCD (MD 17/05/2021) (Series 52 B)	0.39
9.95% State Bank of India NCD (MD 16/03/2026)	0.39
Call 16/03/2026 8.84% Power Grid Corpn. Of India Ltd. NCD	0.39
(MD 21/10/2018) 9.02% Rural Electrification Corpn. Ltd. NCD	0.38
(MD 19/11/2022)	
9.35% Power Grid Corporation NCD (MD 29/08/2020)	0.36
7.17%Reliance Industries Ltd NCD PPD Series-D	0.36
(MD 08/11/2022) 8 37% NARADD NCD (MD 22/06/2020) 16C	
8.37% NABARD NCD (MD 22/06/2020) 16C 8.49% NHPC Ltd NCD (MD 26/11/2020) (SR S1)	0.34
ערייס אוווו כ דנח וארה לואוח לחל ו וו/ לחלח) (אר פבים ווווי מי כבים	
9.35% Rural Electrification Corpo. Ltd. NCD	0.27
·	
(MD 15/06/2022)	0.27
9.35% Rural Electrification Corpn. Ltd. NCD (MD 15/06/2022) 8.95% LIC Housing Finance Ltd NCD (MD 15/09/2020) 9.39% Rural Electrification Corpn. Ltd. NCD	0.27

0.100/ Nivelees Device Company of India Linetand /A	0.25
9.18% Nuclear Power Corporation Of India Limited (A)	0.25
(MD 23/01/2025)	
9.64% Power Grid Corporation NCD (MD 31/05/2021)	0.24
9.25% Power Grid Corporation NCD (MD 26/12/2022) 9.30% Power Grid Corpn. Of India Ltd. NCD	0.24
(MD 28/06/2021)	0.24
9.10 L&T Shipbuilding Limited SR I Call 25/10/22	0.24
(MD 25/10/2	
9.15% Export Import Bank Of India NCD (MD 18/03/2021)	0.24
9.15% Export Import Bank Of India NCD (MD 30/03/2021)	0.24
9.04% Export Import Bank 0f India NCD (MD 21/09/2022)	0.24
8.90% LIC Housing Finance Ltd NCD (10/08/2020)	0.24
8.85% NHPC Ltd NCD (MD 11/02/2020) (SR R2) 8.85% Power Grid Corpn. Of India Ltd. NCD	0.24
(MD 19/10/2021)	0.24
8.50% IRFC NCD (MD 22/06/2020)	0.24
8.85% Power Grid Corpn. Of India Ltd. NCD	0.24
(MD 19/10/2022)	0.24
8.85% Tata Sons Ltd. NCD (MD 02/05/2023)	0.24
8.49% HDFC Ltd NCD (MD 27/04/20)	0.24
8.40% Power Grid Corporation NCD (MD 27/05/2021) [C]	0.24
8.50% NHPC Ltd NCD SR-T STRRP D (MD 14/07/2022)	0.24
7.50% ICICI Home Finance Company Ltd NCD	0.24
(MD 26/06/2020) 7.58% Pnb Housing Finance Ltd NCD (MD 15/03/2021)	0.23
7.38% Fib Housing Finance Ltd NCD (MD 13/03/2021) 7.93% Power Grid Corporation NCD (MD 20/05/2022) [F]	0.23
6.99% Ultratech Cement Ltd NCD (MD 24/11/2021)	0.23
9.27% IRFC NCD (MD 10/05/2021)	0.22
9.35% Power Grid Corporation NCD (MD 29/08/2021)	0.22
9.18% Power Finance Corporation Ltd NCD	0.22
(MD 15/04/2021)	
8.36% Power Finance Corpn. Ltd. NCD (MD 04/09/2020)	0.19
8.85% NHPC Ltd NCD (MD 11/02/2019) (SR R2)	0.15
9.15% Export Import Bank Of India NCD (MD 08/03/2021) 8.74% Mahindra Rural Housing Finance NCD	0.15
(MD 05/08/2019)	0.14
9.30% Power Grid Corpn. Of India Ltd. NCD	0.12
(MD 28/06/2019)	U. 12
9.50 HDFC Ltd. NCD (MD 04/07/2022)	0.12
8.40% Power Grid Corporation NCD (MD 27/05/2023) [E]	0.11
10.10% Power Grid Corporation Ltd NCD (MD 12/06/2021) 9.75% Rural Electrification Corpn. Ltd. NCD	0.11
(MD 11/11/2021)	0.11
8.70% Power Finance Corporation Ltd. NCD	0.11
(MD 14/05/2020)	0.1
9.45% LIC Housing Finance Ltd NCD (MD 30/01/2022)	0.10
9.25% LIC Housing Finance Ltd NCD (MD 12/11/2022)	0.10
9.25% Power Grid Corporation NCD (MD 26/12/2019) 9.20% Power Grid Corpn. Of India Ltd. NCD	0.10
·	
(MD 12/03/2020)	0.10
(MD 12/03/2020) 9.35% Power Grid NCD MD (29/08/2019)	0.10
(MD 12/03/2020)	0.10 0.10 0.10
(MD 12/03/2020) 9.35% Power Grid NCD MD (29/08/2019) 9.15% Larsen & Toubro Ltd NCD (MD 05/01/2019) 8.82% Power Finance Corporation Ltd NCD (MD 20/02/2020)	0.10 0.10 0.10 0.10
(MD 12/03/2020) 9.35% Power Grid NCD MD (29/08/2019) 9.15% Larsen & Toubro Ltd NCD (MD 05/01/2019) 8.82% Power Finance Corporation Ltd NCD (MD 20/02/2020) 7.90% NIRMA Ltd NCD SR III (MD 28/02/2020)	0.10 0.10 0.10 0.10
(MD 12/03/2020) 9.35% Power Grid NCD MD (29/08/2019) 9.15% Larsen & Toubro Ltd NCD (MD 05/01/2019) 8.82% Power Finance Corporation Ltd NCD (MD 20/02/2020) 7.90% NIRMA Ltd NCD SR III (MD 28/02/2020) 7.40% GRUH Finance Ltd NCD (MD 30/09/20) F-010	0.10 0.10 0.10 0.10 0.09
(MD 12/03/2020) 9.35% Power Grid NCD MD (29/08/2019) 9.15% Larsen & Toubro Ltd NCD (MD 05/01/2019) 8.82% Power Finance Corporation Ltd NCD (MD 00/02/2020) 7.90% NIRMA Ltd NCD SR III (MD 28/02/2020) 7.40% GRUH Finance Ltd NCD (MD 30/09/20) F-010 7.63% PNB Housing Finance Ltd NCD (MD 15/12/2020)	0.10 0.10 0.10 0.10 0.09 0.09
(MD 12/03/2020) 9.35% Power Grid NCD MD (29/08/2019) 9.15% Larsen & Toubro Ltd NCD (MD 05/01/2019) 8.82% Power Finance Corporation Ltd NCD (MD 20/02/2020) 7.90% NIRMA Ltd NCD SR III (MD 28/02/2020) 7.40% GRUH Finance Ltd NCD (MD 30/09/20) F-010 7.63% PNB Housing Finance Ltd NCD (MD 15/12/2020) 8.70% Power Finance Corpn Ltd NCD (MD 15/01/2020)	0.10 0.10 0.10 0.10 0.09 0.09
(MD 12/03/2020) 9.35% Power Grid NCD MD (29/08/2019) 9.15% Larsen & Toubro Ltd NCD (MD 05/01/2019) 8.82% Power Finance Corporation Ltd NCD (MD 20/02/2020) 7.90% NIRMA Ltd NCD SR III (MD 28/02/2020) 7.40% GRUH Finance Ltd NCD (MD 30/09/20) F-010 7.63% PNB Housing Finance Ltd NCD (MD 15/12/2020) 8.70% Power Finance Corpn Ltd NCD (MD 15/01/2020) 9.63% Rural Electrification Corpn. Ltd. NCD	0.10 0.10 0.10 0.10
(MD 12/03/2020) 9.35% Power Grid NCD MD (29/08/2019) 9.15% Larsen & Toubro Ltd NCD (MD 05/01/2019) 8.82% Power Finance Corporation Ltd NCD (MD 20/02/2020) 7.90% NIRMA Ltd NCD SR III (MD 28/02/2020) 7.40% GRUH Finance Ltd NCD (MD 30/09/20) F-010 7.63% PNB Housing Finance Ltd NCD (MD 15/12/2020) 8.70% Power Finance Corpn Ltd NCD (MD 15/01/2020) 9.63% Rural Electrification Corpn. Ltd. NCD (MD 05/02/2019)	0.10 0.10 0.10 0.09 0.09 0.09 0.09
(MD 12/03/2020) 9.35% Power Grid NCD MD (29/08/2019) 9.15% Larsen & Toubro Ltd NCD (MD 05/01/2019) 8.82% Power Finance Corporation Ltd NCD (MD 20/02/2020) 7.90% NIRMA Ltd NCD SR III (MD 28/02/2020) 7.40% GRUH Finance Ltd NCD (MD 30/09/20) F-010 7.63% PNB Housing Finance Ltd NCD (MD 15/12/2020) 8.70% Power Finance Corpn Ltd NCD (MD 15/01/2020) 9.63% Rural Electrification Corpn. Ltd. NCD	0.10 0.10 0.10 0.09 0.09 0.09 0.09 0.09
(MD 12/03/2020) 9.35% Power Grid NCD MD (29/08/2019) 9.15% Larsen & Toubro Ltd NCD (MD 05/01/2019) 8.82% Power Finance Corporation Ltd NCD (MD 20/02/2020) 7.90% NIRMA Ltd NCD SR III (MD 28/02/2020) 7.40% GRUH Finance Ltd NCD (MD 30/09/20) F-010 7.63% PNB Housing Finance Ltd NCD (MD 15/12/2020) 8.70% Power Finance Corpn Ltd NCD (MD 15/01/2020) 9.63% Rural Electrification Corpn. Ltd. NCD (MD 05/02/2019) 9.29% LIC Housing Finance Ltd NCD (MD 05/07/2024) 8.37% Rural Electrification Corpn. Ltd. NCD	0.10 0.10 0.10 0.09 0.09 0.09 0.09
(MD 12/03/2020) 9.35% Power Grid NCD MD (29/08/2019) 9.15% Larsen & Toubro Ltd NCD (MD 05/01/2019) 8.82% Power Finance Corporation Ltd NCD (MD 20/02/2020) 7.90% NIRMA Ltd NCD SR III (MD 28/02/2020) 7.40% GRUH Finance Ltd NCD (MD 30/09/20) F-010 7.63% PNB Housing Finance Ltd NCD (MD 15/12/2020) 8.70% Power Finance Corpn Ltd NCD (MD 15/01/2020) 9.63% Rural Electrification Corpn. Ltd. NCD (MD 05/02/2019) 9.29% LIC Housing Finance Ltd NCD (MD 05/07/2024) 8.37% Rural Electrification Corpn. Ltd. NCD (MD 14/08/2020) 9.45% State Bank of India NCD (MD 16/03/2026)	0.10 0.10 0.10 0.09 0.09 0.09 0.09 0.09
(MD 12/03/2020) 9.35% Power Grid NCD MD (29/08/2019) 9.15% Larsen & Toubro Ltd NCD (MD 05/01/2019) 8.82% Power Finance Corporation Ltd NCD (MD 20/02/2020) 7.90% NIRMA Ltd NCD SR III (MD 28/02/2020) 7.40% GRUH Finance Ltd NCD (MD 30/09/20) F-010 7.63% PNB Housing Finance Ltd NCD (MD 15/12/2020) 8.70% Power Finance Corpn Ltd NCD (MD 15/12/2020) 9.63% Rural Electrification Corpn. Ltd. NCD (MD 05/02/2019) 9.29% LIC Housing Finance Ltd NCD (MD 05/07/2024) 8.37% Rural Electrification Corpn. Ltd. NCD (MD 15/02/2019) 9.29% LIC Housing Finance Ltd NCD (MD 05/07/2024) 8.37% Rural Electrification Corpn. Ltd. NCD (MD 14/08/2020) 9.45% State Bank of India NCD (MD 16/03/2026) Call 16/03/2026	0.10 0.10 0.10 0.09 0.09 0.09 0.09 0.09 0.09
(MD 12/03/2020) 9.35% Power Grid NCD MD (29/08/2019) 9.15% Larsen & Toubro Ltd NCD (MD 05/01/2019) 8.82% Power Finance Corporation Ltd NCD (MD 20/02/2020) 7.90% NIRMA Ltd NCD SR III (MD 28/02/2020) 7.40% GRUH Finance Ltd NCD (MD 30/09/20) F-010 7.63% PNB Housing Finance Ltd NCD (MD 15/12/2020) 8.70% Power Finance Corpn Ltd NCD (MD 15/12/2020) 8.70% Power Finance Corpn Ltd NCD (MD 15/01/2020) 9.63% Rural Electrification Corpn. Ltd. NCD (MD 05/02/2019) 9.29% LIC Housing Finance Ltd NCD (MD 05/07/2024) 8.37% Rural Electrification Corpn. Ltd. NCD (MD 14/08/2020) 9.45% State Bank of India NCD (MD 16/03/2026) Gall 16/03/2026 10.10% Power Grid Corporation NCD (12/06/2022)	0.110 0.110 0.100 0.090 0.000
(MD 12/03/2020) 9.35% Power Grid NCD MD (29/08/2019) 9.15% Larsen & Toubro Ltd NCD (MD 05/01/2019) 8.82% Power Finance Corporation Ltd NCD (MD 20/02/2020) 7.90% NIRMA Ltd NCD SR III (MD 28/02/2020) 7.40% GRUH Finance Ltd NCD (MD 30/09/20) F-010 7.63% PNB Housing Finance Ltd NCD (MD 15/12/2020) 8.70% Power Finance Corpn Ltd NCD (MD 15/12/2020) 8.70% Roral Electrification Corpn. Ltd. NCD (MD 05/02/2019) 9.29% LIC Housing Finance Ltd NCD (MD 05/07/2024) 8.37% Rural Electrification Corpn. Ltd. NCD (MD 14/08/2020) 9.45% State Bank of India NCD (MD 16/03/2026) Call 16/03/2026 10.10% Power Grid Corporation NCD (12/06/2022) 11.95% HDFC Ltd. NCD (MD 26/11/2018)	0.110 0.110 0.100 0.090 0.000
(MD 12/03/2020) 9.35% Power Grid NCD MD (29/08/2019) 9.15% Larsen & Toubro Ltd NCD (MD 05/01/2019) 8.82% Power Finance Corporation Ltd NCD (MD 20/02/2020) 7.90% NIRMA Ltd NCD SR III (MD 28/02/2020) 7.40% GRUH Finance Ltd NCD (MD 30/09/20) F-010 7.63% PNB Housing Finance Ltd NCD (MD 15/12/2020) 8.70% Power Finance Corpn Ltd NCD (MD 15/12/2020) 8.70% Power Finance Corpn Ltd NCD (MD 15/01/2020) 9.63% Rural Electrification Corpn. Ltd. NCD (MD 05/02/2019) 9.29% LIC Housing Finance Ltd NCD (MD 05/07/2024) 8.37% Rural Electrification Corpn. Ltd. NCD (MD 14/08/2020) 9.45% State Bank of India NCD (MD 16/03/2026) Gall 16/03/2026 10.10% Power Grid Corporation NCD (12/06/2022)	0.100 0.100 0.000 000 0.000 0.000 0.000 0.000 0.000 0.000 0.000 0.000 0.000 0.000 0.
(MD 12/03/2020) 9.35% Power Grid NCD MD (29/08/2019) 9.15% Larsen & Toubro Ltd NCD (MD 05/01/2019) 8.82% Power Finance Corporation Ltd NCD (MD 20/02/2020) 7.90% NIRMA Ltd NCD SR III (MD 28/02/2020) 7.40% GRUH Finance Ltd NCD (MD 30/09/20) F-010 7.63% PNB Housing Finance Ltd NCD (MD 15/12/2020) 8.70% Power Finance Corpn Ltd NCD (MD 15/12/2020) 9.63% Rural Electrification Corpn. Ltd. NCD (MD 05/02/2019) 9.29% LIC Housing Finance Ltd NCD (MD 05/07/2024) 8.37% Rural Electrification Corpn. Ltd. NCD (MD 14/08/2020) 9.45% State Bank of India NCD (MD 16/03/2026) Call 16/03/2026 10.10% Power Grid Corporation NCD (12/06/2022) 11.95% HDFC Ltd NCD (MD 26/11/2018) 11.25% Power Finance Corporation Ltd NCD	0.101 0.101 0.101 0.009 0.009 0.009 0.007 0.007 0.009 0.009
(MD 12/03/2020) 9.35% Power Grid NCD MD (29/08/2019) 9.15% Larsen & Toubro Ltd NCD (MD 05/01/2019) 8.82% Power Finance Corporation Ltd NCD (MD 20/02/2020) 7.90% NIRMA Ltd NCD SR III (MD 28/02/2020) 7.40% GRUH Finance Ltd NCD (MD 30/09/20) F-010 7.63% PNB Housing Finance Ltd NCD (MD 15/12/2020) 8.70% Power Finance Corpn Ltd NCD (MD 15/01/2020) 9.63% Rural Electrification Corpn. Ltd. NCD (MD 05/02/2019) 9.29% LIC Housing Finance Ltd NCD (MD 05/07/2024) 8.37% Rural Electrification Corpn. Ltd. NCD (MD 14/08/2020) 9.45% State Bank of India NCD (MD 16/03/2026) Call 16/03/2026 10.10% Power Grid Corporation NCD (12/06/2022) 11.95% HDFC Ltd NCD (MD 26/11/2018) 11.25% Power Finance Corporation Ltd NCD (MD 28/11/2018) 9.00% Export Import Bank 0f India NCD (MD 07/02/2022)	0.100 0.100 0.100 0.000
(MD 12/03/2020) 9.35% Power Grid NCD MD (29/08/2019) 9.15% Larsen & Toubro Ltd NCD (MD 05/01/2019) 8.82% Power Finance Corporation Ltd NCD (MD 20/02/2020) 7.90% NIRMA Ltd NCD SR III (MD 28/02/2020) 7.40% GRUH Finance Ltd NCD (MD 30/09/20) F-010 7.63% PNB Housing Finance Ltd NCD (MD 15/12/2020) 8.70% Power Finance Corpn Ltd NCD (MD 15/12/2020) 9.63% Rural Electrification Corpn. Ltd. NCD (MD 05/02/2019) 9.29% LIC Housing Finance Ltd NCD (MD 05/07/2024) 8.37% Rural Electrification Corpn. Ltd. NCD (MD 14/08/2020) 9.45% State Bank of India NCD (MD 16/03/2026) Call 16/03/2026 Call 16/03/2026 11.95% HDFC Ltd NCD (MD 26/11/2018) 11.25% Power Finance Corporation NCD (12/06/2022) 11.95% Power Finance Corporation Ltd NCD (MD 28/11/2018) 9.00% Export Import Bank Of India NCD (MD 07/02/2022) 8.65% RECL Ltd NCD (MD 15/01/2019)	0.100 0.100 0.000
(MD 12/03/2020) 9.35% Power Grid NCD MD (29/08/2019) 9.15% Larsen & Toubro Ltd NCD (MD 05/01/2019) 8.82% Power Finance Corporation Ltd NCD (MD 20/02/2020) 7.90% NIRMA Ltd NCD SR III (MD 28/02/2020) 7.40% GRUH Finance Ltd NCD (MD 30/09/20) F-010 7.63% PNB Housing Finance Ltd NCD (MD 15/12/2020) 8.70% Power Finance Corpn Ltd NCD (MD 15/12/2020) 9.63% Rural Electrification Corpn. Ltd. NCD (MD 05/02/2019) 9.29% LIC Housing Finance Ltd NCD (MD 05/07/2024) 8.37% Rural Electrification Corpn. Ltd. NCD (MD 14/08/2020) 9.45% State Bank of India NCD (MD 16/03/2026) Call 16/03/2026 10.10% Power Grid Corporation NCD (12/06/2022) 11.95% HDFC Ltd NCD (MD 26/11/2018) 11.25% Power Finance Corporation Ltd NCD (MD 28/11/2018) 9.85% RECI Ltd NCD (MD 15/01/2019) 8.65% RECI Ltd NCD (MD 15/01/2019) 8.55% LEC Housing Finance Ltd. NCD (MD 23/10/2020) 8.79% HDFC Ltd NCD-Series 204 (MD 21/07/2020)	0.100 0.110 0.100 0.0000 0.000 0.000 0.000 0.000 0.000 0.000 0.000 0.000 0.0000 0.000 0.000 0.000 0.000 0.000 0.000 0.000 0.000 0.0000 0.000 0.000 0.000 0.000 0.000 0.000 0.000 0.000 0.0000 0.000 0.000 0.000 0.000 0.000 0.000 0.000 0.000 0.0000 0.000 0.000 0.000 0.000 0.000 0.000 0.000 0.000 0.0000 0.000 0.000 0.000 0.000 0.000 0.000 0.000 0.000 0.0000 0.000 0.000 0.000 0.000 0.000 0.000 0.000 0.000 0.0000 0.000 0.00
(MD 12/03/2020) 9.35% Power Grid NCD MD (29/08/2019) 9.15% Larsen & Toubro Ltd NCD (MD 05/01/2019) 8.82% Power Finance Corporation Ltd NCD (MD 20/02/2020) 7.90% NIRMA Ltd NCD SR III (MD 28/02/2020) 7.40% GRUH Finance Ltd NCD (MD 30/09/20) F-010 7.63% PNB Housing Finance Ltd NCD (MD 15/12/2020) 8.70% Power Finance Corpn Ltd NCD (MD 15/01/2020) 9.63% Rural Electrification Corpn. Ltd. NCD (MD 05/02/2019) 9.29% LIC Housing Finance Ltd NCD (MD 05/07/2024) 8.37% Rural Electrification Corpn. Ltd. NCD (MD 14/08/2020) 9.45% State Bank of India NCD (MD 16/03/2026) Call 16/03/2026 10.10% Power Grid Corporation NCD (12/06/2022) 11.95% HDFC Ltd NCD (MD 26/11/2018) 11.25% Power Finance Corporation Ltd NCD (MD 28/11/2018) 9.00% Export Import Bank Of India NCD (MD 07/02/2022) 8.65% RECI Ltd NCD (MD 15/01/2019) 8.35% LIC Housing Finance Ltd. NCD (MD 23/10/2020) 8.75% Reliance Industries Ltd NCD (MD 07/05/2020)	0.100 0.110 0.100 0.0000 0.000 0.000 0.000 0.000 0.000 0.000 0.000 0.000 0.0000 0.000 0.000 0.000 0.000 0.000 0.000 0.000 0.000 0.0000 0.000 0.000 0.000 0.000 0.000 0.000 0.000 0.000 0.0000 0.000 0.000 0.000 0.000 0.000 0.000 0.000 0.000 0.0000 0.000 0.000 0.000 0.000 0.000 0.000 0.000 0.000 0.0000 0.000 0.000 0.000 0.000 0.000 0.000 0.000 0.000 0.0000 0.000 0.000 0.000 0.000 0.000 0.000 0.000 0.000 0.0000 0.000 0.00
(MD 12/03/2020) 9.35% Power Grid NCD MD (29/08/2019) 9.15% Larsen & Toubro Ltd NCD (MD 05/01/2019) 8.82% Power Finance Corporation Ltd NCD (MD 20/02/2020) 7.90% NIRMA Ltd NCD SR III (MD 28/02/2020) 7.40% GRUH Finance Ltd NCD (MD 30/09/20) F-010 7.63% PNB Housing Finance Ltd NCD (MD 15/12/2020) 8.70% Power Finance Corpn Ltd NCD (MD 15/01/2020) 9.63% Rural Electrification Corpn. Ltd. NCD (MD 05/02/2019) 9.29% LIC Housing Finance Ltd NCD (MD 05/07/2024) 8.37% Rural Electrification Corpn. Ltd. NCD (MD 14/08/2020) 9.45% State Bank of India NCD (MD 16/03/2026) Call 16/03/2026 10.10% Power Grid Corporation NCD (12/06/2022) 11.25% Power Finance Corporation Ltd NCD (MD 28/11/2018) 9.00% Export Import Bank of India NCD (MD 07/02/2022) 8.65% RECI Ltd NCD (MD 15/01/2019) 8.79% HDFC Ltd NCD -Series 204 (MD 21/07/2020) 8.75% Reliance Industries Ltd NCD (MD 07/05/2020) 8.75% Reliance Industries Ltd NCD (MD 07/05/2020)	0.110 0.110 0.100 0.09 0.0
(MD 12/03/2020) 9.35% Power Grid NCD MD (29/08/2019) 9.15% Larsen & Toubro Ltd NCD (MD 05/01/2019) 8.82% Power Finance Corporation Ltd NCD (MD 20/02/2020) 7.90% NIRMA Ltd NCD SR III (MD 28/02/2020) 7.40% GRUH Finance Ltd NCD (MD 30/09/20) F-010 7.63% PNB Housing Finance Ltd NCD (MD 15/12/2020) 8.70% Power Finance Corpn Ltd NCD (MD 15/01/2020) 9.63% Rural Electrification Corpn. Ltd. NCD (MD 05/02/2019) 9.29% LIC Housing Finance Ltd NCD (MD 05/07/2024) 8.37% Rural Electrification Corpn. Ltd. NCD (MD 14/08/2020) 9.45% State Bank of India NCD (MD 16/03/2026) Call 16/03/2026 10.10% Power Grid Corporation NCD (12/06/2022) 11.95% HDFC Ltd NCD (MD 26/11/2018) 11.25% Power Finance Corporation Ltd NCD (MD 28/11/2018) 9.00% Export Import Bank 0f India NCD (MD 07/02/2022) 8.65% RECL Ltd NCD (MD 15/01/2019) 8.35% LIC Housing Finance Ltd. NCD (MD 23/10/2020) 8.79% HDFC Ltd NCD-Series 204 (MD 21/07/2020) 8.75% Reliance Industries Ltd NCD (MD 07/05/2020) 8.75% Reliance Industries Ltd NCD (MD 07/05/2020) 8.75% Reliance Industries Ltd NCD (MD 07/05/2020)	0.10 0.10 0.10 0.00
(MD 12/03/2020) 9.35% Power Grid NCD MD (29/08/2019) 9.15% Larsen & Toubro Ltd NCD (MD 05/01/2019) 8.82% Power Finance Corporation Ltd NCD (MD 20/02/2020) 7.90% NIRMA Ltd NCD SR III (MD 28/02/2020) 7.40% GRUH Finance Ltd NCD (MD 30/09/20) F-010 7.63% PNB Housing Finance Ltd NCD (MD 15/12/2020) 8.70% Power Finance Corpn Ltd NCD (MD 15/12/2020) 9.63% Rural Electrification Corpn. Ltd. NCD (MD 05/02/2019) 9.29% LIC Housing Finance Ltd NCD (MD 05/07/2024) 8.37% Rural Electrification Corpn. Ltd. NCD (MD 14/08/2020) 9.45% State Bank of India NCD (MD 16/03/2026) Call 16/03/2026 Call 16/03/2026 11.95% HDFC Ltd NCD (MD 26/11/2018) 11.25% Power Finance Corporation NCD (12/06/2022) 11.95% HDFC Ltd NCD (MD 26/11/2018) 11.25% Power Finance Corporation Ltd NCD (MD 28/11/2018) 9.00% Export Import Bank Of India NCD (MD 07/02/2022) 8.65% RECI Ltd NCD (MD 15/01/2019) 8.35% LIC Housing Finance Ltd. NCD (MD 23/10/2020) 8.75% Reliance Industries Ltd NCD (MD 07/05/2020) 8.75% Reliance Industries Ltd NCD (MD 07/05/2020) 8.49% NTPC Ltd Bonus NCD Part Redemption MD (25/03/2025) (FV) 8.49% L&T Infra Debt Fund Ltd NCD (MD 28/01/2025)	0.10 0.10 0.10 0.10 0.10 0.10 0.10 0.10
(MD 12/03/2020) 9.35% Power Grid NCD MD (29/08/2019) 9.15% Larsen & Toubro Ltd NCD (MD 05/01/2019) 8.82% Power Finance Corporation Ltd NCD (MD 20/02/2020) 7.90% NIRMA Ltd NCD SR III (MD 28/02/2020) 7.40% GRUH Finance Ltd NCD (MD 30/09/20) F-010 7.63% PNB Housing Finance Ltd NCD (MD 15/12/2020) 9.63% Rural Electrification Corpn. Ltd. NCD (MD 05/02/2019) 9.29% LIC Housing Finance Ltd NCD (MD 05/07/2024) 8.37% Rural Electrification Corpn. Ltd. NCD (MD 05/02/2019) 9.29% LIC Housing Finance Ltd NCD (MD 05/07/2024) 8.37% Rural Electrification Corpn. Ltd. NCD (MD 14/08/2020) 9.45% State Bank of India NCD (MD 16/03/2026) Call 16/03/2026 10.10% Power Grid Corporation NCD (12/06/2022) 11.95% HDFC Ltd NCD (MD 26/11/2018) 11.25% Power Finance Corporation Ltd NCD (MD 28/11/2018) 9.05% RECI Ltd NCD (MD 15/01/2019) 8.35% LIC Housing Finance Ltd. NCD (MD 07/02/2022) 8.65% RECI Ltd NCD (MD 15/01/2019) 8.75% Reliance Industries Ltd NCD (MD 07/05/2020) 8.75% Reliance Industries Ltd NCD (MD 07/05/2020) 8.75% Reliance Industries Ltd NCD (MD 07/05/2020) 8.49% NTPC Ltd Bonus NCD Part Redemption MD (25/03/2025) (FV) 8.49% L&T Infra Debt Fund Ltd NCD (MD 28/01/2025) 8.88% Export Import Bank 0f India NCD (MD 18/10/2025)	0.10 0.10 0.10 0.10 0.10 0.10 0.10 0.10
(MD 12/03/2020) 9.35% Power Grid NCD MD (29/08/2019) 9.15% Larsen & Toubro Ltd NCD (MD 05/01/2019) 8.82% Power Finance Corporation Ltd NCD (MD 20/02/2020) 7.90% NIRMA Ltd NCD SR III (MD 28/02/2020) 7.40% GRUH Finance Ltd NCD (MD 30/09/20) F-010 7.63% PNB Housing Finance Ltd NCD (MD 15/12/2020) 8.70% Power Finance Corpn Ltd NCD (MD 15/12/2020) 9.63% Rural Electrification Corpn. Ltd. NCD (MD 05/02/2019) 9.29% LIC Housing Finance Ltd NCD (MD 05/07/2024) 8.37% Rural Electrification Corpn. Ltd. NCD (MD 14/08/2020) 9.45% State Bank of India NCD (MD 16/03/2026) Call 16/03/2026 Call 16/03/2026 11.95% HDFC Ltd NCD (MD 26/11/2018) 11.25% Power Finance Corporation NCD (12/06/2022) 11.95% HDFC Ltd NCD (MD 26/11/2018) 11.25% Power Finance Corporation Ltd NCD (MD 28/11/2018) 9.00% Export Import Bank Of India NCD (MD 07/02/2022) 8.65% RECI Ltd NCD (MD 15/01/2019) 8.35% LIC Housing Finance Ltd. NCD (MD 23/10/2020) 8.75% Reliance Industries Ltd NCD (MD 07/05/2020) 8.75% Reliance Industries Ltd NCD (MD 07/05/2020) 8.49% NTPC Ltd Bonus NCD Part Redemption MD (25/03/2025) (FV) 8.49% L&T Infra Debt Fund Ltd NCD (MD 28/01/2025)	0.100 0.100 0.000

MDI 21/10/2019)	8.96% Power Finance Corporation Ltd NCD	0.00
9.30% Power Finance Corporation Ltd (MD 17/09/2019) 0.01 9.04% Rural Electrification Corpn. Ltd. NCD (MD 12/10/2019) 0.01 10.70% HDFC Bank Ltd NCD (MD 26/12/2018) 0.005 8.12% ONGC Mangalore Petrochemicals Limited NCD (MD 10/16/2019) Reliance Industries Limited 3.18 HDFC Bank Limited 2.98 Infosys Limited 2.88 Infosys Limited 2.02 Infosys Limited 2.02 Infosys Limited 2.02 Infosys Limited 2.03 Italiance Corporation 2.68 Tata Consultancy Services Limited 1.34 Kotak Mahindra Bank Limited 1.34 Kotak Mahindra Bank Limited 1.34 Infosys Limited 1.07 Bharti Airtel Limited 1.07 Bharti Airtel Limited 0.91 Maruti Suzuki India Limited 0.91 Maruti Suzuki India Limited 0.87 State Bank of India 0.82 Hindustan Unilever Limited 0.55 Asian Paints Limited 0.5	·	0.02
0.01	· · · · · · · · · · · · · · · · · · ·	
MB 12/10/2019)		0.01
10.709 HDFC Bank Ltd NCD (MD 26/12/2018)	·	0.01
R.12% ONGC Mangalore Petrochemicals Limited NCD (MD 10/06/2019) Equity 33.97 Reliance Industries Limited 3.18 HDFC Bank Limited 2.98 Infosys Limited 2.88 Limited 2.88 Limited 2.88 Limited 2.86 Housing Development Finance Corporation 2.66 Tata Consultancy Services Limited 2.02 CICI Bank Limited 1.34 Kotak Mahindra Bank Limited 1.34 Larsen & Toubro Limited 1.34 Larsen & Toubro Limited 1.07 Mahindra & Mahindra Bank Limited 1.07 Bharti Airtel Limited 0.91 Marut Suzuki India Limited 0.92 Marut Suzuki India Limited 0.95 Mahindra Limited 0.87 State Bank of India 0.82 Hindustan Unilever Limited 0.65 Asian Paints Limited 0.65 Asian Paints Limited 0.65 Asian Paints Limited 0.55 ML (India) Limite		0.005
Equity 33.97		0.005
Reliance Industries Limited		0.005
Reliance Industries Limited 2.98 Infosys Limited 2.88 ITC Limited 2.68 Tata Consultancy Services Limited 2.68 Tata Consultancy Services Limited 1.43 Kotak Mahindra Bank Limited 1.38 Larsen & Toubro Limited 1.38 Larsen & Toubro Limited 1.09 Mahindra & Mahindra Limited 1.07 Sharti Airtel Limited 0.91 Maruti Suzuki India Limited 0.91 Maruti Suzuki India Limited 0.91 Maruti Suzuki India Limited 0.81 Grasim Industries Limited 0.82 Hindustan Unitever Limited 0.81 Grasim Industries Limited 0.65 Asian Paints Limited 0.65 Asian Paints Limited 0.65 Asian Paints Limited 0.65 Asian Paints Limited 0.59 GAIL (India) Limited 0.55 Industries Baja Finance Limited 0.48 Baja Finance Limited 0.48 Baja Finance Limited 0.48 Baja Finance Limited 0.48 Baja Finance Limited 0.49 Baja Finance Limited 0.30 0.90 Water Share 0.90 Water		
HDFC Bank Limited		
Infosys Limited 2.88 ITC Limited 2.80 Housing Development Finance Corporation 2.68 Tata Consultancy Services Limited 2.02 ICICI Bank Limited 1.43 Kotak Mahindra Bank Limited 1.38 Larsen & Toubro Limited 1.08 Mahindra & Mahindra Limited 1.07 Bharti Airtel Limited 0.91 Mary Limited 0.87 State Bank of India 0.82 Hindustan Unilever Limited 0.81 Grasim Industries Limited 0.65 Asian Paints Limited 0.65 Asian Paints Limited 0.65 Jose Entertainment Enterprises Limited 0.59 BAIL (India) Limited 0.59 HCL Technologies Limited 0.55 Housind Bank Limited 0.55 Lopin Limited 0.55 Indusind Bank Limited 0.54 Lupin Limited <		
ITC Limited C.88 Housing Development Finance Corporation C.88 Tata Consultancy Services Limited C.02 ICCI Bank Limited 1.43 Kotak Mahindra Bank Limited 1.38 Larsen & Toubro Limited 1.08 Mahindra & Mahindra Limited 1.07 Sharti Airtel Limited 0.91 Maruti Suzuki India Limited 0.91 Maruti Suzuki India Limited 0.99 Maruti Suzuki India Limited 0.81 Grasim Industries Limited 0.82 Hindustan Unilever Limited 0.85 Asian Paints Limited 0.85 Asian Paints Limited 0.86 Asian Paints Limited 0.86 Asian Paints Limited 0.85 Asian Paints Limited 0.59 GAL (India) Limited 0.59 GAL (India) Limited 0.59 GAL (India) Limited 0.55 GAL (India) Limited 0.55 Industrial Bank Limited 0.55 O.51 O.52 O.52 O.52 O.52 O.55		
Tata Consultancy Services Limited	•	
CICI Bank Limited	Housing Development Finance Corporation	2.68
Kotak Mahindra Bank Limited		
Larsen & Toubro Limited		
Mahindra & Mahindra Limited 1.07		
Mahindra & Mahindra Limited 0.91		
Bharti Airtel Limited		
NTPC Limited 0.87 State Bank of India 0.82 Hindustan Unilever Limited 0.65 Asian Paints Limited 0.61 Zee Entertainment Enterprises Limited 0.59 GAIL (India) Limited 0.57 HCL Technologies Limited 0.55 Bajaj Auto Limited 0.55 IndusInd Bank Limited 0.55 Lupin Limited 0.52 Dr Reddy Laboratories 0.51 Dil And Natural Gas Corporation Limited 0.48 Bajaj Finance Limited 0.48 Ambuja Cements Limited 0.45 Ambuja Cements Limited 0.45 Ambuja Cements Limited 0.45 Ambuja Cements Limited 0.04 Bajaj Finance Limited 0.04 Motocorp Limited 0.09 6w Zee Entertainment Enterprises Ltd Cum Red Non Conpres Share 4.86 MMI, Deposits, CBLO & Others 4.86 8.50% Corp Bank FD QTR Comp (MD 15/05/2019) 0.78 (FV 1.01 Crs) 4.86 8.50% Corp Bank FD QTR Comp (MD 15/05/2019) 0.78 RU		
State Bank of India 0.82	Maruti Suzuki India Limited	0.90
Hindustan Unilever Limited		
Asian Paints Limited		
Asian Paints Limited		
Cape Entertainment Enterprises Limited 0.59		
GAIL (India) Limited		
Bajaj Auto Limited	· · · · · · · · · · · · · · · · · · ·	0.57
IndusInd Bank Limited		
Lupin Limited		
Dr. Reddy Laboratories 0.51 Dil. And Natural Gas Corporation Limited 0.48 Bajaj Finance Limited 0.45 Ambuja Cements Limited 0.39 Lakshmi Vilas Bank Limited 0.09 6% Zee Entertainment Enterprises Ltd Cum Red Non Con Pref Share 0.04 MMI, Deposits, CBLO & Others 4.86 8.50% Corp Bank FD QTR Comp (MD 15/05/2019) 0.78 FV 1.01 Crs) 0.78 Aditya Birla Sun Life Liquid Fund - Growth 0.24 GRUH Finance Ltd. CP (MD 18/03/2019) 0.23 Reliance Liquid Fund-Growth Option 0.04 Cash & Cash Equivalent 3.57 Pension Nourish Fund Government Securities 36.43 8.33% GOI 2026 (MD 09/07/2026) 16.89 8.28% GOI 2027 (MD 21/09/2027) 6.74 9.95% Food Corporation Of India NCD (MD 07/03/2022) 5.75 7.59% GOI 2026 (MD 11/01/2026) 4.82 8.30% GOI 2040 (MD 02/07/2040) 2.23 Corporate Debt 50.28 8.40% Nuclear Power Corp Of India Ltd (D) 9.85 9.04% Rural Elect		
Dil And Natural Gas Corporation Limited D.48	·	
Bajaj Finance Limited		
Lakshmi Vilas Bank Limited		0.45
Hero Motocorp Limited		0.39
MMI, Deposits, CBLO & Others 4.86		
MMI, Deposits, CBL0 & Others		0.09
8.50% Corp Bank FD QTR Comp (MD 15/05/2019) (FV 1.01 Crs) Aditya Birla Sun Life Liquid Fund - Growth GRUH Finance Ltdu. CP (MD 18/03/2019) 0.23 Reliance Liquid Fund-Growth Option 0.04 Cash & Cash Equivalent 3.57 Pension Nourish Fund Government Securities 36.43 8.33% GOI 2026 (MD 09/07/2026) 16.89 8.28% GOI 2027 (MD 21/09/2027) 6.74 9.95% Food Corporation Of India NCD (MD 07/03/2022) 7.59% GOI 2026 (MD 11/01/2026) 8.30% GOI 2040 (MD 10/01/2026) 8.30% GOI 2040 (MD 02/07/2040) 2.23 Corporate Debt 8.40% Nuclear Power Corp Of India Ltd (D) (MD 28/11/2028) SE 9.04% Rural Electrification Corpn. Ltd. NCD (MD 12/10/2019) 8.12% ONGC Mangalore Petrochemicals Limited NCD (MD 12/10/62/019) 8.00% Reliance Jio Infocomm Limited NCD (MD 16/04/2023) 9.37% Power Finance Corporation Ltd NCD (MD 19/08/2024) 10.70% IRFC NCD (MD 11/09/2023) 8.90% Steel Authority Of India (MD 01/05/2019) CALL FR 01/05 9.74% Tata Sons Ltd. NCD (MD 13/01/2024) 2.31 9.36% Power Finance Corpn. Ltd. NCD (MD 01/08/2021) 2.26 9.15% Export Import Bank Of India NCD (MD 05/09/2022) 2.25 8.49% NTPC Ltd Bonus NCD Part Redemption MD (25/03/2025) (FV)		0.04
8.50% Corp Bank FD QTR Comp (MD 15/05/2019) (FV 1.01 Crs) Aditya Birla Sun Life Liquid Fund - Growth GRUH Finance Ltdu. CP (MD 18/03/2019) 0.23 Reliance Liquid Fund-Growth Option 0.04 Cash & Cash Equivalent 3.57 Pension Nourish Fund Government Securities 36.43 8.33% GOI 2026 (MD 09/07/2026) 16.89 8.28% GOI 2027 (MD 21/09/2027) 6.74 9.95% Food Corporation Of India NCD (MD 07/03/2022) 7.59% GOI 2026 (MD 11/01/2026) 8.30% GOI 2040 (MD 10/01/2026) 8.30% GOI 2040 (MD 02/07/2040) 2.23 Corporate Debt 8.40% Nuclear Power Corp Of India Ltd (D) (MD 28/11/2028) SE 9.04% Rural Electrification Corpn. Ltd. NCD (MD 12/10/2019) 8.12% ONGC Mangalore Petrochemicals Limited NCD (MD 12/10/62/019) 8.00% Reliance Jio Infocomm Limited NCD (MD 16/04/2023) 9.37% Power Finance Corporation Ltd NCD (MD 19/08/2024) 10.70% IRFC NCD (MD 11/09/2023) 8.90% Steel Authority Of India (MD 01/05/2019) CALL FR 01/05 9.74% Tata Sons Ltd. NCD (MD 13/01/2024) 2.31 9.36% Power Finance Corpn. Ltd. NCD (MD 01/08/2021) 2.26 9.15% Export Import Bank Of India NCD (MD 05/09/2022) 2.25 8.49% NTPC Ltd Bonus NCD Part Redemption MD (25/03/2025) (FV)	MMI, Deposits, CBLO & Others	4.86
Aditya Birla Sun Life Liquid Fund - Growth 0.24		0.70
GRUH Finance Ltd. CP (MD 18/03/2019) 0.23 Reliance Liquid Fund-Growth Option 0.04 Cash & Cash Equivalent 3.57 Pension Nourish Fund Government Securities 36.43 8.33% GOI 2026 (MD 09/07/2026) 16.89 8.28% GOI 2027 (MD 21/09/2027) 6.74 9.95% Food Corporation 0f India NCD (MD 07/03/2022) 5.75 7.59% GOI 2026 (MD 11/01/2026) 4.82 8.30% GOI 2040 (MD 02/07/2040) 2.23 Corporate Debt 50.28 8.40% Nuclear Power Corp 0f India Ltd (D) 9.85 9.04% Rural Electrification Corpn. Ltd. NCD 8.95 (MD 12/11/2028) SE 9.04% Rural Electrification Corpn. Ltd. NCD (MD 10/06/2019) 8.95 8.12% ONGC Mangalore Petrochemicals Limited NCD 7.78 (MD 10/06/2019) 5.39 8.00% Reliance Jio Infocomm Limited NCD 4.55 (MD 19/08/2023) 5.39 9.37% Power Finance Corporation Ltd NCD 4.55 MD 19/08/2024) 3.61 8.90% Steel Authority 0f India (MD 01/05/2019) CALL 3.34 FR		
Reliance Liquid Fund-Growth Option 0.04 Cash & Cash Equivalent 3.57 Pension Nourish Fund Government Securities 36.43 8.33% 601 2026 (MD 09/07/2026) 16.89 8.28% 601 2027 (MD 21/09/2027) 6.74 9.95% Food Corporation Of India NCD (MD 07/03/2022) 5.75 7.59% 601 2026 (MD 11/01/2026) 4.82 8.30% 601 2026 (MD 11/01/2026) 4.82 8.30% 601 2040 (MD 02/07/2040) 2.23 Corporate Debt 50.28 8.40% Nuclear Power Corp Of India Ltd (D) (MD 28/11/2028) SE 9.04% Rural Electrification Corpn. Ltd. NCD (MD 12/10/2019) 8.95 8.12% 0NGC Mangalore Petrochemicals Limited NCD (MD 10/06/2019) 5.39 8.00% Reliance Jio Infocomm Limited NCD (MD 16/04/2023) 9.37% Power Finance Corporation Ltd NCD (MD 19/08/2024) 10.70% IRFC NCD (MD 11/09/2023) 3.61 8.90% Steel Authority of India (MD 01/05/2019) CALL FR 01/05 9.74% Tata Sons Ltd. NCD (MD 13/01/2024) 2.31 9.36% Power Finance Corpn. Ltd. NCD (MD 01/08/2021) 2.26 9.15% Export Import Bank Of India NCD (MD 05/09/2022) 2.25 8.49% NTPC Ltd Bonus NCD Part Redemption (D.01 2.50 2.55 8.49% NTPC Ltd Bonus NCD Part Redemption (D.01 2.50 2.55 8.49% NTPC Ltd Bonus NCD Part Redemption (D.01 2.50 2.55 8.49% NTPC Ltd Bonus NCD Part Redemption (D.01 2.50 2.55 8.49% NTPC Ltd Sonus NCD Part Redemption (D.01 2.50 2.55 8.49% NTPC Ltd Sonus NCD Part Redemption (D.01 2.50 2.55 8.49% NTPC Ltd Sonus NCD Part Redemption (D.01 2.50 2.55 8.49% NTPC Ltd Sonus NCD Part Redemption (D.01 2.50 2.55 8.49% NTPC Ltd Sonus NCD Part Redemption (D.01 2.50 2.55 8.49% NTPC Ltd Sonus NCD Part Redemption (D.01 2.50 2.55 8.49% NTPC Ltd Sonus NCD Part Redemption (D.01 2.50 2.55 8.49% NTPC Ltd Sonus NCD Part Redemption (D.01 2.50 2.55 8.49% NTPC Ltd Sonus NCD Part Redemption (D.01 2.50 2.55 8.49% NTPC Ltd Sonus NCD Part Redemption (D.01 2.50 2.55 8.49% NTPC Ltd Sonus NCD Part Redemption (D.01 2.50 2.55 8.49% NTPC Ltd		
Pension Nourish Fund		
Rension Nourish Fund Government Securities 36.43	•	
Sovernment Securities 36.43	<u> </u>	
8.33% GOI 2026 (MD 09/07/2026) 16.89 8.28% GOI 2027 (MD 21/09/2027) 6.74 9.95% Food Corporation Of India NCD (MD 07/03/2022) 5.75 7.59% GOI 2026 (MD 11/01/2026) 4.82 8.30% GOI 2040 (MD 02/07/2040) 2.23 Corporate Debt 50.28 8.40% Nuclear Power Corp Of India Ltd (D) 9.85 9.04% Rural Electrification Corpn. Ltd. NCD (MD 12/10/2019) 8.12% ONGC Mangalore Petrochemicals Limited NCD (MD 12/10/2019) 8.12% ONGC Mangalore Petrochemicals Limited NCD (MD 16/04/2023) 9.37% Power Finance Corporation Ltd NCD (MD 16/04/2023) 9.37% Power Finance Corporation Ltd NCD (MD 19/08/2024) 10.70% IRFC NCD (MD 11/09/2023) 3.61 8.90% Steel Authority Of India (MD 01/05/2019) CALL FR 01/05 9.74% Tata Sons Ltd. NCD (MD 13/01/2024) 2.31 9.36% Power Finance Corpn. Ltd. NCD (MD 01/08/2021) 2.26 9.15% Export Import Bank Of India NCD (MD 05/09/2022) 2.25 8.49% NTPC Ltd Bonus NCD Part Redemption 0.01	Pension Nourish Fund	
8.28% GOI 2027 (MD 21/09/2027) 6.74 9.95% Food Corporation Of India NCD (MD 07/03/2022) 5.75 7.59% GOI 2026 (MD 11/01/2026) 4.82 8.30% GOI 2040 (MD 02/07/2040) 2.23 Corporate Debt 50.28 8.40% Nuclear Power Corp Of India Ltd (D) 9.85 (MD 28/11/2028) SE 9.04% Rural Electrification Corpn. Ltd. NCD (MD 12/10/2019) 8.95 8.12% ONGC Mangalore Petrochemicals Limited NCD (MD 10/06/2019) 7.78 (MD 10/06/2019) 8.00% Reliance Jio Infocomm Limited NCD (MD 16/04/2023) 9.37% Power Finance Corporation Ltd NCD (MD 19/08/2024) 10.70% IRFC NCD (MD 11/09/2023) 3.61 8.90% Steel Authority Of India (MD 01/05/2019) CALL FR 01/05 9.74% Tata Sons Ltd. NCD (MD 13/01/2024) 2.31 9.36% Power Finance Corpn. Ltd. NCD (MD 01/08/2021) 2.26 9.15% Export Import Bank Of India NCD (MD 05/09/2022) 2.25 8.49% NTPC Ltd Bonus NCD Part Redemption 0.01	Government Securities	36.43
9.95% Food Corporation Of India NCD (MD 07/03/2022) 5.75 7.59% GOI 2026 (MD 11/01/2026) 4.82 8.30% GOI 2040 (MD 02/07/2040) 2.23 Corporate Debt 50.28 8.40% Nuclear Power Corp Of India Ltd (D) (MD 28/11/2028) SE 9.85 9.04% Rural Electrification Corpn. Ltd. NCD (MD 12/10/2019) 8.95 8.12% 0NGC Mangalore Petrochemicals Limited NCD (MD 10/06/2019) 7.78 8.00% Reliance Jio Infocomm Limited NCD (MD 16/04/2023) 5.39 9.37% Power Finance Corporation Ltd NCD (MD 19/08/2024) 4.55 10.70% IRFC NCD (MD 11/09/2023) 3.61 8.90% Steel Authority Of India (MD 01/05/2019) CALL FR 01/05 3.34 FR 01/05 9.74% Tata Sons Ltd. NCD (MD 13/01/2024) 2.31 9.36% Power Finance Corpn. Ltd. NCD (MD 01/08/2021) 2.26 9.15% Export Import Bank Of India NCD (MD 05/09/2022) 2.25 8.49% NTPC Ltd Bonus NCD Part Redemption 0.01 MD (25/03/2025) (FV) 8.59		16.89
7.59% GOI 2026 (MD 11/01/2026)	· · · · · · · · · · · · · · · · · · ·	
S.30% GOI 2040 (MD 02/07/2040) 2.23		
Corporate Debt 50.28 8.40% Nuclear Power Corp Of India Ltd (D) 9.85 (MD 28/11/2028) SE 9.85 9.04% Rural Electrification Corpn. Ltd. NCD 8.95 (MD 12/10/2019) 8.12% ONGC Mangalore Petrochemicals Limited NCD (MD 10/06/2019) 7.78 8.00% Reliance Jio Infocomm Limited NCD 5.39 (MD 16/04/2023) 5.39 9.37% Power Finance Corporation Ltd NCD 4.55 (MD 19/08/2024) 3.61 8.90% Steel Authority Of India (MD 01/05/2019) CALL 3.34 FR 01/05 9.74% Tata Sons Ltd. NCD (MD 13/01/2024) 2.31 9.36% Power Finance Corpn. Ltd. NCD (MD 01/08/2021) 2.26 9.15% Export Import Bank Of India NCD (MD 05/09/2022) 2.25 8.49% NTPC Ltd Bonus NCD Part Redemption 0.01 MD (25/03/2025) (FV) Equity 8.59		
8.40% Nuclear Power Corp Of India Ltd (D) (MD 28/11/2028) SE 9.04% Rural Electrification Corpn. Ltd. NCD (MD 12/10/2019) 8.12% ONGC Mangalore Petrochemicals Limited NCD (MD 10/06/2019) 8.00% Reliance Jio Infocomm Limited NCD (MD 16/04/2023) 9.37% Power Finance Corporation Ltd NCD (MD 19/08/2024) 10.70% IRFC NCD (MD 11/09/2023) 3.61 8.90% Steel Authority Of India (MD 01/05/2019) CALL FR 01/05 9.74% Tata Sons Ltd. NCD (MD 13/01/2024) 2.31 9.36% Power Finance Corpn. Ltd. NCD (MD 01/08/2021) 2.26 9.15% Export Import Bank Of India NCD (MD 05/09/2022) 2.25 8.49% NTPC Ltd Bonus NCD Part Redemption MD (25/03/2025) (FV) Equity 8.59		
(MD 28/11/2028) SE 9.63 9.04% Rural Electrification Corpn. Ltd. NCD 8.95 (MD 12/10/2019) 8.95 8.12% 0NGC Mangalore Petrochemicals Limited NCD 7.78 (MD 10/06/2019) 5.39 8.00% Reliance Jio Infocomm Limited NCD 4.55 (MD 16/04/2023) 3.37% Power Finance Corporation Ltd NCD (MD 19/08/2024) 4.55 10.70% IRFC NCD (MD 11/09/2023) 3.61 8.90% Steel Authority Of India (MD 01/05/2019) CALL 3.34 FR 01/05 3.74% Tata Sons Ltd. NCD (MD 13/01/2024) 2.31 9.74% Tata Sons Ltd. NCD (MD 13/01/2024) 2.31 9.15% Export Import Bank Of India NCD (MD 05/09/2022) 2.25 8.49% NTPC Ltd Bonus NCD Part Redemption 0.01 MD (25/03/2025) (FV) Equity 8.59	•	50.28
9.04% Rural Electrification Corpn. Ltd. NCD (MD 12/10/2019) 8.12% ONGC Mangalore Petrochemicals Limited NCD (MD 10/06/2019) 8.00% Reliance Jio Infocomm Limited NCD (MD 16/04/2023) 9.37% Power Finance Corporation Ltd NCD (MD 19/08/2024) 10.70% IRFC NCD (MD 11/09/2023) 3.61 8.90% Steel Authority Of India (MD 01/05/2019) CALL FR 01/05 9.74% Tata Sons Ltd. NCD (MD 13/01/2024) 2.31 9.36% Power Finance Corpn. Ltd. NCD (MD 01/08/2021) 2.26 9.15% Export Import Bank Of India NCD (MD 05/09/2022) 2.25 8.49% NTPC Ltd Bonus NCD Part Redemption MD (25/03/2025) (FV) Equity 8.59		9.85
8.12% ONGC Mangalore Petrochemicals Limited NCD (MD 10/06/2019) 7.78 8.00% Reliance Jio Infocomm Limited NCD (MD 16/04/2023) 5.39 9.37% Power Finance Corporation Ltd NCD (MD 19/08/2024) 4.55 10.70% IRFC NCD (MD 11/09/2023) 3.61 8.90% Steel Authority Of India (MD 01/05/2019) CALL FR 01/05 3.34 FR 01/05 2.31 9.74% Tata Sons Ltd. NCD (MD 13/01/2024) 2.31 9.36% Power Finance Corpn. Ltd. NCD (MD 01/08/2021) 2.26 9.15% Export Import Bank Of India NCD (MD 05/09/2022) 2.25 8.49% NTPC Ltd Bonus NCD Part Redemption MD (25/03/2025) (FV) 0.01	9.04% Rural Electrification Corpn. Ltd. NCD	8.95
8.00% Reliance Jio Infocomm Limited NCD (MD 15/04/2023) 5.39 9.37% Power Finance Corporation Ltd NCD (MD 19/08/2024) 4.55 10.70% IRFC NCD (MD 11/09/2023) 3.61 8.90% Steel Authority 0f India (MD 01/05/2019) CALL FR 01/05 3.34 9.74% Tata Sons Ltd. NCD (MD 13/01/2024) 2.31 9.36% Power Finance Corpn. Ltd. NCD (MD 01/08/2021) 2.26 9.15% Export Import Bank 0f India NCD (MD 05/09/2022) 2.25 8.49% NTPC Ltd Bonus NCD Part Redemption MD (25/03/2025) (FV) 0.01	8.12% ONGC Mangalore Petrochemicals Limited NCD	7.78
9.37% Power Finance Corporation Ltd NCD (MD 19/08/2024) 3.61 10.70% IRFC NCD (MD 11/09/2023) 3.61 8.90% Steel Authority Of India (MD 01/05/2019) CALL FR 01/05 9.74% Tata Sons Ltd. NCD (MD 13/01/2024) 2.31 9.36% Power Finance Corpn. Ltd. NCD (MD 01/08/2021) 2.26 9.15% Export Import Bank Of India NCD (MD 05/09/2022) 2.25 8.49% NTPC Ltd Bonus NCD Part Redemption MD (25/03/2025) (FV) Equity 8.59	(MD 16/04/2023)	5.39
10.70% IRFC NCD (MD 11/09/2023) 3.61 8.90% Steel Authority Of India (MD 01/05/2019) CALL FR 01/05 2.31 9.74% Tata Sons Ltd. NCD (MD 13/01/2024) 2.26 9.15% Export Import Bank Of India NCD (MD 05/09/2022) 2.25 8.49% NTPC Ltd Bonus NCD Part Redemption MD (25/03/2025) (FV)	9.37% Power Finance Corporation Ltd NCD	4.55
## 01/05 9.74% Tata Sons Ltd. NCD (MD 13/01/2024) 9.36% Power Finance Corpn. Ltd. NCD (MD 01/08/2021) 9.15% Export Import Bank Of India NCD (MD 05/09/2022) 8.49% NTPC Ltd Bonus NCD Part Redemption MD (25/03/2025) (FV) Equity 8.59	10.70% IRFC NCD (MD 11/09/2023)	3.61
9.74% Tata Sons Ltd. NCD (MD 13/01/2024) 2.31 9.36% Power Finance Corpn. Ltd. NCD (MD 01/08/2021) 2.26 9.15% Export Import Bank Of India NCD (MD 05/09/2022) 2.25 8.49% NTPC Ltd Bonus NCD Part Redemption MD (25/03/2025) (FV) 0.01 Equity 8.59		3.34
9.36% Power Finance Corpn. Ltd. NCD (MD 01/08/2021) 2.26 9.15% Export Import Bank 0f India NCD (MD 05/09/2022) 2.25 8.49% NTPC Ltd Bonus NCD Part Redemption 0.01 MD (25/03/2025) (FV) Equity 8.59		2.31
8.49% NTPC Ltd Bonus NCD Part Redemption MD (25/03/2025) (FV) Equity 8.59	9.36% Power Finance Corpn. Ltd. NCD (MD 01/08/2021)	2.26
MD (25/03/2025) (FV) 0.01 Equity 8.59		2.25
	·	0.01
Reliance Industries Limited 0.88	Equity	8.59
	Reliance Industries Limited	0.88

HDFC Bank Limited	0.84
Infosys Limited	0.64
Housing Development Finance Corporation	0.56
ITC Limited	0.44
ICICI Bank Limited	0.42
Larsen & Toubro Limited	0.37
Sun Pharmaceuticals Industries Limited	0.28
Kotak Mahindra Bank Limited	0.23
Asian Paints Limited	0.22
Mahindra & Mahindra Limited	0.21
Crompton Greaves Consumer Electricals Limited	0.21
Marico Limited	0.20
State Bank of India	0.17
IndusInd Bank Limited	0.17
Dr Reddy Laboratories	0.17
GAIL (India) Limited	0.16
Delta Corp Limited	0.15
KPIT Technologies Limited	0.15
Bajaj Finance Limited	0.15
Maruti Suzuki India Limited	0.14
Indian Oil Corporation Limited	0.13
Future Retail Limited	0.12
Bharti Airtel Limited	0.12
Wipro Limited	0.12
NTPC Limited	0.11
Majesco Limited	0.11
Petronet LNG Limited	0.11
Khadim India Limited	0.10
Axis Bank Limited	0.10
Cyient Limited	0.10
Sonata Software Limited	0.09
Ultratech Cement Limited	0.09
Titan Company Limited	0.09
Dixon Technologies (India) Ltd	0.09
S.P.Apparels Limited	0.09
Persistent Systems Limited	0.09
Ujjivan Financial Services Limited	0.09
Dabur India Limited	0.05
Welspun India Limited	0.05
6% Zee Entertainment Enterprises Ltd Cum Red Non Con Pref Share	0.01
	4.70
MMI, Deposits, CBLO & Others CBLO - 01 Oct 2018	1.79
0000 0.0002010	1.7 3

MMI, Deposits, CBLO & Others	4.70
CBLO - 01 Oct 2018	1.79
Cash & Cash Equivalent	2.91

Pension Growth Fund

Government Securities

7.59% GOI 2029 (MD 20/03/2029) 8.83% GOI 2041 (MD 12/12/2041)

Reliance Industries Limited

Housing Development Finance Corporation

HDFC Bank Limited

Larsen & Toubro Limited

Infosys Limited

21.46

1.97

1.71

1.32

1.17

0.87

Option

HDFC Bank Limited

Reliance Industries Limited

7.50% GOI 2034 (10.08.2034)	3.04
8.24% GOI 2033 (MD 10/11/2033)	2.00
8.28% GOI 2027 (MD 21/09/2027)	1.08
8.83% GOI 2023 (MD 25/11/2023)	1.03
8.30% GOI 2042 (MD 31/12/2042)	1.00
6.01% GOI 2028 (MD 25/03/2028)	0.71
Corporate Debt	39.18
9.37% Power Finance Corporation Ltd NCD	8.16
(MD 19/08/2024)	0.10
8.90% Steel Authority Of India (MD 01/05/2019) CALL	7.98
FR 01/05	
7.52% NHPC Ltd NCD SR-V2 STRRP A (MD 06/06/2023)	5.31
HDFC Ltd. ZCB (MD 10/05/2021)Series P-010	4.80
9.24% LIC Housing Finance Ltd NCD (MD 30/09/2024)	4.06
7.89% Can Fin Homes Ltd. NCD MD (18/05/2022) Series 6	2.33
8.30% Rural Electrification Corpn. Ltd. NCD (MD 10/04/2025)	2.33
7.79% HDB Fin.Ser.Ltd NCD SR-A/1/104 Op 1	1.99
(MD 14/06/2019)	
8.70% Power Finance Corporation Ltd. NCD (MD 14/05/2025)	1.19
9.70% L&T Infra Debt Fund Ltd NCD (MD 10/06/2024)	1.03
Option	
Equity	18.63

ITC Limited	0.84
Mahindra & Mahindra Limited	0.73
Kotak Mahindra Bank Limited	0.72
Tata Consultancy Services Limited	0.70
IndusInd Bank Limited	0.64
ICICI Bank Limited	0.57
Nestle India Limited	0.50
Sun Pharmaceuticals Industries Limited	0.50
Asian Paints Limited	0.49
Hindustan Unilever Limited	0.43
State Bank of India	0.42
Zee Entertainment Enterprises Limited	0.38
Divis Laboratories Limited	0.37
Tech Mahindra Limited	0.34
Marico Limited	0.34
Maruti Suzuki India Limited	0.32
Dabur India Limited	0.32
Delta Corp Limited	0.30
GAIL (India) Limited	0.29
Engineers India Limited	0.29
NTPC Limited	0.24
Crompton Greaves Consumer Electricals Limited	0.24
Chambal Fertilisers N Chemicals Limited	0.24
Ambuja Cements Limited	0.22
Bandhan Bank Ltd	0.21
Grasim Industries Limited	0.20
Petronet LNG Limited	0.19
Mahindra N Mahindra Financial Services Limited	0.17
Coal India Limited	0.15
PI Industries Limited	0.14
Tata Steel Limited	0.09
6% Zee Entertainment Enterprises Ltd Cum Red Non Con	0.03
Pref Share	0.03
Tata Steel Ltd Partly Paid Shares	0.001
MMI, Deposits, CBLO & Others	20.73
CBLO - 01 Oct 2018	5.04
9.75% State Bank Of Bikaner FD QTR Comp	2.00
(MD 24/05/2019)	3.96
SBI Liquid Fund - Regular Plan - Growth	2.92
Reliance Liquid Fund-Growth Option	2.80
Cash & Cash Equivalent	6.00

Government Securities	26.80
8.28% GOI 2027 (MD 21/09/2027)	9.49
7.59% GOI 2026 (MD 11/01/2026)	7.32
8.30% GOI 2042 (MD 31/12/2042)	4.52
9.95% Food Corporation Of India NCD (MD 07/03/2022)	2.33
9.15% GOI 2024 (MD 14/11/2024)	1.59
8.60% GOI 2028 (MD 02/06/2028)	1.55
Corporate Debt	35.05
	1
9.25% Power Grid Corporation Ltd NCD (MD 09/03/2027) 9.20% Cholamandalam Invt And Fin Co Ltd NCD	7.68
(MD 29/03/2019)	4.75
8.12% Export Import Bank Of India NCD (MD 25/04/2031)	
SR-T02	3.41
9.55% Hindalco Industries Ltd. NCD (MD 25/04/2022)	2.27
8.90% Steel Authority Of India (MD 01/05/2019)	2.25
CALL FR 01/05	2.25
9.81% Power Finance Corporation Ltd (MD 07/10/2018)	2.04
8.74% Mahindra Rural Housing Finance NCD	1.88
(MD 05/08/2019)	1.00
9.37% Power Finance Corporation Ltd NCD	1.54
(MD 19/08/2024)	1.50
8.40% Larsen & Toubro Ltd NCD (MD 24/09/2020)	1.50
8.05% NTPC Ltd NCD (MD 05/05/2026)-Series 60	1.44
10.70% IRFC NCD (MD 11/09/2023)	1.22
9.02% Rural Electrification Corpn. Ltd. NCD	0.91
(MD 19/11/2022) 8.72% Kotak Mahindra Bank Ltd NCD (MD 14/01/2022)	0.75
8.50% Repco Home Finance Ltd NCD (MD 04/10/2019)	0.75
8.49% L&T Infra Debt Fund Ltd NCD (MD 04/10/2019)	0.73
8.13% Power Grid Corporation NCD (MD 25/01/2025)	0.74
9.15% Export Import Bank Of India NCD (MD 05/09/2022)	0.74
9.70% L&T Infra Debt Fund Ltd NCD (MD 10/06/2024)	0.01
5.7 6 /6 EQT HING DEDCT GITG ELG NCD (NID 10/00/2024)	0.58

Pension Enrich Fund

Infosys Limited	2.07
ITC Limited	2.02
Housing Development Finance Corporation	1.61
ICICI Bank Limited	1.26
Larsen & Toubro Limited	1.21
Kotak Mahindra Bank Limited	1.09
Tata Consultancy Services Limited	0.96
Mahindra & Mahindra Limited	0.95
IndusInd Bank Limited	0.92
Maruti Suzuki India Limited	0.81
State Bank of India	0.75
Petronet LNG Limited	0.60
Cyient Limited	0.56
Sun Pharmaceuticals Industries Limited	0.55
Axis Bank Limited	0.54
Hindustan Unilever Limited	0.53
Nestle India Limited	0.53
ACC Limited	0.52
Marico Limited	0.51
Delta Corp Limited	0.51
Sonata Software Limited	0.49
Future Retail Limited	0.45
GAIL (India) Limited	0.43
Majesco Limited	0.41
Ujjivan Financial Services Limited	0.40
Container Corporation Of India Limited	0.40
Ambuja Cements Limited	0.39
Tech Mahindra Limited	0.391
Asian Paints Limited	0.39
Bajaj Finserv Limited	0.39
Dabur India Limited	0.36
Chambal Fertilisers N Chemicals Limited	0.36
Divis Laboratories Limited	0.35
Mphasis Limited	0.35
Mahanagar Gas Limited	0.34
Dr Reddy Laboratories	0.32
Crompton Greaves Consumer Electricals Limited	0.31
Hero Motocorp Limited	0.30
Zee Entertainment Enterprises Limited	0.29
S.P.Apparels Limited	0.29
MRF Limited	0.24
Steel Authority Of India Limited	0.24
7.5% Vedanta Ltd Red Pref Share (26/10/2018)	0.09
6% Zee Entertainment Enterprises Ltd Cum Red Non Con	0.03
Pref Share	0.00
MMI, Deposits, CBLO & Others	5.39

MMI, Deposits, CBLO & Others	5.39
SBI Liquid Fund - Regular Plan - Growth	1.75
Kotak Liquid Regular Plan Growth	1.47
Aditya Birla Sun Life Liquid Fund - Growth	0.38
Cash & Cash Equivalent	1.79

Equity

32.76

3.32

2.90

For any service related queries, please contact us:





care.lifeinsurance@adityabirlacapital.com



adityabirlasunlifeinsurance.com

Aditya Birla Sun Life Insurance Company Limited

(Formerly known as Birla Sun Life Insurance Company Limited)

Write to us at: Customer Service, Aditya Birla Sun Life Insurance Company Limited, G Corp Tech Park, 6th Floor, Kasar Wadavali, Ghodbunder Road, Thane - 400601.

Registered office: Aditya Birla Sun Life Insurance Company Limited, One Indiabulls Centre, Tower 1, 16th Floor, Jupiter Mill Compound, 841, Senapati Bapat Marg, Elphinstone Road, Mumbai - 400 013 Tel. No. +91 22 6723 9100 | CIN: U99999MH2000PLC128110 | Reg. No. 109



adityabirlacapital.com

All Rights Reserved. No part of this publication may be reproduced or transmitted in any form or by any means, electronic or mechanical, including photocopy, recording or any information storage and retrieval system, without permission in writing from Aditya Birla Sun Life Insurance Company Limited.