Individual Fund Factsheet April 2023

Life Insurance

Aditya Birla Sun Life Insurance Company Limited



Aditya Birla Sun Life Insurance Company Limited | adityabirlasunlifeinsurance.com

LIFE INSURANCE

Aditya Birla Sun Life Insurance Company Limited



PROTECTING INVESTING FINANCING ADVISING

Index	Page No.
Market Outlook	1
Fund Management Details	3
Investment Performance	4
Liquid Plus	6
Assure Fund	7
Income Advantage Fund	8
Income Advantage Guaranteed Fund	9
Protector Fund	10
Builder Fund	11
Balancer Fund	12
Enhancer Fund	13
Creator Fund	14
Magnifier Fund	15
Maximiser Fund	16
Maximiser Guaranteed Fund	17
Super 20 Fund	18
Multiplier Fund	19
Pure Equity Fund	20
Value & Momentum Fund	21
Capped Nifty Index Fund	22
Asset Allocation Fund	23
MNC Fund	24
Platinum Premier Fund	25
Platinum Advantage Fund	26
Foresight Single Pay Fund	27
Foresight 5 Pay Fund	28
Titanium I Fund	29
Pension Nourish Fund	30
Pension Growth Fund	31
Pension Enrich Fund	32
Linked Discontinued Policy Fund	33
Pension Discountinued Fund	34
Annexure	35

Market Update

Economy Review

The key events in the month were -

Domestic Factors

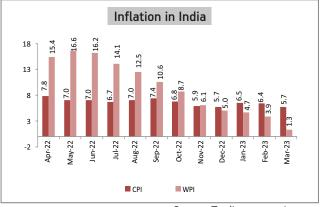
- a) GST Collection- India's GST collection in April,23 rose 12% yoy to hit an all-time high of Rs 1.87tn. The robust mop-up was mainly driven by a boost in year-end sales, data analytics ensuring better compliance, and sustained economic growth.
- b) Manufacturing PMI- India's Manufacturing PMI in April'23 inched up to 57.2 from 56.4 last month.
- c) Services PMI- India's Service PMI surged to a 13 year high in April'23 to 62.0 compared to 57.8 in March'23.
- d) Trade Deficit- In FY23, exports and imports reached their record highs at \$448bn (FY22-\$422bn) and \$714bn (\$613bn) causing the trade deficit to widen to record highs of \$267bn (Vs \$191bn last year). In FY23, services trade surplus reached record high of \$142bn (FY22-\$108bn).
- e) Monsoon- Skymet expects the upcoming monsoon to be 'below normal', whereas IMD expects normal monsoon.

Global Factors

- a) FED- The Federal Reserve raised interest rates by 25 bps in its May meeting to 5.00%-5.25%, in a unanimous decision.
- b) China- China's GDP rose 4.5% in Q1CY23 compared with 2.9% in Q4CY22.
- c) Crude Oil- Brent crude oil prices fall to below \$75/bbl on weak economic data from China and US.

Domestic Macro Economic Data

Inflation- CPI inflation further eased to 5.7% in March'23 from 6.4% for February'23 core inflation also moderated. WPI inflation moderated to 1.3% in March'23 from peak of ~17%.



Source: Tradingeconomics.com

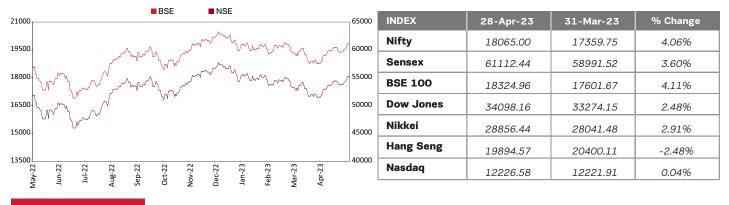
Market Update

Outlook for Equities

Nifty moved up 4.1% in the month of April'23 as macro concerns abated and FII flows in the country increased. Mid-cap and small-cap indices outperformed large-cap indices and were up 6.0% and 7.5%, respectively. The brent crude oil prices corrected by roughly 5% as market assessed slowdown in global growth. IMF lowered India's FY24 GDP growth projection to 5.9% from 6.1%.

On the domestic front, GST collection in April,23 rose 12% yoy to hit an all-time high of Rs 1.87tn. India's Service PMI surged to a 13 year high in April'23 to 62.0 compared to 57.8 in March'23. Skymet expects the upcoming monsoon to be 'below normal', whereas IMD expects normal monsoon. Banking results were mostly in line and in some cases beat expectations while IT results disappointed. FIIs remained net buyers in the month of April'23 to the tune of \$1.5bn and DIIs bought to the tune of \$0.3bn.

Post the recent correction, Nifty is currently trading at ~17x FY25e P/E. We expect Nifty earnings to grow at around 14% CAGR from FY23-25. We remain optimistic on Indian equities post the correction. Investors can continue to invest in equities from a long-term perspective.



Outlook for Debt

RBI MPC surprised the market by keeping key rates unchanged in April'23 monetary policy. Governor Das expressed need to be vigilant on inflation, while uncertainty posed by bank failures in other global economies provided cause for concern. Capacity utilisation has exceeded its long term average and stands at 74.3%, showing strong growth. Governor did state in the press conference that "it's a pause, not a pivot", keeping options open for MPC on either side as we move forward. Dr. Patra also mentioned that core inflation tends to gravitate towards headline inflation if liquidity remains in deficit territory. MPC's outlook on inflation has turned relatively benign as they have also lowered their estimates on crude oil prices to \$85/bbl from \$95/bbl. It is likely that a long pause would follow current pause.

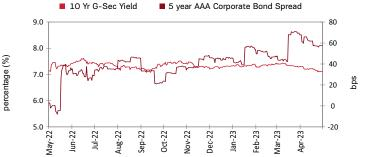
India MPC minutes showed members indicating that further tightening would be possible, but only with the burden of proof on materialising of risks from the monsoon as well as global events. The tone of the minutes was somewhat hawkish, just like the monetary policy statement and Governor statement.

Government spending in end March'23 and early April'23 drove central government to dip into ways and means advances which means borrowing from the RBI. This had the effect of lower core system liquidity and overall tightness in banking system liquidity. Going forward liquidity through natural leakages in system is likely to remain tight.

March'23 CPI inflation moderated to 5.66% compared to February'23 print of 6.44%, led mainly by a favourable base effect and broad easing across food and beverages, and core inflation. Vegetables, and oils and fats led the fall in food prices. March'23 WPI declined to a 30-month low of 1.34% from 3.85% in the previous month helped by favorable base and stable to lower global commodity prices. February'23 IIP grew by 5.5%. As per the sectoral classification, electricity production growth was robust while manufacturing and mining activity growth was somewhat subdued. India April'23 GST collections came in at a record Rs 1.87tn, with known March seasonality adding to good trading conditions.

Global markets have turned towards expectations of a pause from FOMC as early as next June'23 meeting. This came on back of May'23 FOMC doing a dovish hike, key rates now at 5.00%-5.25% range. Chairman Powell said that signs of slowing economy, credit tightness by lenders may lead to lower growth even without a dramatic rise in joblessness, while expressing that inflation still remains high. ECB is expected to however, still continue to hike rates. US 10 year dropped towards 3.33% from 3.49% in previous month.

Markets will watch CPI inflation data, impact of bond supply in new fiscal and movement of liquidity in domestic markets. Globally; crude oil prices, labour market strength in US as well rate expectations will be watched. 10 year yield closed at 7.12% on 28th April'23 lower by 19 bps over the month, trading at below 7% post Fed rate decision. In the near term 10 year is likely to remain between 6.90%-7.25%. Spread of 10 year Gsec with 10 year corporate bond is 36 bps and likely to remain between 35-45 bps.



Key Indices	28-Apr-23	31-Mar-23	% Change		
10 Year G-Sec	7.12	7.31	-2.63%		
5 Year G-Sec	7.00	7.17	-2.36%		
91 Day T Bill	6.78	6.88	-1.45%		
364 Day T-Bill	7.00	7.16	-2.23%		
Call Rates	6.36	7.37	-13.70%		

Fund Management Details

Debt Funds	SFIN No	Fund Manager
Liquid Plus	ULIF02807/10/11BSLLIQPLUS109	Ms. Richa Sharma
Assure Fund	ULIF01008/07/05BSLIASSURE109	Ms. Richa Sharma
Income Advantage Fund	ULIF01507/08/08BSLIINCADV109	Ms. Richa Sharma
Income Advantage Guaranteed Fund	ULIF03127/08/13BSLIINADGT109	Ms. Richa Sharma

Balanced Funds	SFIN No	Fund Manager			
		Equity	Debt		
Protector Fund	ULIF00313/03/01BSLPROTECT109	Mr. Shivraj Gupta	Ms. Richa Sharma		
Builder Fund	ULIF00113/03/01BSLBUILDER109	Mr. Sujit Lodha	Ms. Richa Sharma		
Balancer Fund	ULIF00931/05/05BSLBALANCE109	Mr. Sujit Lodha	Ms. Richa Sharma		
Enhancer Fund	ULIF00213/03/01BSLENHANCE109	Mr. Sameer Mistry	Ms. Richa Sharma		
Creator Fund	ULIF00704/02/04BSLCREATOR109	Mr. Sujit Lodha	Ms. Richa Sharma		

Equity Funds	SFIN No	Fund Manager				
		Equity	Debt			
Magnifier Fund	ULIF00826/06/04BSLIIMAGNI109	Mr. Bhaumik Bhatia	Ms. Richa Sharma			
Maximiser Fund	ULIF01101/06/07BSLIINMAXI109	Mr. Sameer Mistry	-			
Maximiser Guaranteed Fund	ULIF03027/08/13BSLIMAXGT109	Mr. Sameer Mistry	-			
Super 20 Fund	ULIF01723/06/09BSLSUPER20109	Mr. Sameer Mistry	-			
Multiplier Fund	ULIF01217/10/07BSLINMULTI109	Mr. Bhaumik Bhatia	-			
Pure Equity Fund	ULIF02707/10/11BSLIPUREEQ109	Mr. Sameer Mistry	-			
		Mr. Shivraj Gupta	-			
		(Co-Fund Manager)	-			
Value & Momentum Fund	ULIF02907/10/11BSLIVALUEM109	Mr. Bhaumik Bhatia	-			
Capped Nifty Index Fund	ULIF03530/10/14BSLICNFIDX109	Mr. Bhaumik Bhatia	-			
MNC Fund ULIF03722/06/18ABSLIMUMNC109		Mr. Sujit Lodha	Ms. Richa Sharma			

Asset allocation Fund	SFIN No	Fund Manager			
		Equity	Debt		
Asset Allocation Fund	ULIF03430/10/14BSLIASTALC109	Mr. Sameer Mistry	Ms. Richa Sharma		

Pension Funds	SFIN No	Fund Manager			
		Equity	Debt		
Pension Nourish Fund	ULIF00604/03/03BSLNOURISH109	Mr. Bhaumik Bhatia	Ms. Richa Sharma		
Pension Growth Fund	ULIF00504/03/03BSLIGROWTH109	Mr. Bhaumik Bhatia	Ms. Richa Sharma		
Pension Enrich Fund	ULIF00404/03/03BSLIENRICH109	Mr. Bhaumik Bhatia	Ms. Richa Sharma		

Guaranteed NAV Funds	SFIN No	Fund Manager			
		Equity	Debt		
Platinum Premier Fund	ULIF02203/02/10BSLPLATPR1109	Mr. Sameer Mistry	Ms. Richa Sharma		
Platinum Advantage Fund	ULIF02408/09/10BSLPLATADV109	Mr. Sameer Mistry	Ms. Richa Sharma		
Foresight Single Pay Fund	ULIF02610/02/11BSLFSITSP1109	Mr. Sameer Mistry	Ms. Richa Sharma		
Foresight 5 Pay Fund	ULIF02510/02/11BSLFSIT5P1109	Mr. Sameer Mistry	Ms. Richa Sharma		
Titanium I Fund	ULIF01911/12/09BSLITITAN1109	Mr. Sameer Mistry	Ms. Richa Sharma		

Discontinued	Policy Funds	SFIN No	Fund Manager
Linked Discon Policy Fund	tinued	ULIF03205/07/13BSLILDIS109	Ms. Richa Sharma
Pension Disco Policy Fund	ntinued	ULIF03305/07/13BSLIPNDIS109	Ms. Richa Sharma

Fund Manager	No. of Funds Managed								
	Debt Fund	Balanced Fund			Guaranteed NAV Fund	Pension Fund	Discontinued Policy Fund		
Mr. Sameer Mistry	-	1	4	1	5	-	-		
Mr. Sujit Lodha	-	3	1	-	-	-	-		
Mr. Bhaumik Bhatia	-	-	4	-	-	3	-		
Ms. Richa Sharma	4	5	2	1	5	3	2		
Mr. Shivraj Gupta	-	1	-	-	-	-	-		

Performance at a glance as on 28th April 2023

Individual Funds

Figures in percentage (%)

Returns	Period	Liquid Plus	ВМ	Assure	ВМ	Income Advantage	ВМ	Income Advantage Guarantee	ВМ	Protector	ВМ
	1 month	0.51	0.46	0.96	0.83	1.37	1.04	1.45	1.01	1.58	1.40
Absolute	3 months	1.50	1.39	2.27	1.80	2.61	2.12	2.60	2.04	2.59	2.18
	6 months	2.93	2.80	3.92	3.46	4.53	4.01	4.37	3.83	3.97	3.64
	1 Year	5.05	4.90	5.09	4.30	5.66	4.96	5.56	4.59	5.37	4.86
	2 Years	4.08	3.73	4.34	3.56	4.27	3.32	3.93	2.95	4.70	4.00
04.00	3 Years	4.12	3.41	5.13	4.71	5.22	4.15	4.71	3.79	6.08	5.93
CAGR	4 Years	4.63	3.82	6.23	5.71	7.27	5.76	6.69	5.39	6.81	6.64
	5 Years	5.14	4.34	6.59	5.93	7.59	5.96	7.00	5.59	7.07	6.65
	Since Inception	6.46	5.82	8.17	6.63	8.97	6.84	7.59	6.42	8.13	7.22

Returns	Period	Builder	вм	Balancer	ВМ	Enhancer	вм	Creator	ВМ	Magnifier	ВМ
	1 month	1.82	1.68	1.82	1.80	2.03	1.94	2.53	2.51	3.11	3.45
Absolute	3 months	2.59	2.15	2.47	2.06	2.40	2.04	2.55	1.96	1.79	1.74
	6 months	3.76	3.12	3.41	2.71	2.96	2.45	2.06	1.40	0.26	-0.59
	1 Year	5.96	4.74	5.36	4.39	5.36	4.31	5.70	3.98	5.66	3.12
	2 Years	5.65	4.72	5.81	4.78	5.97	5.13	7.78	6.50	11.67	8.69
0400	3 Years	7.93	7.62	9.28	8.16	9.72	9.00	12.77	12.37	20.38	18.10
CAGR	4 Years	7.66	7.22	8.38	7.19	7.74	7.45	9.44	8.37	11.06	9.19
	5 Years	7.70	7.10	8.40	7.01	7.47	7.20	8.93	7.87	9.50	8.36
	Since Inception	9.65	8.03	9.55	7.71	10.29	8.77	11.40	9.06	12.45	11.43

	Returns	Period	Maximiser	BM	Maximiser Guarantee		вм	Multiplier		Pure Equity	Value Momentum	ВМ	Capped Nifty Index	Asset Allocation	мис	
	Absolute	1 month	3.67	3.63	3.92	2.71	3.17	4.08	5.20	4.20	2.97	3.63	3.98	3.10	2.43	
		3 months	2.42	1.76	2.52	2.01	2.16	1.39	3.09	0.50	-0.09	1.76	1.93	2.09	1.71	
		6 months	0.27	-0.78	0.28	0.93	0.15	0.10	0.64	-2.76	-0.28	-0.78	-0.05	0.96	-2.12	
		1 Year	6.34	2.99	6.72	9.51	5.48	5.70	4.92	2.14	6.88	2.98	6.35	6.93	2.48	
		2 Years	12.67	8.96	12.08	12.80	9.65	15.08	12.07	12.45	13.33	8.96	12.09	7.35	4.80	
	04.00	3 Years	22.66	18.99	21.56	21.23	18.43	28.85	28.18	22.46	24.63	18.98	22.53	9.40	11.11	
	CAGR	4 Years	12.22	9.41	11.70	12.91	9.75	13.32	13.52	13.53	10.37	9.40	11.76	9.60	6.89	
		5 Years	10.58	8.51	10.26	12.21	9.62	8.31	7.72	10.07	5.27	8.51	10.88	9.25	-	
		Since Inception	10.35	8.06	11.96	12.14	9.30	12.04	8.19	15.06	10.88	9.68	11.35	10.30	6.73	

Fund Name	Weightage	Index	Weightage	Index	Weightage	Index	SFIN
Liquid Plus	-	-	-	-	100%	Crisil Liquid Fund Index	ULIF02807/10/11BSLLIQPLUS109
Assure	-	-	100%	Crisil Short Term Bond Fund Index	-	-	ULIF01008/07/05BSLIASSURE109
Income Advantage	-	-	80%	Crisil Composite Bond Fund Index	20%	Crisil Liquid Fund Index	ULIF01507/08/08BSLIINCADV109
Income Advantage Guaranteed	-	-	80%	Crisil Composite Bond Fund Index	20%	Crisil Liquid Fund Index	ULIF03127/08/13BSLIINADGT109
Protector	10%	BSE 100	80%	Crisil Composite Bond Fund Index	10%	Crisil Liquid Fund Index	ULIF00313/03/01BSLPROTECT109
Builder	20%	BSE 100	70%	Crisil Composite Bond Fund Index	10%	Crisil Liquid Fund Index	ULIF00113/03/01BSLBUILDER109
Balancer	25%	BSE 100	65%	Crisil Composite Bond Fund Index	10%	Crisil Liquid Fund Index	ULIF00931/05/05BSLBALANCE109
Enhancer	30%	BSE 100	60%	Crisil Composite Bond Fund Index	10%	Crisil Liquid Fund Index	ULIF00213/03/01BSLENHANCE109
Creator	50%	BSE 100	40%	Crisil Composite Bond Fund Index	10%	Crisil Liquid Fund Index	ULIF00704/02/04BSLCREATOR109
Magnifier	85%	BSE 100	-	-	15%	Crisil Liquid Fund Index	ULIF00826/06/04BSLIIMAGNI109
Maximiser	90%	BSE 100	-	-	10%	Crisil Liquid Fund Index	ULIF01101/06/07BSLIINMAXI109
Maximiser Guaranteed	-	-	-	-	-	-	ULIF03027/08/13BSLIMAXGT109
Super 20	90%	BSE Sensex	-	-	10%	Crisil Liquid Fund Index	ULIF01723/06/09BSLSUPER20109
Multiplier	90%	Nifty Midcap 100	-	-	10%	Crisil Liquid Fund Index	ULIF01217/10/07BSLINMULTI109
Pure Equity	-	-	-	-	-	-	ULIF02707/10/11BSLIPUREEQ109
Value & Momentum	90%	BSE 100	-	-	10%	Crisil Liquid Fund Index	ULIF02907/10/11BSLIVALUEM109
Asset Allocation	-	-	-	-	-	-	ULIF03430/10/14BSLIASTALC109
MNC	-	-	-	-	-	-	ULIF03722/06/18ABSLIMUMNC109
Capped Nifty Index	-	-	-	-	-	-	ULIF03530/10/14BSLICNFIDX109
Disclaimer:							

Disclaimer: This document is issued by ABSLI. While all reasonable care has been taken in preparing this document, no responsibility or liability is accepted for errors of fact or for any opinion expressed herein. This document is for information purposes only. It does not constitute any offer, recommendation or solicitation to any person to enter into any transaction or adopt any investment strategy, nor does it constitute any prediction of likely future movements in NAVs. Past performance is not necessarily indicative of future performance. We have reviewed the report, and in so far as it includes current or historical information, it is believed to be reliable though its accuracy or completeness cannot be guaranteed. Neither Aditya Birla Sun Life Insurance Company Limited, nor any person connected with it, accepts any liability arising from the use of this document. You are advised to make your own independent judgment with respect to any matter contained herein. The funds do not in any way indicate their quality, future prospects or returns. The premium paid in unit linked life insurance policies are subject to investment risk associated with capital markets and the unit price of the units may go up or down based on the performance of investment fund and factors influencing the capital market and the policyholder. The release is the subject matter of solicitation. **BEWARE OF SPURIOUS PHONE CALLS AND FICTITIOUS/FRAUDULENT OFFERS**: IRDA clarifies to public that IRDA or its officials do not involve inactivities like sale of any kind of insurance or financial products nor invest premiums. IRDA does not announce any bonus. Public receiving such phone calls are equested to lodge a police complaint along with details of phone call, number.

Performance at a glance as on 28th April 2023

Guaranteed	NAV Funds			Figures i	n percentage (%)	
Returns	Period	Platinum Premier	Platinum Advantage	Foresight - Single Pay	Foresight - 5 Pay	Titanium I
	1 month	0.27	0.29	0.35	0.60	-0.14
Absolute	3 months	0.84	0.87	1.01	1.36	-0.42
10001010	6 months	1.67	1.78	1.73	2.43	-0.86
	1 Year	2.92	3.30	3.07	3.31	-1.75
	2 Years	1.99	2.53	2.39	2.54	-1.75
04.05	3 Years	1.75	2.42	2.81	2.81	-1.75
CAGR	4 Years	2.25	2.44	3.82	2.94	-0.47
	5 Years	2.59	3.13	4.37	3.62	0.44
	Since Inception	6.28	5.76	7.03	5.92	5.65

Pension Funds

Figures in percentage (%)

Returns	Period	Pension - Nourish	вм	Pension - Growth	вм	Pension - Enrich	вм
	1 month	1.58	1.40	1.82	1.68	2.16	1.96
Absolute	3 months	2.45	2.18	2.57	2.15	2.41	2.00
	6 months	4.01	3.64	3.91	3.12	2.92	2.32
	1 Year	5.60	4.86	6.01	4.74	5.79	4.29
	2 Years	4.99	4.00	5.90	4.72	6.65	5.26
04.05	3 Years	6.98	5.93	8.94	7.62	10.94	9.54
CAGR	4 Years	7.72	6.64	8.66	7.22	8.99	7.48
	5 Years	7.84	6.65	8.58	7.10	8.50	7.21
	Since Inception	8.17	7.18	9.79	8.13	10.84	9.23

Returns	Period	Linked Discontinued Policy Fund	Pension Discontinued Policy Fund
	1 month	0.46	0.46
Absolute	3 months	1.38	1.42
	6 months	2.75	2.80
	1 Year	4.73	4.90
	2 Years	3.97	4.10
04.05	3 Years	3.83	3.96
CAGR	4 Years	4.20	4.24
	5 Years	4.63	4.64
	Since Inception	5.37	5.36

E and Manual							
Fund Name	Weightage	Index	Weightage	Index	Weightage	Index	SFIN
Platinum Premier	-	-	-	-	-	-	ULIF02203/02/10BSLPLATPR1109
Platinum Advantage	-	-	-	-	-	-	ULIF02408/09/10BSLPLATADV109
Foresight - Single Pay	-	-	-	-	-	-	ULIF02610/02/11BSLFSITSP1109
Foresight - 5 Pay	-	-	-	-	-	-	ULIF02510/02/11BSLFSIT5P1109
Titanium I	-	-	-	-	-	-	ULIF01911/12/09BSLITITAN1109
Pension Nourish	10%	BSE 100	80%	Crisil Composite Bond Fund Index	10%	Crisil Liquid Fund Index	ULIF00604/03/03BSLNOURISH109
Pension Growth	20%	BSE 100	70%	Crisil Composite Bond Fund Index	10%	Crisil Liquid Fund Index	ULIF00504/03/03BSLIGROWTH109
Pension Enrich	35%	BSE 100	55%	Crisil Composite Bond Fund Index	10%	Crisil Liquid Fund Index	ULIF00404/03/03BSLIENRICH109
Linked Discontinued Policy Fund	-	-	-	-	-	-	ULIF03205/07/13BSLILDIS109
Pension Discontinued Policy Fund	-	-	-	-	-	-	ULIF03305/07/13BSLIPNDIS109
						-	

Disclaimer:

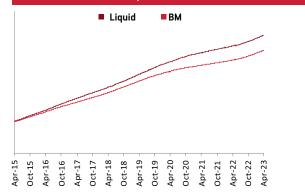
This document is issued by ABSLI. While all reasonable care has been taken in preparing this document, no responsibility or liability is accepted for errors of fact or for any opinion expressed herein. This document is for information purposes only. It does not constitute any offer, recommendation or solicitation to any person to enter into any transaction or adopt any investment strategy, nor does it constitute any prediction of likely thure performance. We have reviewed the report, and in so far as it includes current to historical information, it is believed to be reliable though its accuracy or completeness cannot be guaranteed. Neither Aditya Bird Sun Life Insurance Company Limited, nor any person connected with it, accepts any liability arising from the use of this document. You are advised to make your own independent judgment with respect to any matter contained herein. The investment risk in investment portfolio is borne by the policyholder. The premium paid in unit linked life insurance policies are subject to investment risk associated with capital markets and the unit price of the units may go up or down based on the performance or investment fund and factors influencing the capital market and the policyholder is responsible for his/her decisions Insurance is the subject matter of solicitation. **BEWARE OF SPURIOUS PHONE CALLS AND FICTITIOUS/FRAUDULENT OFFERS:** IRDA clarifies to public that IRDA or its officials do not involve inactivities like sale of any kind of insurance or financial products nor invest premiums. IRDA does not announce any bonus. Public receiving such phone calls are requested to lodge a police complaint along with details of phone call, are requested to lodge a police complaint along with details of phone calls.

OBJECTIVE: To provide superior risk-adjusted returns with low volatility at a high level of safety and liquidity through investments in high quality short term fixed income instruments – upto one year maturity.

STRATEGY: Fund will invest in high quality short-term fixed income instruments – upto one year maturity. The endeavour will be to optimize returns while providing liquidity and safety with very low risk profile.

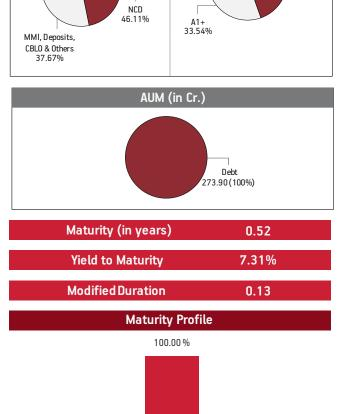
NAV as on 28th April 2023: ₹ 20.0851

Asset held as on 28th April 2023: ₹ 273.90 Cr



SECURITIES	Holding
GOVERNMENT SECURITIES	16.21%
364 Days TBill (MD 10/08/2023)	5.02%
364 Days TBill (MD 31/08/2023)	3.58%
364 Days TBill (MD 14/09/2023)	2.67%
364 Days TBill (MD 21/12/2023)	1.75%
364 Days TBill (MD 07/03/2024)	1.72%
9.52% State Developement-Andhra Pradesh	4 4 4 9 /
(MD 18/12/2023)	1.11%
364 Days TBill (MD 15/06/2023)	0.36%
CORPORATE DEBT	46.11%
5.04% IRFC NCD (MD 05/05/2023)	6.20%
7.05% Reliance Industries NCD (MD 13/09/2023)	5.83%
6.8975% LIC Housing Finance Ltd NCD (MD 16/11/2023)	5.46%
5.69% REC Limited NCD (MD 30/09/2023)	5.43%
7.60% Axis Bank Ltd NCD (MD 20/10/2023)	5.29%
7.28% HDFC Ltd. NCD Aa-007 MD (01/03/2024)	3.64%
5.47% Power Finance Corpn. Ltd. NCD (19/08/2023)	3.62%
5.32% LIC Housing Finance Ltd NCD (MD 30/11/2023)	3.24%
9.20% Cholamandalam Invt And Fin Co Ltd NCD	
(MD 09/11/2023)	1.84%
8.02% BPCL Ltd NCD (MD 11/03/2024)	1.83%
Other Corporate Debt	3.72%
MMI, Deposits, CBL0 & Others	37.67%

Asset Allocation Rating Profile



Less than 2 years

Fund Update:

The average maturity of the fund has slightly increased to 0.52 years from 0.48 years on a MOM basis.

Liquid plus fund continues to be predominantly invested in highest rated fixed income instruments.

Date of Inception: 09-Mar-12

BENCHMARK: Crisil Liquid Fund Index

FUND MANAGER: Ms. Richa Sharma

Refer annexure for complete portfolio details.

Date of Inception: 12-Sep-05

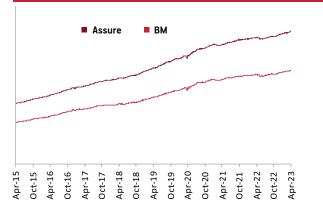
OBJECTIVE: To provide capital conservation at a high level of safety and liquidity through judicious investments in high quality short-term debt.

STRATEGY: To generate better return with low level of risk through investment into fixed interest securities having short-term maturity profile.

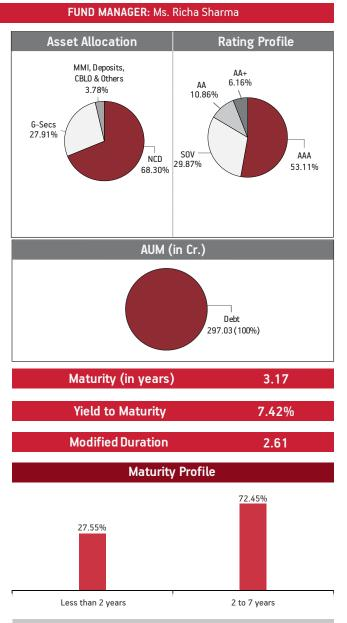
NAV as on 28th April 2023: ₹ 39.9281

BENCHMARK: Crisil Short Term Bond Fund Index





SECURITIES	Holding
GOVERNMENT SECURITIES	27.91%
7.38% GOI 2027 (MD 20/06/2027)	18.77%
5.63% GOI 2026 (MD 12/04/2026)	8.12%
8.20% Oil Mkt Co GOI Bond 2024 (MD 15/09/2024)	1.02%
CORPORATE DEBT	68.30%
7.70% Axis Finance Limited (MD 08/09/27)	8.48%
8.30% Kotak Infrastructure Debt Fund Ltd NCD	
(MD 19.05.28)	7.39%
7.7201% LIC Housing Finance Ltd NCD (MD 12/02/2026)	6.78%
6.43% Godrej Industries Ltd. NCD MD (26/04/24) (Step Up	5.31%
6.59% Rashtriya Chem. & Fertilizers Ltd.	
NCD (MD 31/01/2025)	5.26%
8.50% Cholamandalam Invt And Fin Co Ltd	
NCD (MD 27/03/2026)	5.15%
7.92% ABFL NCD (MD 27/12/2027)	4.96%
5.70% Kotak Mahindra Prime Ltd NCD (MD 19/07/2024)	3.96%
7.77% HDFC Ltd. NCD Aa-008 MD (28/06/2027)	3.74%
7.90% Mahindra And Mahindra Fin Serv Ltd	
NCD (MD 30/08/2027)	3.41%
Other Corporate Debt	13.87%
MMI, Deposits, CBL0 & Others	3.78%



Fund Update:

The average maturity of the fund has increased to 3.17 years from 3.16 years on a MOM basis.

Assure fund continues to be predominantly invested in highest rated fixed income instruments.

Income Advantage Fund SFIN No.ULIF01507/08/08BSLIINCADV109

About The Fund

OBJECTIVE: To provide capital preservation and regular income, at a high level of safety over a medium term horizon by investing in high quality debt instruments.

STRATEGY: To actively manage the fund by building a portfolio of fixed income instruments with medium term duration. The fund will invest in government securities, high rated corporate bonds, high quality money market instruments and other fixed income securities. The quality of the assets purchased would aim to minimize the credit risk and liquidity risk of the portfolio. The fund will maintain reasonable level of liquidity.

NAV as on 28th April 2023: ₹ 35.3459

Asset held as on 28th April 2023: ₹ 808.87 Cr


Income Advantage BM Oct-15 Apr-16 Oct-16 Apr-17 0ct-17 Apr-18 Oct-18 Apr-19 Oct-19 Apr-20 Oct-20 Apr-21 Apr-22 Oct-22 Apr-15 Oct-21 Apr-23

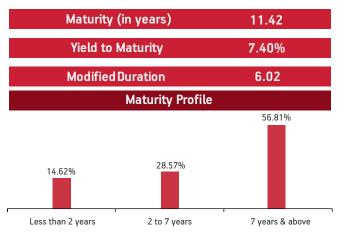
SECURITIES	Holding
GOVERNMENT SECURITIES	57.15%
7.26% GOI 2032 (MD 22/08/2032)	14.78%
7.54% GOI 2036 (MD 23/05/2036)	13.94%
7.36% GOI 2052 (MD 12/09/2052) 6.99% GOI 2051 (MD 15/12/2051)	10.63% 7.96%
7.38% GOI 2027 (MD 20/06/2027)	7.39%
7.40% GOI 2062 (MD 19/09/2062)	1.89%
8.18% State Developement Loan-Tamilnadu 2028	
(MD 19/12/2028)	0.26%
8.19% Karnataka SDL (23/01/2029) 7.63% GOI 2059 (MD 17/06/2059)	0.18% 0.12%
CORPORATE DEBT	39.05%
7.39% SBI Cards & Payment Ltd NCD (MD 15/09/2025)	4,44%
7.80% Can Fin Homes Ltd. NCD MD (24/11/2025)	4.44%
7.80% HDFC Ltd. NCD Aa-010 MD (06/09/2032)	4.55%
5.72% Axis Finance Limited (MD 21/06/24)	3.03%
	3.03% 3.01%
5.40% Kotak Mahindra Prime Ltd NCD (MD 20/09/2024)	
6.35% HDB Financial Services Ltd NCD (MD 11/09/2026)	2.99%
7.95% Mindspace-Reit NCD MD (27/07/2027)	2.09%
8.83% ONGC Petro Additions Limited NCD	
(MD 10/03/2025)	1.90%
7.60% Grasim Industries Ltd. NCD (MD 04/06/2024)	1.86%
9.25% Reliance Jio Infocomm Limited NCD	
(MD 16/06/2024)	1.51%
Other Corporate Debt	10.73%
MMI, Deposits, CBLO & Others	3.81%

FUND MANAGER: Ms. Richa Sharma **Asset Allocation Rating Profile** MMI, Deposits, AA+ AA 5.74% 2.33% CBLO & Others 3.81% SOV 59.74% AAA G-Secs NCD 32.19% 57 15% 39.05%

BENCHMARK: Crisil Composite Bond Fund Index & Crisil Liquid Fund Index

Date of Inception: 22-Aug-08





Fund Update:

Exposure to G-secs has increased to 57.15% from 49.74% and MMI has slightly increased to 3.81% from 3.66% on a MOM basis.

Income Advantage fund continues to be predominantly invested in highest rated fixed income instruments.

Income Advantage Guaranteed Fund SFIN No.ULIF03127/08/13BSLIINADGT109

About The Fund

Date of Inception: 01-Jan-14

OBJECTIVE: To provide capital preservation and regular income, at a high level of safety over a medium term horizon by investing in high quality debt instruments.

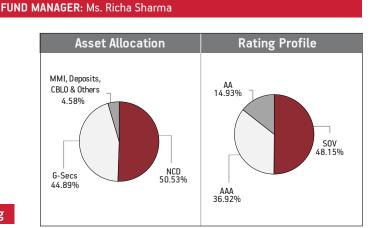
STRATEGY: To actively manage the fund by building a portfolio of fixed income instruments with medium term duration. The fund will invest in government securities, high rated corporate bonds, high quality money market instruments and other fixed income securities. The quality of the assets purchased would aim to minimize the credit risk and liquidity risk of the portfolio. The fund will maintain reasonable level of liquidity.

NAV as on 28th April 2023: ₹ 19.7905

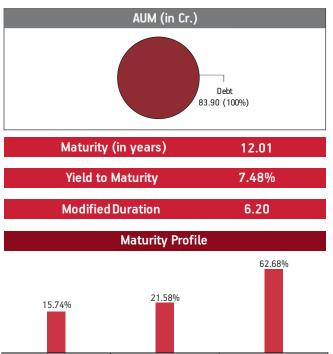
Asset held as on 28th April 2023: ₹ 83.90 Cr

Income Advantage Guranteed BM Apr-19 Oct-15 Apr-16 Oct-16 Apr-17 Oct-17 Apr-18 Oct-18 Oct-19 Apr-20 Oct-20 Apr-21 Apr-22 Apr-23 Apr-15 Oct-21 Oct-22

SECURITIES	Holding
GOVERNMENT SECURITIES	44.89%
7.36% GOI 2052 (MD 12/09/2052)	24.11%
7.26% GOI 2032 (MD 22/08/2032)	7.20%
7.54% GOI 2036 (MD 23/05/2036)	6.72%
7.57% GOI (MD 17/06/2033)	3.07%
8.18% State Developement Loan-Tamilnadu 2028	
(MD 19/12/2028)	2.47%
8.30% GOI 2040 (MD 02/07/2040)	1.32%
CORPORATE DEBT	50.53%
6.59% Rashtriya Chem. & Fertilizers Ltd. NCD	
(MD 31/01/2025)	8.27%
8.51% NABARD NCD (MD 19/12/2033) Series Ltif 3C	6.39%
10.90% AU Small Finance Bank Limited NCD	
(MD 30/05/2025)	6.28%
8.14% Nuclear Power Corpn Of India Ltd	(050)
(MD 25/03/2026) Sr-X	4.87%
6.67% HDFC Life Insurance Co Ltd Call(29/07/25) MD(29/07/30)	4 56%
7.68% Power Finance Corporation Ltd	4.30%
(MD 15/07/2030) Sr 201	3.38%
8.50% NHPC Ltd NCD Sr-T Strrp L (MD 14/07/2030)	3.15%
9.25% Power Grid Corporation Ltd NCD (MD 09/03/2027)	2.52%
8.14% Nuclear Power Corpn Of India Ltd	
(MD 25/03/2027) Sr-Xx	1.83%
8.70% Power Finance Corporation Ltd. NCD	
(MD 14/05/2025)	1.83%
Other Corporate Debt	7.44%
MMI, Deposits, CBLO & Others	4.58%



BENCHMARK: Crisil Composite Bond Fund Index & Crisil Liquid Fund Index



7 years & above

Fund Update:

Less than 2 years

Exposure to G-secs has increased to 44.89% from 43.17% and MMI has decreased to 4.58% to 7.93% on a MOM basis.

2 to 7 years

Income Advantage Guaranteed fund continues to be predominantly invested in highest rated fixed income instruments.

Date of Inception: 22-Mar-01

OBJECTIVE: To generate consistent returns through active management of a fixed income portfolio and focus on creating a long-term equity portfolio, which will enhance the yield of the composite portfolio with minimum risk appetite.

STRATEGY: To invest in fixed income securities with marginal exposure to equity up to 10% at low level of risk. This investment fund is suitable for those who want to preserve their capital and earn steady return on investment through higher exposure to debt securities.

NAV as on 28th April 2023: ₹ 56.3443

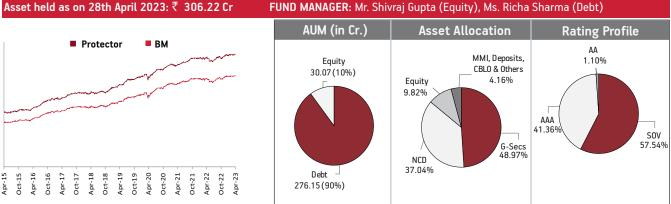
Asset held as on 28th April 2023: ₹ 306.22 Cr

BENCHMARK: BSE 100, Crisil Composite Bond Fund Index & Crisil Liquid Fund Index

TELECOMMUNICATION

POWER

OTHERS



GOVERNMENT SECURITIES 7.26% GOI 2032 (MD 22/08/2032) 7.36% GOI 2052 (MD 12/09/2052) 7.54% GOI 2036 (MD 23/05/2036)	48.97% 13.15% 10.57% 6.70% 5.30% 5.10% 3.16%
7.36% GOI 2052 (MD 12/09/2052) 7.54% GOI 2036 (MD 23/05/2036)	10.57% 6.70% 5.30% 5.10%
7.54% GOI 2036 (MD 23/05/2036)	6.70% 5.30% 5.10%
	5.30% 5.10%
	5.10%
7.38% GOI 2027 (MD 20/06/2027)	
7.88% GOI 2030 (MD 19/03/2030)	3 16%
6.99% GOI 2051 (MD 15/12/2051)	
6.54% GOI 2032 (MD 17/01/2032)	3.04%
7.63% GOI 2059 (MD 17/06/2059)	1.37%
8.32% GOI (MD 02/08/2032)	0.60%
CORPORATE DEBT	37.04%
7.49% NHAI NCD MD (01/08/2029)	8.19%
5.65% Bajaj Finance Limited NCD (MD 10/05/2024)	7.38%
6.48% Sundaram Finance Ltd. NCD (MD 15/05/2026)	6.37%
8.05% HDFC NCD (MD 22/10/2029)-W003 Sr	3.37%
5.70% Kotak Mahindra Prime Ltd NCD (MD 19/07/2024)	3.04%
8.00% HDFC Ltd. NCD Aa-009 MD (27/07/2032)	2.36%
9.25% Power Grid Corporation Ltd NCD (MD 09/03/2027)	1.73%
8.45% HDFC Ltd. NCD MD (18/05/2026) (Series P - 012)	1.68%
7.58% Godrej Industries Ltd. NCD MD (28/09/28) (Step Up	0.96%
7.20% Power Finance Corpn. Ltd. NCD (MD 10/08/2035)	0.80%
Other Corporate Debt EQUITY	1.17% 9.82%
Reliance Industries Limited	0.94%
HDFC Bank Limited ICICI Bank Limited	0.86% 0.78%
Housing Development Finance Corporation	0.78%
Infosys Limited	0.33%
ITC Limited	0.43%
Tata Consultancy Services Limited	0.42 %
Larsen And Toubro Limited	0.29%
Hindustan Unilever Limited	0.27%
Axis Bank Limited	0.27%
Other Equity	4.58%
MMI, Deposits, CBL0 & Others	4.16%

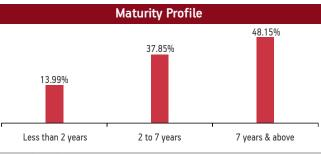
Sectoral Allocation BANKING 25.91% SOFTWARE / IT 12.25% OIL AND GAS 11.44% FINANCIAL SERVICES 11.20% FMCG 10.21% AUTOMOBILE 5.64% PHARMACEUTICALS 3.95% CONSTRUCTION 33% 3

2 58%

2.55%

10.95%

Maturity (in years)	10.38
Yield to Maturity	7.36%
Modified Duration	5.76



Fund Update:

Exposure to G-secs has increased to 48.97% from 43.27% and MMI has increased to 4.16% from 3.17% on a MOM basis.

Protector fund continues to be predominantly invested in highest rated fixed income instruments.

Date of Inception: 22-Mar-01

OBJECTIVE: To build your capital and generate better returns at moderate level of risk, over a medium or long-term period through a balance of investment in equity and debt.

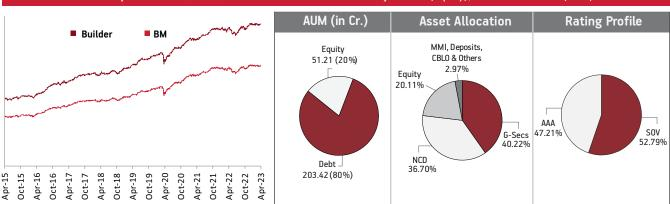
STRATEGY: To generate better return with moderate level of risk through active management of fixed income portfolio and focus on creating long term equity portfolio, which will enhance yield of composite portfolio with low level of risk appetite.

NAV as on 28th April 2023: ₹ 76.7647

Asset held as on 28th April 2023: ₹ 254.63 Cr

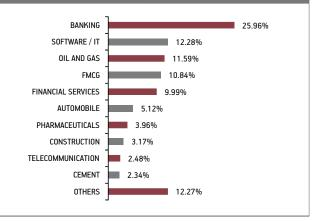
FUND MANAGER: Mr. Sujit Lodha (Equity), Ms. Richa Sharma (Debt)

BENCHMARK: BSE 100, Crisil Composite Bond Fund Index & Crisil Liquid Fund Index



SECURITIES	Holding
GOVERNMENT SECURITIES	40.22%
7.36% GOI 2052 (MD 12/09/2052) 7.54% GOI 2036 (MD 23/05/2036) 7.26% GOI 2032 (MD 22/08/2032) 6.54% GOI 2032 (MD 17/01/2032) 7.88% GOI 2030 (MD 19/03/2030) 8.30% GOI 2040 (MD 02/07/2040) 7.38% GOI 2027 (MD 20/06/2027)	13.11% 8.86% 7.91% 4.15% 4.09% 1.52% 0.60%
CORPORATE DEBT	36.70%
5.70% Kotak Mahindra Prime Ltd NCD (MD 19/07/2024) 7.10% NABARD GOI Fully Serviced NCD (MD 08/02/2030) 6.00% HDFC Ltd. NCD Z-001 MD (29/05/2026) 9.25% Power Grid Corporation Ltd NCD (MD 09/03/2027) 8.12% Export Import Bank Of India NCD	7.70% 5.82% 5.67% 3.32%
(MD 25/04/2031) Sr-T02 8.85% Axis Bank NCD (MD 05/12/2024) 8.29% MTNL NCD (MD 28/11/2024) Series IV-D 2014 8.45% HDFC Ltd. NCD MD (18/05/2026) (Series P - 012) 5.08% HDB Financial Services Ltd NCD	2.04% 2.00% 1.99% 1.61%
(MD 28/11/2023)Sr-160 9.39% Power Finance Corporation Ltd NCD (MD 27/08/2029)	1.55% 1.08%
Other Corporate Debt	3.92%
EQUITY	20.11%
Reliance Industries Limited HDFC Bank Limited ICICI Bank Limited Housing Development Finance Corporation Infosys Limited ITC Limited Tata Consultancy Services Limited Hindustan Unilever Limited Larsen And Toubro Limited Kotak Mahindra Bank Limited Other Equity	1.96% 1.79% 1.57% 1.09% 1.00% 0.82% 0.72% 0.60% 0.57% 0.55% 9.44%
MMI, Deposits, CBL0 & Others	2.97%

Sectoral Allocation



Maturity (in years)	10.24
Yield to Maturity	7.38%
Modified Duration	5.69

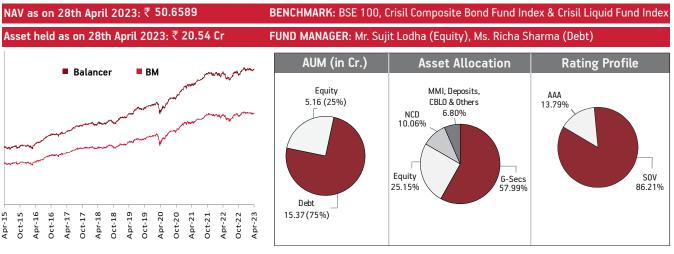


Exposure to NCD has decreased to 36.70% from 37.11% and MMI has decreased to 2.97% from 3.48% on a MOM basis.

Builder fund continues to be predominantly invested in highest rated fixed income instruments.

OBJECTIVE: The objective of this investment fund is to achieve value creation of the policyholder at an average risk level over medium to long-term period.

STRATEGY: The strategy is to invest predominantly in debt securities with an additional exposure to equity, maintaining medium term duration profile of the portfolio.



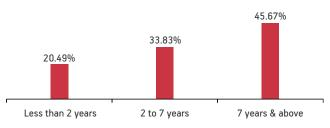
SECURITIES	Holding
GOVERNMENT SECURITIES	57.99%
7.38% GOI 2027 (MD 20/06/2027) 7.54% GOI 2036 (MD 23/05/2036) 7.26% GOI 2032 (MD 22/08/2032) 7.36% GOI 2052 (MD 12/09/2052) 6.54% GOI 2032 (MD 17/01/2032) 8.28% GOI (MD 15/02/2032)	24.68% 12.48% 9.81% 7.39% 2.34% 1.30%
CORPORATE DEBT	10.06%
5.75% Sundaram Finance Ltd. NCD (MD 07/05/2024) 5.65% Bajaj Finance Limited NCD (MD 10/05/2024)	5.27% 4.79%
EQUITY	25.15%
Reliance Industries Limited HDFC Bank Limited ICICI Bank Limited Housing Development Finance Corporation Infosys Limited ITC Limited Tata Consultancy Services Limited Kotak Mahindra Bank Limited Larsen And Toubro Limited Hindustan Unilever Limited Other Equity	2.38% 2.24% 1.91% 1.42% 1.28% 1.06% 0.92% 0.72% 0.71% 0.71% 11.79%

Sectoral Allocation BANKING 25 53% SOFTWARE / IT 12.16% OIL AND GAS 11.67% FMCG 10.83% FINANCIAL SERVICES 10.25% AUTOMOBILE 5.73% PHARMACEUTICALS 3.75% CONSTRUCTION 3.16% CEMENT 2.41% POWER 2.30% OTHERS 12.20%

Date of Inception: 18-Jul-05

Maturity (in years)	8.45
Yield to Maturity	7.24%
Modified Duration	5.05

Maturity Profile



Fund Update:

Exposure to equities has slightly decreased to 25.15% from 25.20% and MMI has slightly increased to 6.80% from 6.51% on a MOM basis. Balancer fund continues to be predominantly invested in highest rated fixed income instruments.

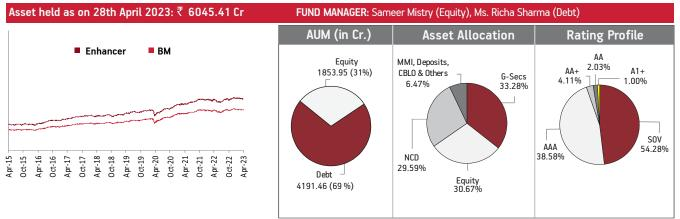
Date of Inception: 22-Mar-01

OBJECTIVE: To grow capital through enhanced returns over a medium to long-term period through investments in equity and debt instruments, thereby providing a good balance between risk and return. This investment fund is suitable for those who want to earn higher return on investment through balanced exposure to equity and debt securities.

STRATEGY: To earn capital appreciation by maintaining a diversified equity portfolio and seek to earn regular returns on the fixed income portfolio by active management resulting in wealth creation for policy owners.

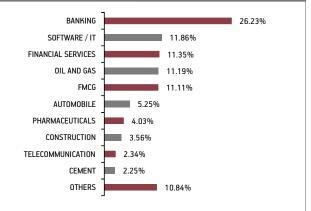
NAV as on 28th April 2023: ₹ 87.3060

BENCHMARK: BSE 100, Crisil Composite Bond Fund Index & Crisil Liquid Fund Index

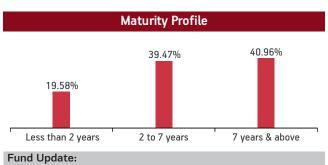


SECURITIES	Holding
GOVERNMENT SECURITIES	33.28%
7.26% GOI 2032 (MD 22/08/2032)	5.66%
7.36% GOI 2052 (MD 12/09/2052)	3.85%
7.54% GOI 2036 (MD 23/05/2036)	3.03%
8.60% GOI 2028 (MD 02/06/2028)	2.47%
9.23% GOI 2043 (MD 23/12/2043)	1.60%
7.88% GOI 2030 (MD 19/03/2030)	1.46%
8.33% GOI 2036 (07/06/2036)	1.29%
6.99% GOI 2051 (MD 15/12/2051)	1.24%
7.17% GOI 2028 (MD 08/01/2028)	1.16%
7.59% GOI 2026 (MD 11/01/2026)	0.69%
Other Government Securities	10.82%
CORPORATE DEBT	29.59%
7.44% NTPC Ltd NCD (MD 25/08/2032)	1.65%
6.69% NTPC Ltd NCD (MD 13/09/2031) 7.30% Power Grid Corporation NCD	1.58%
(MD 19/06/2027)	1.23%
8.90% SBI 10 Year Basel 3 Compliant Tier 2 Sr 1 (02/11/28)	0.88%
5.23% NABARD NCD Sr 22C (MD 31/01/2025)	0.80%
8.30% REC Limited NCD 2029 (MD 25/06/2029) 8.30% Rural Electrification Crp Ltd NCD GOI S-VIII	0.69%
MD 25/03/202	0.65%
7.00% India Infradebt Ltd NCD (MD 12/11/2025)	0.60% 0.60%
9.05% Reliance Industries Ltd NCD (MD 17/10/2028) 7.50% Apollo Tyres Limited Maturity 20Th Oct 2023	0.50%
Other Corporate Debt	20.42%
EQUITY	30.67%
Reliance Industries Limited	2.91%
HDFC Bank Limited	2.62%
ICICI Bank Limited	2.26%
Housing Development Finance Corporation Infosys Limited	1.65% 1.48%
ITC Limited	1.46%
Tata Consultancy Services Limited	1.10%
Larsen And Toubro Limited	0.95%
Kotak Mahindra Bank Limited	0.92%
Axis Bank Limited	0.86%
Other Equity	14.66%
MMI, Deposits, CBL0 & Others	6.47%
Refer annexure for complete portfolio details.	

Sectoral Allocation



Maturity (in years)	8.16
Yield to Maturity	7.36%
Modified Duration	4.92



Exposure to equities has slightly increased to 30.67% from 30.48% and MMI has increased to 6.47% from 5.86% on a MOM basis.

Enhancer fund continues to be predominantly invested in highest rated fixed 13 income instruments.

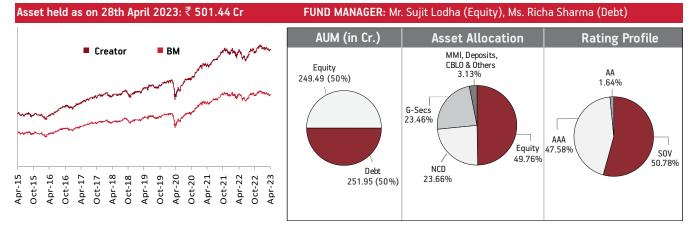
Date of Inception: 23-Feb-04

OBJECTIVE: To achieve optimum balance between growth and stability to provide long-term capital appreciation with balance level of risk by investing in fixed income securities and high quality equity security. This fund option is for those who are willing to take average to high level of risk to earn attractive returns over a long period of time.

STRATEGY: To invest into fixed income securities & maintaining diversified equity portfolio along with active fund management of the policyholder's wealth in long run.

NAV as on 28th April 2023: ₹ 79.4365

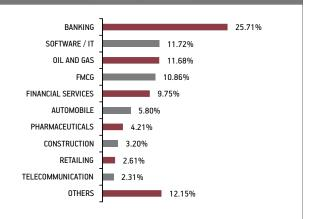
BENCHMARK: BSE 100, Crisil Composite Bond Fund Index & Crisil Liquid Fund Index



SECURITIES	Holding
GOVERNMENT SECURITIES	23.46%
6.99% GOI 2051 (MD 15/12/2051) 7.26% GOI 2032 (MD 22/08/2032) 7.54% GOI 2036 (MD 23/05/2036) 7.38% GOI 2027 (MD 20/06/2027) 7.69% GOI 2043 (MD 17/06/2043) 7.36% GOI 2052 (MD 12/09/2052) 0% Strips GOI 2051 (MD 15/06/2029) 7.88% GOI 2030 (MD 19/03/2030) 0% Strips GOI 2040(MD 02/07/2029) 0% Strips GOI 2040(MD 02/01/2027) 0ther Government Securities	5.40% 4.02% 3.07% 2.73% 2.19% 1.41% 1.37% 1.04% 0.70% 0.53% 1.01%
CORPORATE DEBT	23.66%
8.05% NTPC Ltd NCD (MD 05/05/2026)-Series 60 8.00% HDFC Ltd. NCD Aa-009 MD (27/07/2032) 7.85% LIC Housing Finance Ltd NCD (MD 18/08/2032) 8.51% NABARD NCD (MD 19/12/2033) Series Ltif 3C 5.75% Sundaram Finance Ltd. NCD (MD 07/05/2024) 6.90% Rural Electrification Corpn.Ltd.NCD (MD 31/01/2031)204A 7.34% Power Finance Corpn. Ltd. NCD (MD 29/09/2035) 7.79% Power Finance Corpn. Ltd. NCD (MD 22/07/2030) 8.02% BPCL Ltd NCD (MD 11/03/2024) 5.70% Kotak Mahindra Prime Ltd NCD (MD 19/07/2024) 0ther Corporate Debt	4.26% 2.06% 2.04% 1.71% 1.59% 1.54% 1.38% 1.22% 1.20% 1.20% 1.07% 5.59%
EQUITY	49.76%
Reliance Industries Limited HDFC Bank Limited ICICI Bank Limited Housing Development Finance Corporation Infosys Limited ITC Limited Tata Consultancy Services Limited Hindustan Unilever Limited Larsen And Toubro Limited Kotak Mahindra Bank Limited Other Equity	4.81% 4.52% 3.86% 2.75% 2.62% 2.00% 1.84% 1.53% 1.42% 1.39% 23.03%
MMI, Deposits, CBLO & Others Refer annexure for complete portfolio details.	3.13%

Refer annexure for complete portfolio details.

Sectoral Allocation



Maturity (in years)	10.15
Yield to Maturity	7.35%
Modified Duration	5.74



Fund Update:

Exposure to equities has slightly decreased to 49.76% from 49.98% and MMI has increased to 3.13% from 2.70% on a MOM basis. Creator fund continues to be predominantly invested in large cap stocks and maintains a well diversified portfolio with investments made across various sectors.

Date of Inception: 12-Aug-04

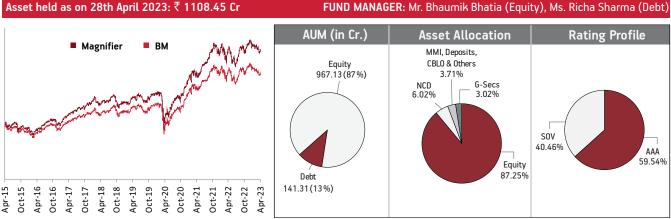
OBJECTIVE: To maximize wealth by actively managing a diversified equity portfolio.

STRATEGY: To invest in high quality equity security to provide long-term capital appreciation with high level of risk. This fund is suitable for those who want to have wealth maximization over long-term period with equity market dynamics.

NAV as on 28th April 2023: ₹ 89.9320

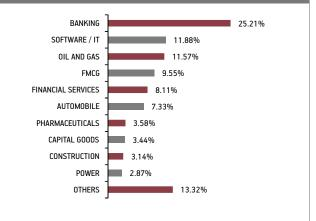
Asset held as on 28th April 2023: ₹ 1108.45 Cr

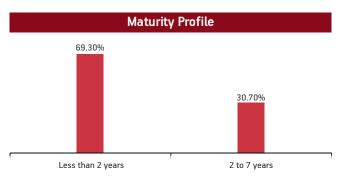
BENCHMARK: BSE 100 & Crisil Liquid Fund Index



SECURITIES	Holding
GOVERNMENT SECURITIES	3.02%
0% Strips GOI 2061(MD 22/08/2023) 0% Strips GOI 2061(MD 22/02/2030) 0% Strips GOI 2061(MD 22/08/2024) 0% Strips GOI 2051(MD 15/06/2023) 0% Strips GOI 2033(MD 10/05/2023) 8.20% GOI 0il Spl Bond 2023 (MD - 10/11/2023)	1.34% 0.57% 0.42% 0.27% 0.22% 0.22%
0% Strips GOI 2061(MD 22/02/2025)	0.01%
CORPORATE DEBT	6.02%
7.00% India Infradebt Ltd NCD (MD 12/11/2025) 5.47% Power Finance Corpn. Ltd. NCD (19/08/2023) 7.79% LIC Housing Finance Ltd NCD (MD 18/10/2024) 5.32% LIC Housing Finance Ltd NCD (MD 30/11/2023) 6.75% India Infradebt Ltd NCD (MD 14/06/2027) 5.69% REC Limited NCD (MD 30/09/2023) 4.96% LIC Housing Finance Ltd NCD (MD 14/09/2023) 8.49% NTPC Ltd Bonus NCD Part Redemption MD (25/03/2025) (Fv)	2.23% 1.34% 0.91% 0.71% 0.44% 0.18% 0.18%
EQUITY	87.25%
Reliance Industries Limited HDFC Bank Limited ICICI Bank Limited Infosys Limited Housing Development Finance Corporation Tata Consultancy Services Limited ITC Limited Axis Bank Limited Kotak Mahindra Bank Limited Larsen And Toubro Limited Other Equity	8.84% 7.27% 6.77% 4.62% 3.37% 3.27% 3.25% 2.59% 2.59% 2.57% 2.44% 42.27%
MMI, Deposits, CBL0 & Others	3.71%

Sectoral Allocation





Fund Update:

Exposure to equities has slightly decreased to 87.25% from 87.66% and MMI has slightly increased to 3.71% from 3.56% on a MOM basis. Magnifier fund continues to be predominantly invested in large cap stocks and maintains a well diversified portfolio with investments made across various sectors.

Modified Duration of the Fund is 1.15.

Date of Inception: 12-Jun-07

OBJECTIVE: To provide long term capital appreciation by actively managing a well-diversified equity portfolio of fundamentally strong blue chip companies. Further, the fund seeks to provide a cushion against the sudden volatility in the equities through some investments in short term money market instruments.

STRATEGY: To build and actively manage a well-diversified equity portfolio of value and growth driven stocks by following a research focused investment approach. While appreciating the high risk associated with equities, the fund would attempt to maximize the risk-return pay off for the long-term advantage of the policyholders. The fund will also explore the option of having exposure to quality mid cap stocks. The non-equity portion of the fund will be invested in good rated (P1/A1 & above) money market instruments and fixed deposits. The fund will also maintain a reasonable level of liquidity.

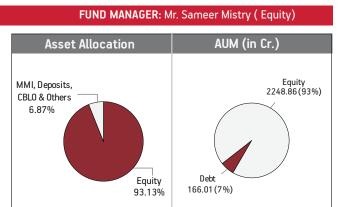
NAV as on 28th April 2023: ₹ 47.8213

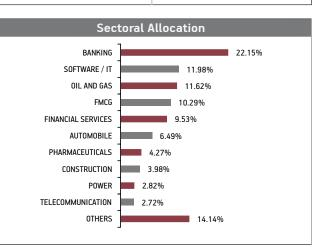
Asset held as on 28th April 2023: ₹ 2414.87 Cr

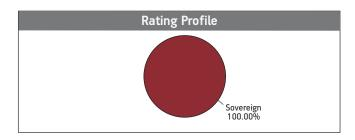


SECURITIES	Holding
EQUITY	93.13%
Reliance Industries Limited	9.50%
HDFC Bank Limited	7.23%
ICICI Bank Limited	6.32%
Infosys Limited	5.07%
Housing Development Finance Corporation	5.02%
ITC Limited	3.41%
Tata Consultancy Services Limited	3.22%
Larsen And Toubro Limited	3.11%
Hindustan Unilever Limited	2.75%
State Bank Of India	2.15%
Other Equity	45.34%
MMI, Deposits, CBLO & Others	6.87%

BENCHMARK: BSE 100 & Crisil Liquid Fund Index









Less than 2 years

Fund Update:

Exposure to equities has slightly decreased to 93.13% from 93.99% and MMI has slightly increased to 6.87% from 6.01% on a MOM basis.

Maximiser fund is predominantly invested in large cap stocks and maintains a well diversified portfolio with investments made across various sectors.

Refer annexure for complete portfolio details.

Date of Inception: 01-Jan-14

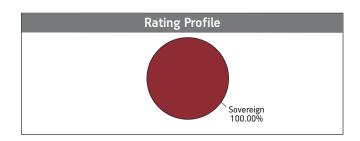
OBJECTIVE: To provide long term capital appreciation by actively managing a well-diversified equity portfolio of fundamentally strong bluechip companies. Further, the fund seeks to provide a cushion against the sudden volatility in the equities through some investments in short-term money market instruments.

STRATEGY: To build and actively manage a well-diversified equity portfolio of value and growth driven stocks by following a research focused investment approach. While appreciating the high risk associated with equities, the fund would attempt to maximise the risk-return pay off for the long-term advantage of the policyholders. The fund will also explore the option of having exposure to quality mid-cap stocks. The non-equity portion of the fund will be invested in good rated (P1/A1 & above) money market instruments and fixed deposits. The fund will also maintain a reasonable level of liquidity.

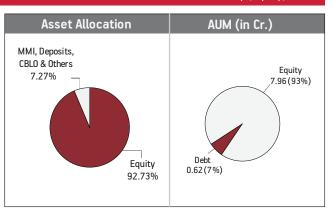
NAV as on 28th April 2023: ₹ 28.6906

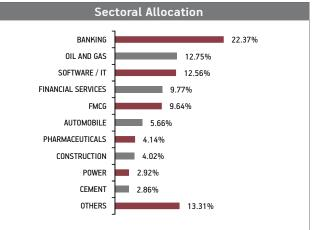
Asset held as on 28th April 2023: ₹ 8.58 Cr


SECURITIES	Holding
EQUITY	92.73%
Reliance Industries Limited	9.78%
HDFC Bank Limited	7.22%
ICICI Bank Limited	6.50%
Housing Development Finance Corporation	5.13%
Infosys Limited	4.98%
Tata Consultancy Services Limited	3.56%
Larsen And Toubro Limited	3.49%
ITC Limited	3.46%
Hindustan Unilever Limited	2.51%
Bharti Airtel Limited	2.25%
Other Equity	43.86%
MMI, Deposits, CBLO & Others	7.27%



FUND MANAGER: Mr. Sameer Mistry (Equity)







Less than 2 years

Fund Update:

Exposure to equities has slightly increased to 92.73% from 92.23% and MMI has slightly decreased to 7.27% from 7.77% on a MOM basis.

Maximiser Guaranteed fund is predominantly invested in large cap stocks and maintains a well diversified portfolio with investments made across various sectors.

OBJECTIVE: To generate long-term capital appreciation for policy holders by making investments in fundamentally strong and liquid large cap companies.

STRATEGY: To build and actively manage an equity portfolio of 20 fundamentally strong large cap stocks in terms of market capitalization by following an in-depth research-focused investment approach. The fund will attempt to adequately diversify across sectors. The fund will invest in companies having financial strength, robust, efficient & visionary management, enjoying competitive advantage along with good growth prospects & adequate market liquidity. The fund will adopt a disciplined yet flexible long-term approach towards investing with a focus on generating long-term capital appreciation. The non-equity portion of the fund will be invested in high rated money market instruments and fixed deposits. The fund will also maintain reasonable level of liquidity.

NAV as on 28th April 2023: ₹ 48.7067

Asset held as on 28th April 2023: ₹ 1635.07 Cr

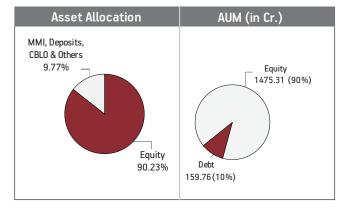
BENCHMARK: BSE Sensex & Crisil Liquid Fund Index

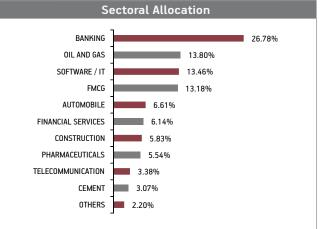
Date of Inception: 06-Jul-09

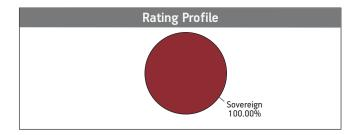
FUND MANAGER: Mr. Sameer Mistry (Equity)

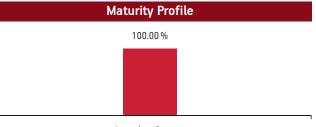


SECURITIES	Holding
EQUITY	90.23%
Reliance Industries Limited	10.07%
HDFC Bank Limited	9.09%
ICICI Bank Limited	8.79%
Infosys Limited	7.16%
Housing Development Finance Corporation	5.54%
ITC Limited	5.49%
Larsen And Toubro Limited	5.26%
Tata Consultancy Services Limited	4.99%
Hindustan Unilever Limited	4.27%
Kotak Mahindra Bank Limited	3.41%
Other Equity	26.17%
MMI, Deposits, CBL0 & Others	9.77%









Less than 2 years

Fund Update:

Exposure to equities has slightly decreased to 90.23% from 90.62% and MMI has increased to 9.77% from 9.38% on a MOM basis.

Super 20 fund is predominantly invested in large cap stocks and maintains a concentrated portfolio.

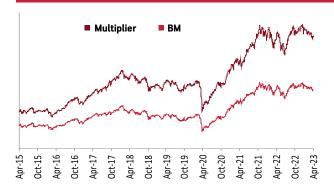
Date of Inception: 30-Oct-07

OBJECTIVE: To provide long-term wealth maximization by actively managing a well-diversified equity portfolio, predominantly comprising of companies whose market capitalisation is close to Rs. 1000 crores and above.

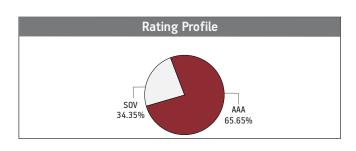
STRATEGY: To build and actively manage a well-diversified equity portfolio of value and growth driven stocks by following a research driven investment approach. The investments would be predominantly made in mid-cap stocks, with an option to invest 30% in large-cap stocks as well. While appreciating the high risk associated with equities, the fund would attempt to maximize the risk-return pay-off for the long-term advantage of the policyholders. The fund will also maintain reasonable level of liquidity.

NAV as on 28th April 2023: ₹ 58.2737

Asset held as on 28th April 2023: ₹ 2954.45 Cr

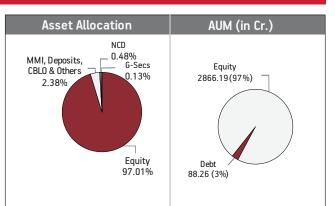


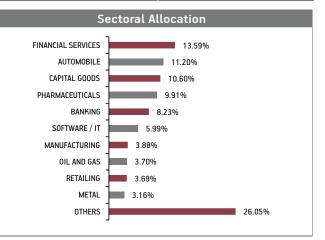
SECURITIES	Holding
Government Securities	0.13%
0% Strips GOI 2051(MD 15/12/2024) 0% Strips GOI 2051(MD 15/06/2024)	0.08% 0.05%
Corporate Debt	0.48%
7.77% HDFC Ltd. NCD Aa-008 MD (28/06/2027)	0.48%
EQUITY	97.01%
Rural Electrification Corporation Limited Shriram Transport Finance Company Limited Trent Ltd Max Healthcare Institute Limited Fedral Bank Limited Blue Dart Express Ltd Zee Entertainment Enterprises Limited Nazara Technologies Ltd Sona Blw Precision Forgings Limited Sula Vineyards Limited Other Equity	2.48% 2.36% 2.21% 2.05% 2.04% 1.91% 1.91% 1.84% 1.83% 1.80% 76.59%
MMI, Deposits, CBLO & Others	2.38%



BENCHMARK: Nifty Midcap 100 & Crisil Liquid Fund Index

FUND MANAGER: Mr. Bhaumik Bhatia (Equity)





60.85% Subscription 2 years Subscription 2 years Subscription 2 years Subscription 2 years

Fund Update:

Exposure to equities has slightly decreased to 97.01% from 97.12% and MMI has slightly increased to 2.38% from 2.25% on MOM basis.

Multiplier fund is predominantly invested in high quality mid cap stocks and maintains a well diversified portfolio with investments made across various sectors.

Pure Equity Fund SFIN No.ULIF02707/10/11BSLIPUREEQ109

About The Fund

Date of Inception: 09-Mar-12

OBJECTIVE: To provide long-term wealth creation by actively managing portfolio through investment in selective businesses. Fund will not invest in businesses that provide goods or services in gambling, lottery /contests, animal produce, liquor, tobacco, entertainment like films or hotels, banks and financial institutions.

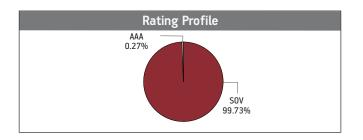
STRATEGY: To build and actively manage a well-diversified equity portfolio of value and growth driven fundamentally strong companies by following a research-focused investment approach. Equity investments in companies will be made in strict compliance with the objective of the fund. The fund will not invest in banks and financial institutions and companies whose interest income exceeds 3% of total revenues. Investment in leveraged-firms is restrained on the provision that heavily indebted companies ought to serve a considerable amount of their revenue in interest payments.

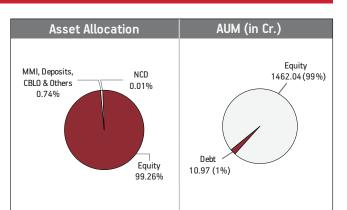
NAV as on 28th April 2023: ₹ 47.7588

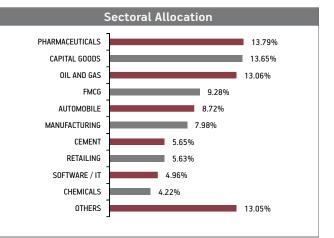
Asset held as on 28th April 2023: ₹ 1473.02 Cr

FUND MANAGER: Mr. Sameer Mistry (Equity), Mr. Shivraj Gupta (Co-Fund Manager)

SECURITIES	Holding
Corporate Debt	0.01%
5.50% Britannia Bonus NCD (MD 03/06/2024)	0.01%
EQUITY	99.26%
Reliance Industries Limited Infosys Limited Cipla Limited FV 2 Hindustan Unilever Limited Larsen And Toubro Limited Mtar Technologies Sun Pharmaceuticals Industries Limited Gail (India) Limited Maruti Suzuki India Limited Sona Blw Precision Forgings Limited Other Equity	9.33% 4.92% 4.40% 4.27% 3.84% 3.71% 3.67% 3.63% 3.55% 3.47% 54.46%









Fund Update:

Exposure to equities has slightly increased to 99.26% from 99.13% and MMI has slightly decreased to 0.74% from 0.86% on a MOM basis.

Pure Equity fund maintains a diversified portfolio across various sectors excluding Media, Financial and Liquor sector.

Value & Momentum Fund SFIN No.ULIF02907/10/11BSLIVALUEM109

About The Fund

OBJECTIVE: To provide long-term wealth maximization by managing a well-diversified equity portfolio predominantly comprising of deep value stocks with strong price and earnings momentum.

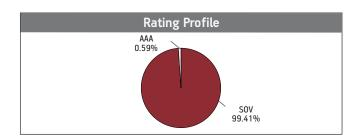
STRATEGY: To build and manage a well-diversified equity portfolio of value and momentum driven stocks by following a prudent mix of qualitative and quantitative investment factors. This strategy has outperformed the broader market indices over long-term. The fund would seek to identify companies, which have attractive business fundamentals, competent management and prospects of robust future growth and are yet available at a discount to their intrinsic value and display good momentum. The fund will also maintain reasonable levels of liquidity.

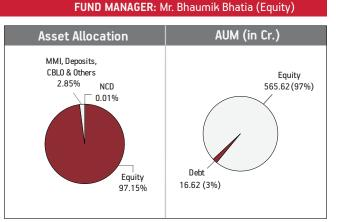
NAV as on 28th April 2023: ₹ 31.6033

Asset held as on 28th April 2023: ₹ 582.23 Cr



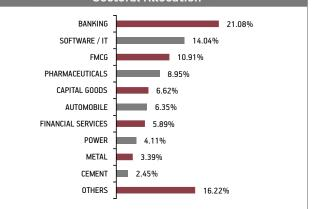
SECURITIES	Holding
Corporate Debt	0.01%
5.50% Britannia Bonus NCD (MD 03/06/2024)	0.01%
EQUITY	97.15%
ICICI Bank Limited	8.10%
HDFC Bank Limited	6.09%
Infosys Limited	5.54%
Glaxosmithkline Pharmaceuticals Limited	3.71%
ITC Limited	3.69%
Tata Consultancy Services Limited	3.52%
State Bank Of India	3.29%
India Glycols Limited	3.01%
Bajaj Electricals Limited	2.66%
Supriya Lifescience Limited	2.56%
Other Equity	54.99%
MMI, Deposits, CBLO & Others	2 85%





BENCHMARK: BSE 100 & Crisil Liquid Fund Index

Sectoral Allocation





Fund Update:

Exposure to equities has increased to 97.15% from 96.92% and MMI has decreased to 2.85% from 3.07% on a MOM basis.

Value & Momentum fund is predominantly invested in quality midcap stocks complying with value criteria.

Refer annexure for complete portfolio details.

Date of Inception: 09-Mar-12

Date of Inception: 24-Sep-15

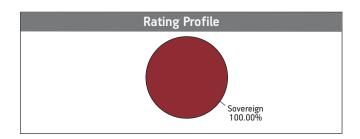
OBJECTIVE: To provide capital appreciation by investing in a portfolio of equity shares that form part of a capped nifty Index.

STRATEGY: To invest in all the equity shares that form part of the Capped Nifty in the same proportion as the Capped Nifty. The Capped Nifty Index will have all 50 companies that form part of Nifty index and will be rebalanced on a quarterly basis. The index composition will change with every change in the price of Nifty constituents. Rebalancing to meet the capping requirements will be done on a quarterly basis.

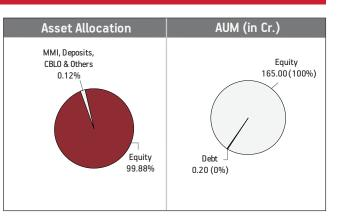
NAV as on 28th April 2023: ₹ 22.6388

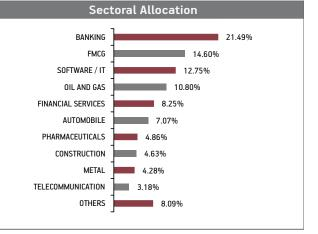
Asset held as on 28th April 2023: ₹ 165.20 Cr

SECURITIES	Holding
EQUITY	99.88%
Reliance Industries Limited	9.28%
HDFC Bank Limited	7.32%
ICICI Bank Limited	6.22%
ITC Limited	6.07%
Infosys Limited	5.64%
Housing Development Finance Corporation	4.93%
Larsen And Toubro Limited	4.63%
Tata Consultancy Services Limited	4.20%
Hindustan Unilever Limited	3.54%
Bharti Airtel Limited	3.17%
Other Equity	44.88%
MMI, Deposits, CBLO & Others	0 12%



FUND MANAGER: Mr. Bhaumik Bhatia (Equity)





Fund Update:

Exposure to equities has increased to 99.88% from 98.92% and MMI has decreased to 0.12% from 1.08% on a MOM basis.

Capped Nifty Index fund continues to be invested in all equity shares forming part of the nifty index.

Date of Inception: 24-Sep-15

OBJECTIVE: To provide capital appreciation by investing in a suitable mix of cash, debt and equities. The investment strategy will involve a flexible policy for allocating assets among equities, bonds and cash.

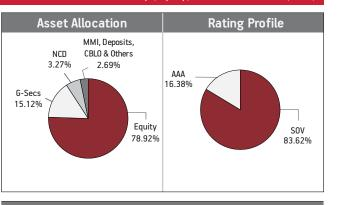
STRATEGY: To appropriately allocate money between equity, debt and money market instruments, to take advantage of the movement of asset prices resulting from changing financial and economic conditions.

NAV as on 28th April 2023: ₹ 21.0605

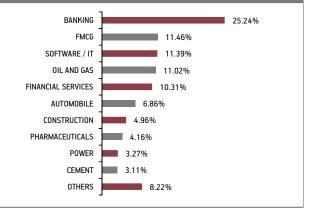
Asset held as on 28th April 2023: ₹ 237.49 Cr

FUND MANAGER: Mr. Sameer Mistry (Equity), Ms. Richa Sharma (Debt)

SECURITIES	Holding
GOVERNMENT SECURITIES	15.12%
7.36% GOI 2052 (MD 12/09/2052)	2.77%
0% Strips GOI 2061(MD 22/08/2029)	1.65%
0% Strips GOI 2040(MD 02/01/2028)	1.65%
0% Strips GOI 2040(MD 02/07/2028)	1.59%
0% Strips GOI 2040(MD 02/01/2029)	1.53%
0% Strips GOI 2061(MD 22/02/2030)	1.32%
7.54% GOI 2036 (MD 23/05/2036)	1.17%
0% Strips GOI 2033(MD 10/05/2029)	1.14%
0% Strips GOI 2033(MD 10/11/2029)	1.10%
0% Strips GOI 2061(MD 22/08/2027)	1.10%
Other Government Securities	0.11%
CORPORATE DEBT	3.27%
Tata Ind Ltd. Zero Coupon (6.69% XIRR) NCD	
(MD 16/01/2026)	1.44%
8.40% Power Grid Corporation NCD (MD 27/05/2030) [L] 8.40% Nuclear Power Corp Of India Ltd (B)	0.53%
(MD 28/11/2026) Se	0.44%
8.45% HDFC Ltd. NCD MD (18/05/2026) (Series P - 012)	0.43%
8.32% Power Grid Corporation Of India Ltd NCD	
(MD 23/12/2030	0.22%
8.49% NTPC Ltd Bonus NCD Part Redemption MD (25/03/2025) (Fv	0.22%
EQUITY	
	78.92%
Reliance Industries Limited	7.72%
HDFC Bank Limited	7.29%
ICICI Bank Limited	6.72%
Housing Development Finance Corporation	4.51%
Infosys Limited Larsen And Toubro Limited	4.11% 3.91%
ITC. Limited	3.32%
Tata Consultancy Services Limited	2.58%
Hindustan Unilever Limited	2.47%
Kotak Mahindra Bank Limited	2.03%
Other Equity	34.25%
MMI, Deposits, CBLO & Others	2.69%

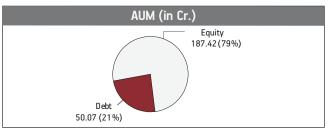


Sectoral Allocation



Maturity (in years)	8.65
Yield to Maturity	7.24%
Modified Duration	5.57

Maturity Profile



67.38% 9.05% Less than 2 years 2 to 7 years 7 years & above

Fund Update:

Exposure to equities has decreased to 78.92% from 79.47% and MMI has increased to 2.69% from 1.71% on a MOM basis.

Asset Allocation fund continues to be predominantly invested in large cap stocks and highest rated fixed income instruments.

Refer annexure for complete portfolio details.

Date of Inception: 15-Feb-19

OBJECTIVE: To provide capital appreciation by investing in equity and equity related instruments of multi-national companies.

STRATEGY: The fund will predominantly invest in companies where FII / FDI and MNC parent combined holding is more than 50%. This theme has outperformed the broader market indices over long-term. The companies chosen are likely to have above average growth, enjoy distinct competitive advantages, and have superior financial strengths. The fund will also invest in high quality money market instruments and maintain adequate liquidity.

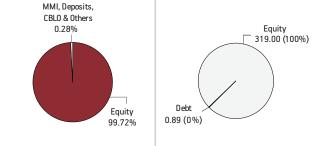
NAV as on 28th April 2023: ₹ 13.1447

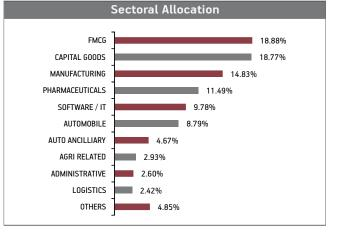
Asset held as on 28th April 2023: ₹ 319.89 Cr

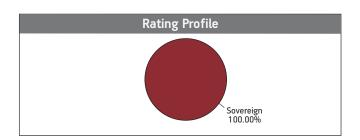
SECURITIES	Holding
EQUITY	99.7 2%
Nestle India Limited	8.47%
Maruti Suzuki India Limited	7.05%
Hindustan Unilever Limited	6.88%
Glaxosmithkline Pharmaceuticals Limited	6.38%
Oracle Financial Services Software Limited	5.77%
GMM Pfaudler Limited	5.19%
Abbott India Ltd	5.07%
EPL Limited	4.94%
Honeywell Automation India Ltd	4.71%
Mphasis Limited	3.99%
Other Equity	41.28%
MMI, Deposits, CBLO & Others	በ 28%

Asset Allocation AUM (in Cr.)

FUND MANAGER: Mr. Sujit Lodha (Equity), Ms. Richa Sharma (Debt)









Fund Update:

Exposure to equities has increased to 99.72% from 99.16% and MMI has slightly decreased to 0.28% from 0.84% on a MOM basis.

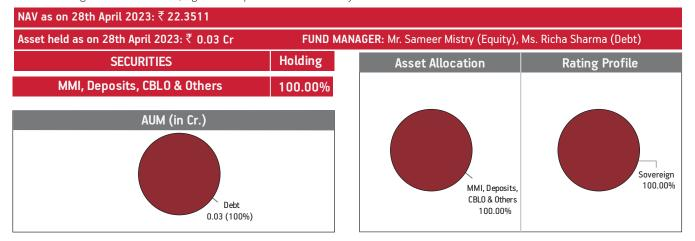
MNC Fund predominantly invests in companies where FII/FDI and MNC parent combined holding is above 50%.

Refer annexure for complete portfolio details.

Date of Inception: 15-Feb-10

OBJECTIVE: To optimise the participation in an actively managed well-diversified equity portfolio of fundamentally strong blue chip companies while using debt instruments and derivatives to lock-in capital appreciations. The use of derivatives will be for hedging purposes only and as approved by the IRDA.

STRATEGY: To dynamically manage the allocation between equities and fixed income instruments, while using derivatives when necessary and for hedging purposes only. The equity investment strategy will revolve around building and actively managing a well-diversified equity portfolio of value & growth driven fundamentally strong blue chip companies by following a research-focused investment approach. On the fixed income side, investments will be made in government securities, high rated corporate bonds and money market instruments.



Maturity (in years)	0.01
Yield to Maturity	6.77%



Fund Update:

Exposure to MMI has remains constant to 100.00% on a MOM basis. Platinum Premier fund continues to be predominantly invested in large cap stocks and highest rated fixed income instruments.


Date of Inception: 20-Sep-10

OBJECTIVE: To optimize the participation in an actively managed well-diversified equity portfolio of fundamentally strong blue chip companies while using debt instruments and derivatives to lock-in capital appreciations. The use of derivatives will be for hedgingpurposes only and as approved by the IRDA.

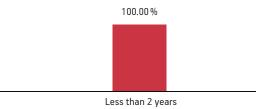
STRATEGY: To dynamically manage the allocation between equities and fixed income instruments, while using derivatives when necessary and for hedging purposes only. The equity investment strategy will revolve around building and actively managing awell-diversified equity portfolio of value & growth driven fundamentally strong blue-chipcompanies by following a research-focused investment approach. On the fixed income side, investments will be made in government securities, high rated corporate bonds and money market instruments.

NAV as on 28th April 2023: ₹ 20.2522

Asset held as on 28th April 2023: ₹ 18.53 Cr	FUND MANA	GER: Mr. Sameer Mistry (Equity), Ms	s. Richa Sharma (Debt)
SECURITIES	Holding	Asset Allocation	Rating Profile
CORPORATE DEBT	2.15%	NCD	
8.49% NTPC Ltd Bonus NCD Part Redemption MD (25/03/2025) (FV)	2.15%	2.15%	AAA 2.15%
MMI, Deposits, CBL0 & Others	97.85%		
	37.0070		SOV



AUM (in Cr.)



Fund Update:


Exposure to NCD has increased to 2.15% from 1.55%, MMI has increased to 97.85% from 1.37% on a MOM basis.

Platinum advantage fund continues to be predominantly invested in large cap stocks and highest rated fixed income instruments.

Date of Inception: 22-Feb-11

OBJECTIVE: To optimise the participation in an actively managed well-diversified equity portfolio of fundamentally strong blue chip companies while using debt instruments and derivatives to lock-in capital appreciations. The use of derivatives will be for hedging purposes only and as approved by the IRDA.

STRATEGY: To dynamically manage the allocation between equities and fixed income instruments, while using derivatives when necessary and for hedging purposes only. The equity investment strategy will revolve around building and actively managing a well-diversified equity portfolio of value & growth driven fundamentally strong blue-chip companies by following a research-focused investment approach. On the fixed income side, investments will be made in government securities, high rated corporate bonds and money market instruments.



Yield to Maturity

CBL0 & Others 100.00%


6.77%



Fund Update:

Exposure to MMI has remains constant to 100.00% on a MOM basis.

Foresight single pay fund continues to be predominantly invested in large cap stocks and highest rated fixed income instruments.



IRDA.

OBJECTIVE: To optimise the participation in an actively managed well-diversified equity portfolio of fundamentally strong blue chip companies while using debt instruments and derivatives to lock-in capital appreciations. The use of derivatives will be for hedging purposes only and as approved by the


STRATEGY: To dynamically manage the allocation between equities and fixed income instruments, while using derivatives when necessary and for hedging purposes only. The equity investment strategy will revolve around building and actively managing a well-diversified equity portfolio of value & growth driven fundamentally strong blue-chip companies by following a research-focused investment approach. On the fixed income side, investments will be made in government securities, high rated corporate bonds and money market instruments.

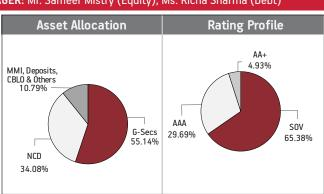
NAV as on 28th April 2023: ₹ 20.1556

Asset held as on 28th April 2023: ₹ 153.90 Cr

FUND MANAGER: Mr. Sameer Mistry (Equity), Ms. Richa Sharma (Debt)

SECURITIES	Holding
GOVERNMENT SECURITIES	55.14%
0% Strips GOI 2051(MD 15/12/2025)	8.74%
0% Strips GOI 2051(MD 15/06/2026)	5.50%
0% Strips GOI 2033(MD 10/11/2023)	5.17%
0% Strips GOI 2036(MD 07/06/2023)	4.84%
0% Strips GOI 2036(MD 07/12/2023) 0% Strips GOI 2036(MD 07/06/2024)	4.68% 4.52%
0% Strips 601 2033(MD 10/05/2024)	4.JZ% 3.79%
0% Strips GOI 2040(MD 02/07/2023)	3.47%
0% Strips GOI 2051(MD 15/06/2025)	3.15%
0% Strips GOI 2040(MD 02/07/2025)	3.03%
Other Government Securities	8.26%
CORPORATE DEBT	34.08%
9.30% L And T Infra Debt Fund NCD 0pt:2	
(MD 26/06/2024)	6.62%
5.45% NTPC Ltd NCD (MD 15/10/2025)	4.97%
7.38% Cholamandalam Invt And Fin Co Ltd NCD	
(MD 31/07/2024)	4.85%
9.24% LIC Housing Finance Ltd NCD (MD 30/09/2024)	3.99%
4.96% LIC Housing Finance Ltd NCD (MD 14/09/2023)	3.53%
9.18% Nuclear Power Corporation Of India Limited	
(A) (MD 23)	2.68%
8.40% Power Grid Corporation NCD (MD 27/05/2023) [E]	1.56%
Tata Ind Ltd. Zero Coupon (6.69% XIRR) NCD	
(MD 16/01/2026)	1.48%
7.00% India Infradebt Ltd NCD (MD 12/11/2025)	1.22%
9.37% Power Finance Corporation Ltd NCD	
(MD 19/08/2024)	0.93%
Other Corporate Debt	2.24%
MMI, Deposits, CBL0 & Others	10.79%





Date of Inception: 22-Feb-11



Fund Update:

Exposure to G-secs has increased to 55.14% from 50.50% and MMI has decreased to 10.79% from 24.21% on a MOM basis.


Foresight 5 pay fund continues to be predominantly invested in large cap stocks and highest rated fixed income instruments.

Date of Inception: 16-Dec-09

OBJECTIVE: To optimize the participation in an actively managed well-diversified equity portfolio of fundamentally strong blue chip companies which using debt instruments and derivatives to ensure capital protection after five years. The use of derivatives will be for hedging purposes only and as approved by the IRDA.

STRATEGY: To dynamically manage the allocation between equities and fixed income instruments, while using derivatives when necessary and for hedging purposes only. The equity investment strategy will revolve around building and actively managing a well-diversified equity portfolio of value & growth driven fundamentally strong blue-chip companies by following a research-focused investment approach. On the fixed income side, investments will be made in government securities, high rated corporate bonds and money market instruments.

NAV as on 28th April 2023: ₹ 20.8601 Asset held as on 28th April 2023: ₹ 0.00 Cr FUND MANAGER: Mr. Sameer Mistry (Equity), Ms. Richa Sharma (Debt) SECURITIES Holding Asset Allocation AUM (in Cr.) MMI, Deposits, CBL0 & Others 100.00% UMU Deposits



Fund Update:

Exposure to MMI has remains constant to 100.00% on a MOM basis. Titanium I fund continues to be predominantly invested in large cap stocks and highest rated fixed income instruments.

Date of Inception: 12-Mar-03

OBJECTIVE: The objective of this Investment Fund Option is to generate consistent returns through active management of fixed income portfolio and focus on creating long-term equity portfolio, which will enhance yield of composite portfolio with minimum risk.

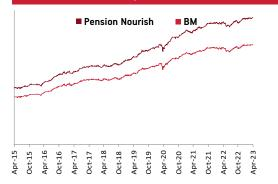
STRATEGY: To invest in fixed income securities with marginal exposure to equity up to 10% at low level of risk. This product is suitable for those who want to preserve their capital and earn steady return on investment through higher exposure to debt securities.

NAV as on 28th April 2023: ₹ 48.6283

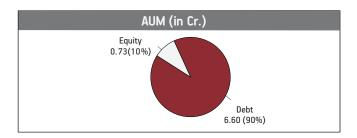
BENCHMARK: BSE 100, Crisil Composite Bond Fund Index & Crisil Liquid Fund Index

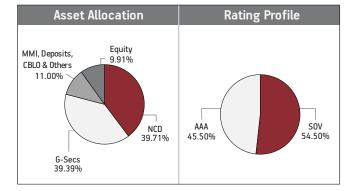
Asset held as on 28th April 2023: ₹ 7.33 Cr

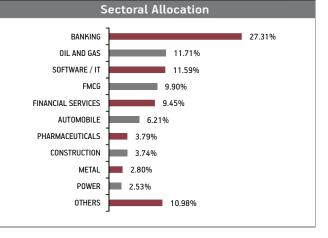
FUND MANAGER: Mr. Bhaumik Bhatia (Equity), Ms. Richa Sharma (Debt)



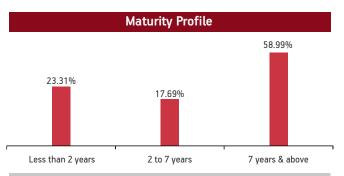
SECURITIES	Holding
GOVERNMENT SECURITIES	39.39%
7.26% GOI 2032 (MD 22/08/2032) 6.99% GOI 2051 (MD 15/12/2051) 6.54% GOI 2032 (MD 17/01/2032) 7.54% GOI 2036 (MD 23/05/2036) 8.30% GOI 2040 (MD 02/07/2040) 7.40% GOI 2062 (MD 19/09/2062)	12.37% 10.55% 7.86% 4.20% 3.02% 1.39%
CORPORATE DEBT	39.71%
5.75% Sundaram Finance Ltd. NCD (MD 07/05/2024) 7.13% LIC Housing Finance Ltd NCD (MD 28/11/2031) 8.22% NABARD GOI NCD Pmayg-Pb-2 (MD 13/12/2028) 8.30% IRFC NCD (MD 25/03/2029) 8.70% Power Finance Corporation Ltd. NCD (MD 14/05/2025) 7.68% Power Finance Corporation Ltd. (MD 15/07/2030) Sr 201 10.70% IRFC NCD (MD 11/09/2023) 7.44% Power Finance Corpn. Ltd. NCD (MD 11/06/2027) 8.49% NTPC Ltd Bonus NCD Part Redemption MD (25/03/2025) (FV)	9.40% 9.34% 4.27% 4.26% 4.19% 2.76% 2.76% 2.72% 0.01%
EQUITY	9.91%
Reliance Industries Limited HDFC Bank Limited ICICI Bank Limited Infosys Limited Housing Development Finance Corporation ITC Limited Tata Consultancy Services Limited Kotak Mahindra Bank Limited Larsen And Toubro Limited State Bank Of India Other Equity	1.00% 0.90% 0.80% 0.45% 0.38% 0.36% 0.32% 0.31% 0.30% 4.53%
MMI, Deposits, CBL0 & Others	11.00%







Maturity (in years)	9.48
Yield to Maturity	7.34%
Modified Duration	5.34



Fund Update:

Exposure to equities has slightly increased to 9.91% from 9.85% and MMI has increased to 11.00% from 4.38% on a MOM basis.

Pension nourish fund continues to be predominantly invested in highest rated fixed income instruments.

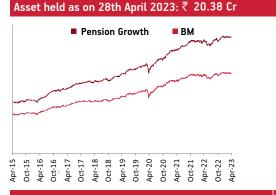
Date of Inception: 18-Mar-03

OBJECTIVE: This Investment Fund Option helps you grow your capital through enhanced returns over a medium to long term period through investments in equity and debt instruments, thereby providing a good balance between risk and return. This Investment Fund Option is suitable for those who want to earn a higher return on investment through balanced exposure to equity and debt securities.

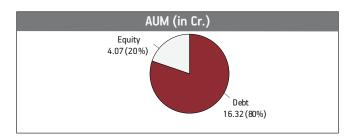
STRATEGY: To earn capital appreciation by maintaining diversified equity portfolio and seek to earn regular return on the fixed income portfolio by active management resulting in wealth creation for policyholders.

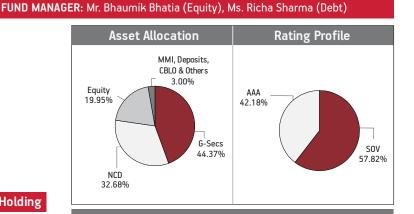
NAV as on 28th April 2023: ₹ 65.5660

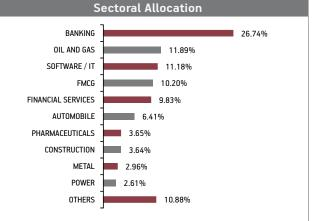
BENCHMARK: BSE 100, Crisil Composite Bond Fund Index & Crisil Liquid Fund Index



SECURITIES	Holding
GOVERNMENT SECURITIES	44.37%
7.18% State Developement Loan-Maharashtra2022 (MD 28/06/2029) 7.59% GOI 2029 (MD 20/03/2029) 7.54% GOI 2036 (MD 23/05/2036) 6.99% GOI 2051 (MD 15/12/2051) 7.26% GOI 2032 (MD 22/08/2032) 7.40% GOI 2028 (MD 29/09/2062) 8.17% GOI 2028 (MD 01/12/2044) 6.01% GOI 2028 (MD 25/03/2028)	12.14% 8.79% 7.04% 6.64% 4.94% 2.50% 1.35% 0.96%
CORPORATE DEBT	32.68%
8.375% Exim Bank MD 24/07/2025 (Sr. S 02-2025) 8.025% LIC Housing Finance Ltd NCD (MD 23/03/2033) 5.27% NABARD NCD Sr 22B (MD 23/07/2024) 7.52% NHPC Ltd NCD Sr-V2 Strrp A (MD 06/06/2023) 8.00% HDFC Ltd. NCD Aa-009 MD (27/07/2032) 8.70% Power Finance Corporation Ltd. NCD (MD 14/05/2025) 8.51% NABARD NCD (MD 19/12/2033) Series Ltif 3C 9.70% L And T Infra Debt Fund Ltd NCD (MD 10/06/2024) Option	8.49% 6.10% 4.78% 4.41% 4.05% 2.01% 1.58% 1.25%
EQUITY	19.95%
Reliance Industries Limited HDFC Bank Limited ICICI Bank Limited Infosys Limited Housing Development Finance Corporation ITC Limited Tata Consultancy Services Limited Axis Bank Limited Kotak Mahindra Bank Limited State Bank Of India Other Equity	2.06% 1.79% 1.50% 0.98% 0.76% 0.71% 0.63% 0.63% 0.61% 9.26%
MMI, Deposits, CBL0 & Others	3.00%







Maturity (in years)	9.46
Yield to Maturity	7.38%
Modified Duration	5.37



Fund Update:

Exposure to equities has slightly increased to 19.95% from 19.90% and MMI has slightly increased to 3.00% from 2.79% on a MOM basis.

Pension growth fund continues to be predominantly invested in highest rated fixed income instruments.

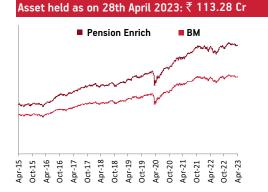
OBJECTIVE: This Investment Fund Option helps build your capital and generate better returns at moderate level of risk, over a medium or long-term period through a proper balance of investment in equity and debt.

STRATEGY: To generate better return with moderate level of risk through active management of fixed income portfolio and focus on creating a long-term equity portfolio, which will enhance yield of the composite portfolio with low level of risk.

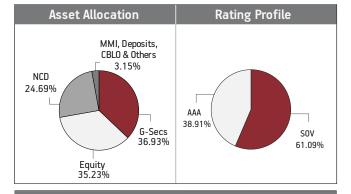
NAV as on 28th April 2023: ₹ 79.5581

BENCHMARK: BSE 100, Crisil Composite Bond Fund Index & Crisil Liquid Fund Index

FUND MANAGER: Mr. Bhaumik Bhatia (Equity), Ms. Richa Sharma (Debt)

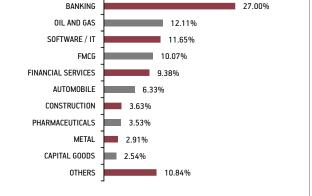


SECURITIES	Holding
GOVERNMENT SECURITIES	36.93%
7.26% GOI 2032 (MD 22/08/2032) 7.54% GOI 2036 (MD 23/05/2036) 6.54% GOI 2032 (MD 17/01/2032) 7.40% GOI 2062 (MD 19/09/2062) 8.28% GOI 2027 (MD 21/09/2027) 6.99% GOI 2051 (MD 15/12/2051) 8.60% GOI 2028 (MD 02/06/2028) 9.15% GOI 2024 (MD 14/11/2024)	10.04% 6.34% 5.93% 4.49% 3.69% 2.73% 1.88% 1.82%
CORPORATE DEBT	24.69%
9.25% Power Grid Corporation Ltd NCD (MD 09/03/2027) 8.12% Export Import Bank Of India NCD (MD 25/04/2031) Sr-T02 5.27% NABARD NCD Sr 22B (MD 23/07/2024) 8.51% NABARD NCD (MD 19/12/2033) Series Ltif 3C 8.05% NTPC Ltd NCD (MD 05/05/2026)-Series 60 8.55% HDFC Ltd NCD (MD 07/03/2029) 8.49% L And T Infra Debt Fund Ltd NCD (MD 28/01/2025) 8.02% BPCL Ltd NCD (MD 11/03/2024) 9.70% L And T Infra Debt Fund Ltd NCD (MD 10/06/2024) Option 8.25% Indian Railway Fin Corp NCD (MD 28/02/2024)	9.33% 4.40% 3.44% 1.89% 0.93% 0.93% 0.89% 0.68% 0.44%
EQUITY	35.23%
Reliance Industries Limited HDFC Bank Limited ICICI Bank Limited Infosys Limited	3.73% 3.11% 2.76% 1.91%



Date of Inception: 12-Mar-03





Maturity (in years)	9.80
Yield to Maturity	7.35%
Modified Duration	5.51



Fund Update:

Exposure to equities has increased to 35.23% from 35.10% and MMI has increased to 3.15% from 2.89% on a MOM basis.

Pension enrich fund continues to be predominantly invested in large cap stocks and highest rated fixed income instruments.

Kotak Mahindra Bank Limited 1.13% State Bank Of India 1.06% Other Equity 16.02% MMI, Deposits, CBLO & Others 3.15% AUM (in Cr.) Equity 39.90(35%)

Debt

73.38 (65%)

Refer annexure for complete portfolio details.

Housing Development Finance Corporation

Tata Consultancy Services Limited

ITC Limited

Axis Bank Limited

Aditya Birla Sun Life Insurance Company Limited | adityabirlasunlifeinsurance.com

32

1.67% 1.36%

1.31%

1.16%

Linked Discontinued Policy Fund SFIN No.ULIF03205/07/13BSLILDIS109

About The Fund

Date of Inception: 01-Jan-14

OBJECTIVE: The objective of the fund is to invest in a portfolio of money market instruments and Government Securities in order to generate superior returns within the prudent guidelines prescribed by IRDA from time to time.

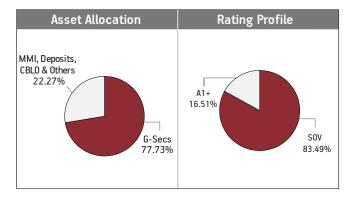
STRATEGY: To keep the returns less volatile, the fund will invest in shorter tenor instruments with minimal credit and interest rate risk. The fund will invest in high quality money market instruments and Government securities.

NAV as on 28th April 2023: ₹ 16.2822

Asset held as on 28th April 2023: ₹ 1380.89 Cr

SECURITIES	Holding
GOVERNMENT SECURITIES	77.73%
364 Days TBill (MD 18/01/2024)	8.63%
364 Days TBill (MD 15/06/2023)	5.50%
364 Days TBill (MD 09/11/2023)	4.19%
364 Days TBill (MD 29/06/2023)	4.01%
7.16% GOI 2023 (MD 20/05/2023)	3.84%
4.26% GOI 2023 (MD 17/05/2023)	3.62%
364 Days TBill (MD 25/04/2024)	3.39%
364 Days TBill (MD 17/08/2023)	3.20%
364 Days TBill (MD 07/03/2024)	3.06%
364 Days TBill (MD 06/07/2023)	2.86%
Other Government Securities	35.43%
MMI, Deposits, CBL0 & Others	22.27%





```
Maturity (in years)
```

Yield to Maturity

Modified Duration

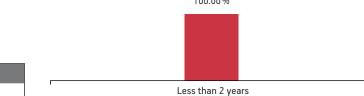
0.41

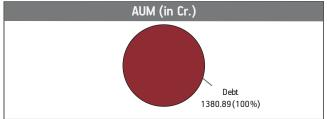
6.57%

0.01

Maturity Profile

100.00%





OBJECTIVE: The objective of the fund is to invest in a portfolio of money market instruments and Government Securities in order to generate superior returns within the prudent guidelines prescribed by IRDA from time to time.

STRATEGY: To keep the returns less volatile, the fund will invest in shorter tenor instruments with minimal credit and interest rate risk. The fund will invest in high quality money market instruments and Government securities.

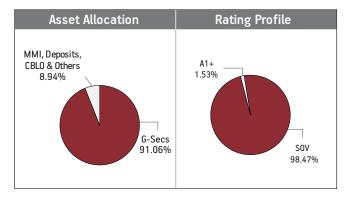
NAV as on 28th April 2023: ₹ 16.2679

Asset held as on 28th April 2023: ₹ 95.66 Cr

SECURITIES	Holding
GOVERNMENT SECURITIES	91.06%
364 Days TBill (MD 07/12/2023)	25.10%
364 Days TBill (MD 21/12/2023)	10.00%
364 Days TBill (MD 18/01/2024)	9.96%
7.16% GOI 2023 (MD 20/05/2023)	7.32%
364 Days TBill (MD 01/06/2023)	5.20%
364 Days TBill (MD 15/06/2023)	5.19%
364 Days TBill (MD 06/07/2023)	5.17%
364 Days TBill (MD 09/11/2023)	5.04%
364 Days TBill (MD 04/01/2024)	4.99%
364 Days TBill (MD 11/01/2024)	4.99%
Other Government Securities	8.09%
MMI, Deposits, CBL0 & Others	8.94%

FUND MANAGER: Ms. Richa Sharma

Date of Inception: 01-Jan-14



Maturity (in years)

Yield to Maturity

6.59%

0.46

0.00


Modified Duration

Maturity Profile

100.00%



Less than 2 years



Liquid Plus Fund	
Government Securities	16.21
364 Days TBill (MD 10/08/2023)	5.02
364 Days TBill (MD 31/08/2023)	3.58
364 Days TBill (MD 14/09/2023) 364 Days TBill (MD 21/12/2023)	2.67
364 Days TBill (MD 07/03/2024)	1.73
9.52% State Developement-Andhra Pradesh	1.11
(MD 18/12/2023) 364 Days TBill (MD 15/06/2023)	0.36
Corporate Debt	46.11
5.04% IRFC NCD (MD 05/05/2023)	6.20
7.05% Reliance Industries NCD (MD 13/09/2023)	5.83
6.8975% LIC Housing Finance Ltd NCD (MD 16/11/2023)	5.46
5.69% REC Limited NCD (MD 30/09/2023)	5.43
7.60% Axis Bank Ltd NCD (MD 20/10/2023) 7.28% HDFC Ltd. NCD AA-007 MD (01/03/2024)	5.29 3.64
5.47% Power Finance Corpn. Ltd. NCD (19/08/2023)	3.62
5.32% LIC Housing Finance Ltd NCD (MD 30/11/2023)	3.24
9.20% Cholamandalam Invt And Fin Co Ltd NCD	1.84
(MD 09/11/2023) 8.02% BPCL Ltd NCD (MD 11/03/2024)	1.83
5.84% Indian Oil Corpn. Ltd. NCD (MD 19/04/2024)	1.80
5.08% HDB Financial Services Ltd NCD	1.37
(MD 28/11/2023)SR-160 10.70% IRFC NCD (MD 11/09/2023)	
	0.55
MMI, Deposits, CBL0 & Others	37.67
NABARD CD (MD 28/03/2024)	8.55
Kotak Mahindra Investments Ltd CP (MD 21/11/2023) Union Bank Of India CD (MD 05/03/2024)	6.30 5.99
Federal Bank Ltd CD (MD 13/11/2023)	4.38
Pilani Investment & Industries Corp Ltd CP (MD 21/12/2023)	4.16
HDFC Ltd CP (MD 25/07/2023)	3.05
Trep-02 May 2023 8.12% Ujjivan Small Finance Bank FD QTR Comp	1.92
(MD 27/10/2023) Cash & Cash Equivalent	1.05
cush a cush Equivatent	1.50
	1.50
Assure Fund	
Assure Fund Government Securities	27.91
Assure Fund Government Securities 7.38% GOI 2027 (MD 20/06/2027)	
Assure Fund Government Securities	27.91
Assure Fund Government Securities 7.38% 60I 2027 (MD 20/06/2027)	27.91 18.77
Assure Fund Government Securities 7.38% GOI 2027 (MD 20/06/2027) 5.63% GOI 2026 (MD 12/04/2026)	27.91 18.77 8.12
Assure Fund Government Securities 7.38% GDI 2027 (MD 20/06/2027) 5.63% GDI 2026 (MD 12/04/2026) 8.20% Oil Mkt Co GOI Bond 2024 (MD 15/09/2024) Corporate Debt 7.70% Axis Finance Limited (MD 08/09/27)	27.91 18.77 8.12 1.02
Assure Fund Government Securities 7.38% 60I 2027 (MD 20/06/2027) 5.63% 60I 2026 (MD 12/04/2026) 8.20% 0il Mkt Co 60I Bond 2024 (MD 15/09/2024) Corporate Debt 7.70% Axis Finance Limited (MD 08/09/27) 8.30% Kotak Infrastructure Debt Fund Ltd NCD	27.91 18.77 8.12 1.02 68.30
Assure Fund Government Securities 7.38% GOI 2027 (MD 20/06/2027) 5.63% GOI 2026 (MD 12/04/2026) 8.20% Oil Mkt Co GOI Bond 2024 (MD 15/09/2024) Corporate Debt 7.70% Axis Finance Limited (MD 08/09/27) 8.30% Kotak Infrastructure Debt Fund Ltd NCD (MD 19.05.28)	27.91 18.77 8.12 1.02 68.30 8.48 7.39
Assure Fund Government Securities 7.38% 60I 2027 (MD 20/06/2027) 5.63% 60I 2026 (MD 12/04/2026) 8.20% 0il Mkt Co 60I Bond 2024 (MD 15/09/2024) Corporate Debt 7.70% Axis Finance Limited (MD 08/09/27) 8.30% Kotak Infrastructure Debt Fund Ltd NCD	27.91 18.77 8.12 1.02 68.30 8.48
Assure Fund Government Securities 7.38% GOI 2027 (MD 20/06/2027) 5.63% GOI 2026 (MD 12/04/2026) 8.20% Oil Mkt Co GOI Bond 2024 (MD 15/09/2024) Corporate Debt 7.70% Axis Finance Limited (MD 08/09/27) 8.30% Kotak Infrastructure Debt Fund Ltd NCD (MD 19.05.28) 7.7201% LIC Housing Finance Ltd NCD (MD 12/02/2026) 6.43% Godrej Industries Ltd. NCD MD (26/04/24) (Step Up 6.59% Rashtriya Chem. & Fertilizers Ltd. NCD	27.91 18.77 8.12 1.02 68.30 8.48 7.39 6.78
Assure Fund Government Securities 7.38% 601 2027 (MD 20/06/2027) 5.63% 601 2026 (MD 12/04/2026) 8.20% 0il Mkt Co 60I Bond 2024 (MD 15/09/2024) Corporate Debt 7.70% Axis Finance Limited (MD 08/09/27) 8.30% Kotak Infrastructure Debt Fund Ltd NCD (MD 19.05.28) 7.7201% LIC Housing Finance Ltd NCD (MD 12/02/2026) 6.43% Godrej Industries Ltd. NCD MD (26/04/24) (Step Up 6.59% Rashtriya Chem. & Fertilizers Ltd. NCD (MD 31/01/2025) 8.50% Cholamandalam Invt And Fin Co Ltd NCD	27.91 18.77 8.12 1.02 68.30 8.48 7.39 6.78 5.31
Covernment Securities 7.38% 60I 2027 (MD 20/06/2027) 5.63% 60I 2026 (MD 12/04/2026) 8.20% 0il Mkt Co 60I Bond 2024 (MD 15/09/2024) Corporate Debt 7.70% Axis Finance Limited (MD 08/09/27) 8.30% Kotak Infrastructure Debt Fund Ltd NCD (MD 19.05.28) 7.7201% LIC Housing Finance Ltd NCD (MD 12/02/2026) 6.43% Godrej Industries Ltd. NCD MD (26/04/24) (Step Up 6.59% Rashtriya Chem. & Fertilizers Ltd. NCD (MD 31/01/2025)	27.91 18.77 8.12 1.02 68.30 8.48 7.39 6.78 5.31 5.26
Assure Fund Government Securities 7.38% 60I 2027 (MD 20/06/2027) 5.63% 60I 2026 (MD 12/04/2026) 8.20% 0il Mkt Co 60I Bond 2024 (MD 15/09/2024) Corporate Debt 7.70% Axis Finance Limited (MD 08/09/27) 8.30% Kotak Infrastructure Debt Fund Ltd NCD (MD 19.05.28) 7.7201% LIC Housing Finance Ltd NCD (MD 12/02/2026) 6.43% 6odrej Industries Ltd. NCD MD (26/04/24) (Step Up 6.59% Rashtriya Chem. & Fertilizers Ltd. NCD (MD 31/01/2025) 8.50% Cholamandalam Invt And Fin Co Ltd NCD (MD 27/03/2026) 7.92% ABFL NCD (MD 27/12/2027) 5.70% Kotak Mahindra Prime Ltd NCD (MD 19/07/2024)	27.91 18.77 8.12 1.02 68.30 8.48 7.39 6.78 5.31 5.26 5.31 5.26 5.15 4.96 3.96
Assure Fund Government Securities 7.38% 601 2027 (MD 20/06/2027) 5.63% 601 2026 (MD 12/04/2026) 8.20% 0il Mkt Co 601 Bond 2024 (MD 15/09/2024) Corporate Debt 7.70% Axis Finance Limited (MD 08/09/27) 8.30% Kotak Infrastructure Debt Fund Ltd NCD (MD 19.05.28) 7.7201% LIC Housing Finance Ltd NCD (MD 12/02/2026) 6.43% Godrej Industries Ltd. NCD MD (26/04/24) (Step Up 6.59% Rashtriya Chem. & Fertilizers Ltd. NCD (MD 31/01/2025) 8.50% Cholamandalam Invt And Fin Co Ltd NCD (MD 27/03/2026) 7.92% ABFL NCD (MD 27/12/2027) 5.70% Kotak Mahindra Prime Ltd NCD (MD 19/07/2024) 7.77% HDFC Ltd. NCD AA-008 MD (28/06/2027)	27.91 18.77 8.12 1.02 68.30 8.48 7.39 6.78 5.31 5.26 5.15 4.96
Assure Fund Government Securities 7.38% 601 2027 (MD 20/06/2027) 5.63% 601 2026 (MD 12/04/2026) 8.20% 0il Mkt Co 60l Bond 2024 (MD 15/09/2024) Corporate Debt 7.70% Axis Finance Limited (MD 08/09/27) 8.30% Kotak Infrastructure Debt Fund Ltd NCD (MD 19.05.28) 7.7201% LIC Housing Finance Ltd NCD (MD 12/02/2026) 6.43% Godrej Industries Ltd. NCD MD (26/04/24) (Step Up 6.59% Rashtriya Chem. & Fertilizers Ltd. NCD (MD 31/01/2025) 8.50% Cholamandalam Invt And Fin Co Ltd NCD (MD 27/03/2026) 7.92% ABFL NCD (MD 27/12/2027) 7.70% Kotak Mahindra Prime Ltd NCD (MD 19/07/2024) 7.77% HDFC Ltd. NCD AA-008 MD (28/06/2027) 7.90% Mahindra And Mahindra Fin Serv Ltd NCD (MD 30/08/2027) 7.90%	27.91 18.77 8.12 1.02 68.30 8.48 7.39 6.78 5.31 5.26 5.15 4.96 3.96 3.74 3.41
Assure Fund Government Securities 7.38% GOI 2027 (MD 20/06/2027) 5.63% GOI 2026 (MD 12/04/2026) 8.20% Oil Mkt Co GOI Bond 2024 (MD 15/09/2024) Corporate Debt 7.70% Axis Finance Limited (MD 08/09/27) 8.30% Kotak Infrastructure Debt Fund Ltd NCD (MD 19.05.28) 7.7201% LLH Aussing Finance Ltd NCD (MD 12/02/2026) 6.43% Godrej Industries Ltd. NCD MD (26/04/24) (Step Up 6.59% Rashtriya Chem. & Fertilizers Ltd. NCD (MD 31/01/2025) 8.50% Cholamandalam Invt And Fin Co Ltd NCD (MD 27/03/2026) 7.92% ABFL NCD (MD 27/12/2027) 5.70% Kotak Mahindra Prime Ltd NCD (MD 19/07/2024) 7.790 W Mahindra And Mahindra Fin Serv Ltd NCD (MD 30/08/2027) 5.70% Bajaj Housing Finance Ltd NCD (MD 10/06/2024)	27.91 18.77 8.12 1.02 68.30 8.48 7.39 6.78 5.31 5.26 5.15 4.96 3.96 3.74 3.41 3.31
Assure Fund Government Securities 7.38% 60I 2027 (MD 20/06/2027) 5.63% 60I 2026 (MD 12/04/2026) 8.20% 0il Mkt Co 60I Bond 2024 (MD 15/09/2024) Corporate Debt 7.70% Axis Finance Limited (MD 08/09/27) 8.30% Kotak Infrastructure Debt Fund Ltd NCD (MD 19.05.28) 7.7201% LIC Housing Finance Ltd NCD (MD 12/02/2026) 6.43% Godrej Industries Ltd. NCD MD (26/04/24) (Step Up 6.59% Rashtriya Chem. & Fertilizers Ltd. NCD (MD 31/01/2025) 8.50% Cholamandalam Invt And Fin Co Ltd NCD (MD 27/03/2026) 7.92% ABFL NCD (MD 27/12/2027) 5.70% Kotak Mahindra Prime Ltd NCD (MD 19/07/2024) 7.77% HDFC Ltd. NCD AA-008 MD (28/06/2027) 7.90% Mahindra And Mahindra Fin Serv Ltd NCD (MD 30/08/2027) 7.30% Mahindra And Mahindra Fin Serv Ltd NCD	27.91 18.77 8.12 1.02 68.30 8.48 7.39 6.78 5.31 5.26 5.15 4.96 3.96 3.74 3.41
Assure Fund Government Securities 7.38% 60I 2027 (MD 20/06/2027) 5.63% 60I 2026 (MD 12/04/2026) 8.20% 0il Mkt Co 60I Bond 2024 (MD 15/09/2024) Corporate Debt 7.70% Axis Finance Limited (MD 08/09/27) 8.30% Kotak Infrastructure Debt Fund Ltd NCD (MD 19.05.28) 7.7201% LIC Housing Finance Ltd NCD (MD 12/02/2026) 6.43% Godrej Industries Ltd. NCD MD (26/04/24) (Step Up 6.59% Rashtriya Chem. & Fertilizers Ltd. NCD (MD 31/01/2025) 8.50% Cholamandalam Invt And Fin Co Ltd NCD (MD 27/03/2026) 7.92% ABFL NCD (MD 27/12/2027) 5.70% Kotak Mahindra Prime Ltd NCD (MD 19/07/2024) 7.77% HDFC Ltd. NCD A-008 MD (28/06/2027) 7.90% Mahindra And Mahindra Fin Serv Ltd NCD (MD 30/08/2027) 5.70% Kotak Mahing Finance Ltd NCD (MD 10/06/2024) 7.95% Mindspace-Reit NCD MD (27/07/2027) 8.02% BPCL Ltd NCD (MD 11/03/2024) 8.85% Axis Bank NCD (MD 05/12/2024)	27.91 18.77 8.12 1.02 68.30 8.48 7.39 6.78 5.31 5.26 5.15 5.15 5.15 5.15 4.96 3.74 3.74 3.41 3.31 2.93 1.86 1.72
Assure Fund Government Securities 7.38% 60I 2027 (MD 20/06/2027) 5.63% 60I 2026 (MD 12/04/2026) 8.20% 0il Mkt Co 60I Bond 2024 (MD 15/09/2024) Corporate Debt 7.70% Axis Finance Limited (MD 08/09/27) 8.30% Kotak Infrastructure Debt Fund Ltd NCD (MD 19.05.28) 7.7201% LIC Housing Finance Ltd NCD (MD 12/02/2026) 6.43% Godrej Industries Ltd. NCD MD (26/04/24) (Step Up 6.59% Rashtriya Chem. & Fertilizers Ltd. NCD (MD 31/01/2025) 8.50% Cholamandalam Invt And Fin Co Ltd NCD (MD 27/03/2026) 7.29% ABFL NCD (MD 27/12/2027) 5.70% Kotak Mahindra Prime Ltd NCD (MD 19/07/2024) 7.77% HDFC Ltd. NCD A4-008 MD (28/06/2027) 7.79% Mahindra And Mahindra Fin Serv Ltd NCD (MD 30/08/2027) 5.70% Bajaj Housing Finance Ltd NCD (MD 10/06/2024) 7.95% Mindspace-Reit NCD MD (27/07/2027) 8.02% BPCL Ltd NCD (MD 11/03/2024) 8.85% Axis Bank NCD (MD 05/12/2024) 8.50% NHPC Ltd NCD S/T STRRP E (MD 14/07/2023)	27.91 18.77 8.12 1.02 68.30 8.48 7.39 6.78 5.31 5.26 5.15 4.96 3.96 3.74 3.41 3.31 2.93 1.86 1.72 1.69
Assure Fund Government Securities 7.38% 60I 2027 (MD 20/06/2027) 5.63% 60I 2026 (MD 12/04/2026) 8.20% 0il Mkt Co 60I Bond 2024 (MD 15/09/2024) Corporate Debt 7.70% Axis Finance Limited (MD 08/09/27) 8.30% Kotak Infrastructure Debt Fund Ltd NCD (MD 19.05.28) 7.7201% LIC Housing Finance Ltd NCD (MD 12/02/2026) 6.43% Godrej Industries Ltd. NCD MD (26/04/24) (Step Up 6.59% Rashtriya Chem. & Fertilizers Ltd. NCD (MD 31/01/2025) 8.50% Cholamandalam Invt And Fin Co Ltd NCD (MD 27/03/2026) 7.92% ABFL NCD (MD 27/12/2027) 5.70% Kotak Mahindra Prime Ltd NCD (MD 19/07/2024) 7.790% Mahindra And Mahindra Fin Serv Ltd NCD (MD 30/08/2027) 5.70% Bajaj Housing Finance Ltd NCD (MD 10/06/2024) 7.93% Mindspace- Reit NCD MD (27/07/027) 8.02% BPCL Ltd NCD (MD 11/03/2024) 8.85% Axis Bank NCD (MD 05/12/2024) 8.55% Indian Railway Fin Corp NCD (MD 28/02/2024)	27.91 18.77 8.12 1.02 68.30 8.48 7.39 6.78 5.31 5.26 5.15 4.96 3.96 3.74 3.41 3.31 2.93 1.86 1.72 1.69 1.52
Assure Fund Government Securities 7.38% 601 2027 (MD 20/06/2027) 5.63% 601 2026 (MD 12/04/2026) 8.20% 0il Mkt Co 60I Bond 2024 (MD 15/09/2024) Corporate Debt 7.70% Axis Finance Limited (MD 08/09/27) 8.30% Kotak Infrastructure Debt Fund Ltd NCD (MD 19.05.28) 7.7201% LIC Housing Finance Ltd NCD (MD 12/02/2026) 6.43% Godrej Industries Ltd. NCD MD (26/04/24) (Step Up 6.59% Rashtriya Chem. & Fertilizers Ltd. NCD (MD 13/01/2025) 8.50% Cholamandalam Invt And Fin Co Ltd NCD (MD 19/07/2024) 7.7204 MBEL NCD (MD 27/12/2027) 5.70% Kotak Mahindra Prime Ltd NCD (MD 19/07/2024) 7.77% HDFC Ltd. NCD A-008 MD (28/06/2027) 7.790% Bajaj Housing Finance Ltd NCD (MD 10/06/2024) 7.95% Mindspace-Reit NCD MD (27/07/2027) 8.00% BPCL Ltd NCD (MD 11/03/2024) 8.85% Axis Bank NCD (MD 05/12/2024) 8.50% NHPC Ltd NCD Sr-T STRRP E (MD 14/07/2023) 8.25% Indian Railway Fin Corp NCD (MD 28/02/2024)	27.91 18.77 8.12 1.02 68.30 8.48 7.39 6.78 5.31 5.26 5.15 5.15 5.15 4.96 3.74 3.41 3.31 2.93 1.86 1.72 1.69 1.52 0.85
Assure Fund Government Securities 7.38% 601 2027 (MD 20/06/2027) 5.63% 601 2026 (MD 12/04/2026) 8.20% 0il Mkt Co 60I Bond 2024 (MD 15/09/2024) Corporate Debt 7.70% Axis Finance Limited (MD 08/09/27) 8.30% Kotak Infrastructure Debt Fund Ltd NCD (MD 19.05.28) 7.7201% LIC Housing Finance Ltd NCD (MD 12/02/2026) 6.43% Godrej Industries Ltd. NCD MD (26/04/24) (Step Up 6.59% Rashtriya Chem. & Fertilizers Ltd. NCD (MD 31/01/2025) 8.50% Cholamandalam Invt And Fin Co Ltd NCD (MD 27/03/2026) 7.92% ABFL NCD (MD 27/12/2027) 5.70% Kotak Mahindra Prime Ltd NCD (MD 19/07/2024) 7.790% Mahindra And Mahindra Fin Serv Ltd NCD (MD 30/08/2027) 7.90% Mahindra And Mahindra Fin Serv Ltd NCD (MD 30/08/2027) 7.90% Maispace-Reit NCD MD (27/07/2027) 8.02% BPCL Ltd NCD (MD 11/03/2024) 8.85% Axis Bank NCD (MD 05/12/2024) 8.50% NHPC Ltd NCD Sr-T STRP E (MD 14/07/2023) 8.25% Indian Railway Fin Corp NCD (MD 28/02/2024) 8.08% Can Fin Homes Ltd. NCD MD (23/03/2026) MMI, Deposits, CBLO & Others	27.91 18.77 8.12 1.02 68.30 8.48 7.39 6.78 5.31 5.26 5.15 5.15 5.15 5.15 5.15 3.96 3.96 3.974 3.41 3.31 2.93 1.86 1.72 1.69 1.52 0.85 3.78
Assure Fund Government Securities 7.38% 601 2027 (MD 20/06/2027) 5.63% 601 2026 (MD 12/04/2026) 8.20% 0il Mkt Co 60I Bond 2024 (MD 15/09/2024) Corporate Debt 7.70% Axis Finance Limited (MD 08/09/27) 8.30% Kotak Infrastructure Debt Fund Ltd NCD (MD 19.05.28) 7.7201% LIC Housing Finance Ltd NCD (MD 12/02/2026) 6.43% Godrej Industries Ltd. NCD MD (26/04/24) (Step Up 6.59% Rashtriya Chem. & Fertilizers Ltd. NCD (MD 13/01/2025) 8.50% Cholamandalam Invt And Fin Co Ltd NCD (MD 19/07/2024) 7.7204 MBEL NCD (MD 27/12/2027) 5.70% Kotak Mahindra Prime Ltd NCD (MD 19/07/2024) 7.77% HDFC Ltd. NCD A-008 MD (28/06/2027) 7.790% Bajaj Housing Finance Ltd NCD (MD 10/06/2024) 7.95% Mindspace-Reit NCD MD (27/07/2027) 8.00% BPCL Ltd NCD (MD 11/03/2024) 8.85% Axis Bank NCD (MD 05/12/2024) 8.50% NHPC Ltd NCD Sr-T STRRP E (MD 14/07/2023) 8.25% Indian Railway Fin Corp NCD (MD 28/02/2024)	27.91 18.77 8.12 1.02 68.30 8.48 7.39 6.78 5.31 5.26 5.15 5.15 5.15 4.96 3.74 3.41 3.31 2.93 1.86 1.72 1.69 1.52 0.85
Assure Fund Government Securities 7.38% 60I 2027 (MD 20/06/2027) 5.63% 60I 2026 (MD 12/04/2026) 8.20% 0il Mkt Co 60I Bond 2024 (MD 15/09/2024) Corporate Debt 7.70% Axis Finance Limited (MD 08/09/27) 8.30% Kotak Infrastructure Debt Fund Ltd NCD (MD 19.05.28) 7.7201% LIC Housing Finance Ltd NCD (MD 12/02/2026) 6.43% Godrej Industries Ltd. NCD MD (26/04/24) (Step Up 6.59% Rashtriya Chem. & Fertilizers Ltd. NCD (MD 31/01/2025) 8.50% Cholamandalam Invt And Fin Co Ltd NCD (MD 27/03/2026) 7.29% ABFL NCD (MD 27/12/2027) 5.70% Kotak Mahindra Prime Ltd NCD (MD 19/07/2024) 7.75% Maindra And Mahindra Fin Serv Ltd NCD (MD 30/08/2027) 5.70% Kotak Mahindra Fin Serv Ltd NCD (MD 30/08/2027) 5.70% Bajaj Housing Finance Ltd NCD (MD 10/06/2024) 7.95% Mindspace-Reit NCD MD (27/07/2027) 8.02% BPCL Ltd NCD (MD 11/03/2024) 8.85% Axis Bank NCD (MD 05/12/2024) 8.85% Indian Railway Fin Corp NCD (MD 28/02/2024) 8.85% Indian Railway Fin Corp NCD (MD 28/02/2024) 8.08% Can Fin Hornes Ltd. NCD MD (23/03/2026) MMI, Deposits, CBLO & Others Trep-02 May 2023	27.91 18.77 8.12 1.02 68.30 8.48 7.39 6.78 5.31 5.26 5.15 4.96 3.96 3.74 3.41 3.31 2.93 3.41 3.31 2.93 1.86 1.72 1.69 1.52 0.85 3.78 1.18

Government Securities	57.15
7.26% GOI 2032 (MD 22/08/2032)	14.78
7.54% GOI 2036 (MD 23/05/2036)	13.94
7.36% GOI 2052 (MD 12/09/2052)	10.63
6.99% GOI 2051 (MD 15/12/2051)	7.96

Γ	7.38% GOI 2027 (MD 20/06/2027)	7.39
Γ	7.40% GOI 2062 (MD 19/09/2062)	1.89
ſ	8.18% State Developement Loan-Tamilnadu 2028	0.26
L	(MD 19/12/2028)	0.20
L	8.19% Karnataka SDL (23/01/2029)	0.18
L	7.63% GOI 2059 (MD 17/06/2059)	0.12
Ì	Corporate Debt	39.05
Ľ	7.39% SBI Cards & Payment Ltd NCD (MD 15/09/2025)	4.44
ŀ	7.80% Can Fin Homes Ltd. NCD MD (24/11/2025)	4.44
ŀ	7.80% HDFC Ltd. NCD AA-010 MD (06/09/2032)	3.15
$\left \right $	5.72% Axis Finance Limited (MD 21/06/24)	3.03
$\left \right $	5.40% Kotak Mahindra Prime Ltd NCD (MD 20/09/2024)	
ŀ		3.01
$\left \right $	6.35% HDB Financial Services Ltd NCD (MD 11/09/2026)	2.99
┝	7.95% Mindspace-Reit NCD MD (27/07/2027) 8.83% ONGC Petro Additions Limited NCD	2.09
		1.90
ŀ	(MD 10/03/2025) 7.60% Grasim Industries Ltd. NCD (MD 04/06/2024)	1.86
┢	9.25% Reliance Jio Infocomm Limited NCD	1.00
	(MD 16/06/2024)	1.51
ŀ	9.05% Reliance Industries Ltd NCD (MD 17/10/2028)	1.38
ŀ	7.38% Cholamandalam Invt And Fin Co Ltd NCD	1.50
	(MD 31/07/2024)	1.23
ŀ	7.58% Godrej Industries Ltd. NCD MD (28/09/28) (Step Up	1.22
ŀ	10.90% AU Small Finance Bank Limited NCD	
	(MD 30/05/2025)	1.04
F	8.00% HDFC Ltd. NCD AA-009 MD (27/07/2032)	1.02
F	7.85% LIC Housing Finance Ltd NCD (MD 18/08/2032)	1.01
ľ	8.44% HDFC Ltd. NCD MD (01/06/2026)Put 01/12/2017	
	Sr P - 15	0.63
Γ	8.55% LIC Housing Finance Ltd. NCD (MD 14/08/2025)	0.63
Γ	7.05% Power Finance Corpn. Ltd. NCD (MD 09/08/2030)	0.00
L	Sr-205 A	0.60
Γ	6.48% Sundaram Finance Ltd. NCD (MD 15/05/2026)	0.60
Γ	6.52% India Grid Trust NCD (MD 07/04/2025)	0.34
Γ	9.37% Power Finance Corporation Ltd NCD	0.25
L	(MD 19/08/2024)	0.25
L	8.85% Axis Bank NCD (MD 05/12/2024)	0.25
	8.05% NTPC Ltd NCD (MD 05/05/2026)-Series 60	0.25
[8.55% HDFC Ltd NCD (MD 27/03/2029)	0.13
Γ	8.25% Rural Electrification Co.Ltd GOI Serviced	0.13
L	(MD 26/03/2030)	0.15
	MMI, Deposits, CBLO & Others	3.81
ſ	Trep-02 May 2023	0.80
F	Cash & Cash Equivalent	3.01
L	Saon a saon Equivatoria	5.67

Income Advantage Guaranteed

Government Securities	44.89
7.36% GOI 2052 (MD 12/09/2052)	24.11
7.26% GOI 2032 (MD 22/08/2032)	7.20
7.54% GOI 2036 (MD 23/05/2036)	6.72
7.57% GOI (MD 17/06/2033)	3.07
8.18% State Developement Loan-Tamilnadu 2028	2.47
(MD 19/12/2028) 8.30% GOI 2040 (MD 02/07/2040)	1.32
0.30% 0012040 (MD 02/07/2040)	
Corporate Debt	50.53
6.59% Rashtriya Chem. & Fertilizers Ltd. NCD	8.27
(MD 31/01/2025)	
8.51% NABARD NCD (MD 19/12/2033) Series Ltif 3C	6.39
10.90% AU Small Finance Bank Limited NCD	6.28
(MD 30/05/2025)	0.20
8.14% Nuclear Power Corpn Of India Ltd	4.87
(MD 25/03/2026) SR-X 6.67% HDFC Life Insurance Co Ltd Call(29/07/25)	
	4.56
MD(29/07/30) 7.68% Power Finance Corporation Ltd	
(MD 15/07/2030) Sr 201	3.38
8.50% NHPC Ltd NCD Sr-T STRRP L (MD 14/07/2030)	3.15
9.25% Power Grid Corporation Ltd NCD (MD 09/03/2027)	2.52
8.14% Nuclear Power Corpn Of India Ltd (MD 25/03/2027)	1.83
SR-XX	
8.70% Power Finance Corporation Ltd. NCD (MD 14/05/2025)	1.83
5.27% NABARD NCD Sr 22B (MD 23/07/2024)	1.39
8.85% Axis Bank NCD (MD 05/12/2024)	1.22
9.25% Reliance lio Infocomm Limited NCD	
(MD 16/06/2024)	1.21
8.49% L&T Infra Debt Fund Ltd NCD (MD 28/01/2025)	1.21
7.34% Power Finance Corpn. Ltd. NCD (MD 29/09/2035)	1.18
8.30% Rural Electrification CrpltdNCD GOI S-VIII MD 25/03/202	0.62
7.93% Power Grid Corporation NCD (MD 20/05/2028) [L]	0.61
7.55 (112 - 20) (12) (12) (12) (12) (12) (12) (12) (12	2.01

Figures in percentage (%)

Trep-02 May 20232.03Cash & Cash Equivalent2.55Protector FundGovernment Securities48.977.2% 601 2032 (MD 22/08/2032)13.157.5% 601 2033 (MD 23/05/2036)6.707.3% 601 2030 (MD 12/03/2030)5.106.9% 601 2031 (MD 15/12/2051)3.166.5% 601 2032 (MD 17/01/2032)3.047.6% 601 2035 (MD 15/12/2051)3.167.5% 601 2035 (MD 17/06/209)1.378.32% 601 (MD 02/08/2032)0.607.4% MAI NCD MD (01/08/2032)6.378.5% Maja Finance Limited NCD (MD 15/05/2026)6.378.5% Madram Finance Ltd. NCD (MD 15/05/2026)6.378.5% Modram Finance Ltd. NCD (MD 15/07/2024)3.047.0% Kotak Mahindra Prime Ltd NCD (MD 19/07/2024)3.047.0% Kotak Mahindra Prime Ltd NCD (MD 19/07/2024)3.047.5% Kodrej Industries Ltd. NCD MD (28/09/28)0.967.20% Power Finance Corporation Ltd NCD (MD 19/08/2035)0.808.76% Power Finance Corporation Ltd. NCD (MD 10/08/2035)0.808.76% Power Finance Corporation Ltd. NCD (MD 10/08/2035)0.808.76% Power Finance Corporation Ltd. NCD (MD 10/08/2037)0.288.95% Power Finance Corporation NCD (MD 27/05/2030) [L]0.288.95% Power Finance Corporation NCD (MD 27/05/2	MMI, Deposits, CBLO & Others	4.58
Government Securities 48.97 7.26% 601 2032 (MD 22/08/2032) 13.15 7.36% 601 2036 (MD 23/05/2036) 6.70 7.38% 601 2036 (MD 19/03/2030) 5.10 6.99% 601 2031 (MD 15/12/2051) 3.16 6.54% 601 2032 (MD 17/01/2022) 3.04 7.63% 601 2059 (MD 17/06/2059) 1.37 8.32% 601 (MD 02/08/2032) 0.60 Corporate Debt 37.04 7.49% NHAI NCD MD (01/08/2029) 8.19 5.65% Bajg Finance Limited NCD (MD 15/05/2026) 6.37 8.05% Nudaram Finance Ltd. NCD (MD 15/07/2024) 3.04 8.05% HDFC NCD (MD 22/10/2029)-W003 SR 3.37 5.70% Kotak Mahindra Prime Ltd NCD (MD 19/07/2024) 3.04 8.05% HDFC NCD (MD 22/10/2029)-W003 SR 3.37 7.55% Bajg Finance Corpnation Ltd NCD (MD 19/07/2024) 3.04 8.05% Power Finance Corpnation Ltd NCD (MD 19/07/2024) 0.38 7.20% Power Finance Corpnation Ltd. NCD (MD 10/08/2035) 0.80 8.70% Power Finance Corpnation NCD (MD 27/05/2030) [L] 0.28 8.95% Power Finance Corpnation NCD (MD 27/05/2030) [L] 0.28 8.95% Power Finance Corporation NCD (MD 27/05/2030) [L] 0.28		
7.26% 601 2032 (MD 22/08/2032) 13.15 7.36% 601 2035 (MD 23/05/2036) 6.70 7.38% 601 2030 (MD 19/03/2030) 5.10 6.99% 601 2030 (MD 19/03/2030) 5.10 6.99% 601 2030 (MD 19/03/2030) 3.16 6.54% 601 2032 (MD 17/01/2032) 3.04 7.63% 601 2032 (MD 17/01/2032) 3.04 7.63% 601 2035 (MD 17/06/2029) 1.37 8.32% 601 (MD 20/08/2032) 0.60 Corporate Debt 37.04 7.49% NHAI NCD MD (01/06/2029) 7.38 6.46% Sundaram Finance Ltd. NCD (MD 15/05/2026) 6.37 5.70% Kotak Mahindra Prime Ltd NCD (MD 19/07/2024) 3.04 8.05% HDFC Ltd. NCD AA-009 MD (27/07/2032) 2.36 9.25% Power Finance Corpnation Ltd NCD (MD 09/03/2027) 1.73 8.45% HDFC Ltd. NCD AA-009 MD (27/07/2032) 0.36 7.50% Kotak Mahindra Prime Ltd NCD (MD 10/08/2035) 0.80 8.70% Power Finance Corpnation Ltd. NCD (MD 27/05/2030) [L] 0.80 8.70% Power Finance Corpnation NCD (MD 27/05/2030) [L] 0.28 8.95% Power Finance Corporation NCD (MD 27/05/2030) [L] 0.28 8.95% Power Finance Corporation O 55 0.33 <	Protector Fund	
7.36% 601 2052 (MD 12/09/2052)10.577.54% 601 2036 (MD 23/05/2027)5.307.88% 601 2030 (MD 19/03/2030)5.106.99% 601 2051 (MD 15/12/2051)3.165.54% 601 2023 (MD 17/01/2022)3.0447.63% 601 2059 (MD 17/06/2059)1.378.32% 601 (MD 02/08/2032)0.60Corporate Debt7.49% NHAI NCD MD (01/08/2029)8.195.65% Bajj Finance Lintled NCD (MD 10/05/2024)7.386.48% Sundaram Finance Ltd. NCD (MD 15/05/2026)6.378.05% HDFC NCD (MD 22/10/2029) W003 SR3.377.70% Kotak Mahindra Prime Ltd NCD (MD 19/07/2024)3.048.00% HDFC Ltd. NCD A0 (28/05/2026) (Series P • 012)1.687.20% Kotak Mahindra Prime Ltd NCD (MD 10/08/2035)0.808.45% HDFC NCD (MD 22/10/2029) W0050.967.20% Kotak Mahindra Prime Corporation Ltd NCD0.337.20% Power Finance Corpn. Ltd. NCD (MD 10/08/2035)0.808.70% Power Finance Corporation Ltd. NCD0.338.40% Power Finance Corporation Ltd. NCD0.23WD 30/03/2025)0.23MD 30/03/2025)0.23Relance Industries Lid. NCD (MD 10/06/2024)0.338.40% Power Finance Corporation0.55Infoxys Limited0.42Tata Consultarcy Services Limited0.42Tata Consultarcy Services Limited0.27State Bank Limited0.27State Bank Limited0.13Mahindra Bank Limited0.13Mahindra And Mahindra Limited0.13Mahindra And Mahindra Limited0.12 <tr< td=""><td>Government Securities</td><td>48.97</td></tr<>	Government Securities	48.97
7.54% 601 2036 (MD 23/05/2036)6.707.38% 601 2027 (MD 20/06/2027)5.307.89% 601 2031 (MD 19/07/2030)5.106.59% 601 2032 (MD 17/01/2032)3.047.63% 601 2032 (MD 17/01/2032)3.047.63% 601 2059 (MD 17/06/2059)1.378.32% 601 (MD 02/08/2032)6.60Corporate Debt37.047.49% NHAI NCD MD (01/08/2029)8.195.65% Bajaj Finance Limited NCD (MD 10/05/2024)7.386.48% Sundaram Finance Lid. NCD (MD 15/05/2026)6.378.05% HDFC NCD (MD 22/10/2029)-W003 SR3.375.70% Kotak Mahindra Prime Ld NCD (MD 19/07/2022)2.369.25% Power Grid Corporation Ltd NCD (MD 19/03/2027)1.738.45% HDFC Ld. NCD AMO BM (27/07/2022)2.369.25% Power Grid corporation Ltd NCD (MD 10/08/2035)0.808.70% Power Finance Corporation Ltd. NCD (MD 10/08/2035)0.808.70% Power Finance Corporation Ltd. NCD (MD 10/08/2035)0.337.60% Grasim Industries Ltd. NCD (MD 04/06/2024)0.339.70% Power Finance Corporation NCD (MD 27/05/2030) [L]0.288.95% Power Finance Corporation NCD (MD 27/05/2030) [L]0.288.95% Power Finance Corporation NCD (MD 27/05/2030) [L]0.288.95% Power Finance Corporation NCD (MD 27/05/2030) [L]0.23IMD 14/05/2025)0.337.60% Grasim Industries Limited0.44HDFC Bank Limited0.27State Bank Of India0.27State Bank Of India0.27State Bank Of India0.27State Consultancy Services Limited0.1		
7.38% 601 2027 (MD 20/06/2027) 5.30 7.88% 601 2030 (MD 19/03/2030) 5.10 6.99% 601 2032 (MD 17/01/2032) 3.04 7.63% 601 2055 (MD 17/06/2059) 1.37 8.32% 601 (MD 02/08/2032) 0.60 Corporate Debt 37.04 7.43% NHAI NCD MD (01/08/2029) 8.19 5.65% Bajaj Finance Limited NCD (MD 10/05/2024) 7.38 6.48% Sundaram Finance Ltd. NCD (MD 15/05/2026) 6.37 8.05% HDFC NCD (MD 22/10/2029)-W030 SR 3.37 5.70% Kotak Mahindra Prime Ltd NCD (MD 19/07/2024) 3.04 8.05% HDFC Ltd. NCD AA-009 MD (27/07/2032) 2.36 9.25% Power Grid Corporation Ltd NCD (MD 09/03/2027) 1.68 7.50% Kotak Mahindra Prime Ltd NCD (MD 10/08/2035) 0.80 8.70% Power Finance Corpon. Ltd. NCD (MD 10/08/2035) 0.80 8.70% Power Finance Corporation Ltd NCD (MD 27/05/2030) [L] 0.28 8.95% Power Finance Corporation NLD (MD 27/05/2030) [L] 0.28 8.95% Power Finance Corporation NLD (MD 27/05/2030) [L] 0.28 8.95% Power Finance Corporation NLD (MD 27/05/2030) [L] 0.28 8.95% Power Finance Corporation NLD (MD 27/05/2030) [L] 0.28 8.95% Power Finance Corporation O (MD 27/05/2030) [L] <td></td> <td></td>		
6.99% G0I 2051 (MD 15/12/2051) 3.16 6.54% G0I 2032 (MD 17/01/2032) 3.04 7.63% G0I 2059 (MD 17/06/2059) 1.37 8.32% G0I (MD 02/08/2032) 0.60 Corporate Debt 37.04 7.49% NHAI NCD MD (01/08/2029) 8.19 5.65% Bajaj Finance Limited NCD (MD 15/05/2026) 6.37 8.05% HDFC NCD (MD 22/10/2029)-W003 SR 3.37 5.70% Kotak Mahindra Prime Ltd NCD (MD 19/07/2024) 3.04 8.09% HDFC Ltd. NCD AA-009 MD (27/07/2032) 2.36 9.25% Power Grid Corporation Ltd NCD (MD 19/07/2024) 3.04 8.09% HDFC Ltd. NCD MD (18/05/2026) (Series P - 012) 1.68 7.50% Grasim Industries Ltd. NCD (MD 04/06/2024) 0.33 8.70% Power Finance Corporation Ltd. NCD (MD 10/08/2035) 0.80 8.70% Power Finance Corporation Ltd. NCD (MD 10/08/2035) 0.80 8.70% Power Finance Corporation NCD (MD 27/05/2030) [L] 0.28 8.95% Power Finance Corporation NCD (MD 27/05/2030) [L] 0.28 8.95% Power Finance Corporation 0.55 Inforsys Limited 0.49 IMDF Bank Limited 0.49 IMDF Bank Limited 0.42		
6.54% GOI 2032 (MD 17/01/2032)3.047.63% GOI (MD 02/08/2032)0.60Corporate Debt37.047.49% NHAI NCD MD (01/08/2029)8.195.65% Bajaj Finance Limited NCD (MD 10/05/2024)7.386.48% Sundaram Finance Ltd. NCD (MD 15/05/2026)6.378.05% HDFC NCD (MD 22/10/2029)-W003 SR3.375.70% Kotak Mahindra Prime Ltd NCD (MD 19/07/2024)3.048.00% HDFC Ltd. NCD A-009 MD (27/07/2032)2.369.25% Power Grid Corporation Ltd NCD (MD 09/03/2027)1.738.45% HDFC Ltd. NCD MD (19/05/2026) (Series P - 012)1.687.59% Godrej Industries Ltd. NCD MD (28/09/28)0.967.20% Power Finance Corpn. Ltd. NCD (MD 10/08/2035)0.808.70% Power Finance Corpn. Ltd. NCD (MD 10/08/2035)0.337.60% Grasm Industries Ltd. NCD (MD 02/05/2030) [L]0.288.95% Power Finance Corpn.Ltd. NCD (MD 27/05/2030) [L]0.288.95% Power Finance Corpn.Ltd NCD 64.111 (A&B)0.23(MD 30/03/2025)0.23Infosys Limited100/03/2025)0.23Industries Limited0.4217ata Consultancy Services Limited0.27Axis Bank Limited0.27Kais Bank Limited0.25Industan Unitever Limited0.24Bajaj Finance Limited0.14Mahindra Bank Limited0.13Mahindra Bank Limited0.12Tata Consultancy Services Limited0.14Mahindra Indiver Limited0.12State Bank Of India Limited0.13Mahindra And Mahindra Limited0.12 </td <td></td> <td></td>		
7.63% GOI 2059 (MD 17/06/2059)1.378.32% GOI (MD 02/08/2032)0.60Corporate Debt37.047.49% NHAI NCD MD (01/08/2029)8.195.65% Bajaj Finance Limited NCI (MD 10/05/2026)6.378.05% HDFC NCD (MD 22/10/2029)-W003 SR3.375.70% Kotak Mahindra Prime Ltd NCD (MD 19/07/2024)3.048.00% HDFC Ltd. NCD AA-009 M0 (27/07/2032)2.369.25% Power Grid Corporation Ltd NCD (MD 19/07/2024)3.048.00% HDFC Ltd. NCD AA-009 M0 (27/07/2032)2.369.25% Power Finance Corporation Ltd NCD (MD 10/08/2035)0.808.70% Power Finance Corporation Ltd. NCD0.338.70% Power Finance Corporation Ltd. NCD0.338.40% Power Finance Corporation NCD (MD 27/05/2030) [L]0.288.55% Power Finance Corporation0.55Infosys Limited0.94HDFC Bank Limited0.94HDFC Bank Limited0.42Tata Consultancy Services Limited0.37Larsen And Toubry Services Limited0.27Axis Bank Limited0.25Notak Mahindra Bank Limited0.25Kotak Mahindra Bank Limited0.21Axis Bank Limited0.12Tata Consultancy Services Limited0.13Hucks Limited0.12Tata Consultancy Services Limited0.12State Bank Of India0.12State Bank		
Corporate Debt 37.04 7.49% NHAI NCD MD (01/08/2029) 8.19 5.65% Bajaj Finance Limited NCD (MD 10/05/2024) 7.38 6.48% Sundaram Finance Ltd. NCD (MD 15/05/2026) 6.37 8.05% HDFC NCD (MD 22/10/2029)-W003 SR 3.37 5.70% Kotak Mahindra Prime Ltd NCD (MD 19/07/2024) 3.04 8.00% HDFC Ltd. NCD AA-009 MD (27/07/2032) 2.36 9.25% Power Grid Corporation Ltd NCD (MD 19/03/2027) 1.73 8.45% HDFC Ltd. NCD MD (18/05/2026) (Series P - 012) 1.68 7.58% Godrej Industries Ltd. NCD MD (28/09/28) 0.96 7.20% Power Finance Corporation Ltd. NCD 0.33 8.40% Power Finance Corporation NCD (MD 10/08/2035) 0.80 8.70% Power Finance Corporation NCD (MD 27/05/2030) [L] 0.28 8.95% Power Finance Corporation NCD (MD 27/05/2030) [L] 0.28 8.40% Power Finance Corporation NCD (MD 27/05/2030) [L] 0.28 8.95% Power Finance Corporation NCD (MD 27/05/2030) [L] 0.28 8.40% Power Finance Corporation NCD (MD 27/05/2030) [L] 0.28 8.95% Power Finance Corporation NCD (MD 27/05/2030) [L] 0.28 8.95% Power Finance Corporation NCD (MD 27/05/2030) [L] 0.28 8.10% T		
7.49% NHAI NCD MD (01/08/2029) 8.19 5.65% Bajaj Finance Limited NCD (MD 10/05/2024) 7.38 6.48% Sundaram Finance Ltd. NCD (MD 15/05/2026) 6.37 8.05% HDFC NCD (MD 22/10/2029) W003 SR 3.37 5.70% Kotak Mahindra Prime Ltd NCD (MD 19/07/2024) 3.04 8.00% HDFC Ltd. NCD AA-009 MD (27/07/2032) 2.36 9.25% Power Grid Corporation Ltd NCD (MD 09/03/2027) 1.73 8.45% HDFC Ltd. NCD MD (18/05/2026) (Series P - 012) 1.68 7.20% Power Finance Corpn. Ltd. NCD (MD 10/08/2035) 0.80 8.70% Power Finance Corpn. Ltd. NCD (MD 10/08/2035) 0.80 8.70% Power Finance Corpn.Ltd. NCD (MD 04/06/2024) 0.33 7.60% Grasim Industries Ltd. NCD (MD 02/05/2030) [L] 0.28 8.95% Power Finance Corpn.Ltd. NCD 64.III (A&B) 0.23 (MD 30/03/2025) 0.23 Peliance Industries Limited 0.78 Housing Development Finance Corporation 0.55 Infosys Limited 0.42 Tata Consultancy Services Limited 0.37 Larsen And Toubro Limited 0.27 State Bank Of India 0.25 Bharti Airtel Limited 0.25 Infosys Limited 0.13 <t< td=""><td>8.32% GOI (MD 02/08/2032)</td><td>0.60</td></t<>	8.32% GOI (MD 02/08/2032)	0.60
5.65% Bajaj Finance Limited NCD (MD 10/05/2024)7.386.48% Sundaram Finance Ltd. NCD (MD 15/05/2026)6.378.05% HDFC NCD (MD 22/10/2029)-W003 SR3.375.70% Kotak Mahindra Prime Ltd NCD (MD 19/07/2024)3.048.00% HDFC Ltd. NCD AA-009 MD (27/07/2032)2.369.25% Power Grid Corporation Ltd NCD (MD 19/07/2024)1.687.58% Godrej Industries Ltd. NCD MD (28/09/28)0.96(Step Up)0.967.20% Power Finance Corpn. Ltd. NCD (MD 10/08/2035)0.808.70% Power Finance Corpnation Ltd. NCD0.338.40% Power Grid Corporation NCD (MD 27/05/2030) [L]0.288.55% Power Finance Corpn.Ltd.NCD 64.III (A&B)0.23(MD 30/03/2025)0.23CMD 30/03/2025)0.23CICL Bank Limited0.78Housing Development Finance Corporation0.55Infosys Limited0.42Tata Consultancy Services Limited0.37Larse And Toubro Limited0.27State Bank Of India0.25Bharti Airtel Limited0.27State Bank Of India0.25Bharti Airtel Limited0.13Hindustan Unilever Limited0.13Horter Limited0.12Tata At India India Limited0.13Horter Limited0.12Tata At India India Limited0.12Tata Atous Limited0.12Tata Atous Limited0.12Tata Atous Limited0.12Tata Atous Limited0.12Tata Atous Limited0.06Sian Paints Limited0.06Ou	Corporate Debt	37.04
6.48% Sundaram Finance Ltd. NCD (MD 15/05/2026) 6.37 8.05% HDFC NCD (MD 22/10/2029)-W003 SR 3.37 5.70% Kotak Mahindra Prime Ltd NCD (MD 19/07/2024) 3.04 8.00% HDFC Ltd. NCD AA-009 MD (27/07/2032) 2.36 9.25% Power Grid Corporation Ltd NCD (MD 09/03/2027) 1.73 8.45% HDFC Ltd. NCD MD (18/05/2026) (Series P - 012) 1.68 7.50% Graein Industries Ltd. NCD (MD 10/08/2035) 0.80 8.70% Power Finance Corporation Ltd. NCD 0.33 7.60% Grasim Industries Ltd. NCD (MD 04/06/2024) 0.33 8.40% Power Grid Corporation NCD (MD 27/05/2030) [L] 0.28 8.95% Power Finance Corpn.Ltd.NCD 64.III (A&B) 0.23 (MD 30/03/2025) 0.80 Equity 9.82 Reliance Industries Limited 0.78 HDFC Bank Limited 0.78 Housing Development Finance Corporation 0.55 Infosys Limited 0.42 Tata Consultancy Services Limited 0.37 Hubusing Development Finance Corporation 0.55 Infosys Limited 0.27 Axis Bank Limited 0.27 Axis Bank Limited 0.27		
8.05% HDFC NCD (MD 22/10/2029)-W003 SR 3.37 5.70% Kotak Mahindra Prime Ltd NCD (MD 19/07/2024) 3.04 8.00% HDFC Ltd. NCD AA-009 MD (27/07/2032) 2.36 9.25% Power Find Corporation Ltd NCD (MD 09/03/2027) 1.73 8.45% HDFC Ltd. NCD MD (18/05/2026) (Series P - 012) 1.68 7.58% Godrej Industries Ltd. NCD MD (28/09/28) 0.96 (Step Up) 0.33 7.60% Fower Finance Corporation Ltd. NCD 0.33 8.40% Power Finance Corporation NCD (MD 04/05/2024) 0.33 8.40% Power Finance Corpn. Ltd. NCD 64.III (A&B) 0.23 (MD 14/05/2025) 0.28 8.95% Power Finance Corpn.Ltd.NCD 64.III (A&B) 0.23 (MD 30/03/2025) 0.33 Infosys Limited 0.94 HOLE Bank Limited 0.94 HOLE Bank Limited 0.42 Tata Consultancy Services Limited 0.37 Larsen And Toubro Limited 0.27 Axis Bank Limited 0.27 Axis Bank Limited 0.27 Xiste Bank Of India 0.25 Kotak Mahindra Bank Limited 0.12 Tatsen Limited 0.12 Tate Consultancy Services Limited		
5.70% Kotak Mahindra Prime Ltd NCD (MD 19/07/2024) 3.04 8.00% HDFC Ltd. NCD AA-009 MD (27/07/2032) 2.36 9.25% Power Grid Corporation Ltd NCD (MD 09/03/2027) 1.73 8.45% HDFC Ltd. NCD MD (18/05/2026) (Series P - 012) 1.68 7.58% Godrej Industries Ltd. NCD MD (28/09/28) 0.96 7.20% Power Finance Corporation Ltd. NCD 0.033 (MD 14/05/2025) 0.33 7.60% Grasim Industries Ltd. NCD (MD 04/06/2024) 0.33 8.40% Power Finance Corporation NCD (MD 27/05/2030) [L] 0.28 8.55% Power Finance Corporation NCD (MD 27/05/2030) [L] 0.28 8.55% Power Finance Corporation NCD (MD 27/05/2030) [L] 0.28 Reliance Industries Limited 0.94 HDFC Bank Limited 0.78 Housing Development Finance Corporation 0.55 Infosys Limited 0.49 TIC Limited 0.49 TIC Limited 0.27 Axis Bank Limited 0.27 Axis Bank Limited 0.25 Bharti Airtel Limited 0.27 Tata consultancy Services Limited 0.13 Tata Consultancy Services Limited 0.13 Maindra Bank Limited 0.25 <td></td> <td></td>		
9.25% Power Grid Corporation Ltd NCD (MD 09/03/2027) 1.73 8.45% HDFC Ltd. NCD MD (18/05/2026) (Series P - 012) 1.68 7.58% Godrej Industries Ltd. NCD MD (28/09/28) 0.96 (Step Up) 0.33 7.20% Power Finance Corporation Ltd. NCD 0.33 (MD 14/05/2025) 0.33 7.60% Grasim Industries Ltd. NCD (MD 04/06/2024) 0.33 8.40% Power Grid Corporation NCD (MD 27/05/2030) [L] 0.28 8.95% Power Finance Corpn.Ltd.NCD 64.III (A&B) 0.23 (MD 30/03/2025) 0.23 Equity 9.82 Reliance Industries Limited 0.94 HDFC Bank Limited 0.78 Housing Development Finance Corporation 0.55 Infosys Limited 0.42 Tata Consultancy Services Limited 0.37 Larsen And Toubro Limited 0.27 Axis Bank Limited 0.27 Axis Bank Limited 0.25 Bharti Airtel Limited 0.24 Bajaj Finance Limited 0.16 Sun Pharmaceuticals Industries Limited 0.16 Sun Pharmaceuticals Industries Limited 0.12 Power Grid Corporation Of Indi	· · · · · · · · · · · · · · · · · · ·	3.04
8.45% HDFC Ltd. NCD MD (18/05/2026) (Series P - 012) 1.68 7.58% Godrej Industries Ltd. NCD MD (28/09/28) 0.96 (Step Up) 7.20% Power Finance Corpn. Ltd. NCD (MD 10/08/2035) 0.80 8.70% Power Finance Corporation Ltd. NCD 0.33 (MD 14/05/2025) 0.33 7.60% Grasim Industries Ltd. NCD (MD 04/06/2024) 0.33 8.40% Power Finance Corpnation NCD (MD 27/05/2030) [L] 0.28 8.95% Power Finance Corpn.Ltd.NCD 64.III (A&B) 0.23 (MD 30/03/2025) 0.23 CICI Bank Limited 0.78 Housing Development Finance Corporation 0.55 Infosys Limited 0.49 ITC Limited 0.49 ITC Limited 0.27 Axis Bank Limited 0.27 State Bank Of India 0.27 State Bank Of India 0.25 Kotak Mahindra Bank Limited 0.24 Baja Finance Limited 0.13 Ultratech Cement Limited 0.13 Hut Suzuki India Limited 0.12 Tata Step Limited 0.12 Tata Step Limited 0.12 Tata Step Limited 0.12 State Ban		
7.58% Godrej Industries Ltd. NCD MD (28/09/28) (Step Up)0.967.20% Power Finance Corporation Ltd. NCD0.337.00% Power Finance Corporation Ltd. NCD0.33(MD 14/05/2025)0.338.40% Power Grid Corporation NCD (MD 27/05/2030) [L]0.288.55% Power Finance Corp. Ltd. NCD 64.III (A&B)0.23(MD 30/03/2025)0.23Equity9.82Reliance Industries Limited0.94HDFC Bank Limited0.86ICICI Bank Limited0.49HDFC Bank Limited0.49IT CLimited0.42Tata Consultancy Services Limited0.37Larsen And Toubro Limited0.27State Bank Of India0.25Infodustan Unilever Limited0.27State Bank Of India0.25Kotak Mahindra Bank Limited0.24Bajari Finance Limited0.13HCL Technologies Limited0.13HCL Technologies Limited0.12Tata Motors Limited0.12Tata Motors Limited0.12Namaceuticals Industries Limited0.12Tata Motors Limited0.10Technologies Limited0.07Hindustan United0.09Dr Reddy Laboratories0.09Dr Reddy Laboratories <td< td=""><td></td><td></td></td<>		
Citep Up)7.20% Power Finance Corpn. Ltd. NCD (MD 10/08/2035)0.808.70% Power Finance Corporation Ltd. NCD0.33(MD 14/05/2025)0.338.40% Power Grid Corporation NCD (MD 27/05/2030) [L]0.288.95% Power Finance Corpn.Ltd.NCD 64.III (A&B)0.23(MD 30/03/2025)0.23Equity9.82Reliance Industries Limited0.94HDFC Bank Limited0.78Housing Development Finance Corporation0.55Infosys Limited0.49ITC Limited0.42Tat Consultancy Services Limited0.27Larsen And Toubro Limited0.27Axis Bank Limited0.27State Bank Of India0.25Bharti Airtel Limited0.24Bajaj Finance Limited0.19Ultratech Cement Limited0.13Titan Company Limited0.13Mahindra Bank Limited0.12Tata Steel Limited0.13Titan Company Limited0.12Tata Steel Limited0.11Ungers Limited0.12Tata Steel Limited0.12Tata Steel Limited0.10Tech Mahindra Limited0.10Tech Mahindra Limited0.09NTPC Limited0.09NTPC Limited0.09Industing Bank Limited0.00Gold Laboratories0.09Industries Limited0.01State Bank Of India Limited0.12Tata Steel Limited0.01Tata Consumer Products Ltd0.07Hudalco		
8.70% Power Finance Corporation Ltd. NCD 0.33 (MD 14/05/2025) 0.33 7.60% Grasim Industries Ltd. NCD (MD 04/06/2024) 0.33 8.40% Power Grid Corporation NCD (MD 27/05/2030) [L] 0.28 8.40% Power Finance Corpn.Ltd.NCD 64.III (A&B) 0.23 (MD 30/03/2025) 0.23 Equity 9.82 Reliance Industries Limited 0.94 HDFC Bank Limited 0.86 ICICI Bank Limited 0.49 ITCL imited 0.42 Tata Consultancy Services Limited 0.37 Larsen And Toubro Limited 0.27 Axis Bank Limited 0.27 Axis Bank Limited 0.27 Axis Bank Limited 0.27 Axis Bank Limited 0.27 State Bank Of India 0.25 Bharti Airtel Limited 0.24 Bajaj Finance Limited 0.13 HCL rechnologies Limited 0.13 HCL Technologies Limited 0.12 Tata Motors Limited 0.12 Power Grid Corporation Of India Limited 0.12 Tata Conspany Limited 0.12 Tata Notors Limited		
(MD 14/05/2025)U.337.60% Grasim Industries Ltd. NCD (MD 04/06/2024)0.338.40% Power Grid Corporation NCD (MD 27/05/2030) [L]0.288.95% Power Finance Corpn.Ltd.NCD 64.III (A&B) (MD 30/03/2025)0.23Equity9.82Reliance Industries Limited0.94HDFC Bank Limited0.78Housing Development Finance Corporation0.55Infosys Limited0.42Tata Consultancy Services Limited0.37Larsen And Toubro Limited0.27Xis Bank Limited0.27Axis Bank Limited0.25Bharti Airtel Limited0.25Bharti Airtel Limited0.25Bharti Airtel Limited0.25Kotak Mahindra Bank Limited0.25Bharti Airtel Limited0.14Maruti Suzuki India Limited0.13HC Erechnologies Limited0.13HC Technologies Limited0.12Tata Motors Limited0.12Tata Motors Limited0.12Tata Mators Limited0.12Tata Motors Limited0.12Tata Motors Limited0.10SBI Life Insurance Company Limited0.10SBI Life Insurance Company Limited0.09NTPC Limited0.06Galja Auto Limited0.07Hindalon Bank Limited0.06Galja Auto Limited0.06Galja Auto Irimited0.06Galja Limited0.06SBI Life Insurance Company Limited0.06Galja Auto Limited0.06Galja Auto Limited <t< td=""><td></td><td></td></t<>		
8.40% Power Grid Corporation NCD (MD 27/05/2030) [L]0.288.95% Power Finance Corpn.Ltd.NCD 64.III (A&B) (MD 30/03/2025)0.23Equity9.82Reliance Industries Limited0.94HDFC Bank Limited Industries Limited0.86ICICI Bank Limited0.78Housing Development Finance Corporation0.55Infosys Limited0.49ITC Limited0.42Tata Consultancy Services Limited0.27Axis Bank Limited0.27Axis Bank Limited0.27State Bank Of India0.25Bharti Airtel Limited0.25Kotak Mahindra Bank Limited0.24Bajaj Finance Limited0.16Sun Pharmaceuticals Industries Limited0.13HCL Technologies Limited0.13Titan Company Limited0.12Power Grid Corporation Of India Limited0.12Tata Steel Limited0.11Uniparts India Limited0.12Power Grid Corporation Of India Limited0.10SBI Life Insurance Company Limited0.09NTPC Limited0.09Industind Bank Limited0.09Industind Bank Limited0.09Industries Limited0.00Bajaj Finserv Limited0.06Cipha Limited0.06Guid Limited0.06Subar Company Limited0.06Subar Company Limited0.06Reduction dustries Limited0.06Reduction dustries Limited0.06Bajaj Finserv Limited0.06Cipla L		0.33
8.95% Power Finance Corpn.Ltd.NCD 64.III (A&B) (MD 30/03/2025)0.23Equity9.82Reliance Industries Limited0.94HDFC Bank Limited0.86ICICI Bank Limited0.78Housing Development Finance Corporation0.55Infosys Limited0.49ITC Limited0.42Tata Consultancy Services Limited0.27Larsen And Toubro Limited0.27Axis Bank Limited0.27State Bank Of India0.25Bharti Airtel Limited0.25Kotak Mahindra Bank Limited0.25Kotak Mahindra Bank Limited0.12Sup Pharmaceuticals Industries Limited0.18Sup Pharmaceuticals Industries Limited0.13HCL Technologies Limited0.12Power Grid Corporation Of India Limited0.12Tata Steel Limited0.12Asian Paints Limited0.12Power Grid Corporation Of India Limited0.10SBI Life Insurance Company Limited0.10SBI Life Insurance Company Limited0.09NTPC Limited0.09IndusInd Bank Limited0.09Industries Limited0.00Dr Reddy Laboratories0.09Industries Limited0.06Gipla Limited0.06Gipla Limited0.06Gipla Limited0.06Gipla Limited0.05Adami Prots And Special Economic Zone Limited0.05Adani Ports And Special Economic Zone Limited0.05Adani Ports And Special Economic Zone Limited0.05 <td></td> <td></td>		
(MD 30/03/2025)U.23Equity9.82Reliance Industries Limited0.94HDFC Bank Limited0.86ICICI Bank Limited0.78Housing Development Finance Corporation0.55Infosys Limited0.49ITC Limited0.42Tata Consultancy Services Limited0.37Larsen And Toubro Limited0.29Hindustan Unilever Limited0.27State Bank Of India0.25Bharti Airtel Limited0.25Kotak Mahindra Bank Limited0.25Kotak Mahindra Bank Limited0.19Ultratech Cement Limited0.19Ultratech Cement Limited0.13HCL Technologies Limited0.13HCL Technologies Limited0.12Power Grid Corporation Of India Limited0.12Tata Motors Limited0.11Uniparts India Limited0.12Power Grid Corporation Of India Limited0.10SBI Life Insurance Company Limited0.10SBI Life Insurance Company Limited0.09NTPC Limited0.09NTPC Limited0.00Or Reddy Laboratories0.09IndusInd Bank Limited0.06Gipla Limited0.06Gipla Limited0.06Gipla Limited0.06Gipla Limited0.06Gipla Limited0.06Gipla Limited0.06Gipla Limited0.06Gipla Limited0.05Adani Ports And Special Economic Zone Limited0.05Adani Ports And Special Econ		
Reliance Industries Limited0.94HDFC Bank Limited0.86ICIC Bank Limited0.78Housing Development Finance Corporation0.55Infosys Limited0.49ITC Limited0.42Tata Consultancy Services Limited0.27Larsen And Toubro Limited0.27Axis Bank Limited0.27State Bank Of India0.25Bharti Airtel Limited0.25Kotak Mahindra Bank Limited0.25Kotak Mahindra Bank Limited0.19Ultratech Cement Limited0.16Sun Pharmaceuticals Industries Limited0.13HCL Technologies Limited0.13HCL Technologies Limited0.12Power Grid Corporation Of India Limited0.12Power Grid Corporation Of India Limited0.12Power Grid Corporation Of India Limited0.10SBI Life Insurance Company Limited0.10SBI Life Insurance Company Limited0.09NTPC Limited0.09Industries Limited0.09NTPC Limited0.09Industries Limited0.09Industries Limited0.00Gipla Limited0.06Gipla Limited0.06Gipla Limited0.06Gipla Limited0.06Gipla Limited0.06Gipla Limited0.06Gipla Limited0.05Adani Ports And Special Economic Zone Limited0.05Adani Ports And Special Economic Zone Limited0.05Adani Ports And Special Economic Zone Limited0.05 </td <td>(MD 30/03/2025)</td> <td>0.23</td>	(MD 30/03/2025)	0.23
HDFC Bank Limited0.86ICIC Bank Limited0.78Housing Development Finance Corporation0.55Infosys Limited0.49ITC Limited0.42Tata Consultancy Services Limited0.37Larsen And Toubro Limited0.29Hindustan Unilever Limited0.27State Bank Of India0.25Bharti Airtel Limited0.25Kotak Mahindra Bank Limited0.25State Bank Of India0.25Bharti Airtel Limited0.13Ultratech Cement Limited0.16Sun Pharmaceuticals Industries Limited0.13HC Technologies Limited0.13HC Technologies Limited0.12Tata Motors Limited0.12Power Grid Corporation Of India Limited0.12Nam Paints Limited0.11Uniparts India Limited0.10SBI Life Insurance Company Limited0.10SBI Life Insurance Company Limited0.09NTPC Limited0.09Industries Limited0.09NTPC Limited0.006Cipla Limited0.07UPL Limited0.06Galiga Ifoserv Limited0.06Galiga Auto Limited0.06Galiga Auto Limited0.06Galiga United0.06Gipla Limited0.06Galiga United0.05Adani Ports And Special Economic Zone Limited0.05Adani Ports And Special Economic Zone Limited0.05Adani Ports And Special Economic Zone Limited0.05Sula Vineyards Lim		
ICICI Bank Limited0.78Housing Development Finance Corporation0.55Infosys Limited0.49ITC Limited0.42Tata Consultancy Services Limited0.37Larsen And Toubro Limited0.29Hindustan Unilever Limited0.27Axis Bank Limited0.27State Bank Of India0.25Bharti Airtel Limited0.25Kotak Mahindra Bank Limited0.24Bajaj Finance Limited0.16Sun Pharmaceuticals Industries Limited0.13HCL Technologies Limited0.13HCL Technologies Limited0.12Power Grid Corporation Of India Limited0.12Power Grid Corporation Of India Limited0.12Tata Motors Limited0.112Power Grid Corporation Of India Limited0.10SBI Life Insurance Company Limited0.10SBI Life Insurance Company Limited0.09Dr Reddy Laboratories0.09IndusInd Bank Limited0.08Bajaj Finserv Limited0.07Hindalo Bank Limited0.08Tata Consumer Products Ltd0.07Hindalco Industries Limited0.06Cipla Limited0.06Cipla Limited0.06Gali Auto Limited0.06Gali Auto Limited0.05Adani Ports And Special Economic Zone Limited0.05Adani Ports And Special Economic Zone Limited0.05Adani Ports And Special Economic Zone Limited0.05Sula Vineyards Limited0.05Sula Vineyards Limited <t< td=""><td></td><td></td></t<>		
Infosys Limited0.49ITC Limited0.42Tata Consultancy Services Limited0.37Larsen And Toubro Limited0.27Axis Bank Limited0.27State Bank Of India0.25Bharti Airtel Limited0.25Kotak Mahindra Bank Limited0.24Bajaj Finance Limited0.19Ultratech Cement Limited0.16Sun Pharmaceuticals Industries Limited0.13HCL Technologies Limited0.12Tata Motors Limited0.12Tata Motors Limited0.12Power Grid Corporation Of India Limited0.12Power Grid Corporation Of India Limited0.11Uniparts India Limited0.10SBI Life Insurance Company Limited0.10SBI Life Insurance Company Limited0.09Dr Reddy Laboratories0.09IndusInd Bank Limited0.07UPL Limited0.06Cipla Limited0.07UPL Limited0.06Galay Limited0.06Cipla Limited0.06Cipla Limited0.06Galay Auto Limited0.06Galay Limited0.06Galay Limited0.06Cipla Limited0.05Adani Ports And Special Economic Zone Limited0.05Adani Ports And Special Economic Zone Limited0.05Adani Ports And Special Economic Zone Limited0.05Sula Vineyards Limited0.05Sula Vineyards Limited0.05Sula Vineyards Limited0.05Oil And Natural Gas Corporat		
ITC Limited0.42Tata Consultancy Services Limited0.37Larsen And Toubro Limited0.29Hindustan Unilever Limited0.27State Bank Of India0.25Bharti Airtel Limited0.25Bharti Airtel Limited0.25Kotak Mahindra Bank Limited0.25Bigj Finance Limited0.19Ultratech Cement Limited0.16Sun Pharmaceuticals Industries Limited0.13HCL Technologies Limited0.13Titan Company Limited0.12Power Grid Corporation Of India Limited0.12Power Grid Corporation Of India Limited0.12Power Grid Corporation Of India Limited0.10SBI Life Insurance Company Limited0.10Drech Mahindra Limited0.09NTPC Limited0.09NTPC Limited0.09IndusInd Bank Limited0.09NTPC Limited0.09IndusInd Bank Limited0.07Hindalco Industries Limited0.07Hindalco Industries Limited0.06Cipla Limited0.06Galaj Auto Limited0.06Gala Auto Limited0.06Gala Auto Limited0.06Gala Auto Limited0.05Adani Ports And Special Economic Zone Limited0.05Adani Ports And Special Economic Zone Limited0.05Adani Ports And Special Economic Zone Limited0.05Sula Vineyards Limited0.05Sula Vineyards Limited0.05Sula Vineyards Limited0.05Oil And Natural		
Tata Consultancy Services Limited0.37Larsen And Toubro Limited0.29Hindustan Unilever Limited0.27Axis Bank Limited0.25Bharti Airtel Limited0.25Bharti Airtel Limited0.25Kotak Mahindra Bank Limited0.24Bajaj Finance Limited0.16Sun Pharmaceuticals Industries Limited0.13HCL Technologies Limited0.13HCL Technologies Limited0.12Tata Motors Limited0.12Tata Motors Limited0.12Power Grid Corporation Of India Limited0.12Tata Steel Limited0.11Uniparts India Limited0.12Tata Steel Limited0.10SBI Life Insurance Company Limited0.10SBI Life Insurance Company Limited0.09NTPC Limited0.09Dr Reddy Laboratories0.09Induslnd Bank Limited0.08Bajaj Finserv Limited0.06Cipla Limited0.06Gala Auto Limited0.06Gala Auto Limited0.06Gala Limited0.06Cipla Limited / 0.060.06Gala Auto Limited0.06Gala Limited / 0.060.06Gala Auto Limited / 0.050.05Adani Ports And Special Economic Zone Limited / 0.050.05Adani Ports And Special Economic Zone Limited / 0.050.05Sula Vineyards Limited / 0.050.05Sula Vineyards Limited / 0.050.05Oil And Natural Gas Corporation Limited / 0.050.05		
Hindustan Unilever Limited0.27Axis Bank Limited0.27State Bank Of India0.25Bharti Airtel Limited0.25Kotak Mahindra Bank Limited0.24Bajaj Finance Limited0.19Ultratech Cement Limited0.16Sun Pharmaceuticals Industries Limited0.13Maruti Suzuki India Limited0.13Mahindra And Mahindra Limited0.13Titan Company Limited0.12Power Grid Corporation Of India Limited0.12Power Grid Corporation Of India Limited0.11Uniparts India Limited0.11Uniparts India Limited0.12Tata Steel Limited0.11Uniparts India Limited0.10SBI Life Insurance Company Limited0.09Dr Reddy Laboratories0.09In Reddy Laboratories0.09IndusInd Bank Limited0.07UPL Limited0.06Cipla Limited0.06Gala Industries Limited0.06Gala United0.06Cipla Limited0.06Cipla Limited0.06Gala United0.05Adani Ports And Special Economic Zone Limited0.05Adani Ports And Special Economic Zone Limited0.05Adani Ports And Special Economic Zone Limited0.05Sula Vineyards Limited0.05Sula Vineyards Limited0.05Oil And Natural Gas Corporation Limited0.05Oil And Natural Gas Corporation Limited0.05	Tata Consultancy Services Limited	
Axis Bank Limited0.27State Bank Of India0.25Bharti Airtel Limited0.25Kotak Mahindra Bank Limited0.24Bajaj Finance Limited0.19Ultratech Cernent Limited0.16Sun Pharmaceuticals Industries Limited0.13HCL Technologies Limited0.13HCL Technologies Limited0.12Tata Motors Limited0.12Power Grid Corporation Of India Limited0.12Power Grid Corporation Of India Limited0.12Asian Paints Limited0.11Uniparts India Limited0.11Uniparts India Limited0.10SBI Life Insurance Company Limited0.10Tet Asteel Limited0.10SBI Life Insurance Company Limited0.09Dr Reddy Laboratories0.09IndusInd Bank Limited0.08Bajaj Finserv Limited0.07UPL Limited0.06Cipla Limited Finded0.06Gall (India) Limited0.06Gall (India) Limited0.06Gall (India) Limited0.06Gall (India) Limited0.06Gall (India) Limited0.05Adani Ports And Special Economic Zone Limited0.05Adani Ports And Special Economic Zone Limited0.05Sula Vineyards Limited0.05Sula Vineyards Limited0.05Oil And Natural Gas Corporation Limited0.05Oil And Natural Gas Corporation Limited0.05		
Bharti Airtel Limited0.25Kotak Mahindra Bank Limited0.24Bajaj Finance Limited0.19Ultratech Cement Limited0.16Sun Pharmaceuticals Industries Limited0.13HGL Technologies Limited0.13HCL Technologies Limited0.13Mahindra And Mahindra Limited0.13Titan Company Limited0.12Tata Motors Limited0.12Power Grid Corporation Of India Limited0.12Tata Motors Limited0.12Tata Motors Limited0.12Tata Motors Limited0.12Tata Motors Limited0.12Tata Motors Limited0.12Tata Motors Limited0.10SBI Life Insurance Company Limited0.10SBI Life Insurance Company Limited0.09Dr Reddy Laboratories0.09IndusInd Bank Limited0.08Bajaj Finserv Limited0.06Cipla Limited0.06Cipla Limited0.06Gall (India) Limited0.06Gall (India) Limited0.06Gall (India) Limited0.06Gall (India) Limited0.06Gall (India) Limited0.06Gall (India) Limited0.05Adani Ports And Special Economic Zone Limited0.05Adani Ports And Special Economic Zone Limited0.05Sula Vineyards Limited0.05Sula Vineyards Limited0.05Oil And Natural Gas Corporation Limited0.05Oil And Natural Gas Corporation Limited0.05Oil And Natural Gas Corp		
Kotak Mahindra Bank Limited0.24Bajaj Finance Limited0.19Ultratech Cement Limited0.16Sun Pharmaceuticals Industries Limited0.13HCL Technologies Limited0.13HCL Technologies Limited0.13Titan Company Limited0.12Tata Motors Limited0.12Power Grid Corporation Of India Limited0.12Tata Steel Limited0.12Tata Steel Limited0.11Uniparts India Limited0.12Tata Steel Limited0.11Uniparts India Limited0.10SBI Life Insurance Company Limited0.10SBI Life Insurance Company Limited0.09Dr Reddy Laboratories0.09IndusInd Bank Limited0.08Bajaj Finserv Limited0.07UPL Limited0.06Cipla Limited0.06Galau Inited0.06Galau Limited0.06Galau Limited0.05Adani Ports And Special Economic Zone Limited0.05Adani Ports And Special Economic Zone Limited0.05Sula Vineyards Limited0.05Sula Vineyards Limited0.05Sula Vineyards Limited0.05Oil And Natural Gas Corporation Limited0.05Oil And Natural Gas Corporation Limited0.05		
Bajaj Finance Limited0.19Ultratech Cement Limited0.16Sun Pharmaceuticals Industries Limited0.13Maruti Suzuki India Limited0.13MtCL Technologies Limited0.13Mahindra And Mahindra Limited0.13Titan Company Limited0.12Tata Motors Limited0.12Power Grid Corporation Of India Limited0.12Tata Steel Limited0.11Uniparts India Limited0.12Tata Steel Limited0.11Uniparts India Limited0.10SBI Life Insurance Company Limited0.09Dr Reddy Laboratories0.09IndusInd Bank Limited0.08Bajaj Finserv Limited0.07UPL Limited0.06Cipla Limited0.06Cipla Limited0.06Gala Auto Limited0.06Cipla Limited0.06Saja Prost And Special Economic Zone Limited0.05Adani Ports And Special Economic Zone Limited0.05Sula Vineyards Limited0.05Sula Vineyards Limited0.05Oil And Natural Gas Corporation Limited0.05Oil And Natural Gas Corporation Limited0.05		
Ultratech Cement Limited 0.16 Sun Pharmaceuticals Industries Limited 0.14 Maruti Suzuki India Limited 0.13 HCL Technologies Limited 0.13 Titan Company Limited 0.12 Tata Motors Limited 0.12 Power Grid Corporation Of India Limited 0.12 Asian Paints Limited 0.12 Asian Paints Limited 0.12 Tata Steel Limited 0.11 Uniparts India Limited 0.10 SBI Life Insurance Company Limited 0.00 Dr Reddy Laboratories 0.09 IndusInd Bank Limited 0.08 Bajaj Finserv Limited 0.07 UPL Limited 0.06 Cipla Limited FV 2 0.06 Cipla Limited FV 2 0.06 Galu (India) Limited 0.05 Adani Ports And Special Economic Zone Limited 0.05 Adani Ports And Special Economic Zone Limited 0.05 Sula Vineyards Limited 0.05 Sula Vineyards Limited 0.05 Sula Vineyards Limited 0.05 Adani Ports And Special Economic Zone Limited 0.05 Sul		
Maruti Suzuki India Limited0.13HCL Technologies Limited0.13Mahindra And Mahindra Limited0.13Titan Company Limited0.12Power Grid Corporation Of India Limited0.12Power Grid Corporation Of India Limited0.12Tata Motors Limited0.12Tata Steel Limited0.12Tata Steel Limited0.11Uniparts India Limited0.10SBI Life Insurance Company Limited0.10Tech Mahindra Limited0.09NTPC Limited0.09Dr Reddy Laboratories0.09IndusInd Bank Limited0.08Bajaj Finserv Limited0.07Hindalco Industries Limited0.06Cipla Limited PV 20.06Eicher Motors Limited0.06Gall Auto Limited0.06Gall Auto Limited0.05Adani Ports And Special Economic Zone Limited0.05Adani Ports And Special Economic Zone Limited0.05Sula Vineyards Limited0.05Sula Vineyards Limited0.05Oil And Natural Gas Corporation Limited0.05Oil And Natural Gas Corporation Limited0.05	Ultratech Cement Limited	0.16
HCL Technologies Limited0.13Mahindra And Mahindra Limited0.13Titan Company Limited0.12Tata Motors Limited0.12Power Grid Corporation Of India Limited0.12Asian Paints Limited0.11Uniparts India Limited0.11Uniparts India Limited0.10SBI Life Insurance Company Limited0.10SBI Life Insurance Company Limited0.09NTPC Limited0.09Dr Reddy Laboratories0.09IndusInd Bank Limited0.08Baja Finserv Limited0.07UPL Limited0.06Cipla Limited FV 20.06Cipla Limited FV 20.06Bajaj Auto Limited0.05Adani Ports And Special Economic Zone Limited0.05Mipro Limited0.05Sula Vineyards Limited0.05Oulo Hospitals Enterprise Limited0.05Sula Vineyards Limited0.05Oil And Natural Gas Corporation Limited0.05Oil And Natural Gas Corporation Limited0.05		
Titan Company Limited0.12Tata Motors Limited0.12Power Grid Corporation Of India Limited0.12Asian Paints Limited0.12Tata Steel Limited0.11Uniparts India Limited0.10SBI Life Insurance Company Limited0.10Tech Mahindra Limited0.09NTPC Limited0.09Dr Reddy Laboratories0.09IndusInd Bank Limited0.08Bajaj Finserv Limited0.08Tata Consumer Products Ltd0.07UPL Limited0.06Cipla Limited PV 20.06Cipla Limited0.06Bajay Auto Limited0.06GALL (India) Limited0.05Adani Ports And Special Economic Zone Limited0.05Apollo Hospitals Enterprise Limited0.05Sula Vineyards Limited0.05Oil And Natural Gas Corporation Limited0.05Oil And Natural Gas Corporation Limited0.05		
Tata Motors Limited0.12Power Grid Corporation Of India Limited0.12Asian Paints Limited0.12Tata Steel Limited0.11Uniparts India Limited0.10SBI Life Insurance Company Limited0.10Tech Mahindra Limited0.09NTPC Limited0.09Dr Reddy Laboratories0.09IndusInd Bank Limited0.08Bajaj Finserv Limited0.08Tata Consumer Products Ltd0.07UPL Limited0.06Cipla Limited V 20.06Eicher Motors Limited0.06Gall (India) Limited0.06Gall (India) Limited0.06Sup Auto Limited0.06Sup Auto Limited0.06Gall (India) Limited0.06Gall (India) Limited0.05Adani Ports And Special Economic Zone Limited0.05Mulpro Limited0.05Sula Vineyards Limited0.05Sula Vineyards Limited0.05Oil And Natural Gas Corporation Limited0.05		
Power Grid Corporation Of India Limited0.12Asian Paints Limited0.12Tata Steel Limited0.11Uniparts India Limited0.10SBI Life Insurance Company Limited0.10Tech Mahindra Limited0.09NTPC Limited0.09Dr Reddy Laboratories0.09Indushd Bank Limited0.08Bajaj Finserv Limited0.08Tata Consumer Products Ltd0.07Hindato Industries Limited0.06Cipla Limited FV 20.06Eicher Motors Limited0.06Bajaj Auto Limited0.06GALL (India) Limited0.06Bajaj Auto Limited0.06Sola Limited0.05Adani Ports And Special Economic Zone Limited0.05Sula Vineyards Limited0.05Sula Vineyards Limited0.05Oil And Natural Gas Corporation Limited0.05Oil And Natural Gas Corporation Limited0.05		
Tata Steel Limited0.11Uniparts India Limited0.10SBI Life Insurance Company Limited0.10Tech Mahindra Limited0.09Dr Reddy Laboratories0.09Dr Reddy Laboratories0.09IndusInd Bank Limited0.08Bajaj Finserv Limited0.08Tata Consumer Products Ltd0.07UPL Limited0.06Cipla Limited FV 20.06Cipla Limited 0.060.06Bajaj Auto Limited0.06GALL (India) Limited0.06Sal Auto Special Economic Zone Limited0.05Adani Ports And Special Economic Zone Limited0.05Sula Vineyards Limited0.05Sula Vineyards Limited0.05Oil And Natural Gas Corporation Limited0.05Oil And Natural Gas Corporation Limited0.05		
Uniparts India Limited 0.10 SBI Life Insurance Company Limited 0.10 Tech Mahindra Limited 0.09 NTPC Limited 0.09 Dr Reddy Laboratories 0.09 IndusInd Bank Limited 0.08 Bajaj Finserv Limited 0.08 Tata Consumer Products Ltd 0.07 UPL Limited 0.06 Cipla Limited FV 2 0.06 Eicher Motors Limited 0.06 Bajaj Auto Limited 0.06 GAlL (India) Limited 0.06 Schlan Vers And Special Economic Zone Limited 0.05 Adani Ports And Special Economic Zone Limited 0.05 Sula Vineyards Limited 0.05 Sula Vineyards Limited 0.05 Sula Vineyards Limited 0.05 Oil And Natural Gas Corporation Limited 0.05 <td>Asian Paints Limited</td> <td>0.12</td>	Asian Paints Limited	0.12
SBI Life Insurance Company Limited 0.10 Tech Mahindra Limited 0.09 NTPC Limited 0.09 DT Reddy Laboratories 0.09 IndusInd Bank Limited 0.08 Bajaj Finserv Limited 0.08 Tata Consumer Products Ltd 0.07 Hindalco Industries Limited 0.06 Cipla Limited 0.06 Cipla Limited FV 2 0.06 Bajaj Auto Limited 0.06 GAlL (India) Limited 0.06 GALL (India) Limited 0.06 GAL (India) Limited 0.06 Support Limited 0.05 Adani Ports And Special Economic Zone Limited 0.05 Mipro Limited 0.05 Sula Vineyards Limited 0.05 Sula Vineyards Limited 0.05 Oil And Natural Gas Corporation Limited 0.05		
Tech Mahindra Limited0.09NTPC Limited0.09Dr Reddy Laboratories0.09IndusInd Bank Limited0.08Bajaj Finserv Limited0.07Tata Consumer Products Ltd0.07Hindalco Industries Limited0.06Cipla Limited FV 20.06Eicher Motors Limited0.06Bajaj Auto Limited0.06GALL (India) Limited0.06GALL (India) Limited0.05Adani Ports And Special Economic Zone Limited0.05Apollo Hospitals Enterprise Limited0.05Sula Vineyards Limited0.05Nestel India Limited0.05Oil And Natural Gas Corporation Limited0.05	· · · · · · · · · · · · · · · · · · ·	
Dr Reddy Laboratories 0.09 IndusInd Bank Limited 0.08 Bajaj Finserv Limited 0.07 Tata Consumer Products Ltd 0.07 Hindalco Industries Limited 0.07 UPL Limited 0.06 Cipla Limited FV 2 0.06 Bajaj Auto Limited 0.06 GAIL (India) Limited 0.06 Trent Ltd 0.05 Adani Ports And Special Economic Zone Limited 0.05 Sula Vineyards Limited 0.05 Sula Vineyards Limited 0.05 Oule Hois Limited 0.05 Sula Vineyards Limited 0.05 Oil And Natural Gas Corporation Limited 0.05	Tech Mahindra Limited	0.09
IndusInd Bank Limited 0.08 Bajaj Finserv Limited 0.08 Tata Consumer Products Ltd 0.07 Hindalco Industries Limited 0.07 UPL Limited 0.06 Cipla Limited FV 2 0.06 Eicher Motors Limited 0.06 Bajaj Auto Limited 0.06 GALL (India) Limited 0.06 Schlack And Special Economic Zone Limited 0.05 Adani Ports And Special Economic Zone Limited 0.05 Sula Vineyards Limited 0.05 Sula Vineyards Limited 0.05 Oil And Natural Gas Corporation Limited 0.05		
Bajaj Finserv Limited 0.08 Tata Consumer Products Ltd 0.07 Hindalco Industries Limited 0.06 Dipla Limited FV 2 0.06 Eicher Motors Limited 0.06 Bajaj Auto Limited 0.06 GAL (India) Limited 0.06 GAL (India) Limited 0.06 Vipro Limited 0.06 Wipro Limited 0.05 Adani Ports And Special Economic Zone Limited 0.05 Sula Vineyards Limited 0.05 Sula Vineyards Limited 0.05 Oile Holia Limited 0.05 Oil And Natural Gas Corporation Limited 0.05		
Hindalco Industries Limited 0.07 UPL Limited 0.06 Cipla Limited FV 2 0.06 Eicher Motors Limited 0.06 Bajaj Auto Limited 0.06 GALL (India) Limited 0.06 Trent Ltd 0.05 Adani Ports And Special Economic Zone Limited 0.05 Vipro Limited 0.05 Sula Vineyards Limited 0.05 Nestle India Limited 0.05 Oil And Natural Gas Corporation Limited 0.05		
UPL Limited 0.06 Cipla Limited FV 2 0.06 Eicher Motors Limited 0.06 Bajaj Auto Limited 0.06 GAIL (India) Limited 0.05 Adani Ports And Special Economic Zone Limited 0.05 Wipro Limited 0.05 Apollo Hospitals Enterprise Limited 0.05 Sula Vineyards Limited 0.05 Outed Limited 0.05 Sula Vineyards Limited 0.05 Oil And Natural Gas Corporation Limited 0.05		
Eicher Motors Limited 0.06 Bajaj Auto Limited 0.06 GAIL (India) Limited 0.06 Trent Ltd 0.05 Adani Ports And Special Economic Zone Limited 0.05 Wipro Limited 0.05 Appollo Hospitals Enterprise Limited 0.05 Sula Vineyards Limited 0.05 Nestle India Limited 0.05 Oil And Natural Gas Corporation Limited 0.05		
Bajaj Auto Limited 0.06 GAIL (India) Limited 0.06 Trent Ltd 0.05 Adani Ports And Special Economic Zone Limited 0.05 Wipro Limited 0.05 Apollo Hospitals Enterprise Limited 0.05 Sula Vineyards Limited 0.05 Nestle India Limited 0.05 Oil And Natural Gas Corporation Limited 0.05	•	
GAIL (India) Limited 0.06 Trent Ltd 0.05 Adani Ports And Special Economic Zone Limited 0.05 Wipro Limited 0.05 Apollo Hospitals Enterprise Limited 0.05 Sula Vineyards Limited 0.05 Nestle India Limited 0.05 Oil And Natural Gas Corporation Limited 0.05		
Trent Ltd 0.05 Adani Ports And Special Economic Zone Limited 0.05 Wipro Limited 0.05 Apollo Hospitals Enterprise Limited 0.05 Sula Vineyards Limited 0.05 Nestle India Limited 0.05 Oil And Natural Gas Corporation Limited 0.05		
Wipro Limited 0.05 Apollo Hospitals Enterprise Limited 0.05 Sula Vineyards Limited 0.05 Nestle India Limited 0.05 Oil And Natural Gas Corporation Limited 0.05	Trent Ltd	
Apollo Hospitals Enterprise Limited 0.05 Sula Vineyards Limited 0.05 Nestle India Limited 0.05 Oil And Natural Gas Corporation Limited 0.05		
Nestle India Limited 0.05 0il And Natural Gas Corporation Limited 0.05		
Oil And Natural Gas Corporation Limited 0.05		
0.03	Divis Laboratories Limited	0.05

Cholamandalam Investment And Finance Company	0.05
Limited	0.00
Britannia Industries Limited	0.04
Bharat Electronics Limited	0.04
Indian Oil Corporation Limited	0.04
Ambuja Cements Limited	0.04
Bank Of Baroda	0.04
Bharat Petroleum Corporation Limited	0.04
Tata Power Company Limited	0.04
Siemens Limited	0.04
DLF Limited	0.04
Info Edge (India) Ltd	0.04
ICICI Prudential Life Insurance Company Limited	0.04
Dabur India Limited	0.03
LTIMindtree Limited	0.03
Ashok Leyland Limited FV 1	0.03
Marico Limited	0.03
HDFC Standard Life Insurance Company Limited	0.03
Interglobe Aviation Limited	0.03
Page Industries Limited	0.03
Can Fin Homes Ltd	0.03
ACC Limited	0.03
Equitas Small Finance Bank Ltd	0.03
Havells India Limited	0.02
SBI Cards And Payments Services Limited	0.02
Bharat Forge Limited FV 2	0.02
ICICI Lombard General Insurance Company Limited	0.02
SRF Limited	0.02
Zee Entertainment Enterprises Limited	0.02
MMI, Deposits, CBLO & Others	4.16
Trep-02 May 2023	1 2 2
Cash & Cash Equivalent	2.94
cash a cash Equivalent	2.34

Builder Fund

Government Securities	40.22
7.36% GOI 2052 (MD 12/09/2052)	13.11
7.54% GOI 2036 (MD 23/05/2036)	8.86
7.26% GOI 2032 (MD 22/08/2032)	7.91
6.54% GOI 2032 (MD 17/01/2032)	4.15
7.88% GOI 2030 (MD 19/03/2030)	4.09
8.30% GOI 2040 (MD 02/07/2040)	1.52
7.38% GOI 2027 (MD 20/06/2027)	0.60
Corporate Debt	36.70
5.70% Kotak Mahindra Prime Ltd NCD (MD 19/07/2024)	7.70
7.10% NABARD GOI Fully Serviced NCD (MD 08/02/2030)	5.82
6.00% HDFC Ltd. NCD Z-001 MD (29/05/2026)	5.67
9.25% Power Grid Corporation Ltd NCD (MD 09/03/2027)	3.32
8.12% Export Import Bank Of India NCD (MD 25/04/2031)	
Sr-T02	2.04
8.85% Axis Bank NCD (MD 05/12/2024)	2.00
8.29% MTNL NCD (MD 28/11/2024) Series IV-D 2014	1.99
8.45% HDFC Ltd. NCD MD (18/05/2026) (Series P - 012)	1.61
5.08% HDB Financial Services Ltd NCD (MD 28/11/2023) SR-160	1.55
9.39% Power Finance Corporation Ltd NCD (MD 27/08/2029)	1.08
7.79% REC Limited NCD 2030 (MD 21/05/2030)	0.96
8.02% BPCL Ltd NCD (MD 11/03/2024)	0.79
9.45% Power Finance Corpn NCD (01/09/2026) Series 77 B	0.75
9.39% Power Finance Corporation Ltd NCD (MD 27/08/2024)	0.60
9.05% Reliance Industries Ltd NCD (MD 17/10/2028)	0.42
8.49% L&T Infra Debt Fund Ltd NCD (MD 28/01/2025)	0.40
	00.44
Equity Reliance Industries Limited	20.11
HDEC Bank Limited	1.96
ICICI Bank Limited	1.79
Housing Development Finance Corporation	1.09
Infosys Limited	1.09
ITC Limited	0.82
Tata Consultancy Services Limited	0.72
Hindustan Unilever Limited	0.60
Larsen And Toubro Limited	0.57
Kotak Mahindra Bank Limited	0.57
State Bank Of India	0.54
Axis Bank Limited	0.54
Bharti Airtel Limited	0.50
Bajaj Finance Limited	0.36
	0.00

Ultratech Cement Limited	0.31
Sun Pharmaceuticals Industries Limited	0.26
HCL Technologies Limited	0.26
Maruti Suzuki India Limited Mahindra And Mahindra Limited	0.26
Asian Paints Limited	0.25
Titan Company Limited	0.25
Tata Motors Limited	0.24
Tata Steel Limited	0.22
Power Grid Corporation Of India Limited	0.21
Tech Mahindra Limited	0.20
NTPC Limited	0.18
Archean Chemicals Limited	0.17
Hindalco Industries Limited	0.17
Dr Reddy Laboratories	0.17
Nestle India Limited	0.16
Bajaj Finserv Limited	0.16
IndusInd Bank Limited	0.15
SBI Life Insurance Company Limited Cipla Limited FV 2	0.15
Tata Consumer Products Ltd	0.13
UPL Limited	0.12
Britannia Industries Limited	0.11
Bajaj Auto Limited	0.11
Siemens Limited	0.11
Ambuja Cements Limited	0.11
Bharat Electronics Limited	0.11
Trent Ltd	0.10
GAIL (India) Limited	0.10
Bharat Petroleum Corporation Limited	0.10
Dabur India Limited	0.10
Sula Vineyards Limited Wipro Limited	0.10
Oil And Natural Gas Corporation Limited	0.09
Divis Laboratories Limited	0.09
Adani Ports And Special Economic Zone Limited	0.09
Glaxosmithkline Pharmaceuticals Limited	0.09
Cholamandalam Investment And Finance Company Ltd	0.09
SRF Limited	0.08
Uniparts India Limited	0.08
SBI Cards And Payments Services Limited	0.08
Tata Power Company Limited Eicher Motors Limited	0.07
Bank Of Baroda	0.07
Marico Limited	0.07
Indian Oil Corporation Limited	0.07
DLF Limited	
DEFERNICE	0.07
Info Edge (India) Ltd	0.07 0.07
Info Edge (India) Ltd Syrma SGS Technology Limited	
Info Edge (India) Ltd Syrma SGS Technology Limited LTIMindtree Limited	0.07 0.06 0.06
Info Edge (India) Ltd Syrma SGS Technology Limited LTIMindtree Limited Hindustan AeronAUtics Ltd	0.07 0.06 0.06 0.06
Info Edge (India) Ltd Syrma SGS Technology Limited LTIMindtree Limited Hindustan AeronAUtics Ltd Bharat Forge Limited FV 2	0.07 0.06 0.06 0.06 0.06
Info Edge (India) Ltd Syrma SGS Technology Limited LTIMindtree Limited Hindustan AeronAUtics Ltd Bharat Forge Limited FV 2 HDFC Standard Life Insurance Company Limited	0.07 0.06 0.06 0.06 0.06 0.06
Info Edge (India) Ltd Syrma SGS Technology Limited LTIMindtree Limited Hindustan AeronAUtics Ltd Bharat Forge Limited FV 2 HDFC Standard Life Insurance Company Limited Interglobe Aviation Limited	0.07 0.06 0.06 0.06 0.06 0.06 0.06
Info Edge (India) Ltd Syrma SGS Technology Limited LTIMindtree Limited Hindustan AeronAUtics Ltd Bharat Forge Limited FV 2 HDFC Standard Life Insurance Company Limited Interglobe Aviation Limited ACC Limited	0.07 0.06 0.06 0.06 0.06 0.06 0.06 0.05
Info Edge (India) Ltd Syrma SGS Technology Limited LTIMindtree Limited Hindustan AeronAUtics Ltd Bharat Forge Limited FV 2 HDFC Standard Life Insurance Company Limited Interglobe Aviation Limited	0.07 0.06 0.06 0.06 0.06 0.06 0.06
Info Edge (India) Ltd Syrma SGS Technology Limited LTIMindtree Limited Hindustan AeronAUtics Ltd Bharat Forge Limited FV 2 HDFC Standard Life Insurance Company Limited Interglobe Aviation Limited ACC Limited PI Industries Limited	0.07 0.06 0.06 0.06 0.06 0.06 0.06 0.05 0.05
Info Edge (India) Ltd Syrma SGS Technology Limited LTIMindtree Limited Hindustan AeronAUtics Ltd Bharat Forge Limited FV 2 HDFC Standard Life Insurance Company Limited Interglobe Aviation Limited ACC Limited PI Industries Limited Havells India Limited	0.07 0.06 0.06 0.06 0.06 0.06 0.05 0.05 0.05
Info Edge (India) Ltd Syrma SGS Technology Limited LTIMindtree Limited Hindustan AeronAUtics Ltd Bharat Forge Limited FV 2 HDFC Standard Life Insurance Company Limited Interglobe Aviation Limited ACC Limited PI Industries Limited Havells India Limited Ashok Leyland Limited FV 1	0.07 0.06 0.06 0.06 0.06 0.06 0.06 0.05 0.05
Info Edge (India) Ltd Syrma SGS Technology Limited LTIMindtree Limited Hindustan AeronAUtics Ltd Bharat Forge Limited FV 2 HDFC Standard Life Insurance Company Limited Interglobe Aviation Limited ACC Limited PI Industries Limited Havells India Limited Ashok Leyland Limited FV 1 Apollo Hospitals Enterprise Limited Page Industries Limited ICICI Lombard General Insurance Company Limited	0.07 0.06 0.06 0.06 0.06 0.06 0.05 0.05 0.05
Info Edge (India) Ltd Syrma SGS Technology Limited LTIMindtree Limited Hindustan AeronAUtics Ltd Bharat Forge Limited FV 2 HDFC Standard Life Insurance Company Limited Interglobe Aviation Limited ACC Limited PI Industries Limited Havells India Limited FV 1 Apollo Hospitals Enterprise Limited Page Industries Limited ICCI Lombard General Insurance Company Limited Crompton Greaves Consumer Electricals Limited	0.07 0.06 0.06 0.06 0.06 0.05 0.05 0.05 0.05
Info Edge (India) Ltd Syrma SGS Technology Limited LTIMindtree Limited Hindustan AeronAUtics Ltd Bharat Forge Limited FV 2 HDFC Standard Life Insurance Company Limited Interglobe Aviation Limited ACC Limited PI Industries Limited Havells India Limited Ashok Leyland Limited FV 1 Apollo Hospitals Enterprise Limited Page Industries Limited ICICI Lombard General Insurance Company Limited	0.07 0.06 0.06 0.06 0.06 0.06 0.05 0.05 0.05
Info Edge (India) Ltd Syrma SGS Technology Limited LTIMindtree Limited Hindustan AeronAUtics Ltd Bharat Forge Limited FV 2 HDFC Standard Life Insurance Company Limited Interglobe Aviation Limited ACC Limited PI Industries Limited Havells India Limited FV 1 Apollo Hospitals Enterprise Limited Page Industries Limited ICCI Lombard General Insurance Company Limited Crompton Greaves Consumer Electricals Limited	0.07 0.06 0.06 0.06 0.06 0.05 0.05 0.05 0.05
Info Edge (India) Ltd Syrma SGS Technology Limited LTIMindtree Limited Hindustan AeronAUtics Ltd Bharat Forge Limited FV 2 HDFC Standard Life Insurance Company Limited Interglobe Aviation Limited ACC Limited PI Industries Limited Havells India Limited Ashok Leyland Limited FV 1 Apollo Hospitals Enterprise Limited Page Industries Limited ICICI Lombard General Insurance Company Limited Crompton Greaves Consumer Electricals Limited Zee Entertainment Enterprises Limited	0.07 0.06 0.06 0.06 0.06 0.05 0.05 0.05 0.05
Info Edge (India) Ltd Syrma SGS Technology Limited LTIMindtree Limited Hindustan AeronAUtics Ltd Bharat Forge Limited FV 2 HDFC Standard Life Insurance Company Limited Interglobe Aviation Limited ACC Limited PI Industries Limited Havells India Limited Havells India Limited FV 1 Apollo Hospitals Enterprise Limited Page Industries Limited ICICI Lombard General Insurance Company Limited Crompton Greaves Consumer Electricals Limited Zee Entertainment Enterprises Limited MMI, Deposits, CBLO & Others	0.07 0.06 0.06 0.06 0.06 0.05 0.05 0.05 0.05
Info Edge (India) Ltd Syrma SGS Technology Limited LTIMindtree Limited Hindustan AeronAUtics Ltd Bharat Forge Limited FV 2 HDFC Standard Life Insurance Company Limited Interglobe Aviation Limited ACC Limited PI Industries Limited Havells India Limited Ashok Leyland Limited FV 1 Aspollo Hospitals Enterprise Limited Page Industries Limited ICICI Lombard General Insurance Company Limited ICICI Lombard General Insurance Company Limited Zee Entertainment Enterprises Limited MMI, Deposits, CBLO & Others Trep-02 May 2023	0.07 0.06 0.06 0.06 0.06 0.05 0.05 0.05 0.05
Info Edge (India) Ltd Syrma SGS Technology Limited LTIMindtree Limited Hindustan AeronAUtics Ltd Bharat Forge Limited FV 2 HDFC Standard Life Insurance Company Limited Interglobe Aviation Limited ACC Limited PI Industries Limited Havells India Limited FV 1 Apollo Hospitals Enterprise Limited ICICI Lombard General Insurance Company Limited ICICI Lombard General Insurance Company Limited Zee Entertainment Enterprises Limited Zee Entertainment Enterprises Limited Trep-02 May 2023 Cash & Cash Equivalent	0.07 0.06 0.06 0.06 0.06 0.05 0.05 0.05 0.05
Info Edge (India) Ltd Syrma SGS Technology Limited LTIMindtree Limited Hindustan AeronAUtics Ltd Bharat Forge Limited FV 2 HDFC Standard Life Insurance Company Limited Interglobe Aviation Limited ACC Limited PI Industries Limited Havells India Limited Ashok Leyland Limited FV 1 Apollo Hospitals Enterprise Limited ICICI Lombard General Insurance Company Limited ICICI Lombard General Insurance Company Limited Crompton Greaves Consumer Electricals Limited Zee Entertainment Enterprises Limited Tep-02 May 2023 Cash & Cash Equivalent Balancer Fund Government Securities	0.07 0.06 0.06 0.06 0.05 0.05 0.05 0.05 0.05
Info Edge (India) Ltd Syrma SGS Technology Limited LTIMindtree Limited Hindustan AeronAUtics Ltd Bharat Forge Limited FV 2 HDFC Standard Life Insurance Company Limited Interglobe Aviation Limited ACC Limited PI Industries Limited Havells India Limited FV 1 Apollo Hospitals Enterprise Limited ICICI Lombard General Insurance Company Limited ICICI Lombard General Insurance Company Limited Zee Entertainment Enterprises Limited Zee Entertainment Enterprises Limited Trep-02 May 2023 Cash & Cash Equivalent	0.07 0.06 0.06 0.06 0.06 0.05 0.05 0.05 0.05
Info Edge (India) Ltd Syrma SGS Technology Limited LTIMindtree Limited Hindustan AeronAUtics Ltd Bharat Forge Limited FV 2 HDFC Standard Life Insurance Company Limited Interglobe Aviation Limited ACC Limited PI Industries Limited Havells India Limited FV 1 Ashok Leyland Limited FV 1 Apollo Hospitals Enterprise Limited Page Industries Limited ICICI Lombard General Insurance Company Limited Crompton Greaves Consumer Electricals Limited Zee Entertainment Enterprises Limited MMI, Deposits, CBLO & Others Trep-02 May 2023 Cash & Cash Equivalent Balancer Fund Government Securities 7.38% 601 2027 (MD 20/06/2027)	0.07 0.06 0.06 0.06 0.05 0.05 0.05 0.05 0.05
Info Edge (India) Ltd Syrma SGS Technology Limited LTIMindtree Limited Hindustan AeronAUtics Ltd Bharat Forge Limited FV 2 HDFC Standard Life Insurance Company Limited Interglobe Aviation Limited ACC Limited PI Industries Limited Havells India Limited FV 1 Apollo Hospitals Enterprise Limited Page Industries Limited Page Industries Limited ICICI Lombard General Insurance Company Limited Crompton Greaves Consumer Electricals Limited Zee Entertainment Enterprises Limited MMI, Deposits, CBL0 & Others Trep-02 May 2023 Cash & Cash Equivalent Balancer Fund Sovernment Securities 7.38% GOI 2027 (MD 20/06/2027) 7.54% GOI 2036 (MD 23/05/2036)	0.07 0.06 0.06 0.06 0.05 0.05 0.05 0.05 0.05
Info Edge (India) Ltd Syrma SGS Technology Limited LTIMindtree Limited Hindustan AeronAUtics Ltd Bharat Forge Limited FV 2 HDFC Standard Life Insurance Company Limited Interglobe Aviation Limited ACC Limited PI Industries Limited Havells India Limited Ashok Leyland Limited FV 1 Apollo Hospitals Enterprise Limited Page Industries Limited ICICI Lombard General Insurance Company Limited ICICI Lombard General Insurance Company Limited Crompton Greaves Consumer Electricals Limited Zee Entertainment Enterprises Limited Trep-02 May 2023 Cash & Cash Equivalent Balancer Fund Sovernment Securities 7.38% GOI 2027 (MD 20/06/2027) 7.54% GOI 2032 (MD 22/08/2032) 7.36% GOI 2032 (MD 12/09/2052) 6.54% GOI 2032 (MD 17/01/2032)	0.07 0.06 0.06 0.06 0.05 0.05 0.05 0.05 0.05
Info Edge (India) Ltd Syrma SGS Technology Limited LTIMindtree Limited Hindustan AeronAUtics Ltd Bharat Forge Limited FV 2 HDFC Standard Life Insurance Company Limited Interglobe Aviation Limited ACC Limited PI Industries Limited Havells India Limited FV 1 Apollo Hospitals Enterprise Limited Page Industries Limited ICICI Lombard General Insurance Company Limited ICICI Lombard General Insurance Company Limited Zee Entertainment Enterprises Limited Zee Entertainment Enterprises Limited Trep-02 May 2023 Cash & Cash Equivalent Balancer Fund 5.54% GOI 2036 (MD 23/05/2036) 7.54% GOI 2032 (MD 22/08/2032) 7.36% GOI 2052 (MD 12/09/2052)	0.07 0.06 0.06 0.06 0.05 0.05 0.05 0.05 0.05
Info Edge (India) Ltd Syrma SGS Technology Limited LTIMindtree Limited Hindustan AeronAUtics Ltd Bharat Forge Limited FV 2 HDFC Standard Life Insurance Company Limited Interglobe Aviation Limited ACC Limited PI Industries Limited Havells India Limited Ashok Leyland Limited FV 1 Apollo Hospitals Enterprise Limited Page Industries Limited ICICI Lombard General Insurance Company Limited ICICI Lombard General Insurance Company Limited Crompton Greaves Consumer Electricals Limited Zee Entertainment Enterprises Limited Trep-02 May 2023 Cash & Cash Equivalent Balancer Fund Sovernment Securities 7.38% GOI 2027 (MD 20/06/2027) 7.54% GOI 2032 (MD 22/08/2032) 7.36% GOI 2032 (MD 12/09/2052) 6.54% GOI 2032 (MD 17/01/2032)	0.07 0.06 0.06 0.06 0.05 0.05 0.05 0.05 0.05
Info Edge (India) Ltd Syrma SGS Technology Limited LTIMindtree Limited Hindustan AeronAUtics Ltd Bharat Forge Limited FV 2 HDFC Standard Life Insurance Company Limited Interglobe Aviation Limited ACC Limited PI Industries Limited Havells India Limited FV 1 Ashok Leyland Limited FV 1 Apollo Hospitals Enterprise Limited Page Industries Limited ICICI Lombard General Insurance Company Limited Crompton Greaves Consumer Electricals Limited Zee Entertainment Enterprises Limited Tep-02 May 2023 Cash & Cash Equivalent Balancer Fund 57.38% 601 2036 (MD 23/05/2036) 7.26% 601 2032 (MD 23/05/2036) 7.36% 601 2032 (MD 12/09/2052) 6.54% 601 2032 (MD 17/01/2032) 8.28% 601 (MD 15/02/2032)	0.07 0.06 0.06 0.06 0.05 0.05 0.05 0.05 0.05

Figures in percentage (%)

	25.15
Equity Reliance Industries Limited	25.15
HDFC Bank Limited	2.24
ICICI Bank Limited	1.91
Housing Development Finance Corporation	1.42
Infosys Limited	1.28
ITC Limited	1.06
Tata Consultancy Services Limited	0.92
Kotak Mahindra Bank Limited	0.72
Larsen And Toubro Limited	0.71
Hindustan Unilever Limited	0.71
Axis Bank Limited	0.66
State Bank Of India Bharti Airtel Limited	0.61
Bajaj Finance Limited	0.35
Ultratech Cement Limited	0.40
Mahindra And Mahindra Limited	0.38
Titan Company Limited	0.30
Sun Pharmaceuticals Industries Limited	0.32
HCL Technologies Limited	0.32
Tata Motors Limited	0.30
Asian Paints Limited	0.30
Maruti Suzuki India Limited	0.29
Dr Reddy Laboratories	0.26
Hindalco Industries Limited	0.26
NTPC Limited	0.26
Tata Steel Limited	0.26
Nestle India Limited	0.24
Tech Mahindra Limited	0.24
Archean Chemicals Limited	0.23
Bajaj Finserv Limited	0.23
Power Grid Corporation Of India Limited	0.21
SBI Life Insurance Company Limited	0.19
UPL Limited	0.19
IndusInd Bank Limited	0.19
Bajaj Auto Limited	0.17
Tata Consumer Products Ltd	0.17
Siemens Limited	0.17
Eicher Motors Limited	0.16
Trent Ltd	0.16
Bharat Petroleum Corporation Limited	0.15
Indian Oil Corporation Limited	0.15
Wipro Limited	0.15
Ambuja Cements Limited	0.14
Adani Ports And Special Economic Zone Limited Britannia Industries Limited	0.14
Apollo Hospitals Enterprise Limited	0.13
GAIL (India) Limited	0.13
Oil And Natural Gas Corporation Limited	0.13
Sula Vineyards Limited	0.12
Cipla Limited FV 2	0.12
Dabur India Limited	0.12
Divis Laboratories Limited	0.11
Tata Power Company Limited	0.10
Bharat Electronics Limited	0.10
SRF Limited	0.10
Uniparts India Limited	0.10
Cholamandalam Investment And Finance Company	0.10
Limited	
Bank Of Baroda	0.10
LTIMindtree Limited	0.09
DLF Limited	0.08
HDFC Standard Life Insurance Company Limited	0.07
Info Edge (India) Ltd	0.07
Hindustan AeronAUtics Ltd	0.07
Ashok Leyland Limited FV 1	0.07
	0.07
Interglobe Aviation Limited	0.06
Bharat Forge Limited FV 2	
Bharat Forge Limited FV 2 ACC Limited	0.06
Bharat Forge Limited FV 2 ACC Limited Havells India Limited	0.06
Bharat Forge Limited FV 2 ACC Limited Havells India Limited Page Industries Limited	0.06 0.06
Bharat Forge Limited FV 2 ACC Limited Havells India Limited Page Industries Limited ICICI Lombard General Insurance Company Limited	0.06 0.06 0.05
Bharat Forge Limited FV 2 ACC Limited Havells India Limited Page Industries Limited ICICI Lombard General Insurance Company Limited SBI Cards And Payments Services Limited	0.06 0.06 0.05 0.05
Bharat Forge Limited FV 2 ACC Limited Havells India Limited Page Industries Limited ICICI Lombard General Insurance Company Limited SBI Cards And Payments Services Limited Zee Entertainment Enterprises Limited	0.06 0.05 0.05 0.04
Bharat Forge Limited FV 2 ACC Limited Havells India Limited Page Industries Limited ICICI Lombard General Insurance Company Limited SBI Cards And Payments Services Limited	0.06 0.06 0.05 0.05

Trep-02 May 2023 Cash & Cash Equivalent	4.89 1.91
Enhancer Fund	
Government Securities	33.28
7.26% GOI 2032 (MD 22/08/2032)	5.66
7.36% GOI 2052 (MD 12/09/2052)	3.85
7.54% GOI 2036 (MD 23/05/2036)	3.03
8.60% GOI 2028 (MD 02/06/2028)	2.47
9.23% GOI 2043 (MD 23/12/2043)	1.60
7.88% GOI 2030 (MD 19/03/2030)	1.46
8.33% GOI 2036 (07/06/2036)	1.29
6.99% GOI 2051 (MD 15/12/2051)	1.24
7.17% GOI 2028 (MD 08/01/2028)	1.16
7.59% GOI 2026 (MD 11/01/2026)	0.69
6.79% GOI 2029 (MD 26/12/2029)	0.65
7.50% GOI 2034 (10.08.2034)	0.62
6.22% GOI 2035 (MD 16/03/2035)	0.62
7.57% GOI (MD 17/06/2033)	0.60
7.38% GOI 2027 (MD 20/06/2027)	0.57
7.73% GOI 2034 (MD 19/12/2034)	0.48
8.30% GOI 2042 (MD 31/12/2042)	0.46
8.22% State Developement -Punjab Spl 2026 (MD 30/03/2026)	0.42
7.27% GOI (MD 08/04/2026)	0.42
8.28% GOI 2027 (MD 21/09/2027)	0.36
7.10% GOI Sgrb 2028 (MD27/01/2028)	0.34
7.69% GOI 2043 (MD 17/06/2043)	0.34
6.54% GOI 2032 (MD 17/01/2032)	0.32
8.32% GOI (MD 02/08/2032)	0.32
6.19% GOI 2034 (MD 16/09/2034)	0.23
8.97% GOI 2030 (MD 05/12/2030)	0.18
8.35% State Developement -Gujrat 2029 (MD	0.17
06/03/2029) 8.43% State Developement Loan-Tn2028(MD	0.17
07/03/2028) 6.18% GOI (MD 04/11/2024)	0.16
7.40% GOI 2062 (MD 19/09/2062)	0.16
0% STRIPS GOI 2061(MD 22/08/2029)	0.15
0% STRIPS GOI 2061 (MD 22/08/2030)	0.15
0% STRIPS GOI 2051(MD 15/06/2025)	0.15
0% STRIPS GOI 2051(MD 15/12/2026)	0.14
8.20% GOI Oil Spl Bond 2023 (MD - 10/11/2023)	0.13
9.63% State Developement - Maharashtra 2024	0.13
(MD 12/02/2024)	
8.24% GOI 2033 (MD 10/11/2033)	0.12
8.17% GOI 2044 (MD 01/12/2044)	0.12
0% STRIPS GOI 2033(MD 10/11/2025) 6.95% GOI 2061 (MD 16/12/2061)	0.11
	0.11
0% STRIPS GOI 2061(MD 22/02/2029) 0% STRIPS GOI 2033(MD 10/11/2026)	0.11
0% STRIPS GOI 2005 (MD 10/11/2026) 0% STRIPS GOI 2061 (MD 22/02/2031)	0.10
0% STRIPS GOI 2036 (MD 22/02/2031)	0.10
0% STRIPS GOI 2030(MD 07/00/2027)	0.09
0% STRIPS GOI 2061 (MD 22/02/2032)	0.09
0% STRIPS GOI 2036(MD 07/06/2028)	0.09
0% STRIPS GOI 2061 (MD 22/08/2032)	0.09
0% STRIPS GOI 2061 (MD 22/08/2025)	0.03
8.24% GOI (MD 15/02/2027)	0.07
8.83% GOI 2023 (MD 25/11/2023)	0.07
0% STRIPS GOI 2020 (MD 23/11/2023)	0.07
10.18% GOI 2026 (M/D. 11.09.2026)	0.07
8.30% Fertilizer Co GOI (MD 07/12/2023)	0.07
0% STRIPS GOI 2061 (MD 22/02/2030)	0.05

0% STRIPS GOI 2033(MD 10/05/2027)	0.05
0% STRIPS GOI 2033(MD 10/11/2027)	0.05
0% STRIPS GOI 2033(MD 10/05/2028)	0.05
0% STRIPS GOI 2033(MD 10/05/2025)	0.05
6.97% GOI 2026 (MD 06/09/2026)	0.04
	_
6.13% GOI 2028 (MD 04.06.2028)	0.04
0% STRIPS GOI 2036(MD 07/06/2025)	0.04
8.33% GOI 2026 (MD 09/07/2026)	0.03
8.20% GOI 2025 (MD 24/09/2025)	0.03
8.03% Fci Spl Bonds (MD 15/12/2024)	0.03
7.41% GOI 2036 (MD 19/12/2036)	0.03
7.32% GOI 2024 (MD 28/01/2024)	0.03
8.83% GOI 2041 (MD 12/12/2041)	0.03
0% STRIPS GOI 2040(MD 02/01/2027)	0.03
7.06% GOI 2046 (MD 10/10/2046)	0.02
0% STRIPS GOI 2061 (MD 22/08/2027)	0.02
7.40% GOI 2035 (MD 09/09/2035)	0.02
7.18% State Developement Loan-Maharashtra2022	
(MD 28/06/2029)	0.02
8.26% GOI 2027 (MD - 02/08/2027)	0.02
7.62% GOI 2039 (MD 15/09/2039)	0.01
8.20% GOI Oil (MD 12/02/2024)	0.01
8.40% Oil Mkt Co GOI Bond 2026 (MD 29/03/2026)	0.01
7.63% GOI 2059 (MD 17/06/2059)	0.01
7.59% GOI 2029 (MD 20/03/2029)	0.01
0% STRIPS GOI 2061 (MD 22/02/2027)	0.004
0% STRIPS GOI 2061 (MD 22/02/2028)	0.003
7.95% GOI Fertilizers Co Spl Bonds (MD 18/02/2026)	0.003
8.23% Fci GOI Bond 2027 (MD 12/02/2027)	0.002
8.00% Oil Mkt Co GOI Bond 2026	0.002
6.90% Oil Mkt Co GOI Bond 2026 (MD 04/02/2026)	0.001
6 010/ COL 2020 (MD 25/02/2020)	0 000
6.01% GOI 2028 (MD 25/03/2028)	0.000
Corporate Debt	29.59
Corporate Debt 7.44% NTPC Ltd NCD (MD 25/08/2032)	29.59
Corporate Debt 7.44% NTPC Ltd NCD (MD 25/08/2032) 6.69% NTPC Ltd NCD (MD 13/09/2031)	29.59 1.65 1.58
Corporate Debt 7.44% NTPC Ltd NCD (MD 25/08/2032)	29.59 1.65 1.58 1.23
Corporate Debt 7.44% NTPC Ltd NCD (MD 25/08/2032) 6.69% NTPC Ltd NCD (MD 13/09/2031) 7.30% Power Grid Corporation NCD (MD 19/06/2027) 8.90% SBI 10 Year Basel 3 Compliant Tier 2 SR1(02/11/28)	29.59 1.65 1.58 1.23 0.88
Corporate Debt 7.44% NTPC Ltd NCD (MD 25/08/2032) 6.69% NTPC Ltd NCD (MD 13/09/2031) 7.30% Power Grid Corporation NCD (MD 19/06/2027) 8.90% SBI 10 Year Basel 3 Compliant Tier 2 SR1(02/11/28) 5.23% NABARD NCD Sr 22C (MD 31/01/2025)	29.59 1.65 1.58 1.23 0.88 0.80
Corporate Debt 7.44% NTPC Ltd NCD (MD 25/08/2032) 6.69% NTPC Ltd NCD (MD 13/09/2031) 7.30% Power Grid Corporation NCD (MD 19/06/2027) 8.90% SBI 10 Year Basel 3 Compliant Tier 2 SR1(02/11/28) 5.23% NABARD NCD Sr 22C (MD 31/01/2025) 8.30% REC Limited NCD 2029 (MD 25/06/2029)	29.59 1.65 1.58 1.23 0.88 0.80 0.69
Corporate Debt 7.44% NTPC Ltd NCD (MD 25/08/2032) 6.69% NTPC Ltd NCD (MD 13/09/2031) 7.30% Power Grid Corporation NCD (MD 19/06/2027) 8.90% SBI 10 Year Basel 3 Compliant Tier 2 SR1(02/11/28) 5.23% NABARD NCD Sr 22C (MD 31/01/2025) 8.30% Rural Electrification Crp LtdNCD GOI S-VIII MD 25/03/202	29.59 1.65 1.58 1.23 0.88 0.80
Corporate Debt 7.44% NTPC Ltd NCD (MD 25/08/2032) 6.69% NTPC Ltd NCD (MD 13/09/2031) 7.30% Power Grid Corporation NCD (MD 19/06/2027) 8.90% SBI 10 Year Basel 3 Compliant Tier 2 SR1(02/11/28) 5.23% NABARD NCD Sr 22C (MD 31/01/2025) 8.30% Ret Limited NCD 2029 (MD 25/06/2029) 8.30% Rural Electrification Crp LtdNCD GOI S-VIII MD 25/03/202 7.00% India Infradebt Ltd NCD (MD 12/11/2025)	29.59 1.65 1.58 1.23 0.88 0.80 0.69 0.65 0.60
Corporate Debt 7.44% NTPC Ltd NCD (MD 25/08/2032) 6.69% NTPC Ltd NCD (MD 13/09/2031) 7.30% Power Grid Corporation NCD (MD 19/06/2027) 8.90% SBI 10 Year Basel 3 Compliant Tier 2 SR1(02/11/28) 5.23% NABARD NCD Sr 22C (MD 31/01/2025) 8.30% REC Limited NCD 2029 (MD 25/06/2029) 8.30% Rural Electrification Crp LtdNCD GOI S-VIII MD 25/03/202 7.00% India Infradebt Ltd NCD (MD 12/11/2025) 9.05% Reliance Industries Ltd NCD (MD 17/10/2028)	29.59 1.65 1.58 1.23 0.88 0.80 0.69 0.65 0.60 0.60
Corporate Debt 7.44% NTPC Ltd NCD (MD 25/08/2032) 6.69% NTPC Ltd NCD (MD 13/09/2031) 7.30% Power Grid Corporation NCD (MD 19/06/2027) 8.90% SBI 10 Year Basel 3 Compliant Tier 2 SR1(02/11/28) 5.23% NABARD NCD Sr 22C (MD 31/01/2025) 8.30% Ret Limited NCD 2029 (MD 25/06/2029) 8.30% Rural Electrification Crp LtdNCD GOI S-VIII MD 25/03/202 7.00% India Infradebt Ltd NCD (MD 12/11/2025)	29.59 1.65 1.58 1.23 0.88 0.80 0.69 0.65 0.60 0.60 0.50
Corporate Debt 7.44% NTPC Ltd NCD (MD 25/08/2032) 6.69% NTPC Ltd NCD (MD 13/09/2031) 7.30% Power Grid Corporation NCD (MD 19/06/2027) 8.90% SBI 10 Year Basel 3 Compliant Tier 2 SR1 (02/11/28) 5.23% NABARD NCD Sr 22C (MD 31/01/2025) 8.30% Rural Electrification Crp LtdNCD GOI S-VIII MD 25/03/202 7.00% India Infradebt Ltd NCD (MD 12/11/2025) 9.05% Reliance Industries Ltd NCD (MD 17/10/2028) 7.50% Apolio Tyres Limited Maturity 20Th Oct 2023 9.39% Power Finance Corporation Ltd NCD (MD 27/08/2029)	29.59 1.65 1.58 1.23 0.88 0.80 0.69 0.65 0.60 0.60 0.50 0.50
Corporate Debt 7.44% NTPC Ltd NCD (MD 25/08/2032) 6.69% NTPC Ltd NCD (MD 13/09/2031) 7.30% Power Grid Corporation NCD (MD 19/06/2027) 8.90% SBI 10 Year Basel 3 Compliant Tier 2 SR1(02/11/28) 5.23% NABARD NCD Sr 22C (MD 31/01/2025) 8.30% Rural Electrification Crp LtdNCD Gol S-VIII MD 25/03/202 7.00% India Infradebt Ltd NCD (MD 12/11/2025) 9.05% Reliance Industries Ltd NCD (MD 17/10/2028) 7.50% Apollo Tyres Limited Maturity 20Th Oct 2023 9.39% Power Finance Corporation Ltd NCD (MD 27/08/2029) 9.05 HDFC Ltd. NCD Series U-001 (MD 16/10/2028)	29.59 1.65 1.58 1.23 0.88 0.80 0.69 0.65 0.60 0.50 0.50 0.46 0.44
Corporate Debt 7.44% NTPC Ltd NCD (MD 25/08/2032) 6.69% NTPC Ltd NCD (MD 13/09/2031) 7.30% Power Grid Corporation NCD (MD 19/06/2027) 8.90% SBI 10 Year Basel 3 Compliant Tier 2 SR1(02/11/28) 5.23% NABARD NCD Sr 22C (MD 31/01/2025) 8.30% REC Limited NCD 2029 (MD 25/06/2029) 8.30% Rural Electrification Crp LtdNCD GOI S-VIII MD 25/03/202 7.00% India Infradebt Ltd NCD (MD 12/11/2025) 9.05% Reliance Industries Ltd NCD (MD 17/10/2028) 7.50% Apollo Tyres Limited Maturity 20Th Oct 2023 9.39% Power Finance Corporation Ltd NCD (MD 27/08/2029) 9.05 HDFC Ltd. NCD Series U-001 (MD 16/10/2028) 8.45% IRFC NCD (MD 04/12/2028)	29.59 1.65 1.58 1.23 0.88 0.69 0.65 0.60 0.60 0.50 0.46 0.44 0.43
Corporate Debt 7.44% NTPC Ltd NCD (MD 25/08/2032) 6.69% NTPC Ltd NCD (MD 13/09/2031) 7.30% Power Grid Corporation NCD (MD 19/06/2027) 8.90% SBI 10 Year Basel 3 Compliant Tier 2 SR1(02/11/28) 5.23% NABARD NCD Sr 22C (MD 31/01/2025) 8.30% Rural Electrification Crp LtdNCD G01 S-VIII MD 25/03/202 7.00% India Infradebt Ltd NCD (MD 12/11/2025) 9.05% Reliance Industries Ltd NCD (MD 17/10/2028) 7.50% Apollo Tyres Limited Maturity 20Th Oct 2023 9.39% Power Finance Corporation Ltd NCD (MD 27/08/2029) 9.05 HDFC Ltd. NCD Series U-001 (MD 16/10/2028)	29.59 1.65 1.58 1.23 0.88 0.80 0.69 0.65 0.60 0.60 0.50 0.46 0.44 0.43 0.42
Corporate Debt 7.44% NTPC Ltd NCD (MD 25/08/2032) 6.69% NTPC Ltd NCD (MD 13/09/2031) 7.30% Power Grid Corporation NCD (MD 19/06/2027) 8.90% SBI 10 Year Basel 3 Compliant Tier 2 SR1(02/11/28) 5.23% NABARD NCD Sr 22C (MD 31/01/2025) 8.30% Rural Electrification Crp LtdNCD GOI S-VIII MD 25/03/202 7.00% India Infradebt Ltd NCD (MD 12/11/2025) 9.05% Reliance Industries Ltd NCD (MD 17/10/2028) 7.50% Apolio Tyres Limited Maturity 20Th Oct 2023 9.39% Power Finance Corporation Ltd NCD (MD 16/10/2028) 8.45% IRFC NCD (MD 04/12/2028) 7.93% Power Finance Corporation Ltd NCD (MD 31/12/2029) 8.03% Power Finance Corporation Ltd NCD (MD 31/12/2029) 8.03% Power Finance Corporation Ltd NCD (MD 02/05/2026) (Put	29.59 1.65 1.58 1.23 0.88 0.69 0.65 0.60 0.60 0.50 0.46 0.44 0.43
Corporate Debt 7.44% NTPC Ltd NCD (MD 25/08/2032) 6.69% NTPC Ltd NCD (MD 13/09/2031) 7.30% Power Grid Corporation NCD (MD 19/06/2027) 8.90% SBI 10 Year Basel 3 Compliant Tier 2 SR1(02/11/28) 5.23% NABARD NCD Sr 22C (MD 31/01/2025) 8.30% Rural Electrification Crp LtdNCD 601 S-VIII MD 25/03/202 7.00% India Infradebt Ltd NCD (MD 12/11/2025) 9.05% Reliance Industries Ltd NCD (MD 17/10/2028) 7.50% Apollo Tyres Limited Maturity 20Th Oct 2023 9.39% Power Finance Corporation Ltd NCD (MD 17/10/2028) 7.50% Apollo Tyres Limited Maturity 20Th Oct 2023 9.39% Power Finance Corporation Ltd NCD (MD 16/10/2028) 8.45% IRFC NCD (MD 04/12/2028) 7.33% Power Finance Corporation Ltd NCD (MD 31/12/2029) 8.03% Power Finance Corporation Ltd NCD (MD 21/12/2029) 8.03% Power Finance Corporation Ltd NCD (MD 31/12/2029) 8.03% Power Finance Corporation Ltd NCD (MD 31/12/2029) 8.03% Power Finance Corporation Ltd NCD (MD 22/05/2026) (Put 8.27% Rural Electrification Corpn. Ltd. NCD	29.59 1.65 1.58 1.23 0.88 0.80 0.69 0.65 0.60 0.60 0.50 0.46 0.44 0.43 0.42
Corporate Debt 7.44% NTPC Ltd NCD (MD 25/08/2032) 6.69% NTPC Ltd NCD (MD 13/09/2031) 7.30% Power Grid Corporation NCD (MD 19/06/2027) 8.90% SBI 10 Year Basel 3 Compliant Tier 2 SR1(02/11/28) 5.23% NABARD NCD Sr 22C (MD 31/01/2025) 8.30% REC Limited NCD 2029 (MD 25/06/2029) 8.30% Rural Electrification Crp LtdNCD Gol S-VIII MD 25/03/202 7.00% India Infradebt Ltd NCD (MD 12/11/2025) 9.05% Reliance Industries Ltd NCD (MD 17/10/2028) 7.50% Apollo Tyres Limited Maturity 20Th Oct 2023 9.39% Power Finance Corporation Ltd NCD (MD 27/08/2029) 9.05 HDFC Ltd. NCD Series U-001 (MD 16/10/2028) 7.93% Power Finance Corporation Ltd NCD (MD 31/12/2029) 8.45% IRFC NCD (MD 04/12/2028) 7.93% Power Finance Corporation Ltd NCD (MD 31/12/2029) 8.03% Power Finance Corporation Ltd NCD (MD 02/05/2026) (Put 8.27% Rural Electrification Corpn. Ltd. NCD (MD 06/02/2025) 8.15% Tata Steel Ltd NCD (MD 01/10/2026)	29.59 1.65 1.58 1.23 0.88 0.80 0.69 0.65 0.60 0.50 0.46 0.44 0.43 0.42 0.42
Corporate Debt 7.44% NTPC Ltd NCD (MD 25/08/2032) 6.69% NTPC Ltd NCD (MD 13/09/2031) 7.30% Power Grid Corporation NCD (MD 19/06/2027) 8.90% SBI 10 Year Basel 3 Compliant Tier 2 SR1(02/11/28) 5.23% NABARD NCD Sr 22C (MD 31/01/2025) 8.30% Recal Limited NCD 2029 (MD 25/06/2029) 8.30% Rural Electrification Crp LtdNCD GOI S-VIII MD 25/03/202 7.00% India Infradebt Ltd NCD (MD 12/11/2025) 9.05% Reliance Industries Ltd NCD (MD 17/10/2028) 7.50% Apollo Tyres Limited Maturity 20Th Oct 2023 9.33% Power Finance Corporation Ltd NCD (MD 27/08/2029) 9.45% IRFC NCD (MD 04/12/2028) 7.93% Power Finance Corporation Ltd NCD (MD 02/05/2026) (Put 8.27% Rural Electrification Corp. Ltd. NCD (MD 31/12/2029) 8.15% Tata Steel Ltd NCD (MD 01/10/2026) 6.45% Cholamandalam Invt And Fin Co Ltd NCD (29.59 1.65 1.58 1.23 0.88 0.69 0.65 0.60 0.50 0.46 0.44 0.43 0.42 0.42 0.42
Corporate Debt 7.44% NTPC Ltd NCD (MD 25/08/2032) 6.69% NTPC Ltd NCD (MD 13/09/2031) 7.30% Power Grid Corporation NCD (MD 19/06/2027) 8.90% SBI 10 Year Basel 3 Compliant Tier 2 SR1(02/11/28) 5.23% NABARD NCD Sr 22C (MD 31/01/2025) 8.30% Rural Electrification Crp LtdNCD GOI S-VIII MD 25/03/202 7.00% India Infradebt Ltd NCD (MD 12/11/2025) 9.05% Reliance Industries Ltd NCD (MD 17/10/2028) 7.50% Apollo Tyres Limited Maturity 20Th Oct 2023 9.39% Power Finance Corporation Ltd NCD (MD 27/08/2029) 8.45% IRFC NCD (MD 04/12/2028) 7.93% Power Finance Corporation Ltd NCD (MD 31/12/2029) 8.03% Power Finance Corporation Ltd NCD (MD 01/0/2028) 8.45% IRFC NCD (MD 04/12/2028) 7.93% Power Finance Corporation Ltd NCD (MD 03/12/2029) 8.03% Power Finance Corporation Ltd NCD (MD 03/12/2029) 8.03% Power Finance Corporation Ltd NCD (MD 06/02/2025) 8.15% Tata Steel Ltd NCD (MD 01/10/2026) 6.45% Cholamandalam Invt And Fin Co Ltd NCD (MD 23/02/2024)	29.59 1.65 1.58 1.23 0.88 0.69 0.65 0.60 0.50 0.46 0.44 0.43 0.42 0.42 0.42 0.42 0.42 0.42 0.41
Corporate Debt 7.44% NTPC Ltd NCD (MD 25/08/2032) 6.69% NTPC Ltd NCD (MD 13/09/2031) 7.30% Power Grid Corporation NCD (MD 19/06/2027) 8.90% SBI 10 Year Basel 3 Compliant Tier 2 SR1(02/11/28) 5.23% NABARD NCD Sr 22C (MD 31/01/2025) 8.30% Recal Limited NCD 2029 (MD 25/06/2029) 8.30% Rural Electrification Crp LtdNCD GOI S-VIII MD 25/03/202 7.00% India Infradebt Ltd NCD (MD 12/11/2025) 9.05% Reliance Industries Ltd NCD (MD 17/10/2028) 7.50% Apollo Tyres Limited Maturity 20Th Oct 2023 9.33% Power Finance Corporation Ltd NCD (MD 27/08/2029) 9.45% IRFC NCD (MD 04/12/2028) 7.93% Power Finance Corporation Ltd NCD (MD 02/05/2026) (Put 8.27% Rural Electrification Corp. Ltd. NCD (MD 31/12/2029) 8.15% Tata Steel Ltd NCD (MD 01/10/2026) 6.45% Cholamandalam Invt And Fin Co Ltd NCD (29.59 1.65 1.58 1.23 0.88 0.69 0.65 0.60 0.60 0.50 0.46 0.44 0.43 0.42 0.42 0.42
Corporate Debt 7.44% NTPC Ltd NCD (MD 25/08/2032) 6.69% NTPC Ltd NCD (MD 13/09/2031) 7.30% Power Grid Corporation NCD (MD 19/06/2027) 8.90% SBI 10 Year Basel 3 Compliant Tier 2 SR1(02/11/28) 5.23% NABARD NCD Sr 22C (MD 31/01/2025) 8.30% REC Limited NCD 2029 (MD 25/06/2029) 8.30% Rural Electrification Crp LtdNCD GOI S-VIII MD 25/03/202 7.00% India Infradebt Ltd NCD (MD 12/11/2025) 9.05% Reliance Industries Ltd NCD (MD 17/10/2028) 7.50% Apollo Tyres Limited Maturity 20Th Oct 2023 9.39% Power Finance Corporation Ltd NCD (MD 17/10/2028) 7.50% Apollo Tyres Limited Maturity 20Th Oct 2023 9.39% Power Finance Corporation Ltd NCD (MD 27/08/2029) 9.05 HDFC Ltd. NCD Series U-001 (MD 16/10/2028) 8.45% IRFC NCD (MD 04/12/2028) 7.93% Power Finance Corpor Ltd. NCD (MD 31/12/2029) 8.39% Power Finance Corpor. Ltd. NCD (MD 02/05/2026) (Put 8.27% Rural Electrification Corpn. Ltd. NCD (MD 06/02/2025) 8.15% Tata Steel Ltd NCD (MD 01/10/2026) 6.45% Cholamandalam Invt And Fin Co Ltd NCD (MD 16/05/2024) 5.65% Bajaj Finance Limited NCD (MD 10/05/2024) 5.67% Balkrishna Industries Limited (MD 27/04/2025) 6.92% IRFC NCD (MD 31/08/2031)	29.59 1.65 1.58 1.23 0.88 0.69 0.65 0.60 0.60 0.50 0.46 0.44 0.43 0.42 0.42 0.42 0.42 0.42 0.41 0.41
Corporate Debt 7.44% NTPC Ltd NCD (MD 25/08/2032) 6.69% NTPC Ltd NCD (MD 13/09/2031) 7.30% Power Grid Corporation NCD (MD 19/06/2027) 8.90% SBI 10 Year Basel 3 Compliant Tier 2 SR1(02/11/28) 5.23% NABARD NCD Sr 22C (MD 31/01/2025) 8.30% Rect Limited NCD 2029 (MD 25/06/2029) 8.30% Real Electrification Crp LtdNCD GOI S-VIII MD 25/03/202 7.00% India Infradebt Ltd NCD (MD 12/11/2025) 9.05% Reliance Industries Ltd NCD (MD 12/11/2028) 7.50% Apollo Tyres Limited Maturity 20Th Oct 2023 9.39% Power Finance Corporation Ltd NCD (MD 27/08/2029) 9.05 HDFC Ltd. NCD Series U-001 (MD 16/10/2028) 8.45% IRFC NCD (MD 04/12/2028) 7.93% Power Finance Corporation Ltd NCD (MD 02/05/2026) (Put 8.27% Rural Electrification Corpn. Ltd. NCD (MD 31/12/2029) 8.15% Tata Steel Ltd NCD (MD 01/10/2026) 6.45% Cholamandalam Invt And Fin Co Ltd NCD (MD 23/02/2025) 8.15% Tata Steel Ltd NCD (MD 01/10/2026) 6.45% Bajaj Finance Limited NCD (MD 10/05/2024) 5.67% Bajaj Finance Limited NCD (MD 10/05/2024) 5.67% Bajaj Finance Limited NCD (MD 10/05/2024) 5.67% Balkrishna Industries Limited (MD 27/04/2025) 6.92% IRFC	29.59 1.65 1.58 1.23 0.88 0.69 0.65 0.60 0.60 0.50 0.46 0.44 0.43 0.42 0.42 0.42 0.42 0.42 0.42 0.41 0.41 0.40
Corporate Debt 7.44% NTPC Ltd NCD (MD 25/08/2032) 6.69% NTPC Ltd NCD (MD 13/09/2031) 7.30% Power Grid Corporation NCD (MD 19/06/2027) 8.90% SBI 10 Year Basel 3 Compliant Tier 2 SR1(02/11/28) 5.23% NABARD NCD Sr 22C (MD 31/01/2025) 8.30% Rural Electrification Crp LtdNCD G01S-VIII MD 25/03/202 7.00% India Infradebt Ltd NCD (MD 12/11/2025) 9.05% Reliance Industries Ltd NCD (MD 12/11/2028) 7.50% Apollo Tyres Limited Maturity 20Th Oct 2023 9.39% Power Finance Corporation Ltd NCD (MD 27/08/2029) 9.05 HDFC Ltd. NCD Series U-001 (MD 16/10/2028) 8.45% IRFC NCD (MD 04/12/2028) 7.93% Power Finance Corporation Ltd NCD (MD 02/05/2026) (Put 8.27% Rural Electrification Corpn. Ltd. NCD (MD 31/12/2029) 8.15% Tata Steel Ltd NCD (MD 01/10/2026) 6.45% Cholamandalam Invt And Fin Co Ltd NCD (MD 23/02/2024) 5.67% Balkrishna Industries Limited (MD 27/04/2025) 6.92% IRFC NCD (MD 31/08/2031) 6.44% HDFC Bank Ltd. Infra Bond NCD (MD 27/09/2028) 6.80% SBI 15 Year Basel 3 Tier 2 [Call 21/8/30]	29.59 1.65 1.58 1.23 0.88 0.69 0.65 0.60 0.50 0.46 0.44 0.43 0.42 0.42 0.42 0.42 0.42 0.42 0.42 0.42 0.42 0.42 0.42 0.42 0.42 0.42 0.42 0.42 0.41 0.40 0.40
Corporate Debt 7.44% NTPC Ltd NCD (MD 25/08/2032) 6.69% NTPC Ltd NCD (MD 13/09/2031) 7.30% Power Grid Corporation NCD (MD 19/06/2027) 8.90% SBI 10 Year Basel 3 Compliant Tier 2 SR1(02/11/28) 5.23% NABARD NCD Sr 22C (MD 31/01/2025) 8.30% Rect Limited NCD 2029 (MD 25/06/2029) 8.30% Real Electrification Crp LtdNCD GOI S-VIII MD 25/03/202 7.00% India Infradebt Ltd NCD (MD 12/11/2025) 9.05% Reliance Industries Ltd NCD (MD 12/11/2028) 7.50% Apollo Tyres Limited Maturity 20Th Oct 2023 9.39% Power Finance Corporation Ltd NCD (MD 27/08/2029) 9.05 HDFC Ltd. NCD Series U-001 (MD 16/10/2028) 8.45% IRFC NCD (MD 04/12/2028) 7.93% Power Finance Corporation Ltd NCD (MD 02/05/2026) (Put 8.27% Rural Electrification Corpn. Ltd. NCD (MD 31/12/2029) 8.15% Tata Steel Ltd NCD (MD 01/10/2026) 6.45% Cholamandalam Invt And Fin Co Ltd NCD (MD 23/02/2025) 8.15% Tata Steel Ltd NCD (MD 01/10/2026) 6.45% Bajaj Finance Limited NCD (MD 10/05/2024) 5.67% Bajaj Finance Limited NCD (MD 10/05/2024) 5.67% Bajaj Finance Limited NCD (MD 10/05/2024) 5.67% Balkrishna Industries Limited (MD 27/04/2025) 6.92% IRFC	29.59 1.65 1.58 1.23 0.88 0.69 0.65 0.60 0.50 0.46 0.44 0.43 0.42 0.42 0.42 0.42 0.42 0.42 0.42 0.42 0.42 0.42 0.42 0.42 0.42 0.42 0.42 0.42 0.41 0.40 0.40 0.40 0.40 0.40 0.40 0.40 0.40 0.40 0.40 0.40 0.40 0.40 0.40 0.40 0.40 0.42 0.42 0.42 0.42 0.42 0.42 0.44 0.42 0.42 0.42 0.42 0.42 0.42 0.42 0.42 0.42 0.42 0.42 0.42 0.44 0.42 0.42 0.42 0.42 0.44 0.42 0.42 0.42 0.42 0.44 0.44 0.42 0.42 0.42 0.42 0.42 0.42 0.42 0.42 0.44 0.42 0.42 0.42 0.42 0.44 0.42 0.42 0.42 0.42 0.44 0.44 0.42 0.42 0.42 0.44 0.44 0.44 0.44 0.42 0.42 0.42 0.44 0.44 0.44 0.42 0.42 0.42 0.44
Corporate Debt 7.44% NTPC Ltd NCD (MD 25/08/2032) 6.69% NTPC Ltd NCD (MD 13/09/2031) 7.30% Power Grid Corporation NCD (MD 19/06/2027) 8.90% SBI 10 Year Basel 3 Compliant Tier 2 SR1(02/11/28) 5.23% NABARD NCD Sr 22C (MD 31/01/2025) 8.30% Rural Electrification Crp LtdNCD GOI S-VIII MD 25/03/202 7.00% India Infradebt Ltd NCD (MD 12/11/2025) 9.05% Reliance Industries Ltd NCD (MD 12/11/2028) 7.50% Apollo Tyres Limited Maturity 20Th Oct 2023 9.33% Power Finance Corporation Ltd NCD (MD 27/08/2029) 9.05 HDFC Ltd. NCD Series U-001 (MD 16/10/2028) 8.45% IRFC NCD (MD 04/12/2028) 7.33% Power Finance Corporation Ltd NCD (MD 02/05/2026) (Put 8.27% Rural Electrification Corpn. Ltd. NCD (MD 31/12/2029) 8.03% Power Finance Corporation Ltd NCD (MD 06/02/2025) 8.15% Tata Steel Ltd NCD (MD 01/10/2026) 6.45% Cholamandalam Invt And Fin Co Ltd NCD (MD 23/02/2024) 5.65% Bajaj Finance Limited NCD (MD 10/05/2024) 5.65% Bajaj Finance Limited NCD (MD 27/09/2028) 6.80% SB1 15 Year Basel 3 Tier 2 [Call 21/8/30] (21/08/2035) 8.00% Can Fin Homes Ltd. NCD MD (23/03/20	29.59 1.65 1.58 1.23 0.88 0.69 0.65 0.60 0.60 0.50 0.46 0.44 0.43 0.42 0.42 0.42 0.42 0.42 0.42 0.42 0.42 0.42 0.42 0.42 0.42 0.42 0.42 0.42 0.42 0.42 0.43 0.43 0.42 0.42 0.42 0.42 0.43 0.43 0.42 0.42 0.42 0.43 0.43 0.42 0.42 0.42 0.43 0.43 0.42 0.42 0.43 0.42 0.43 0.42 0.43 0.42 0.42 0.42 0.43 0.43 0.42 0.42 0.42 0.43 0.42 0.43 0.42 0.43 0.42 0.42 0.43 0.42 0.42 0.43 0.42 0.42 0.43 0.42 0.42 0.43 0.42 0.42 0.43 0.42 0.42 0.43 0.42 0.43 0.42 0.43 0.42 0.43 0.42 0.43 0.43 0.42 0.43 0.42 0.43 0.43 0.43 0.43 0.42 0.43 0.43 0.42 0.43 0.42 0.43 0.43 0.42 0.43 0.43 0.43 0.42 0.43 0.40 0.40 0.43
Corporate Debt 7.44% NTPC Ltd NCD (MD 25/08/2032) 6.69% NTPC Ltd NCD (MD 13/09/2031) 7.30% Power Grid Corporation NCD (MD 19/06/2027) 8.90% SBI 10 Year Basel 3 Compliant Tier 2 SR1(02/11/28) 5.23% NABARD NCD Sr 22C (MD 31/01/2025) 8.30% Rural Electrification Crp LtdNCD G01 S-VIII MD 25/03/202 7.00% India Infradebt Ltd NCD (MD 12/11/2025) 9.05% Reliance Industries Ltd NCD (MD 17/10/2028) 7.50% Apollo Tyres Limited Maturity 20Th Oct 2023 9.39% Power Finance Corporation Ltd NCD (MD 17/10/2028) 7.50% Apollo Tyres Limited Maturity 20Th Oct 2023 9.39% Power Finance Corporation Ltd NCD (MD 16/10/2028) 8.45% IRFC NCD (MD 04/12/2028) 7.93% Power Finance Corporation Ltd NCD (MD 31/12/2029) 8.05% Power Finance Corporation Ltd NCD (MD 02/05/2026) (Put 8.27% Rural Electrification Corpn. Ltd. NCD (MD 06/02/2025) 8.15% Tata Steel Ltd NCD (MD 01/10/2026) 6.45% Cholamandalam Invt And Fin Co Ltd NCD (MD 27/04/2025) 6.92% IRFC NCD (MD 31/08/2031) 6.44% HDFC Bank Ltd. Infra Bond NCD (MD 27/09/2028) 6.80% SBI 15 Year Basel 3 Tier 2 [Call 21/8/30] (21/08/2035) 8.30% Cholamandalam Invt And Fin Co Ltd NCD 8.30% Choloamandalam Inv	29.59 1.65 1.58 1.23 0.88 0.69 0.65 0.60 0.50 0.46 0.44 0.43 0.42 0.43 0.43 0.42 0.42 0.42 0.42 0.43 0.42 0.42 0.42 0.42 0.43 0.42 0.42 0.43 0.42 0.42 0.42 0.43 0.44 0.43 0.42 0.42 0.42 0.42 0.42 0.42 0.43 0.42 0.42 0.42 0.43 0.43 0.42 0.42 0.42 0.43 0.42 0.42 0.43 0.42 0.42 0.42 0.43 0.43 0.42 0.42 0.42 0.43 0.42 0.42 0.42 0.43 0.43 0.42 0.42 0.43 0.43 0.42 0.42 0.43 0.43 0.43 0.42 0.43 0.43 0.43 0.43 0.43 0.42 0.43 0.43 0.43 0.43 0.42 0.43 0.40 0.39 0.38 0.37
Corporate Debt 7.44% NTPC Ltd NCD (MD 25/08/2032) 6.69% NTPC Ltd NCD (MD 13/09/2031) 7.30% Power Grid Corporation NCD (MD 19/06/2027) 8.90% SBI 10 Year Basel 3 Compliant Tier 2 SR1(02/11/28) 5.23% NABARD NCD Sr 22C (MD 31/01/2025) 8.30% REC Limited NCD 2029 (MD 25/06/2029) 8.30% Ret Limited NCD 2029 (MD 25/06/2029) 8.30% Ret Limited NCD 2029 (MD 25/06/2029) 8.30% Retail Electrification Crp LtdNCD GOI S-VIII MD 25/03/202 7.00% India Infradebt Ltd NCD (MD 12/11/2025) 9.05% Reliance Industries Ltd NCD (MD 17/10/2028) 7.50% Apollo Tyres Limited Maturity 20Th Oct 2023 9.39% Power Finance Corporation Ltd NCD (MD 27/08/2029) 9.05 HDFC Ltd. NCD Series U-001 (MD 16/10/2028) 8.45% IRFC NCD (MD 04/12/2028) 7.93% Power Finance Corporation Ltd NCD (MD 20/05/2026) (Put 8.27% Rural Electrification Corpn. Ltd. NCD (MD 06/02/2025) 8.15% Tata Steel Ltd NCD (MD 01/10/2026) 6.45% Cholamandalam Invt And Fin Co Ltd NCD (MD 27/09/2028) 6.45% Bajaj Finance Limited NCD (MD 10/05/2024) 5.65% Bajaj Finance Limited NCD (MD 27/09/2028) 6.80% SB1 15 Year Basel 3 Tier 2 [Call 21/8/30] (21/08/2035) 8.03% Can Fin Homes Ltd. NCD MD (23/03/	29.59 1.65 1.58 1.23 0.88 0.69 0.65 0.60 0.60 0.50 0.46 0.44 0.43 0.42 0.42 0.42 0.42 0.42 0.42 0.42 0.42 0.42 0.42 0.42 0.42 0.42 0.42 0.42 0.42 0.42 0.43 0.43 0.42 0.42 0.42 0.42 0.43 0.43 0.42 0.42 0.42 0.43 0.43 0.42 0.42 0.42 0.43 0.43 0.42 0.42 0.43 0.42 0.43 0.42 0.43 0.42 0.42 0.42 0.43 0.43 0.42 0.42 0.42 0.43 0.42 0.43 0.42 0.43 0.42 0.42 0.43 0.42 0.42 0.43 0.42 0.42 0.43 0.42 0.42 0.43 0.42 0.42 0.43 0.42 0.42 0.43 0.42 0.43 0.42 0.43 0.42 0.43 0.42 0.43 0.43 0.42 0.43 0.42 0.43 0.43 0.43 0.43 0.42 0.43 0.43 0.42 0.43 0.42 0.43 0.43 0.42 0.43 0.43 0.43 0.42 0.43 0.40 0.40 0.43
Corporate Debt 7.44% NTPC Ltd NCD (MD 25/08/2032) 6.69% NTPC Ltd NCD (MD 13/09/2031) 7.30% Power Grid Corporation NCD (MD 19/06/2027) 8.90% SBI 10 Year Basel 3 Compliant Tier 2 SR1 (02/11/28) 5.23% NABARD NCD Sr 22C (MD 31/01/2025) 8.30% Rural Electrification Crp LtdNCD GOI S-VIII MD 25/03/202 7.00% India Infradebt Ltd NCD (MD 12/11/2025) 9.05% Reliance Industries Ltd NCD (MD 12/11/2028) 7.50% Apollo Tyres Limited Maturity 20Th Oct 2023 9.33% Power Finance Corporation Ltd NCD (MD 27/08/2029) 9.05 HDFC Ltd. NCD Series U-001 (MD 16/10/2028) 7.43% Power Finance Corport Ltd. NCD (MD 31/12/2029) 8.35% IRFC NCD (MD 04/12/2028) 7.93% Power Finance Corporation Ltd NCD (MD 06/02/2025) 8.15% Tata Steel Ltd NCD (MD 01/10/2026) 6.45% Cholamandalam Invt And Fin Co Ltd NCD (MD 02/05/2024) 5.65% Bajaj Finance Limited NCD (MD 10/05/2024) 5.65% Bajaj Finance Limited NCD (MD 27/09/2028) 6.80% SB 15 Year Basel 3 Tier 2 [Call 21/8/30] (21/08/2035) 8.30% Cholamandalam Invt And Fin Co Ltd NCD 8.45% IFC NCD (MD 31/08/2031) 6.44% HDFC Bank Ltd. Infra Bond NCD	29.59 1.65 1.58 1.23 0.88 0.69 0.65 0.60 0.50 0.46 0.44 0.43 0.42 0.43 0.43 0.42 0.42 0.42 0.42 0.43 0.42 0.42 0.42 0.42 0.43 0.42 0.42 0.43 0.42 0.42 0.42 0.43 0.44 0.43 0.42 0.42 0.42 0.42 0.42 0.42 0.43 0.42 0.42 0.42 0.43 0.43 0.42 0.42 0.42 0.43 0.42 0.42 0.43 0.42 0.42 0.42 0.43 0.43 0.42 0.42 0.42 0.43 0.42 0.42 0.42 0.43 0.43 0.42 0.42 0.43 0.43 0.42 0.42 0.43 0.43 0.43 0.42 0.43 0.43 0.43 0.43 0.43 0.42 0.43 0.43 0.43 0.43 0.42 0.43 0.40 0.39 0.38 0.37
Corporate Debt 7.44% NTPC Ltd NCD (MD 25/08/2032) 6.69% NTPC Ltd NCD (MD 13/09/2031) 7.30% Power Grid Corporation NCD (MD 19/06/2027) 8.90% SBI 10 Year Basel 3 Compliant Tier 2 SR1(02/11/28) 5.23% NABARD NCD Sr 22C (MD 31/01/2025) 8.30% REC Limited NCD 2029 (MD 25/06/2029) 8.30% Ret Limited NCD 2029 (MD 25/06/2029) 8.30% Ret Limited NCD 2029 (MD 25/06/2029) 8.30% Retail Electrification Crp LtdNCD GOI S-VIII MD 25/03/202 7.00% India Infradebt Ltd NCD (MD 12/11/2025) 9.05% Reliance Industries Ltd NCD (MD 17/10/2028) 7.50% Apollo Tyres Limited Maturity 20Th Oct 2023 9.39% Power Finance Corporation Ltd NCD (MD 27/08/2029) 9.05 HDFC Ltd. NCD Series U-001 (MD 16/10/2028) 8.45% IRFC NCD (MD 04/12/2028) 7.93% Power Finance Corporation Ltd NCD (MD 20/05/2026) (Put 8.27% Rural Electrification Corpn. Ltd. NCD (MD 06/02/2025) 8.15% Tata Steel Ltd NCD (MD 01/10/2026) 6.45% Cholamandalam Invt And Fin Co Ltd NCD (MD 27/09/2028) 6.45% Bajaj Finance Limited NCD (MD 10/05/2024) 5.65% Bajaj Finance Limited NCD (MD 27/09/2028) 6.80% SB1 15 Year Basel 3 Tier 2 [Call 21/8/30] (21/08/2035) 8.03% Can Fin Homes Ltd. NCD MD (23/03/	29.59 1.65 1.58 1.23 0.88 0.69 0.65 0.60 0.50 0.46 0.44 0.43 0.42 0.43 0.40 0.40 0.50 0.44 0.42 0.42 0.42 0.42 0.42 0.42 0.42 0.42 0.42 0.42 0.42 0.42 0.42 0.42 0.43 0.42 0.42 0.42 0.42 0.43 0.42 0.42 0.42 0.42 0.42 0.42 0.43 0.42 0.42 0.42 0.42 0.42 0.43 0.42 0.42 0.42 0.42 0.43 0.43 0.42 0.42 0.42 0.43 0.42 0.43 0.42 0.42 0.43 0.43 0.42 0.43 0.42 0.43 0.42 0.43 0.42 0.43 0.42 0.43 0.42 0.42 0.43 0.43 0.43 0.42 0.42 0.43 0.43 0.43 0.42 0.43 0.43 0.43 0.43 0.42 0.43 0.43 0.43 0.42 0.43 0.43 0.43 0.43 0.42 0.43 0.40 0.39 0.34

Figures in percentage (%)

7.75% LIC Housing Finance Ltd NCD (MD 23/11/2027) Tr 353	0.33
10.70% IRFC NCD (MD 11/09/2023)	0.30
8.25% Indian Railway Fin Corp NCD (MD 28/02/2024)	0.28
7.33% LIC Housing Finance Ltd NCD (MD 12/02/2025)	0.26
9.25% Reliance Jio Infocomm Limited NCD (MD 16/06/2024)	0.25
8.00% Hindustan Petroleum Corp Ltd NCD (MD 25/04/2024)	0.25
7.80% Can Fin Homes Ltd. NCD MD (24/11/2025) 7.38% Cholamandalam Invt And Fin Co Ltd NCD	0.25
(MD 31/07/2024) 7.05% Embassy-Reit NCD MD (18/10/2026)	0.25
[Call-18/04/26]	0.25
6.70% Can Fin Homes Ltd. NCD MD (25/02/2025) 8.25%Rural Electrification Co.Ltd GOI Serviced	0.24
(MD 26/03/2030 7.15% Bajaj Finance Limited NCD (MD 02/12/2031)	0.24
6.90% The Ramco Cements Ltd NCD Series H (MD 24/03/2027)	0.24
10.90% AU Small Finance Bank Limited NCD	0.21
(MD 30/05/2025) 8.85% Axis Bank NCD (MD 05/12/2024)	0.20
8.93% Power Grid Corporation Of India Ltd NCD (MD 20/10/2025	0.20
7.58% Godrej Industries Ltd. NCD MD (28/09/28) (Step Up	0.20
5.08% HDB Financial Services Ltd NCD (MD 28/11/2023)Sr-160	0.18
8.23% Rural Electrification Corpn. Ltd. NCD	0.18
(MD 23/01/2025) 8.80% LIC Housing Finance Ltd NCD (MD 25/01/2029)	0.18
8.12% Export Import Bank Of India NCD (MD 25/04/2031) Sr-T02	0.18
8.50% NHPC Ltd NCD Sr-T STRRP K (MD 14/07/2029) 8.70% Power Grid Corporation NCD (MD 15/07/2028) [C]	0.17
8.50% NHPC Ltd NCD Sr-T STRRP J (MD 15/07/2028)	0.17
8.51% NABARD NCD (MD 19/12/2033) Series Ltif 3C	0.17
8.14% Nuclear Power Corpn Of India Ltd (MD 25/03/2026) SR-X	0.17
8.32% Power Grid Corporation Of India Ltd NCD (MD 23/12/2025	0.17
7.86% LIC Housing Finance Ltd. NCD (MD 17/05/2027)	0.17
6.8975% LIC Housing Finance Ltd NCD (MD 16/11/2023) 7.20% Power Grid Corporation NCD (MD 09/08/2027)	0.16
6.80% Embassy-Reit NCD MD (07/09/2026) [Call-07/03/26]	0.16
7.44% Power Finance Corpn. Ltd. NCD (MD 11/06/2027)	0.16
7.79% Power Finance Corpn. Ltd. NCD (MD 22/07/2030)	0.15
8.30% Rural Electrification Corpn. Ltd. NCD (MD 10/04/2025)	0.14
8.55% HDFC Ltd NCD (MD 27/03/2029)	0.13
8.14% Nuclear Power Corpn Of India Ltd (MD 25/03/2027) SR-XX	0.13
8.13% Power Grid Corporation NCD (MD 25/04/2026) [G]	0.13
8.13% Power Grid Corporation NCD (MD 25/04/2025) [F]	0.13
8.13% Power Grid Corporation NCD (MD 25/04/2024) [E] 7.85% LIC Housing Finance Ltd NCD (MD 18/08/2032)	0.12
6.90% Rural Electrification Corpn.Ltd.NCD	
(MD 31/01/2031)204A	0.11
8.70% LIC Housing Finance NCD (MD 23/03/2029) 8.49% L&T Infra Debt Fund Ltd NCD (MD 28/01/2025)	0.11
8.46% HDFC Ltd. NCD MD (15/06/2026)Put 15/07/2017	0.10
Sr P - 16 8.02% BPCL Ltd NCD (MD 11/03/2024)	0.09
0.02 /0 DI CE Etd NCD (MD 11/03/2024)	0.09
9.75% Cholamandalam Invt And Fin Co Ltd NCD	
9.75% Cholamandalam Invt And Fin Co Ltd NCD (MD 23/08/2028) 8.85% Power Finance Corpn. Ltd. NCD (MD 25/05/2029)	0.09
9.75% Cholamandalam Invt And Fin Co Ltd NCD (MD 23/08/2028) 8.85% Power Finance Corpn. Ltd. NCD (MD 25/05/2029) 9.50% Gruh Finance Ltd NCD (MD 30/10/28) F 016	0.09
9.75% Cholamandalam Invt And Fin Co Ltd NCD (MD 23/08/2028) 8.85% Power Finance Corpn. Ltd. NCD (MD 25/05/2029) 9.50% Gruh Finance Ltd NCD (MD 30/10/28) F 016 8.67% Power Finance Corporation Ltd NCD Bs-179(MD18/11/2028)	0.09 0.09 0.09
9.75% Cholamandalam Invt And Fin Co Ltd NCD (MD 23/08/2028) 8.85% Power Finance Corpn. Ltd. NCD (MD 25/05/2029) 9.50% Gruh Finance Ltd NCD (MD 30/10/28) F 016 8.67% Power Finance Corporation Ltd NCD	0.09
9.75% Cholamandalam Invt And Fin Co Ltd NCD (MD 23/08/2028) 8.85% Power Finance Corpn. Ltd. NCD (MD 25/05/2029) 9.50% Gruh Finance Ltd NCD (MD 30/10/28) F 016 8.67% Power Finance Corporation Ltd NCD Bs-179(MD18/11/2028) 9.25% Power Grid Corporation Ltd NCD (MD 09/03/2027) 8.54% NHPC Ltd NCD (MD 26/11/2029) (SR S2) 8.37% Rural Electrification Corpn. Ltd. NCD	0.09 0.09 0.09 0.09
9.75% Cholamandalam Invt And Fin Co Ltd NCD (MD 23/08/2028) 8.85% Power Finance Corpn. Ltd. NCD (MD 25/05/2029) 9.50% Gruh Finance Ltd NCD (MD 30/10/28) F 016 8.67% Power Finance Corporation Ltd NCD Bs-179(MD18/11/2028) 9.25% Power Grid Corporation Ltd NCD (MD 09/03/2027) 8.54% NHPC Ltd NCD (MD 26/11/2029) (SR S2) 8.37% Rural Electrification Corpn. Ltd. NCD (MD 07/12/2028) 8.54% NHPC Ltd NCD (MD 26/11/2028) (SR S2)	0.09 0.09 0.09 0.09 0.09
9.75% Cholamandalam Invt And Fin Co Ltd NCD (MD 23/08/2028) 8.85% Power Finance Corpn. Ltd. NCD (MD 25/05/2029) 9.50% Gruh Finance Ltd NCD (MD 30/10/28) F 016 8.67% Power Finance Corporation Ltd NCD Bs-179(MD18/11/2028) 9.25% Power Grid Corporation Ltd NCD (MD 09/03/2027) 8.54% NHPC Ltd NCD (MD 26/11/2029) (SR S2) 8.37% Rural Electrification Corpn. Ltd. NCD (MD 07/12/2028)	0.09 0.09 0.09 0.09 0.09 0.09 0.09
9.75% Cholamandalam Invt And Fin Co Ltd NCD (MD 23/08/2028) 8.85% Power Finance Corpn. Ltd. NCD (MD 25/05/2029) 9.50% Gruh Finance Ltd NCD (MD 30/10/28) F 016 8.67% Power Finance Corporation Ltd NCD Bs-179(MD18/11/2028) 9.25% Power Grid Corporation Ltd NCD (MD 09/03/2027) 8.54% NHPC Ltd NCD (MD 26/11/2029) (SR S2) 8.37% Rural Electrification Corpn. Ltd. NCD (MD 07/12/2028) 8.55% Rural Electrification Corpn.Ltd.NCD (MD 09/08/2028) 8.40% IRFC NCD (MD 08/01/2029)	0.09 0.09 0.09 0.09 0.09 0.09 0.09 0.09
9.75% Cholamandalam Invt And Fin Co Ltd NCD (MD 23/08/2028) 8.85% Power Finance Corpn. Ltd. NCD (MD 25/05/2029) 9.50% Gruh Finance Ltd NCD (MD 30/10/28) F 016 8.67% Power Finance Corporation Ltd NCD Bs-179(MD18/11/2028) 9.25% Power Grid Corporation Ltd NCD (MD 09/03/2027) 8.54% NHPC Ltd NCD (MD 26/11/2029) (SR S2) 8.37% Rural Electrification Corpn. Ltd. NCD (MD 07/12/2028) 8.55% Rural Electrification Corpn. Ltd.NCD (MD 09/08/2028) 8.40% IRFC NCD (MD 08/01/2029) 8.35% IRFC NCD (MD 13/03/2029)	0.09 0.09 0.09 0.09 0.09 0.09 0.09 0.09
9.75% Cholamandalam Invt And Fin Co Ltd NCD (MD 23/08/2028) 8.85% Power Finance Corpn. Ltd. NCD (MD 25/05/2029) 9.50% Gruh Finance Ltd NCD (MD 30/10/28) F 016 8.67% Power Finance Corporation Ltd NCD Bs-179(MD18/11/2028) 9.25% Power Grid Corporation Ltd NCD (MD 09/03/2027) 8.54% NHPC Ltd NCD (MD 26/11/2029) (SR S2) 8.37% Rural Electrification Corpn. Ltd. NCD (MD 07/12/2028) 8.55% Rural Electrification Corpn.Ltd.NCD (MD 09/08/2028) 8.40% IRFC NCD (MD 08/01/2029)	0.09 0.09 0.09 0.09 0.09 0.09 0.09 0.09

8.40% Nuclear Power Corp Of India Ltd (B)	0.09
(MD 28/11/2026) SE 8.54% NHPC Ltd NCD (MD 26/11/2026) (SR S2)	0.09
8.50% NHPC Ltd NCD Sr-T STRRP H (MD 14/07/2026)	0.09
8.54% NHPC Ltd NCD (MD 26/11/2025) (SR S2)	0.08
9.70% HDB Fin.Ser.Ltd NCD T-li S-2014I/1/7Sub	
(MD 20/06/2024)	0.08
9.39% Power Finance Corporation Ltd NCD	0.08
(MD 27/08/2024)	
9.34% HDFC Ltd. NCD MD (28/08/2024)	0.08
9.30% India Infradebt Ltd NCD (MD 19/06/2024) Series I	0.08
8.54% NHPC Ltd NCD (MD 26/11/2024) (SR S2) 7.93% Power Grid Corporation NCD (MD 20/05/2027) [K]	0.08
8.49% NHPC Ltd NCD (MD 26/11/2024) (SR S1)	0.08
7.93% Power Grid Corporation NCD (MD 20/05/2026) [J]	0.08
8.60% Power Finance Corporation Ltd NCD	0.08
(MD 07/08/2024) 7.68% Power Finance Corporation Ltd (MD 15/07/2030)	
SR 201	0.08
8.15% Power Grid Corporation NCD (MD 09/03/2025)	0.08
7.93% Power Grid Corporation NCD (MD 20/05/2025) [I] 8.54% NHPC Ltd NCD (MD 26/11/2023) (SR S2)	0.08
7.93% Power Grid Corporation NCD (MD 20/05/2024) [H]	0.08
8.49% NHPC Ltd NCD (MD 26/11/2023) (SR S1)	0.08
7.93% Power Grid Corporation NCD (MD 20/05/2023) [G]	0.08
7.60% Axis Bank Ltd NCD (MD 20/10/2023)	0.08
7.25% Nuclear Power Corpn Of India Ltd	0.08
(MD 15/12/2028) SR-X 7.41% Power Finance Corpn. Ltd. NCD (MD 25/02/2030)	0.08
7.25% Nuclear Power Corpn Of India Ltd	0.08
(MD 15/12/2029) SR-X 7.25% Nuclear Power Corpn Of India Ltd	0.00
(MD 15/12/2027) SR-X	0.08
7.25% Nuclear Power Corpn Of India Ltd	0.08
(MD 15/12/2030) SR-X 7.25% Nuclear Power Corpn Of India Ltd	
(MD 15/12/2031) SR-X	0.08
7.25% HDFC Ltd NCD (MD 17/06/2030)	0.08
7.40% HDFC Ltd NCD (MD 28/02/2030) 8.32% Power Grid Corporation Of India Ltd NCD	0.08
(MD 23/12/2030)	0.08
7.93% Power Grid Corporation NCD (MD 20/05/2028) [L]	0.08
8.50% LIC Housing Finance Ltd. NCD (MD 24/02/2025)	0.07
Put Option 7.53% Ultratech Cement Ltd NCD (MD 21/08/2026)	0.07
7.60% Grasim Industries Ltd. NCD (MD 04/06/2024)	0.07
5.27% NABARD NCD Sr 22B (MD 23/07/2024)	0.06
8.94% Power Finance Corporation Ltd (MD 25/03/2028)	0.06
8.45% Bajaj Finance Limited Sub Tier li NCD (MD 29/09/2026)	0.05
9.37% Power Finance Corporation Ltd NCD	0.05
(MD 19/08/2024) 7.75% Power Finance Corpn. Ltd. NCD (MD 11/06/2030)	
7.99% LIC Housing Finance Ltd.NCD (MD 12/07/2029)	0.05
[Put120721]	0.05
8.40% Nuclear Power Corp Of India Ltd (E) (MD 28/11/2029) SE	0.05
5.70% Kotak Mahindra Prime Ltd NCD (MD 19/07/2024)	0.05
8.50% NHPC Ltd NCD Sr-T STRRP L (MD 14/07/2030)	0.04
8.13% Power Grid Corporation NCD (MD 25/04/2031) [L]	0.04
8.13% Power Grid Corporation NCD (MD 25/04/2030) [K]	0.04
8.13% Power Grid Corporation NCD (MD 25/04/2029) [J] 8.13% Power Grid Corporation NCD (MD 25/04/2028) [I]	0.04
9.00 HDFC Ltd. NCD (MD 29/11/2028) Series U-005	0.04
8.13% Power Grid Corporation NCD (MD 25/04/2027) [H]	0.04
8.98% Power Finance Corpn Ltd NCD (MD 08/10/24)	0.04
Put (08/10/1	
7.52% NHPC Ltd NCD SR-V2 STRRP E (MD 06/06/2027) 8.55% LIC Housing Finance Ltd. NCD (MD 14/08/2025)	0.04
7.85% Power Finance Corpn. Ltd. NCDpfc-Bs-177	0.03
(MD 03/04/2028)	0.03
7.34% Power Finance Corpn. Ltd. NCD (MD 29/09/2035) 6 59% Pashtriva Cham & Fortilizors Ltd. NCD	0.03
6.59% Rashtriya Chem. & Fertilizers Ltd. NCD (MD 31/01/2025)	0.03
8.93% Power Grid Corporation Of India Ltd NCD	0.03
(MD 20/10/2029 8.93% Power Grid Corporation Of India Ltd NCD	0.00
(MD 20/10/2028	0.03
9.45% Power Finance Corpn NCD (01/09/2026)	0.03
Series 77 B 8.93% Power Grid Corporation Of India Ltd NCD	
(MD 20/10/2027)	0.03

8.93% Power Grid Corporation Of India Ltd NCD	0.03
(MD 20/10/2026) 8.93% Power Grid Corporation Of India Ltd NCD	0.03
(MD 20/10/2024) 8.93% Power Grid Corporation Of India Ltd NCD	
(MD 20/10/2023)	0.02
7.52% NHPC Ltd NCD SR-V2 STRRP A (MD 06/06/2023)	0.02
8.00% HDFC Ltd. NCD AA-009 MD (27/07/2032)	0.02
9.24% LIC Housing Finance Ltd NCD (MD 30/09/2024)	0.02
7.79% REC Limited NCD 2030 (MD 21/05/2030)	0.02
7.20% Power Finance Corpn. Ltd. NCD (MD 10/08/2035)	0.02
7.13% LIC Housing Finance Ltd NCD (MD 28/11/2031)	0.01
7.92% ABFL NCD (MD 27/12/2027)	0.01
8.70% Power Grid Corporation NCD (MD 15/07/2023) [B] 8.70% Power Finance Corporation Ltd. NCD	0.01
(MD 14/05/2025)	0.01
5.50% Britannia Bonus NCD (MD 03/06/2024)	0.002
8.49% NTPC Ltd Bonus NCD Part Redemption	0.002
MD (25/03/2025) (FV)	0.002
8.40% Power Grid Corporation NCD (MD 27/05/2023) [E]	0.002
5.75% Sundaram Finance Ltd. NCD (MD 07/05/2024)	0.002
Equity	30.67
Reliance Industries Limited	2.91
HDFC Bank Limited	2.62
ICICI Bank Limited	2.26
Housing Development Finance Corporation	1.65
Infosys Limited	1.48
ITC Limited	1.24
Tata Consultancy Services Limited	1.10
Larsen And Toubro Limited	0.95
Kotak Mahindra Bank Limited	0.92
Axis Bank Limited	0.86
State Bank Of India	0.82
Hindustan Unilever Limited	0.80
Bharti Airtel Limited	0.65
Bajaj Finance Limited	0.54
Asian Paints Limited	0.44
Sun Pharmaceuticals Industries Limited	0.43
Maruti Suzuki India Limited	0.42
Mahindra And Mahindra Limited Ultratech Cement Limited	0.41
HCL Technologies Limited	0.40
Titan Company Limited	0.38
Nestle India Limited	0.37
Tata Steel Limited	0.30
Tata Motors Limited	0.30
NTPC Limited	0.28
Power Grid Corporation Of India Limited	0.28
Bajaj Finserv Limited	0.27
IndusInd Bank Limited	0.25
Tech Mahindra Limited	0.23
Karur Vysya Bank Limited	0.23
Hindalco Industries Limited	0.22
Wipro Limited	0.21
Cipla Limited FV 2	0.20
Oil And Natural Gas Corporation Limited	0.20
Dr Reddy Laboratories	0.20
Britannia Industries Limited	0.20
Sula Vineyards Limited	0.19
SBI Life Insurance Company Limited	0.19
Bajaj Auto Limited	0.17
Aditya Birla Capital Limited	0.17
Avenue Supermarts Limited HDFC Standard Life Insurance Company Limited	0.17
Coal India Limited	0.16
Eicher Motors Limited	0.15
Bharat Electronics Limited	0.15
UPL Limited	0.15
Adani Ports And Special Economic Zone Limited	0.15
Tata Consumer Products Ltd	0.14
Dabur India Limited	0.14
Ambuja Cements Limited	0.14
Divis Laboratories Limited	0.14
Apollo Hospitals Enterprise Limited	0.13
Indian Oil Corporation Limited	0.13
LTIMindtree Limited	0.12
Tata Power Company Limited	0.12
Godrej Consumer Products Limited	0.11

Figures in percentage (%)

Cholamandalam Investment And Finance Company	0.11
Limited	
Info Edge (India) Ltd	0.11
Trent Ltd	0.11
Siemens Limited	0.10
Bharat Petroleum Corporation Limited	0.10
Page Industries Limited Marico Limited	0.09
ICICI Lombard General Insurance Company Limited	0.09
GAIL (India) Limited	0.09
PI Industries Limited	0.03
Shriram Transport Finance Company Limited	0.09
Shree Cement Limited	0.03
Colgate Palmolive India Limited	0.00
Ujjivan Small Finance Bank Ltd	0.08
SBI Cards And Payments Services Limited	0.08
Ashok Leyland Limited FV 1	0.08
Bharat Forge Limited FV 2	0.08
ACC Limited	0.07
DLF Limited	0.07
Aurobindo Pharma Limited	0.07
ICICI Prudential Life Insurance Company Limited	0.07
Voltas Limited	0.07
Godrej Properties Limited	0.07
Zee Entertainment Enterprises Limited	0.07
Lupin Limited	0.07
Indus Towers Limited	0.06
Jubilant Foodworks Limited	0.06
Max Financial Services Limited	0.05
Crompton Greaves Consumer Electricals Limited	0.05
Kfin Technologies Limited	0.01
•	
MMI, Deposits, CBLO & Others	6.47
Trep-02 May 2023	2.64
Pilani Investment & Industries Corp Ltd CP (MD	0.66
21/12/2023) 8.25% Karur Vysya Bank Fd Qtr Comp (MD 24/04/2024)	0.41
8.25% harur vysya Bank Fd Utr Lomp (MD 24/04/2024) 8.12% Ujjivan Small Finance Bank FD Qtr Comp	
(MD 27/10/2023)	0.33
6.70% DCB FD QTR Comp (MD 24/06/2023) (F.V. 5Cr)	0.25
3.60% Deutsche Bank Fd(MD04/05/2023)	0.20
(Asba Mankind)35Cr	0.20
6.70% DCB FD QTR Comp (MD 30/06/2023) (F.V. 5Cr)	0.08
3.60% Deutsche Bank Fd(MD04/05/2023)	0.03
(Asba Mankind)05Cr	1.87
Cash & Cash Equivalent	1.07
Creator Fund	
Government Securities	00.00
	23.40
6 99% GOL 2051 (MD 15/12/2051)	23.46
6.99% GOI 2051 (MD 15/12/2051) 7.26% GOI 2032 (MD 22/08/2032)	5.40
7.26% GOI 2032 (MD 22/08/2032)	5.40 4.02
7.26% GOI 2032 (MD 22/08/2032) 7.54% GOI 2036 (MD 23/05/2036)	5.40 4.02 3.07
7.26% GOI 2032 (MD 22/08/2032)	5.40 4.02
7.26% GOI 2032 (MD 22/08/2032) 7.54% GOI 2036 (MD 23/05/2036) 7.38% GOI 2027 (MD 20/06/2027)	5.40 4.02 3.07 2.73
7.26% GOI 2032 (MD 22/08/2032) 7.54% GOI 2036 (MD 23/05/2036) 7.38% GOI 2027 (MD 20/06/2027) 7.69% GOI 2043 (MD 17/06/2043) 7.36% GOI 2052 (MD 12/09/2052)	5.40 4.02 3.07 2.73 2.19
7.26% GOI 2032 (MD 22/08/2032) 7.54% GOI 2036 (MD 23/05/2036) 7.38% GOI 2027 (MD 20/06/2027) 7.69% GOI 2043 (MD 17/06/2043) 7.36% GOI 2052 (MD 12/09/2052) 0% STRIPS GOI 2051(MD 15/06/2029)	5.40 4.02 3.07 2.73 2.19 1.41
7.26% GOI 2032 (MD 22/08/2032) 7.54% GOI 2036 (MD 23/05/2036) 7.38% GOI 2027 (MD 20/06/2027) 7.69% GOI 2043 (MD 17/06/2043) 7.36% GOI 2052 (MD 12/09/2052) 0% STRIPS GOI 2051 (MD 15/06/2029) 7.88% GOI 2030 (MD 19/03/2030)	5.40 4.02 3.07 2.73 2.19 1.41 1.37
7.26% GOI 2032 (MD 22/08/2032) 7.54% GOI 2036 (MD 23/05/2036) 7.38% GOI 2027 (MD 20/06/2027) 7.69% GOI 2043 (MD 17/06/2043) 7.36% GOI 2052 (MD 12/09/2052) 0% STRIPS GOI 2051 (MD 15/06/2029) 7.88% GOI 2030 (MD 19/03/2030) 0% STRIPS GOI 2040(MD 02/07/2029)	5.40 4.02 3.07 2.73 2.19 1.41 1.37 1.04
7.26% GOI 2032 (MD 22/08/2032) 7.54% GOI 2036 (MD 23/05/2036) 7.38% GOI 2027 (MD 20/06/2027) 7.69% GOI 2043 (MD 17/06/2043) 7.36% GOI 2052 (MD 12/09/2052) 0% STRIPS GOI 2051 (MD 15/06/2029) 7.88% GOI 2030 (MD 19/03/2030) 0% STRIPS GOI 2040(MD 02/07/2029) 0% STRIPS GOI 2040(MD 02/01/2027)	5.40 4.02 3.07 2.73 2.19 1.41 1.37 1.04 0.70
7.26% GOI 2032 (MD 22/08/2032) 7.54% GOI 2036 (MD 23/05/2036) 7.38% GOI 2027 (MD 20/06/2027) 7.69% GOI 2043 (MD 17/06/2043) 7.36% GOI 2052 (MD 12/09/2052) 0% STRIPS GOI 2051 (MD 15/06/2029) 7.88% GOI 2030 (MD 19/03/2030) 0% STRIPS GOI 2040 (MD 02/07/2029) 0% STRIPS GOI 2040 (MD 02/07/2029) 7.57% GOI (MD 17/06/2033) 8.30% GOI 2040 (MD 02/07/2040)	5.40 4.02 3.07 2.73 2.19 1.41 1.37 1.04 0.70 0.53
7.26% GOI 2032 (MD 22/08/2032) 7.54% GOI 2036 (MD 23/05/2036) 7.38% GOI 2027 (MD 20/06/2027) 7.69% GOI 2043 (MD 17/06/2043) 7.36% GOI 2052 (MD 12/09/2052) 0% STRIPS GOI 2051 (MD 15/06/2029) 7.88% GOI 2030 (MD 19/03/2030) 0% STRIPS GOI 2040 (MD 02/07/2029) 0% STRIPS GOI 2040 (MD 02/07/2029) 7.57% GOI (MD 17/06/2033) 8.30% GOI 2040 (MD 02/07/2040)	5.40 4.02 3.07 2.73 2.19 1.41 1.37 1.04 0.70 0.53 0.51
7.26% GOI 2032 (MD 22/08/2032) 7.54% GOI 2036 (MD 23/05/2036) 7.38% GOI 2027 (MD 20/06/2027) 7.86% GOI 2027 (MD 12/09/2043) 7.36% GOI 2052 (MD 12/09/2052) 0% STRIPS GOI 2051 (MD 15/06/2029) 7.88% GOI 2030 (MD 19/03/2030) 0% STRIPS GOI 2040 (MD 02/07/2029) 0% STRIPS GOI 2040 (MD 02/07/2029) 0% STRIPS GOI 2040 (MD 02/07/2029) 0% STRIPS GOI 2040 (MD 02/07/2040) 6.54% GOI 2032 (MD 17/01/2032)	5.40 4.02 3.07 2.73 2.19 1.41 1.37 1.04 0.70 0.53 0.51 0.31 0.31
7.26% GOI 2032 (MD 22/08/2032) 7.54% GOI 2036 (MD 23/05/2036) 7.38% GOI 2027 (MD 20/06/2027) 7.69% GOI 2043 (MD 17/06/2043) 7.36% GOI 2052 (MD 12/09/2052) 0% STRIPS GOI 2051 (MD 15/06/2029) 7.88% GOI 2030 (MD 19/03/2030) 0% STRIPS GOI 2040 (MD 02/07/2029) 0% STRIPS GOI 2040 (MD 02/07/2029) 0% STRIPS GOI 2040 (MD 02/07/2029) 0% STRIPS GOI 2040 (MD 02/07/2040) 6.54% GOI 2032 (MD 17/01/2032) Corporate Debt	5.40 4.02 3.07 2.73 2.19 1.41 1.37 1.04 0.70 0.53 0.51 0.31 0.19 23.66
7.26% GOI 2032 (MD 22/08/2032) 7.54% GOI 2036 (MD 23/05/2036) 7.38% GOI 2027 (MD 20/06/2027) 7.69% GOI 2043 (MD 17/06/2043) 7.36% GOI 2052 (MD 12/09/2052) 0% STRIPS GOI 2051 (MD 15/06/2029) 7.88% GOI 2030 (MD 19/03/2030) 0% STRIPS GOI 2040(MD 02/07/2029) 0% STRIPS GOI 2040(MD 02/07/2029) 0% STRIPS GOI 2040(MD 02/07/2029) 0% STRIPS GOI 2040(MD 02/07/2040) 6.54% GOI 2032 (MD 17/01/2032) Corporate Debt 8.05% NTPC Ltd NCD (MD 05/05/2026)-Series 60	5.40 4.02 3.07 2.73 2.19 1.41 1.37 1.04 0.70 0.53 0.51 0.31 0.19 23.66 4.26
7.26% GOI 2032 (MD 22/08/2032) 7.54% GOI 2036 (MD 23/05/2036) 7.38% GOI 2027 (MD 20/06/2027) 7.69% GOI 2043 (MD 17/06/2043) 7.36% GOI 2052 (MD 12/09/2052) 0% STRIPS GOI 2051 (MD 15/06/2029) 7.88% GOI 2030 (MD 19/03/2030) 0% STRIPS GOI 2040(MD 02/07/2029) 0% STRIPS GOI 2040(MD 02/07/2029) 0% STRIPS GOI 2040(MD 02/07/2029) 0% STRIPS GOI 2040(MD 02/07/2029) 0% STRIPS GOI 2040 (MD 02/07/2040) 6.54% GOI 2032 (MD 17/01/2032) Corporate Debt 8.05% NTPC Ltd NCD (MD 05/05/2026)-Series 60 8.00% HDFC Ltd. NCD AA-009 MD (27/07/2032)	5.40 4.02 3.07 2.73 2.19 1.41 1.37 1.04 0.70 0.53 0.51 0.31 0.19 23.66
7.26% GOI 2032 (MD 22/08/2032) 7.54% GOI 2036 (MD 23/05/2036) 7.38% GOI 2027 (MD 20/06/2027) 7.86% GOI 2027 (MD 12/09/2043) 7.36% GOI 2052 (MD 12/09/2052) 0% STRIPS GOI 2051 (MD 15/06/2029) 7.88% GOI 2030 (MD 19/03/2030) 0% STRIPS GOI 2040 (MD 02/07/2029) 0% STRIPS GOI 2040 (MD 02/07/2029) 0% STRIPS GOI 2040 (MD 02/07/2029) 0% STRIPS GOI 2040 (MD 02/07/2040) 6.54% GOI 2032 (MD 17/01/2032)	5.40 4.02 3.07 2.73 2.19 1.41 1.37 1.04 0.70 0.53 0.51 0.31 0.19 23.66 4.26 2.06
7.26% GOI 2032 (MD 22/08/2032) 7.54% GOI 2036 (MD 23/05/2036) 7.38% GOI 2027 (MD 20/06/2027) 7.69% GOI 2043 (MD 17/06/2043) 7.36% GOI 2052 (MD 12/09/2052) 0% STRIPS GOI 2051 (MD 15/06/2029) 7.88% GOI 2030 (MD 19/03/2030) 0% STRIPS GOI 2040(MD 02/07/2029) 0% STRIPS GOI 2040 (MD 02/07/2029) 8.30% GOI 2040 (MD 02/07/2040) 6.54% GOI 2032 (MD 17/01/2032) Corporate Debt 8.05% NTPC Ltd NCD (MD 05/05/2026)-Series GO 8.00% HDPC Ltd. NCD AA-009 MD (27/07/2032) 7.85% LIC Housing Finance Ltd NCD (MD 18/08/2032)	5.40 4.02 3.07 2.73 2.19 1.41 1.37 1.04 0.70 0.53 0.51 0.31 0.19 23.66 4.26 2.06 2.04
7.26% GOI 2032 (MD 22/08/2032) 7.54% GOI 2036 (MD 23/05/2036) 7.38% GOI 2027 (MD 20/06/2027) 7.69% GOI 2027 (MD 20/06/2027) 7.69% GOI 2027 (MD 12/09/2052) 0% STRIPS GOI 2052 (MD 15/06/2029) 7.88% GOI 2030 (MD 19/03/2030) 0% STRIPS GOI 2040 (MD 02/07/2029) 0% STRIPS GOI 2040 (MD 02/07/2040) 6.54% GOI 2032 (MD 17/01/2032) Corporate Debt 8.05% NTPC Ltd NCD (MD 05/05/2026)-Series 60 8.00% HDFC Ltd, NCD AA-009 MD (27/07/2032) .851% NABARD NCD (MD 19/12/2033) Series Ltif 3C	5.40 4.02 3.07 2.73 2.19 1.41 1.37 1.04 0.70 0.53 0.51 0.31 0.19 23.66 4.26 2.06 2.04 1.71
7.26% GOI 2032 (MD 22/08/2032) 7.54% GOI 2036 (MD 23/05/2036) 7.38% GOI 2027 (MD 20/06/2027) 7.69% GOI 2043 (MD 17/06/2043) 7.36% GOI 2052 (MD 12/09/2052) 0% STRIPS GOI 2051 (MD 15/06/2029) 7.88% GOI 2030 (MD 19/03/2030) 0% STRIPS GOI 2040 (MD 02/07/2029) 0% STRIPS GOI 2040 (MD 02/07/2029) 6.54% GOI 2032 (MD 17/01/2032) Corporate Debt 8.05% NTPC Ltd NCD (MD 05/05/2026)-Series GO 8.00% HDFC Ltd. NCD AA-009 MD (27/07/2032) 7.85% LIC Housing Finance Ltd NCD (MD 18/08/2032) 8.51% NABARD NCD (MD 19/12/2033) Series Ltif 3C 5.75% Sundaram Finance Ltd. NCD (MD 07/05/2024) 6.90% Rural Electrification Corpn.Ltd.NCD (MD 31/01/2031)204A	5.40 4.02 3.07 2.73 2.19 1.41 1.37 1.04 0.70 0.53 0.51 0.31 0.19 23.66 4.26 2.06 2.04
7.26% GOI 2032 (MD 22/08/2032) 7.54% GOI 2036 (MD 23/05/2036) 7.38% GOI 2027 (MD 20/06/2027) 7.69% GOI 2043 (MD 17/06/2043) 7.36% GOI 2052 (MD 12/09/2052) 0% STRIPS GOI 2051 (MD 15/06/2029) 7.88% GOI 2030 (MD 19/03/2030) 0% STRIPS GOI 2040 (MD 02/07/2029) 0% STRIPS GOI 2040 (MD 02/07/2029) 0% STRIPS GOI 2040 (MD 02/07/2029) 0% STRIPS GOI 2040 (MD 02/07/2040) 6.54% GOI 2032 (MD 17/01/2032) Corporate Debt 8.05% NTPC Ltd NCD (MD 05/05/2026)-Series GO 8.00% HDFC Ltd. NCD AA-009 MD (27/07/2032) 7.85% LIC Housing Finance Ltd NCD (MD 18/08/2032) 8.51% NABARD NCD (MD 19/12/2033) Series Ltif 3C 5.75% Sundaram Finance Ltd. NCD (MD 07/05/2024) 6.90% Rural Electrification Corpn.Ltd.NCD (MD 31/01/2031)204A 7.34% Power Finance Corpn. Ltd. NCD (MD 29/09/2035)	5.40 4.02 3.07 2.73 2.19 1.41 1.37 1.04 0.70 0.53 0.51 0.51 0.51 0.19 23.66 4.26 2.06 2.04 1.71 1.59 1.54
7.26% GOI 2032 (MD 22/08/2032) 7.54% GOI 2036 (MD 23/05/2036) 7.38% GOI 2027 (MD 20/06/2027) 7.69% GOI 2043 (MD 17/06/2043) 7.36% GOI 2052 (MD 12/09/2052) 0% STRIPS GOI 2051 (MD 15/06/2029) 7.88% GOI 2030 (MD 19/03/2030) 0% STRIPS GOI 2040 (MD 02/07/2029) 0% STRIPS GOI 2040 (MD 02/07/2029) 0% STRIPS GOI 2040 (MD 02/07/2029) 0% STRIPS GOI 2040 (MD 02/07/2040) 6.54% GOI 2032 (MD 17/01/2032) Corporate Debt 8.05% NTPC Ltd NCD (MD 05/05/2026)-Series GO 8.00% HDFC Ltd. NCD AA-009 MD (27/07/2032) 7.85% LIC Housing Finance Ltd NCD (MD 18/08/2032) 8.51% NABARD NCD (MD 19/12/2033) Series Ltif 3C 5.75% Sundaram Finance Ltd. NCD (MD 07/05/2024) 6.90% Rural Electrification Corpn.Ltd.NCD (MD 31/01/2031)204A 7.34% Power Finance Corpn. Ltd. NCD (MD 22/07/2030) 7.79% Power Finance Corpn. Ltd. NCD (MD 22/07/2030)	5.40 4.02 3.07 2.73 2.19 1.41 1.37 1.04 0.70 0.53 0.51 0.31 0.19 23.66 2.06 2.04 1.71 1.59 1.54 1.38 1.22
7.26% GOI 2032 (MD 22/08/2032) 7.54% GOI 2036 (MD 23/05/2036) 7.38% GOI 2027 (MD 20/06/2027) 7.69% GOI 2043 (MD 17/06/2043) 7.36% GOI 2052 (MD 12/09/2052) 0% STRIPS GOI 2051 (MD 15/06/2029) 7.88% GOI 2030 (MD 19/03/2030) 0% STRIPS GOI 2040 (MD 02/07/2029) 0% STRIPS GOI 2040 (MD 02/07/2040) 6.54% GOI 2032 (MD 17/01/2032) Corporate Debt 8.05% NTPC Ltd NCD (MD 05/05/2026)-Series GO 8.00% HDFC Ltd. NCD AA-009 MD (27/07/2032) 7.85% LIC Housing Finance Ltd NCD (MD 18/08/2032) 8.51% NABARD NCD (MD 19/12/2033) Series Ltf 3C 5.75% Sundaram Finance Ltd. NCD (MD 07/05/2024) 6.90% Rural Electrification Corpn.Ltd. NCD (MD 31/01/2031) 204A 7.34% Power Finance Corpn. Ltd. NCD (MD 22/07/2030) 8.02% BPCL Ltd NCD (MD 11/03/2024)	5.40 4.02 3.07 2.73 2.73 1.41 1.37 1.04 0.70 0.53 0.51 0.31 0.19 23.66 2.06 2.04 1.759 1.54 1.38 1.22 1.20
7.26% GOI 2032 (MD 22/08/2032) 7.54% GOI 2036 (MD 23/05/2036) 7.38% GOI 2027 (MD 20/06/2027) 7.69% GOI 2043 (MD 17/06/2043) 7.36% GOI 2052 (MD 12/09/2052) 0% STRIPS GOI 2051 (MD 15/06/2029) 7.88% GOI 2030 (MD 19/03/2030) 0% STRIPS GOI 2040(MD 02/07/2029) 0% STRIPS GOI 2040 (MD 02/07/2040) 6.54% GOI 2032 (MD 17/01/2032) Corporate Debt 8.05% NTPC Ltd NCD (MD 05/05/2026)-Series GO 8.00% HDFC Ltd. NCD (MD 05/05/2026)-Series Iti 3C 5.75% Sundaram Finance Ltd. NCD (MD 18/08/2032) 8.51% NABARD NCD (MD 19/12/2033) Series Ltif 3C 5.75% Sundaram Finance Ltd. NCD (MD 07/05/2024) 6.90% Rural Electrification Corpn. Ltd. NCD (MD 31/01/2031)204A 7.34% Power Finance Corpn. Ltd. NCD (MD 29/09/2035) 7.79% Power Finance Corpn. Ltd. NCD (MD 19/07/2024) 5.70% Kotak Mahindra Prime Ltd NCD (MD 19/07/2024)	5.40 4.02 3.07 2.73 2.19 1.41 1.37 1.04 0.70 0.53 0.51 0.31 0.19 23.66 2.06 2.04 1.71 1.59 1.54 1.38 1.20 1.07
7.26% GOI 2032 (MD 22/08/2032) 7.54% GOI 2036 (MD 23/05/2036) 7.38% GOI 2027 (MD 20/06/2027) 7.69% GOI 2043 (MD 17/06/2043) 7.36% GOI 2052 (MD 12/09/2052) 0% STRIPS GOI 2051 (MD 15/06/2029) 7.88% GOI 2030 (MD 19/03/2030) 0% STRIPS GOI 2040 (MD 02/07/2029) 0% STRIPS GOI 2040 (MD 02/07/2029) 6.54% GOI 2032 (MD 17/01/2032) Corporate Debt 8.05% NTPC Ltd NCD (MD 05/05/2026)-Series GO 8.00% HDFC Ltd. NCD AA-009 MD (27/07/2032) 7.85% LIC Housing Finance Ltd NCD (MD 18/08/2032) 8.51% NABARD NCD (MD 19/12/2033) Series Ltif 3C 5.75% Sundaram Finance Ltd. NCD (MD 07/05/2024) 6.90% Rural Electrification Corpn.Ltd. NCD (MD 31/01/2031)204A 7.34% Power Finance Corpn. Ltd. NCD (MD 29/09/2035) 7.79% Power Finance Corpn. Ltd. NCD (MD 29/09/2035) 7.79% Power Finance Corpn. Ltd. NCD (MD 29/07/2024) 8.02% BPCL Ltd NCD (MD 11/03/2024) 5.70% Kotak Mahindra Prime Ltd NCD (MD 19/07/2024) 8.29% MTNL NCD (MD 28/11/2024) Series Iv-D 2014	5.40 4.02 3.07 2.73 2.19 1.41 1.37 1.04 0.70 0.53 0.51 0.31 0.19 23.66 2.04 1.71 1.59 1.54 1.38 1.22 1.20 1.07 1.01
7.26% GOI 2032 (MD 22/08/2032) 7.54% GOI 2036 (MD 23/05/2036) 7.38% GOI 2027 (MD 20/06/2027) 7.69% GOI 2043 (MD 17/06/2043) 7.36% GOI 2052 (MD 12/09/2052) 0% STRIPS GOI 2051 (MD 15/06/2029) 7.88% GOI 2030 (MD 19/03/2030) 0% STRIPS GOI 2040(MD 02/07/2029) 0% STRIPS GOI 2040 (MD 02/07/2040) 6.54% GOI 2032 (MD 17/01/2032) Corporate Debt 8.05% NTPC Ltd NCD (MD 05/05/2026)-Series GO 8.00% HDFC Ltd. NCD (MD 05/05/2026)-Series Iti 3C 5.75% Sundaram Finance Ltd. NCD (MD 18/08/2032) 8.51% NABARD NCD (MD 19/12/2033) Series Ltif 3C 5.75% Sundaram Finance Ltd. NCD (MD 07/05/2024) 6.90% Rural Electrification Corpn. Ltd. NCD (MD 31/01/2031)204A 7.34% Power Finance Corpn. Ltd. NCD (MD 29/09/2035) 7.79% Power Finance Corpn. Ltd. NCD (MD 19/07/2024) 5.70% Kotak Mahindra Prime Ltd NCD (MD 19/07/2024)	5.40 4.02 3.07 2.73 2.19 1.41 1.37 1.04 0.70 0.53 0.51 0.31 0.19 23.66 2.06 2.04 1.71 1.59 1.54 1.38 1.20 1.07

MD(29/07/30) 6.43% Godrej Industries Ltd. NCD MD (26/04/24) (Step Up 0.79

8.25% Indian Railway Fin Corp NCD (MD 28/02/2024)	0.60
9.39% Power Finance Corporation Ltd NCD	0.55
(MD 27/08/2029) 7.99% LIC Housing Finance Ltd.NCD (MD 12/07/2029)	
[Put120721]	0.43
5.65% Bajaj Finance Limited NCD (MD 10/05/2024) 7.15% Bajaj Finance Limited NCD (MD 02/12/2031)	0.20
7.40% HDFC Ltd NCD (MD 28/02/2030)	0.02
Equity	49.76
Reliance Industries Limited	4.81
HDFC Bank Limited	4.52
ICICI Bank Limited	3.86
Housing Development Finance Corporation	2.75
ITC Limited	2.00
Tata Consultancy Services Limited	1.84
Hindustan Unilever Limited Larsen And Toubro Limited	<u> </u>
Kotak Mahindra Bank Limited	1.42
State Bank Of India	1.35
Axis Bank Limited	1.30
Bharti Airtel Limited Bajaj Finance Limited	0.99
Ultratech Cement Limited	0.03
Sun Pharmaceuticals Industries Limited	0.65
Tata Motors Limited	0.64
HCL Technologies Limited Maruti Suzuki India Limited	0.64
Tata Steel Limited	0.60
Asian Paints Limited	0.60
Mahindra And Mahindra Limited	0.55
Titan Company Limited Tech Mahindra Limited	0.53
NTPC Limited	0.47
Cipla Limited FV 2	0.45
Power Grid Corporation Of India Limited	0.45
Nestle India Limited	0.42
Dr Reddy Laboratories UPL Limited	0.39
IndusInd Bank Limited	0.38
Hindalco Industries Limited	0.36
Tata Consumer Products Ltd Avalon Technologies Limited	0.36
Bajaj Finserv Limited	0.30
Navin Fluorine International Limited	0.31
Dabur India Limited	0.31
Eicher Motors Limited Bajaj Auto Limited	0.31
GAIL (India) Limited	0.29
SBI Life Insurance Company Limited	0.28
Bharat Petroleum Corporation Limited	0.28
Adani Ports And Special Economic Zone Limited Kirloskar Oil Engines Limited	0.27
Siemens Limited	0.26
Ambuja Cements Limited	0.26
Trent Ltd	0.26
Indian Oil Corporation Limited HDFC Standard Life Insurance Company Limited	0.24
Divis Laboratories Limited	0.23
Bharat Electronics Limited	0.22
Clean Science Technologies Limited	0.21
Zee Entertainment Enterprises Limited Sula Vineyards Limited	0.21
Apollo Hospitals Enterprise Limited	0.20
Cholamandalam Investment And Finance Company Limited	0.19
Westlife Foodworld Limited	0.19
Oil And Natural Gas Corporation Limited	0.19
Uniparts India Limited	0.19
Sona Blw Precision Forgings Limited Glaxosmithkline Pharmaceuticals Limited	0.19 0.18
DLF Limited	0.17
Info Edge (India) Ltd	0.16
Tata Communications Limited	0.16
Electronics Mart India Limited Ashok Leyland Limited FV 1	0.15

Hindustan AeronAUtics Ltd	0.15
PVR Limited SBI Cards And Payments Services Limited	0.14
ACC Limited	0.13
Tata Power Company Limited	0.12
Bharat Forge Limited FV 2	0.12
Bajaj Electricals Limited LTIMindtree Limited	0.11
ICICI Lombard General Insurance Company Limited	0.10
MMI, Deposits, CBLO & Others	3.13
Trep-02 May 2023	0.96
3.60% Deutsche Bank Fd(MD04/05/2023) (Asba Mankind)35Cr	0.33
3.60% Deutsche Bank Fd(MD04/05/2023)	0.0/
(Asba Mankind)05Cr	0.04
Cash & Cash Equivalent	1.79
Magnifier Fund	
Government Securities	3.02
0% STRIPS GOI 2061 (MD 22/08/2023)	1.34
0% STRIPS GOI 2061 (MD 22/02/2030)	0.57
0% STRIPS GOI 2061 (MD 22/08/2024)	0.42
0% STRIPS GOI 2051 (MD 15/06/2023)	0.27
0% STRIPS GOI 2033(MD 10/05/2023)	0.22
8.20% GOI Oil Spl Bond 2023 (MD - 10/11/2023)	0.20
0% STRIPS GOI 2061 (MD 22/02/2025)	0.01
Corporate Debt	6.02
7.00% India Infradebt Ltd NCD (MD 12/11/2025)	2.23
5.47% Power Finance Corpn. Ltd. NCD (19/08/2023)	1.34
7.79% LIC Housing Finance Ltd NCD (MD 18/10/2024) 5.32% LIC Housing Finance Ltd NCD (MD 30/11/2023)	0.91 0.71
6.75% India Infradebt Ltd NCD (MD 30/11/2023)	0.71
5.69% REC Limited NCD (MD 30/09/2023)	0.18
4.96% LIC Housing Finance Ltd NCD (MD 14/09/2023) 8.49% NTPC Ltd Bonus NCD Part Redemption	0.18
MD (25/03/2025) (FV)	0.03
Equity	87.25
Reliance Industries Limited	8.84
Reliance Industries Limited HDFC Bank Limited	8.84 7.27
Reliance Industries Limited	8.84
Reliance Industries Limited HDFC Bank Limited ICICI Bank Limited Infosys Limited Housing Development Finance Corporation	8.84 7.27 6.77 4.62 3.37
Reliance Industries Limited HDFC Bank Limited ICICI Bank Limited Infosys Limited Housing Development Finance Corporation Tata Consultancy Services Limited	8.84 7.27 6.77 4.62 3.37 3.27
Reliance Industries Limited HDFC Bank Limited ICICI Bank Limited Infosys Limited Housing Development Finance Corporation Tata Consultancy Services Limited ITC Limited	8.84 7.27 6.77 4.62 3.37 3.27 3.25
Reliance Industries Limited HDFC Bank Limited ICICI Bank Limited Infosys Limited Housing Development Finance Corporation Tata Consultancy Services Limited	8.84 7.27 6.77 4.62 3.37 3.27
Reliance Industries Limited HDFC Bank Limited ICICI Bank Limited Infosys Limited Housing Development Finance Corporation Tata Consultancy Services Limited ITC Limited Axis Bank Limited	8.84 7.27 6.77 4.62 3.37 3.27 3.25 2.59
Reliance Industries Limited HDFC Bank Limited ICICI Bank Limited Infosys Limited Housing Development Finance Corporation Tata Consultancy Services Limited ITC Limited Axis Bank Limited Kotak Mahindra Bank Limited Larsen And Toubro Limited Hindustan Unilever Limited	8.84 7.27 6.77 4.62 3.37 3.27 3.25 2.59 2.57 2.44 2.41
Reliance Industries Limited HDFC Bank Limited ICICI Bank Limited Infosys Limited Housing Development Finance Corporation Tata Consultancy Services Limited ITC Limited Axis Bank Limited Kotak Mahindra Bank Limited Larsen And Toubro Limited Hindustan Unilever Limited State Bank Of India	8.84 7.27 6.77 4.62 3.37 3.27 3.25 2.59 2.57 2.44 2.41 2.28
Reliance Industries Limited HDFC Bank Limited ICICI Bank Limited Infosys Limited Housing Development Finance Corporation Tata Consultancy Services Limited ITC Limited Axis Bank Limited Kotak Mahindra Bank Limited Larsen And Toubro Limited Hindustan Unilever Limited	8.84 7.27 6.77 4.62 3.37 3.27 3.25 2.59 2.57 2.44 2.41
Reliance Industries Limited HDFC Bank Limited IICICI Bank Limited Infosys Limited Housing Development Finance Corporation Tata Consultancy Services Limited ITC Limited Axis Bank Limited Kotak Mahindra Bank Limited Larsen And Toubro Limited Hindustan Unilever Limited State Bank Of India Bharti Airtel Limited Maruti Suzuki India Limited Sun Pharmaceuticals Industries Limited	8.84 7.27 6.77 4.62 3.37 3.27 2.59 2.57 2.44 2.41 2.24 1.74 1.46 1.31
Reliance Industries Limited HDFC Bank Limited ICICI Bank Limited Infosys Limited Housing Development Finance Corporation Tata Consultancy Services Limited ITC Limited Axis Bank Limited Kotak Mahindra Bank Limited Larsen And Toubro Limited Hindustan Unilever Limited State Bank Of India Bharti Airtel Limited Maruti Suzuki India Limited Sun Pharmaceuticals Industries Limited Bajaj Finance Limited	8.84 7.27 6.77 4.62 3.37 3.25 2.59 2.57 2.44 2.41 2.28 1.74 1.46 1.31
Reliance Industries Limited HDFC Bank Limited ICICI Bank Limited Infosys Limited Housing Development Finance Corporation Tata Consultancy Services Limited ITC Limited Axis Bank Limited Kotak Mahindra Bank Limited Larsen And Toubro Limited Hindustan Unilever Limited State Bank Of India Bharti Airtel Limited Sun Pharmaceuticals Industries Limited Bajaj Finance Limited Asian Paints Limited	8.84 7.27 6.77 4.62 3.37 3.25 2.59 2.57 2.44 2.41 2.28 1.74 1.46 1.31 1.30 1.25
Reliance Industries Limited HDFC Bank Limited ICICI Bank Limited Infosys Limited Housing Development Finance Corporation Tata Consultancy Services Limited ITC Limited Axis Bank Limited Kotak Mahindra Bank Limited Larsen And Toubro Limited Hindustan Unilever Limited State Bank Of India Bharti Airtel Limited Maruti Suzuki India Limited Sun Pharmaceuticals Industries Limited Bajaj Finance Limited	8.84 7.27 6.77 4.62 3.37 3.25 2.59 2.57 2.44 2.41 2.28 1.74 1.46 1.31
Reliance Industries Limited HDFC Bank Limited ICICI Bank Limited Infosys Limited Housing Development Finance Corporation Tata Consultancy Services Limited ITC Limited Axis Bank Limited Kotak Mahindra Bank Limited Larsen And Toubro Limited Hindustan Unilever Limited State Bank Of India Bharti Airtel Limited Sun Pharmaceuticals Industries Limited Bajaj Finance Limited Tata Motors Limited Tata Motors Limited Houtors Limited	8.84 7.27 6.77 4.62 3.37 3.25 2.59 2.57 2.44 2.41 2.28 1.74 1.46 1.31 1.30 1.25 1.25 1.08 1.03
Reliance Industries Limited HDFC Bank Limited IICICI Bank Limited Infosys Limited Housing Development Finance Corporation Tata Consultancy Services Limited ITC Limited Axis Bank Limited Kotak Mahindra Bank Limited Larsen And Toubro Limited Hindustan Unilever Limited State Bank Of India Bharti Airtel Limited Maruti Suzuki India Limited Sun Pharmaceuticals Industries Limited Bajaj Finance Limited Tata Motors Limited Tata Steel Limited HCL Technologies Limited NTPC Limited	8.84 7.27 6.77 4.62 3.37 3.25 2.59 2.57 2.44 2.41 2.41 1.74 1.46 1.31 1.30 1.25 1.25 1.08 1.03 0.90
Reliance Industries Limited HDFC Bank Limited ICICI Bank Limited Infosys Limited Housing Development Finance Corporation Tata Consultancy Services Limited ITC Limited Axis Bank Limited Kotak Mahindra Bank Limited Larsen And Toubro Limited Hindustan Unilever Limited State Bank Of India Bharti Airtel Limited Maruti Suzuki India Limited Sun Pharmaceuticals Industries Limited Bajaj Finance Limited Tata Motors Limited HCL Technologies Limited NTPC Limited Mahindra And Mahindra Limited	8.84 7.27 6.77 4.62 3.37 3.25 2.59 2.57 2.44 2.41 2.28 1.74 1.30 1.25 1.25 1.03 0.90
Reliance Industries Limited HDFC Bank Limited ICICI Bank Limited Infosys Limited Housing Development Finance Corporation Tata Consultancy Services Limited ITC Limited Axis Bank Limited Kotak Mahindra Bank Limited Larsen And Toubro Limited Hindustan Unilever Limited State Bank Of India Bharti Airtel Limited Maruti Suzuki India Limited Sun Pharmaceuticals Industries Limited Bajaj Finance Limited Tata Steel Limited Matut Suzuki India Limited Mature Limited Maruti Suzuki India Limited Bajaj Finance Limited Tata Steel Limited MCL Technologies Limited NTPC Limited Mahindra And Mahindra Limited Eicher Motors Limited Titan Company Limited	8.84 7.27 6.77 4.62 3.37 3.25 2.59 2.57 2.44 2.41 2.41 1.74 1.46 1.31 1.30 1.25 1.25 1.08 1.03 0.90
Reliance Industries Limited HDFC Bank Limited ICICI Bank Limited Infosys Limited Housing Development Finance Corporation Tata Consultancy Services Limited ITC Limited Axis Bank Limited Kotak Mahindra Bank Limited Larsen And Toubro Limited Hindustan Unilever Limited State Bank Of India Bharti Airtel Limited Sun Pharmaceuticals Industries Limited Bajaj Finance Limited Tata Steel Limited Tata Steel Limited MCT Lechnologies Limited Mahindra And Mahindra Limited Eicher Motors Limited Titan Company Limited Power Grid Corporation Of India Limited	8.84 7.27 6.77 4.62 3.37 3.27 3.25 2.59 2.57 2.44 2.41 2.28 1.74 1.46 1.31 1.30 1.25 1.25 1.08 1.03 0.90 0.88 0.88 0.88
Reliance Industries Limited HDFC Bank Limited ICICI Bank Limited Infosys Limited Housing Development Finance Corporation Tata Consultancy Services Limited ITC Limited Axis Bank Limited Kotak Mahindra Bank Limited Larsen And Toubro Limited Hindustan Unilever Limited State Bank Of India Bharti Airtel Limited Sun Pharmaceuticals Industries Limited Bajaj Finance Limited Tata Motors Limited Tata Steel Limited HCL Technologies Limited Marindra And Mahindra Limited Eicher Motors Limited Titan Company Limited Power Grid Corporation Of India Limited Kirloskar Oil Engines Limited	8.84 7.27 6.77 4.62 3.37 3.27 3.25 2.59 2.57 2.44 2.41 2.28 1.74 1.46 1.31 1.30 1.25 1.25 1.08 0.90 0.90 0.88 0.88 0.88 0.88 0.84
Reliance Industries Limited HDFC Bank Limited ICICI Bank Limited Infosys Limited Housing Development Finance Corporation Tata Consultancy Services Limited ITC Limited Axis Bank Limited Kotak Mahindra Bank Limited Larsen And Toubro Limited Hindustan Unilever Limited State Bank Of India Bharti Airtel Limited Sun Pharmaceuticals Industries Limited Bajaj Finance Limited Tata Steel Limited Tata Steel Limited MADT Limited Matuf Suzuki India Limited Eicher Motors Limited Tata Steel Limited Tata Motors Limited Tata Motors Limited Tata Mahindra Alm Mahindra Limited Eicher Motors Limited Power Grid Corporation Of India Limited	8.84 7.27 6.77 4.62 3.37 3.27 3.25 2.59 2.57 2.44 2.41 2.28 1.74 1.46 1.31 1.30 1.25 1.25 1.08 1.03 0.90 0.88 0.88 0.88
Reliance Industries Limited HDFC Bank Limited ICICI Bank Limited Infosys Limited Housing Development Finance Corporation Tata Consultancy Services Limited ITC Limited Axis Bank Limited Kotak Mahindra Bank Limited Larsen And Toubro Limited Hindustan Unilever Limited State Bank Of India Bharti Airtel Limited Maruti Suzuki India Limited Sun Pharmaceuticals Industries Limited Bajaj Finance Limited Asian Paints Limited HGL Technologies Limited NTPC Limited Mahindra And Mahindra Limited Eicher Motors Limited Tata Steel Limited Mahindra And Mahindra Limited Eicher Motors Limited Titan Company Limited Power Grid Corporation Of India Limited Kirloskar Oil Engines Limited Ultratech Cement Limited Sona Blw Precision Forgings Limited Honeywell AUtomation India Ltd	8.84 7.27 6.77 4.62 3.37 3.25 2.59 2.57 2.44 2.41 2.44 1.74 1.46 1.31 1.30 1.25 1.25 1.25 0.90 0.88 0.88 0.88 0.86 0.84 0.81
Reliance Industries Limited HDFC Bank Limited ICICI Bank Limited Infosys Limited Housing Development Finance Corporation Tata Consultancy Services Limited ITC Limited Axis Bank Limited Kotak Mahindra Bank Limited Larsen And Toubro Limited Hindustan Unilever Limited State Bank Of India Bharti Airtel Limited Maruti Suzuki India Limited Sun Pharmaceuticals Industries Limited Bajaj Finance Limited Tata Motors Limited Tata Steel Limited MCL Technologies Limited Mahindra And Mahindra Limited Eicher Motors Limited Titan Company Limited Power Grid Corporation Of India Limited Kirloskar Oil Engines Limited Ultratech Cement Limited Sona Blw Precision Forgings Limited Honeywell AUtomation India Ltd Nestle India Limited	8.84 7.27 6.77 4.62 3.37 3.25 2.59 2.57 2.44 2.41 2.28 1.74 1.30 1.25 1.25 1.08 1.03 0.90 0.88 0.88 0.86 0.84 0.81 0.73 0.71 0.68
Reliance Industries Limited HDFC Bank Limited IICICI Bank Limited Infosys Limited Housing Development Finance Corporation Tata Consultancy Services Limited ITC Limited Axis Bank Limited Kotak Mahindra Bank Limited Larsen And Toubro Limited Hindustan Unilever Limited State Bank Of India Bharti Airtel Limited Maruti Suzuki India Limited Sun Pharmaceuticals Industries Limited Bajaj Finance Limited Tata Steel Limited Mators Limited Mators Limited Tata Steel Limited Mators Limited Tata Steel Limited Mators Limited Tata Steel Limited Mahindra And Mahindra Limited Eicher Motors Limited Titan Company Limited Power Grid Corporation Of India Limited Kirloskar Oil Engines Limited Ultratech Cernent Limited Sona Blw Precision Forgings Limited Honeywell Altomation India Ltd Nestle India Limited Fiela	8.84 7.27 6.77 4.62 3.37 3.25 2.59 2.57 2.44 2.41 2.28 1.74 1.46 1.31 1.30 1.25 1.08 1.03 0.90 0.88 0.86 0.84 0.81 0.73 0.71 0.68 0.68
Reliance Industries Limited HDFC Bank Limited ICICI Bank Limited Infosys Limited Housing Development Finance Corporation Tata Consultancy Services Limited ITC Limited Axis Bank Limited Kotak Mahindra Bank Limited Larsen And Toubro Limited Hindustan Unilever Limited State Bank Of India Bharti Airtel Limited Maruti Suzuki India Limited Sun Pharmaceuticals Industries Limited Bajaj Finance Limited Tata Motors Limited Tata Steel Limited MCL Technologies Limited Mahindra And Mahindra Limited Eicher Motors Limited Titan Company Limited Power Grid Corporation Of India Limited Kirloskar Oil Engines Limited Ultratech Cement Limited Sona Blw Precision Forgings Limited Honeywell AUtomation India Ltd Nestle India Limited	8.84 7.27 6.77 4.62 3.37 3.25 2.59 2.57 2.44 2.41 2.28 1.74 1.30 1.25 1.25 1.08 1.03 0.90 0.88 0.88 0.86 0.84 0.81 0.73 0.71 0.68
Reliance Industries Limited HDFC Bank Limited IICIC Bank Limited IICIC Bank Limited Housing Development Finance Corporation Tata Consultancy Services Limited TC Limited Axis Bank Limited Kotak Mahindra Bank Limited Larsen And Toubro Limited Hindustan Unilever Limited State Bank Of India Bharti Airtel Limited Maruti Suzuki India Limited Sun Pharmaceuticals Industries Limited Bajaj Finance Limited Asian Paints Limited Tata Motors Limited Tata Motors Limited HCL Technologies Limited NTPC Limited Mahindra And Mahindra Limited Eicher Motors Limited Power Grid Corporation Of India Limited Kirloskar Oll Engines Limited Ultratech Cement Limited Sona Blw Precision Forgings Limited Honeywell Altomation India Ltd Nestle India Limited Splanat Electronics Limited Tech Mahindra Limited Ambuja Cements Limited	8.84 7.27 6.77 4.62 3.37 3.25 2.59 2.57 2.44 2.41 2.42 1.74 1.46 1.31 1.30 1.25 1.25 1.28 0.90 0.88 0.88 0.88 0.84 0.71 0.68 0.63 0.61 0.60
Reliance Industries Limited HDFC Bank Limited ICICI Bank Limited Infosys Limited Housing Development Finance Corporation Tata Consultancy Services Limited ITC Limited Axis Bank Limited Kotak Mahindra Bank Limited Larsen And Toubro Limited Hindustan Unilever Limited State Bank Of India Bharti Airtel Limited Maruti Suzuki India Limited Sun Pharmaceuticals Industries Limited Bajaj Finance Limited Asian Paints Limited Tata Motors Limited HCL Technologies Limited NTPC Limited Mahindra And Mahindra Limited Eicher Motors Limited Titan Company Limited Vergen Grid Corporation Of India Limited Kirloskar Oil Engines Limited Ultratech Cement Limited Sona Blw Precision Forgings Limited Honeywell AUtomation India Ltd Nestle India Limited Eicher Motor Limited Sona Blw Precision Forgings Limited Honeywell AUtomation India Ltd Nestle India Limited Eichathinited FV 2 <	8.84 7.27 6.77 4.62 3.37 3.25 2.59 2.57 2.44 2.41 2.28 1.74 1.30 1.25 1.25 1.03 0.90 0.88 0.88 0.84 0.81 0.73 0.71 0.68 0.63 0.61 0.60
Reliance Industries Limited HDFC Bank Limited IICIC Bank Limited IICIC Bank Limited Housing Development Finance Corporation Tata Consultancy Services Limited TC Limited Axis Bank Limited Kotak Mahindra Bank Limited Larsen And Toubro Limited Hindustan Unilever Limited State Bank Of India Bharti Airtel Limited Maruti Suzuki India Limited Sun Pharmaceuticals Industries Limited Bajaj Finance Limited Asian Paints Limited Tata Motors Limited Tata Motors Limited HCL Technologies Limited NTPC Limited Mahindra And Mahindra Limited Eicher Motors Limited Power Grid Corporation Of India Limited Kirloskar Oll Engines Limited Ultratech Cement Limited Sona Blw Precision Forgings Limited Honeywell Altomation India Ltd Nestle India Limited Splanat Electronics Limited Tech Mahindra Limited Ambuja Cements Limited	8.84 7.27 6.77 4.62 3.37 3.25 2.59 2.57 2.44 2.41 2.42 1.74 1.46 1.31 1.30 1.25 1.25 1.28 0.90 0.88 0.88 0.88 0.84 0.71 0.68 0.63 0.61 0.60

Figures in percentage (%)

Wipro Limited	0.49
Archean Chemicals Limited	0.49
Life Insurance Corporation Of India Blue Dart Express Ltd	0.49
Shoppers Stop Limited	0.40
Sula Vineyards Limited	0.47
Can Fin Homes Ltd	0.46
Uniparts India Limited	0.46
NHPC Limited	0.45
Dr Reddy Laboratories	0.45
UPL Limited Divgi Torqtransfer Systems Limited	0.45
Bajaj Finserv Limited	0.44
ACC Limited	0.44
SBI Life Insurance Company Limited	0.42
Dabur India Limited	0.40
Apollo Tyres Limited	0.39
Glaxosmithkline Pharmaceuticals Limited	0.38
Bharat Heavy Electricals Limited	0.38
Avalon Technologies Limited Steel Authority Of India Limited	0.37
GAIL (India) Limited	0.36
Oil And Natural Gas Corporation Limited	0.35
Trent Ltd	0.35
Westlife Foodworld Limited	0.35
Ashok Leyland Limited FV 1	0.35
Nazara Technologies Ltd	0.34
Cholamandalam Investment And Finance Company Ltd	0.33
Apollo Hospitals Enterprise Limited	0.31
DLF Limited	0.30
Bajaj Electricals Limited Tata Power Company Limited	0.30
Indian Oil Corporation Limited	0.23
HDFC Standard Life Insurance Company Limited	0.28
Hindustan AeronAutics Ltd	0.27
PVR Limited	0.27
Gujarat State Petronet Limited	0.27
Indian Hotels Co. Limited	0.22
Zee Entertainment Enterprises Limited	0.21
Crompton Greaves Consumer Electricals Limited	0.15
Tata Communications Limited	0.10
Tata Communications Limited MMI, Deposits, CBLO & Others	0.10
Tata Communications Limited MMI, Deposits, CBLO & Others Aditya Birla Sun Life Banking ETF	0.10 3.71 1.73
Tata Communications Limited MMI, Deposits, CBLO & Others Aditya Birla Sun Life Banking ETF Trep-02 May 2023	0.10 3.71 1.73 1.07
Tata Communications Limited MMI, Deposits, CBLO & Others Aditya Birla Sun Life Banking ETF Trep-02 May 2023 3.60% Deutsche Bank FD(MD04/05/2023) (Asba Mankind)35Cr	0.10 3.71 1.73
Tata Communications Limited MMI, Deposits, CBLO & Others Aditya Birla Sun Life Banking ETF Trep-02 May 2023 3.60% Deutsche Bank FD(MD04/05/2023) (Asba Mankind)35Cr 3.60% Deutsche Bank FD (MD04/05/2023)	0.10 3.71 1.73 1.07
Tata Communications Limited MMI, Deposits, CBLO & Others Aditya Birla Sun Life Banking ETF Trep-02 May 2023 3.60% Deutsche Bank FD(MD04/05/2023) (Asba Mankind)35Cr 3.60% Deutsche Bank FD (MD04/05/2023) (Asba Mankind)05Cr	0.10 3.71 1.73 1.07 0.40 0.05
Tata Communications Limited MMI, Deposits, CBLO & Others Aditya Birla Sun Life Banking ETF Trep-02 May 2023 3.60% Deutsche Bank FD(MD04/05/2023) (Asba Mankind)35Cr 3.60% Deutsche Bank FD (MD04/05/2023) (Asba Mankind)05Cr Cash & Cash Equivalent	0.10 3.71 1.73 1.07 0.40
Tata Communications Limited MMI, Deposits, CBLO & Others Aditya Birla Sun Life Banking ETF Trep-02 May 2023 3.60% Deutsche Bank FD(MD04/05/2023) (Asba Mankind)35Cr 3.60% Deutsche Bank FD (MD04/05/2023) (Asba Mankind)05Cr	0.10 3.71 1.73 1.07 0.40 0.05 0.47
Tata Communications Limited MMI, Deposits, CBLO & Others Aditya Birla Sun Life Banking ETF Trep-02 May 2023 3.60% Deutsche Bank FD(MD04/05/2023) (Asba Mankind)35Cr (Asba Mankind)05Cr Cash & Cash Equivalent Maximiser Fund Equity	0.10 3.71 1.73 1.07 0.40 0.05 0.47 93.13
Tata Communications Limited MMI, Deposits, CBLO & Others Aditya Birla Sun Life Banking ETF Trep-02 May 2023 3.60% Deutsche Bank FD(MD04/05/2023) (Asba Mankind)35Cr (Asba Mankind)05Cr Cash & Cash Equivalent Maximiser Fund Equity Reliance Industries Limited	0.10 3.71 1.73 1.07 0.40 0.05 0.47 93.13 9.50
Tata Communications Limited MMI, Deposits, CBLO & Others Aditya Birla Sun Life Banking ETF Trep-02 May 2023 3.60% Deutsche Bank FD(MD04/05/2023) (Asba Mankind)35Cr 3.60% Deutsche Bank FD (MD04/05/2023) (Asba Mankind)05Cr Cash & Cash Equivalent Reliance Industries Limited HDFC Bank Limited	0.10 3.71 1.73 1.07 0.40 0.05 0.47 93.13 9.50 7.23
Tata Communications Limited MMI, Deposits, CBLO & Others Aditya Birla Sun Life Banking ETF Trep-02 May 2023 3.60% Deutsche Bank FD(MD04/05/2023) (Asba Mankind) 35Cr 3.60% Deutsche Bank FD (MD04/05/2023) (Asba Mankind) 05Cr Cash & Cash Equivalent Equity Reliance Industries Limited HDFC Bank Limited ICICI Bank Limited	0.10 3.71 1.73 1.07 0.40 0.05 0.47 93.13 9.50 7.23 6.32
Tata Communications Limited MMI, Deposits, CBLO & Others Aditya Birla Sun Life Banking ETF Trep-02 May 2023 3.60% Deutsche Bank FD(MD04/05/2023) (Asba Mankind)35Cr 3.60% Deutsche Bank FD (MD04/05/2023) (Asba Mankind)05Cr Cash & Cash Equivalent Maximiser Fund Equity Reliance Industries Limited HDFC Bank Limited IDCC Bank Limited Infosys Limited Infosys Limited	0.10 3.71 1.73 1.07 0.40 0.05 0.47 93.13 9.50 7.23
Tata Communications Limited MMI, Deposits, CBLO & Others Aditya Birla Sun Life Banking ETF Trep-02 May 2023 3.60% Deutsche Bank FD(MD04/05/2023) (Asba Mankind) 35Cr 3.60% Deutsche Bank FD (MD04/05/2023) (Asba Mankind) 05Cr Cash & Cash Equivalent Maximiser Fund Equity Reliance Industries Limited HDFC Bank Limited ICICI Bank Limited	0.10 3.71 1.73 1.07 0.40 0.05 0.47 93.13 9.50 7.23 6.32 5.07
Tata Communications Limited MMI, Deposits, CBLO & Others Aditya Birla Sun Life Banking ETF Trep-02 May 2023 3.60% Deutsche Bank FD(MD04/05/2023) (Asba Mankind)35Cr 3.60% Deutsche Bank FD (MD04/05/2023) (Asba Mankind)05Cr Cash & Cash Equivalent Equity Reliance Industries Limited HDFC Bank Limited Infosys Limited Infosys Limited Housing Development Finance Corporation ITC Limited Tata Consultancy Services Limited	0.10 3.71 1.73 1.07 0.40 0.05 0.47 93.13 9.50 7.23 6.32 5.07 5.02
Tata Communications Limited MMI, Deposits, CBLO & Others Aditya Birla Sun Life Banking ETF Trep-02 May 2023 3.60% Deutsche Bank FD(MD04/05/2023) (Asba Mankind)35Cr 3.60% Deutsche Bank FD (MD04/05/2023) (Asba Mankind)05Cr Cash & Cash Equivalent Equity Reliance Industries Limited HDFC Bank Limited Infosys Limited Infosys Limited Housing Development Finance Corporation ITC Limited Tata Consultancy Services Limited Larsen And Toubro Limited	0.10 3.71 1.73 0.40 0.05 0.47 93.13 9.50 7.23 6.32 5.07 5.02 3.41 3.22 3.11
Tata Communications Limited MMI, Deposits, CBLO & Others Aditya Birla Sun Life Banking ETF Trep-02 May 2023 3.60% Deutsche Bank FD (MD04/05/2023) (Asba Mankind)35Cr 3.60% Deutsche Bank FD (MD04/05/2023) (Asba Mankind)05Cr Cash & Cash Equivalent Equity Reliance Industries Limited HDFC Bank Limited Infosys Limited HOFC Bank Limited Infosys Limited Housing Development Finance Corporation ITC Limited Larsen And Toubro Limited Hindustan Unilever Limited	0.10 3.71 1.73 1.07 0.40 0.05 0.47 93.13 9.50 7.23 6.32 5.07 5.02 3.41 3.22 3.11 2.75
Tata Communications Limited MMI, Deposits, CBLO & Others Aditya Birla Sun Life Banking ETF Trep-02 May 2023 3.60% Deutsche Bank FD(MD04/05/2023) (Asba Mankind)35Cr 3.60% Deutsche Bank FD (MD04/05/2023) (Asba Mankind)05Cr Cash & Cash Equivalent Maximiser Fund Equity Reliance Industries Limited HDFC Bank Limited Infosys Limited Infosys Limited Infosys Limited Infosys Limited Infosus Limited Itarsen And Toubro Limited Hindustan Unilever Limited Hindustan Unilever Limited State Bank Of India	0.10 3.71 1.73 1.07 0.40 0.05 0.47 93.13 9.50 7.23 6.32 5.07 5.02 3.41 3.22 3.11 2.75 2.15
Tata Communications Limited MMI, Deposits, CBLO & Others Aditya Birla Sun Life Banking ETF Trep-02 May 2023 3.60% Deutsche Bank FD(MD04/05/2023) (Asba Mankind)35Cr 3.60% Deutsche Bank FD (MD04/05/2023) (Asba Mankind)05Cr Cash & Cash Equivalent Equity Reliance Industries Limited HDFC Bank Limited ICICI Bank Limited Infosys Limited Housing Development Finance Corporation ITC Limited Tata Consultancy Services Limited Larsen And Toubro Limited State Bank Of India Kotak Mahindra Bank Limited	0.10 3.71 1.73 1.07 0.40 0.05 0.47 93.13 9.50 7.23 6.32 5.02 3.41 3.22 3.11 2.75 2.15 2.14
Tata Communications Limited MMI, Deposits, CBLO & Others Aditya Birla Sun Life Banking ETF Trep-02 May 2023 3.60% Deutsche Bank FD(MD04/05/2023) (Asba Mankind)35Cr 3.60% Deutsche Bank FD (MD04/05/2023) (Asba Mankind)05Cr Cash & Cash Equivalent Reliance Industries Limited HDFC Bank Limited ICICI Bank Limited ICICI Bank Limited Housing Development Finance Corporation ITC Limited Tata Consultancy Services Limited Larsen And Toubro Limited Hindustan Unilever Limited Kotak Mahindra Bank Limited Bharti Airtel Limited	0.10 3.71 1.73 1.07 0.40 0.05 0.47 93.13 950 7.23 6.32 5.07 5.02 3.41 3.22 3.11 2.75 2.14 2.14
Tata Communications Limited MMI, Deposits, CBLO & Others Aditya Birla Sun Life Banking ETF Trep-02 May 2023 3.60% Deutsche Bank FD(MD04/05/2023) (Asba Mankind)35Cr 3.60% Deutsche Bank FD (MD04/05/2023) (Asba Mankind)35Cr Cash & Cash Equivalent Maximiser Fund Equity Reliance Industries Limited HDFC Bank Limited ICICI Bank Limited ICICI Bank Limited Housing Development Finance Corporation ITC Limited Tata Consultancy Services Limited Larsen And Toubro Limited State Bank Of India Kotak Mahindra Bank Limited	0.10 3.71 1.73 1.07 0.40 0.05 0.47 93.13 9.50 7.23 6.32 5.02 3.41 3.22 3.11 2.75 2.15 2.14
Tata Communications Limited MMI, Deposits, CBLO & Others Aditya Birla Sun Life Banking ETF Trep-02 May 2023 3.60% Deutsche Bank FD(MD04/05/2023) (Asba Mankind)35Cr 3.60% Deutsche Bank FD (MD04/05/2023) (Asba Mankind)05Cr Cash & Cash Equivalent Reliance Industries Limited Equity Reliance Industries Limited HDPC Bank Limited Infosys Limited Housing Development Finance Corporation ITC Limited Tata Consultancy Services Limited Larsen And Toubro Limited Hindustan Unilever Limited State Bank G India Ktotak Mahindra Bank Limited Bharti Airtel Limited Axis Bank Limited	0.10 3.71 1.73 1.07 0.40 0.05 0.47 93.13 9.50 7.23 6.32 5.07 5.02 3.41 3.22 3.11 2.75 2.15 2.14 2.14 2.02
Tata Communications Limited MMI, Deposits, CBLO & Others Aditya Birla Sun Life Banking ETF Trep-02 May 2023 3.60% Deutsche Bank FD(MD04/05/2023) (Asba Mankind)35Cr Cash & Cash Equivalent Reliance Industries Limited HDFC Bank Limited UCIC Bank Limited UFC Bank Limited UFC Bank Limited UTC Limited Tata Consultancy Services Limited Larsen And Toubro Limited Hindustan Unilever Limited State Bank Of India Kotak Mahindra Bank Limited Bajaj Finance Limited Bajaj Finance Limited	0.10 3.71 1.73 1.07 0.40 0.05 0.47 93.13 9.50 7.23 6.32 5.07 5.02 3.41 3.22 3.11 2.75 2.15 2.14 2.14 2.02 1.82
Tata Communications Limited MMI, Deposits, CBLO & Others Aditya Birla Sun Life Banking ETF Trep-02 May 2023 3.60% Deutsche Bank FD(MD04/05/2023) (Asba Mankind)35Cr 3.60% Deutsche Bank FD (MD04/05/2023) (Asba Mankind)35Cr Cash & Cash Equivalent Reliance Industries Limited HDFC Bank Limited ICICI Bank Limited ICICI Bank Limited ICICI Bank Limited Housing Development Finance Corporation ITC Limited Tata Consultancy Services Limited Larsen And Toubro Limited Hindustan Unilever Limited State Bank Of India Kotak Mahindra Bank Limited Bharti Airtel Limited Bharti Airtel Limited Ultratech Cement Limited Maruti Suzuki India Limited Sun Pharmaceuticals Industries Limited	0.10 3.71 1.73 1.07 0.40 0.05 0.47 93.13 9.50 7.23 6.32 5.07 5.02 3.41 3.22 3.11 2.75 2.14 2.14 2.02 1.82 1.82 1.82 1.44 1.35
Tata Communications Limited MMI, Deposits, CBLO & Others Aditya Birla Sun Life Banking ETF Trep-02 May 2023 3.60% Deutsche Bank FD(MD04/05/2023) (Asba Mankind)35Cr 3.60% Deutsche Bank FD (MD04/05/2023) (Asba Mankind)05Cr Cash & Cash Equivalent Reliance Industries Limited HDFC Bank Limited ICICI Bank Limited Infosys Limited Housing Development Finance Corporation ITC Limited Tata Consultancy Services Limited Larsen And Toubro Limited Hindustan Unilever Limited Kotak Mahindra Bank Limited Bharti Airtel Limited Bharti Airtel Limited Sun Pharmaceuticals Industries Limited Maruti Suzuki India Limited Sun Pharmaceuticals Industries Limited Maruti Suzuki India Limited	0.10 3.71 1.73 1.07 0.40 0.05 0.47 93.13 9.50 7.23 6.32 5.02 3.41 3.22 3.11 2.75 2.14 2.14 2.14 2.02 1.82 1.70 1.44 1.35 1.27
Tata Communications Limited MMI, Deposits, CBLO & Others Aditya Birla Sun Life Banking ETF Trep-02 May 2023 3.60% Deutsche Bank FD(MD04/05/2023) (Asba Mankind)35Cr 3.60% Deutsche Bank FD (MD04/05/2023) (Asba Mankind)05Cr Cash & Cash Equivalent Reliance Industries Limited HDFC Bank Limited ICICI Bank Limited Infosys Limited Housing Development Finance Corporation ITC Limited Tata Consultancy Services Limited Larsen And Toubro Limited Hindustan Unilever Limited State Bank Of India Kotak Mahindra Bank Limited Bharti Airtel Limited Bajaj Finance Limited Sun Pharmaceuticals Industries Limited Sun Pharmaceuticals Industries Limited	0.10 3.71 1.73 1.07 0.40 0.05 0.47 93.13 9.50 7.23 6.32 5.07 5.02 3.41 3.22 3.11 2.75 2.14 2.14 2.02 1.82 1.82 1.82 1.44 1.35

Asian Paints Limited

Nestle India Limited Tata Steel Limited

NTPC Limited

Titan Company Limited

Power Grid Corporation Of India Limited

1.13

1.03 0.99

0.94 0.92

0.89

MTAR Technologies	
0	0.80
IndusInd Bank Limited	0.76
Cipla Limited FV 2	0.74
Ambuja Cements Limited	0.72
Tech Mahindra Limited	0.71
Dr Reddy Laboratories	0.68
Hindalco Industries Limited	0.68
Glaxosmithkline Pharmaceuticals Limited	0.64
Sula Vineyards Limited	0.60
Wipro Limited	0.59
Life Insurance Corporation Of India	0.58
SBI Life Insurance Company Limited	0.58
GAIL (India) Limited	0.57
Syngene International Limited	0.56
Mazgaon Dock Limited	0.53
Bharat Electronics Limited	0.52
Eicher Motors Limited	0.52
Uniparts India Limited	0.49
Divgi Torqtransfer Systems Limited	0.49
HDFC Standard Life Insurance Company Limited	0.49
Sona Blw Precision Forgings Limited	0.47
Zee Entertainment Enterprises Limited	0.45
EPL Limited	0.45
Tata Consumer Products Ltd	0.45
Westlife Foodworld Limited	0.44
NHPC Limited	0.44
Archean Chemicals Limited	0.44
Dabur India Limited	0.43
Engineers India Limited	0.43
UPL Limited	0.43
Mahindra Logistics Limited	0.42
Oil And Natural Gas Corporation Limited	0.41
Avalon Technologies Limited	0.41
Siemens Limited	0.40
Tata Communications Limited	0.40
Ashok Leyland Limited FV 1	0.39
Adani Ports And Special Economic Zone Limited	0.39
Cholamandalam Investment And Finance Company	0.39
Limited	0.07
Tata Power Company Limited	0.37
Honeywell AUtomation India Ltd	0.35
Trent Ltd	0.35
Indian Oil Corporation Limited	0.35
Shoppers Stop Limited	0.34
LTIMindtree Limited	0.33
DLF Limited	0.31
Indian Hotels Co. Limited	0.31
Godrej Properties Limited	0.28
	0.26
Bharat Forge Limited FV 2	6.87
Bharat Forge Limited FV 2 MMI, Deposits, CBLO & Others	0.07
*	1.93
MMI, Deposits, CBLO & Others	
MMI, Deposits, CBLO & Others SBI-ETF Nifty Bank Kotak Nifty Bank ETF ICICI Prudential Bank ETF	1.93
MMI, Deposits, CBLO & Others SBI-ETF Nifty Bank Kotak Nifty Bank ETF ICICI Prudential Bank ETF UTI Nifty Bank ETF	1.93 1.47 1.25 0.61
MMI, Deposits, CBLO & Others SBI-ETF Nifty Bank Kotak Nifty Bank ETF ICICI Prudential Bank ETF UTI Nifty Bank ETF Aditya Birla Sun Life Banking ETF	1.93 1.47 1.25
MMI, Deposits, CBL0 & Others SBI-ETF Nifty Bank Kotak Nifty Bank ETF ICICI Prudential Bank ETF UTI Nifty Bank ETF Aditya Birla Sun Life Banking ETF 3.60% Deutsche Bank FD (MD04/05/2023)	1.93 1.47 1.25 0.61 0.51
MMI, Deposits, CBLO & Others SBI-ETF Nifty Bank Kotak Nifty Bank ETF ICICI Prudential Bank ETF UTI Nifty Bank ETF Aditya Birla Sun Life Banking ETF 3.60% Deutsche Bank FD (MD04/05/2023) (Asba Mankind)35Cr	1.93 1.47 1.25 0.61 0.51 0.44
MMI, Deposits, CBLO & Others SBI-ETF Nifty Bank Kotak Nifty Bank ETF ICICI Prudential Bank ETF UTI Nifty Bank ETF Aditya Birla Sun Life Banking ETF 3.60% Deutsche Bank FD (MD04/05/2023) (Asba Mankind)35Cr Trep-02 May 2023	1.93 1.47 1.25 0.61 0.51
MMI, Deposits, CBLO & Others SBI-ETF Nifty Bank Kotak Nifty Bank ETF ICICI Prudential Bank ETF UTI Nifty Bank ETF Aditya Birla Sun Life Banking ETF 3.60% Deutsche Bank FD (MD04/05/2023) (Asba Mankind)35Cr Trep-02 May 2023 3.60% Deutsche Bank FD (MD04/05/2023)	1.93 1.47 1.25 0.61 0.51 0.44
MMI, Deposits, CBLO & Others SBI-ETF Nifty Bank Kotak Nifty Bank ETF ICICI Prudential Bank ETF UTI Nifty Bank ETF Aditya Birla Sun Life Banking ETF 3.60% Deutsche Bank FD (MD04/05/2023) (Asba Mankind)35Cr Trep-02 May 2023	1.93 1.47 1.25 0.61 0.51 0.44 0.26

Maximiser Guaranteed Fund	
Equity	92.73
Reliance Industries Limited	9.78
HDFC Bank Limited	7.22
ICICI Bank Limited	6.50
Housing Development Finance Corporation	5.13
Infosys Limited	4.98
Tata Consultancy Services Limited	3.56
Larsen And Toubro Limited	3.49
ITC Limited	3.46
Hindustan Unilever Limited	2.51
Bharti Airtel Limited	2.25
Kotak Mahindra Bank Limited	2.15
State Bank Of India	2.12
Axis Bank Limited	2.00
Bajaj Finance Limited	1.83
Ultratech Cement Limited	1.80
Sun Pharmaceuticals Industries Limited	1.51
HCL Technologies Limited	1.45

Maruti Suzuki India Limited	1 2 2
Maruti Suzuki India Limited	1.32
Mahindra And Mahindra Limited	1.25
Asian Paints Limited	1.15
Tata Steel Limited	1.08
Tata Motors Limited	1.07
NTPC Limited	1.05
Titan Company Limited	1.02
Sula Vineyards Limited	1.01
Ambuja Cements Limited	0.85
Power Grid Corporation Of India Limited	0.81
Hindalco Industries Limited	0.80
Bharat Electronics Limited	0.79
IndusInd Bank Limited	0.75
Dr Reddy Laboratories	0.73
Tech Mahindra Limited	0.72
Oil And Natural Gas Corporation Limited	0.71
SBI Life Insurance Company Limited	0.69
Eicher Motors Limited	0.62
Cipla Limited FV 2	0.58
Wipro Limited	0.58
Syngene International Limited	0.54
UPL Limited	0.54
Adani Ports And Special Economic Zone Limited	0.54
Cholamandalam Investment And Finance Company	0.54
Limited	0.54
Mazgaon Dock Limited	0.52
HDFC Standard Life Insurance Company Limited	0.52
Abb India Limited	0.51
Tata Consumer Products Ltd	0.49
Nestle India Limited	0.48
Glaxosmithkline Pharmaceuticals Limited	0.48
GAIL (India) Limited	0.47
Dabur India Limited	0.47
NHPC Limited	0.44
Indian Oil Corporation Limited	0.44
	0.44
Bharat Petroleum Corporation Limited	
Honeywell AUtomation India Ltd	0.41
EPL Limited	0.41
Tata Power Company Limited	0.41
Westlife Foodworld Limited	0.38
Ashok Leyland Limited FV 1	0.38
LTIMindtree Limited	0.36
Life Insurance Corporation Of India	0.35
Sona Pluy Provision Forgings Limited	0.35
Sona Blw Precision Forgings Limited	
Indian Hotels Co. Limited	0.35
	0.35
Indian Hotels Co. Limited Trent Ltd	
Indian Hotels Co. Limited	0.35
Indian Hotels Co. Limited Trent Ltd Shoppers Stop Limited MTAR Technologies	0.35 0.32
Indian Hotels Co. Limited Trent Ltd Shoppers Stop Limited MTAR Technologies GE Power India Limited	0.35 0.32 0.32 0.29
Indian Hotels Co. Limited Trent Ltd Shoppers Stop Limited MTAR Technologies GE Power India Limited Bajaj Electricals Limited	0.35 0.32 0.32 0.29 0.29
Indian Hotels Co. Limited Trent Ltd Shoppers Stop Limited MTAR Technologies GE Power India Limited Bajaj Electricals Limited Clean Science Technologies Limited	0.35 0.32 0.32 0.29 0.29 0.29
Indian Hotels Co. Limited Trent Ltd Shoppers Stop Limited MTAR Technologies GE Power India Limited Bajaj Electricals Limited Clean Science Technologies Limited Bharat Forge Limited FV 2	0.35 0.32 0.29 0.29 0.27 0.25
Indian Hotels Co. Limited Trent Ltd Shoppers Stop Limited MTAR Technologies GE Power India Limited Bajaj Electricals Limited Clean Science Technologies Limited Bharat Forge Limited FV 2 Godrej Properties Limited	0.35 0.32 0.29 0.29 0.27 0.25 0.25
Indian Hotels Co. Limited Trent Ltd Shoppers Stop Limited MTAR Technologies GE Power India Limited Bajaj Electricals Limited Clean Science Technologies Limited Bharat Forge Limited FV 2 Godrej Properties Limited Zee Entertainment Enterprises Limited	0.35 0.32 0.29 0.29 0.27 0.25 0.25 0.25 0.21
Indian Hotels Co. Limited Trent Ltd Shoppers Stop Limited MTAR Technologies GE Power India Limited Bajaj Electricals Limited Clean Science Technologies Limited Bharat Forge Limited FV 2 Godrej Properties Limited	0.35 0.32 0.29 0.29 0.27 0.25 0.25
Indian Hotels Co. Limited Trent Ltd Shoppers Stop Limited MTAR Technologies GE Power India Limited Bajaj Electricals Limited Clean Science Technologies Limited Bharat Forge Limited FV 2 Godrej Properties Limited Zee Entertainment Enterprises Limited	0.35 0.32 0.29 0.29 0.27 0.25 0.25 0.25 0.21 0.04 7.27
Indian Hotels Co. Limited Trent Ltd Shoppers Stop Limited MTAR Technologies GE Power India Limited Bajaj Electricals Limited Clean Science Technologies Limited Bharat Forge Limited FV 2 Godrej Properties Limited Zee Entertainment Enterprises Limited Tata Communications Limited	0.35 0.32 0.29 0.29 0.27 0.25 0.25 0.25 0.21 0.04
Indian Hotels Co. Limited Trent Ltd Shoppers Stop Limited MTAR Technologies GE Power India Limited Bajaj Electricals Limited Clean Science Technologies Limited Bharat Forge Limited FV 2 Godrej Properties Limited Zee Entertainment Enterprises Limited Tata Communications Limited MMI, Deposits, CBLO & Others	0.35 0.32 0.29 0.29 0.27 0.25 0.25 0.25 0.21 0.04 7.27
Indian Hotels Co. Limited Trent Ltd Shoppers Stop Limited MTAR Technologies GE Power India Limited Bajaj Electricals Limited Clean Science Technologies Limited Bharat Forge Limited FV 2 Godrej Properties Limited Zee Entertainment Enterprises Limited Tata Communications Limited MMI, Deposits, CBLO & Others Nippon India ETF Bank Bees	0.35 0.32 0.29 0.29 0.27 0.25 0.25 0.25 0.21 0.04 7.27 5.50
Indian Hotels Co. Limited Trent Ltd Shoppers Stop Limited MTAR Technologies GE Power India Limited Bajaj Electricals Limited Clean Science Technologies Limited Bharat Forge Limited FV 2 Godrej Properties Limited Zee Entertainment Enterprises Limited Tata Communications Limited MMI, Deposits, CBLO & Others Nippon India ETF Bank Bees Trep-02 May 2023 Aditya Birla Sun Life Banking ETF	0.35 0.32 0.29 0.29 0.27 0.25 0.25 0.25 0.21 0.04 7.27 5.50 1.16 0.50
Indian Hotels Co. Limited Trent Ltd Shoppers Stop Limited MTAR Technologies GE Power India Limited Bajaj Electricals Limited Clean Science Technologies Limited Bharat Forge Limited FV 2 Godrej Properties Limited Zee Entertainment Enterprises Limited Tata Communications Limited MMI, Deposits, CBL0 & Others Nippon India ETF Bank Bees Trep-02 May 2023	0.35 0.32 0.29 0.29 0.27 0.25 0.25 0.25 0.21 0.04 7.27 5.50 1.16

Equity	90.23
Reliance Industries Limited	10.07
HDFC Bank Limited	9.09
ICICI Bank Limited	8.79
Infosys Limited	7.16
Housing Development Finance Corporation	5.54
ITC Limited	5.49
Larsen And Toubro Limited	5.26
Tata Consultancy Services Limited	4.99
Hindustan Unilever Limited	4.27
Kotak Mahindra Bank Limited	3.41
Maruti Suzuki India Limited	3.27
Bharti Airtel Limited	3.05
Sun Pharmaceuticals Industries Limited	3.03
State Bank Of India	2.87
Ultratech Cement Limited	2.77
Tata Motors Limited	2.69

Figures in percentage (%)

GAIL (India) Limited	2.38
Dabur India Limited	2.14
NTPC Limited	1.99
Cipla Limited FV 2	1.97
MMI, Deposits, CBL0 & Others	9.77
UTI Nifty Bank ETF	1.92
Trep-02 May 2023	1.53
Aditya Birla Sun Life Banking ETF	1.50
Kotak Nifty Bank ETF	1.45
SBI-ETF Nifty Bank	1.35
ICICI Prudential Bank ETF	1.03
ICICI Peudential ETF IT	0.85
Nippon India ETF Bank Bees	0.63
Cash & Cash Equivalent	-0.48

Multiplier Fund

Multiplier Fund	
Government Securities	0.13
0% STRIPS GOI 2051(MD 15/12/2024)	0.08
0% STRIPS GOI 2051(MD 15/06/2024)	0.05
Corporate Debt	0.48
7.77% HDFC Ltd. NCD AA-008 MD (28/06/2027)	0.48
7.77% HDFC Ett. NCD AA-000 MD (20/00/2027)	
Equity	97.01
Rural Electrification Corporation Limited	2.48
Shriram Transport Finance Company Limited	2.36
Trent Ltd Max Healthcare Institute Limited	2.21
Fedral Bank Limited	2.03
Blue Dart Express Ltd	1.91
Zee Entertainment Enterprises Limited	1.91
Nazara Technologies Ltd	1.84
Sona Blw Precision Forgings Limited	1.83
Sula Vineyards Limited	1.80
Eicher Motors Limited	1.80
Kirloskar Oil Engines Limited	1.77
Ashok Leyland Limited FV 1 Indian Hotels Co. Limited	1.75
Bharat Electronics Limited	1.73
ICICI Bank Limited	1.61
Apollo Tyres Limited	1.54
AU Small Finance Bank Limited	1.52
Archean Chemicals Limited	1.52
LIC Housing Finance Limited	1.49
State Bank Of India	1.42
Mahindra N Mahindra Financial Services Limited	1.39
NHPC Limited	1.38
Persistent Systems Limited Tube Investments Of India Ltd	1.36
Alkem Laboratories Ltd	1.35
Honeywell AUtomation India Ltd	1.32
Tata Communications Limited	1.26
Glaxosmithkline Pharmaceuticals Limited	1.25
Sun Pharmaceuticals Industries Limited	1.22
NATCO Pharma Limited	1.21
Tata Elxsi Ltd	1.19
Dalmia Bharat Limited	1.12
Tata Steel Limited	1.11
Kalpataru Power Transmission Limited	1.10
PVR Limited	1.08
Apollo Hospitals Enterprise Limited TVS Motor Company Limited	1.06
Uniparts India Limited	1.04
J.K. Lakshmi Cement Limited	1.04
UPL Limited	1.03
Tata Motors Limited	1.02
Bharat Heavy Electricals Limited	1.01
DLF Limited	1.01
Max Financial Services Limited	1.01
Steel Authority Of India Limited	1.01
Axis Bank Limited	0.99
NTPC Limited Yes Bank Limited	0.99
Bharat Forge Limited FV 2	0.98
Gujarat State Petronet Limited	0.95
Jindal Steel And Power Limited	0.95
Equitas Small Finance Bank Ltd	0.94

Corporate Debt	0.01
Pure Equity Fund	
Cash & Cash Equivalent	-0.24
(Asba Mankind)05Cr	
3.60% Deutsche Bank Fd(MD04/05/2023)	0.06
Trep-02 May 2023	0.12
(Asba Mankind)35Cr	0.44
3.60% Deutsche Bank FD(MD04/05/2023)	
Nippon India ETF PSU Bank Bee	2.00
MMI, Deposits, CBLO & Others	2.38
ABB India Limited	0.08
Avalon Technologies Limited	0.16
Barbeque Nation Hospitality Ltd	0.22
GE Power India Limited	0.30
Gujarat Gas Company Limited	0.44
Mankind Pharma Ltd	0.48
India Glycols Limited	0.48
Cipla Limited FV 2	0.49
Supriya Lifescience Limited	0.51
L&T Technology Services Limited	0.54
Bata India Limited	0.54
Dixon Technologies (India) Ltd	0.55
Jubilant Foodworks Limited	0.59
Lupin Limited	0.59
Mahindra Logistics Limited	0.64
Abbott India Ltd	0.65
Container Corporation Of India Limited	0.65
Shoppers Stop Limited	0.67
Indian Oil Corporation Limited	0.69
Voltas Limited	0.69
Krsnaa Diagnostics	0.69
Westlife Foodworld Limited	0.72
Petronet LNG Limited	0.74
Hindustan AeronAUtics Ltd	0.76
Navin Fluorine International Limited	0.77
Astral Ltd Tata Chemicals Limited	0.78
Indraprastha Gas Limited	0.80
Laurus Labs Limited	0.85
Crompton Greaves Consumer Electricals Limited	0.87
Coforge Limited	0.88
Can Fin Homes Ltd	0.89
Cummins India Limited FV 2	0.90
SJS Enterprises	0.92
Godrej Properties Limited	0.93
Bajaj Electricals Limited	0.93

5.50% Britannia Bonus NCD (MD 03/06/2024) 0.01 Equity 99.26 Reliance Industries Limited 9.33 Infosys Limited 4.92 Cipla Limited FV 2 4.40 Hindustan Unilever Limited 4.27 Larsen And Toubro Limited 3.84 MTAR Technologies 3.71 Sun Pharmaceuticals Industries Limited 3.63 Maruti Suzuki India Limited 3.63 Maruti Suzuki India Limited 3.55 Sona Blw Precision Forgings Limited 3.47 EPL Limited 3.37 Glaxosmithkline Pharmaceuticals Limited 3.37 Ultratech Cement Limited 3.18 Engineers India Limited 3.10 Mahindra Logistics Limited 3.07 Clean Science Technologies Limited 2.73 Krsnaa Diagnostics 2.61 Westlife Foodworld Limited 2.55 Bharat Electronics Limited 2.55 Bharat Electronics Limited 2.01 Dabur India Limited 1.70 Baja Electricals Limited 1.62 Shoppers Stop Limited 1.62 Archean Chemicals Li	Lorporate Debt	0.01
Reliance Industries Limited9.33Infosys Limited4.92Cipla Limited FV 24.40Hindustan Unilever Limited4.27Larsen And Toubro Limited3.84MTAR Technologies3.71Sun Pharmaceuticals Industries Limited3.67GAIL (India) Limited3.63Maruti Suzuki India Limited3.55Sona Blw Precision Forgings Limited3.37Glaxosmithkline Pharmaceuticals Limited3.37Honeywell Automation India Ltd3.27Ultratech Cement Limited3.18Engineers India Limited3.10Mahindra Logistics Limited3.07Clean Science Technologies Limited2.73Krsnaa Diagnostics2.61Westlife Foodworld Limited2.57Ambuja Cements Limited2.57Bharat Electronics Limited1.70Bajaj Electricals Limited1.70Bajaj Electricals Limited1.62Trent Ltd1.62Trent Ltd1.57Avalon Technologies Limited1.49	5.50% Britannia Bonus NCD (MD 03/06/2024)	0.01
Infosys Limited4.92Cipla Limited FV 24.40Hindustan Unilever Limited4.27Larsen And Toubro Limited3.84MTAR Technologies3.71Sun Pharmaceuticals Industries Limited3.63GAIL (India) Limited3.63Maruti Suzuki India Limited3.55Sona Blw Precision Forgings Limited3.37Glaxosmithkline Pharmaceuticals Limited3.37Glaxosmithkline Pharmaceuticals Limited3.37Glaxosmithkline Pharmaceuticals Limited3.37Ultratech Cernent Limited3.10Mahindra Logistics Limited3.07Clean Science Technologies Limited2.73Krsnaa Diagnostics2.61Westlife Foodworld Limited2.57Ambuja Cernents Limited2.43Supriya Lifescience Limited1.78Shoppers Stop Limited1.70Bajaj Electricals Limited1.62Trent Ltd1.62Trent Ltd1.57Avalon Technologies Limited1.49	Equity	99.26
And DecemberCipla Limited FV 24.40Hindustan Unilever Limited4.27Larsen And Toubro Limited3.84MTAR Technologies3.71Sun Pharmaceuticals Industries Limited3.63Maruti Suzuki India Limited3.55Sona Blw Precision Forgings Limited3.37Glaxosmithkline Pharmaceuticals Limited3.37Glaxosmithkline Pharmaceuticals Limited3.37Ultratech Cement Limited3.10Mahindra Logistics Limited3.07Clean Science Technologies Limited3.07Clean Science Technologies Limited2.73Krsnaa Diagnostics2.61Westlife Foodworld Limited2.57Ambuja Cements Limited2.73Shoppers Stop Limited1.78Shoppers Stop Limited1.78Shoppers Stop Limited1.62Trent Ltd1.62Trent Ltd1.57Avalon Technologies Limited1.49	Reliance Industries Limited	9.33
Hindustan Unilever Limited4.27Larsen And Toubro Limited3.84MTAR Technologies3.71Sun Pharmaceuticals Industries Limited3.67GAIL (India) Limited3.63Maruti Suzuki India Limited3.55Sona Blw Precision Forgings Limited3.47EPL Limited3.37Glaxosmithkline Pharmaceuticals Limited3.37Glaxosmithkline Pharmaceuticals Limited3.37Ultratech Cement Limited3.18Engineers India Limited3.07Clean Science Technologies Limited2.73Krsnaa Diagnostics2.61Westlife Foodworld Limited2.57Ambuja Cements Limited2.01Dabur India Limited1.78Shoppers Stop Limited1.70Bajaj Electricals Limited1.62Trent Ltd1.57Avalon Technologies Limited1.49	Infosys Limited	4.92
Larsen And Toubro Limited3.84MTAR Technologies3.71Sun Pharmaceuticals Industries Limited3.67GALL (India) Limited3.63Maruti Suzuki India Limited3.55Sona Blw Precision Forgings Limited3.47EPL Limited3.37Glaxosmithkline Pharmaceuticals Limited3.37Ultratech Cement Limited3.18Engineers India Limited3.10Mahindra Logistics Limited3.07Clean Science Technologies Limited3.07Krsnaa Diagnostics2.61Westlife Foodworld Limited2.57Ambuja Cements Limited2.57Ambuja Cements Limited2.01Dabar India Limited1.78Shoppers Stop Limited1.70Bajaj Electricals Limited1.62Trent Ltd1.57Avalon Technologies Limited1.49	Cipla Limited FV 2	4.40
MTAR Technologies 3.71 Sun Pharmaceuticals Industries Limited 3.67 GAIL (India) Limited 3.63 Maruti Suzuki India Limited 3.55 Sona Blw Precision Forgings Limited 3.47 EPL Limited 3.37 Glaxosmithkline Pharmaceuticals Limited 3.37 Glaxosmithkline Pharmaceuticals Limited 3.37 Ultratech Cement Limited 3.18 Engineers India Limited 3.10 Mahindra Logistics Limited 3.07 Clean Science Technologies Limited 2.73 Krsnaa Diagnostics 2.61 Westlife Foodworld Limited 2.57 Ambuja Cements Limited 2.52 Bharat Electronics Limited 2.01 Dabur India Limited 1.78 Shoppers Stop Limited 1.70 Bajaj Electricals Limited 1.62 Trent Ltd 1.57 Avalon Technologies Limited 1.49	Hindustan Unilever Limited	4.27
Sun Pharmaceuticals Industries Limited 3.67 GAIL (India) Limited 3.63 Maruti Suzuki India Limited 3.55 Sona Blw Precision Forgings Limited 3.47 EPL Limited 3.37 Glaxosmithkline Pharmaceuticals Limited 3.37 Glaxosmithkline Pharmaceuticals Limited 3.37 Ultratech Cement Limited 3.18 Engineers India Limited 3.10 Mahindra Logistics Limited 3.07 Clean Science Technologies Limited 2.73 Krsnaa Diagnostics 2.61 Westlife Foodworld Limited 2.57 Ambuja Cements Limited 2.52 Bharat Electronics Limited 2.25 Bharat Electronics Limited 1.70 Bajaj Electricals Limited 1.70 Shoppers Stop Limited 1.62 Trent Ltd 1.57 Avalon Technologies Limited 1.49	Larsen And Toubro Limited	3.84
GAIL (India) Limited3.63Maruti Suzuki India Limited3.55Sona Blw Precision Forgings Limited3.47EPL Limited3.37Glaxosmithkline Pharmaceuticals Limited3.37Honeywell Automation India Ltd3.27Ultratech Cement Limited3.18Engineers India Limited3.07Clean Science Technologies Limited2.73Krsnaa Diagnostics2.61Westlife Foodworld Limited2.57Ambuja Cements Limited2.25Bharat Electronics Limited1.78Shoppers Stop Limited1.70Bajaj Electricals Limited1.62Trent Ltd1.57Avalon Technologies Limited1.49	MTAR Technologies	3.71
Maruti Suzuki India Limited3.55Sona Blw Precision Forgings Limited3.47EPL Limited3.37Glaxosmithkline Pharmaceuticals Limited3.37Ultratech Cement Limited3.18Engineers India Limited3.10Mahindra Logistics Limited3.07Clean Science Technologies Limited2.73Krsnaa Diagnostics2.61Westlife Foodworld Limited2.57Ambuja Cements Limited2.25Bharat Electronics Limited2.73Shoppers Stop Limited1.78Shoppers Stop Limited1.70Bajaj Electricals Limited1.62Trent Ltd1.57Avalon Technologies Limited1.49	Sun Pharmaceuticals Industries Limited	3.67
Sona Blw Precision Forgings Limited 3.47 EPL Limited 3.37 Glaxosmithkline Pharmaceuticals Limited 3.37 Honeywell Automation India Ltd 3.27 Ultratech Cement Limited 3.18 Engineers India Limited 3.10 Mahindra Logistics Limited 3.07 Clean Science Technologies Limited 2.73 Krsnaa Diagnostics 2.61 Westlife Foodworld Limited 2.57 Ambuja Cements Limited 2.25 Bharat Electronics Limited 2.01 Dabur India Limited 1.78 Shoppers Stop Limited 1.70 Bajaj Electricals Limited 1.62 Trent Ltd 1.57 Avalon Technologies Limited 1.49	GAIL (India) Limited	3.63
EPL Limited 3.37 Glaxosmithkline Pharmaceuticals Limited 3.37 Honeywell Automation India Ltd 3.27 Ultratech Cement Limited 3.18 Engineers India Limited 3.10 Mahindra Logistics Limited 3.07 Clean Science Technologies Limited 2.73 Krsnaa Diagnostics 2.61 Westlife Foodworld Limited 2.57 Ambuja Cements Limited 2.43 Supriya Lifescience Limited 2.01 Dabur India Limited 1.78 Shoppers Stop Limited 1.70 Bajaj Electricals Limited 1.62 Trent Ltd 1.57 Avalon Technologies Limited 1.49	Maruti Suzuki India Limited	3.55
Glaxosmithkline Pharmaceuticals Limited3.37Honeywell Automation India Ltd3.27Ultratech Cement Limited3.18Engineers India Limited3.10Mahindra Logistics Limited3.07Clean Science Technologies Limited2.73Krsnaa Diagnostics2.61Westlife Foodworld Limited2.57Ambuja Cements Limited2.25Bharat Electronics Limited2.01Dabur India Limited1.78Shoppers Stop Limited1.70Bajaj Electricals Limited1.62Trent Ltd1.57Avalon Technologies Limited1.49	Sona Blw Precision Forgings Limited	3.47
Honeywell Automation India Ltd3.27Ultratech Cement Limited3.18Engineers India Limited3.10Mahindra Logistics Limited3.07Clean Science Technologies Limited2.73Krsnaa Diagnostics2.61Westlife Foodworld Limited2.57Ambuja Cements Limited2.25Bharat Electronics Limited2.01Dabur India Limited1.78Shoppers Stop Limited1.70Bajaj Electricals Limited1.62Trent Ltd1.57Avalon Technologies Limited1.49	EPL Limited	3.37
Ultratech Cement Limited 3.18 Engineers India Limited 3.10 Mahindra Logistics Limited 3.07 Clean Science Technologies Limited 2.73 Krsnaa Diagnostics 2.61 Westlife Foodworld Limited 2.57 Ambuja Cements Limited 2.43 Supriya Lifescience Limited 2.25 Bharat Electronics Limited 2.01 Dabur India Limited 1.78 Shoppers Stop Limited 1.70 Bajaj Electricals Limited 1.62 Trent Ltd 1.57 Avalon Technologies Limited 1.49	Glaxosmithkline Pharmaceuticals Limited	3.37
Initial Limited2.13Engineers India Limited3.10Mahindra Logistics Limited3.07Clean Science Technologies Limited2.73Krsnaa Diagnostics2.61Westlife Foodworld Limited2.57Ambuja Cements Limited2.25Bharat Electronics Limited2.01Dabur India Limited1.78Shoppers Stop Limited1.62Trent Ltd1.57Avalon Technologies Limited1.49	Honeywell Automation India Ltd	3.27
Mahindra Logistics Limited 3.07 Clean Science Technologies Limited 2.73 Krsnaa Diagnostics 2.61 Westlife Foodworld Limited 2.57 Ambuja Cements Limited 2.43 Supriya Lifescience Limited 2.25 Bharat Electronics Limited 2.01 Dabur India Limited 1.78 Shoppers Stop Limited 1.70 Bajaj Electricals Limited 1.62 Trent Ltd 1.57 Avalon Technologies Limited 1.49	Ultratech Cement Limited	3.18
Clean Science Technologies Limited2.73Krsnaa Diagnostics2.61Westlife Foodworld Limited2.57Ambuja Cements Limited2.43Supriya Lifescience Limited2.25Bharat Electronics Limited2.01Dabur India Limited1.78Shoppers Stop Limited1.70Bajaj Electricals Limited1.62Trent Ltd1.57Avalon Technologies Limited1.49	Engineers India Limited	3.10
Krsnaa Diagnostics2.61Westlife Foodworld Limited2.57Ambuja Cements Limited2.43Supriya Lifescience Limited2.25Bharat Electronics Limited2.01Dabur India Limited1.78Shoppers Stop Limited1.70Bajaj Electricals Limited1.62Trent Ltd1.57Avalon Technologies Limited1.49	Mahindra Logistics Limited	3.07
Westlife Foodworld Limited 2.57 Ambuja Cements Limited 2.43 Supriya Lifescience Limited 2.25 Bharat Electronics Limited 2.01 Dabur India Limited 1.78 Shoppers Stop Limited 1.70 Bajaj Electricals Limited 1.62 Trent Ltd 1.57 Avalon Technologies Limited 1.49	Clean Science Technologies Limited	2.73
Ambuja Cements Limited2.43Supriya Lifescience Limited2.25Bharat Electronics Limited2.01Dabur India Limited1.78Shoppers Stop Limited1.70Bajaj Electricals Limited1.62Trent Ltd1.57Avalon Technologies Limited1.49		2.61
Supriya Lifescience Limited 2.25 Bharat Electronics Limited 2.01 Dabur India Limited 1.78 Shoppers Stop Limited 1.70 Bajaj Electricals Limited 1.62 Trent Ltd 1.57 Avalon Technologies Limited 1.49	Westlife Foodworld Limited	2.57
Bharat Electronics Limited 2.01 Dabur India Limited 1.78 Shoppers Stop Limited 1.70 Bajaj Electricals Limited 1.62 Trent Ltd 1.57 Avalon Technologies Limited 1.49	Ambuja Cements Limited	2.43
Dabur India Limited 1.78 Shoppers Stop Limited 1.70 Bajaj Electricals Limited 1.62 Trent Ltd 1.57 Avalon Technologies Limited 1.49	Supriya Lifescience Limited	2.25
Shoppers Stop Limited 1.70 Bajaj Electricals Limited 1.62 Trent Ltd 1.57 Avalon Technologies Limited 1.49	Bharat Electronics Limited	2.01
Bajaj Electricals Limited 1.62 Trent Ltd 1.57 Avalon Technologies Limited 1.49	Dabur India Limited	1.78
Trent Ltd 1.57 Avalon Technologies Limited 1.49	Shoppers Stop Limited	1.70
Avalon Technologies Limited 1.49		
•	Trent Ltd	1.57
Archean Chemicals Limited 1.46	Avalon Technologies Limited	1.49
	Archean Chemicals Limited	1.46

Uniparts India Limited	1.42
Mazgaon Dock Limited	1.02
NHPC Limited	1.01
Divgi Torqtransfer Systems Limited	1.00
Siemens Limited	0.99
Kirloskar Oil Engines Limited	0.99
Gmm Pfaudler Limited	0.84
Electronics Mart India Limited	0.84
Thermax Limited	0.82
GE Power India Limited	0.76
SJS Enterprises	0.65
Barbeque Nation Hospitality Ltd	0.58
MMI, Deposits, CBLO & Others	0.74
Trep-02 May 2023	2.35
Cash & Cash Equivalent	-1.61
Value & Momentum Fund	
Corporate Debt	0.01
5.50% Britannia Bonus NCD (MD 03/06/2024)	0.01
5.56 / Britannia Bonds Neb (MB 65/66/2624)	0.01
Equity	97.15
ICICI Bank Limited	8.10
HDFC Bank Limited	6.09
Infosys Limited	5.54
Glaxosmithkline Pharmaceuticals Limited	3.71
ITC Limited	3.69
Tata Consultancy Services Limited	
	3.52
State Bank Of India	3.29
India Glycols Limited	3.01
Bajaj Electricals Limited	2.66
Supriya Lifescience Limited	2.56
Hindustan Unilever Limited	2.52
Nazara Technologies Ltd	2.50
-	
NATCO Pharma Limited	2.42
Larsen And Toubro Limited	2.07
Housing Development Finance Corporation	1.98
SJS Enterprises	1.90
NHPC Limited	1.70
Uniparts India Limited	1.70
J.K. Lakshmi Cement Limited	1.65
Bharat Electronics Limited	1.65
Archean Chemicals Limited	1.62
Rural Electrification Corporation Limited	1.61
Kotak Mahindra Bank Limited	1.49
HCL Technologies Limited	1.48
NTPC Limited	1.45
Barbeque Nation Hospitality Ltd	1.38
Gujarat State Petronet Limited	1.35
Mahindra Logistics Limited	1.34
Shoppers Stop Limited	1.29
Zee Entertainment Enterprises Limited	1.24
Divgi Torqtransfer Systems Limited	1.23
Tata Steel Limited	1.23
LIC Housing Finance Limited	1.20
Eicher Motors Limited	1.20
Blue Dart Express Ltd	1.08
Apollo Tyres Limited	1.02
Ujjivan Small Finance Bank Ltd	0.97
EPL Limited	0.94
Life Insurance Corporation Of India	0.93
Power Grid Corporation Of India Limited	0.84
· ·	
Ashok Leyland Limited FV 1	0.82
Krsnaa Diagnostics	0.79
Bharat Heavy Electricals Limited	0.76
Kirloskar Oil Engines Limited	0.73
Ambuja Cements Limited	0.73
UPL Limited	0.68
GE Power India Limited	0.62
Tech Mahindra Limited	0.60
Indian Oil Corporation Limited	0.59
Hindalco Industries Limited	0.57
IndusInd Bank Limited	0.55
	0.54
Hindustan AeronAUtics Ltd	
Andustan AeronAUtics Ltd Coal India Limited	0.50
	0.50
Coal India Limited Steel Authority Of India Limited	0.50
Coal India Limited	

Figures in percentage (%)

Tata Communications Limited	0.22
MMI, Deposits, CBLO & Others	2.85
Aditya Birla Sun Life Banking ETF	1.31
Trep-02 May 2023	1.17
Cash & Cash Equivalent	0.37
Capped Nifty Index Fund	
Equity	99.8
Reliance Industries Limited	9.28
HDFC Bank Limited	7.32
ICICI Bank Limited	6.22
ITC Limited Infosys Limited	6.07 5.64
Housing Development Finance Corporation	4.93
Larsen And Toubro Limited	4.63
Tata Consultancy Services Limited	4.20
Hindustan Unilever Limited	3.54
Bharti Airtel Limited	3.17
Kotak Mahindra Bank Limited	2.73
Axis Bank Limited	2.31
State Bank Of India Asian Paints Limited	2.14
Maruti Suzuki India Limited	1.85
Titan Company Limited	1.03
Mahindra And Mahindra Limited	1.78
Sun Pharmaceuticals Industries Limited	1.73
Bajaj Finance Limited	1.60
Ultratech Cement Limited	1.41
Tata Steel Limited	1.41
HCL Technologies Limited Tata Motors Limited	1.40
Power Grid Corporation Of India Limited	1.30
NTPC Limited	1.30
Nestle India Limited	1.26
JSW Steels Limited	1.07
Hindalco Industries Limited	1.03
Oil And Natural Gas Corporation Limited	0.98
Dr Reddy Laboratories	0.95
Britannia Industries Limited	0.87
Adani Enterprises Limited	0.83
Adani Ports And Special Economic Zone Limited Tech Mahindra Limited	0.81
Bajaj Auto Limited	0.79
Cipla Limited FV 2	0.77
Coal India Limited	0.76
IndusInd Bank Limited	0.74
Apollo Hospitals Enterprise Limited	0.74
Eicher Motors Limited	0.72
Tata Consumer Products Ltd	0.72
Wipro Limited Bajaj Finserv Limited	0.71
Divis Laboratories Limited	0.67
UPL Limited	0.63
Bharat Petroleum Corporation Limited	0.54
Hero Motocorp Limited	0.54
HDFC Standard Life Insurance Company Limited	0.51
SBI Life Insurance Company Limited	0.50
MMI, Deposits, CBLO & Others	0.12
Trep-02 May 2023 Cash & Cash Equivalent	0.10
Asset Allocation Fund	0.00
	45-4
Government Securities	15.1
7.36% GOI 2052 (MD 12/09/2052)	2.77
0% STRIPS GOI 2061(MD 22/08/2029) 0% STRIPS GOI 2040(MD 02/01/2028)	1.65
0% STRIPS GOI 2040(MD 02/07/2028)	1.59
0% STRIPS GOI 2040(MD 02/01/2029)	1.53
0% STRIPS GOI 2061 (MD 22/02/2030)	1.32
7.54% GOI 2036 (MD 23/05/2036)	1.17
0% STRIPS GOI 2033(MD 10/05/2029)	1.14

0% STRIPS GOI 2033(MD 10/05/2029)

0% STRIPS GOI 2033(MD 10/11/2029)

0% STRIPS G0I 2061 (MD 22/08/2027) 7.88% G0I 2030 (MD 19/03/2030) 8.28% G0I (MD 15/02/2032) 1.14

1.10

1.10 0.09 0.02

Corporate Debt	3.27
Tata Ind Ltd. Zero Coupon (6.69% XIRR) NCD	1.44
(MD 16/01/2026) 8.40% Power Grid Corporation NCD (MD 27/05/2030) [L]	
8.40% Nuclear Power Corp Of India Ltd (B)	0.53
(MD 28/11/2026) SE	0.44
8.45% HDFC Ltd. NCD MD (18/05/2026) (Series P - 012) 8.32% Power Grid Corporation Of India Ltd NCD	0.43
(MD 23/12/2030	0.22
8.49% NTPC Ltd Bonus NCD Part Redemption	0.22
MD (25/03/2025) (FV)	
Equity	78.92
Reliance Industries Limited HDFC Bank Limited	7.72
ICICI Bank Limited	6.72
Housing Development Finance Corporation	4.51
Infosys Limited	4.11
Larsen And Toubro Limited	3.91 3.32
Tata Consultancy Services Limited	2.58
Hindustan Unilever Limited	2.47
Kotak Mahindra Bank Limited	2.03
State Bank Of India Axis Bank Limited	1.96 1.92
Ultratech Cement Limited	1.77
Bharti Airtel Limited	1.73
Bajaj Finance Limited	1.38
Mahindra And Mahindra Limited Maruti Suzuki India Limited	1.34 1.32
Sun Pharmaceuticals Industries Limited	1.26
HCL Technologies Limited	1.12
Bharat Electronics Limited	1.08
NTPC Limited Tata Motors Limited	1.08 1.02
Asian Paints Limited	0.95
Dr Reddy Laboratories	0.95
Power Grid Corporation Of India Limited	0.86
Westlife Foodworld Limited	0.80
Cipla Limited FV 2 Dabur India Limited	0.71
Tata Steel Limited	0.68
Tata Power Company Limited	0.65
SBI Life Insurance Company Limited Tata Chemicals Limited	0.63
Tech Mahindra Limited	0.63
Honeywell AUtomation India Ltd	0.61
Mahindra Logistics Limited	0.59
Wipro Limited	0.56
Ashok Leyland Limited FV 1 Sona Blw Precision Forgings Limited	0.56 0.50
Oil And Natural Gas Corporation Limited	0.50
Cholamandalam Investment And Finance Company	0.49
Limited Indian Oil Corporation Limited	0.48
Shree Cement Limited	0.43
HDFC Standard Life Insurance Company Limited	0.42
Bajaj Auto Limited	0.41
Britannia Industries Limited UPL Limited	0.41
Tata Consumer Products Ltd	0.39
ICICI Lombard General Insurance Company Limited	0.37
Divis Laboratories Limited	0.37
SBI Cards And Payments Services Limited PI Industries Limited	0.35
Bharat Forge Limited FV 2	0.27
ACC Limited	0.25
Page Industries Limited	0.19
Crompton Greaves Consumer Electricals Limited Zee Entertainment Enterprises Limited	0.17
MMI, Deposits, CBLO & Others	2.69
Trep-02 May 2023 Nippon India ETF Bank Bees	1.59 0.92
Cash & Cash Equivalent	0.18
MNC Fund	
Equity	99.72
Nestle India Limited	8.47
Maruti Suzuki India Limited	7.05
Hindustan Unilever Limited Glaxosmithkline Pharmaceuticals Limited	6.88 6.38
	0.30

Oracle Financial Services Software Limited	5.77
Gmm Pfaudler Limited	5.19
Abbott India Ltd	5.07
EPL Limited	4.94
Honeywell AUtomation India Ltd	4.71
Mphasis Limited	3.99
ABB India Limited	3.39
Siemens Limited	3.37
Whirlpool Of India Limited	3.26
•	
Crisil Limited	2.59
Blue Dart Express Ltd	2.42
Bosch Limited	2.35
3M India Ltd	2.31
GE Power India Limited	2.24
United Spirits Limited	2.10
Timken India Limited	1.75
Wabco India Limited	1.71
Heidelbergcement India Limited	1.50
Basf India Limited	1.48
Grindwell Norton Limited	1.47
Bayer Cropscience Limited	1.43
Cummins India Limited FV 2	1.34
Kansai Nerolac Paints Limited	1.28
Bata India Limited	1.24
SKF India Limited	1.23
Procter And Gamble Hygiene And Health Care Limited	1.17
Colgate Palmolive India Limited	1.02
Goodyear India Limited	0.63
· · · · · · · · · · · · · · · · · · ·	
MMI, Deposits, CBL0 & Others	0.28
Trep-02 May 2023	0.23
Cash & Cash Equivalent	0.04
Platinum Premier Fund	
MMI, Deposits, CBLO & Others	100.00
· · · ·	
Trep-02 May 2023 Cash & Cash Equivalent	<u>81.87</u> 18.13
	10.13
Platinum Advantage Fund	
Comparate Dabt	2.45
Corporate Debt	2.15
8.49% NTPC Ltd Bonus NCD Part Redemption MD	
	2.15
8.49% NTPC Ltd Bonus NCD Part Redemption MD (25/03/2025) (Fv	2.15
8.49% NTPC Ltd Bonus NCD Part Redemption MD (25/03/2025) (Fv MMI, Deposits, CBLO & Others	2.15
8.49% NTPC Ltd Bonus NCD Part Redemption MD (25/03/2025) (Fv MMI, Deposits, CBLO & Others Trep-02 May 2023	2.15 97.85 97.73
8.49% NTPC Ltd Bonus NCD Part Redemption MD (25/03/2025) (Fv MMI, Deposits, CBLO & Others	2.15
8.49% NTPC Ltd Bonus NCD Part Redemption MD (25/03/2025) (Fv MMI, Deposits, CBLO & Others Trep-02 May 2023 Cash & Cash Equivalent	2.15 97.85 97.73
8.49% NTPC Ltd Bonus NCD Part Redemption MD (25/03/2025) (Fv MMI, Deposits, CBLO & Others Trep-02 May 2023	2.15 97.85 97.73
8.49% NTPC Ltd Bonus NCD Part Redemption MD (25/03/2025) (Fv MMI, Deposits, CBLO & Others Trep-02 May 2023 Cash & Cash Equivalent Titanium 1 Fund	2.15 97.85 97.73 0.12
8.49% NTPC Ltd Bonus NCD Part Redemption MD (25/03/2025) (Fv MMI, Deposits, CBLO & Others Trep-02 May 2023 Cash & Cash Equivalent Titanium 1 Fund MMI, Deposits, CBLO & Others	2.15 97.85 97.73 0.12 100.00
8.49% NTPC Ltd Bonus NCD Part Redemption MD (25/03/2025) (Fv MMI, Deposits, CBLO & Others Trep-02 May 2023 Cash & Cash Equivalent Titanium 1 Fund	2.15 97.85 97.73 0.12
8.49% NTPC Ltd Bonus NCD Part Redemption MD (25/03/2025) (Fv MMI, Deposits, CBLO & Others Trep-02 May 2023 Cash & Cash Equivalent Titanium 1 Fund MMI, Deposits, CBLO & Others	2.15 97.85 97.73 0.12 100.00
8.49% NTPC Ltd Bonus NCD Part Redemption MD (25/03/2025) (Fv MMI, Deposits, CBLO & Others Trep-02 May 2023 Cash & Cash Equivalent MMI, Deposits, CBLO & Others Cash & Cash Equivalent Foresight Fund - SP	2.15 97.85 97.73 0.12 100.00
8.49% NTPC Ltd Bonus NCD Part Redemption MD (25/03/2025) (Fv MMI, Deposits, CBLO & Others Trep-02 May 2023 Cash & Cash Equivalent Titanium 1 Fund MMI, Deposits, CBLO & Others Cash & Cash Equivalent Foresight Fund - SP MMI, Deposits, CBLO & Others	2.15 97.85 97.73 0.12 100.00
8.49% NTPC Ltd Bonus NCD Part Redemption MD (25/03/2025) (Fv MMI, Deposits, CBLO & Others Trep-02 May 2023 Cash & Cash Equivalent MMI, Deposits, CBLO & Others Cash & Cash Equivalent Foresight Fund - SP MMI, Deposits, CBLO & Others Trep-02 May 2023	2.15 97.85 97.73 0.12 100.00 100.00 100.00 99.22
8.49% NTPC Ltd Bonus NCD Part Redemption MD (25/03/2025) (Fv MMI, Deposits, CBLO & Others Trep-02 May 2023 Cash & Cash Equivalent Titanium 1 Fund MMI, Deposits, CBLO & Others Cash & Cash Equivalent Foresight Fund - SP MMI, Deposits, CBLO & Others	2.15 97.85 97.73 0.12 100.00 100.00
8.49% NTPC Ltd Bonus NCD Part Redemption MD (25/03/2025) (Fv MMI, Deposits, CBLO & Others Trep-02 May 2023 Cash & Cash Equivalent MMI, Deposits, CBLO & Others Cash & Cash Equivalent Foresight Fund - SP MMI, Deposits, CBLO & Others Trep-02 May 2023 Cash & Cash Equivalent	2.15 97.85 97.73 0.12 100.00 100.00 100.00 99.22
8.49% NTPC Ltd Bonus NCD Part Redemption MD (25/03/2025) (Fv MMI, Deposits, CBLO & Others Trep-02 May 2023 Cash & Cash Equivalent MMI, Deposits, CBLO & Others Cash & Cash Equivalent Foresight Fund - SP MMI, Deposits, CBLO & Others Trep-02 May 2023	2.15 97.85 97.73 0.12 100.00 100.00 99.22 0.78
8.49% NTPC Ltd Bonus NCD Part Redemption MD (25/03/2025) (Fv MMI, Deposits, CBLO & Others Trep-02 May 2023 Cash & Cash Equivalent MMI, Deposits, CBLO & Others Cash & Cash Equivalent Foresight Fund - SP MMI, Deposits, CBLO & Others Trep-02 May 2023 Cash & Cash Equivalent	2.15 97.85 97.73 0.12 100.00 100.00 100.00 99.22
8.49% NTPC Ltd Bonus NCD Part Redemption MD (25/03/2025) (Fv MMI, Deposits, CBLO & Others Trep-02 May 2023 Cash & Cash Equivalent MMI, Deposits, CBLO & Others Cash & Cash Equivalent Foresight Fund - SP MMI, Deposits, CBLO & Others Trep-02 May 2023 Cash & Cash Equivalent Foresight Fund - FP Government Securities	2.15 97.85 97.73 0.12 100.00 100.00 99.22 0.78 55.14
8.49% NTPC Ltd Bonus NCD Part Redemption MD (25/03/2025) (Fv MMI, Deposits, CBLO & Others Trep-02 May 2023 Cash & Cash Equivalent MMI, Deposits, CBLO & Others Cash & Cash Equivalent Foresight Fund - SP MMI, Deposits, CBLO & Others Trep-02 May 2023 Cash & Cash Equivalent Foresight Fund - FP Government Securities 0% STRIPS GOI 2051 (MD 15/12/2025)	2.15 97.85 97.73 0.12 100.00 100.00 100.00 99.22 0.78 55.14 8.74
8.49% NTPC Ltd Bonus NCD Part Redemption MD (25/03/2025) (Fv MMI, Deposits, CBLO & Others Trep-02 May 2023 Cash & Cash Equivalent Titanium 1 Fund MMI, Deposits, CBLO & Others Cash & Cash Equivalent Foresight Fund - SP MMI, Deposits, CBLO & Others Trep-02 May 2023 Cash & Cash Equivalent Foresight Fund - FP Government Securities 0% STRIPS GOI 2051(MD 15/12/2025) 0% STRIPS GOI 2051(MD 15/06/2026)	2.15 97.85 97.73 0.12 100.00 100.00 100.00 99.22 0.78 55.14 8.74 5.50
8.49% NTPC Ltd Bonus NCD Part Redemption MD (25/03/2025) (Fv MMI, Deposits, CBLO & Others Trep-02 May 2023 Cash & Cash Equivalent Titanium 1 Fund MMI, Deposits, CBLO & Others Cash & Cash Equivalent Foresight Fund - SP MMI, Deposits, CBLO & Others Trep-02 May 2023 Cash & Cash Equivalent Foresight Fund - FP Government Securities 0% STRIPS GOI 2051 (MD 15/12/2025) 0% STRIPS GOI 2051 (MD 15/06/2026) 0% STRIPS GOI 2033 (MD 10/11/2023)	2.15 97.85 97.73 0.12 100.00 100.00 99.22 0.78 55.14 8.74 5.50 5.17
8.49% NTPC Ltd Bonus NCD Part Redemption MD (25/03/2025) (Fv MMI, Deposits, CBLO & Others Trep-02 May 2023 Cash & Cash Equivalent MMI, Deposits, CBLO & Others Cash & Cash Equivalent Foresight Fund - SP MMI, Deposits, CBLO & Others Trep-02 May 2023 Cash & Cash Equivalent Foresight Fund - FP Government Securities 0% STRIPS GOI 2051(MD 15/12/2025) 0% STRIPS GOI 2051(MD 15/12/2025) 0% STRIPS GOI 2033(MD 10/11/2023) 0% STRIPS GOI 2036(MD 07/06/2023)	2.15 97.85 97.73 0.12 100.00 100.00 99.22 0.78 55.14 8.74 5.50 5.17 4.84
8.49% NTPC Ltd Bonus NCD Part Redemption MD (25/03/2025) (Fv MMI, Deposits, CBLO & Others Trep-02 May 2023 Cash & Cash Equivalent MMI, Deposits, CBLO & Others Cash & Cash Equivalent Foresight Fund - SP MMI, Deposits, CBLO & Others Trep-02 May 2023 Cash & Cash Equivalent Foresight Fund - FP Government Securities 0% STRIPS GOI 2051 (MD 15/06/2026) 0% STRIPS GOI 2033 (MD 10/11/2023) 0% STRIPS GOI 2036 (MD 07/12/2023)	2.15 97.85 97.73 0.12 100.00 100.00 99.22 0.78 55.14 8.74 5.50 5.17 4.84 4.68
8.49% NTPC Ltd Bonus NCD Part Redemption MD (25/03/2025) (Fv MMI, Deposits, CBLO & Others Trep-02 May 2023 Cash & Cash Equivalent MMI, Deposits, CBLO & Others Cash & Cash Equivalent Foresight Fund - SP MMI, Deposits, CBLO & Others Trep-02 May 2023 Cash & Cash Equivalent Foresight Fund - FP Government Securities 0% STRIPS GOI 2051 (MD 15/12/2025) 0% STRIPS GOI 2033 (MD 07/16/2023) 0% STRIPS GOI 2033 (MD 07/16/2023) 0% STRIPS GOI 2036 (MD 07/06/2024)	2.15 97.85 97.73 0.12 100.00 100.00 99.22 0.78 55.14 8.74 5.50 5.17 4.84 4.68 4.52
8.49% NTPC Ltd Bonus NCD Part Redemption MD (25/03/2025) (Fv MMI, Deposits, CBLO & Others Trep-02 May 2023 Cash & Cash Equivalent Titanium 1 Fund MMI, Deposits, CBLO & Others Cash & Cash Equivalent Foresight Fund - SP MMI, Deposits, CBLO & Others Trep-02 May 2023 Cash & Cash Equivalent Foresight Fund - FP Government Securities 0% STRIPS G0I 2051(MD 15/12/2025) 0% STRIPS G0I 2033(MD 10/11/2023) 0% STRIPS G0I 2036(MD 07/06/2024) 0% STRIPS G0I 2036(MD 07/12/2024) 0% STRIPS G0I 2033(MD 10/05/2024)	2.15 97.85 97.73 0.12 100.00 100.00 99.22 0.78 55.14 8.74 5.50 5.17 4.84 4.68 4.52 3.79
8.49% NTPC Ltd Bonus NCD Part Redemption MD (25/03/2025) (Fv MMI, Deposits, CBLO & Others Trep-02 May 2023 Cash & Cash Equivalent Titanium 1 Fund MMI, Deposits, CBLO & Others Cash & Cash Equivalent Foresight Fund - SP MMI, Deposits, CBLO & Others Trep-02 May 2023 Cash & Cash Equivalent Foresight Fund - FP Government Securities 0% STRIPS GOI 2051 (MD 15/12/2025) 0% STRIPS GOI 2051 (MD 15/06/2026) 0% STRIPS GOI 2036 (MD 07/12/2023) 0% STRIPS GOI 2036 (MD 07/12/2023) 0% STRIPS GOI 2036 (MD 07/12/2023) 0% STRIPS GOI 2033 (MD 10/05/2024) 0% STRIPS GOI 2033 (MD 10/05/2023)	2.15 97.85 97.73 0.12 100.00 100.00 99.22 0.78 55.14 8.74 5.50 5.17 4.84 4.68 4.52 3.79 3.47
8.49% NTPC Ltd Bonus NCD Part Redemption MD (25/03/2025) (Fv MMI, Deposits, CBLO & Others Trep-02 May 2023 Cash & Cash Equivalent Titanium 1 Fund MMI, Deposits, CBLO & Others Cash & Cash Equivalent Foresight Fund - SP MMI, Deposits, CBLO & Others Trep-02 May 2023 Cash & Cash Equivalent Foresight Fund - FP Government Securities O% STRIPS GOI 2051(MD 15/12/2025) O% STRIPS GOI 2051(MD 15/12/2025) O% STRIPS GOI 2036(MD 07/06/2023) O% STRIPS GOI 2031(MD 10/05/2023) O% STRIPS GOI 2031(MD 10/05/2023) O% STRIPS GOI 2031(MD 10/05/2023) O% STRIPS GOI 2031(MD 15/06/2023)	2.15 97.85 97.73 0.12 100.00 100.00 99.22 0.78 55.14 8.74 5.50 5.17 4.84 4.68 4.52 3.79
8.49% NTPC Ltd Bonus NCD Part Redemption MD (25/03/2025) (Fv MMI, Deposits, CBLO & Others Trep-02 May 2023 Cash & Cash Equivalent Titanium 1 Fund MMI, Deposits, CBLO & Others Cash & Cash Equivalent Foresight Fund - SP MMI, Deposits, CBLO & Others Trep-02 May 2023 Cash & Cash Equivalent Foresight Fund - FP Government Securities 0% STRIPS GOI 2051 (MD 15/12/2025) 0% STRIPS GOI 2051 (MD 15/06/2026) 0% STRIPS GOI 2036 (MD 07/12/2023) 0% STRIPS GOI 2036 (MD 07/12/2023) 0% STRIPS GOI 2036 (MD 07/12/2023) 0% STRIPS GOI 2033 (MD 10/05/2024) 0% STRIPS GOI 2033 (MD 10/05/2023)	2.15 97.85 97.73 0.12 100.00 100.00 99.22 0.78 55.14 8.74 5.50 5.17 4.84 4.68 4.52 3.79 3.47
8.49% NTPC Ltd Bonus NCD Part Redemption MD (25/03/2025) (Fv MMI, Deposits, CBLO & Others Trep-02 May 2023 Cash & Cash Equivalent Titanium 1 Fund MMI, Deposits, CBLO & Others Cash & Cash Equivalent Foresight Fund - SP MMI, Deposits, CBLO & Others Trep-02 May 2023 Cash & Cash Equivalent Foresight Fund - FP Government Securities O% STRIPS GOI 2051(MD 15/12/2025) O% STRIPS GOI 2051(MD 15/12/2025) O% STRIPS GOI 2036(MD 07/06/2023) O% STRIPS GOI 2031(MD 10/05/2023) O% STRIPS GOI 2031(MD 10/05/2023) O% STRIPS GOI 2031(MD 10/05/2023) O% STRIPS GOI 2031(MD 15/06/2023)	2.15 97.85 97.73 0.12 100.00 100.00 99.22 0.78 55.14 5.50 5.17 4.84 4.68 4.52 3.79 3.47 3.15
8.49% NTPC Ltd Bonus NCD Part Redemption MD (25/03/2025) (Fv MMI, Deposits, CBLO & Others Trep-02 May 2023 Cash & Cash Equivalent Titanium 1 Fund MMI, Deposits, CBLO & Others Cash & Cash Equivalent Foresight Fund - SP MMI, Deposits, CBLO & Others Trep-02 May 2023 Cash & Cash Equivalent Foresight Fund - FP Government Securities O% STRIPS GOI 2051(MD 15/12/2025) 0% STRIPS GOI 2033(MD 10/11/2023) 0% STRIPS GOI 2036(MD 07/06/2024) 0% STRIPS GOI 2036(MD 07/06/2023) 0% STRIPS GOI 2033(MD 10/05/2023) 0% STRIPS GOI 2031(MD 15/06/2025) 0% STRIPS GOI 2040(MD 02/07/2025) 0% STRIPS GOI 2040(MD 02/07/2025) 0% STRIPS GOI 2040(MD 02/07/2025) 0% STRIPS GOI 2041 (MD 12/06/2023)	2.15 97.85 97.73 0.12 100.00 100.00 99.22 0.78 55.14 8.74 5.50 5.17 4.84 4.68 4.52 3.79 3.47 3.15 3.03 2.85
8.49% NTPC Ltd Bonus NCD Part Redemption MD (25/03/2025) (Fv MMI, Deposits, CBLO & Others Trep-02 May 2023 Cash & Cash Equivalent Titanium 1 Fund MMI, Deposits, CBLO & Others Cash & Cash Equivalent Foresight Fund - SP MMI, Deposits, CBLO & Others Trep-02 May 2023 Cash & Cash Equivalent Foresight Fund - FP Government Securities 0% STRIPS G0I 2051(MD 15/12/2025) 0% STRIPS G0I 2051(MD 15/12/2025) 0% STRIPS G0I 2033(MD 10/11/2023) 0% STRIPS G0I 2036(MD 07/06/2023) 0% STRIPS G0I 2036(MD 02/07/2025) 0% STRIPS G0I 2040(MD 02/07/2025) 0% STRIPS G0I 2041 (MD 12/12/2023)	2.15 97.85 97.73 0.12 100.00 100.00 99.22 0.78 55.14 8.74 5.50 5.17 4.84 4.58 4.52 3.79 3.47 3.15 3.03 2.85 2.75
8.49% NTPC Ltd Bonus NCD Part Redemption MD (25/03/2025) (Fv MMI, Deposits, CBLO & Others Trep-02 May 2023 Cash & Cash Equivalent Titanium 1 Fund MMI, Deposits, CBLO & Others Cash & Cash Equivalent Foresight Fund - SP MMI, Deposits, CBLO & Others Trep-02 May 2023 Cash & Cash Equivalent Foresight Fund - FP Government Securities O% STRIPS G0I 2051 (MD 15/12/2025) 0% STRIPS G0I 2051 (MD 15/12/2025) 0% STRIPS G0I 2033 (MD 10/11/2023) 0% STRIPS G0I 2036 (MD 07/12/2023) 0% STRIPS G0I 2036 (MD 07/12/2023) 0% STRIPS G0I 2033 (MD 10/05/2023) 0% STRIPS G0I 2033 (MD 10/05/2023) 0% STRIPS G0I 2031 (MD 15/06/2025) 0% STRIPS G0I 2040 (MD 02/07/2023) 0% STRIPS G0I 2040 (MD 02/07/2023) 0% STRIPS G0I 2040 (MD 02/07/2023) 0% STRIPS G0I 2041 (MD 12/06/2024) 0% STRIPS G0I 2041 (MD 12/06/2024)	2.15 97.85 97.73 0.12 100.00 100.00 99.22 0.78 55.14 8.74 5.50 5.17 4.84 4.65 5.17 4.84 4.65 3.79 3.47 3.15 3.03 2.85 2.75 2.66
8.49% NTPC Ltd Bonus NCD Part Redemption MD (25/03/2025) (Fv MMI, Deposits, CBLO & Others Trep-02 May 2023 Cash & Cash Equivalent Titanium 1 Fund MMI, Deposits, CBLO & Others Cash & Cash Equivalent Foresight Fund - SP MMI, Deposits, CBLO & Others Trep-02 May 2023 Cash & Cash Equivalent Foresight Fund - FP Government Securities 0% STRIPS G0I 2051(MD 15/12/2025) 0% STRIPS G0I 2051(MD 15/12/2025) 0% STRIPS G0I 2033(MD 10/11/2023) 0% STRIPS G0I 2036(MD 07/06/2023) 0% STRIPS G0I 2036(MD 02/07/2025) 0% STRIPS G0I 2040(MD 02/07/2025) 0% STRIPS G0I 2041 (MD 12/12/2023)	2.15 97.85 97.73 0.12 100.00 100.00 99.22 0.78 55.14 8.74 5.50 5.17 4.84 4.66 4.52 3.79 3.47 3.15 3.03 2.85 2.75 2.66 0.01
8.49% NTPC Ltd Bonus NCD Part Redemption MD (25/03/2025) (Fv MMI, Deposits, CBLO & Others Trep-02 May 2023 Cash & Cash Equivalent Titanium 1 Fund MMI, Deposits, CBLO & Others Cash & Cash Equivalent Foresight Fund - SP MMI, Deposits, CBLO & Others Trep-02 May 2023 Cash & Cash Equivalent Foresight Fund - FP Government Securities O% STRIPS G0I 2051 (MD 15/12/2025) O% STRIPS G0I 2051 (MD 15/12/2025) O% STRIPS G0I 2033 (MD 10/11/2023) O% STRIPS G0I 2036 (MD 07/12/2023) O% STRIPS G0I 2036 (MD 07/12/2023) O% STRIPS G0I 2033 (MD 10/05/2023) O% STRIPS G0I 2033 (MD 10/05/2023) O% STRIPS G0I 2031 (MD 15/06/2025) O% STRIPS G0I 2031 (MD 12/06/2023) O% STRIPS G0I 2031 (MD 12/06/2023) O% STRIPS G0I 2040 (MD 02/07/2023) O% STRIPS G0I 2041 (MD 12/06/2024) O% STRIPS G0I 2041 (MD 12/06/2023)	2.15 97.85 97.73 0.12 100.00 100.00 99.22 0.78 55.14 8.74 5.50 5.17 4.84 4.65 5.17 4.84 4.65 3.79 3.47 3.15 3.03 2.85 2.75 2.66
8.49% NTPC Ltd Bonus NCD Part Redemption MD (25/03/2025) (Fv MMI, Deposits, CBL0 & Others Trep-02 May 2023 Cash & Cash Equivalent Titanium 1 Fund MMI, Deposits, CBL0 & Others Cash & Cash Equivalent MMI, Deposits, CBL0 & Others Cash & Cash Equivalent Foresight Fund - SP MMI, Deposits, CBL0 & Others Trep-02 May 2023 Cash & Cash Equivalent Foresight Fund - FP Government Securities 0% STRIPS GOI 2051(MD 15/12/2025) 0% STRIPS GOI 2033(MD 10/11/2023) O% STRIPS GOI 2033(MD 10/11/2023) O% STRIPS GOI 2036(MD 07/06/2024) O% STRIPS GOI 2036(MD 07/06/2023) O% STRIPS GOI 2033(MD 10/15/2023) O% STRIPS GOI 2031(MD 15/06/2023) O% STRIPS GOI 2031(MD 10/05/2023) O% STRIPS GOI 2040(MD 02/07/2023) O% STRIPS GOI 2040(MD 02/07/2023) O% STRIPS GOI 2040(MD 02/07/2023) O% STRIPS GOI 2041 (MD 12/06/2023)	2.15 97.85 97.73 0.12 100.00 100.00 99.22 0.78 55.14 8.74 5.50 5.17 4.87 4.88 4.52 3.79 3.47 3.15 3.03 2.85 2.75 2.66 0.01 34.08
8.49% NTPC Ltd Bonus NCD Part Redemption MD (25/03/2025) (Fv MMI, Deposits, CBL0 & Others Trep-02 May 2023 Cash & Cash Equivalent Trep-02 May 2023 Cash & Cash Equivalent MMI, Deposits, CBL0 & Others Cash & Cash Equivalent Foresight Fund - SP MMI, Deposits, CBL0 & Others Trep-02 May 2023 Cash & Cash Equivalent Foresight Fund - FP Government Securities O% STRIPS GOI 2051(MD 15/12/2025) O% STRIPS GOI 2033(MD 10/11/2023) O% STRIPS GOI 2033(MD 10/11/2023) O% STRIPS GOI 2036(MD 07/06/2023) O% STRIPS GOI 2040(MD 02/07/2025) O% STRIPS GOI 2040(MD 02/07/2025) O% STRIPS GOI 2041 (MD 12/06/2023) O% STRIPS GOI 2041 (MD 12/06/2023)	2.15 97.85 97.73 0.12 100.00 100.00 99.22 0.78 55.14 8.74 5.50 5.17 4.84 4.66 4.52 3.79 3.47 3.15 3.03 2.85 2.75 2.66 0.01 34.08 6.62
8.49% NTPC Ltd Bonus NCD Part Redemption MD (25/03/2025) (Fv MMI, Deposits, CBLO & Others Trep-02 May 2023 Cash & Cash Equivalent Titanium 1 Fund MMI, Deposits, CBLO & Others Cash & Cash Equivalent Cash & Cash Equivalent Covernment Securities O% STRIPS GOI 2051 (MD 15/12/2025) O% STRIPS GOI 2051 (MD 15/12/2025) O% STRIPS GOI 2033 (MD 10/11/2023) O% STRIPS GOI 2036 (MD 07/12/2023) O% STRIPS GOI 2030 (MD 10/05/2023) O% STRIPS GOI 2031 (MD 15/06/2025) O% STRIPS GOI 2040 (MD 02/07/2023) O% STRIPS GOI 2040 (MD 02/07/2023) O% STRIPS GOI 2040 (MD 02/07/2023) O% STRIPS GOI 2041 (MD 12/06/2024) Corporate Debt 9.30% L&T Infra Debt Fund NCD Opt:2 (MD 26/06/2024) 5.45% NTPC Ltd NCD (MD 15/10/2025)	2.15 97.85 97.73 0.12 100.00 100.00 99.22 0.78 55.14 8.74 5.50 5.17 4.87 4.88 4.52 3.79 3.47 3.15 3.03 2.85 2.75 2.66 0.01 34.08
8.49% NTPC Ltd Bonus NCD Part Redemption MD (25/03/2025) (Fv MMI, Deposits, CBLO & Others Trep-02 May 2023 Cash & Cash Equivalent Titanium 1 Fund MMI, Deposits, CBLO & Others Cash & Cash Equivalent Cash & Cash Equivalent Cash & Cash Equivalent MMI, Deposits, CBLO & Others Trep-02 May 2023 Cash & Cash Equivalent Foresight Fund - SP MMI, Deposits, CBLO & Others Trep-02 May 2023 Cash & Cash Equivalent Covernment Securities O% STRIPS GOI 2051(MD 15/12/2025) 0% STRIPS GOI 2051(MD 15/12/2023) 0% STRIPS GOI 2036(MD 07/16/2023) 0% STRIPS GOI 2036(MD 07/16/2023) 0% STRIPS GOI 2036(MD 07/12/2023) 0% STRIPS GOI 2036(MD 02/07/2023) 0% STRIPS GOI 2040(MD 02/07/2023) 0% STRIPS GOI 2041(MD 12/06/2024) 0% STRIPS GOI 2041(MD 12/12/2023) 0% STRIPS GOI 2041 (MD 12/12/2023) 0% STRIPS GOI 2041 (MD 12/16/2024) 7.16% GOI 2023 (MD 20/05/2023) 0% STRIPS GOI 2041 (MD 12/16/2024) 7.16% GOI 2023 (MD 20/05/2023) 7.38% Cholamandalam Invt And Fin Co Ltd NCD	2.15 97.85 97.73 0.12 100.00 100.00 99.22 0.78 55.14 8.74 5.50 5.17 4.84 4.66 4.52 3.79 3.47 3.15 3.03 2.85 2.75 2.66 0.01 34.08 6.62
8.49% NTPC Ltd Bonus NCD Part Redemption MD (25/03/2025) (Fv MMI, Deposits, CBL0 & Others Trep-02 May 2023 Cash & Cash Equivalent Titanium 1 Fund MMI, Deposits, CBL0 & Others Cash & Cash Equivalent Cash & Cash Equivalent MMI, Deposits, CBL0 & Others Trep-02 May 2023 Cash & Cash Equivalent Foresight Fund - SP MMI, Deposits, CBL0 & Others Trep-02 May 2023 Cash & Cash Equivalent Government Securities O% STRIPS GOI 2051 (MD 15/12/2025) 0% STRIPS GOI 2051 (MD 15/12/2025) 0% STRIPS GOI 2033 (MD 10/11/2023) 0% STRIPS GOI 2033 (MD 10/11/2023) 0% STRIPS GOI 2036 (MD 07/06/2024) 0% STRIPS GOI 2036 (MD 07/06/2023) 0% STRIPS GOI 2036 (MD 07/06/2023) 0% STRIPS GOI 2033 (MD 10/05/2023) 0% STRIPS GOI 2031 (MD 12/06/2023) 0% STRIPS GOI 2031 (MD 12/06/2023) 0% STRIPS GOI 2040 (MD 12/07/2025) 0% STRIPS GOI 2040 (MD 12/20/2023) 0% STRIPS GOI 2040 (MD 12/20/2023)	2.15 97.85 97.73 0.12 100.00 100.00 99.22 0.78 55.14 55.14 5.50 5.17 4.84 4.68 4.52 3.79 3.47 3.15 3.03 2.85 2.75 2.66 0.01 34.08 6.62 4.97 4.85
8.49% NTPC Ltd Bonus NCD Part Redemption MD (25/03/2025) (Fv MMI, Deposits, CBLO & Others Trep-02 May 2023 Cash & Cash Equivalent Titanium 1 Fund MMI, Deposits, CBLO & Others Cash & Cash Equivalent Cash & Cash Equivalent Cash & Cash Equivalent MMI, Deposits, CBLO & Others Trep-02 May 2023 Cash & Cash Equivalent Foresight Fund - SP MMI, Deposits, CBLO & Others Trep-02 May 2023 Cash & Cash Equivalent Covernment Securities O% STRIPS GOI 2051(MD 15/12/2025) 0% STRIPS GOI 2051(MD 15/12/2023) 0% STRIPS GOI 2036(MD 07/16/2023) 0% STRIPS GOI 2036(MD 07/16/2023) 0% STRIPS GOI 2036(MD 07/12/2023) 0% STRIPS GOI 2036(MD 02/07/2023) 0% STRIPS GOI 2040(MD 02/07/2023) 0% STRIPS GOI 2041(MD 12/06/2024) 0% STRIPS GOI 2041(MD 12/12/2023) 0% STRIPS GOI 2041 (MD 12/12/2023) 0% STRIPS GOI 2041 (MD 12/16/2024) 7.16% GOI 2023 (MD 20/05/2023) 0% STRIPS GOI 2041 (MD 12/16/2024) 7.16% GOI 2023 (MD 20/05/2023) 7.38% Cholamandalam Invt And Fin Co Ltd NCD	2.15 97.85 97.73 0.12 100.00 100.00 99.22 0.78 55.14 8.74 5.50 5.17 4.84 4.68 4.52 3.79 3.47 3.15 3.03 2.85 2.75 2.666 0.01 34.08 6.62 4.97

FIGURES	in percent	ragel	U/n 1
I Igui co			/0/
•			

4.96% LIC Housing Finance Ltd NCD (MD 14/09/2023)	3.53
9.18% Nuclear Power Corporation Of India Limited (A)	2.00
(MD 23/	2.68
8.40% Power Grid Corporation NCD (MD 27/05/2023) [E]	1.56
Tata Ind Ltd. Zero Coupon (6.69% XIRR) NCD	1.48
(MD 16/01/2026) 7.00% India Infradebt Ltd NCD (MD 12/11/2025)	1.22
9.37% Power Finance Corporation Ltd NCD	
(MD 19/08/2024)	0.93
7.33% LIC Housing Finance Ltd NCD (MD 12/02/2025)	0.65
5.72% LIC Housing Finance Ltd NCD (MD 22/02/2024)	0.64
8.49% L&T Infra Debt Fund Ltd NCD (MD 28/01/2025)	0.50
8.49% NTPC Ltd Bonus NCD Part Redemption	0.46
MD (25/03/2025) (FV)	
MMI, Deposits, CBL0 & Others	10.79
Trep-02 May 2023	9.22
Cash & Cash Equivalent	1.57
Pension Nourish Fund	
Government Securities	39.39
7.26% GOI 2032 (MD 22/08/2032)	12.37
6.99% GOI 2051 (MD 15/12/2051)	12.57
6.54% GOI 2032 (MD 17/01/2032)	7.86
7.54% GOI 2036 (MD 23/05/2036)	4.20
8.30% GOI 2040 (MD 02/07/2040)	3.02
7.40% GOI 2062 (MD 19/09/2062)	1.39
Corporate Debt	39.7
5.75% Sundaram Finance Ltd. NCD (MD 07/05/2024)	9.40
7.13% LIC Housing Finance Ltd NCD (MD 28/11/2031)	9.34
8.22% NABARD GOI NCD Pmayg-Pb-2 (MD 13/12/2028)	4.27
8.30% IRFC NCD (MD 25/03/2029) 8.70% Power Finance Corporation Ltd. NCD	4.26
(MD 14/05/2025)	4.19
	2.70
7.68% Power Finance Corporation Ltd (MD 15/07/2030)	
7.68% Power Finance Corporation Ltd (MD 15/07/2030) Sr 201	2.76
7.68% Power Finance Corporation Ltd (MD 15/07/2030) Sr 201 10.70% IRFC NCD (MD 11/09/2023)	2.76
7.68% Power Finance Corporation Ltd (MD 15/07/2030) Sr 201	2.76 2.72
7.68% Power Finance Corporation Ltd (MD 15/07/2030) Sr 201 10.70% IRFC NCD (MD 11/09/2023) 7.44% Power Finance Corpn. Ltd. NCD (MD 11/06/2027)	2.76
7.68% Power Finance Corporation Ltd (MD 15/07/2030) Sr 201 10.70% IRFC NCD (MD 11/09/2023) 7.44% Power Finance Corpn. Ltd. NCD (MD 11/06/2027) 8.49% NTPC Ltd Bonus NCD Part Redemption MD (25/03/2025) (Fv)	2.76 2.72
7.68% Power Finance Corporation Ltd (MD 15/07/2030) Sr 201 10.70% IRFC NCD (MD 11/09/2023) 7.44% Power Finance Corpn. Ltd. NCD (MD 11/06/2027) 8.49% NTPC Ltd Bonus NCD Part Redemption	2.76 2.72 0.01
7.68% Power Finance Corporation Ltd (MD 15/07/2030) Sr 201 10.70% IRFC NCD (MD 11/09/2023) 7.44% Power Finance Corpn. Ltd. NCD (MD 11/06/2027) 8.49% NTPC Ltd Bonus NCD Part Redemption MD (25/03/2025) (Fv) Equity	2.76 2.72 0.01 9.91 1.00 0.90
7.68% Power Finance Corporation Ltd (MD 15/07/2030) Sr 201 10.70% IRFC NCD (MD 11/09/2023) 7.44% Power Finance Corpn. Ltd. NCD (MD 11/06/2027) 8.49% NTPC Ltd Bonus NCD Part Redemption MD (25/03/2025) (Fv) Equity Reliance Industries Limited HDFC Bank Limited ICICI Bank Limited	2.76 2.72 0.01 9.91 1.00 0.90 0.80
7.68% Power Finance Corporation Ltd (MD 15/07/2030) Sr 201 10.70% IRFC NCD (MD 11/09/2023) 7.44% Power Finance Corpn. Ltd. NCD (MD 11/06/2027) 8.49% NTPC Ltd Bonus NCD Part Redemption MD (25/03/2025) (Fv) Equity Reliance Industries Limited HDFC Bank Limited ICICI Bank Limited Infosys Limited	2.76 2.72 0.01 9.91 1.00 0.90 0.80 0.56
7.68% Power Finance Corporation Ltd (MD 15/07/2030) Sr 201 10.70% IRFC NCD (MD 11/09/2023) 7.44% Power Finance Corpn. Ltd. NCD (MD 11/06/2027) 8.49% NTPC Ltd Bonus NCD Part Redemption MD (25/03/2025) (Fv) Equity Reliance Industries Limited HDFC Bank Limited Infosys Limited Housing Development Finance Corporation	2.76 2.72 0.01 1.00 0.90 0.80 0.56 0.45
7.68% Power Finance Corporation Ltd (MD 15/07/2030) Sr 201 10.70% IRFC NCD (MD 11/09/2023) 7.44% Power Finance Corpn. Ltd. NCD (MD 11/06/2027) 8.49% NTPC Ltd Bonus NCD Part Redemption MD (25/03/2025) (Fv) Equity Reliance Industries Limited HDFC Bank Limited ICICI Bank Limited Infosys Limited Housing Development Finance Corporation ITC Limited	2.76 2.72 0.01 9.91 1.00 0.90 0.80 0.56
7.68% Power Finance Corporation Ltd (MD 15/07/2030) Sr 201 10.70% IRFC NCD (MD 11/09/2023) 7.44% Power Finance Corpn. Ltd. NCD (MD 11/06/2027) 8.49% NTPC Ltd Bonus NCD Part Redemption MD (25/03/2025) (Fv) Equity Reliance Industries Limited HDFC Bank Limited Infosys Limited Housing Development Finance Corporation	2.76 2.72 0.01 1.00 0.90 0.80 0.56 0.45 0.38
7.68% Power Finance Corporation Ltd (MD 15/07/2030) Sr 201 10.70% IRFC NCD (MD 11/09/2023) 7.44% Power Finance Corpn. Ltd. NCD (MD 11/06/2027) 8.49% NTPC Ltd Bonus NCD Part Redemption MD (25/03/2025) (Fv) Equity Reliance Industries Limited HDFC Bank Limited ICICI Bank Limited ICICI Bank Limited Infosys Limited Housing Development Finance Corporation ITC Limited Tata Consultancy Services Limited Kotak Mahindra Bank Limited Larsen And Toubro Limited	2.76 2.72 0.01 1.00 0.90 0.80 0.56 0.45 0.38 0.36
7.68% Power Finance Corporation Ltd (MD 15/07/2030) Sr 201 10.70% IRFC NCD (MD 11/09/2023) 7.44% Power Finance Corpn. Ltd. NCD (MD 11/06/2027) 8.49% NTPC Ltd Bonus NCD Part Redemption MD (25/03/2025) (Fv) Equity Reliance Industries Limited HDFC Bank Limited IICICI Bank Limited IICICI Bank Limited Housing Development Finance Corporation ITC Limited Tata Consultancy Services Limited Kotak Mahindra Bank Limited Larsen And Toubro Limited State Bank Of India	2.76 2.72 0.01 1.00 0.90 0.80 0.56 0.45 0.38 0.36 0.32 0.31 0.30
7.68% Power Finance Corporation Ltd (MD 15/07/2030) Sr 201 10.70% IRFC NCD (MD 11/09/2023) 7.44% Power Finance Corpn. Ltd. NCD (MD 11/06/2027) 8.49% NTPC Ltd Bonus NCD Part Redemption MD (25/03/2025) (Fv) Equity Reliance Industries Limited HDFC Bank Limited ICICI Bank Limited ICICI Bank Limited Housing Development Finance Corporation ITC Limited Tata Consultancy Services Limited Kotak Mahindra Bank Limited Larsen And Toubro Limited State Bank Of India Axis Bank Limited	2.76 2.72 0.01 1.00 0.90 0.80 0.56 0.36 0.36 0.38 0.36 0.32 0.31 0.30 0.29
7.68% Power Finance Corporation Ltd (MD 15/07/2030) Sr 201 10.70% IRFC NCD (MD 11/09/2023) 7.44% Power Finance Corpn. Ltd. NCD (MD 11/06/2027) 8.49% NTPC Ltd Bonus NCD Part Redemption MD (25/03/2025) (Fv) Equity Reliance Industries Limited HDFC Bank Limited Infosys Limited Infosys Limited Infosys Limited Infosys Limited Infosys Limited Tata Consultancy Services Limited Kotak Mahindra Bank Limited Larsen And Toubro Limited State Bank Of India Axis Bank Limited Hindustan Unilever Limited	2.76 2.72 0.01 1.00 0.90 0.56 0.45 0.38 0.36 0.32 0.31 0.30 0.29 0.24
7.68% Power Finance Corporation Ltd (MD 15/07/2030) Sr 201 10.70% IRFC NCD (MD 11/09/2023) 7.44% Power Finance Corpn. Ltd. NCD (MD 11/06/2027) 8.49% NTPC Ltd Bonus NCD Part Redemption MD (25/03/2025) (Fv) Equity Reliance Industries Limited HDFC Bank Limited IfCL Bank Limited Infosys Limited Infosys Limited Housing Development Finance Corporation ITC Limited Tata Consultancy Services Limited Kotak Mahindra Bank Limited Larsen And Toubro Limited State Bank Of India Axis Bank Limited Hindustan Unilever Limited Bharti Airtel Limited	2.76 2.72 0.01 1.00 0.90 0.80 0.56 0.45 0.38 0.36 0.32 0.31 0.30 0.29 0.24
7.68% Power Finance Corporation Ltd (MD 15/07/2030) Sr 201 10.70% IRFC NCD (MD 11/09/2023) 7.44% Power Finance Corpn. Ltd. NCD (MD 11/06/2027) 8.49% NTPC Ltd Bonus NCD Part Redemption MD (25/03/2025) (Fv) Equity Reliance Industries Limited HDFC Bank Limited Infosys Limited Infosys Limited Infosys Limited Infosys Limited Infosys Limited Tata Consultancy Services Limited Kotak Mahindra Bank Limited Larsen And Toubro Limited State Bank Of India Axis Bank Limited Hindustan Unilever Limited	2.76 2.72 0.01 1.00 0.90 0.56 0.45 0.38 0.36 0.32 0.31 0.30 0.29 0.24
7.68% Power Finance Corporation Ltd (MD 15/07/2030) Sr 201 10.70% IRFC NCD (MD 11/09/2023) 7.44% Power Finance Corpn. Ltd. NCD (MD 11/06/2027) 8.49% NTPC Ltd Bonus NCD Part Redemption MD (25/03/2025) (Fv) Equity Reliance Industries Limited HDFC Bank Limited ICICI Bank Limited ICICI Bank Limited ICICI Bank Limited Housing Development Finance Corporation ITC Limited Tata Consultancy Services Limited Kotak Mahindra Bank Limited Larsen And Toubro Limited State Bank Of India Axis Bank Limited Hindustan Unilever Limited Bharti Airtel Limited Bajaj Finance Limited Asian Paints Limited	2.76 2.72 0.01 1.00 0.90 0.80 0.56 0.35 0.38 0.36 0.32 0.31 0.31 0.29 0.24 0.22 0.17
7.68% Power Finance Corporation Ltd (MD 15/07/2030) Sr 201 10.70% IRFC NCD (MD 11/09/2023) 7.44% Power Finance Corpn. Ltd. NCD (MD 11/06/2027) 8.49% NTPC Ltd Bonus NCD Part Redemption MD (25/03/2025) (Fv) Equity Reliance Industries Limited HDFC Bank Limited ICICI Bank Limited ICICI Bank Limited Infosys Limited Housing Development Finance Corporation ITC Limited Tata Consultancy Services Limited Kotak Mahindra Bank Limited Larsen And Toubro Limited State Bank Of India Axis Bank Limited Hindustan Unilever Limited Bharti Airtel Limited Bharti Airtel Limited Maruti Suzuki India Limited Asian Paints Limited Sun Pharmaceuticals Industries Limited	2.76 2.72 0.01 1.00 0.90 0.56 0.45 0.38 0.36 0.32 0.31 0.30 0.29 0.24 0.22 0.17 0.16 0.15 0.13
7.68% Power Finance Corporation Ltd (MD 15/07/2030) Sr 201 10.70% IRFC NCD (MD 11/09/2023) 7.44% Power Finance Corpn. Ltd. NCD (MD 11/06/2027) 8.49% NTPC Ltd Bonus NCD Part Redemption MD (25/03/2025) (Fv) Equity Reliance Industries Limited HDFC Bank Limited ICICI Bank Limited Infosys Limited Housing Development Finance Corporation ITC Limited Tata Consultancy Services Limited Kotak Mahindra Bank Limited Larsen And Toubro Limited State Bank Of India Axis Bank Limited Hindustan Unilever Limited Bharti Airtel Limited Bharti Airtel Limited Sun Pharmaceuticals Industries Limited Sun Pharmaceuticals Industries Limited Tata Motors Limited	2.76 2.72 0.01 1.00 0.90 0.80 0.45 0.38 0.36 0.32 0.31 0.30 0.29 0.24 0.22 0.17 0.16 0.15 0.13 0.13
7.68% Power Finance Corporation Ltd (MD 15/07/2030) Sr 201 10.70% IRFC NCD (MD 11/09/2023) 7.44% Power Finance Corpn. Ltd. NCD (MD 11/06/2027) 8.49% NTPC Ltd Bonus NCD Part Redemption MD (25/03/2025) (Fv) Equity Reliance Industries Limited HDFC Bank Limited IfCC Bank Limited IfC Limited Tata Consultancy Services Limited State Bank Of India Axis Bank Limited Hindustan Unilever Limited Bharti Airtel Limited Bharti Airtel Limited Bharti Suzuki India Limited Asian Paints Limited Sun Pharmaceuticals Industries Limited Ultratech Cement Limited	2.76 2.72 0.01 9.91 1.00 0.90 0.80 0.45 0.38 0.36 0.32 0.31 0.30 0.29 0.24 0.22 0.17 0.16 0.13 0.13 0.13
7.68% Power Finance Corporation Ltd (MD 15/07/2030) Sr 201 10.70% IRFC NCD (MD 11/09/2023) 7.44% Power Finance Corpn. Ltd. NCD (MD 11/06/2027) 8.49% NTPC Ltd Bonus NCD Part Redemption MD (25/03/2025) (Fv) Equity Reliance Industries Limited HDFC Bank Limited Infosys Limited Infosys Limited Infosys Limited Infosys Limited Infosys Limited Infosys Limited Infosys Limited Tata Consultancy Services Limited Kotak Mahindra Bank Limited Larsen And Toubro Limited State Bank Of India Axis Bank Limited Bharti Airtel Limited Bharti Airtel Limited Bharti Airtel Limited Bharti Airtel Limited Sun Pharmaceuticals Industries Limited Sun Pharmaceuticals Industries Limited Itrate Orsent Limited Vultratech Cement Limited	2.76 2.72 0.01 9.91 1.00 0.90 0.80 0.56 0.38 0.36 0.32 0.31 0.30 0.24 0.22 0.17 0.16 0.15 0.13 0.13 0.11 0.11
7.68% Power Finance Corporation Ltd (MD 15/07/2030) Sr 201 10.70% IRFC NCD (MD 11/09/2023) 7.44% Power Finance Corpn. Ltd. NCD (MD 11/06/2027) 8.49% NTPC Ltd Bonus NCD Part Redemption MD (25/03/2025) (Fv) Equity Reliance Industries Limited HDFC Bank Limited ICICI Bank Limited ICICI Bank Limited Housing Development Finance Corporation ITC Limited Tata Consultancy Services Limited Kotak Mahindra Bank Limited Larsen And Toubro Limited State Bank Of India Axis Bank Limited Hindustan Unilever Limited Bharti Airtel Limited Bharti Airtel Limited Maruti Suzuki India Limited Asian Paints Limited Sun Pharmaceuticals Industries Limited Tata Steel Limited NTPC Limited NTPC Limited	2.76 2.72 0.01 1.00 0.90 0.80 0.32 0.31 0.32 0.33 0.30 0.32 0.31 0.30 0.24 0.22 0.17 0.16 0.15 0.13 0.11 0.11
7.68% Power Finance Corporation Ltd (MD 15/07/2030) Sr 201 10.70% IRFC NCD (MD 11/09/2023) 7.44% Power Finance Corpn. Ltd. NCD (MD 11/06/2027) 8.49% NTPC Ltd Bonus NCD Part Redemption MD (25/03/2025) (Fv) Equity Reliance Industries Limited HDFC Bank Limited ICIC Bank Limited ICIC Bank Limited Infosys Limited Infosys Limited Housing Development Finance Corporation ITC Limited Tata Consultancy Services Limited Kotak Mahindra Bank Limited Larsen And Toubro Limited State Bank Of India Axis Bank Limited Hindustan Unilever Limited Bharti Airtel Limited Bharti Airtel Limited Bharti Airtel Limited Sun Pharmaceuticals Industries Limited Sun Pharmaceuticals Industries Limited Ultratech Cement Limited Tata Steel Limited	2.76 2.72 0.01 9.91 1.00 0.90 0.80 0.56 0.38 0.36 0.32 0.31 0.30 0.24 0.22 0.17 0.16 0.15 0.13 0.13 0.11 0.11
7.68% Power Finance Corporation Ltd (MD 15/07/2030) Sr 201 10.70% IRFC NCD (MD 11/09/2023) 7.44% Power Finance Corpn. Ltd. NCD (MD 11/06/2027) 8.49% NTPC Ltd Bonus NCD Part Redemption MD (25/03/2025) (Fv) Equity Reliance Industries Limited HDFC Bank Limited ICIC Bank Limited ICIC Bank Limited Infosys Limited Infosys Limited Housing Development Finance Corporation ITC Limited Tata Consultancy Services Limited Kotak Mahindra Bank Limited Larsen And Toubro Limited State Bank Of India Axis Bank Limited Hindustan Unilever Limited Bajaj Finance Limited Bajaj Finance Limited Saian Paints Limited Sun Pharmaceuticals Industries Limited Tata Atotors Limited Tata Steel Limited NTPC Limited NTPC Limited NTPC Limited NTPC Limited Maindra And Mahindra Limited	2.76 2.72 0.01 1.00 0.90 0.80 0.45 0.38 0.36 0.32 0.31 0.30 0.29 0.24 0.22 0.17 0.16 0.15 0.13 0.13 0.11 0.11 0.11 0.10
7.68% Power Finance Corporation Ltd (MD 15/07/2030) Sr 201 10.70% IRFC NCD (MD 11/09/2023) 7.44% Power Finance Corpn. Ltd. NCD (MD 11/06/2027) 8.49% NTPC Ltd Bonus NCD Part Redemption MD (25/03/2025) (Fv) Equity Reliance Industries Limited HDFC Bank Limited IfCC Bank Limited IfCC Bank Limited Infosys Limited Housing Development Finance Corporation ITC Limited Tata Consultancy Services Limited Kotak Mahindra Bank Limited Larsen And Toubro Limited State Bank Of India Axis Bank Limited Hindustan Unilever Limited Bajaj Finance Limited Bajai Finance Limited Sun Pharmaceuticals Industries Limited Tata Ators Limited Itrate Corporation United Tata Steel Limited Maruti Suzuki India Limited Asian Paints Limited Tata Motors Limited Hindustan Unilever Limited Maruti Suzuki India Limited Tata Motors Limited HIT Technologies Limited Mahindra And Mahindra Limited Power Grid Corporation Of India Limited	2.76 2.72 0.01 1.00 0.90 0.80 0.45 0.38 0.36 0.32 0.31 0.30 0.29 0.24 0.22 0.17 0.16 0.13 0.13 0.13 0.11 0.11 0.110 0.100 0.10
7.68% Power Finance Corporation Ltd (MD 15/07/2030) Sr 201 10.70% IRFC NCD (MD 11/09/2023) 7.44% Power Finance Corpn. Ltd. NCD (MD 11/06/2027) 8.49% NTPC Ltd Bonus NCD Part Redemption MD (25/03/2025) (Fv) Equity Reliance Industries Limited HDFC Bank Limited IICCI Bank Limited IICCI Bank Limited Infosys Limited Housing Development Finance Corporation ITC Limited Tata Consultancy Services Limited Kotak Mahindra Bank Limited Larsen And Toubro Limited State Bank Of India Axis Bank Limited Hindustan Unilever Limited Bharti Airtel Limited Bharti Airtel Limited Maruti Suzuki India Limited Asian Paints Limited Sun Pharmaceuticals Industries Limited Tata Koters Limited Tata Steel Limited Tata Steel Limited Tata Steel Limited Tata Company Limited HCL Technologies Limited Power Grid Corporation Of India Limited IndusInd Bank Limited	2.76 2.72 0.01 9.91 1.00 0.90 0.80 0.56 0.38 0.36 0.32 0.31 0.30 0.24 0.22 0.17 0.16 0.15 0.13 0.13 0.13 0.11 0.11 0.11 0.10 0.10
7.68% Power Finance Corporation Ltd (MD 15/07/2030) Sr 201 10.70% IRFC NCD (MD 11/09/2023) 7.44% Power Finance Corpn. Ltd. NCD (MD 11/06/2027) 8.49% NTPC Ltd Bonus NCD Part Redemption MD (25/03/2025) (Fv) Equity Reliance Industries Limited HDFC Bank Limited ICICI Bank Limited ICICI Bank Limited Housing Development Finance Corporation ITC Limited Tata Consultancy Services Limited Kotak Mahindra Bank Limited Larsen And Toubro Limited State Bank Of India Axis Bank Limited Hindustan Unilever Limited Bharti Airtel Limited Bharti Airtel Limited Sun Pharmaceuticals Industries Limited Tata Steel Limited NTPC Limited Tata Steel Limited NTPC Limited	2.76 2.72 0.01 1.00 0.90 0.56 0.45 0.38 0.36 0.32 0.31 0.30 0.29 0.24 0.22 0.17 0.16 0.15 0.13 0.13 0.11 0.11 0.11 0.11 0.10 0.10
7.68% Power Finance Corporation Ltd (MD 15/07/2030) Sr 201 10.70% IRFC NCD (MD 11/09/2023) 7.44% Power Finance Corpn. Ltd. NCD (MD 11/06/2027) 8.49% NTPC Ltd Bonus NCD Part Redemption MD (25/03/2025) (Fv) Equity Reliance Industries Limited HDFC Bank Limited ICICI Bank Limited ICICI Bank Limited Infosys Limited Housing Development Finance Corporation ITC Limited Tata Consultancy Services Limited Kotak Mahindra Bank Limited Larsen And Toubro Limited State Bank Of India Axis Bank Limited Hindustan Unilever Limited Bharti Airtel Limited Bharti Airtel Limited Sun Pharmaceuticals Industries Limited Tata Steel Limited Ita Atotors Limited MUC Suzuk India Limited Tata Steel Limited NTPC Limited Titan Company Limited HCL Technologies Limited Mahindra And Mahindra Limited Power Grid Corporation Of India Limited Nestle India Limited Ambuja Cements Limited	2.76 2.72 0.01 1.00 0.90 0.80 0.38 0.38 0.36 0.32 0.31 0.30 0.29 0.24 0.22 0.17 0.15 0.13 0.13 0.13 0.11 0.11 0.11 0.10 0.10
7.68% Power Finance Corporation Ltd (MD 15/07/2030) Sr 201 10.70% IRFC NCD (MD 11/09/2023) 7.44% Power Finance Corpn. Ltd. NCD (MD 11/06/2027) 8.49% NTPC Ltd Bonus NCD Part Redemption MD (25/03/2025) (Fv) Equity Reliance Industries Limited HDFC Bank Limited ICICI Bank Limited ICICI Bank Limited Housing Development Finance Corporation ITC Limited Tata Consultancy Services Limited Kotak Mahindra Bank Limited Larsen And Toubro Limited State Bank Of India Axis Bank Limited Hindustan Unilever Limited Bharti Airtel Limited Bharti Airtel Limited Sun Pharmaceuticals Industries Limited Tata Steel Limited NTPC Limited Tata Steel Limited NTPC Limited	2.76 2.72 0.01 1.00 0.90 0.56 0.45 0.38 0.36 0.32 0.31 0.30 0.29 0.24 0.22 0.17 0.16 0.15 0.13 0.13 0.11 0.11 0.11 0.11 0.10 0.10
7.68% Power Finance Corporation Ltd (MD 15/07/2030) Sr 201 10.70% IRFC NCD (MD 11/09/2023) 7.44% Power Finance Corpn. Ltd. NCD (MD 11/06/2027) 8.49% NTPC Ltd Bonus NCD Part Redemption MD (25/03/2025) (Fv) Equity Reliance Industries Limited HDFC Bank Limited ICICI Bank Limited Infosys Limited Housing Development Finance Corporation ITC Limited Tata Consultancy Services Limited Kotak Mahindra Bank Limited Larsen And Toubro Limited State Bank Of India Axis Bank Limited Hindustan Unilever Limited Bajaj Finance Limited Sun Pharmaceuticals Industries Limited Sun Pharmaceuticals Industries Limited Tata Motors Limited Tata Steel Limited Maruti Suzuki India Limited Maruti Suzuki India Limited Sun Pharmaceuticals Industries Limited Tata Steel Limited MIPC Limited HICL Technologies Limited HADIANA And Mahindra Limited Mahindra And Mahindra Limited Ashindra And Mahindra Limited Amahindra And Mahindra Limited Amahindra And Mahindra Limited Ambuja Cements Limited Eicher Motors Limited	2.76 2.72 0.01 1.00 0.90 0.80 0.45 0.38 0.36 0.32 0.31 0.30 0.29 0.24 0.22 0.17 0.16 0.15 0.13 0.13 0.13 0.11 0.11 0.10 0.010 0.09 0.09 0.09 0.0
7.68% Power Finance Corporation Ltd (MD 15/07/2030) Sr 201 10.70% IRFC NCD (MD 11/09/2023) 7.44% Power Finance Corpn. Ltd. NCD (MD 11/06/2027) 8.49% NTPC Ltd Bonus NCD Part Redemption MD (25/03/2025) (Fv) Equity Reliance Industries Limited HDFC Bank Limited ICIC Bank Limited ICIC Bank Limited Infosys Limited Housing Development Finance Corporation ITC Limited Tata Consultancy Services Limited Kotak Mahindra Bank Limited Larsen And Toubro Limited State Bank Of India Axis Bank Limited Bajaj Finance Limited Bajaj Finance Limited Sun Pharmaceuticals Industries Limited Sun Pharmaceuticals Industries Limited Tata Steel Limited Naruti Suzuki India Limited Sun Pharmaceuticals Industries Limited Tata Steel Limited NTPC Limited Tata Steel Limited NTPC Limited NTPC Limited Mahindra And Mahindra Limited Mahindra And Mahindra Limited Nestle India Limited Nestle India Limited Nestle India Limited Nestle India Limited Nestle India Limited Ambuja Cements Limited Archean Chemicals Limited Archean Chemicals Limited	2.76 2.72 0.01 1.00 0.90 0.80 0.45 0.38 0.36 0.32 0.31 0.30 0.29 0.24 0.22 0.17 0.16 0.13 0.13 0.13 0.13 0.11 0.11 0.10 0.10
7.68% Power Finance Corporation Ltd (MD 15/07/2030) Sr 201 10.70% IRFC NCD (MD 11/09/2023) 7.44% Power Finance Corpn. Ltd. NCD (MD 11/06/2027) 8.49% NTPC Ltd Bonus NCD Part Redemption MD (25/03/2025) (Fv) Equity Reliance Industries Limited HDFC Bank Limited ICICI Bank Limited ICICI Bank Limited ICICI Bank Limited Infosys Limited Housing Development Finance Corporation ITC Limited Tata Consultancy Services Limited Kotak Mahindra Bank Limited Larsen And Toubro Limited Bharti Airtel Limited Bharti Airtel Limited Sun Pharmaceuticals Industries Limited Ultratech Cement Limited Ultratech Cement Limited Ita Steel Limited ITata Company Limited Ita Company Limited Rower Sciel Limited Ita Ambingra Limited Ita And Mahindra Limited Asian Paints Limited Ita Steel Limited Ita Ambingra Limited Ita Ambingra Limited And Limited Ita Company Limited And Limited Ita Ita Company Limited Ambingra Limited Ambingra Limited Ambingra Limited Ita Electronics Limited Ambingra Limited Ita And Mahindra Limited Ambingra Limited Ita Ambingra Limited Ita Steel Limited Ita Company Limited Ita Steel Limited Ita Company Limited Ita Company Limited Ita Steel Limited Ita Company Limited Ita Ita Electronics Limited Ita Ambingra Limited Ambingra Limited Ita Steel Limited Ita Steel Limited Ita Steel Limited Ita Company Limited Ita Company Limited Ita Company Limited Ita Company Limited Ita Step Ita	2.76 2.72 0.01 1.00 0.90 0.56 0.45 0.38 0.36 0.32 0.31 0.30 0.29 0.24 0.22 0.17 0.16 0.15 0.13 0.13 0.13 0.11 0.11 0.11 0.10 0.10
7.68% Power Finance Corporation Ltd (MD 15/07/2030) Sr 201 10.70% IRFC NCD (MD 11/09/2023) 7.44% Power Finance Corpn. Ltd. NCD (MD 11/06/2027) 8.49% NTPC Ltd Bonus NCD Part Redemption MD (25/03/2025) (Fv) Equity Reliance Industries Limited HDFC Bank Limited ICICI Bank Limited Infosys Limited Housing Development Finance Corporation ITC Limited Tata Consultancy Services Limited Kotak Mahindra Bank Limited Larsen And Toubro Limited State Bank Of India Axis Bank Limited Hindustan Unilever Limited Bharti Airtel Limited Bajaj Finance Limited Sun Pharmaceuticals Industries Limited Tata Soutient Maruti Suzuki India Limited Sun Pharmaceuticals Industries Limited Hata Kotors Limited HCL Technologies Limited Mahindra And Mahindra Limited Amindra And Mahindra Limited Ambuja Cements Limited Ambuja Cements Limited Archean Chemicals Limited Bhart Electronics Limited Binare Limited Archean Chemicals Limited Bhart Electronics Limited Bhart El	2.76 2.72 0.01 1.00 0.90 0.80 0.45 0.38 0.32 0.31 0.30 0.29 0.24 0.22 0.17 0.16 0.15 0.13 0.13 0.13 0.13 0.11 0.10 0.10 0.10
7.68% Power Finance Corporation Ltd (MD 15/07/2030) Sr 201 10.70% IRFC NCD (MD 11/09/2023) 7.44% Power Finance Corpn. Ltd. NCD (MD 11/06/2027) 8.49% NTPC Ltd Bonus NCD Part Redemption MD (25/03/2025) (Fv) Equity Reliance Industries Limited HDFC Bank Limited ICICI Bank Limited ICICI Bank Limited Housing Development Finance Corporation ITC Limited Tata Consultancy Services Limited Kotah Mahindra Bank Limited Larsen And Toubro Limited State Bank Of India Axis Bank Limited Hindustan Unilever Limited Bajai Finance Limited Sun Pharmaceuticals Industries Limited Tata Autors Limited Sun Pharmaceuticals Industries Limited Tata Notors Limited HTCL Eimited HICE Company Limited HCL Technologies Limited HCL Technologies Limited HAbindra And Mahindra Limited Ausind Bank Limited HCL Technologies Limited HOL Technologies Li	2.76 2.72 0.01 9.91 1.00 0.90 0.80 0.56 0.38 0.36 0.32 0.31 0.30 0.29 0.24 0.22 0.17 0.16 0.15 0.13 0.13 0.13 0.11 0.11 0.10 0.10 0.09 0.09 0.09 0.09 0.09 0.09 0.09 0.09 0.09 0.00 0.09 0.00
7.68% Power Finance Corporation Ltd (MD 15/07/2030) Sr 201 10.70% IRFC NCD (MD 11/09/2023) 7.44% Power Finance Corpn. Ltd. NCD (MD 11/06/2027) 8.49% NTPC Ltd Bonus NCD Part Redemption MD (25/03/2025) (Fv) Equity Reliance Industries Limited HDFC Bank Limited ICICI Bank Limited Infosys Limited Housing Development Finance Corporation ITC Limited Tata Consultancy Services Limited Kotak Mahindra Bank Limited Larsen And Toubro Limited State Bank Of India Axis Bank Limited Hindustan Unilever Limited Bharti Airtel Limited Bajaj Finance Limited Sun Pharmaceuticals Industries Limited Tata Soutient Maruti Suzuki India Limited Sun Pharmaceuticals Industries Limited Hata Kotors Limited HCL Technologies Limited Mahindra And Mahindra Limited Amindra And Mahindra Limited Ambuja Cements Limited Ambuja Cements Limited Archean Chemicals Limited Bhart Electronics Limited Binare Limited Archean Chemicals Limited Bhart Electronics Limited Bhart El	2.76 2.72 0.01 1.00 0.90 0.80 0.45 0.38 0.32 0.31 0.30 0.29 0.24 0.22 0.17 0.16 0.15 0.13 0.13 0.13 0.13 0.11 0.10 0.10 0.10

Bajaj Electricals Limited	0.06
Hindalco Industries Limited	0.06
JSW Steels Limited	0.06
Oil And Natural Gas Corporation Limited	0.06
Apollo Hospitals Enterprise Limited	0.06
Zee Entertainment Enterprises Limited	0.05
Wipro Limited	0.05
Tata Consumer Products Ltd	0.05
Ashok Leyland Limited FV 1	0.05
Glaxosmithkline Pharmaceuticals Limited	0.05
UPL Limited	0.05
ACC Limited	0.05
Coal India Limited	0.05
Life Insurance Corporation Of India	0.05
HDFC Standard Life Insurance Company Limited	0.04
Tata Power Company Limited	0.04
Trent Ltd	0.04
Britannia Industries Limited	0.04
Godrej Consumer Products Limited	0.04
Shriram Transport Finance Company Limited	0.04
Dabur India Limited	0.04
Cholamandalam Investment And Finance Company Limited	0.04
Bharat Petroleum Corporation Limited	0.03
GAIL (India) Limited	0.03
Apollo Tyres Limited	0.03
PI Industries Limited	0.03
Bajaj Auto Limited	0.03
Indian Oil Corporation Limited	0.03
Crompton Greaves Consumer Electricals Limited	0.02
Bharat Forge Limited FV 2	0.02
Max Financial Services Limited	0.02

MMI, Deposits, CBL0 & Others	11.00
Trep-02 May 2023	8.18
Cash & Cash Equivalent	2.81

Pension Growth Fund

Government Securities	44.37
7.18% State Developement Loan-Maharashtra2022 (MD 28/06/2029)	12.14
7.59% GOI 2029 (MD 20/03/2029)	8.79
7.54% GOI 2036 (MD 23/05/2036)	7.04
6.99% GOI 2051 (MD 15/12/2051)	6.64
7.26% GOI 2032 (MD 22/08/2032)	4.94
7.40% GOI 2062 (MD 19/09/2062)	2.50
8.17% GOI 2044 (MD 01/12/2044)	1.35
6.01% GOI 2028 (MD 25/03/2028)	0.96
Corporate Debt	32.68
8.375% EXIM Bank MD 24/07/2025 (SR. S 02-2025)	8.49
8.025% LIC Housing Finance Ltd NCD (MD 23/03/2033)	6.10
5.27% NABARD NCD SR 22B (MD 23/07/2024)	4.78
7.52% NHPC Ltd NCD SR-V2 STRRP A (MD 06/06/2023)	4.41
8.00% HDFC Ltd. NCD AA-009 MD (27/07/2032)	4.05
8.70% Power Finance Corporation Ltd. NCD	2.01
(MD 14/05/2025)	1.50
8.51% NABARD NCD (MD 19/12/2033) Series Ltif 3C 9.70% L&T Infra Debt Fund Ltd NCD	1.58
(MD 10/06/2024) Option	1.25
Equity	19.95
Reliance Industries Limited	2.06
HDFC Bank Limited	2.06 1.79
HDFC Bank Limited	1.79
HDFC Bank Limited ICICI Bank Limited	1.79 1.50
HDFC Bank Limited ICICI Bank Limited Infosys Limited	1.79 1.50 1.03
HDFC Bank Limited ICICI Bank Limited Infosys Limited Housing Development Finance Corporation	1.79 1.50 1.03 0.98
HDFC Bank Limited ICICI Bank Limited Infosys Limited Housing Development Finance Corporation ITC Limited	1.79 1.50 1.03 0.98 0.76
HDFC Bank Limited ICICI Bank Limited Infosys Limited Housing Development Finance Corporation ITC Limited Tata Consultancy Services Limited	1.79 1.50 1.03 0.98 0.76 0.71
HDFC Bank Limited ICICI Bank Limited Infosys Limited Housing Development Finance Corporation ITC Limited Tata Consultancy Services Limited Axis Bank Limited	1.79 1.50 1.03 0.98 0.76 0.71 0.63
HDFC Bank Limited ICICI Bank Limited Infosys Limited Housing Development Finance Corporation ITC Limited Tata Consultancy Services Limited Axis Bank Limited Kotak Mahindra Bank Limited	1.79 1.50 1.03 0.98 0.76 0.71 0.63 0.63
HDFC Bank Limited ICICI Bank Limited Infosys Limited Housing Development Finance Corporation ITC Limited Tata Consultancy Services Limited Axis Bank Limited Kotak Mahindra Bank Limited State Bank 0f India	1.79 1.50 1.03 0.98 0.76 0.71 0.63 0.63 0.61
HDFC Bank Limited ICICI Bank Limited Infosys Limited Housing Development Finance Corporation ITC Limited Tata Consultancy Services Limited Axis Bank Limited Kotak Mahindra Bank Limited State Bank Of India Larsen And Toubro Limited	1.79 1.50 1.03 0.98 0.76 0.71 0.63 0.63 0.61 0.59
HDFC Bank Limited ICICI Bank Limited Infosys Limited Housing Development Finance Corporation ITC Limited Tata Consultancy Services Limited Axis Bank Limited Kotak Mahindra Bank Limited State Bank Of India Larsen And Toubro Limited Hindustan Unilever Limited	1.79 1.50 1.03 0.98 0.76 0.71 0.63 0.63 0.61 0.59 0.53
HDFC Bank Limited ICICI Bank Limited Infosys Limited Housing Development Finance Corporation ITC Limited Tata Consultancy Services Limited Axis Bank Limited Kotak Mahindra Bank Limited State Bank Of India Larsen And Toubro Limited Hindustan Unilever Limited Bharti Airtel Limited	1.79 1.50 1.03 0.98 0.76 0.71 0.63 0.63 0.61 0.59 0.53 0.45
HDFC Bank Limited ICICI Bank Limited Infosys Limited Housing Development Finance Corporation ITC Limited Tata Consultancy Services Limited Axis Bank Limited Kotak Mahindra Bank Limited State Bank Of India Larsen And Toubro Limited Hindustan Unilever Limited Bharti Airtel Limited Bajaj Finance Limited Maruti Suzuki India Limited Asian Paints Limited	1.79 1.50 1.03 0.98 0.76 0.71 0.63 0.63 0.63 0.63 0.63 0.59 0.53 0.45 0.36 0.31 0.30
HDFC Bank Limited ICICI Bank Limited Infosys Limited Housing Development Finance Corporation ITC Limited Tata Consultancy Services Limited Axis Bank Limited Kotak Mahindra Bank Limited State Bank Of India Larsen And Toubro Limited Hindustan Unilever Limited Bharti Airtel Limited Bajaj Finance Limited Maruti Suzuki India Limited Asian Paints Limited Tata Motors Limited	1.79 1.50 1.03 0.98 0.76 0.71 0.63 0.63 0.63 0.61 0.53 0.45 0.36 0.31 0.30 0.28
HDFC Bank Limited ICICI Bank Limited Infosys Limited Housing Development Finance Corporation ITC Limited Tata Consultancy Services Limited Axis Bank Limited Kotak Mahindra Bank Limited State Bank Of India Larsen And Toubro Limited Hindustan Unilever Limited Bharti Airtel Limited Bajaj Finance Limited Maruti Suzuki India Limited Asian Paints Limited	1.79 1.50 1.03 0.98 0.76 0.71 0.63 0.63 0.63 0.63 0.63 0.59 0.53 0.45 0.36 0.31 0.30

Mahindra And Mahindra Limited

HCL Technologies Limited	0.24
NTPC Limited	0.23
Titan Company Limited	0.22
Power Grid Corporation Of India Limited	0.20
Ultratech Cement Limited	0.19
Eicher Motors Limited	0.18
IndusInd Bank Limited	0.18
Archean Chemicals Limited	0.17
Ambuja Cements Limited	0.17
Nestle India Limited	0.16
Bharat Electronics Limited Cipla Limited FV 2	0.15
Tech Mahindra Limited	0.15
Bajaj Finserv Limited DLF Limited	0.13
JSW Steels Limited	0.13
Hindalco Industries Limited	0.13
Bajaj Electricals Limited	0.13
SBI Life Insurance Company Limited	0.12
Dr Reddy Laboratories	0.12
Oil And Natural Gas Corporation Limited	0.12
UPL Limited	0.12
Adani Ports And Special Economic Zone Limited	0.12
Britannia Industries Limited	0.11
Zee Entertainment Enterprises Limited	0.11
Wipro Limited	0.11
Ashok Leyland Limited FV 1	0.10
ACC Limited	0.10
HDFC Standard Life Insurance Company Limited	0.10
Tata Consumer Products Ltd	0.10
Coal India Limited	0.09
Life Insurance Corporation Of India	0.09
Glaxosmithkline Pharmaceuticals Limited	0.09
Apollo Hospitals Enterprise Limited	0.09
Tata Power Company Limited	0.08
Trent Ltd	0.08
Godrej Consumer Products Limited	0.08
Cholamandalam Investment And Finance	0.08
Company Limited	0.00
Dabur India Limited	0.07
Apollo Tyres Limited	0.07
GAIL (India) Limited	0.07
Bharat Petroleum Corporation Limited	0.07
Indian Oil Corporation Limited	0.06
Shriram Transport Finance Company Limited	0.06
Bharat Forge Limited FV 2	0.05
PI Industries Limited	0.05
Bajaj Auto Limited	0.04
Max Financial Services Limited	0.04
Crompton Greaves Consumer Electricals Limited	0.04
MMI, Deposits, CBL0 & Others	3.00
Trep-02 May 2023	0.44
Cash & Cash Equivalent	2.56
•	
Pension Enrich Fund	
Government Securities	36.93
7.26% GOI 2032 (MD 22/08/2032)	10.04
7.54% GOI 2036 (MD 23/05/2036)	6.34
6.54% GOI 2032 (MD 17/01/2032)	5.93

7.26% GOI 2032 (MD 22/08/2032)	10.04
7.54% GOI 2036 (MD 23/05/2036)	6.34
6.54% GOI 2032 (MD 17/01/2032)	5.93
7.40% GOI 2062 (MD 19/09/2062)	4.49
8.28% GOI 2027 (MD 21/09/2027)	3.69
6.99% GOI 2051 (MD 15/12/2051)	2.73
8.60% GOI 2028 (MD 02/06/2028)	1.88
9.15% GOI 2024 (MD 14/11/2024)	1.82
Corporate Debt	24.69
9.25% Power Grid Corporation Ltd NCD (MD 09/03/2027)	9.33
8.12% Export Import Bank Of India NCD	4.40
(MD 25/04/2031) SR-T02	
5.27% NABARD NCD SR 22B (MD 23/07/2024)	3.44
8.51% NABARD NCD (MD 19/12/2033) Series Ltif 3C	1.89
8.05% NTPC Ltd NCD (MD 05/05/2026)-Series 60	1.79
8.55% HDFC Ltd NCD (MD 27/03/2029)	0.93
8.49% L&T Infra Debt Fund Ltd NCD (MD 28/01/2025)	0.90
8.02% BPCL Ltd NCD (MD 11/03/2024)	0.89
9.70% L&T Infra Debt Fund Ltd NCD	0.68
(MD 10/06/2024) Option	0.00
8.25% Indian Railway Fin Corp NCD (MD 28/02/2024)	0.44
Equity	35.23
Reliance Industries Limited	3.73

Figures in percentage (%)

HDFC Bank Limited	3.11
ICICI Bank Limited Infosys Limited	2.76
Housing Development Finance Corporation	1.67
ITC Limited	1.36
Tata Consultancy Services Limited	1.31
Axis Bank Limited	1.16
Kotak Mahindra Bank Limited	1.13
State Bank Of India	1.06
Larsen And Toubro Limited	1.06
Hindustan Unilever Limited	0.91
Bharti Airtel Limited	0.78
Bajaj Finance Limited	0.61
Maruti Suzuki India Limited	0.54
Asian Paints Limited	0.50
Tata Motors Limited	0.50
Sun Pharmaceuticals Industries Limited	0.48
HCL Technologies Limited	0.43
Tata Steel Limited	0.43
Mahindra And Mahindra Limited	0.42
Titan Company Limited	0.40
NTPC Limited	0.40
Power Grid Corporation Of India Limited	0.36
Ultratech Cement Limited	0.35
Kirloskar Oil Engines Limited	0.35
Nestle India Limited	0.31
Ambuja Cements Limited	0.30
Eicher Motors Limited	0.30
IndusInd Bank Limited	0.29
Bharat Electronics Limited	0.27
Cipla Limited FV 2	0.27
Tech Mahindra Limited	0.26
Hindalco Industries Limited	0.23
Bajaj Finserv Limited	0.23
DLF Limited	0.22
JSW Steels Limited	0.22
Bajaj Electricals Limited	0.21
Oil And Natural Gas Corporation Limited	0.20
Adani Ports And Special Economic Zone Limited	0.19
Wipro Limited	0.19
Ashok Leyland Limited FV 1	0.18
Zee Entertainment Enterprises Limited	0.18
ACC Limited	0.17
Dr Reddy Laboratories	0.17
Britannia Industries Limited	
CDLL (fer la superior d'action d'action d'action)	0.17
SBI Life Insurance Company Limited	0.17
HDFC Standard Life Insurance Company Limited	
	0.17
HDFC Standard Life Insurance Company Limited	0.17 0.17
HDFC Standard Life Insurance Company Limited Tata Consumer Products Ltd	0.17 0.17 0.17
HDFC Standard Life Insurance Company Limited Tata Consumer Products Ltd UPL Limited	0.17 0.17 0.17 0.16
HDFC Standard Life Insurance Company Limited Tata Consumer Products Ltd UPL Limited Glaxosmithkline Pharmaceuticals Limited	0.17 0.17 0.17 0.16 0.16
HDFC Standard Life Insurance Company Limited Tata Consumer Products Ltd UPL Limited Glaxosmithkline Pharmaceuticals Limited Life Insurance Corporation Of India Apollo Hospitals Enterprise Limited Godrej Consumer Products Limited	0.17 0.17 0.16 0.16 0.16 0.16 0.16 0.15
HDFC Standard Life Insurance Company Limited Tata Consumer Products Ltd UPL Limited Glaxosmithkline Pharmaceuticals Limited Life Insurance Corporation Of India Apollo Hospitals Enterprise Limited	0.17 0.17 0.17 0.16 0.16 0.16 0.16
HDFC Standard Life Insurance Company Limited Tata Consumer Products Ltd UPL Limited Glaxosmithkline Pharmaceuticals Limited Life Insurance Corporation Of India Apollo Hospitals Enterprise Limited Godrej Consumer Products Limited	0.17 0.17 0.16 0.16 0.16 0.16 0.16 0.15
HDFC Standard Life Insurance Company Limited Tata Consumer Products Ltd UPL Limited Glaxosmithkline Pharmaceuticals Limited Life Insurance Corporation Of India Apollo Hospitals Enterprise Limited Godrej Consumer Products Limited Coal India Limited Trent Ltd Tata Power Company Limited	0.17 0.17 0.16 0.16 0.16 0.16 0.16 0.15 0.15
HDFC Standard Life Insurance Company Limited Tata Consumer Products Ltd UPL Limited Glaxosmithkline Pharmaceuticals Limited Life Insurance Corporation Of India Apollo Hospitals Enterprise Limited Godrej Consumer Products Limited Coal India Limited Trent Ltd	0.17 0.17 0.16 0.16 0.16 0.16 0.15 0.15 0.15 0.14 0.14
HDFC Standard Life Insurance Company Limited Tata Consumer Products Ltd UPL Limited Glaxosmithkline Pharmaceuticals Limited Life Insurance Corporation Of India Apollo Hospitals Enterprise Limited Godrej Consumer Products Limited Coal India Limited Trent Ltd Tata Power Company Limited Cholamandalam Investment And Finance Company Limited	0.17 0.17 0.16 0.16 0.16 0.16 0.15 0.15 0.15 0.14 0.14 0.13
HDFC Standard Life Insurance Company Limited Tata Consumer Products Ltd UPL Limited Glaxosmithkline Pharmaceuticals Limited Life Insurance Corporation Of India Apollo Hospitals Enterprise Limited Godrej Consumer Products Limited Coal India Limited Trent Ltd Tata Power Company Limited Cholamandalam Investment And Finance Company Limited Dabur India Limited	0.17 0.17 0.16 0.16 0.16 0.16 0.15 0.15 0.15 0.14 0.14 0.13 0.13
HDFC Standard Life Insurance Company Limited Tata Consumer Products Ltd UPL Limited Glaxosmithkline Pharmaceuticals Limited Life Insurance Corporation Of India Apollo Hospitals Enterprise Limited Godrej Consumer Products Limited Coal India Limited Trent Ltd Tata Power Company Limited Cholamandalam Investment And Finance Company Limited Dabur India Limited Apollo Tyres Limited	0.17 0.17 0.16 0.16 0.16 0.16 0.15 0.15 0.15 0.14 0.14 0.14 0.13 0.13 0.12
HDFC Standard Life Insurance Company Limited Tata Consumer Products Ltd UPL Limited Glaxosmithkline Pharmaceuticals Limited Life Insurance Corporation Of India Apollo Hospitals Enterprise Limited Godrej Consumer Products Limited Coal India Limited Trent Ltd Tata Power Company Limited Cholamandalam Investment And Finance Company Limited Dabur India Limited Apollo Tyres Limited GAIL (India) Limited	0.17 0.17 0.17 0.16 0.16 0.16 0.16 0.15 0.15 0.15 0.15 0.14 0.14 0.13 0.13 0.12 0.12
HDFC Standard Life Insurance Company Limited Tata Consumer Products Ltd UPL Limited Glaxosmithkline Pharmaceuticals Limited Life Insurance Corporation Of India Apollo Hospitals Enterprise Limited Godrej Consumer Products Limited Coal India Limited Trent Ltd Tata Power Company Limited Cholamandalam Investment And Finance Company Limited Dabur India Limited Apollo Tyres Limited GALL (India) Limited Bharat Petroleum Corporation Limited	0.17 0.17 0.17 0.16 0.16 0.16 0.15 0.15 0.15 0.15 0.14 0.14 0.13 0.12 0.12 0.12
HDFC Standard Life Insurance Company Limited Tata Consumer Products Ltd UPL Limited Glaxosmithkline Pharmaceuticals Limited Life Insurance Corporation Of India Apollo Hospitals Enterprise Limited Godrej Consumer Products Limited Coal India Limited Trent Ltd Tata Power Company Limited Cholamandalam Investment And Finance Company Limited Dabur India Limited Apollo Tyres Limited GAIL (India) Limited Bharat Petroleum Corporation Limited Indian Oil Corporation Limited	0.17 0.17 0.17 0.16 0.16 0.16 0.15 0.15 0.15 0.14 0.14 0.13 0.13 0.13 0.12 0.12 0.11 0.10
HDFC Standard Life Insurance Company Limited Tata Consumer Products Ltd UPL Limited Glaxosmithkline Pharmaceuticals Limited Life Insurance Corporation Of India Apollo Hospitals Enterprise Limited Godrej Consumer Products Limited Coal India Limited Trent Ltd Tata Power Company Limited Cholamandalam Investment And Finance Company Limited Dabur India Limited Apollo Tyres Limited GAIL (India) Limited Bharat Petroleum Corporation Limited Indian Oil Corporation Limited	0.17 0.17 0.16 0.16 0.16 0.15 0.15 0.15 0.14 0.14 0.13 0.13 0.12 0.12 0.11 0.10 0.09
HDFC Standard Life Insurance Company Limited Tata Consumer Products Ltd UPL Limited Glaxosmithkline Pharmaceuticals Limited Life Insurance Corporation Of India Apollo Hospitals Enterprise Limited Coal India Limited Trent Ltd Tata Power Company Limited Cholamandalam Investment And Finance Company Limited Dabur India Limited Apollo Tyres Limited Bharat Petroleum Corporation Limited India Di Corporation Limited Shriram Transport Finance Company Limited Bharat Forge Limited V 2	0.17 0.17 0.16 0.16 0.16 0.15 0.15 0.15 0.14 0.14 0.14 0.13 0.13 0.12 0.12 0.12 0.10 0.09 0.09
HDFC Standard Life Insurance Company Limited Tata Consumer Products Ltd UPL Limited Glaxosmithkline Pharmaceuticals Limited Life Insurance Corporation Of India Apollo Hospitals Enterprise Limited Coal India Limited Trent Ltd Tata Power Company Limited Cholamandalam Investment And Finance Company Limited Dabur India Limited Apollo Tyres Limited Bharat Petroleum Corporation Limited Indian Oil Corporation Limited Shriram Transport Finance Company Limited Bharat Forge Limited V 2 PI Industries Limited	0.17 0.17 0.16 0.16 0.16 0.15 0.15 0.15 0.14 0.14 0.14 0.13 0.13 0.12 0.12 0.12 0.11 0.10 0.09 0.09 0.08
HDFC Standard Life Insurance Company Limited Tata Consumer Products Ltd UPL Limited Glaxosmithkline Pharmaceuticals Limited Life Insurance Corporation Of India Apollo Hospitals Enterprise Limited Coal India Limited Trent Ltd Tata Power Company Limited Cholamandalam Investment And Finance Company Limited Dabur India Limited Apollo Tyres Limited GAIL (India) Limited Bharat Petroleum Corporation Limited Shriram Transport Finance Company Limited Bharat Forge Limited Bajaj Auto Limited	0.17 0.17 0.17 0.16 0.16 0.16 0.15 0.15 0.15 0.14 0.13 0.13 0.12 0.12 0.12 0.11 0.10 0.09 0.08 0.08
HDFC Standard Life Insurance Company Limited Tata Consumer Products Ltd UPL Limited Glaxosmithkline Pharmaceuticals Limited Life Insurance Corporation Of India Apollo Hospitals Enterprise Limited Godrej Consumer Products Limited Coal India Limited Trent Ltd Trent Ltd Tata Power Company Limited Cholamandalam Investment And Finance Company Limited Dabur India Limited Apollo Tyres Limited GAIL (India) Limited Bharat Petroleum Corporation Limited Indian Oil Corporation Limited Bharat Forge Limited Y 2 PI Industries Limited Bajaj Auto Limited	0.17 0.17 0.17 0.16 0.16 0.16 0.15 0.15 0.15 0.14 0.14 0.13 0.13 0.13 0.12 0.12 0.12 0.11 0.10 0.09 0.08 0.08 0.07
HDFC Standard Life Insurance Company Limited Tata Consumer Products Ltd UPL Limited Glaxosmithkline Pharmaceuticals Limited Life Insurance Corporation Of India Apollo Hospitals Enterprise Limited Coal India Limited Trent Ltd Tata Power Company Limited Cholamandalam Investment And Finance Company Limited Dabur India Limited Apollo Tyres Limited GAIL (India) Limited Bharat Petroleum Corporation Limited Shriram Transport Finance Company Limited Bharat Forge Limited Bajaj Auto Limited	0.17 0.17 0.17 0.16 0.16 0.16 0.15 0.15 0.15 0.14 0.13 0.13 0.12 0.12 0.12 0.11 0.10 0.09 0.08 0.08
HDFC Standard Life Insurance Company Limited Tata Consumer Products Ltd UPL Limited Glaxosmithkline Pharmaceuticals Limited Life Insurance Corporation Of India Apollo Hospitals Enterprise Limited Godrej Consumer Products Limited Coal India Limited Trent Ltd Trent Ltd Tata Power Company Limited Cholamandalam Investment And Finance Company Limited Dabur India Limited Apollo Tyres Limited GAIL (India) Limited Bharat Petroleum Corporation Limited Indian Oil Corporation Limited Bharat Forge Limited Y 2 PI Industries Limited Bajaj Auto Limited	0.17 0.17 0.17 0.16 0.16 0.16 0.15 0.15 0.15 0.14 0.14 0.13 0.13 0.13 0.12 0.12 0.12 0.11 0.10 0.09 0.08 0.08 0.07
HDFC Standard Life Insurance Company Limited Tata Consumer Products Ltd UPL Limited Glaxosmithkline Pharmaceuticals Limited Life Insurance Corporation Of India Apollo Hospitals Enterprise Limited Godrej Consumer Products Limited Coal India Limited Trent Ltd Tata Power Company Limited Cholamandalam Investment And Finance Company Limited Dabur India Limited Apollo Tyres Limited GALL (India) Limited Bharat Petroleum Corporation Limited Indian Oil Corporation Limited Shriram Transport Finance Company Limited Bharat Forge Limited V 2 PI Industries Limited Bajaj Auto Limited Max Financial Services Limited	0.17 0.17 0.17 0.16 0.16 0.16 0.15 0.15 0.15 0.14 0.14 0.13 0.12 0.12 0.12 0.12 0.12 0.12 0.12 0.19 0.09 0.08 0.07 0.06
HDFC Standard Life Insurance Company Limited Tata Consumer Products Ltd UPL Limited Glaxosmithkline Pharmaceuticals Limited Life Insurance Corporation Of India Apollo Hospitals Enterprise Limited Godrej Consumer Products Limited Coal India Limited Trent Ltd Trent Ltd Tata Power Company Limited Cholamandalam Investment And Finance Company Limited Dabur India Limited Apollo Tyres Limited GALL (India) Limited Bharat Petroleum Corporation Limited Indian Oil Corporation Limited Bharat Forge Limited V 2 PI Industries Limited Bajaj Auto Limited Max Financial Services Limited Compton Greaves Consumer Electricals Limited MII, Deposits, CBLO & Others Trep-02 May 2023	0.17 0.17 0.17 0.16 0.16 0.16 0.15 0.15 0.15 0.15 0.14 0.14 0.13 0.13 0.12 0.12 0.12 0.11 0.10 0.09 0.08 0.08 0.07 0.06 3.15
HDFC Standard Life Insurance Company Limited Tata Consumer Products Ltd UPL Limited Glaxosmithkline Pharmaceuticals Limited Life Insurance Corporation Of India Apollo Hospitals Enterprise Limited Godrej Consumer Products Limited Coal India Limited Trent Ltd Tata Power Company Limited Cholamandalam Investment And Finance Company Limited Dabur India Limited Apollo Tyres Limited GAIL (India) Limited Bharat Petroleum Corporation Limited Indian Oil Corporation Limited Shriram Transport Finance Company Limited Bharat Forge Limited V 2 PI Industries Limited Baja Juto Limited Max Financial Services Limited Crompton Greaves Consumer Electricals Limited MMI, Deposits, CBLO & Others Trep-02 May 2023 Cash & Cash Equivalent	0.17 0.17 0.17 0.16 0.16 0.16 0.15 0.15 0.15 0.14 0.14 0.13 0.13 0.13 0.12 0.12 0.12 0.11 0.10 0.09 0.08 0.08 0.07 0.06 3.15
HDFC Standard Life Insurance Company Limited Tata Consumer Products Ltd UPL Limited Glaxosmithkline Pharmaceuticals Limited Life Insurance Corporation Of India Apollo Hospitals Enterprise Limited Godrej Consumer Products Limited Coal India Limited Trent Ltd Trent Ltd Tata Power Company Limited Cholamandalam Investment And Finance Company Limited Dabur India Limited Apollo Tyres Limited GALL (India) Limited Bharat Petroleum Corporation Limited Indian Oil Corporation Limited Bharat Forge Limited V 2 PI Industries Limited Bajaj Auto Limited Max Financial Services Limited Compton Greaves Consumer Electricals Limited MII, Deposits, CBLO & Others Trep-02 May 2023	0.17 0.17 0.17 0.16 0.16 0.16 0.15 0.15 0.15 0.14 0.14 0.13 0.13 0.13 0.12 0.12 0.12 0.11 0.10 0.09 0.08 0.08 0.07 0.06 3.15
HDFC Standard Life Insurance Company Limited Tata Consumer Products Ltd UPL Limited Glaxosmithkline Pharmaceuticals Limited Life Insurance Corporation Of India Apollo Hospitals Enterprise Limited Godrej Consumer Products Limited Coal India Limited Trent Ltd Tata Power Company Limited Cholamandalam Investment And Finance Company Limited Dabur India Limited Apollo Tyres Limited GAIL (India) Limited Bharat Petroleum Corporation Limited Indian Oil Corporation Limited Shriram Transport Finance Company Limited Bharat Forge Limited V 2 PI Industries Limited Baja Juto Limited Max Financial Services Limited Crompton Greaves Consumer Electricals Limited MMI, Deposits, CBLO & Others Trep-02 May 2023 Cash & Cash Equivalent	0.17 0.17 0.17 0.16 0.16 0.16 0.15 0.15 0.15 0.14 0.14 0.13 0.13 0.13 0.12 0.12 0.12 0.11 0.10 0.09 0.08 0.08 0.07 0.06 3.15
HDFC Standard Life Insurance Company Limited Tata Consumer Products Ltd UPL Limited Glaxosmithkline Pharmaceuticals Limited Life Insurance Corporation Of India Apollo Hospitals Enterprise Limited Godrej Consumer Products Limited Coal India Limited Trent Ltd Tata Power Company Limited Cholamandalam Investment And Finance Company Limited Dabur India Limited Apollo Tyres Limited GAIL (India) Limited Bharat Petroleum Corporation Limited Indian Oil Corporation Limited Shriram Transport Finance Company Limited Bharat Forge Limited Y 2 PI Industries Limited Baja Juto Limited Max Financial Services Limited Crompton Greaves Consumer Electricals Limited MII, Deposits, CBLO & Others Trep-02 May 2023 Cash & Cash Equivalent	0.17 0.17 0.17 0.16 0.16 0.16 0.15 0.15 0.14 0.14 0.13 0.13 0.12 0.12 0.11 0.10 0.09 0.09 0.08 0.07 0.06 3.15 1.84 1.31
HDFC Standard Life Insurance Company Limited Tata Consumer Products Ltd UPL Limited Glaxosmithkline Pharmaceuticals Limited Life Insurance Corporation Of India Apollo Hospitals Enterprise Limited Coal India Limited Trent Ltd Tata Power Company Limited Cholamandalam Investment And Finance Company Limited Dabur India Limited Apollo Tyres Limited GAIL (India) Limited Bharat Petroleum Corporation Limited Indian Di Corporation Limited Shriram Transport Finance Company Limited Baja Auto Limited Max Financial Services Limited Cromptor Greaves Consumer Electricals Limited MMI, Deposits, CBL0 & Others Trep-02 May 2023 Cash & Cash Equivalent	0.17 0.17 0.17 0.16 0.16 0.16 0.15 0.15 0.15 0.14 0.14 0.14 0.13 0.13 0.12 0.12 0.12 0.12 0.12 0.10 0.09 0.09 0.08 0.07 0.06 3.15 1.84 1.31

364 Days TBill (MD 09/11/2023)

364 Days TBill (MD 29/06/2023)

4.19

4.01

0.24

3.84

7.16% GOI 2023 (MD 20/05/2023)

364 Days TBill (MD 25/04/2024) 3.39 364 Days TBill (MD 17/08/2023) 3.20 364 Days TBill (MD 06/07/2023) 2.86 364 Days TBill (MD 11/2024) 2.86 364 Days TBill (MD 11/2023) 2.77 364 Days TBill (MD 11/2024) 2.50 364 Days TBill (MD 11/01/2024) 2.42 364 Days TBill (MD 08/02/2024) 2.42 364 Days TBill (MD 07/09/2023) 2.17 364 Days TBill (MD 07/09/2023) 2.17 364 Days TBill (MD 07/09/2023) 2.17 364 Days TBill (MD 07/09/2023) 1.77 364 Days TBill (MD 07/09/2023) 1.77 364 Days TBill (MD 07/12/2023) 1.76 364 Days TBill (MD 02/02/2024) 1.71 364 Days TBill (MD 10/05/2023) 1.59 0% STRIPS Gol 2051 (MD 15/12/2023) 1.59 0% STRIPS Gol 2051 (MD 15/06/2023) 1.44 364 Days TBill (MD 11/08/2023) 1.45 364 Days TBill (MD 11/08/2023) 1.42 364 Days TBill (MD 10/08/2023) 0.78 364 Days TBill (MD 10/08/2023) 0.78 364 Days TBill (MD 10/08/2023) 0.72 <th></th> <th>3.84</th>		3.84	
364 Days TBill (MD 17/08/2023) 3.20 364 Days TBill (MD 07/03/2024) 3.06 364 Days TBill (MD 07/03/2023) 2.86 364 Days TBill (MD 18/04/2024) 2.50 364 Days TBill (MD 11/01/2024) 2.42 364 Days TBill (MD 11/01/2024) 2.42 364 Days TBill (MD 10/05/2023) 2.17 364 Days TBill (MD 07/09/2023) 1.77 364 Days TBill (MD 07/09/2023) 1.77 364 Days TBill (MD 07/09/2023) 1.76 364 Days TBill (MD 07/09/2023) 1.74 364 Days TBill (MD 07/09/2023) 1.76 364 Days TBill (MD 29/02/2024) 1.71 364 Days TBill (MD 29/02/2024) 1.71 364 Days TBill (MD 29/03/2023) 1.42 364 Days TBill (MD 29/02/2023) 1.59 0% STRIPS 601 2051 (MD 15/16/2023) 1.42 364 Days TBill (MD 10/08/2023) 1.42 364 Days TBill (MD 10/08/2023) 1.42 364 Days TBill (MD 10/08/2023) 0.72 364 Days TBill (MD 10/08/2023) 0.72 364 Days TBill (MD 01/08/2023) 0.72 364 Days TBill (MD 01/08/2023) 0.72		3.62	
364 Days TBill (MD 07/03/2024) 3.06 364 Days TBill (MD 06/07/2023) 2.86 364 Days TBill (MD 18/04/2024) 2.50 364 Days TBill (MD 18/04/2024) 2.42 364 Days TBill (MD 08/02/2024) 2.42 364 Days TBill (MD 08/02/2024) 2.42 364 Days TBill (MD 07/02/2023) 2.17 364 Days TBill (MD 07/02/2023) 2.14 364 Days TBill (MD 07/02/2023) 1.77 364 Days TBill (MD 07/12/2023) 1.76 364 Days TBill (MD 07/12/2023) 1.76 364 Days TBill (MD 07/12/2023) 1.76 364 Days TBill (MD 10/02/2023) 1.76 364 Days TBill (MD 12/06/2023) 1.59 0% STRIPS GOI 2051 (MD 15/12/2023) 1.59 0% STRIPS GOI 2051 (MD 15/06/2023) 1.44 364 Days TBill (MD 10/08/2023) 1.74 364 Days TBill (MD 10/08/2023) 0.78 364 Days TBill (MD 10/06/2023) 0.78 364 Days TBill (MD 10/06/2023) 0.78 364 Days TBill (MD 00/01/2024) 0.69 STRIPS GOI 2061 (MD 22/08/2023) 0.78 364 Days TBill (MD 01/06/2023) 0.78 <td></td> <td>3.39</td>		3.39	
364 Days TBill (MD 06/07/2023) 2.86 364 Days TBill (MD 21/12/2023) 2.77 364 Days TBill (MD 18/04/2024) 2.50 364 Days TBill (MD 10/2024) 2.42 364 Days TBill (MD 10/2024) 2.40 364 Days TBill (MD 10/05/2023) 2.17 364 Days TBill (MD 07/09/2023) 1.77 364 Days TBill (MD 07/12/2023) 1.76 364 Days TBill (MD 07/12/2023) 1.74 364 Days TBill (MD 07/12/2023) 1.74 364 Days TBill (MD 07/12/2023) 1.76 364 Days TBill (MD 07/12/2023) 1.76 364 Days TBill (MD 10/05/2023) 1.74 364 Days TBill (MD 29/02/2024) 1.71 364 Days TBill (MD 11/05/2023) 1.59 0% STRIPS GOI 2051 (MD 15/06/2023) 1.44 364 Days TBill (MD 11/08/2023) 0.78 364 Days TBill (MD 01/06/2023) 0.78 364 Days TBill (MD 01/06/2023) 0.78 364 Days TBill (MD 01/06/2023) 0.72 364 Days TBill (MD 01/06/2023) 0.72 364 Days TBill (MD 01/06/2023) 0.78 364 Days TBill (MD 01/06/2023) 0.76	364 Days TBill (MD 17/08/2023)	3.20	
364 Days TBill (MD 21/12/2023) 2.77 364 Days TBill (MD 18/04/2024) 2.50 364 Days TBill (MD 11/01/2024) 2.42 364 Days TBill (MD 8/02/2024) 2.40 364 Days TBill (MD 08/02/2023) 2.17 364 Days TBill (MD 07/09/2023) 1.77 364 Days TBill (MD 07/09/2023) 1.76 364 Days TBill (MD 07/12/2023) 1.74 364 Days TBill (MD 07/12/2023) 1.74 364 Days TBill (MD 12/06/2023) 1.74 364 Days TBill (MD 12/06/2023) 1.59 0% STRIPS GOI 2051 (MD 15/12/2023) 1.59 0% STRIPS GOI 2051 (MD 15/06/2023) 1.44 364 Days TBill (MD 12/06/2023) 1.44 364 Days TBill (MD 14/09/2023) 1.42 364 Days TBill (MD 14/09/2023) 0.78 364 Days TBill (MD 10/06/2023) 0.78	364 Days TBill (MD 07/03/2024)	3.06	
364 Days TBill (MD 18/04/2024) 2.50 364 Days TBill (MD 11/01/2024) 2.42 364 Days TBill (MD 18/05/2023) 2.17 364 Days TBill (MD 00/02/023) 2.17 364 Days TBill (MD 07/09/2023) 2.14 364 Days TBill (MD 07/12/2023) 1.77 364 Days TBill (MD 07/12/2023) 1.76 364 Days TBill (MD 07/12/2023) 1.76 364 Days TBill (MD 07/12/2023) 1.76 364 Days TBill (MD 10/05/2023) 1.70 364 Days TBill (MD 11/05/2023) 1.59 0% STRIPS GOI 2051 (MD 15/12/2023) 1.44 364 Days TBill (MD 11/08/2023) 1.44 364 Days TBill (MD 11/08/2023) 1.44 364 Days TBill (MD 11/09/2023) 0.78 364 Days TBill (MD 11/06/2023) 0.78 364 Days TBill (MD 01/06/2023) 0.72 364 Days TBill (MD 01/06/2023) 0.78 364 Days TBill (MD 04/01/2024) 0.69 0% STRIPS GOI 2061 (MD 22/00/2023) 0.72 364 Days TBill (MD 03/05/2023) 0.72 364 Days TBill (MD 04/01/2024) 0.69 0% STRIPS GOI 2061 (MD 22/07/2023) 0.72 </td <td>364 Days TBill (MD 06/07/2023)</td> <td>2.86</td>	364 Days TBill (MD 06/07/2023)	2.86	
364 Days TBill (MD 18/04/2024) 2.50 364 Days TBill (MD 11/01/2024) 2.42 364 Days TBill (MD 18/05/2023) 2.17 364 Days TBill (MD 00/02/023) 2.17 364 Days TBill (MD 07/09/2023) 2.14 364 Days TBill (MD 07/12/2023) 1.77 364 Days TBill (MD 07/12/2023) 1.76 364 Days TBill (MD 07/12/2023) 1.76 364 Days TBill (MD 07/12/2023) 1.76 364 Days TBill (MD 10/05/2023) 1.70 364 Days TBill (MD 11/05/2023) 1.59 0% STRIPS GOI 2051 (MD 15/12/2023) 1.44 364 Days TBill (MD 11/08/2023) 1.44 364 Days TBill (MD 11/08/2023) 1.44 364 Days TBill (MD 11/09/2023) 0.78 364 Days TBill (MD 11/06/2023) 0.78 364 Days TBill (MD 01/06/2023) 0.72 364 Days TBill (MD 01/06/2023) 0.78 364 Days TBill (MD 04/01/2024) 0.69 0% STRIPS GOI 2061 (MD 22/00/2023) 0.72 364 Days TBill (MD 03/05/2023) 0.72 364 Days TBill (MD 04/01/2024) 0.69 0% STRIPS GOI 2061 (MD 22/07/2023) 0.72 </td <td>364 Days TBill (MD 21/12/2023)</td> <td>2.77</td>	364 Days TBill (MD 21/12/2023)	2.77	
364 Days TBill (MD 11/01/2024) 2.42 364 Days TBill (MD 08/02/2024) 2.40 364 Days TBill (MD 08/02/2023) 2.17 364 Days TBill (MD 07/09/2023) 1.77 364 Days TBill (MD 07/09/2023) 1.77 364 Days TBill (MD 07/12/2023) 1.77 364 Days TBill (MD 07/12/2023) 1.74 364 Days TBill (MD 07/12/2023) 1.74 364 Days TBill (MD 07/12/2023) 1.59 0% STRIPS GOI 2051 (MD 15/02/2023) 1.50 6.17% GOI 2023 (MD 12/06/2023) 1.44 364 Days TBill (MD 10/08/2023) 1.42 0% STRIPS GOI 2051 (MD 15/06/2023) 1.43 364 Days TBill (MD 10/08/2023) 0.78 364 Days TBill (MD 10/08/2023) 0.78 364 Days TBill (MD 10/08/2023) 0.72 364 Days TBill (MD 01/06/2023) 0.35			
364 Days TBill (MD 08/02/2024) 2.40 364 Days TBill (MD 18/05/2023) 2.17 364 Days TBill (MD 02/02/2023) 1.77 364 Days TBill (MD 07/09/2023) 1.76 364 Days TBill (MD 07/12/2023) 1.74 364 Days TBill (MD 02/12/2023) 1.74 364 Days TBill (MD 102/02/2024) 1.71 364 Days TBill (MD 12/06/2023) 1.59 0% STRIPS GOI 2051 (MD 15/12/2023) 1.59 0% STRIPS GOI 2051 (MD 15/02/2023) 1.45 364 Days TBill (MD 12/06/2023) 1.44 364 Days TBill (MD 12/06/2023) 1.44 364 Days TBill (MD 14/09/2023) 1.03 364 Days TBill (MD 14/09/2023) 0.72 364 Days TBill (MD 10/06/2023) 0.78 364 Days TBill (MD 10/06/2023) 0.72 364 Days TBill (MD 04/01/2024) 0.69 0% STRIPS GOI 2051 (MD 12/08/2023) 0.72 364 Days TBill (MD 04/01/2024) 0.69 0% STRIPS GOI 2051 (MD 22/06/2023) 0.72 364 Days TBill (MD 04/01/2024) 0.69 0% STRIPS GOI 2051 (MD 22/06/2023) 0.72 364 Days TBill (MD 30/05/2023)			
364 Days TBill (MD 18/05/2023) 2.17 364 Days TBill (MD 07/07/2023) 2.14 364 Days TBill (MD 07/07/2023) 1.76 364 Days TBill (MD 05/10/2023) 1.76 364 Days TBill (MD 05/10/2023) 1.74 364 Days TBill (MD 07/12/2023) 1.74 364 Days TBill (MD 29/03/2024) 1.71 364 Days TBill (MD 10/05/2023) 1.59 0% STRIPS Coll 2051 (MD 15/12/2023) 1.50 6.17% GOI 2023 (MD 12/06/2023) 1.44 364 Days TBill (MD 11/05/2023) 1.44 364 Days TBill (MD 10/08/2023) 1.03 364 Days TBill (MD 10/08/2023) 1.03 364 Days TBill (MD 10/08/2023) 0.72 364 Days TBill (MD 10/06/2023) 0.72 364 Days TBill (MD 04/01/2024) 0.69 50% STRIPS GOI 2061 (MD 22/08/2023) 0.36 0% STRIPS GOI 2061 (MD 22/08/2023) 0.36 0% STRIPS GOI 2061 (MD 22/08/2023) 1.63 State Bank CD (MD 30/05/2023) 1.63 State Bank CD (MD 13/08/2023) 1.63 State Bank Of India CD (MD 17/04/2024) 1.25 HDFC Ltd CP (MD 25/07/2023)			
364 Days TBill (MD 20/07/2023) 2.14 364 Days TBill (MD 07/10/2023) 1.77 364 Days TBill (MD 05/10/2023) 1.76 364 Days TBill (MD 07/12/2023) 1.74 364 Days TBill (MD 29/02/2024) 1.71 364 Days TBill (MD 129/02/2024) 1.70 364 Days TBill (MD 129/02/2024) 1.70 364 Days TBill (MD 12/06/2023) 1.59 0% STRIPS Gol 2051 (MD 15/12/2023) 1.44 364 Days TBill (MD 21/06/2023) 1.44 364 Days TBill (MD 11/08/2023) 1.03 364 Days TBill (MD 10/08/2023) 0.72 364 Days TBill (MD 10/08/2023) 0.72 364 Days TBill (MD 01/06/2023) 0.72 364 Days TBill (MD 01/06/2023) 0.72 364 Days TBill (MD 01/06/2023) 0.72 364 Days TBill (MD 01/08/2023) 0.72 364 Days TBill (MD 02/01/2024) 0.69 0% STRIPS GOl 2061 (MD 22/08/2023) 0.36 0% STRIPS GOl 2040(MD 02/01/2024) 0.31 1DG Trep-02 May 2023 6.99 SIDBI Bank CD (MD 18/08/2023) 1.59 Sundaram Finance Ltd CP (MD 23/06/2023) 1.58 </td <td></td> <td></td>			
364 Days TBill (MD 07/09/2023) 1.77 364 Days TBill (MD 05/10/2023) 1.76 364 Days TBill (MD 29/02/2024) 1.71 364 Days TBill (MD 29/03/2024) 1.71 364 Days TBill (MD 29/03/2024) 1.70 364 Days TBill (MD 11/05/2023) 1.59 0% STRIPS G0I 2051 (MD 15/12/2023) 1.50 6.17% 60I 2023 (MD 12/06/2023) 1.44 364 Days TBill (MD 22/06/2023) 1.44 364 Days TBill (MD 15/06/2023) 1.42 0% STRIPS G0I 2051 (MD 15/06/2023) 1.34 364 Days TBill (MD 16/08/2023) 0.72 364 Days TBill (MD 01/06/2023) 0.72 364 Days TBill (MD 01/02/204) 0.69 0% STRIPS G0I 2051 (MD 22/08/2023) 0.36 0% STRIPS G0I 2040 (MD 02/01/2024) 0.03 MMI, Deposits, CBLO & Others 22.27 Trep-02 May 2023 6.99 SIDBI Bank CD (MD 30/05/2023) 1.73 Canara Bank CD (MD 02/01/2023) 1.73 Canara Bank CD (MD 18/08/2023) 1.63 State Bank Of India CD (MD 12/09/2023) 1.58 Kotak Mahindra Bank CD (MD 17/04/2024) 1.			
364 Days TBill (MD 05/10/2023) 1.76 364 Days TBill (MD 07/12/2023) 1.74 364 Days TBill (MD 29/02/2024) 1.71 364 Days TBill (MD 29/03/2024) 1.70 364 Days TBill (MD 10/05/2023) 1.59 0% STRIPS G0I 2051 (MD 15/12/2023) 1.50 6.17% G0I 2023 (MD 12/06/2023) 1.44 364 Days TBill (MD 11/05/2023) 1.44 364 Days TBill (MD 11/06/2023) 1.44 364 Days TBill (MD 11/06/2023) 1.03 364 Days TBill (MD 11/06/2023) 0.78 364 Days TBill (MD 10/08/2023) 0.78 364 Days TBill (MD 10/08/2023) 0.78 364 Days TBill (MD 02/01/2024) 0.69 0% STRIPS G01 2061 (MD 22/08/2023) 0.36 0% STRIPS G01 2061 (MD 25/07/2023) 1.73 1CICI Bank CD (MD 30/05/2023) 1.63 State Bank Of India CD (MD 12/09/2023) 1.63 State Bank Of India CD (MD 12/09/2023) 1.58 Kotak Mahindra Bank CD (MD 12/09/2023) 1.58 NDARA Mahindra Bank CD (MD 12/09/2023) 1.58 NBARD CD (MD 28/03/2024) 0.68 Union Bank Of India CD (MD 0			
364 Days TBill (MD 07/12/2023) 1.74 364 Days TBill (MD 29/02/2024) 1.71 364 Days TBill (MD 11/05/2023) 1.59 0% STRIPS Gol 2051(MD 15/12/2023) 1.50 6.17% 601 2023 (MD 12/06/2023) 1.45 364 Days TBill (MD 22/06/2023) 1.44 364 Days TBill (MD 13/08/2023) 1.44 364 Days TBill (MD 14/09/2023) 1.03 364 Days TBill (MD 10/08/2023) 0.78 364 Days TBill (MD 01/06/2023) 0.77 364 Days TBill (MD 01/06/2023) 0.72 364 Days TBill (MD 02/01/2024) 0.03 MMI, Deposits, CBLO & Others 22.27 Trep-02 May 2023 6.99 SIDBI Bank CD (MD 30/05/2023) 1.73 ICICI Bank CD (MD 15/02/2023) 1.73 ICICI Bank CD (MD 25/07/2023) 1.59			
364 Days TBill (MD 29/02/2024) 1.71 364 Days TBill (MD 19/03/2024) 1.70 364 Days TBill (MD 11/05/2023) 1.50 0% STRIPS GOI 2051(MD 15/12/2023) 1.45 364 Days TBill (MD 22/06/2023) 1.44 364 Days TBill (MD 12/06/2023) 1.44 364 Days TBill (MD 11/08/2023) 1.42 0% STRIPS GOI 2051(MD 15/06/2023) 1.34 364 Days TBill (MD 14/09/2023) 0.78 364 Days TBill (MD 10/08/2023) 0.72 364 Days TBill (MD 01/06/2023) 0.72 364 Days TBill (MD 01/06/2023) 0.72 364 Days TBill (MD 01/05/2023) 0.72 364 Days TBill (MD 01/05/2023) 0.72 364 Days TBIL (MD 01/05/2023) 0.72 364 Days TBIL (MD 01/05/2023) 0.72 364 Days TBIL (MD 01/05/2023) 0.36 0% STRIPS GOI 2061 (MD 22/08/2023) 0.36 0% STRIPS GOI 2023 0.36 0% STRIPS GOI 2061 (MD 25/07/2023) 1.73 1CICI Bank CD (MD 15/05/2023) 1.73 1CICI Bank CD (MD 25/07/2023) 1.59 Sundaram Finance Ltd CP (MD 23/06/2023) 1.59			
364 Days TBill (MD 29/03/2024) 1.70 364 Days TBill (MD 11/05/2023) 1.59 0% STRIPS G01 2051(MD 15/12/2023) 1.45 364 Days TBill (MD 21/06/2023) 1.44 364 Days TBill (MD 31/08/2023) 1.44 364 Days TBill (MD 13/08/2023) 1.42 0% STRIPS G01 2051 (MD 15/06/2023) 1.34 364 Days TBill (MD 10/08/2023) 0.78 364 Days TBill (MD 10/06/2023) 0.72 364 Days TBill (MD 10/05/2023) 0.36 0% STRIPS G01 2061 (MD 22/08/2023) 0.36 0% STRIPS G01 2024 (MD 20/05/2023) 1.71 Canara Bank CD (MD 30/05/2023) 1.63 State Bank Of India CD (MD 12/09/2023) 1.58 Kotak Mahindra Bank CD (MD 17/08/2023) 1.58 Kotak Mahindra Bank CD (MD 12/09/2			
364 Days TBill (MD 11/05/2023) 1.59 0% STRIPS G0I 2051(MD 15/12/2023) 1.50 6. 17% G0I 2023 (MD 12/06/2023) 1.45 364 Days TBill (MD 22/06/2023) 1.44 364 Days TBill (MD 11/08/2023) 1.42 0% STRIPS G0I 2051(MD 15/06/2023) 1.34 364 Days TBill (MD 11/08/2023) 1.34 364 Days TBill (MD 10/08/2023) 0.72 364 Days TBill (MD 01/02/2023) 0.72 364 Days TBill (MD 01/02/2024) 0.66 0% STRIPS G0I 2061(MD 22/08/2023) 0.36 0% STRIPS G0I 2040(MD 02/01/2024) 0.03 MMI, Deposits, CBLO & Others 22.27 Trep-02 May 2023 6.99 SIDBI Bank CD (MD 30/05/2023) 1.73 ICICI Bank CD (MD 25/07/2023) 1.71 Canara Bank CD (MD 18/08/2023) 1.63 State Bank Of India CD (MD 12/09/2023) 1.58 Kotak Mahindra Bank CD (MD 12/09/2023) 1.58 Indian Bank CD (MD 05/02/2024) 1.03 Export Import Bank Bol India CD (MD 17/08/2023) 0.85 NABARD CD (MD 23/02/2024) 0.51 <t< td=""><td></td><td></td></t<>			
0% STRIPS 601 2051 (MD 15/12/2023) 1.50 6.17% 601 2023 (MD 12/06/2023) 1.45 364 Days TBill (MD 21/06/2023) 1.44 0% STRIPS 601 2051 (MD 15/06/2023) 1.34 0% STRIPS 601 2051 (MD 15/06/2023) 1.34 364 Days TBill (MD 14/09/2023) 1.03 364 Days TBill (MD 01/06/2023) 0.78 364 Days TBill (MD 01/06/2023) 0.72 364 Days TBill (MD 01/06/2023) 0.72 364 Days TBill (MD 04/01/2024) 0.69 0% STRIPS 601 2061 (MD 22/08/2023) 0.36 0% STRIPS 601 2040 (MD 02/01/2024) 0.03 MMI, Deposits, CBLO & Others 22.27 Trep-02 May 2023 6.99 SIDBI Bank CD (MD 30/05/2023) 2.67 Kotak Mahindra Bank CD (MD 12/09/2023) 1.73 ICICI Bank CD (MD 18/08/2023) 1.59 Sundaram Finance Ltd CP (MD 23/06/2023) 1.58 Kotak Mahindra Bank CD (MD 12/09/2023) 1.58 Kotak Mahindra Bank CD (MD 17/04/2024) 1.25 HDFC Ltd CP (MD 25/07/2023) 1.58 Kotak Mahindra Bank CD (MD 17/08/2023) 0.51 HDFC Bank Limited CD		1.70	
6.17% 601 2023 (MD 12/06/2023) 1.45 364 Days TBill (MD 22/06/2023) 1.44 364 Days TBill (MD 31/08/2023) 1.42 0% STRIPS 601 2051 (MD 15/06/2023) 1.34 364 Days TBill (MD 14/09/2023) 1.03 364 Days TBill (MD 10/06/2023) 0.78 364 Days TBill (MD 01/06/2023) 0.72 364 Days TBill (MD 01/06/2023) 0.72 364 Days TBill (MD 04/01/2024) 0.69 0% STRIPS 601 2040(MD 02/01/2024) 0.03 MMI, Deposits, CBLO & Others 22.27 Trep-02 May 2023 6.99 SIDBI Bank CD (MD 30/05/2023) 2.67 Kotak Mahindra Bank CD (MD 106/12/2023) 1.73 ICICI Bank CD (MD 18/08/2023) 1.63 State Bank Of India CD (MD 12/09/2023) 1.59 Sundaram Finance Ltd CP (MD 23/06/2023) 1.58 Kotak Mahindra Bank CD (MD 10/06/2023) 1.58 NABARD CD (MD 28/03/2024) 0.68 Union Bank Of India CD (MD 11/08/2023) 0.35 Cash & Cash Equivalent -1.47 Pension Discontinued Policy Fund 60 Government Securities 91.06<	364 Days TBill (MD 11/05/2023)	1.59	
364 Days TBill (MD 22/06/2023) 1.44 364 Days TBill (MD 31/08/2023) 1.42 0% STRIPS G01 2051(MD 15/06/2023) 1.34 364 Days TBill (MD 14/09/2023) 1.03 364 Days TBill (MD 10/08/2023) 0.78 364 Days TBill (MD 01/06/2023) 0.772 364 Days TBill (MD 01/06/2023) 0.72 364 Days TBill (MD 04/01/2024) 0.69 0% STRIPS G01 2061 (MD 22/08/2023) 0.36 0% STRIPS G01 2040(MD 02/01/2024) 0.03 MMI, Deposits, CBLO & Others SIDBI Bank CD (MD 30/05/2023) SIDBI Bank CD (MD 30/05/2023) 1.73 ICICI Bank CD (MD 18/08/2023) 1.63 State Bank Of India CD (MD 12/09/2023) 1.59 Sundaram Finance Ltd CP (MD 23/06/2023) 1.58 Kotak Mahindra Bank CD (MD 05/02/2024) 1.03 Export Import Bank Of India CD (MD 17/08/2023) 0.85 NABARD CD (MD 28/03/2024) 0.68 Vnion Bank Of India CD (MD 05/03/2024) 0.51 HDFC Ltd CP (MD 28/07/2023) 1.51 MABARD CD (MD 28/03/2024) 0.68 NABARD CD (MD 28/03/2024)	0% STRIPS GOI 2051(MD 15/12/2023)	1.50	
364 Days TBill (MD 31/08/2023) 1.42 0% STRIPS G0I 2051(MD 15/06/2023) 1.34 364 Days TBill (MD 10/08/2023) 1.03 364 Days TBill (MD 10/08/2023) 0.78 364 Days TBill (MD 10/08/2023) 0.72 364 Days TBill (MD 01/06/2023) 0.72 364 Days TBill (MD 04/01/2024) 0.69 0% STRIPS G0I 2061(MD 22/08/2023) 0.36 0% STRIPS G0I 2061(MD 22/08/2023) 0.36 0% STRIPS G0I 2040(MD 02/01/2024) 0.03 MMI, Deposits, CBLO & Others 7rep-02 May 2023 2.67 Ktotak Mahindra Bank CD (MD 05/02/2023) 1.73 ICICI Bank CD (MD 18/08/2023) 1.63 State Bank CD (MD 18/08/2023) 1.63 State Bank Of India CD (MD 17/04/2024) 1.25 Moraram Finance Ltd CP (MD 23/06/2023) 1.58 Kotak Mahindra Bank CD (MD 05/02/2024) 1.03 Export Import Bank Of India CD (MD 17/08/2023) 0.85 NABARD CD (MD 28/03/2024) 0.61 Union Bank Of India CD (MD 05/03/2024) 0.51 MDFC Ltd CP (MD 28/03/2023) 0.35 Cash & Cash Equivalent	6.17% GOI 2023 (MD 12/06/2023)	1.45	
364 Days TBill (MD 31/08/2023) 1.42 0% STRIPS G0I 2051(MD 15/06/2023) 1.34 364 Days TBill (MD 10/08/2023) 1.03 364 Days TBill (MD 10/08/2023) 0.78 364 Days TBill (MD 10/08/2023) 0.72 364 Days TBill (MD 01/06/2023) 0.72 364 Days TBill (MD 04/01/2024) 0.69 0% STRIPS G0I 2061(MD 22/08/2023) 0.36 0% STRIPS G0I 2061(MD 22/08/2023) 0.36 0% STRIPS G0I 2040(MD 02/01/2024) 0.03 MMI, Deposits, CBLO & Others 7rep-02 May 2023 2.67 Ktotak Mahindra Bank CD (MD 05/02/2023) 1.73 ICICI Bank CD (MD 18/08/2023) 1.63 State Bank CD (MD 18/08/2023) 1.63 State Bank Of India CD (MD 17/04/2024) 1.25 Moraram Finance Ltd CP (MD 23/06/2023) 1.58 Kotak Mahindra Bank CD (MD 05/02/2024) 1.03 Export Import Bank Of India CD (MD 17/08/2023) 0.85 NABARD CD (MD 28/03/2024) 0.61 Union Bank Of India CD (MD 05/03/2024) 0.51 MDFC Ltd CP (MD 28/03/2023) 0.35 Cash & Cash Equivalent			
0% STRIPS 601 2051(MD 15/06/2023) 1.34 364 Days TBill (MD 14/09/2023) 1.03 364 Days TBill (MD 10/08/2023) 0.78 364 Days TBill (MD 01/06/2023) 0.72 364 Days TBill (MD 01/06/2023) 0.72 364 Days TBill (MD 01/01/2024) 0.69 0% STRIPS 601 2061(MD 22/08/2023) 0.36 0% STRIPS 601 2040(MD 02/01/2024) 0.03 MMI, Deposits, CBLO & Others 22.27 Trep-02 May 2023 6.99 SIDBI Bank CD (MD 30/05/2023) 2.67 Kotak Mahindra Bank CD (MD 06/12/2023) 1.71 Canara Bank CD (MD 18/08/2023) 1.63 State Bank Of India CD (MD 12/09/2023) 1.59 Sundaram Finance Ltd CP (MD 23/06/2023) 1.58 Kotak Mahindra Bank CD (MD 17/04/2024) 1.25 HDFC Ltd CP (MD 25/07/2023) 1.18 Indian Bank CD (MD 05/02/2024) 0.63 NABARD CD (MD 28/03/2024) 0.61 Union Bank Of India CD (MD 17/08/2023) 0.35 Cash & Cash Equivalent -1.47 Pension Discontinued Policy Fund 60vernment Securities 91.06 364			
364 Days TBill (MD 14/09/2023) 1.03 364 Days TBill (MD 10/08/2023) 0.78 364 Days TBill (MD 01/08/2023) 0.72 364 Days TBill (MD 04/01/2024) 0.69 0% STRIPS Gol 2061(MD 22/08/2023) 0.36 0% STRIPS Gol 2061(MD 22/08/2023) 0.36 0% STRIPS Gol 2040(MD 02/01/2024) 0.03 MMI, Deposits, CBLO & Others 7 Trep-02 May 2023 6.99 SIDBI Bank CD (MD 30/05/2023) 2.67 Kotak Mahindra Bank CD (MD 06/12/2023) 1.73 ICICI Bank CD (MD 18/08/2023) 1.63 State Bank Of India CD (MD 12/09/2023) 1.59 Sundaram Finance Ltd CP (MD 23/06/2023) 1.58 Kotak Mahindra Bank CD (MD 17/04/2024) 1.25 HDFC Ltd CP (MD 25/07/2023) 1.18 Indian Bank CD (MD 18/03/2024) 0.68 Union Bank Of India CD (MD 17/08/2023) 0.85 NBARA DC D (MD 28/03/2024) 0.68 Union Bank Of India CD (MD 12/09/2023) 0.35 Cash & Cash Equivalent -1.47 Pension Discontinued Policy Fund 60 Government Securities 91.06 <td></td> <td></td>			
364 Days TBill (MD 10/08/2023) 0.78 364 Days TBill (MD 01/06/2023) 0.72 364 Days TBill (MD 04/01/2024) 0.69 0% STRIPS G0I 2061(MD 22/08/2023) 0.36 0% STRIPS G0I 2040(MD 02/01/2024) 0.03 MMI, Deposits, CBLO & Others 22.27 7rep-02 May 2023 6.99 SIDBI Bank CD (MD 30/05/2023) 2.67 Kotak Mahindra Bank CD (MD 06/12/2023) 1.73 ICICI Bank CD (MD 18/08/2023) 1.63 State Bank Of India CD (MD 18/08/2023) 1.59 Sundaram Finance Ltd CP (MD 23/06/2023) 1.58 Kotak Mahindra Bank CD (MD 17/04/2024) 1.25 HDFC Ltd CP (MD 25/07/2023) 1.18 Indian Bank CD (MD 05/02/2024) 1.03 Export Import Bank Of India CD (MD 17/08/2023) 0.85 NABARD CD (MD 28/03/2024) 0.61 Union Bank Of India CD (MD 12/09/2023) 0.35 Cash & Cash Equivalent -1.47 Pension Discontinued Policy Fund 60 Government Securities 91.06 364 Days TBill (MD 07/12/2023) 7.52.0 364 Days TBill (MD 11/06/202			
364 Days TBill (MD 01/06/2023) 0.72 364 Days TBill (MD 04/01/2024) 0.69 0% STRIPS G01 2061(MD 22/08/2023) 0.36 0% STRIPS G01 2040(MD 02/01/2024) 0.03 MMI, Deposits, CBLO & Others 222.27 Trep-02 May 2023 6.99 SIDBI Bank CD (MD 30/05/2023) 2.67 Kotak Mahindra Bank CD (MD 06/12/2023) 1.73 ICICI Bank CD (MD 18/08/2023) 1.63 State Bank Of India CD (MD 12/09/2023) 1.59 Sundaram Finance Ltd CP (MD 23/06/2023) 1.58 Kotak Mahindra Bank CD (MD 12/0204) 1.25 HDFC Ltd CP (MD 25/07/2023) 1.18 Indian Bank CD (MD 05/02/2024) 1.03 Export Import Bank 0f India CD (MD 17/08/2023) 0.85 NABARD CD (MD 08/03/2024) 0.68 NaBARD DD (D28/03/2024) 0.61 Union Bank 0f India CD (MD 05/03/2024) 0.51 HDFC Bank Limited CD (MD 01/20/03/2023) 25.10 364 Days TBill (MD 07/12/2023) 25.10 364 Days TBill (MD 01/06/2023) 5.20 364 Days TBill (MD 01/06/2023) 5.20 364 Days TBil			
364 Days TBill (MD 04/01/2024) 0.69 0% STRIPS G0I 2061 (MD 22/08/2023) 0.36 0% STRIPS G0I 2061 (MD 02/01/2024) 0.03 MMI, Deposits, CBLO & Others 22.27 Trep-02 May 2023 6.99 SIDBI Bank CD (MD 30/05/2023) 2.67 Kotak Mahindra Bank CD (MD 06/12/2023) 1.73 ICICI Bank CD (MD 18/08/2023) 1.63 State Bank Of India CD (MD 12/09/2023) 1.59 Sundaram Finance Ltd CP (MD 23/06/2023) 1.58 Kotak Mahindra Bank CD (MD 17/04/2024) 1.25 HDFC Ltd CP (MD 25/07/2023) 1.18 Indian Bank CD (MD 05/02/2024) 1.03 Export Import Bank Of India CD (MD 17/08/2023) 0.85 NABARD CD (MD 28/03/2024) 0.68 Union Bank Of India CD (MD 05/03/2024) 0.51 HDFC Bank Limited CD (MD 05/03/2024) 0.51 MDC Bank Limited CD (MD 12/09/2023) 25.10 364 Days TBill (MD 07/12/2023) 25.10 364 Days TBill (MD 18/01/2024) 9.96 7.16% 601 2023 (MD 20/05/2023) 7.32 364 Days TBill (MD 15/06/2023) 5.17			
0% STRIPS 60I 2061(MD 22/08/2023) 0.36 0% STRIPS 60I 2040(MD 02/01/2024) 0.03 MMI, Deposits, CBLO & Others 22.27 Trep-02 May 2023 6.99 SIDBI Bank CD (MD 30/05/2023) 2.67 Kotak Mahindra Bank CD (MD 06/12/2023) 1.73 ICICI Bank CD (MD 25/07/2023) 1.71 Canara Bank CD (MD 18/08/2023) 1.63 State Bank Of India CD (MD 12/09/2023) 1.59 Sundaram Finance Ltd CP (MD 23/06/2023) 1.83 HDFC Ltd CP (MD 25/07/2023) 1.18 Indiara Bank CD (MD 17/04/2024) 1.25 HDFC Ltd CP (MD 25/07/2023) 0.85 NABARD CD (MD 05/02/2024) 1.03 Export Import Bank Of India CD (MD 17/08/2023) 0.85 NABARD CD (MD 28/03/2024) 0.61 Union Bank Of India CD (MD 05/03/2024) 0.51 Government Securities 91.06 364 Days TBill (MD 07/12/2023) 25.10 364 Days TBill (MD 07/12/2023) 5.20 364 Days TBill (MD 07/12/2023) 5.17 364 Days TBill (MD 06/07/2023) 5.17 364 Days TBill (MD 06/07/2023) 5			
0% STRIPS 60I 2040(MD 02/01/2024) 0.03 MMI, Deposits, CBLO & Others 22.27 Trep-02 May 2023 6.99 SIDBI Bank CD (MD 30/05/2023) 2.67 Kotak Mahindra Bank CD (MD 06/12/2023) 1.73 ICICI Bank CD (MD 18/08/2023) 1.63 State Bank Of India CD (MD 12/09/2023) 1.59 Sundaram Finance Ltd CP (MD 23/06/2023) 1.58 Hoft CH (MD 25/07/2023) 1.18 Indian Bank CD (MD 17/04/2024) 1.25 HDFC Ltd CP (MD 25/07/2023) 1.18 Indian Bank CD (MD 05/02/2024) 1.03 Export Import Bank Of India CD (MD 17/08/2023) 0.85 NABARD CD (MD 05/02/2024) 0.61 Union Bank Of India CD (MD 05/03/2024) 0.51 HDFC Bank Limited CD (MD 12/09/2023) 0.35 Cash & Cash Equivalent -1.47 Pension Discontinued Policy Fund 0.00 Government Securities 91.06 364 Days TBiil (MD 07/12/2023) 5.10 364 Days TBiil (MD 07/12/2023) 5.10 364 Days TBiil (MD 06/07/2023) 5.17 364 Days TBiil (MD 06/07/2023) 5.17			
MMI, Deposits, CBLO & Others 22.27 Trep-02 May 2023 6.99 SIDBI Bank CD (MD 30/05/2023) 2.67 Kotak Mahindra Bank CD (MD 06/12/2023) 1.73 ICICI Bank CD (MD 25/07/2023) 1.73 ICICI Bank CD (MD 18/08/2023) 1.63 State Bank CD (MD 18/08/2023) 1.59 Sundaram Finance Ltd CP (MD 23/06/2023) 1.58 Kotak Mahindra Bank CD (MD 12/09/2023) 1.58 Kotak Mahindra Bank CD (MD 17/04/2024) 1.25 HDFC Ltd CP (MD 25/07/2023) 1.18 Indian Bank CD (MD 05/02/2024) 1.03 Export Import Bank 0f India CD (MD 17/08/2023) 0.85 NABARD CD (MD 28/03/2024) 0.68 Union Bank Of India CD (MD 05/03/2024) 0.51 HDFC Bank Limited CD (MD 12/09/2023) 0.35 Cash & Cash Equivalent -1.47 Pension Discontinued Policy Fund 60 Government Securities 91.06 364 Days TBill (MD 07/12/2023) 7.32 364 Days TBill (MD 17/06/2023) 7.32 364 Days TBill (MD 17/06/2023) 5.10 364 Days TBill (MD 01/06/2023)			
Trep-02 May 2023 6.99 SIDBI Bank CD (MD 30/05/2023) 2.67 Kotak Mahindra Bank CD (MD 06/12/2023) 1.73 ICICI Bank CD (MD 25/07/2023) 1.71 Canara Bank CD (MD 18/08/2023) 1.63 State Bank Of India CD (MD 12/09/2023) 1.59 Sundaram Finance Ltd CP (MD 23/06/2023) 1.58 Kotak Mahindra Bank CD (MD 17/04/2024) 1.25 HDFC Ltd CP (MD 25/07/2023) 1.18 Indian Bank CD (MD 05/02/2024) 1.03 Export Import Bank Df India CD (MD 17/08/2023) 0.85 NABARD CD (MD 25/07/2024) 0.68 Union Bank Of India CD (MD 05/03/2024) 0.51 HDFC Bank Limited CD (MD 12/09/2023) 0.35 Cash & Cash Equivalent -1.47 Pension Discontinued Policy Fund 60vernment Securities Government Securities 91.06 364 Days TBill (MD 07/12/2023) 25.10 364 Days TBill (MD 18/01/2024) 9.96 7.16% G0I 2023 (MD 20/05/2023) 7.32 364 Days TBill (MD 19/07/2023) 5.20 364 Days TBill (MD 06/07/2023) 5.17 364 Days TBill (MD 06	0% STRIPS GOI 2040(MD 02/01/2024)	0.03	
Trep-02 May 2023 6.99 SIDBI Bank CD (MD 30/05/2023) 2.67 Kotak Mahindra Bank CD (MD 06/12/2023) 1.73 ICICI Bank CD (MD 25/07/2023) 1.71 Canara Bank CD (MD 18/08/2023) 1.63 State Bank Of India CD (MD 12/09/2023) 1.59 Sundaram Finance Ltd CP (MD 23/06/2023) 1.58 Kotak Mahindra Bank CD (MD 17/04/2024) 1.25 HDFC Ltd CP (MD 25/07/2023) 1.18 Indian Bank CD (MD 05/02/2024) 1.03 Export Import Bank Df India CD (MD 17/08/2023) 0.85 NABARD CD (MD 25/07/2024) 0.68 Union Bank Of India CD (MD 05/03/2024) 0.51 HDFC Bank Limited CD (MD 12/09/2023) 0.35 Cash & Cash Equivalent -1.47 Pension Discontinued Policy Fund 60vernment Securities Government Securities 91.06 364 Days TBill (MD 07/12/2023) 25.10 364 Days TBill (MD 18/01/2024) 9.96 7.16% G0I 2023 (MD 20/05/2023) 7.32 364 Days TBill (MD 19/07/2023) 5.20 364 Days TBill (MD 06/07/2023) 5.17 364 Days TBill (MD 06	MMI. Deposits. CBLO & Others	22.27	
SIDBI Bank CD (MD 30/05/2023) 2.67 Kotak Mahindra Bank CD (MD 06/12/2023) 1.73 ICICI Bank CD (MD 25/07/2023) 1.71 Canara Bank CD (MD 18/08/2023) 1.63 State Bank Of India CD (MD 12/09/2023) 1.59 Sundaram Finance Ltd CP (MD 23/06/2023) 1.58 Kotak Mahindra Bank CD (MD 17/04/2024) 1.25 HDFC Ltd CP (MD 25/07/2023) 1.18 Indian Bank CD (MD 05/02/2024) 1.03 Export Import Bank Of India CD (MD 17/04/2024) 0.68 Union Bank Of India CD (MD 05/02/2024) 0.68 Union Bank Of India CD (MD 05/02/2024) 0.51 HDFC Bank Limited CD (MD 12/09/2023) 0.35 Cash & Cash Equivalent -1.47 Pension Discontinued Policy Fund 60vernment Securities Government Securities 91.06 364 Days TBill (MD 07/12/2023) 7.32 364 Days TBill (MD 11/02/2024) 9.96 7.16% G01 2023 (MD 20/05/2023) 7.32 364 Days TBill (MD 01/06/2023) 5.20 364 Days TBill (MD 01/06/2023) 5.10 364 Days TBill (MD 04/01/2024) 4.99			
Kotak Mahindra Bank CD (MD 06/12/2023) 1.73 ICICI Bank CD (MD 25/07/2023) 1.71 Canara Bank CD (MD 18/08/2023) 1.63 State Bank Of India CD (MD 12/09/2023) 1.59 Sundaram Finance Ltd CP (MD 23/06/2023) 1.58 Kotak Mahindra Bank CD (MD 17/04/2024) 1.25 HDFC Ltd CP (MD 25/07/2023) 1.18 Indian Bank CD (MD 05/02/2024) 1.03 Export Import Bank Of India CD (MD 17/08/2023) 0.85 NABARD CD (MD 28/03/2024) 0.68 Union Bank Of India CD (MD 05/03/2024) 0.51 HDFC Bank Limited CD (MD 12/09/2023) 0.35 Cash & Cash Equivalent -1.47 Pension Discontinued Policy Fund 60vernment Securities Government Securities 91.06 364 Days TBill (MD 07/12/2023) 25.10 364 Days TBill (MD 10/106/2023) 5.20 364 Days TBill (MD 11/02/2023) 5.20 364 Days TBill (MD 01/06/2023) 5.17 364 Days TBill (MD 06/07/2023) 5.17 364 Days TBill (MD 06/07/2023) 5.17 364 Days TBill (MD 08/02/2024) 4.99 364 D			
ICICI Bank CD (MD 25/07/2023) 1.71 Canara Bank CD (MD 18/08/2023) 1.63 State Bank Of India CD (MD 12/09/2023) 1.59 Sundaram Finance Ltd CP (MD 23/06/2023) 1.58 Kotak Mahindra Bank CD (MD 12/09/2023) 1.58 Kotak Mahindra Bank CD (MD 17/04/2024) 1.25 HDFC Ltd CP (MD 25/07/2023) 1.18 Indian Bank CD (MD 05/02/2024) 1.03 Export Import Bank Of India CD (MD 17/08/2023) 0.85 NABARD CD (MD 28/03/2024) 0.68 Union Bank Of India CD (MD 05/03/2024) 0.51 HDFC Bank Limited CD (MD 05/03/2024) 0.51 HDFC Bank Limited CD (MD 01/20/2023) 0.35 Cash & Cash Equivalent -1.47 Pension Discontinued Policy Fund 6 Government Securities 91.06 364 Days TBill (MD 07/12/2023) 25.10 364 Days TBill (MD 11/2023) 5.20 364 Days TBill (MD 15/06/2023) 5.20 364 Days TBill (MD 06/07/2023) 5.17 364 Days TBill (MD 06/07/2023) 5.17 364 Days TBill (MD 08/02/2024) 4.99 364 Days TBill (MD 08			
Canara Bank CD (MD 18/08/2023) 1.63 State Bank Of India CD (MD 12/09/2023) 1.59 Sundaram Finance Ltd CP (MD 23/06/2023) 1.58 Kotak Mahindra Bank CD (MD 17/04/2024) 1.25 HDFC Ltd CP (MD 25/07/2023) 1.18 Indian Bank CD (MD 05/02/2024) 1.03 Export Import Bank Of India CD (MD 17/08/2023) 0.85 NABARD CD (MD 28/03/2024) 0.68 Union Bank Of India CD (MD 05/03/2024) 0.51 HDFC Ed CD (MD 28/03/2024) 0.51 HDFC Bank Limited CD (MD 12/09/2023) 0.35 Cash & Cash Equivalent -1.47 Pension Discontinued Policy Fund 0.00 Government Securities 91.06 364 Days TBill (MD 07/12/2023) 25.10 364 Days TBill (MD 07/12/2023) 7.32 364 Days TBill (MD 07/12/2023) 5.20 364 Days TBill (MD 01/06/2023) 5.20 364 Days TBill (MD 06/07/2023) 5.17 364 Days TBill (MD 09/11/2023) 5.14 364 Days TBill (MD 08/02/2024) 4.99 364 Days TBill (MD 08/02/2024) 4.99 364 Days TBill (MD 08/02/2024) <td></td> <td></td>			
State Bank Of India CD (MD 12/09/2023) 1.59 Sundaram Finance Ltd CP (MD 23/06/2023) 1.58 Kotak Mahindra Bank CD (MD 17/04/2024) 1.25 HDFC Ltd CP (MD 25/07/2023) 1.18 Indian Bank CD (MD 05/02/2024) 1.03 Export Import Bank Df India CD (MD 17/08/2023) 0.85 NABARD CD (MD 28/03/2024) 0.68 Union Bank Of India CD (MD 05/03/2024) 0.51 HDFC Bank Limited CD (MD 12/09/2023) 0.35 Cash & Cash Equivalent -1.47 Pension Discontinued Policy Fund Government Securities 91.06 364 Days TBill (MD 07/12/2023) 25.10 364 Days TBill (MD 11/2023) 10.00 364 Days TBill (MD 11/02/2023) 7.32 364 Days TBill (MD 1/06/2023) 5.20 364 Days TBill (MD 11/06/2023) 5.20 364 Days TBill (MD 01/06/2023) 5.17 364 Days TBill (MD 09/11/2023) 5.17 364 Days TBill (MD 09/01/2024) 4.99 364 Days TBill (MD 01/01/2024) 4.99 364 Days TBill (MD 08/02/2024) 4.99 364 Days TBill (MD 01/01/2024) 4.99 364 Days TBill (MD 01/02/2023)			
Sundaram Finance Ltd CP (MD 23/06/2023) 1.58 Kotak Mahindra Bank CD (MD 17/04/2024) 1.25 HDFC Ltd CP (MD 25/07/2023) 1.18 Indian Bank CD (MD 05/02/2024) 1.03 Export Import Bank Of India CD (MD 17/08/2023) 0.85 NABARD CD (MD 26/03/2024) 0.68 Union Bank Of India CD (MD 05/03/2024) 0.51 HDFC Bank Limited CD (MD 12/09/2023) 0.35 Cash & Cash Equivalent -1.47 Pension Discontinued Policy Fund Government Securities 91.06 364 Days TBill (MD 07/12/2023) 25.10 364 Days TBill (MD 11/2/2023) 7.32 364 Days TBill (MD 17/02/2023) 7.32 364 Days TBill (MD 11/05/2023) 5.20 364 Days TBill (MD 01/06/2023) 5.19 364 Days TBill (MD 01/07/2023) 5.17 364 Days TBill (MD 09/11/2023) 5.17 364 Days TBill (MD 08/02/2024) 4.99 364 Days TBill (MD 08/02/2024) 4.99 364 Days TBill (MD 08/02/2024) 4.99 364 Days TBill (MD 11/01/2024) 4.99 364 Days TBill (MD 11/01/2024)			
Kotak Mahindra Bank CD (MD 17/04/2024) 1.25 HDFC Ltd CP (MD 25/07/2023) 1.18 Indian Bank CD (MD 05/02/2024) 1.03 Export Import Bank 0f India CD (MD 17/08/2023) 0.85 NABARD CD (MD 28/03/2024) 0.68 Union Bank 0f India CD (MD 05/02/2024) 0.51 HDFC Bank Limited CD (MD 12/09/2023) 0.35 Cash & Cash Equivalent -1.47 Pension Discontinued Policy Fund Government Securities 91.06 364 Days TBill (MD 07/12/2023) 25.10 364 Days TBill (MD 12/12/2023) 10.00 364 Days TBill (MD 16/07/2023) 7.32 364 Days TBill (MD 10/06/2023) 5.20 364 Days TBill (MD 15/06/2023) 5.19 364 Days TBill (MD 04/07/2023) 5.17 364 Days TBill (MD 04/07/2023) 5.17 364 Days TBill (MD 04/01/2024) 4.99 364 Days TBill (MD 08/02/2024)			
HDFC Ltd CP (MD 25/07/2023) 1.18 Indian Bank CD (MD 05/02/2024) 1.03 Export Import Bank Of India CD (MD 17/08/2023) 0.85 NABARD CD (MD 28/03/2024) 0.68 Union Bank Of India CD (MD 05/03/2024) 0.51 HDFC Bank Limited CD (MD 05/03/2024) 0.35 Cash & Cash Equivalent -1.47 Pension Discontinued Policy Fund Government Securities 91.06 364 Days TBill (MD 07/12/2023) 25.10 364 Days TBill (MD 07/12/2023) 10.00 364 Days TBill (MD 11/2024) 9.96 7.16% GOI 2023 (MD 20/05/2023) 7.32 364 Days TBill (MD 11/06/2023) 5.20 364 Days TBill (MD 11/06/2023) 5.11 364 Days TBill (MD 01/06/2023) 5.12 364 Days TBill (MD 01/06/2023) 5.17 364 Days TBill (MD 09/01/2024) 4.99 364 Days TBill (MD 08/02/2024) 4.99 364 Days TBill (MD 08/02/2024) 4.99 364 Days TBill (MD 08/02/2024) 4.99 364 Days TBill (MD 08/02/2024) 4.99 364 Days TBill (MD 08/02/2024) 4.99 364 Days TBill (MD 08/02/2024) 4.96 364 Days T	State Bank Of India CD (MD 12/09/2023)	1.59	
Indian Bank CD (MD 05/02/2024) 1.03 Export Import Bank Of India CD (MD 17/08/2023) 0.85 NABARD CD (MD 28/03/2024) 0.68 Union Bank Of India CD (MD 05/03/2024) 0.51 HDFC Bank Limited CD (MD 05/03/2024) 0.51 HDFC Bank Limited CD (MD 12/09/2023) 0.35 Cash & Cash Equivalent -1.47 Pension Discontinued Policy Fund Government Securities 91.06 364 Days TBill (MD 07/12/2023) 25.10 364 Days TBill (MD 01/12/2023) 10.00 364 Days TBill (MD 18/01/2024) 9.96 7.16% G01 2023 (MD 20/05/2023) 7.32 364 Days TBill (MD 01/06/2023) 5.19 364 Days TBill (MD 01/06/2023) 5.17 364 Days TBill (MD 06/07/2023) 5.17 364 Days TBill (MD 09/11/2023) 5.04 364 Days TBill (MD 08/02/2024) 4.99 364 Days TBill (MD 01/06/2023) 5.17 364 Days TBill (MD 01/02/2024) 4.99 364 Days TBill (MD 08/02/2024) 4.99 364 Days TBill (MD 01/02/2023) 3.13 <td (md<="" colspans="" tbill="" td=""><td>State Bank Of India CD (MD 12/09/2023) Sundaram Finance Ltd CP (MD 23/06/2023)</td><td>1.59 1.58</td></td>	<td>State Bank Of India CD (MD 12/09/2023) Sundaram Finance Ltd CP (MD 23/06/2023)</td> <td>1.59 1.58</td>	State Bank Of India CD (MD 12/09/2023) Sundaram Finance Ltd CP (MD 23/06/2023)	1.59 1.58
Export Import Bank Of India CD (MD 17/08/2023) 0.85 NABARD CD (MD 28/03/2024) 0.68 Union Bank Of India CD (MD 05/03/2024) 0.51 HDFC Bank Limited CD (MD 12/09/2023) 0.35 Cash & Cash Equivalent -1.47 Pension Discontinued Policy Fund Government Securities 91.06 364 Days TBill (MD 07/12/2023) 25.10 364 Days TBill (MD 12/12/2023) 10.00 364 Days TBill (MD 11/02/2023) 7.32 364 Days TBill (MD 11/02/2023) 7.32 364 Days TBill (MD 10/06/2023) 5.20 364 Days TBill (MD 15/06/2023) 5.19 364 Days TBill (MD 01/06/2023) 5.17 364 Days TBill (MD 01/06/2023) 5.17 364 Days TBill (MD 04/01/2023) 5.04 364 Days TBill (MD 04/01/2024) 4.99 364 Days TBill (MD 08/02/2024) 4.99 364 Days TBill (MD 08/02/2024) 4.99 364 Days TBill (MD 08/02/2024) 4.99 364 Days TBill (MD 11/01/2024) 4.99 364 Days TBill (MD 11/01/2023) 3.13	State Bank Of India CD (MD 12/09/2023) Sundaram Finance Ltd CP (MD 23/06/2023) Kotak Mahindra Bank CD (MD 17/04/2024)	1.59 1.58 1.25	
NABARD CD (MD 28/03/2024) 0.68 Union Bank Of India CD (MD 05/03/2024) 0.51 HDFC Bank Limited CD (MD 12/09/2023) 0.35 Cash & Cash Equivalent -1.47 Pension Discontinued Policy Fund Government Securities 91.06 364 Days TBill (MD 07/12/2023) 25.10 364 Days TBill (MD 01/12/2023) 10.00 364 Days TBill (MD 11/02(2023) 7.32 364 Days TBill (MD 1/06/2023) 7.32 364 Days TBill (MD 10/06/2023) 5.20 364 Days TBill (MD 01/06/2023) 5.19 364 Days TBill (MD 01/06/2023) 5.17 364 Days TBill (MD 01/06/2023) 5.17 364 Days TBill (MD 01/06/2023) 5.17 364 Days TBill (MD 04/01/2023) 5.04 364 Days TBill (MD 04/01/2024) 4.99 364 Days TBill (MD 08/02/2024) 4.99 364 Days TBill (MD 08/02/2024) 4.99 364 Days TBill (MD 11/01/2024) 4.99 364 Days TBill (MD 11/01/2024) 3.13 MMI, Deposits, CBLO & Others 8.94 Trep-02 May 2023 7.17 State	State Bank Of India CD (MD 12/09/2023) Sundaram Finance Ltd CP (MD 23/06/2023) Kotak Mahindra Bank CD (MD 17/04/2024) HDFC Ltd CP (MD 25/07/2023)	1.59 1.58 1.25 1.18	
Union Bank Of India CD (MD 05/03/2024) 0.51 HDFC Bank Limited CD (MD 12/09/2023) 0.35 Cash & Cash Equivalent -1.47 Pension Discontinued Policy Fund Government Securities 91.06 364 Days TBill (MD 07/12/2023) 25.10 364 Days TBill (MD 07/12/2023) 10.00 364 Days TBill (MD 18/01/2023) 9.96 7.16% Gol 2023 (MD 20/05/2023) 7.32 364 Days TBill (MD 11/05/2023) 5.20 364 Days TBill (MD 01/06/2023) 5.20 364 Days TBill (MD 01/06/2023) 5.17 364 Days TBill (MD 04/01/2023) 5.17 364 Days TBill (MD 04/01/2024) 4.99 364 Days TBill (MD 04/01/2024) 4.99 364 Days TBill (MD 08/02/2024) 4.99 364 Days TBill (MD 08/02/2024) 4.96 364 Days TBill (MD 11/01/2024) 4.99 364 Days TBill (MD 11/05/2023) 3.13 MMI, Deposits, CBLO & Others 8.94 Trep-02 May 2023 7.17 State Bank Of India CD (MD 12/09/2023) 1.53 <td>State Bank Of India CD (MD 12/09/2023) Sundaram Finance Ltd CP (MD 23/06/2023) Kotak Mahindra Bank CD (MD 17/04/2024) HDFC Ltd CP (MD 25/07/2023) Indian Bank CD (MD 05/02/2024)</td> <td>1.59 1.58 1.25 1.18 1.03</td>	State Bank Of India CD (MD 12/09/2023) Sundaram Finance Ltd CP (MD 23/06/2023) Kotak Mahindra Bank CD (MD 17/04/2024) HDFC Ltd CP (MD 25/07/2023) Indian Bank CD (MD 05/02/2024)	1.59 1.58 1.25 1.18 1.03	
HDFC Bank Limited CD (MD 12/09/2023) 0.35 Cash & Cash Equivalent -1.47 Pension Discontinued Policy Fund Government Securities 91.06 364 Days TBill (MD 07/12/2023) 25.10 364 Days TBill (MD 12/12/2023) 10.00 364 Days TBill (MD 12/12/2023) 10.00 364 Days TBill (MD 16/07/2023) 7.32 364 Days TBill (MD 11/06/2023) 5.20 364 Days TBill (MD 01/06/2023) 5.20 364 Days TBill (MD 01/06/2023) 5.17 364 Days TBill (MD 06/07/2023) 5.17 364 Days TBill (MD 09/11/2023) 5.04 364 Days TBill (MD 08/02/2024) 4.99 364 Days TBill (MD 08/02/2024) 4.99 364 Days TBill (MD 08/02/2024) 4.99 364 Days TBill (MD 11/05/2023) 3.13 MMI, Deposits, CBLO & Others 8.94 Trep-02 May 2023 7.17 State Bank 0f India CD (MD 12/09/2023) 1.53	State Bank Of India CD (MD 12/09/2023) Sundaram Finance Ltd CP (MD 23/06/2023) Kotak Mahindra Bank CD (MD 17/04/2024) HDFC Ltd CP (MD 25/07/2023) Indian Bank CD (MD 05/02/2024) Export Import Bank Of India CD (MD 17/08/2023)	1.59 1.58 1.25 1.18 1.03	
Cash & Cash Equivalent -1.47 Pension Discontinued Policy Fund Government Securities 91.06 364 Days TBill (MD 07/12/2023) 25.10 364 Days TBill (MD 12/12/2023) 10.00 364 Days TBill (MD 12/12/2023) 9.06 7.16% GOI 2023 (MD 20/05/2023) 7.32 364 Days TBill (MD 01/06/2023) 5.20 364 Days TBill (MD 01/06/2023) 5.19 364 Days TBill (MD 06/07/2023) 5.17 364 Days TBill (MD 09/01/2024) 4.99 364 Days TBill (MD 09/01/2024) 4.99 364 Days TBill (MD 08/02/2024) 4.99 364 Days TBill (MD 11/05/2023) 3.13 8.94 Trep-02 May 2023 7.17 8.94 Trep-02 May 2023 7.17 8.94 8.94 1.53	State Bank Of India CD (MD 12/09/2023) Sundaram Finance Ltd CP (MD 23/06/2023) Kotak Mahindra Bank CD (MD 17/04/2024) HDFC Ltd CP (MD 25/07/2023) Indian Bank CD (MD 05/02/2024) Export Import Bank Of India CD (MD 17/08/2023) NABARD CD (MD 28/03/2024)	1.59 1.58 1.25 1.18 1.03 0.85	
Pension Discontinued Policy Fund Government Securities 91.06 364 Days TBill (MD 07/12/2023) 25.10 364 Days TBill (MD 07/12/2023) 10.00 364 Days TBill (MD 11/2024) 9.96 7.16% 601 2023 (MD 20/05/2023) 7.32 364 Days TBill (MD 01/06/2023) 5.20 364 Days TBill (MD 06/07/2023) 5.19 364 Days TBill (MD 06/07/2023) 5.17 364 Days TBill (MD 09/11/2023) 5.04 364 Days TBill (MD 09/11/2024) 4.99 364 Days TBill (MD 11/01/2024) 4.99 364 Days TBill (MD 11/01/2024) 4.99 364 Days TBill (MD 11/05/2023) 3.13 MMI, Deposits, CBLO & Others 8.94 Trep-02 May 2023 7.17 State Bank 0f India CD (MD 12/09/2023) 1.53	State Bank Of India CD (MD 12/09/2023) Sundaram Finance Ltd CP (MD 23/06/2023) Kotak Mahindra Bank CD (MD 17/04/2024) HDFC Ltd CP (MD 25/07/2023) Indian Bank CD (MD 05/02/2024) Export Import Bank Of India CD (MD 17/08/2023) NABARD CD (MD 28/03/2024)	1.59 1.58 1.25 1.18 1.03 0.85 0.68	
Government Securities 91.06 364 Days TBill (MD 07/12/2023) 25.10 364 Days TBill (MD 12/1/2/2023) 10.00 364 Days TBill (MD 18/01/2024) 9.96 7.16% 60I 2023 (MD 20/05/2023) 7.32 364 Days TBill (MD 11/06/2023) 5.20 364 Days TBill (MD 01/06/2023) 5.20 364 Days TBill (MD 01/06/2023) 5.19 364 Days TBill (MD 06/07/2023) 5.17 364 Days TBill (MD 09/11/2023) 5.04 364 Days TBill (MD 04/01/2024) 4.99 364 Days TBill (MD 08/02/2024) 4.99 364 Days TBill (MD 11/01/2024) 4.99 364 Days TBill (MD 08/02/2024) 4.96 364 Days TBill (MD 11/05/2023) 3.13 MMI, Deposits, CBLO & Others 8.94 Trep-02 May 2023 7.17 State Bank 0f India CD (MD 12/09/2023) 1.53	State Bank Of India CD (MD 12/09/2023) Sundaram Finance Ltd CP (MD 23/06/2023) Kotak Mahindra Bank CD (MD 17/04/2024) HDFC Ltd CP (MD 25/07/2023) Indian Bank CD (MD 05/02/2024) Export Import Bank Of India CD (MD 17/08/2023) NABARD CD (MD 28/03/2024) Union Bank Of India CD (MD 05/03/2024)	1.59 1.58 1.25 1.18 1.03 0.85 0.68 0.51	
Government Securities 91.06 364 Days TBill (MD 07/12/2023) 25.10 364 Days TBill (MD 12/1/2/2023) 10.00 364 Days TBill (MD 18/01/2024) 9.96 7.16% 60I 2023 (MD 20/05/2023) 7.32 364 Days TBill (MD 11/06/2023) 5.20 364 Days TBill (MD 01/06/2023) 5.20 364 Days TBill (MD 01/06/2023) 5.19 364 Days TBill (MD 06/07/2023) 5.17 364 Days TBill (MD 09/11/2023) 5.04 364 Days TBill (MD 04/01/2024) 4.99 364 Days TBill (MD 08/02/2024) 4.99 364 Days TBill (MD 11/01/2024) 4.99 364 Days TBill (MD 08/02/2024) 4.96 364 Days TBill (MD 11/05/2023) 3.13 MMI, Deposits, CBLO & Others 8.94 Trep-02 May 2023 7.17 State Bank 0f India CD (MD 12/09/2023) 1.53	State Bank Of India CD (MD 12/09/2023) Sundaram Finance Ltd CP (MD 23/06/2023) Kotak Mahindra Bank CD (MD 17/04/2024) HDFC Ltd CP (MD 25/07/2023) Indian Bank CD (MD 05/02/2024) Export Import Bank Of India CD (MD 17/08/2023) NABARD CD (MD 28/03/2024) Union Bank Of India CD (MD 05/03/2024) Union Bank Of India CD (MD 05/03/2024) HDFC Bank Limited CD (MD 12/09/2023)	1.59 1.58 1.25 1.18 1.03 0.85 0.68 0.51 0.35	
364 Days TBill (MD 07/12/2023) 25.10 364 Days TBill (MD 21/12/2023) 10.00 364 Days TBill (MD 18/01/2024) 9.96 7.16% GOI 2023 (MD 20/05/2023) 7.32 364 Days TBill (MD 11/06/2023) 5.20 364 Days TBill (MD 01/06/2023) 5.20 364 Days TBill (MD 01/06/2023) 5.19 364 Days TBill (MD 06/07/2023) 5.17 364 Days TBill (MD 09/11/2023) 5.04 364 Days TBill (MD 04/01/2024) 4.99 364 Days TBill (MD 08/02/2024) 4.99 364 Days TBill (MD 11/05/2023) 5.17 364 Days TBill (MD 08/02/2024) 4.99 364 Days TBill (MD 11/05/2023) 3.13 MMI, Deposits, CBLO & Others 8.94 Trep-02 May 2023 7.17 State Bank 0f India CD (MD 12/09/2023) 1.53	State Bank Of India CD (MD 12/09/2023) Sundaram Finance Ltd CP (MD 23/06/2023) Kotak Mahindra Bank CD (MD 17/04/2024) HDFC Ltd CP (MD 25/07/2023) Indian Bank CD (MD 05/02/2024) Export Import Bank Of India CD (MD 17/08/2023) NABARD CD (MD 28/03/2024) Union Bank Of India CD (MD 05/03/2024) Union Bank Of India CD (MD 05/03/2024) HDFC Bank Limited CD (MD 12/09/2023) Cash & Cash Equivalent	1.59 1.58 1.25 1.18 1.03 0.85 0.68 0.51 0.35 -1.47	
364 Days TBill (MD 21/12/2023) 10.00 364 Days TBill (MD 18/01/2024) 9.96 7.16% G01 2023 (MD 20/05/2023) 7.32 364 Days TBill (MD 01/06/2023) 5.20 364 Days TBill (MD 01/06/2023) 5.20 364 Days TBill (MD 06/07/2023) 5.19 364 Days TBill (MD 06/07/2023) 5.17 364 Days TBill (MD 09/11/2023) 5.04 364 Days TBill (MD 04/01/2024) 4.99 364 Days TBill (MD 08/02/2024) 4.99 364 Days TBill (MD 11/01/2024) 4.99 364 Days TBill (MD 11/05/2023) 3.13 MMI, Deposits, CBLO & Others 8.94 Trep-02 May 2023 7.17 State Bank 0f India CD (MD 12/09/2023) 1.53	State Bank Of India CD (MD 12/09/2023) Sundaram Finance Ltd CP (MD 23/06/2023) Kotak Mahindra Bank CD (MD 17/04/2024) HDFC Ltd CP (MD 25/07/2023) Indian Bank CD (MD 05/02/2024) Export Import Bank Of India CD (MD 17/08/2023) NABARD CD (MD 28/03/2024) Union Bank Of India CD (MD 05/03/2024) HDFC Bank Limited CD (MD 12/09/2023) Cash & Cash Equivalent Pension Discontinued Policy Fund	1.59 1.58 1.25 1.18 1.03 0.85 0.68 0.51 0.35 -1.47	
364 Days TBill (MD 18/01/2024) 9.96 7.16% 60I 2023 (MD 20/05/2023) 7.32 364 Days TBill (MD 01/06/2023) 5.20 364 Days TBill (MD 15/06/2023) 5.20 364 Days TBill (MD 06/07/2023) 5.17 364 Days TBill (MD 06/07/2023) 5.17 364 Days TBill (MD 09/11/2023) 5.04 364 Days TBill (MD 09/01/2024) 4.99 364 Days TBill (MD 04/01/2024) 4.99 364 Days TBill (MD 08/02/2024) 4.99 364 Days TBill (MD 11/01/2024) 4.99 364 Days TBill (MD 11/05/2023) 3.13 MMI, Deposits, CBLO & Others 8.94 Trep-02 May 2023 7.17 State Bank 0f India CD (MD 12/09/2023) 1.53	State Bank Of India CD (MD 12/09/2023) Sundaram Finance Ltd CP (MD 23/06/2023) Kotak Mahindra Bank CD (MD 17/04/2024) HDFC Ltd CP (MD 25/07/2023) Indian Bank CD (MD 05/02/2024) Export Import Bank Of India CD (MD 17/08/2023) NABARD CD (MD 28/03/2024) Union Bank Of India CD (MD 05/03/2024) HDFC Bank Limited CD (MD 12/09/2023) Cash & Cash Equivalent Pension Discontinued Policy Fund Government Securities	1.59 1.58 1.25 1.18 1.03 0.85 0.68 0.51 0.35 -1.47 91.06	
7.16% 60I 2023 (MD 20/05/2023) 7.32 364 Days TBill (MD 01/06/2023) 5.20 364 Days TBill (MD 15/06/2023) 5.19 364 Days TBill (MD 06/07/2023) 5.17 364 Days TBill (MD 09/11/2023) 5.04 364 Days TBill (MD 09/01/2023) 5.04 364 Days TBill (MD 09/01/2024) 4.99 364 Days TBill (MD 04/01/2024) 4.99 364 Days TBill (MD 08/02/2024) 4.99 364 Days TBill (MD 11/01/2024) 4.99 364 Days TBill (MD 11/05/2023) 3.13 MMI, Deposits, CBLO & Others 8.94 Trep-02 May 2023 7.17 State Bank 0f India CD (MD 12/09/2023) 1.53	State Bank Of India CD (MD 12/09/2023) Sundaram Finance Ltd CP (MD 23/06/2023) Kotak Mahindra Bank CD (MD 17/04/2024) HDFC Ltd CP (MD 25/07/2023) Indian Bank CD (MD 05/02/2024) Export Import Bank Of India CD (MD 17/08/2023) NABARD CD (MD 28/03/2024) Union Bank Of India CD (MD 05/03/2024) HDFC Bank Limited CD (MD 12/09/2023) Cash & Cash Equivalent Pension Discontinued Policy Fund Government Securities 364 Days TBill (MD 07/12/2023)	1.59 1.58 1.25 1.18 1.03 0.85 0.68 0.51 0.35 -1.47 91.06 25.10	
364 Days TBill (MD 01/06/2023) 5.20 364 Days TBill (MD 15/06/2023) 5.19 364 Days TBill (MD 06/07/2023) 5.17 364 Days TBill (MD 09/11/2023) 5.04 364 Days TBill (MD 09/01/2023) 5.04 364 Days TBill (MD 09/01/2024) 4.99 364 Days TBill (MD 11/01/2024) 4.99 364 Days TBill (MD 11/01/2024) 4.99 364 Days TBill (MD 11/01/2024) 4.96 364 Days TBill (MD 11/05/2023) 3.13 MMI, Deposits, CBLO & Others 8.94 Trep-02 May 2023 7.17 State Bank 0f India CD (MD 12/09/2023) 1.53	State Bank Of India CD (MD 12/09/2023) Sundaram Finance Ltd CP (MD 23/06/2023) Kotak Mahindra Bank CD (MD 17/04/2024) HDFC Ltd CP (MD 25/07/2023) Indian Bank CD (MD 05/02/2024) Export Import Bank Of India CD (MD 17/08/2023) NABARD CD (MD 28/03/2024) Union Bank Of India CD (MD 17/08/2023) NABARD CD (MD 28/03/2024) HDFC Bank Limited CD (MD 12/09/2023) Cash & Cash Equivalent Pension Discontinued Policy Fund Government Securities 364 Days TBill (MD 07/12/2023) 364 Days TBill (MD 21/12/2023)	1.59 1.58 1.25 1.18 1.03 0.85 0.68 0.51 0.35 -1.47 91.06 25.10 10.00	
364 Days TBill (MD 15/06/2023) 5.19 364 Days TBill (MD 06/07/2023) 5.17 364 Days TBill (MD 09/11/2023) 5.04 364 Days TBill (MD 04/01/2024) 4.99 364 Days TBill (MD 04/01/2024) 4.99 364 Days TBill (MD 08/02/2024) 4.99 364 Days TBill (MD 08/02/2024) 4.96 364 Days TBill (MD 11/01/2024) 3.13 MMI, Deposits, CBLO & Others 8.94 Trep-02 May 2023 7.17 State Bank 0f India CD (MD 12/09/2023) 1.53	State Bank Of India CD (MD 12/09/2023) Sundaram Finance Ltd CP (MD 23/06/2023) Kotak Mahindra Bank CD (MD 17/04/2024) HDFC Ltd CP (MD 25/07/2023) Indian Bank CD (MD 05/02/2024) Export Import Bank Of India CD (MD 17/08/2023) NABARD CD (MD 28/03/2024) Union Bank Of India CD (MD 05/03/2024) HDFC Bank Limited CD (MD 12/09/2023) Cash & Cash Equivalent Pension Discontinued Policy Fund Government Securities 364 Days TBill (MD 07/12/2023) 364 Days TBill (MD 18/01/2024)	1.59 1.58 1.25 1.18 1.03 0.85 0.68 0.51 0.35 0.35 0.35 0.35 0.35 0.35 0.35 0.35	
364 Days TBill (MD 06/07/2023) 5.17 364 Days TBill (MD 09/11/2023) 5.04 364 Days TBill (MD 04/01/2024) 4.99 364 Days TBill (MD 11/01/2024) 4.99 364 Days TBill (MD 11/02/2024) 4.96 364 Days TBill (MD 04/01/2024) 4.96 364 Days TBill (MD 11/05/2023) 3.13 MMI, Deposits, CBLO & Others 8.94 Trep-02 May 2023 7.17 State Bank 0f India CD (MD 12/09/2023) 1.53	State Bank Of India CD (MD 12/09/2023) Sundaram Finance Ltd CP (MD 23/06/2023) Kotak Mahindra Bank CD (MD 17/04/2024) HDFC Ltd CP (MD 25/07/2023) Indian Bank CD (MD 05/02/2024) Export Import Bank Of India CD (MD 05/03/2024) Union Bank Of India CD (MD 05/03/2024) UD FC Bank Limited CD (MD 05/03/2024) HDFC Bank Limited CD (MD 12/09/2023) Cash & Cash Equivalent Pension Discontinued Policy Fund Government Securities 364 Days TBill (MD 07/12/2023) 364 Days TBill (MD 18/01/2024) 7.16% G0I 2023 (MD 20/05/2023)	1.59 1.58 1.25 1.18 1.03 0.85 0.68 0.51 0.35 -1.47 91.06 25.10 10.00 9.96 7.32	
364 Days TBill (MD 09/11/2023) 5.04 364 Days TBill (MD 04/01/2024) 4.99 364 Days TBill (MD 11/01/2024) 4.99 364 Days TBill (MD 11/01/2024) 4.99 364 Days TBill (MD 08/02/2024) 4.96 364 Days TBill (MD 11/05/2023) 3.13 MMI, Deposits, CBLO & Others 8.94 Trep-02 May 2023 7.17 State Bank 0f India CD (MD 12/09/2023) 1.53	State Bank Of India CD (MD 12/09/2023) Sundaram Finance Ltd CP (MD 23/06/2023) Kotak Mahindra Bank CD (MD 17/04/2024) HDFC Ltd CP (MD 25/07/2023) Indian Bank CD (MD 05/02/2024) Export Import Bank Of India CD (MD 17/08/2023) NABARD CD (MD 28/03/2024) Union Bank Of India CD (MD 05/03/2024) HDFC Bank Limited CD (MD 12/09/2023) Cash & Cash Equivalent Pension Discontinued Policy Fund Government Securities 364 Days TBill (MD 07/12/2023) 364 Days TBill (MD 18/01/2024) 7.16% Gol 2023 (MD 20/05/2023) 364 Days TBill (MD 01/06/2023)	1.59 1.58 1.25 1.18 1.03 0.85 0.68 0.51 0.35 -1.47 91.06 25.10 10.00 9.96 7.32 5.20	
364 Days TBill (MD 04/01/2024) 4.99 364 Days TBill (MD 11/01/2024) 4.99 364 Days TBill (MD 08/02/2024) 4.96 364 Days TBill (MD 11/05/2023) 3.13 MMI, Deposits, CBLO & Others 8.94 Trep-02 May 2023 7.17 State Bank 0f India CD (MD 12/09/2023) 1.53	State Bank Of India CD (MD 12/09/2023) Sundaram Finance Ltd CP (MD 23/06/2023) Kotak Mahindra Bank CD (MD 17/04/2024) HDFC Ltd CP (MD 25/07/2023) Indian Bank CD (MD 05/02/2024) Export Import Bank Of India CD (MD 17/08/2023) NABARD CD (MD 28/03/2024) Union Bank Of India CD (MD 05/03/2024) HDFC Bank Limited CD (MD 12/09/2023) Cash & Cash Equivalent Pension Discontinued Policy Fund Government Securities 364 Days TBill (MD 07/12/2023) 364 Days TBill (MD 112/01/2024) 7.16% Gol 2023 (MD 20/05/2023) 364 Days TBill (MD 01/06/2023) 364 Days TBill (MD 11/06/2023) 364 Days TBill (MD 01/06/2023)	1.59 1.58 1.25 1.18 1.03 0.85 0.68 0.51 0.35 -1.47 91.06 25.10 10.00 9.96 7.32 5.20 5.19	
364 Days TBill (MD 11/01/2024) 4.99 364 Days TBill (MD 08/02/2024) 4.96 364 Days TBill (MD 11/05/2023) 3.13 MMI, Deposits, CBLO & Others 8.94 Trep-02 May 2023 7.17 State Bank 0f India CD (MD 12/09/2023) 1.53	State Bank Of India CD (MD 12/09/2023) Sundaram Finance Ltd CP (MD 23/06/2023) Kotak Mahindra Bank CD (MD 17/04/2024) HDFC Ltd CP (MD 25/07/2023) Indian Bank CD (MD 05/02/2024) Export Import Bank Of India CD (MD 17/08/2023) NABARD CD (MD 28/03/2024) Union Bank Of India CD (MD 05/03/2024) HDFC Bank Limited CD (MD 12/09/2023) Cash & Cash Equivalent Pension Discontinued Policy Fund Government Securities 364 Days TBill (MD 07/12/2023) 364 Days TBill (MD 112/01/2024) 7.16% Gol 2023 (MD 20/05/2023) 364 Days TBill (MD 01/06/2023) 364 Days TBill (MD 11/06/2023) 364 Days TBill (MD 01/06/2023)	1.59 1.58 1.25 1.18 1.03 0.85 0.68 0.51 0.35 -1.47 91.06 25.10 10.00 9.96 7.32 5.20 5.19	
364 Days TBill (MD 11/01/2024) 4.99 364 Days TBill (MD 08/02/2024) 4.96 364 Days TBill (MD 11/05/2023) 3.13 MMI, Deposits, CBLO & Others 8.94 Trep-02 May 2023 7.17 State Bank 0f India CD (MD 12/09/2023) 1.53	State Bank Of India CD (MD 12/09/2023) Sundaram Finance Ltd CP (MD 23/06/2023) Kotak Mahindra Bank CD (MD 17/04/2024) HDFC Ltd CP (MD 25/07/2023) Indian Bank CD (MD 05/02/2024) Export Import Bank Of India CD (MD 17/08/2023) NABARD CD (MD 28/03/2024) Union Bank Of India CD (MD 17/08/2023) NABARD CD (MD 28/03/2024) HDFC Bank Limited CD (MD 12/09/2023) Cash & Cash Equivalent Pension Discontinued Policy Fund Government Securities 364 Days TBill (MD 07/12/2023) 364 Days TBill (MD 11/02/2024) 7.16% G0I 2023 (MD 20/05/2023) 364 Days TBill (MD 11/06/2023) 364 Days TBill (MD 15/06/2023) 364 Days TBill (MD 16/07/2023)	1.59 1.58 1.25 1.18 1.03 0.85 0.68 0.51 0.35 -1.47 91.06 25.10 10.00 9.96 7.32 5.20 5.19 5.17	
364 Days TBill (MD 08/02/2024) 4.96 364 Days TBill (MD 11/05/2023) 3.13 MMI, Deposits, CBLO & Others 8.94 Trep-02 May 2023 7.17 State Bank 0f India CD (MD 12/09/2023) 1.53	State Bank Of India CD (MD 12/09/2023) Sundaram Finance Ltd CP (MD 23/06/2023) Kotak Mahindra Bank CD (MD 17/04/2024) HDFC Ltd CP (MD 25/07/2023) Indian Bank CD (MD 05/02/2024) Export Import Bank Of India CD (MD 17/08/2023) NABARD CD (MD 28/03/2024) Union Bank Of India CD (MD 17/08/2023) NABARD CD (MD 28/03/2024) Union Bank Of India CD (MD 12/09/2023) Cash & Cash Equivalent Pension Discontinued Policy Fund Government Securities 364 Days TBill (MD 07/12/2023) 364 Days TBill (MD 18/01/2024) 7.16% 601 2023 (MD 20/05/2023) 364 Days TBill (MD 01/06/2023) 364 Days TBill (MD 06/07/2023) 364 Days TBill (MD 06/07/2023) 364 Days TBill (MD 09/11/2023)	1.59 1.58 1.25 1.18 1.03 0.85 0.68 0.51 0.35 -1.47 91.06 25.10 10.00 9.96 7.32 5.20 5.19 5.17 5.04	
364 Days TBill (MD 11/05/2023) 3.13 MMI, Deposits, CBLO & Others 8.94 Trep-02 May 2023 7.17 State Bank 0f India CD (MD 12/09/2023) 1.53	State Bank Of India CD (MD 12/09/2023) Sundaram Finance Ltd CP (MD 23/06/2023) Kotak Mahindra Bank CD (MD 17/04/2024) HDFC Ltd CP (MD 25/07/2023) Indian Bank CD (MD 05/02/2024) Export Import Bank N0 India CD (MD 05/02/2024) Union Bank OC (MD 05/02/2024) Union Bank Of India CD (MD 05/03/2024) Union Bank Of India CD (MD 05/03/2024) HDFC Bank Limited CD (MD 12/09/2023) Cash & Cash Equivalent Covernment Securities 364 Days TBill (MD 07/12/2023) 364 Days TBill (MD 11/06/2023) 364 Days TBill (MD 10/05/2023) 364 Days TBill (MD 10/06/2023) 364 Days TBill (MD 10/06/2023) 364 Days TBill (MD 10/06/2023) 364 Days TBill (MD 06/07/2023) 364 Days TBill (MD 09/11/2023) 364 Days TBill (MD 09/11/2023) 364 Days TBill (MD 09/11/2024)	1.59 1.58 1.25 1.18 1.03 0.85 0.68 0.51 0.35 -1.47 91.06 25.10 10.00 9.96 7.32 5.20 5.19 5.17 5.04 4.99	
MMI, Deposits, CBLO & Others 8.94 Trep-02 May 2023 7.17 State Bank 0f India CD (MD 12/09/2023) 1.53	State Bank Of India CD (MD 12/09/2023) Sundaram Finance Ltd CP (MD 23/06/2023) Kotak Mahindra Bank CD (MD 17/04/2024) HDFC Ltd CP (MD 25/07/2023) Indian Bank CD (MD 05/02/2024) Export Import Bank Df India CD (MD 17/08/2023) NABARD CD (MD 28/03/2024) Union Bank Of India CD (MD 12/09/2023) Cash & Cash Equivalent Pension Discontinued Policy Fund Government Securities 364 Days TBill (MD 07/12/2023) 364 Days TBill (MD 18/01/2024) 7.16% 601 2023 (MD 20/05/2023) 364 Days TBill (MD 16/06/2023) 364 Days TBill (MD 06/07/2023) 364 Days TBill (MD 06/07/2024) 364 Days TBill (MD 06/07/2024) 364 Days TBill (MD 06/07/2024)	1.59 1.58 1.25 1.18 1.03 0.85 0.68 0.51 0.35 -1.47 91.06 25.10 10.00 9.96 7.32 5.20 5.19 5.17 5.04 4.99 4.99	
Trep-02 May 2023 7.17 State Bank Of India CD (MD 12/09/2023) 1.53	State Bank Of India CD (MD 12/09/2023) Sundaram Finance Ltd CP (MD 23/06/2023) Kotak Mahindra Bank CD (MD 17/04/2024) HDFC Ltd CP (MD 25/07/2023) Indian Bank CD (MD 05/02/2024) Export Import Bank Of India CD (MD 17/08/2023) NABARD CD (MD 28/03/2024) Union Bank Of India CD (MD 17/08/2023) NABARD CD (MD 28/03/2024) HDFC Bank Limited CD (MD 12/09/2023) Cash & Cash Equivalent Pension Discontinued Policy Fund Government Securities 364 Days TBill (MD 07/12/2023) 364 Days TBill (MD 18/01/2024) 7.16% GOI 2023 (MD 09/05/2023) 364 Days TBill (MD 01/06/2023) 364 Days TBill (MD 06/07/2023) 364 Days TBill (MD 09/11/2024) 364 Days TBill (MD 09/12023) 364 Days TBill (MD 04/01/2024) 364 Days TBill (MD 04/01/2024)<	1.59 1.58 1.25 1.18 1.03 0.85 0.68 0.51 0.35 -1.47 91.06 25.10 10.00 9.96 7.32 5.20 5.19 5.17 5.04 4.99 4.99 4.96	
State Bank Of India CD (MD 12/09/2023) 1.53	State Bank Of India CD (MD 12/09/2023) Sundaram Finance Ltd CP (MD 23/06/2023) Kotak Mahindra Bank CD (MD 17/04/2024) HDFC Ltd CP (MD 25/07/2023) Indian Bank CD (MD 05/02/2024) Export Import Bank Of India CD (MD 17/08/2023) NABARD CD (MD 28/03/2024) Union Bank Of India CD (MD 12/09/2023) Cash & Cash Equivalent Pension Discontinued Policy Fund Government Securities 364 Days TBill (MD 07/12/2023) 364 Days TBill (MD 18/01/2024) 7.16% 60I 2023 (MD 20/05/2023) 364 Days TBill (MD 16/01/2024) 7.16% 60I 2023 (MD 09/11/2023) 364 Days TBill (MD 10/06/2023) 364 Days TBill (MD 06/07/2023) 364 Days TBill (MD 06/07/2024) 364 Days TBill (MD 04/01/2024) 364 Days TBill (MD 11/07/2024) 364 Days TBill (MD 11/07/2024) 364 Days TBill (MD 11/07/2024) 364 Days TBill (MD 11/07/2024) </td <td>1.59 1.58 1.25 1.18 1.03 0.85 0.68 0.51 0.35 -1.47 91.06 25.10 10.00 9.96 7.32 5.20 5.19 5.17 5.04 4.99 4.99 4.96 3.13</td>	1.59 1.58 1.25 1.18 1.03 0.85 0.68 0.51 0.35 -1.47 91.06 25.10 10.00 9.96 7.32 5.20 5.19 5.17 5.04 4.99 4.99 4.96 3.13	
	State Bank Of India CD (MD 12/09/2023) Sundaram Finance Ltd CP (MD 23/06/2023) Kotak Mahindra Bank CD (MD 17/04/2024) HDFC Ltd CP (MD 25/07/2023) Indian Bank CD (MD 05/02/2024) Export Import Bank Of India CD (MD 17/08/2023) NABARD CD (MD 28/03/2024) Union Bank Of India CD (MD 11/08/2023) NABARD CD (MD 28/03/2024) HDFC Bank Limited CD (MD 12/09/2023) Cash & Cash Equivalent Pension Discontinued Policy Fund Government Securities 364 Days TBill (MD 07/12/2023) 364 Days TBill (MD 18/01/2024) 7.16% GOI 2023 (MD 20/05/2023) 364 Days TBill (MD 15/06/2023) 364 Days TBill (MD 01/06/2023) 364 Days TBill (MD 01/06/2023) 364 Days TBill (MD 01/06/2023) 364 Days TBill (MD 04/01/2024) 364 Days TBill (MD 11/01/2024) 364 Days TBill (MD 11/01/2024) 364 Days TBill (MD 11/01/2023	1.59 1.58 1.25 1.18 1.03 0.85 0.68 0.51 0.35 -1.47 91.06 25.10 10.00 9.96 7.32 5.20 5.19 5.17 5.04 4.99 4.99 4.99 4.96 3.13 8.94	
Lash & Lash Equivalent 0.24	State Bank Of India CD (MD 12/09/2023) Sundaram Finance Ltd CP (MD 23/06/2023) Kotak Mahindra Bank CD (MD 17/04/2024) HDFC Ltd CP (MD 25/07/2023) Indian Bank CD (MD 05/02/2024) Export Import Bank Of India CD (MD 17/08/2023) NABARD CD (MD 28/03/2024) Union Bank Of India CD (MD 17/08/2023) NABARD CD (MD 28/03/2024) HDFC Bank Limited CD (MD 12/09/2023) Cash & Cash Equivalent Pension Discontinued Policy Fund Government Securities 364 Days TBill (MD 07/12/2023) 364 Days TBill (MD 11/01/2024) 7.16% Gol 2023 (MD 20/05/2023) 364 Days TBill (MD 10/06/2023) 364 Days TBill (MD 01/06/2023) 364 Days TBill (MD 01/07/2023) 364 Days TBill (MD 06/07/2023) 364 Days TBill (MD 08/02/2024) 364 Days TBill (MD 11/01/2024) 364 Days TBill (MD 08/02/2024) 364 Days TBill (MD 11/01/2024) 364 Days TBill (MD 11/01/2024) 364 Days TBill (MD 08/02/2024	1.59 1.58 1.25 1.18 1.03 0.85 0.68 0.51 0.35 -1.47 91.06 25.10 10.00 9.96 7.32 5.20 5.19 5.17 5.04 4.99 4.99 4.99 4.96 3.13 8.94 7.17	
	State Bank Of India CD (MD 12/09/2023) Sundaram Finance Ltd CP (MD 23/06/2023) Kotak Mahindra Bank CD (MD 17/04/2024) HDFC Ltd CP (MD 25/07/2023) Indian Bank CD (MD 05/02/2024) Export Import Bank Of India CD (MD 17/08/2023) NABARD CD (MD 28/03/2024) Union Bank Of India CD (MD 17/08/2023) NABARD CD (MD 28/03/2024) HDFC Bank Limited CD (MD 12/09/2023) Cash & Cash Equivalent Pension Discontinued Policy Fund Government Securities 364 Days TBill (MD 07/12/2023) 364 Days TBill (MD 11/02/2023) 364 Days TBill (MD 11/02/2023) 364 Days TBill (MD 11/06/2023) 364 Days TBill (MD 01/06/2023) 364 Days TBill (MD 01/06/2023) 364 Days TBill (MD 01/06/2023) 364 Days TBill (MD 01/02/2023) 364 Days TBill (MD 08/02/2024) 364 Days TBill (MD 11/01/2024) 364 Days TBill (MD 11/05/2023) <td (md="" 02="" 11="" <="" colspase="" tbill="" td=""><td>1.59 1.58 1.25 1.18 1.03 0.85 0.68 0.51 0.35 -1.47 91.06 25.10 10.00 9.96 7.32 5.20 5.19 5.17 5.04 4.99 4.91 5.17 5.04 4.99 4.99 4.99 4.99 4.95 5.17 5.04 4.99 4.99 5.17 5.04 4.99 5.17 5.04 5.19 5.17 5.04 4.99 4.99 5.17 5.04 5.19 5.17 5.04 5.19 5.17 5.04 5.19 5.17 5.04 4.99 5.17 5.04 5.19 5.17 5.04 5.19 5.17 5.04 5.19 5.17 5.04 4.99 4.99 5.17 5.04 5.13 5.14 5.15 5.</td></td>	<td>1.59 1.58 1.25 1.18 1.03 0.85 0.68 0.51 0.35 -1.47 91.06 25.10 10.00 9.96 7.32 5.20 5.19 5.17 5.04 4.99 4.91 5.17 5.04 4.99 4.99 4.99 4.99 4.95 5.17 5.04 4.99 4.99 5.17 5.04 4.99 5.17 5.04 5.19 5.17 5.04 4.99 4.99 5.17 5.04 5.19 5.17 5.04 5.19 5.17 5.04 5.19 5.17 5.04 4.99 5.17 5.04 5.19 5.17 5.04 5.19 5.17 5.04 5.19 5.17 5.04 4.99 4.99 5.17 5.04 5.13 5.14 5.15 5.</td>	1.59 1.58 1.25 1.18 1.03 0.85 0.68 0.51 0.35 -1.47 91.06 25.10 10.00 9.96 7.32 5.20 5.19 5.17 5.04 4.99 4.91 5.17 5.04 4.99 4.99 4.99 4.99 4.95 5.17 5.04 4.99 4.99 5.17 5.04 4.99 5.17 5.04 5.19 5.17 5.04 4.99 4.99 5.17 5.04 5.19 5.17 5.04 5.19 5.17 5.04 5.19 5.17 5.04 4.99 5.17 5.04 5.19 5.17 5.04 5.19 5.17 5.04 5.19 5.17 5.04 4.99 4.99 5.17 5.04 5.13 5.14 5.15 5.

For any service related queries, please contact us:

്ര 1800 270 7000

care.lifeinsurance@adityabirlacapital.com

adityabirlasunlifeinsurance.com

Aditya Birla Sun Life Insurance Company Limited (Formerly known as Birla Sun Life Insurance Company Limited) Write to us at: Customer Service, Aditya Birla Sun Life Insurance Company Limited, G Corp Tech Park, 6th Floor, Kasar Wadavali, Ghodbunder Road, Thane - 400601. Registered office: Aditya Birla Sun Life Insurance Company Limited, One Indiabulls Centre, Tower 1, 16th Floor, Jupiter Mill Compound, 841, Senapati Bapat Marg, Elphinstone Road, Mumbai - 400 013 Tel. No. +91 22 6723 9100 | CIN: U99999MH2000PLC128110 | Reg. No. 109



adityabirlacapital.com

All Rights Reserved. No part of this publication may be reproduced or transmitted in any form or by any means, electronic or mechanical, including photocopy, recording or any information storage and retrieval system, without permission in writing from Aditya Birla Sun Life Insurance Company Limited.