Individual Fund Factsheet September 2023

Life Insurance

Aditya Birla Sun Life Insurance Company Limited



Aditya Birla Sun Life Insurance Company Limited | adityabirlasunlifeinsurance.com

LIFE INSURANCE

Aditya Birla Sun Life Insurance Company Limited



PROTECTING INVESTING FINANCING ADVISING

Index	Page No.
Market Outlook	1
Fund Management Details	3
Investment Performance	4
Liquid Plus	6
Assure Fund	7
Income Advantage Fund	8
Income Advantage Guaranteed Fund	9
Protector Fund	10
Builder Fund	11
Balancer Fund	12
Enhancer Fund	13
Creator Fund	14
Magnifier Fund	15
Maximiser Fund	16
Maximiser Guaranteed Fund	17
Super 20 Fund	18
Multiplier Fund	19
Pure Equity Fund	20
Value & Momentum Fund	21
Capped Nifty Index Fund	22
Asset Allocation Fund	23
MNC Fund	24
Platinum Premier Fund	25
Platinum Advantage Fund	26
Foresight Single Pay Fund	27
Foresight 5 Pay Fund	28
Titanium I Fund	29
Pension Nourish Fund	30
Pension Growth Fund	31
Pension Enrich Fund	32
Linked Discontinued Policy Fund	33
Pension Discountinued Fund	34
Annexure	35

Market Update

Economy Review

The key events in the month were -

Domestic Factors

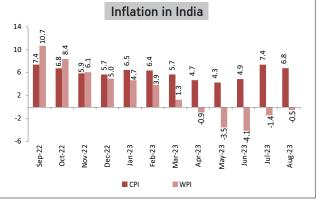
- a) CAD- Current account deficit in Q1FY24 widened to \$9.2 bn (1.1% of GDP) from \$1.4 bn in Q4FY23 led by widening of non-oil goods trade deficit to \$32 bn.
- b) GST Collection-India's GST collection in September'23 rose 10% yoy to Rs 1.63 tn.
- c) Manufacturing PMI- India's Manufacturing PMI eased to a 5 month low in September'23 to 57.5.
- d) Trade Deficit- India's trade deficit widened to \$24.2bn in the month of August'23 from \$20.7 bn last month due to sharp increase in non-oil imports.
- e) Monsoon-FY24 monsoon ended at 94% long period average with spatial distribution remaining uneven.
- f) India Bond Index Inclusion- JP Morgan announced that it will include Indian government bonds in its emerging market debt index from June'24.

Global Factors

- a) FED- The FOMC, inline with expectations, maintained the Federal Funds Rate target range at 5.25-5.50% but hawkish stance drove the US 10 year above 4.6% mark.
- b) US Manufacturing PMI- US Manufacturing PMI continues to be below 50 indicating contraction since November'22 except one month. September'23 Manufacturing PMI came in at 49.5.
- c) Eurozone PMI- Eurozone Manufacturing and Services PMI remain below the 50 mark in September'23, indicating contraction.
- d) Crude Oil- Crude oil prices touched \$95/ barrel, highest in this year on the back of extension of supply cut by Saudi Arabia of ~1 mbpd in the month of September. This coincided with high demand driving season in US which pushed demand.

Domestic Macro Economic Data

Inflation- India's CPI Inflation moderated to 6.8% in August Vs 7.4% last month, mainly on account of decline in vegetable prices. India's WPI for August'23 was -0.5% Vs -1.4% in July'23, fifth straight month of negative inflation.



Source: Tradingeconomics.com

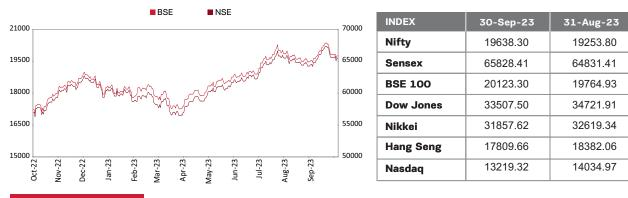
Market Update

Outlook for Equities

The Nifty rose 2% in the month of September'23 while most globally markets corrected on weak macro data from US, Eurozone and China. Mid-cap and Small-cap indices outperformed the large-cap and were up 3.6% and 4.1% respectively. US and Eurozone manufacturing PMI remains weak, below the 50 mark indicating contraction. Crude oil prices touched \$95/barrel in September'23, highest in this year on extension of supply cut by Saudi Arabia. Despite global challenges, India's bond index inclusion in emerging market debt index kept sentiments upbeat.

On the domestic front, Current Account Deficit in Q1FY24 widened to \$9.2 bn (1.1% of GDP) from \$1.4 bn in Q4FY23. GST collection remain buoyant in September'23 rose 10% yoy to Rs 1.63 tn. Government increased windfall tax on petroleum crude. FY24 monsoon ended at 94% of its long period average with spatial distribution remaining uneven. FIIs turned net sellers in the month of September'23 to the tune of \$2.3 bn while DIIs remained net buyers to the tune of \$2.4 bn.

We expect Nifty corporate earnings to grow at around 14% CAGR from FY23-25. Nifty is currently trading at ~19x FY25e P/E, post the run up in over last 6 months. We believe that markets will consolidate for some time before the next upmove. Investors can continue to invest in equities from a long-term perspective.



Outlook for Debt

September'23 has been a month of constructive news flow in domestic markets, marred by higher US yields which have dampened the sentiment. JP Morgan included India's Fully Accessible Route (FAR) securities in the JP Morgan GBI-EM Global Diversified Index from 28th June'24, with a weight of 10%, staggered over 10 months. This inclusion has a potential of around \$30 bn of inflows over the next 18 months. Around \$330 bn (Rs 27 tn) of FAR securities are eligible for inclusion of the outstanding FAR securities of \$400 bn (Rs 33 tn). FPIs ownership of Indian GSecs to rise to around 3.5-4.0% by end-FY25 from 1.6% currently.

Borrowing program of Government for the H2FY24 has lower net supply at Rs 3.7tn versus Rs 7.3tn in H1FY24. The central government, in line with expectations, announced its H2FY24 borrowing program of Rs 6.55tn (FY24BE borrowing of Rs 15.4tn). A 50 year segment was introduced with 4.6% of total supply. SDL borrowing in Q3FY24 on a gross basis is at Rs 2.37tn, lower than expectations. Liquidity in the banking system slipped into deficit towards mid-September to the extent of Rs 1.50tn. However, as government cash balances were in surplus overall core liquidity remained in surplus.

Monsoon ended at 94% of its long period average. On a cumulative basis, rainfall was normal in North West, Central India, and Southern India, while it was relatively weaker in East and North East India Compared to same period last year, rice sowing was 1.9% higher while pulses acreage was 4.2% lower than last year. Inflation levels moderated as CPI for August'23 came at 6.8% due to lower vegetable prices with core CPI at 4.90%. WPI inflation reduced it's overall negative to -0.50% as primary article, fuel and power inflation rose. Merchandise trade deficit widened in August'23 to \$24.2 bn, also Q1FY24 current account deficit widened to \$9.2bn (~1.1% of GDP), raising estimates of higher CAD for FY24.

Global scenario was far from benign as crude oil prices climbed upward on supply concerns exacerbated by declining inventories in US. A 9.70% up move to \$95.31/bbl in Brent prices was accompanied by a rise in US treasury yields. FOMC maintained a hawkish stance in September'23 lowering expectations of rate cuts in 2025 by a whopping 50 bps. BoJ maintained its policy rate and yield curve control policy unchanged in September'23 but Japanese Government bonds have continued their upwards march touching 0.80%. Above in addition to relatively higher quantum of treasury bonds supply and "higher for longer" theme of Federal Reserve led to a rout in US yields, with 10 year rising to 4.88% recently from 4.09% in end August'23, up 79 bps. ECB however gave a dovish hike of 25bps taking key deposit rate to 4%, as markets believed that the rate has been reached which if maintained for long will lead to inflation coming off.

In the near term markets will watch for RBI MPC on 6th October'23, local liquidity conditions, reaction of domestic players to supply of dated securities in coming weeks and direction of global yields. 10 year Gsec closed at 7.22% on 29th September'23 up 8 bps during the month. 7.18% GOI 2033 is the new 10 year benchmark now. 10 year Gsec is likely to remain in a range of 7.00%-7.30% in the near term. Spread of 10 year corporate bond with Gsec is at 30 bps and likely to remain in a range of 30-40 bps.



Key Indices	30-Sep-23	31-Aug-23	% Change		
10 Year G-Sec	7.22	7.16	0.71%		
5 Year G-Sec	7.23	7.16	0.99%		
91 Day T Bill	6.80	6.77	0.44%		
364 Day T-Bill	7.02	7.01	0.14%		
Call Rates	6.59	6.58	0.15%		

% Change

2.00%

1.54%

1.81%

-3.50%

-2.34%

-3.11%

-5.81%

Fund Management Details

Debt Funds	SFIN No	Fund Manager
Liquid Plus	ULIF02807/10/11BSLLIQPLUS109	Ms. Richa Sharma
Assure Fund	ULIF01008/07/05BSLIASSURE109	Ms. Richa Sharma
Income Advantage Fund	ULIF01507/08/08BSLIINCADV109	Ms. Richa Sharma
Income Advantage Guaranteed Fund	ULIF03127/08/13BSLIINADGT109	Ms. Richa Sharma

Balanced Funds	SEIN No	Fund Manager			
		Equity	Debt		
Protector Fund	ULIF00313/03/01BSLPROTECT109	Mr. Shivraj Gupta	Ms. Richa Sharma		
Builder Fund	ULIF00113/03/01BSLBUILDER109	Mr. Sujit Lodha	Ms. Richa Sharma		
Balancer Fund	ULIF00931/05/05BSLBALANCE109	Mr. Sujit Lodha	Ms. Richa Sharma		
Enhancer Fund	ULIF00213/03/01BSLENHANCE109	Mr. Sameer Mistry	Ms. Richa Sharma		
Creator Fund	ULIF00704/02/04BSLCREATOR109	Mr. Sujit Lodha	Ms. Richa Sharma		

Equity Funds	SFIN No	Fund Manager				
		Equity Debt				
Magnifier Fund	ULIF00826/06/04BSLIIMAGNI109	Mr. Bhaumik Bhatia	Ms. Richa Sharma			
Maximiser Fund	ULIF01101/06/07BSLIINMAXI109	Mr. Sameer Mistry	-			
Maximiser Guaranteed Fund	ULIF03027/08/13BSLIMAXGT109	Mr. Sameer Mistry	-			
Super 20 Fund	ULIF01723/06/09BSLSUPER20109	Mr. Sameer Mistry	-			
Multiplier Fund	ULIF01217/10/07BSLINMULTI109	Mr. Bhaumik Bhatia	-			
Pure Equity Fund	ULIF02707/10/11BSLIPUREEQ109	Mr. Sameer Mistry	-			
		Mr. Shivraj Gupta	-			
		(Co-Fund Manager)	-			
Value & Momentum Fund	ULIF02907/10/11BSLIVALUEM109	Mr. Bhaumik Bhatia	-			
Capped Nifty Index Fund	ULIF03530/10/14BSLICNFIDX109	Mr. Bhaumik Bhatia	-			
MNC Fund	ULIF03722/06/18ABSLIMUMNC109		Ms. Richa Sharma			

Asset allocation Fund	SFIN No	Fund Manager			
		Equity	Debt		
Asset Allocation Fund	ULIF03430/10/14BSLIASTALC109	Mr. Sameer Mistry	Ms. Richa Sharma		

Pension Funds	SFIN No	Fund Manager			
		Equity	Debt		
Pension Nourish Fund	ULIF00604/03/03BSLNOURISH109	Mr. Bhaumik Bhatia	Ms. Richa Sharma		
Pension Growth Fund	ULIF00504/03/03BSLIGROWTH109	Mr. Bhaumik Bhatia	Ms. Richa Sharma		
Pension Enrich Fund	ULIF00404/03/03BSLIENRICH109	Mr. Bhaumik Bhatia	Ms. Richa Sharma		

Guaranteed NAV Funds	SFIN No	Fund Manager			
		Equity	Debt		
Platinum Premier Fund	ULIF02203/02/10BSLPLATPR1109	Mr. Sameer Mistry	Ms. Richa Sharma		
Platinum Advantage Fund	ULIF02408/09/10BSLPLATADV109	Mr. Sameer Mistry	Ms. Richa Sharma		
Foresight Single Pay Fund	ULIF02610/02/11BSLFSITSP1109	Mr. Sameer Mistry	Ms. Richa Sharma		
Foresight 5 Pay Fund	ULIF02510/02/11BSLFSIT5P1109	Mr. Sameer Mistry	Ms. Richa Sharma		
Titanium I Fund	ULIF01911/12/09BSLITITAN1109	Mr. Sameer Mistry	Ms. Richa Sharma		

Discontinued Policy Fu	nds	SFIN No	Fund Manager
Linked Discontinued Policy Fund		ULIF03205/07/13BSLILDIS109	Ms. Richa Sharma
Pension Discontinued Policy Fund		ULIF03305/07/13BSLIPNDIS109	Ms. Richa Sharma

Fund Manager	No. of Funds Managed								
	Debt Fund			Guaranteed NAV Fund	Pension Fund	Discontinued Policy Fund			
Mr. Sameer Mistry	-	1	4	1	5	-	-		
Mr. Sujit Lodha	-	3	1	-	-	-	-		
Mr. Bhaumik Bhatia	-	-	4	-	-	3	-		
Ms. Richa Sharma	4	5	2	1	5	3	2		
Mr. Shivraj Gupta	-	1	-	-	-	-	-		

3

Performance at a glance as on 30th September 2023

Individual Funds

Figures in percentage (%)

Returns	Period	Liquid Plus	ВМ	Assure	ВМ	Income Advantage	ВМ	Income Advantage Guarantee	ВМ	Protector	ВМ
	1 month	0.51	0.47	0.38	0.42	-0.09	0.28	0.05	0.26	0.25	0.41
Absolute	3 months	1.58	1.43	1.15	1.35	0.95	1.09	0.92	1.01	1.14	1.20
	6 months	3.16	2.90	3.04	3.16	2.98	3.09	2.96	2.95	4.20	4.14
	1 Year	6.09	5.74	6.42	6.12	6.60	6.33	6.23	6.00	7.51	7.10
	2 Years	4.76	4.45	4.24	3.79	3.77	3.40	3.53	3.06	3.87	3.51
0400	3 Years	4.30	3.78	4.51	4.14	4.33	3.67	3.97	3.32	5.52	5.24
CAGR	4 Years	4.59	3.83	5.63	5.25	5.88	4.95	5.48	4.59	6.18	6.12
	5 Years	5.10	4.30	6.49	6.07	7.60	6.15	7.04	5.79	7.45	7.04
	Since Inception	6.45	5.82	8.09	6.61	8.83	6.78	7.41	6.34	8.09	7.21

Returns	Period	Builder	вм	Balancer	ВМ	Enhancer	ВМ	Creator	вм	Magnifier	ВМ
	1 month	0.41	0.55	0.53	0.61	0.77	0.68	0.81	0.97	1.19	1.49
Absolute	3 months	1.36	1.36	1.44	1.38	1.86	1.44	1.96	1.74	3.09	2.25
	6 months	5.26	5.17	5.65	5.57	6.81	6.05	8.56	8.14	13.57	11.76
	1 Year	8.66	7.79	9.08	7.87	9.56	8.17	11.20	9.52	15.26	11.65
	2 Years	4.48	3.74	4.43	3.57	4.47	3.65	5.29	4.03	6.95	4.50
04.00	3 Years	7.25	6.83	8.42	7.33	9.01	8.11	11.67	11.28	19.36	16.71
CAGR	4 Years	7.36	7.11	8.22	7.30	8.16	7.76	10.30	9.52	13.91	11.93
	5 Years	8.28	7.66	9.08	7.66	8.46	7.94	10.21	8.97	11.96	10.08
	Since Inception	9.63	8.04	9.54	7.74	10.31	8.79	11.47	9.16	12.72	11.61

Returns	Period	Maximiser	ВМ	Maximiser Guarantee		вм	Multiplier		Pure Equity	Value Momentum	BM	Capped Nifty Index	Asset Allocation	мис
	1 month	1.36	1.56	1.55	1.62	1.31	2.15	3.19	1.50	3.44	1.56	2.29	1.04	1.54
Absolute	3 months	3.23	2.31	3.33	2.57	1.32	9.51	11.73	7.23	9.40	2.31	3.22	2.07	3.97
	6 months	15.21	12.32	15.27	11.21	9.90	27.84	30.47	25.04	22.40	12.31	14.75	11.04	19.28
	1 Year	16.90	12.02	16.75	15.79	12.14	25.50	27.51	20.18	23.78	12.01	15.89	12.97	13.02
	2 Years	7.41	4.50	7.73	7.40	3.99	12.90	12.86	9.38	12.75	4.49	7.34	8.40	5.17
0400	3 Years	21.13	17.49	20.37	19.73	16.74	27.63	28.66	21.56	24.66	17.48	21.58	9.43	12.33
CAGR	4 Years	15.54	12.32	15.13	15.00	11.81	21.18	22.35	19.00	17.20	12.32	15.25	10.23	10.37
	5 Years	13.50	10.35	12.76	13.37	10.47	16.56	15.93	15.56	12.00	10.34	12.49	10.66	-
	Since Inception	10.78	8.38	12.61	12.38	9.49	13.15	9.43	16.29	12.12	10.07	12.09	10.75	9.64

				Benchmark Composition	chmark Composition				
Fund Name	Weightage	Index	Weightage	Index	Weightage	Index	SFIN		
Liquid Plus	-	-	-		100%	Crisil Liquid Fund Index	ULIF02807/10/11BSLLIQPLUS109		
Assure	-	-	100%	Crisil Short Term Bond Fund Index	-	-	ULIF01008/07/05BSLIASSURE109		
Income Advantage	-	-	80%	Crisil Composite Bond Fund Index	20%	Crisil Liquid Fund Index	ULIF01507/08/08BSLIINCADV109		
Income Advantage Guaranteed	-	-	80%	Crisil Composite Bond Fund Index	20%	Crisil Liquid	ULIF03127/08/13BSLIINADGT109		
Protector	10%	BSE 100	80%	Crisil Composite Bond Fund Index	10%	Fund Index	ULIF00313/03/01BSLPROTECT109		
Builder	20%	BSE 100	70%	Crisil Composite Bond Fund Index	10%	Crisil Liquid Fund Index	ULIF00113/03/01BSLBUILDER109		
Balancer	25%	BSE 100	65%	Crisil Composite Bond Fund Index	10%	Crisil Liquid Fund Index	ULIF00931/05/05BSLBALANCE109		
Enhancer	30%	BSE 100	60%	Crisil Composite Bond Fund Index	10%	Crisil Liquid Fund Index	ULIF00213/03/01BSLENHANCE109		
Creator	50%	BSE 100	40%	Crisil Composite Bond Fund Index	10%	Crisil Liquid Fund Index	ULIF00704/02/04BSLCREATOR109		
Magnifier	85%	BSE 100	-	-	15%	Crisil Liquid Fund Index	ULIF00826/06/04BSLIIMAGNI109		
Maximiser	90%	BSE 100	-	-	10%	Crisil Liquid Fund Index	ULIF01101/06/07BSLIINMAXI109		
Maximiser Guaranteed	-	-	-	-	-	Crisil Liquid Fund Index	ULIF03027/08/13BSLIMAXGT109		
Super 20	90%	BSE Sensex	-	-	10%	-	ULIF01723/06/09BSLSUPER20109		
Multiplier	90%	Nifty Midcap 100	-	-	10%	Crisil Liquid Fund Index	ULIF01217/10/07BSLINMULTI109		
Pure Equity	-	-	-	-	-	Crisil Liquid Fund Index	ULIF02707/10/11BSLIPUREEQ109		
Value & Momentum	90%	BSE 100	-	-	10%	-	ULIF02907/10/11BSLIVALUEM109		
Asset Allocation	-	-	-	-	-	Crisil Liquid Fund Index	ULIF03430/10/14BSLIASTALC109		
MNC	-	-	-	-	-	-	ULIF03722/06/18ABSLIMUMNC109		
Capped Nifty Index	-	-	-	-	-	-	ULIF03530/10/14BSLICNFIDX109		
Disclaimer:						-			

This document is issued by ABSLI. While all reasonable care has been taken in preparing this document, no responsibility or liability is accepted for errors of fact or for any opinion expressed herein. This document is for information purposes only. It does not constitute any offer, recommendation or solicitation to any person to enter into any transaction or adopt any investment strategy, nor does it constitute any prediction of likely future movements in NAVs. Past performance is not necessarily indicative of future performance. We have reviewed the report, and in so far as it includes current or historical information, it is believed to be reliable though its accuracy or completeness cannot be guaranteed. Neither Aditya Birla Sun Life Insurance Company Limited, nor any person connected with it, accepts any liability arising from the use of this document. You are advised to make your own independent judgment with respect to any matter contained herein. The investment risk in investment portfolio is borme by the policyholder. The name of the funds do not in any way indicate their quality, future prospects or returns. The premium paid in unit linked life insurance policies are subject to investment risk associated with capital markets and the unit price of the units may go up or down based on the performance of investment fund and factors influencing the capital markets and the policyholder. The reliable **FICTIOUS/FRAUDULENT OFFERS**: IRDA clarifies to public that IRDA or its officials do not involve inactivities like sale of any kind of insurance or financial products nor invest premiums. IRDA does not announce any bonus. Public receiving such phone calls are equested to lodge a police complaint along with details of phone call, number.

4

Performance at a glance as on 30th September 2023

Guaranteed	NAV Funds			Figures i	n percentage (%)	
Returns	Period	Platinum Premier	Platinum Advantage	Foresight - Single Pay	Foresight - 5 Pay	Titanium I
	1 month	0.30	0.41	0.35	0.31	-0.14
Absolute	3 months	0.89	1.22	1.02	1.03	-0.44
	6 months	1.78	2.35	2.18	2.39	-0.88
	1 Year	3.49	4.16	3.83	4.54	-1.75
	2 Years	2.54	3.21	2.95	2.98	-1.75
	3 Years	2.00	2.66	2.62	2.73	-1.75
CAGR	4 Years	2.29	2.53	3.58	2.76	-1.13
	5 Years	2.56	3.18	4.40	3.68	-0.12
	Since Inception	6.19	5.73	6.93	5.86	5.42

Pension Funds

Figures in percentage (%)

Returns	Period	Pension - Nourish	вм	Pension - Growth	вм	Pension - Enrich	вм
	1 month	0.33	0.41	0.43	0.55	0.65	0.71
Absolute	3 months	1.24	1.20	1.39	1.36	1.68	1.48
	6 months	4.31	4.14	5.34	5.17	6.87	6.20
	1 Year	7.62	7.10	8.94	7.79	9.90	8.25
	2 Years	4.20	3.51	4.70	3.74	4.71	3.73
04.00	3 Years	6.04	5.24	8.15	6.83	9.73	8.52
CAGR	4 Years	7.05	6.12	8.33	7.11	9.26	7.93
	5 Years	8.13	7.04	9.01	7.66	9.51	7.98
	Since Inception	8.13	7.16	9.76	8.13	10.85	9.25

Returns	Period	Linked Discontinued Policy Fund	Pension Discontinued Policy Fund
	1 month	0.51	0.50
Absolute	3 months	1.55	1.54
	6 months	3.08	3.07
	1 Year	5.85	5.90
	2 Years	4.61	4.70
04.05	3 Years	4.17	4.30
CAGR	4 Years	4.24	4.30
	5 Years	4.63	4.65
	Since Inception	5.40	5.39

E and Marrie							
Fund Name	Weightage	Index	Weightage	Index	Weightage	Index	SFIN
Platinum Premier	-	-	-	-	-	-	ULIF02203/02/10BSLPLATPR1109
Platinum Advantage	-	-	-	-	-	-	ULIF02408/09/10BSLPLATADV109
Foresight - Single Pay	-	-	-	-	-	-	ULIF02610/02/11BSLFSITSP1109
Foresight - 5 Pay	-	-	-	-	-	-	ULIF02510/02/11BSLFSIT5P1109
Titanium I	-	-	-	-	-	-	ULIF01911/12/09BSLITITAN1109
Pension Nourish	10%	BSE 100	80%	Crisil Composite Bond Fund Index	10%	Crisil Liquid Fund Index	ULIF00604/03/03BSLNOURISH109
Pension Growth	20%	BSE 100	70%	Crisil Composite Bond Fund Index	10%	Crisil Liquid Fund Index	ULIF00504/03/03BSLIGROWTH109
Pension Enrich	35%	BSE 100	55%	Crisil Composite Bond Fund Index	10%	Crisil Liquid Fund Index	ULIF00404/03/03BSLIENRICH109
Linked Discontinued Policy Fund	-	-	-	-	-	-	ULIF03205/07/13BSLILDIS109
Pension Discontinued Policy Fund	-	-	-	-	-	-	ULIF03305/07/13BSLIPNDIS109
						-	

Disclaimer:

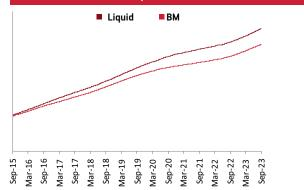
This document is issued by ABSLI. While all reasonable care has been taken in preparing this document, no responsibility or liability is accepted for errors of fact or for any opinion expressed herein. This document is for information purposes only. It does not constitute any offer, recommendation or solicitation to any person to enter into any transaction or adopt any investment strategy, nor does it constitute any prediction of likely thure performance. We have reviewed the report, and in so far as it includes current to historical information, it is believed to be reliable though its accuracy or completeness cannot be guaranteed. Neither Aditya Birla Sun Life Insurance Company Limited, nor any person connected with it, accepts any liability arising from the use of this document. You are advised to make your own independent judgment with respect to any matter contained herein. The investment risk in investment portfolio is borne by the policyholder. The premium paid in unit linked life insurance policies are subject to investment risk associated with capital markets and the unit price of the units may go up or down based on the performance or investment fund and factors influencing the capital market and the policyholder is responsible for his/her decisions Insurance is the subject matter of solicitation. **BEWARE OF SPURIOUS PHONE CALLS AND FICTITIOUS/FRAUDULENT OFFERS:** IRDA clarifies to public that IRDA or its officials do not involve inactivities like sale of any kind of insurance or financial products nor invest premiums. IRDA does not announce any bonus. Public receiving such phone calls are requested to lodge a police complaint along with details of phone call, are requested to lodge a police complaint along with details of phone calls.

OBJECTIVE: To provide superior risk-adjusted returns with low volatility at a high level of safety and liquidity through investments in high quality short term fixed income instruments - upto one year maturity.

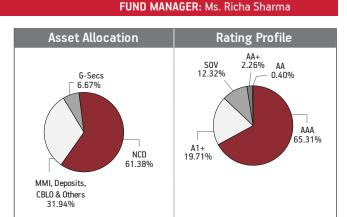
STRATEGY: Fund will invest in high quality short-term fixed income instruments – upto one year maturity. The endeavour will be to optimize returns while providing liquidity and safety with very low risk profile.

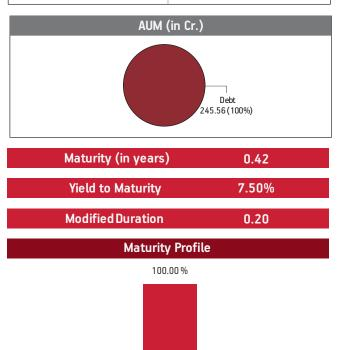
NAV as on 30th September 2023: ₹ 20.6156

Asset held as on 30th September 2023: ₹ 245.56 Cr



SECURITIES	Holding
GOVERNMENT SECURITIES	6.67%
7.70% Tamil Nadu SDL Uday 2024 (MD 22/02/2024) 364 Days TBill (MD 07/03/2024) 9.11% Madhya Pradesh SDL 2024 (MD 28/05/2024)	3.67% 1.97% 1.03%
CORPORATE DEBT	61.38%
5.27% NABARD NCD (MD 29/04/2024)	8.04%
4.50% ONGC NCD (MD 09/02/2024)	7.66%
7.25% Larsen & Toubro Ltd NCD (MD 06/05/2024)	6.90%
6.8975% LIC Housing Finance Ltd NCD (MD 16/11/2023)	6.10%
5.78% NTPC Ltd NCD (MD 29/04/2024)	6.05%
7.60% Axis Bank Ltd NCD (MD 20/10/2023)	5.90%
7.28% HDFC Bank. NCD Aa-007 MD (01/03/2024)(HDFC)	4.07%
5.74% Rural Electrification Corpn. Ltd. NCD (MD 20/06/2024)	3.22%
8.02% BPCL Ltd NCD (MD 11/03/2024)	2.04%
9.20% Cholamandalam Invt And Fin Co Ltd NCD (MD 09/11/2023)	2.04%
Other Corporate Debt	9.36%
MMI, Deposits, CBL0 & Others	31.94%





Less than 2 years

Fund Update:

The average maturity of the fund is same to 0.42 years from 0.42 years on a MOM basis.

Liquid plus fund continues to be predominantly invested in highest rated fixed income instruments.

BENCHMARK: Crisil Liquid Fund Index

Date of Inception: 09-Mar-12

Date of Inception: 12-Sep-05

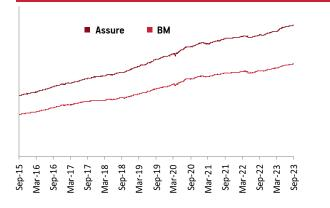
OBJECTIVE: To provide capital conservation at a high level of safety and liquidity through judicious investments in high quality short-term debt.

STRATEGY: To generate better return with low level of risk through investment into fixed interest securities having short-term maturity profile.

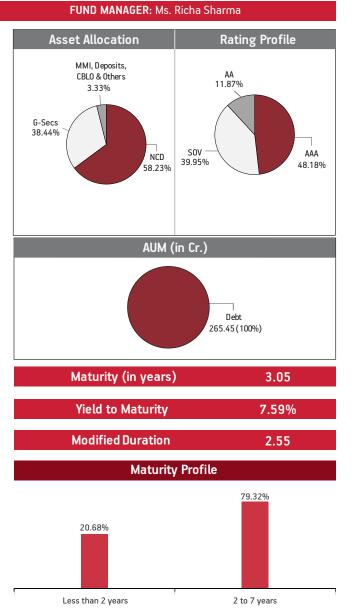
NAV as on 30th September 2023: ₹ 40.7498

BENCHMARK: Crisil Short Term Bond Fund Index





SECURITIES	Holding
GOVERNMENT SECURITIES	38.44%
7.38% GOI 2027 (MD 20/06/2027)	20.81%
5.63% GOI 2026 (MD 12/04/2026)	10.88%
7.06% GOI 2028 (MD 10/04/2028)	5.61%
8.20% Oil Mkt Co GOI Bond 2024 (MD 15/09/2024)	1.14%
CORPORATE DEBT	58.23%
7.70% Axis Finance Limited (MD 08/09/27)	9.42%
8.30% Kotak Infrastructure Debt Fund Ltd NCD	
(MD 19.05.28)	8.17%
7.7201% LIC Housing Finance Ltd NCD (MD 12/02/2026)	7.53%
6.59% Rashtriya Chem. & Fertilizers Ltd. NCD	
(MD 31/01/2025)	5.90%
6.43% Godrej Industries Ltd. NCD MD (26/04/24) (Step Up	5.61%
7.77% HDFC Bank. NCD Aa-008 MD (28/06/2027)(HDFC)	4.15%
7.90% Mahindra And Mahindra Fin Serv Ltd NCD	
(MD 30/08/2027)	3.79%
5.70% Bajaj Housing Finance Ltd NCD (MD 10/06/2024)	3.72%
7.92% ABFL NCD (MD 27/12/2027)	3.61%
7.86 % Nexus Select Trust (MD 16.06.2026)	2.93%
Other Corporate Debt	3.39%
MMI, Deposits, CBL0 & Others	3.33%



Fund Update:

The average maturity of the fund has slightly increased to 3.05 years from 3.01 years on a MOM basis.

Assure fund continues to be predominantly invested in highest rated fixed income instruments.

Income Advantage Fund SFIN No.ULIF01507/08/08BSLIINCADV109

About The Fund

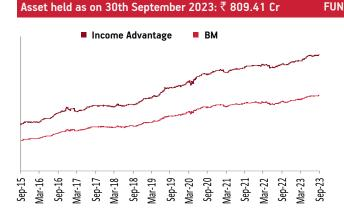
Date of Inception: 22-Aug-08

OBJECTIVE: To provide capital preservation and regular income, at a high level of safety over a medium term horizon by investing in high quality debt instruments.

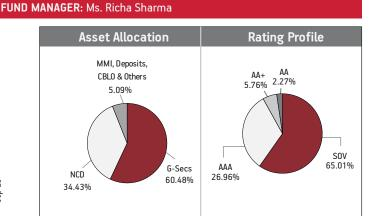
STRATEGY: To actively manage the fund by building a portfolio of fixed income instruments with medium term duration. The fund will invest in government securities, high rated corporate bonds, high quality money market instruments and other fixed income securities. The quality of the assets purchased would aim to minimize the credit risk and liquidity risk of the portfolio. The fund will maintain reasonable level of liquidity.


NAV as on 30th September 2023: ₹ 35.9077

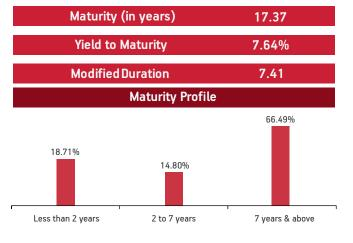
BENCHMARK: Crisil Composite Bond Fund Index & Crisil Liquid Fund Index



SECURITIES	Holding
GOVERNMENT SECURITIES	60.48%
7.25% GOI 2063 (MD 12/06/2063)	15.72%
7.54% GOI 2036 (MD 23/05/2036)	13.82%
7.36% GOI 2052 (MD 12/09/2052)	10.46%
6.99% GOI 2051 (MD 15/12/2051) 7.18% GOI 2037 (MD 24/07/2037)	7.84% 7.32%
7.30% GOI 2037 (MD 24/07/2037) 7.30% GOI 2053 (MD 19/06/2053)	7.32% 3.05%
7.40% GOI 2062 (MD 19/09/2062)	1.85%
8.19% Karnataka SDL (23/01/2029)	0.18%
8.18% State Developement Loan-Tamilnadu 2028	
(MD 19/12/2028)	0.13%
7.63% GOI 2059 (MD 17/06/2059)	0.12%
CORPORATE DEBT	34.43%
7.39% SBI Cards & Payment Ltd NCD (MD 15/09/2025)	4.42%
7.80% Can Fin Homes Ltd. NCD MD (24/11/2025)	4.31%
7.80% HDFC Bank NCD Aa-010 MD (06/09/2032)(HDFC)	3.12%
5.40% Kotak Mahindra Prime Ltd NCD (MD 20/09/2024)	3.03%
6.35% HDB Financial Services Ltd NCD (MD 11/09/2026)	2.98%
7.95% Mindspace-Reit NCD MD (27/07/2027)	2.07%
8.83% ONGC Petro Additions Limited NCD	
(MD 10/03/2025)	1.88%
7.60% Grasim Industries Ltd. NCD (MD 04/06/2024)	1.85%
9.05% Reliance Industries Ltd NCD (MD 17/10/2028)	1.36%
7.38% Cholamandalam Invt And Fin Co Ltd NCD	
(MD 31/07/2024)	1.23%
Other Corporate Debt	8.17%
MMI, Deposits, CBL0 & Others	5.09%







Fund Update:

Exposure to G-secs has increased to 60.48% from 57.33% and MMI has slightly decreased to 5.09% from 5.62% on a MOM basis.

Income Advantage fund continues to be predominantly invested in highest rated fixed income instruments.

Income Advantage Guaranteed Fund SFIN No.ULIF03127/08/13BSLIINADGT109

About The Fund

Date of Inception: 01-Jan-14

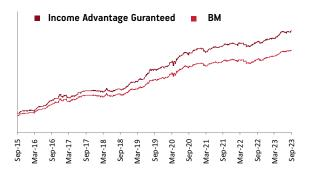
OBJECTIVE: To provide capital preservation and regular income, at a high level of safety over a medium term horizon by investing in high quality debt instruments.

STRATEGY: To actively manage the fund by building a portfolio of fixed income instruments with medium term duration. The fund will invest in government securities, high rated corporate bonds, high quality money market instruments and other fixed income securities. The quality of the assets purchased would aim to minimize the credit risk and liquidity risk of the portfolio. The fund will maintain reasonable level of liquidity.

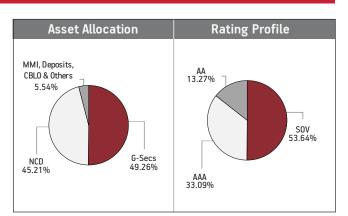
NAV as on 30th September 2023: ₹20.0856

Asset held as on 30th September 2023: ₹ 76.53 Cr

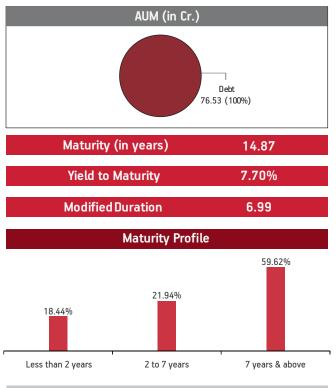
FUND MANAGER: Ms. Richa Sharma



SECURITIES	Holding
GOVERNMENT SECURITIES	49.26%
7.36% GOI 2052 (MD 12/09/2052)	26.02%
7.54% GOI 2036 (MD 23/05/2036)	7.31%
7.25% GOI 2063 (MD 12/06/2063)	6.39%
7.18% GOI 2037 (MD 24/07/2037)	4.77%
7.57% GOI (MD 17/06/2033)	3.33%
8.30% GOI 2040 (MD 02/07/2040)	1.43%
CORPORATE DEBT	45.21%
8.51% NABARD NCD (MD 19/12/2033) Series Ltif 3C	6.93%
10.90% AU Small Finance Bank Limited NCD	
(MD 30/05/2025)	6.80%
6.59% Rashtriya Chem. & Fertilizers Ltd. NCD	
(MD 31/01/2025)	6.14%
8.14% Nuclear Power Corpn Of India Ltd	5.30%
(MD 25/03/2026) Sr-X	5.50%
6.67% HDFC Life Insurance Co Ltd Call(29/07/25) MD(29/07/30)	4.96%
7.68% Power Finance Corporation Ltd	4.50%
(MD 15/07/2030) Sr 201	3.66%
8.50% NHPC Ltd NCD Sr-T Strrp L (MD 14/07/2030)	3.41%
9.25% Power Grid Corporation Ltd NCD (MD 09/03/2027)	2.73%
8.70% Power Finance Corporation Ltd. NCD	
(MD 14/05/2025)	1.99%
7.34% Power Finance Corpn. Ltd. NCD (MD 29/09/2035)	1.28%
Other Corporate Debt	2.01%
MMI, Deposits, CBL0 & Others	5.54%



BENCHMARK: Crisil Composite Bond Fund Index & Crisil Liquid Fund Index



Fund Update:

Exposure to G-secs has increased to 49.26% from 47.63% and MMI has increased to 5.54% to 3.45% on a MOM basis.

Income Advantage Guaranteed fund continues to be predominantly invested in highest rated fixed income instruments.

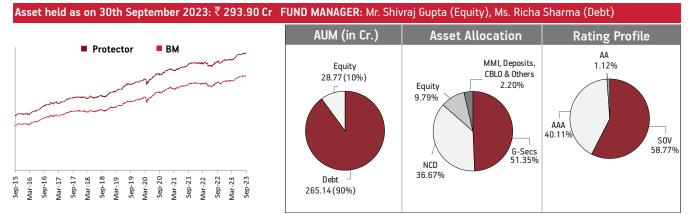
Date of Inception: 22-Mar-01

OBJECTIVE: To generate consistent returns through active management of a fixed income portfolio and focus on creating a long-term equity portfolio, which will enhance the yield of the composite portfolio with minimum risk appetite.

STRATEGY: To invest in fixed income securities with marginal exposure to equity up to 10% at low level of risk. This investment fund is suitable for those who want to preserve their capital and earn steady return on investment through higher exposure to debt securities.

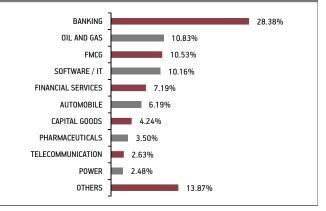
NAV as on 30th September 2023: ₹ 57.8006

8006 BENCHMARK: BSE 100, Crisil Composite Bond Fund Index & Crisil Liquid Fund Index



SECURITIES	Holding
GOVERNMENT SECURITIES	51.35%
7.26% GOI 2032 (MD 22/08/2032)	13.61%
7.36% GOI 2052 (MD 12/09/2052)	10.84%
7.54% GOI 2036 (MD 23/05/2036)	6.92%
7.38% GOI 2027 (MD 20/06/2027)	5.47%
7.88% GOI 2030 (MD 19/03/2030)	5.26%
6.99% GOI 2051 (MD 15/12/2051)	3.24%
6.54% GOI 2032 (MD 17/01/2032)	3.15%
7.63% GOI 2059 (MD 17/06/2059)	1.40%
7.30% GOI 2053 (MD 19/06/2053)	0.84%
8.32% GOI (MD 02/08/2032)	0.62%
CORPORATE DEBT	36.67%
7.49% NHAI NCD MD (01/08/2029)	8.45%
5.65% Bajaj Finance Limited NCD (MD 10/05/2024)	7.73%
6.48% Sundaram Finance Ltd. NCD (MD 15/05/2026)	5.16%
8.05% HDFC Bank NCD (MD 22/10/2029)-W003 Sr(HDFC)	3.47%
5.70% Kotak Mahindra Prime Ltd NCD (MD 19/07/2024)	3.19%
8.00% HDFC Bank. NCD Aa-009 MD (27/07/2032)(HDFC) 9.25% Power Grid Corporation Ltd NCD (MD 09/03/2027)	2.44% 1.78%
8.03% Aditya Birla Finance Ltd Subdebt NCD	1.70%0
(MD 24/06/2033)	1.43%
7.58% Godrej Industries Ltd. NCD MD (28/09/28) (Step Up	1.00%
7.20% Power Finance Corpn. Ltd. NCD (MD 10/08/2035)	0.82%
Other Corporate Debt	1.21%
EQUITY	9.79%
HDFC Bank Limited	1.22%
Reliance Industries Limited	0.83%
ICICI Bank Limited	0.71%
Infosys Limited	0.48%
ITC Limited	0.44%
Larsen And Toubro Limited	0.32%
Tata Consultancy Services Limited Axis Bank Limited	0.28% 0.27%
Axis Bank Limited Bharti Airtel Limited	0.27%
Kotak Mahindra Bank Limited	0.26%
Other Equity	4.74%
MMI, Deposits, CBL0 & Others	2.20%

Sectoral Allocation



Maturity (in years)	10.41
Yield to Maturity	7.54%
Modified Duration	5.77



Fund Update:

Exposure to G-secs has increased to 51.35% from 50.95% and MMI has decreased to 2.20% from 3.35% on a MOM basis.

Protector fund continues to be predominantly invested in highest rated fixed income instruments.

Date of Inception: 22-Mar-01

SOV

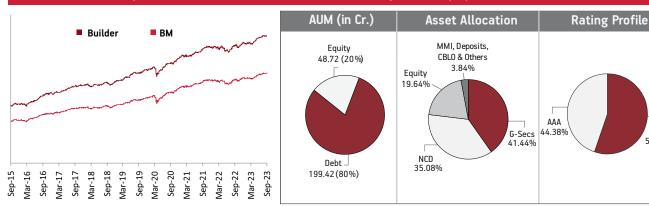
55 62%

OBJECTIVE: To build your capital and generate better returns at moderate level of risk, over a medium or long-term period through a balance of investment in equity and debt.

STRATEGY: To generate better return with moderate level of risk through active management of fixed income portfolio and focus on creating long term equity portfolio, which will enhance yield of composite portfolio with low level of risk appetite.

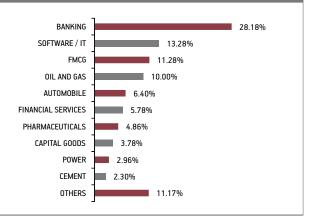
NAV as on 30th September 2023: ₹ 79.3603 BENCHMARK: BSE 100, Crisil Composite Bond Fund Index & Crisil Liquid Fund Index

Asset held as on 30th September 2023: ₹ 248.14 Cr FUND MANAGER: Mr. Sujit Lodha (Equity), Ms. Richa Sharma (Debt)



SECURITIES	Holding
GOVERNMENT SECURITIES	41.44%
7.36% GOI 2052 (MD 12/09/2052) 7.54% GOI 2036 (MD 23/05/2036) 7.26% GOI 2032 (MD 22/08/2032) 6.54% GOI 2032 (MD 17/01/2032) 7.88% GOI 2030 (MD 19/03/2030) 8.30% GOI 2040 (MD 02/07/2040) 7.38% GOI 2027 (MD 20/06/2027) 7.30% GOI 2053 (MD 19/06/2053)	13.24% 9.02% 8.06% 4.23% 4.16% 1.53% 0.61% 0.60%
CORPORATE DEBT	35.08%
5.70% Kotak Mahindra Prime Ltd NCD (MD 19/07/2024) 7.10% NABARD GOI Fully Serviced NCD (MD 08/02/2030) 6.00% HDFC Bank. NCD Z-001 MD (29/05/2026)(HDFC) 9.25% Power Grid Corporation Ltd NCD (MD 09/03/2027) 8.12% Export Import Bank Of India NCD	7.94% 5.92% 5.80% 3.37%
(MD 25/04/2031) Sr-T02 8.85% Axis Bank NCD (MD 05/12/2024) 8.29% MTNL NCD (MD 28/11/2024) Series IV-D 2014 8.45% HDFC Bank. NCD MD (18/05/2026)	2.07% 2.04% 2.03%
(Series P - 012)(HDFC) 9.39% Power Finance Corporation Ltd NCD	1.64%
(MD 27/08/2029) 7.79% Rec Limited NCD 2030 (MD 21/05/2030) Other Corporate Debt	1.09% 0.97% 2.20%
EQUITY	19.64%
HDFC Bank Limited Reliance Industries Limited ICICI Bank Limited Infosys Limited ITC Limited Tata Consultancy Services Limited Larsen And Toubro Limited Axis Bank Limited Hindustan Unilever Limited Kotak Mahindra Bank Limited Other Equity	2.32% 1.60% 1.40% 0.79% 0.76% 0.67% 0.58% 0.55% 0.51% 9.38%
MMI, Deposits, CBLO & Others	3.84%

Sectoral Allocation



Maturity (in years)	10.01
Yield to Maturity	7.59%
Modified Duration	5.55



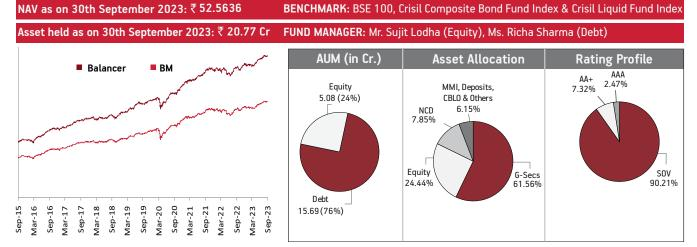
Fund Update:

Exposure to NCD has increased to 41.44% from 34.92% and MMI has decreased to 3.84% from 3.67% on a MOM basis.

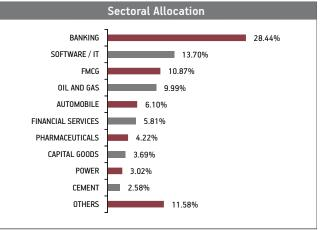
Builder fund continues to be predominantly invested in highest rated fixed income instruments.

OBJECTIVE: The objective of this investment fund is to achieve value creation of the policyholder at an average risk level over medium to long-term period.

STRATEGY: The strategy is to invest predominantly in debt securities with an additional exposure to equity, maintaining medium term duration profile of the portfolio.



SECURITIES	Holding
GOVERNMENT SECURITIES	61.56%
7.38% GOI 2027 (MD 20/06/2027)	24.17%
7.54% GOI 2036 (MD 23/05/2036) 7.26% GOI 2032 (MD 22/08/2032)	12.24% 9.63%
7.36% GOI 2052 (MD 22/08/2052)	9.03% 7.19%
7.18% GOI 2037 (MD 24/07/2037)	2.38%
7.30% GOI 2053 (MD 19/06/2053)	2.37%
6.54% GOI 2032 (MD 17/01/2032)	2.30%
8.28% GOI (MD 15/02/2032)	1.28%
CORPORATE DEBT	7.85%
8.40% Cholamandalam Invt And Fin Co Ltd NCD	
(MD 09/08/2028) 8.03% Aditya Birla Finance Ltd Subdebt NCD	5.87%
(MD 24/06/2033)	1.98%
EQUITY	24.44%
HDFC Bank Limited	2.87%
Reliance Industries Limited	1.93%
ICICI Bank Limited	1.74%
Infosys Limited	1.45% 0.96%
Tata Consultancy Services Limited	0.98%
Larsen And Toubro Limited	0.81%
Axis Bank Limited	0.77%
Hindustan Unilever Limited	0.66%
Kotak Mahindra Bank Limited	0.64% 11.67%
Other Equity	
MMI, Deposits, CBLO & Others	6.15%



Date of Inception: 18-Jul-05

Maturity	(in years)	8.98
Yield to	Maturity	7.69%
Modified	Duration	5.28
	Maturity Profile	
13.47%	37.46%	49.07%
Less than 2 years	2 to 7 years	7 years & above

Fund Update:

Exposure to equities has slightly decreased to 24.44% from 24.77% and MMI has sincreased to 6.15% from 3.72% on a MOM basis.

Balancer fund continues to be predominantly invested in highest rated fixed income instruments.

Г

Sep-15

Date of Inception: 22-Mar-01

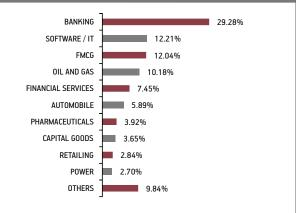
OBJECTIVE: To grow capital through enhanced returns over a medium to long-term period through investments in equity and debt instruments, thereby providing a good balance between risk and return. This investment fund is suitable for those who want to earn higher return on investment through balanced exposure to equity and debt securities.

STRATEGY: To earn capital appreciation by maintaining a diversified equity portfolio and seek to earn regular returns on the fixed income portfolio by active management resulting in wealth creation for policy owners.

NAV as on 30th September 2023: ₹ 91.4045 BENCHMARK: BSE 100, Crisil Composite Bond Fund Index & Crisil Liquid Fund Index Asset held as on 30th September 2023: ₹ 6021.76 Cr FUND MANAGER: Sameer Mistry (Equity), Ms. Richa Sharma (Debt) AUM (in Cr.) **Asset Allocation Rating Profile** Enhancer BM ΔA Equity MMI, Deposits, 2.04% 1798.05 (30%) CBLO & Others ΔΔ+ A1+ G-Secs 1.01% 4.89% 6.04% 33.73% SOV AAA 54.16% Mar-16 Sep-16 Sep-17 Mar-18 Sep-18 Mar-19 Sep-19 Mar-20 Sep-20 Equity 29.86% 37.90% Sep-21 Mar-22 Sep-22 Mar-17 Mar-21 Mar-23 Sep-23 Debt NCD 4223.71 (70%) 30.38%

SECURITIES	Holding
GOVERNMENT SECURITIES	33.73%
7.26% GOI 2032 (MD 22/08/2032)	5.64%
7.36% GOI 2052 (MD 12/09/2052)	3.73%
7.54% GOI 2036 (MD 23/05/2036)	3.02%
8.60% GOI 2028 (MD 02/06/2028)	2.44%
7.25% GOI 2063 (MD 12/06/2063)	1.87%
7.88% GOI 2030 (MD 19/03/2030)	1.46%
8.33% GOI 2036 (07/06/2036)	1.28%
6.99% GOI 2051 (MD 15/12/2051)	1.26%
7.17% GOI 2028 (MD 08/01/2028)	1.16%
7.59% GOI 2026 (MD 11/01/2026)	0.69%
Other Government Securities	11.18%
CORPORATE DEBT	30.38%
7.44% NTPC Ltd NCD (MD 25/08/2032) 6.69% NTPC Ltd NCD (MD 13/09/2031) 7.30% Power Grid Corporation NCD (MD 19/06/2027) 8.90% SBI 10 Year Basel 3 Compliant Tier 2 Sr 1(02/11/28) 5.23% NABARD NCD Sr 22C (MD 31/01/2025) 8.30% Rec Limited NCD 2029 (MD 25/06/2029) 8.30% Rural Electrification Crp Ltd NCD GOI S-VIII MD 25/03/202 7.00% India Infradebt Ltd NCD (MD 12/11/2025) 9.05% Reliance Industries Ltd NCD (MD 17/10/2028) 7.50% Apollo Tyres Limited Maturity 20Th Oct 2023	1.64% 1.57% 1.23% 0.87% 0.68% 0.68% 0.65% 0.65% 0.59% 0.59%
Other Corporate Debt	21.24%
EQUITY HDFC Bank Limited	29.86% 3.51%
Reliance Industries Limited	2.33%
ICICI Bank Limited	2.06%
Infosys Limited	1.51%
ITC Limited	1.15%
Tata Consultancy Services Limited	1.05%
Larsen And Toubro Limited	0.99%
Hindustan Unilever Limited Axis Bank Limited	0.93% 0.85%
Kotak Mahindra Bank Limited	0.85%
Other Equity	14.76%
MMI, Deposits, CBLO & Others	6.04%

Sectoral Allocation



Maturity (in years)	8.32
Yield to Maturity	7.62%
Modified Duration	4.82



Fund Update:

Exposure to equities has decreased to 29.86% from 30.12% and MMI has slightly decreased to 6.04% from 6.31% on a MOM basis.

Enhancer fund continues to be predominantly invested in highest rated fixed income instruments. 13

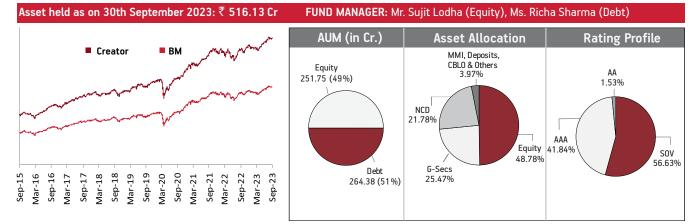
Date of Inception: 23-Feb-04

OBJECTIVE: To achieve optimum balance between growth and stability to provide long-term capital appreciation with balance level of risk by investing in fixed income securities and high quality equity security. This fund option is for those who are willing to take average to high level of risk to earn attractive returns over a long period of time.

STRATEGY: To invest into fixed income securities & maintaining diversified equity portfolio along with active fund management of the policyholder's wealth in long run.

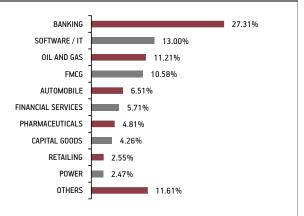
NAV as on 30th September 2023: ₹ 84.1117

BENCHMARK: BSE 100, Crisil Composite Bond Fund Index & Crisil Liquid Fund Index



SECURITIES	Holding
GOVERNMENT SECURITIES	25.47%
6.99% GOI 2051 (MD 15/12/2051) 7.26% GOI 2032 (MD 22/08/2032) 7.54% GOI 2036 (MD 23/05/2036) 7.30% GOI 2053 (MD 19/06/2053) 7.38% GOI 2027 (MD 20/06/2027) 7.69% GOI 2027 (MD 17/06/2043) 0% Strips GOI 2051 (MD 15/06/2029) 7.36% GOI 2052 (MD 12/09/2052) 7.88% GOI 2030 (MD 19/03/2030) 0% Strips GOI 2040(MD 02/07/2029) 0ther Government Securities	5.17% 3.87% 2.96% 2.85% 2.63% 1.35% 1.35% 1.35% 1.00% 0.69% 1.49%
CORPORATE DEBT	21.78%
8.05% NTPC Ltd NCD (MD 05/05/2026)-Series 60 8.00% HDFC Bank. NCD Aa-009 MD (27/07/2032)(HDFC) 7.85% LIC Housing Finance Ltd NCD (MD 18/08/2032) 8.51% NABARD NCD (MD 19/12/2033) Series Ltif 3C 5.75% Sundaram Finance Ltd. NCD (MD 07/05/2024) 6.90% Rural Electrification Corpn.Ltd.NCD (MD 31/01/2031)204A 7.34% Power Finance Corpn. Ltd. NCD (MD 29/09/2035) 7.79% Power Finance Corpn. Ltd. NCD (MD 22/07/2030) 5.70% Kotak Mahindra Prime Ltd NCD (MD 19/07/2024) 8.29% MTNL NCD (MD 28/11/2024) Series IV-D 2014 Other Corporate Debt	4.10% 1.98% 1.96% 1.64% 1.55% 1.49% 1.33% 1.17% 1.05% 0.98% 4.53%
EQUITY	48.78%
HDFC Bank Limited Reliance Industries Limited ICICI Bank Limited Infosys Limited ITC Limited Tata Consultancy Services Limited Larsen And Toubro Limited Axis Bank Limited Hindustan Unilever Limited Kotak Mahindra Bank Limited Other Equity	5.65% 4.00% 3.32% 2.79% 1.84% 1.82% 1.60% 1.58% 1.33% 1.21% 23.64%
MMI, Deposits, CBL0 & Others	3.97%

Sectoral Allocation



Maturity (in years)	10.72
Yield to Maturity	7.62%
Modified Duration	5.81



Fund Update:

Exposure to equities has decreased to 48.78% from 49.86% and MMI has increased to 3.97% from 2.12% on a MOM basis. Creator fund continues to be predominantly invested in large cap stocks and maintains a well diversified portfolio with investments made across various sectors.

Refer annexure for complete portfolio details.

14

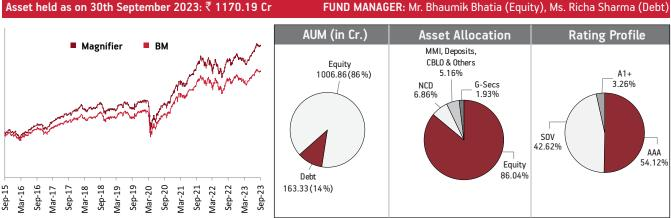
Date of Inception: 12-Aug-04

OBJECTIVE: To maximize wealth by actively managing a diversified equity portfolio.

STRATEGY: To invest in high quality equity security to provide long-term capital appreciation with high level of risk. This fund is suitable for those who want to have wealth maximization over long-term period with equity market dynamics.

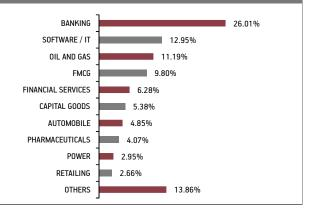
NAV as on 30th September 2023: ₹ 99.0601

BENCHMARK: BSE 100 & Crisil Liquid Fund Index



SECURITIES	Holding
GOVERNMENT SECURITIES	1.93%
0% Strips GOI 2061(MD 22/02/2030)	0.55%
0% Strips GOI 2041 (MD 12/12/2030)	0.52%
0% Strips GOI 2061(MD 22/08/2024)	0.41%
9.52% State Developement-Andhra Pradesh	
(MD 18/12/2023)	0.26%
8.20% GOI Oil Spl Bond 2023 (MD - 10/11/2023)	0.19%
0% Strips GOI 2061(MD 22/02/2025)	0.01%
CORPORATE DEBT	6.86%
7.00% India Infradebt Ltd NCD (MD 12/11/2025)	2.27%
5.32% LIC Housing Finance Ltd NCD (MD 30/11/2023)	1.11%
5.27% NABARD NCD Sr 22B (MD 23/07/2024)	1.01%
7.79% LIC Housing Finance Ltd NCD (MD 18/10/2024)	0.86%
5.78% NTPC Ltd NCD (MD 29/04/2024)	0.42%
6.75% India Infradebt Ltd NCD (MD 14/06/2027)	0.41%
9.30% L And T Infra Debt Fund NCD 0pt:2 (MD 26/06/2024)	0.35%
5.74% Rural Electrification Corpn. Ltd. NCD	0.55%
(MD 20/06/2024)	0.17%
8.49% NTPC Ltd Bonus NCD Part Redemption MD	0.17 /0
(25/03/2025) (Fv	0.12%
7.25% Larsen & Toubro Ltd NCD (MD 06/05/2024)	0.09%
Other Corporate Debt	0.06%
EQUITY	86.04%
HDFC Bank Limited	9.09%
Reliance Industries Limited	7.36%
ICICI Bank Limited	6.31%
Infosys Limited	5.26%
Tata Consultancy Services Limited	3.40%
ITC Limited	3.21%
Larsen And Toubro Limited	2.67%
Hindustan Unilever Limited	2.65%
Axis Bank Limited	2.58%
Kotak Mahindra Bank Limited	2.02%
Other Equity	41.51%
MMI, Deposits, CBL0 & Others	5.16%

Sectoral Allocation



Maturity (in y	ears)	1.35
Yield to Matu	rity	7.88%
Modified Dura	tion	1.17
Ма	turity Profile	
70.40%	25.51%	4.10%
Less than 2 years	2 to 7 years	7 years & above

Fund Update:

Exposure to equities has increased to 86.04% from 84.88% and MMI has decreased to 5.16% from 8.15% on a MOM basis.

Magnifier fund continues to be predominantly invested in large cap stocks and maintains a well diversified portfolio with investments made across various sectors.

Modified Duration of the Fund is 1.17.

Sep-16

Mar-17

Sep-15 Mar-16 Date of Inception: 12-Jun-07

OBJECTIVE: To provide long term capital appreciation by actively managing a well-diversified equity portfolio of fundamentally strong blue chip companies. Further, the fund seeks to provide a cushion against the sudden volatility in the equities through some investments in short term money market instruments.

STRATEGY: To build and actively manage a well-diversified equity portfolio of value and growth driven stocks by following a research focused investment approach. While appreciating the high risk associated with equities, the fund would attempt to maximize the risk-return pay off for the long-term advantage of the policyholders. The fund will also explore the option of having exposure to quality mid cap stocks. The non-equity portion of the fund will be invested in good rated (P1/A1 & above) money market instruments and fixed deposits. The fund will also maintain a reasonable level of liquidity.

NAV as on 30th September 2023: ₹ 53.1419

Maximiser

Sep-18

Mar-19

Sep-17 Mar-18 Sep-19

Mar-20 Sep-20 Sep-22

Mar-23

Sep-21 Mar-22


Mar-21

Sep-23

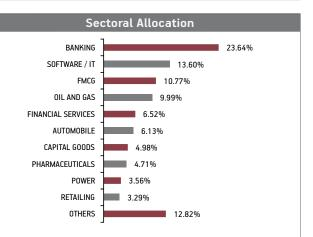
Asset held as on 30th September 2023: ₹ 2608.68 Cr

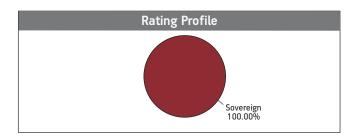
BM













Fund Update:

Exposure to equities has slightly decreased to 90.07% from 90.29% and MMI has slightly increased to 9.93% from 9.71% on a MOM basis.

Maximiser fund is predominantly invested in large cap stocks and maintains a well diversified portfolio with investments made across various sectors.

Maximiser Guaranteed Fund SFIN No.ULIF03027/08/13BSLIMAXGT109

About The Fund

Date of Inception: 01-Jan-14

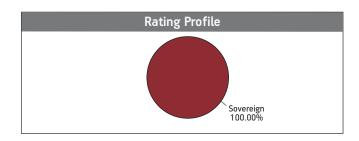
OBJECTIVE: To provide long term capital appreciation by actively managing a well-diversified equity portfolio of fundamentally strong bluechip companies. Further, the fund seeks to provide a cushion against the sudden volatility in the equities through some investments in short-term money market instruments.

STRATEGY: To build and actively manage a well-diversified equity portfolio of value and growth driven stocks by following a research focused investment approach. While appreciating the high risk associated with equities, the fund would attempt to maximise the risk-return pay off for the long-term advantage of the policyholders. The fund will also explore the option of having exposure to quality mid-cap stocks. The non-equity portion of the fund will be invested in good rated (P1/A1 & above) money market instruments and fixed deposits. The fund will also maintain a reasonable level of liquidity.

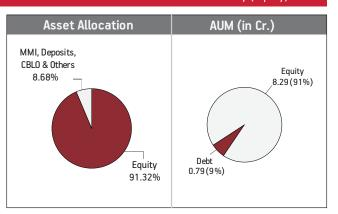
NAV as on 30th September 2023: ₹ 31.8225

Asset held as on 30th September 2023: ₹ 9.08 Cr

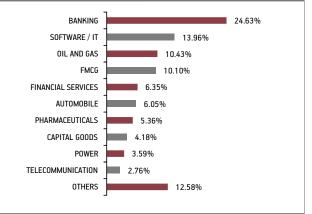
SECURITIES	Holding
EQUITY	91.32%
HDFC Bank Limited	9.08%
Reliance Industries Limited	7.89%
ICICI Bank Limited	6.37%
Infosys Limited	5.55%
Tata Consultancy Services Limited	3.84%
ITC Limited	3.41%
Larsen And Toubro Limited	3.38%
Hindustan Unilever Limited	2.92%
Ultratech Cement Limited	2.49%
Bharti Airtel Limited	2.46%
Other Equity	43.93%
MMI, Deposits, CBLO & Others	8.68%



FUND MANAGER: Mr. Sameer Mistry (Equity)









Fund Update:

Exposure to equities has decreased to 91.32% from 92.74 and MMI has increased to 8.68% from 7.26% on a MOM basis.

Maximiser Guaranteed fund is predominantly invested in large cap stocks and maintains a well diversified portfolio with investments made across various sectors.

Refer annexure for complete portfolio details.

17

OBJECTIVE: To generate long-term capital appreciation for policy holders by making investments in fundamentally strong and liquid large cap companies.

STRATEGY: To build and actively manage an equity portfolio of 20 fundamentally strong large cap stocks in terms of market capitalization by following an in-depth research-focused investment approach. The fund will attempt to adequately diversify across sectors. The fund will invest in companies having financial strength, robust, efficient & visionary management, enjoying competitive advantage along with good growth prospects & adequate market liquidity. The fund will adopt a disciplined yet flexible long-term approach towards investing with a focus on generating long-term capital appreciation. The non-equity portion of the fund will be invested in high rated money market instruments and fixed deposits. The fund will also maintain reasonable level of liquidity.

NAV as on 30th September 2023: ₹ 52.7408

Asset held as on 30th September 2023: ₹ 1756.11 Cr


BENCHMARK: BSE Sensex & Crisil Liquid Fund Index

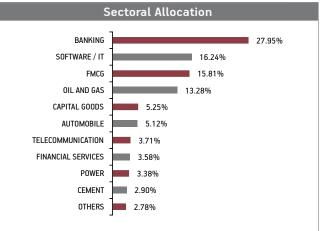
FUND MANAGER: Mr. Sameer Mistry (Equity)

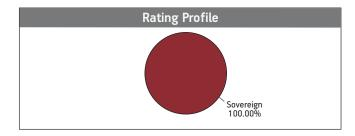
Date of Inception: 06-Jul-09

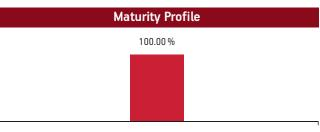
But 23 But 24 But 24

SECURITIES	Holding
EQUITY	83.22%
HDFC Bank Limited	9.20%
Reliance Industries Limited	8.94%
Infosys Limited	8.41%
ICICI Bank Limited	6.85%
Hindustan Unilever Limited	5.56%
Tata Consultancy Services Limited	5.10%
ITC Limited	4.62%
Larsen And Toubro Limited	4.37%
Bharti Airtel Limited	3.08%
Nestle India Limited	2.98%
Other Equity	24.10%
MMI, Deposits, CBLO & Others	16.78%









Less than 2 years

Fund Update:

Exposure to equities has decreased to 83.22% from 84.47% and MMI has increased to 16.78% from 15.53% on a MOM basis.

Super 20 fund is predominantly invested in large cap stocks and maintains a concentrated portfolio.

Multiplier Fund SFIN No.ULIF01217/10/07BSLINMULTI109

About The Fund

Date of Inception: 30-Oct-07

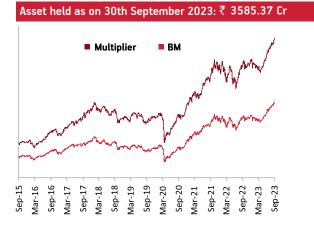
OBJECTIVE: To provide long-term wealth maximization by actively managing a well-diversified equity portfolio, predominantly comprising of companies whose market capitalisation is close to Rs. 1000 crores and above.

STRATEGY: To build and actively manage a well-diversified equity portfolio of value and growth driven stocks by following a research driven investment approach. The investments would be predominantly made in mid-cap stocks, with an option to invest 30% in large-cap stocks as well. While appreciating the high risk associated with equities, the fund would attempt to maximize the risk-return pay-off for the long-term advantage of the policyholders. The fund will also maintain reasonable level of liquidity.

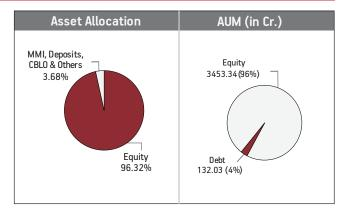
NAV as on 30th September 2023: ₹ 71.5815

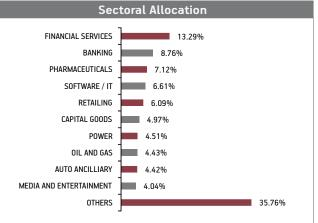
BENCHMARK: Nifty Midcap 100 & Crisil Liquid Fund Index

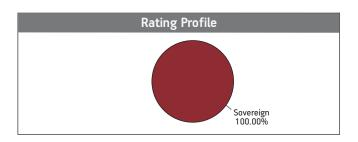
FUND MANAGER: Mr. Bhaumik Bhatia (Equity)




SECURITIES	Holding
EQUITY	96.32%
Rural Electrification Corporation Limited	3.04%
Shriram Transport Finance Company Limited	2.66%
HDFC Bank Limited	2.29%
Trent Ltd	2.26%
Hindustan Unilever Limited	2.22%
Blue Dart Express Ltd	2.02%
Zee Entertainment Enterprises Limited	1.98%
PVR Limited	1.92%
Max Healthcare Institute Limited	1.91%
Fedral Bank Limited	1.83%
Other Equity	74.18%
MMI, Deposits, CBLO & Others	3.68%









Less than 2 years

Fund Update:

Exposure to equities has slightly decreased to 96.32% from 96.55% and MMI has slightly increased to 3.68% from 3.45% on MOM basis.

Multiplier fund is predominantly invested in high quality mid cap stocks and maintains a well diversified portfolio with investments made across various sectors.

Date of Inception: 09-Mar-12

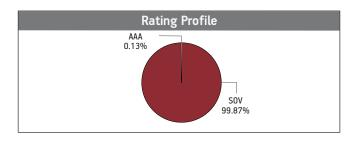
OBJECTIVE: To provide long-term wealth creation by actively managing portfolio through investment in selective businesses. Fund will not invest in businesses that provide goods or services in gambling, lottery /contests, animal produce, liquor, tobacco, entertainment like films or hotels, banks and financial institutions.

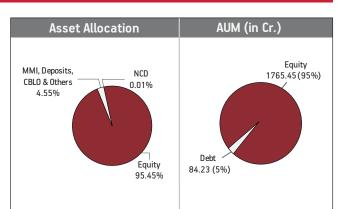
STRATEGY: To build and actively manage a well-diversified equity portfolio of value and growth driven fundamentally strong companies by following a research-focused investment approach. Equity investments in companies will be made in strict compliance with the objective of the fund. The fund will not invest in banks and financial institutions and companies whose interest income exceeds 3% of total revenues. Investment in leveraged-firms is restrained on the provision that heavily indebted companies ought to serve a considerable amount of their revenue in interest payments.

NAV as on 30th September 2023: ₹ 57.3113

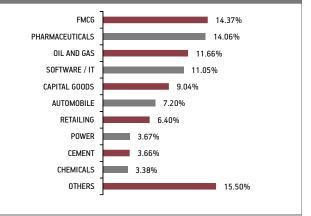
Asset held as on 30th September 2023: ₹ 1849.69 Cr FUND MANAGER: Mr. Sameer Mistry (Equity), Mr. Shivraj Gupta (Co-Fund Manager)

SECURITIES	Holding
Corporate Debt	0.01%
5.50% Britannia Bonus NCD (MD 03/06/2024)	0.01%
EQUITY	95.45%
Reliance Industries Limited Infosys Limited Hindustan Unilever Limited Nestle India Limited Sun Pharmaceuticals Industries Limited Maruti Suzuki India Limited Biocon Limited Larsen And Toubro Limited NHPC Limited Ultratech Cement Limited Other Equity	7.73% 7.38% 7.32% 6.40% 4.13% 3.75% 3.67% 3.53% 3.53% 3.50% 3.49% 44.56%





Sectoral Allocation





Fund Update:

Exposure to equities has decreased to 95.45% from 97.30% and MMI has increased to 4.55% from 2.69% on a MOM basis.

Pure Equity fund maintains a diversified portfolio across various sectors excluding Media, Financial and Liquor sector.

Value & Momentum Fund SFIN No.ULIF02907/10/11BSLIVALUEM109

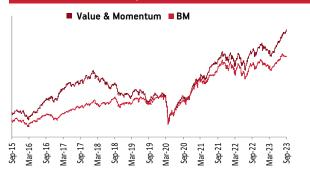
About The Fund

OBJECTIVE: To provide long-term wealth maximization by managing a well-diversified equity portfolio predominantly comprising of deep value stocks with strong price and earnings momentum.

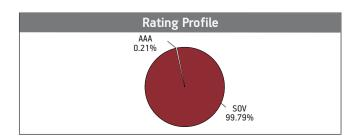
STRATEGY: To build and manage a well-diversified equity portfolio of value and momentum driven stocks by following a prudent mix of qualitative and quantitative investment factors. This strategy has outperformed the broader market indices over long-term. The fund would seek to identify companies, which have attractive business fundamentals, competent management and prospects of robust future growth and are yet available at a discount to their intrinsic value and display good momentum. The fund will also maintain reasonable levels of liquidity.

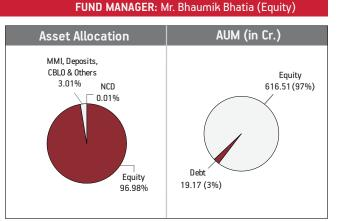
NAV as on 30th September 2023: ₹ 37.5640

Asset held as on 30th September 2023: ₹ 635.69 Cr

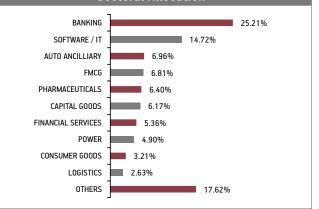


SECURITIES	Holding
Corporate Debt	0.01%
5.50% Britannia Bonus NCD (MD 03/06/2024)	0.01%
EQUITY	96.98%
HDFC Bank Limited	8.69%
ICICI Bank Limited	7.69%
Infosys Limited	6.07%
ITC Limited	3.53%
Tata Consultancy Services Limited	3.53%
Glaxosmithkline Pharmaceuticals Limited	3.17%
Hindustan Unilever Limited	3.07%
Supriya Lifescience Limited	3.04%
State Bank Of India	3.03%
Rural Electrification Corporation Limited	2.79%
Other Equity	52.37%
MMI, Deposits, CBLO & Others	3 01%





Sectoral Allocation





Fund Update:

Exposure to equities has decreased to 96.98% from 97.93% and MMI has increased to 3.01% from 2.07% on a MOM basis.

Value & Momentum fund is predominantly invested in quality midcap stocks complying with value criteria.

BENCHMARK: BSE 100 & Crisil Liquid Fund Index

Refer annexure for complete portfolio details.

Date of Inception: 09-Mar-12

Date of Inception: 24-Sep-15

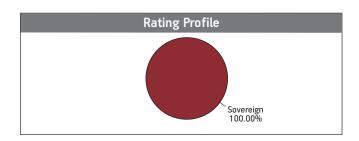
OBJECTIVE: To provide capital appreciation by investing in a portfolio of equity shares that form part of a capped nifty Index.

STRATEGY: To invest in all the equity shares that form part of the Capped Nifty in the same proportion as the Capped Nifty. The Capped Nifty Index will have all 50 companies that form part of Nifty index and will be rebalanced on a quarterly basis. The index composition will change with every change in the price of Nifty constituents. Rebalancing to meet the capping requirements will be done on a quarterly basis.

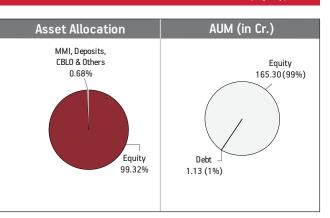
NAV as on 30th September 2023: ₹24.9820

Asset held as on 30th September 2023: ₹ 166.43 Cr

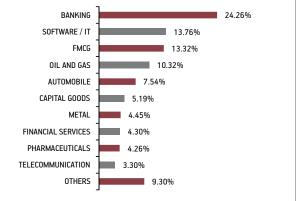
SECURITIES	Holding
EQUITY	99.32%
Reliance Industries Limited	8.74%
HDFC Bank Limited	8.45%
ICICI Bank Limited	6.87%
Infosys Limited	5.88%
ITC Limited	5.52%
Larsen And Toubro Limited	5.15%
Tata Consultancy Services Limited	4.19%
Bharti Airtel Limited	3.27%
Hindustan Unilever Limited	3.10%
Axis Bank Limited	2.91%
Other Equity	45.23%
MMI Denosits CBI 0 & Others	06806



FUND MANAGER: Mr. Bhaumik Bhatia (Equity)







Fund Update:

Exposure to equities has slightly decreased to 99.32% from 99.59% and MMI has slightly increased to 0.68% from 0.41% on a MOM basis. Capped Nifty Index fund continues to be invested in all equity shares forming part of the nifty index.

Date of Inception: 24-Sep-15

OBJECTIVE: To provide capital appreciation by investing in a suitable mix of cash, debt and equities. The investment strategy will involve a flexible policy for allocating assets among equities, bonds and cash.

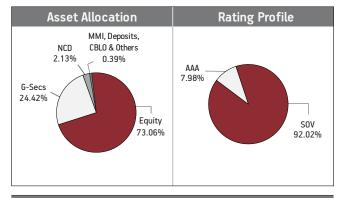
STRATEGY: To appropriately allocate money between equity, debt and money market instruments, to take advantage of the movement of asset prices resulting from changing financial and economic conditions.

NAV as on 30th September 2023: ₹ 22.6816

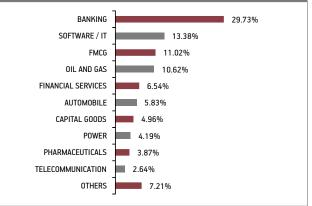
Asset held as on 30th September 2023: ₹ 246.43 Cr

FUND MANAGER: Mr. Sameer Mi	try (Equity), Ms. F	Richa Sharma (Debt)
-----------------------------	---------------------	---------------------

SECURITIES	Holding
GOVERNMENT SECURITIES	24.42%
7.18% GOI 2037 (MD 24/07/2037)	6.01%
7.30% GOI 2053 (MD 19/06/2053)	3.20%
6.99% GOI 2051 (MD 15/12/2051)	3.09%
0% Strips GOI 2061(MD 22/08/2029)	1.62%
0% Strips GOI 2040(MD 02/01/2028)	1.62%
0% Strips GOI 2040(MD 02/07/2028)	1.56%
0% Strips GOI 2040(MD 02/01/2029)	1.51%
0% Strips GOI 2061(MD 22/02/2030)	1.31%
0% Strips GOI 2033(MD 10/05/2029)	1.12%
7.54% GOI 2036 (MD 23/05/2036)	1.11%
Other Government Securities	2.26%
CORPORATE DEBT	2.13%
Tata Ind Ltd. Zero Coupon (6.69% Xirr) NCD	
(MD 16/01/2026)	1.42%
8.40% Power Grid Corporation NCD (MD 27/05/2030) [L] 8.49% NTPC Ltd Bonus NCD Part Redemption MD	0.51%
(25/03/2025) (Fv	0.21%
EQUITY	73.06%
HDFC Bank Limited	8.51%
ICICI Bank Limited	6.72%
Reliance Industries Limited	6.66%
Infosys Limited	4.54%
ITC Limited	3.15%
Larsen And Toubro Limited	2.97%
Tata Consultancy Services Limited	2.72%
Hindustan Unilever Limited Kotak Mahindra Bank Limited	2.39% 2.32%
Axis Bank Limited	2.32%
Other Equity	30.85%
MMI, Deposits, CBL0 & Others	0.39%



Sectoral Allocation



Maturity (in years)	12.90
Yield to Maturity	7.47%
Modified Duration	7.19



Fund Update:

Exposure to equities has increased to 73.06% from 72.00% and MMI has slightly decreased to 0.39% from 0.82% on a MOM basis.

Asset Allocation fund continues to be predominantly invested in large cap stocks and highest rated fixed income instruments.

AUM (in Cr.) Equity 180.04 (73%) Debt 66.39 (27%)

Refer annexure for complete portfolio details.

23

Date of Inception: 15-Feb-19

OBJECTIVE: To provide capital appreciation by investing in equity and equity related instruments of multi-national companies.

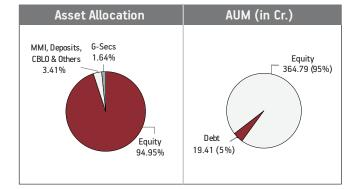
STRATEGY: The fund will predominantly invest in companies where FII / FDI and MNC parent combined holding is more than 50%. This theme has outperformed the broader market indices over long-term. The companies chosen are likely to have above average growth, enjoy distinct competitive advantages, and have superior financial strengths. The fund will also invest in high quality money market instruments and maintain adequate liquidity.

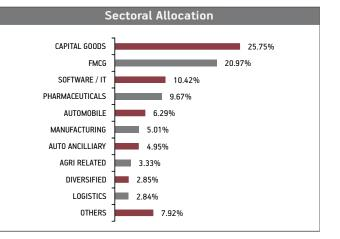
NAV as on 30th September 2023: ₹15.3059

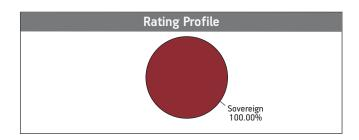
Asset held as on 30th September 2023: ₹ 384.20 Cr

FUND MANAGER: Mr. Sujit Lodha (Equity), Ms. Richa Sharma (Debt)

SECURITIES	Holding
GOVERNMENT SECURITIES	1.64%
0% Strips GOI 2041 (MD 12/06/2030)	1.64%
EQUITY	94.95%
Nestle India Limited	8.36%
Hindustan Unilever Limited	7.19%
Maruti Suzuki India Limited	5.97%
Oracle Financial Services Software Limited	5.54%
GMM Pfaudler Limited	5.43%
Glaxosmithkline Pharmaceuticals Limited	4.79%
Abbott India Ltd	4.39%
Honeywell Automation India Ltd	4.39%
Mphasis Limited	4.35%
EPL Limited	3.42%
Other Equity	41.12%
MMI, Deposits, CBL0 & Others	3.41%









Fund Update:

Exposure to equities has slightly decreased to 94.95% from 95.03% and MMI has slightly decreased to 3.41% from 4.97% on a MOM basis.

MNC Fund predominantly invests in companies where FII/FDI and MNC parent combined holding is above 50%.

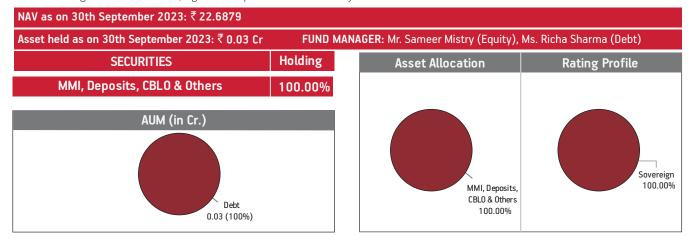
Refer annexure for complete portfolio details.

24

Date of Inception: 15-Feb-10

OBJECTIVE: To optimise the participation in an actively managed well-diversified equity portfolio of fundamentally strong blue chip companies while using debt instruments and derivatives to lock-in capital appreciations. The use of derivatives will be for hedging purposes only and as approved by the IRDA.

STRATEGY: To dynamically manage the allocation between equities and fixed income instruments, while using derivatives when necessary and for hedging purposes only. The equity investment strategy will revolve around building and actively managing a well-diversified equity portfolio of value & growth driven fundamentally strong blue chip companies by following a research-focused investment approach. On the fixed income side, investments will be made in government securities, high rated corporate bonds and money market instruments.





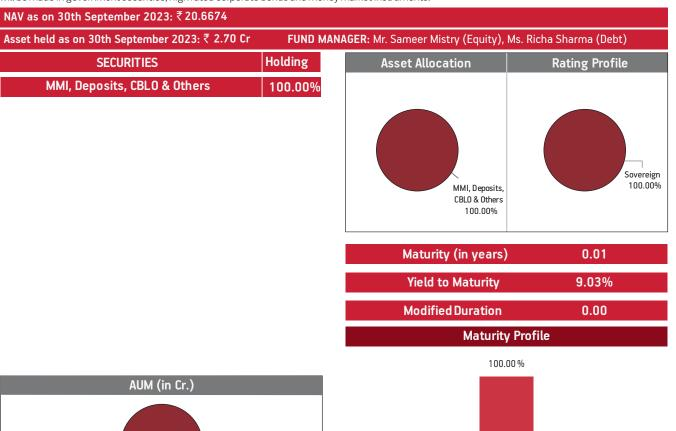
Fund Update:

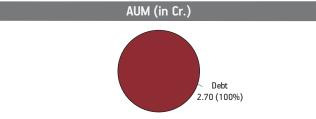
Exposure to MMI has remains constant to 100.00% on a MOM basis. Platinum Premier fund continues to be predominantly invested in large cap stocks and highest rated fixed income instruments.

Date of Inception: 20-Sep-10

OBJECTIVE: To optimize the participation in an actively managed well-diversified equity portfolio of fundamentally strong blue chip companies while using debt instruments and derivatives to lock-in capital appreciations. The use of derivatives will be for hedgingpurposes only and as approved by the IRDA.

STRATEGY: To dynamically manage the allocation between equities and fixed income instruments, while using derivatives when necessary and for hedging purposes only. The equity investment strategy will revolve around building and actively managing awell-diversified equity portfolio of value & growth driven fundamentally strong blue-chipcompanies by following a research-focused investment approach. On the fixed income side, investments will be made in government securities, high rated corporate bonds and money market instruments.





Less than 2 years

Fund Update:


Exposure to MMI has remains constant to 100.00% on a MOM basis.

Platinum Premier fund continues to be predominantly invested in large cap stocks and highest rated fixed income instruments.

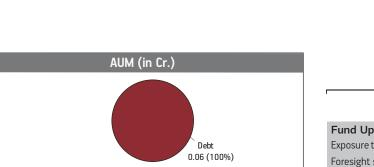
Date of Inception: 22-Feb-11

OBJECTIVE: To optimise the participation in an actively managed well-diversified equity portfolio of fundamentally strong blue chip companies while using debt instruments and derivatives to lock-in capital appreciations. The use of derivatives will be for hedging purposes only and as approved by the IRDA.

STRATEGY: To dynamically manage the allocation between equities and fixed income instruments, while using derivatives when necessary and for hedging purposes only. The equity investment strategy will revolve around building and actively managing a well-diversified equity portfolio of value & growth driven fundamentally strong blue-chip companies by following a research-focused investment approach. On the fixed income side, investments will be made in government securities, high rated corporate bonds and money market instruments.



9.03% **Yield to Maturity**





Fund Update:

Exposure to MMI has remains constant to 100.00% on a MOM basis.

Foresight single pay fund continues to be predominantly invested in large cap stocks and highest rated fixed income instruments.

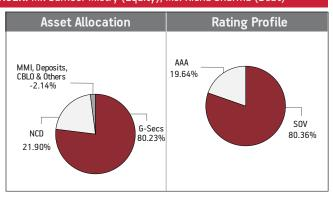
OBJECTIVE: To optimise the participation in an actively managed well-diversified equity portfolio of fundamentally strong blue chip companies while using debt instruments and derivatives to lock-in capital appreciations. The use of derivatives will be for hedging purposes only and as approved by the IRDA.

STRATEGY: To dynamically manage the allocation between equities and fixed income instruments, while using derivatives when necessary and for hedging purposes only. The equity investment strategy will revolve around building and actively managing a well-diversified equity portfolio of value & growth driven fundamentally strong blue-chip companies by following a research-focused investment approach. On the fixed income side, investments will be made in government securities, high rated corporate bonds and money market instruments.

NAV as on 30th September 2023: ₹ 20.5138

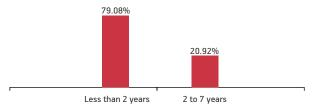
Asset held as on 30th September 2023: ₹ 37.08 Cr FUND MANAGER: Mr. Sameer Mistry (Equity), Ms. Richa Sharma (Debt)

······	
SECURITIES	Holding
GOVERNMENT SECURITIES	80.23%
0% Strips GOI 2051 (MD 15/06/2026) 0% Strips GOI 2036 (MD 07/06/2024) 0% Strips GOI 2051 (MD 15/06/2025) 0% Strips GOI 2040 (MD 02/07/2025) 0% Strips GOI 2041 (MD 12/06/2024)	23.33% 19.30% 13.38% 12.87% 11.35%
CORPORATE DEBT	21.90%
9.18% Nuclear Power Corporation Of India Limited (A) (MD 23/ 9.24% LIC Housing Finance Ltd NCD (MD 30/09/2024) 7.33% LIC Housing Finance Ltd NCD (MD 12/02/2025)	11.00% 8.22% 2.68%
MMI, Deposits, CBL0 & Others	-2.14%



Date of Inception: 22-Feb-11

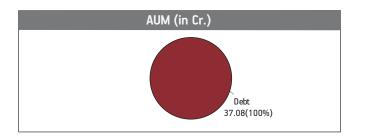




Fund Update:

Exposure to G-secs has increased to 80.23% from 54.21% and MMI has decreased to -2.14% from 8.15% on a MOM basis.

Foresight 5 pay fund continues to be predominantly invested in large cap stocks and highest rated fixed income instruments.



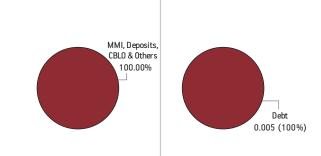
Date of Inception: 16-Dec-09

OBJECTIVE: To optimize the participation in an actively managed well-diversified equity portfolio of fundamentally strong blue chip companies which using debt instruments and derivatives to ensure capital protection after five years. The use of derivatives will be for hedging purposes only and as approved by the IRDA.

STRATEGY: To dynamically manage the allocation between equities and fixed income instruments, while using derivatives when necessary and for hedging purposes only. The equity investment strategy will revolve around building and actively managing a well-diversified equity portfolio of value & growth driven fundamentally strong blue-chip companies by following a research-focused investment approach. On the fixed income side, investments will be made in government securities, high rated corporate bonds and money market instruments.

NAV as on 30th September 2023: ₹ 20.7042 Asset held as on 30th September 2023: ₹ 0.00 Cr FUND MANAGER: Mr. Sameer Mistry (Equity), Ms. Richa Sharma (Debt) **Asset Allocation** AUM (in Cr.)

SELUKITIES	notung
MMI, Deposits, CBL0 & Others	100.00%



Fund Update:

Exposure to MMI has remains constant to 100.00% on a MOM basis. Titanium I fund continues to be predominantly invested in large cap stocks and highest rated fixed income instruments.

Date of Inception: 12-Mar-03

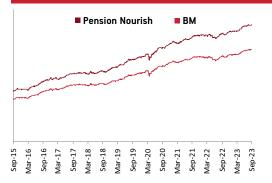
OBJECTIVE: The objective of this Investment Fund Option is to generate consistent returns through active management of fixed income portfolio and focus on creating long-term equity portfolio, which will enhance yield of composite portfolio with minimum risk.

STRATEGY: To invest in fixed income securities with marginal exposure to equity up to 10% at low level of risk. This product is suitable for those who want to preserve their capital and earn steady return on investment through higher exposure to debt securities.

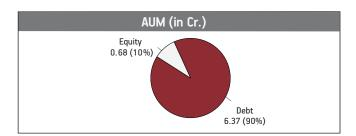
NAV as on 30th September 2023: ₹ 49.9<u>355</u> B

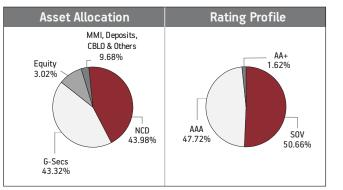
BENCHMARK: BSE 100, Crisil Composite Bond Fund Index & Crisil Liquid Fund Index

Asset held as on 30th September 2023: ₹ 7.05 Cr FUND MANAGER: Mr. Bhaumik Bhatia (Equity), Ms. Richa Sharma (Debt)

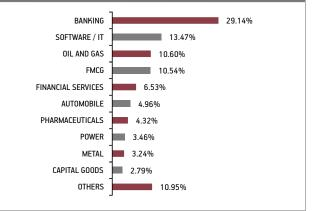


SECURITIES	Holding
GOVERNMENT SECURITIES	43.32%
7.26% GOI 2032 (MD 22/08/2032) 6.99% GOI 2051 (MD 15/12/2051) 6.54% GOI 2032 (MD 17/01/2032) 7.54% GOI 2036 (MD 23/05/2036) 8.30% GOI 2040 (MD 02/07/2040) 7.40% GOI 2062 (MD 19/09/2062) 7.18% GOI 2037 (MD 24/07/2037) 7.30% GOI 2053 (MD 19/06/2053)	12.75% 10.81% 8.12% 4.32% 3.09% 1.42% 1.40% 1.40%
CORPORATE DEBT	43.98%
5.75% Sundaram Finance Ltd. NCD (MD 07/05/2024) 7.13% LIC Housing Finance Ltd NCD (MD 28/11/2031) 7.97% HDFC Bank. NCD Ab-002 MD (17/02/2033)(HDFC) 8.22% NABARD GOI NCD Pmayg-Pb-2 (MD 13/12/2028) 8.30% IRFC NCD (MD 25/03/2029) 7.68% Power Finance Corporation Ltd (MD 15/07/2030) Sr 201 7.44% Power Finance Corpn. Ltd. NCD (MD 11/06/2027) 8.40% Cholamandalam Invt And Fin Co Ltd NCD (MD 09/08/2028) 8.49% NTPC Ltd Bonus NCD Part Redemption MD (25/03/2025) (Fv	9.81% 9.61% 8.69% 4.38% 4.37% 2.84% 2.81% 1.44% 0.01%
EQUITY	9.68%
HDFC Bank Limited Reliance Industries Limited ICICI Bank Limited Infosys Limited Tata Consultancy Services Limited ITC Limited Larsen And Toubro Limited Axis Bank Limited Kotak Mahindra Bank Limited State Bank Of India Other Equity	1.21% 0.84% 0.79% 0.63% 0.41% 0.38% 0.27% 0.25% 0.25% 0.23% 4.43%
MMI, Deposits, CBL0 & Others	3.02%





Sectoral Allocation



Maturity (in years)	10.75
Yield to Maturity	7.57%
Modified Duration	6.09



Fund Update:

Exposure to equities has slightly decreased to 9.68% from 9.79% and MMI has decreased to 3.02% from 11.07% on a MOM basis.

Pension nourish fund continues to be predominantly invested in highest rated fixed income instruments.

Date of Inception: 18-Mar-03

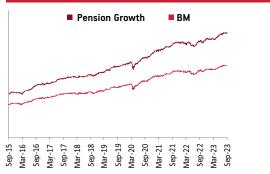
OBJECTIVE: This Investment Fund Option helps you grow your capital through enhanced returns over a medium to long term period through investments in equity and debt instruments, thereby providing a good balance between risk and return. This Investment Fund Option is suitable for those who want to earn a higher return on investment through balanced exposure to equity and debt securities.

STRATEGY: To earn capital appreciation by maintaining diversified equity portfolio and seek to earn regular return on the fixed income portfolio by active management resulting in wealth creation for policyholders.

NAV as on 30th September 2023: ₹67.8354

BENCHMARK: BSE 100, Crisil Composite Bond Fund Index & Crisil Liquid Fund Index

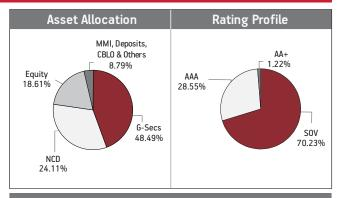
Asset held as on 30th September 2023: ₹ 20.53 Cr FUND MANAGER: Mr. Bhaumik Bhatia (Equity), Ms. Richa Sharma (Debt)

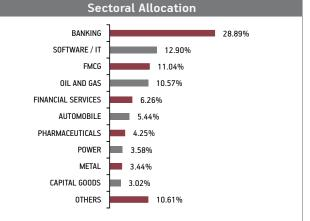


SECURITIES	Holding
GOVERNMENT SECURITIES	48.49%
7.18% State Developement Loan-Maharashtra2022 (MD 28/06/2029) 7.59% GOI 2029 (MD 20/03/2029) 7.54% GOI 2036 (MD 23/05/2036) 6.99% GOI 2051 (MD 15/12/2051) 7.26% GOI 2032 (MD 22/08/2032) 7.40% GOI 2052 (MD 19/09/2062) 7.18% GOI 2053 (MD 19/06/2053) 8.17% GOI 2023 (MD 19/06/2053) 8.17% GOI 2028 (MD 25/03/2028)	12.01% 8.66% 6.94% 6.50% 4.87% 2.44% 2.40% 1.32% 0.95%
CORPORATE DEBT	24.11%
8.375% Exim Bank MD 24/07/2025 (Sr. S 02-2025) 8.025% LIC Housing Finance Ltd NCD (MD 23/03/2033) 8.00% HDFC Bank. NCD Aa-009 MD (27/07/2032)(HDFC) 8.70% Power Finance Corporation Ltd. NCD	8.37% 6.00% 3.99%
(MD 14/05/2025) 8.51% NABARD NCD (MD 19/12/2033) Series Ltif 3C 9.70% L And T Infra Debt Fund Ltd NCD	1.98% 1.55%
(MD 10/06/2024) Option 8.40% Cholamandalam Invt And Fin Co Ltd NCD	1.23%
(MD 09/08/2028)	0.99%
EQUITY	18.61%
HDFC Bank Limited Reliance Industries Limited ICICI Bank Limited Infosys Limited Tata Consultancy Services Limited ITC Limited Larsen And Toubro Limited Axis Bank Limited Hindustan Unilever Limited Kotak Mahindra Bank Limited Other Equity	2.36% 1.61% 1.39% 1.07% 0.77% 0.74% 0.56% 0.56% 0.54% 0.49% 0.49% 8.59%
MMI, Deposits, CBL0 & Others	8.79%
AUM (in Cr.)	
Equity 3.82 (19%)	

Debt

16.71 (81%)





Maturity (in years)	9.82
Yield to Maturity	7.70%
Modified Duration	5.46



Fund Update:

Exposure to equities has slightly decreased to 18.61% from 18.80% and MMI has increased to 8.79% from 6.80% on a MOM basis.

Pension growth fund continues to be predominantly invested in highest rated fixed income instruments.

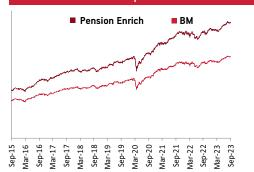
OBJECTIVE: This Investment Fund Option helps build your capital and generate better returns at moderate level of risk, over a medium or long-term period through a proper balance of investment in equity and debt.

STRATEGY: To generate better return with moderate level of risk through active management of fixed income portfolio and focus on creating a long-term equity portfolio, which will enhance yield of the composite portfolio with low level of risk.

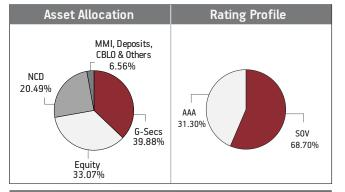
NAV as on 30th September 2023: ₹ 83.2240

BENCHMARK: BSE 100, Crisil Composite Bond Fund Index & Crisil Liquid Fund Index

Asset held as on 30th September 2023: ₹113.80 Cr FUND MANAGER: Mr. Bhaumik Bhatia (Equity), Ms. Richa Sharma (Debt)

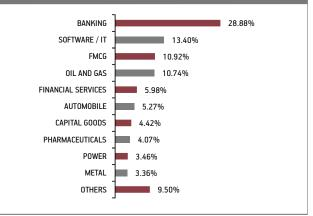


SECURITIES	Holding
GOVERNMENT SECURITIES	39.88%
7.26% GOI 2032 (MD 22/08/2032) 7.54% GOI 2036 (MD 23/05/2036) 6.54% GOI 2032 (MD 17/01/2032) 7.40% GOI 2062 (MD 19/09/2062) 8.28% GOI 2027 (MD 21/09/2027) 6.99% GOI 2051 (MD 15/12/2051) 8.60% GOI 2028 (MD 02/06/2028) 9.15% GOI 2024 (MD 14/11/2024) 7.18% GOI 2037 (MD 24/07/2037) 7.30% GOI 2053 (MD 19/06/2053)	9.93% 6.25% 5.87% 4.40% 3.64% 2.68% 1.85% 1.79% 1.73% 1.73%
CORPORATE DEBT	20.49%
9.25% Power Grid Corporation Ltd NCD (MD 09/03/2027) 8.12% Export Import Bank Of India NCD (MD 25/04/2031) Sr-T02 8.51% NABARD NCD (MD 19/12/2033) Series Ltif 3C 8.05% NTPC Ltd NCD (MD 05/05/2026)-Series 60 8.55% HDFC Bank NCD (MD 27/03/2029)(HDFC) 8.49% L And T Infra Debt Fund Ltd NCD (MD 28/01/2025) 8.02% BPCL Ltd NCD (MD 11/03/2024) 9.70% L And T Infra Debt Fund Ltd NCD (MD 10/06/2024) Option	9.18% 4.33% 1.86% 1.77% 0.91% 0.89% 0.88% 0.67%
EQUITY	33.07%
HDFC Bank Limited Reliance Industries Limited ICICI Bank Limited Infosys Limited Tata Consultancy Services Limited	4.09% 2.95% 2.56% 2.00% 1.43%

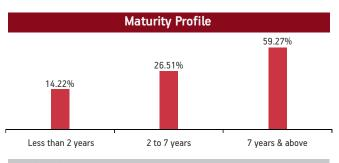


Date of Inception: 12-Mar-03

Sectoral Allocation



Maturity (in years)	10.07
Yield to Maturity	7.63%
Modified Duration	5.51



Fund Update:

Exposure to equities has slightly decreased to 33.07% from 33.21% and MMI has increased to 6.56% from 4.51% on a MOM basis.

Pension enrich fund continues to be predominantly invested in large cap stocks and highest rated fixed income instruments.

AUM (in Cr.)
Equity 37.64 (33%)

76.16 (67%)

MMI, Deposits, CBLO & Others

Refer annexure for complete portfolio details.

ITC Limited

Other Equity

Axis Bank Limited

Larsen And Toubro Limited

Hindustan Unilever Limited

Kotak Mahindra Bank Limited

Aditya Birla Sun Life Insurance Company Limited | adityabirlasunlifeinsurance.com

32

1 31%

0.99%

0.99%

0.88%

15.02%

6.56%

Date of Inception: 01-Jan-14

0.50

0.03

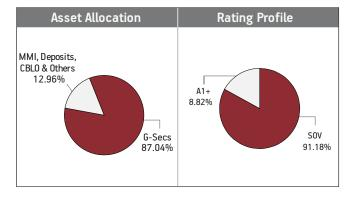
OBJECTIVE: The objective of the fund is to invest in a portfolio of money market instruments and Government Securities in order to generate superior returns within the prudent guidelines prescribed by IRDA from time to time.

STRATEGY: To keep the returns less volatile, the fund will invest in shorter tenor instruments with minimal credit and interest rate risk. The fund will invest in high quality money market instruments and Government securities.

NAV as on 30th September 2023: ₹16.7069

Asset held as on 30th September 2023: ₹1437.58 Cr

SECURITIES	Holding
GOVERNMENT SECURITIES	87.04%
364 Days TBill (MD 18/01/2024)	8.52%
364 Days TBill (MD 02/05/2024)	5.69%
364 Days TBill (MD 13/06/2024)	5.64%
364 Days TBill (MD 12/09/2024)	4.56%
364 Days TBill (MD 09/11/2023)	4.14%
364 Days TBill (MD 05/10/2023)	3.86%
364 Days TBill (MD 20/06/2024)	3.65%
364 Days TBill (MD 25/04/2024)	3.35%
364 Days TBill (MD 25/07/2024)	3.29%
8.40% GOI 2024 (MD 28/07/2024)	3.16%
Other Government Securities	41.17%
MMI, Deposits, CBL0 & Others	12.96%



FUND MANAGER: Ms. Richa Sharma

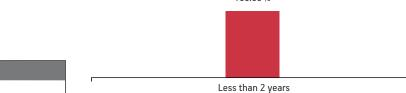
```
Maturity (in years)
```

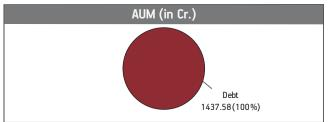
Yield to Maturity 6.87%

Modified Duration

Maturity Profile

100.00%





OBJECTIVE: The objective of the fund is to invest in a portfolio of money market instruments and Government Securities in order to generate superior returns within the prudent guidelines prescribed by IRDA from time to time.

STRATEGY: To keep the returns less volatile, the fund will invest in shorter tenor instruments with minimal credit and interest rate risk. The fund will invest in high quality money market instruments and Government securities.

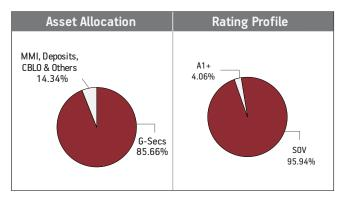
NAV as on 30th September 2023: ₹ 16.6904

Asset held as on 30th September 2023: ₹117.12 Cr

SECURITIES	Holding
GOVERNMENT SECURITIES	85.66%
364 Days TBill (MD 07/12/2023)	21.09%
364 Days TBill (MD 21/12/2023)	8.41%
364 Days TBill (MD 18/01/2024)	8.37%
364 Days TBill (MD 20/06/2024)	8.14%
364 Days TBill (MD 09/11/2023)	4.24%
364 Days TBill (MD 04/01/2024)	4.20%
364 Days TBill (MD 11/01/2024)	4.19%
364 Days TBill (MD 08/02/2024)	4.17%
364 Days TBill (MD 04/04/2024)	4.13%
364 Days TBill (MD 02/05/2024)	4.11%
Other Government Securities	14.62%
MMI, Deposits, CBLO & Others	14.34%



Date of Inception: 01-Jan-14



Maturity (in years) 0.37

Yield to Maturity

Modified Duration

0.00


6.96%



100.00%



Less than 2 years



Liquid Plus Fund	
Government Securities	6.67
7.70% Tamil Nadu SDL Uday 2024 (MD 22/02/2024)	3.67
364 Days TBill (MD 07/03/2024) 9.11% Madhya Pradesh SDL 2024 (MD 28/05/2024)	1.97 1.03
Corporate Debt	61.38
5.27% NABARD NCD (MD 29/04/2024)	8.04
4.50% ONGC NCD (MD 09/02/2024)	7.66
7.25% Larsen & Toubro Ltd NCD (MD 06/05/2024) 6.8975% LIC Housing Finance Ltd NCD (MD 16/11/2023)	6.90 6.10
5.78% NTPC Ltd NCD (MD 29/04/2024)	6.05
7.60% Axis Bank Ltd NCD (MD 20/10/2023)	5.90
7.28% HDFC Bank. NCD Aa-007 Md (01/03/2024)(HDFC) 5.74% Rural Electrification Corpn. Ltd. NCD	4.07
(MD 20/06/2024)	3.22
8.02% Bpcl Ltd NCD (MD 11/03/2024) 9.20% Cholamandalam Invt And Fin Co Ltd NCD	2.04
(MD 09/11/2023)	2.04
7.335% Larsen & Toubro Ltd NCD (MD 09/09/2024) 5.84% Indian Oil Corpn. Ltd. NCD (MD 19/04/2024)	2.03
5.32% LIC Housing Finance Ltd NCD (MD 30/11/2023)	1.62
5.08% HDB Financial Services Ltd NCD (MD 28/11/2023) Sr-160	1.54
5.27% NABARD NCD Sr 22B (MD 23/07/2024)	0.80
9.37% Power Finance Corporation Ltd NCD (MD	0.58
19/08/2024) 5.72% LIC Housing Finance Ltd NCD (MD 22/02/2024)	0.40
6.43% Godrej Industries Ltd. NCD Md (26/04/24) (Step Up	0.36
MMI, Deposits, CBLO & Others	31.94
Bandhan Bank Ltd CD (MD 09/09/2024) Federal Bank Ltd CD (MD 13/11/2023)	6.82 5.05
Trep-03 Oct 2023	4.45
Pilani Investment & Industries Corp Ltd CP	4.00
(MD 21/12/2023) 8.12% Ujjivan Small Finance Bank FD QTR Comp	2.04
(MD 27/10/2023) Axis Bank Ltd CD (MD 20/06/2024)	1.93
Cash & Cash Equivalent	7.65
Assure Fund	
Government Securities	38.44
7.38% GOI 2027 (MD 20/06/2027)	20.81
5.63% GOI 2026 (MD 12/04/2026)	10.88
7.06% GOI 2028 (MD 10/04/2028)	5.61
8.20% 0il Mkt Co GOI Bond 2024 (MD 15/09/2024)	1.14
Corporate Debt	58.23
7.70% Axis Finance Limited (MD 08/09/27) 8.30% Kotak Infrastructure Debt Fund Ltd NCD	9.42
(MD 19.05.28)	8.17
7.7201% LIC Housing Finance Ltd NCD (MD 12/02/2026) 6.59% Rashtriya Chem. & Fertilizers Ltd. NCD (MD	7.53
31/01/2025)	5.90
6.43% Godrej Industries Ltd. NCD Md (26/04/24) (Step Up 7.77% HDFC Bank. NCD Aa-008 Md (28/06/2027)(HDFC)	5.61 4.15
7.90% Mahindra And Mahindra Fin Serv Ltd NCD	3.79
(MD 30/08/2027) 5.70% Bajaj Housing Finance Ltd NCD (MD 10/06/2024)	
7.92% ABFL NCD (MD 27/12/2027)	3.72 3.61
7.86 % Nexus Select Trust (MD 16.06.2026)	2.93
8.85% Axis Bank NCD (MD 05/12/2024) 5.70% Kotak Mahindra Prime Ltd NCD (MD 19/07/2024)	1.91 1.48
MMI, Deposits, CBLO & Others	3.33
Trep-03 Oct 2023	0.30
Cash & Cash Equivalent	3.03
Income Advantage Fund	
Government Securities	60.48
7.25% GOI 2063 (MD 12/06/2063) 7.54% GOI 2036 (MD 23/05/2036)	15.72 13.82

7.36% GOI 2052 (MD 12/09/2052) 6.99% GOI 2051 (MD 15/12/2051)

7.18% GOI 2037 (MD 24/07/2037) 7.30% GOI 2053 (MD 19/06/2053)

7.40% GOI 2062 (MD 19/09/2062)

8.19% Karnataka SDL (23/01/2029)

2.02	0.44/011b1 C barn. NCD Ma (01/00/2020)(11b1 C)
1.62	8.55% LIC Housing Finance Ltd. NCD (MD 14/08/2025)
	6.48% Sundaram Finance Ltd. NCD (MD 15/05/2026)
1.54	7.05% Power Finance Corpn. Ltd. NCD (MD 09/08/2030)
0.80	Sr-205 A
0.50	6.52% India Grid Trust NCD (MD 07/04/2025)
0.58	9.37% Power Finance Corporation Ltd NCD
0.40	(MD 19/08/2024)
0.36	8.85% Axis Bank NCD (MD 05/12/2024)
1.07	8.05% NTPC Ltd NCD (MD 05/05/2026)-Series 60
31.94	8.55% HDFC Bank NCD (MD 27/03/2029)(HDFC)
6.82	8.25%Rural Electrification Co.Ltd GOI Serviced
5.05	(MD 26/03/2030)
4.45	8.40% Idfc First Bank Tier 2(Call 27/06/28)
4.00	(MD 27/06/2033)
	MMI, Deposits, CBLO & Others
2.04	Trep-03 Oct 2023
1.93	Cash & Cash Equivalent
7.65	
7.00	Income Advantage Guaranteed
	Government Securities
38.44	7.36% GOI 2052 (MD 12/09/2052)
20.81	7.54% GOI 2036 (MD 23/05/2036)
10.88	7.25% GOI 2063 (MD 12/06/2063)
	7.18% GOI 2037 (MD 24/07/2037)
5.61	7.57% GOI (MD 17/06/2033)
1.14	8.30% GOI 2040 (MD 02/07/2040)
58.23	Corporate Debt
9.42	8.51% NABARD NCD (MD 19/12/2033) Series Ltif 3C
	10.90% AU Small Finance Bank Limited NCD
8.17	(MD 30/05/2025)
7.53	6.59% Rashtriya Chem. & Fertilizers Ltd. NCD
	(MD 31/01/2025)
5.90	8.14% Nuclear Power Corpn Of India Ltd
5.61	(MD 25/03/2026) SR_X
4.15	6.67% HDFC Life Insurance Co Ltd Call(29/07/25)
3.79	Md(29/07/30) 7.68% Power Finance Corporation Ltd (MD 15/07/2030)
	Sr 201
3.72	8.50% NHPC Ltd NCD SR-T-STRRP L (MD 14/07/2030)
3.61	9.25% Power Grid Corporation Ltd NCD (MD 09/03/2027)
2.93	8.70% Power Finance Corporation Ltd. NCD
1.91	(MD 14/05/2025)
1.48	7.34% Power Finance Corpn. Ltd. NCD (MD 29/09/2035)
3.33	8.30% Rural Electrification CrpltdNCD GOI S-VIII MD
	25/03/202
0.30 3.03	8.03% Aditya Birla Finance Ltd Subdebt NCD
3.03	(MD 24/06/2033)
	7.93% Power Grid Corporation NCD (MD 20/05/2028) [L]
	MMI, Deposits, CBLO & Others
60.48	Trep-03 Oct 2023
15.72	Cash & Cash Equivalent
13.82	
10.46	Protector Fund
7.84	
7.32	Government Securities
2.05	F 200/ COL 2022 (ND 22/00/2022)
3.05	7.26% GOI 2032 (MD 22/08/2032)

8.18% State Developement Loan-Tamilnadu 2028 (MD

Corporate Debt 7.39% SBI Cards & Payment Ltd NCD (MD 15/09/2025)

7.80% HDFC Bank NCD Aa-010 MD (06/09/2032)(HDFC)

5.40% Kotak Mahindra Prime Ltd NCD (MD 20/09/2024)

6.35% HDB Financial Services Ltd NCD (MD 11/09/2026)

7.60% Grasim Industries Ltd. NCD (MD 04/06/2024)

9.05% Reliance Industries Ltd NCD (MD 17/10/2028)

7.38% Cholamandalam Invt And Fin Co Ltd NCD (MD

7.58% Godrej Industries Ltd. NCD Md (28/09/28) (Step Up

8.00% HDFC Bank. NCD Aa-009 Md (27/07/2032)(HDFC)

7.85% LIC Housing Finance Ltd NCD (MD 18/08/2032)

8.44% HDFC Bank. NCD Md (01/06/2026)(HDFC)

7.80% Can Fin Homes Ltd. NCD MD (24/11/2025)

7.95% Mindspace-Reit NCD Md (27/07/2027)

8.83% ONGC Petro Additions Limited NCD

10.90% AU Small Finance Bank Limited NCD

7.63% GOI 2059 (MD 17/06/2059)

19/12/2028)

(MD 10/03/2025)

31/07/2024)

(MD 30/05/2025)

0.13

0.12 34.43

4.42

4.31

3.12

3.03

2.98

2.07

1 88

1.85

1.36

1.23

1.20

1 0 3

1.01

1.00

0.63 0.60 0.60 0.34 0.25 0.25 0.25 0.13 0.13 0.13 0.13 5.09 3.50 1.59

49.26 26.02 7.31 6.39 4.77 3.33 1.43 45.21 6.93 6.80 6.14 5.30 4.96

> 3.66 3.41

> 2.73 1.99 1.28

0.68 0.67 0.66

3.05 2.49

51.35

13.61

10.84

6.92

Figures in percentage (%)

7.38% GOI 2027 (MD 20/06/2027)	5.47
7.88% GOI 2030 (MD 19/03/2030)	5.26
6.99% GOI 2051 (MD 15/12/2051)	3.24
6.54% GOI 2032 (MD 17/01/2032)	3.15
7.63% GOI 2059 (MD 17/06/2059)	1.40
7.30% GOI 2053 (MD 19/06/2053)	0.84
8.32% GOI (MD 02/08/2032)	0.62
Corporate Debt	36.67
7.49% NHAI NCD MD (01/08/2029)	8.45
5.65% Bajaj Finance Limited NCD (MD 10/05/2024)	7.73
6.48% Sundaram Finance Ltd. NCD (MD 15/05/2026)	5.16
8.05% HDFC Bank NCD (MD 22/10/2029)-W003 Sr(HDFC)	3.47
5.70% Kotak Mahindra Prime Ltd NCD (MD 19/07/2024)	3.19
8.00% HDFC Bank. NCD Aa-009 Md (27/07/2032)(HDFC)	2.44
9.25% Power Grid Corporation Ltd NCD (MD 09/03/2027)	1.78
8.03% Aditya Birla Finance Ltd Subdebt NCD (MD	1.70
24/06/2033)	1.43
7.58% Godrej Industries Ltd. NCD Md (28/09/28) (Step Up	1.00
7.20% Power Finance Corpn. Ltd. NCD (MD 10/08/2035)	0.82
8.70% Power Finance Corporation Ltd. NCD (MD	0.35
14/05/2025)	
7.60% Grasim Industries Ltd. NCD (MD 04/06/2024)	0.34
8.40% Power Grid Corporation NCD (MD 27/05/2030) [L]	0.28
8.95% Power Finance Corpn.Ltd.NCD 64.III(A&B)(MD	0.24
30/03/2025)	0.24
Equity	9.79
HDFC Bank Limited	1.22
Reliance Industries Limited	0.83
ICICI Bank Limited	0.71
Infosys Limited	0.48
ITC Limited	0.44
Larsen And Toubro Limited	0.32
Tata Consultancy Services Limited	0.28
Axis Bank Limited	0.27
Bharti Airtel Limited	0.26
Kotak Mahindra Bank Limited	0.25
Hindustan Unilever Limited	0.23
State Bank Of India	0.21
Bajaj Finance Limited	0.19
Sun Pharmaceuticals Industries Limited	0.18
Maruti Suzuki India Limited	0.17
Ultratech Cement Limited	
Mahindra And Mahindra Limited	0.15
	0.14
NTPC Limited	0.14
Asian Paints Limited	0.13
Tata Motors Limited	0.12
Titan Company Limited	0.12
SBI Life Insurance Company Limited	0.12
Tata Steel Limited	0.12
PI Industries Limited	0.12
HCL Technologies Limited	0.10
Bajaj Finserv Limited	0.09
Trent Ltd	0.09
Power Grid Corporation Of India Limited	0.09
Hindalco Industries Limited	0.08
Cipla Limited FV 2	0.08
Crompton Greaves Consumer Electricals Limited	0.07
IndusInd Bank Limited	0.07
Bajaj Auto Limited	0.07
GAIL (India) Limited	0.07
SRF Limited	
	0.06
Godrej Consumer Products Limited	0.06
Oil And Natural Gas Corporation Limited	0.06
Apollo Hospitals Enterprise Limited	0.06
Dr Reddy Laboratories	0.06
Voltas Limited	0.06
Nestle India Limited	0.05
UPL Limited	0.05
Bharat Petroleum Corporation Limited	0.05
Cholamandalam Investment And Finance Company	0.05
Limited	0.05
Limited Nippon Life India Assets Management Ltd	
	0.05
Nippon Life India Assets Management Ltd	0.05 0.05
Nippon Life India Assets Management Ltd VA Tech Wabag Ltd Muthoot Finance Limited	0.05
Nippon Life India Assets Management Ltd VA Tech Wabag Ltd Muthoot Finance Limited DLF Limited	0.05 0.05
Nippon Life India Assets Management Ltd VA Tech Wabag Ltd Muthoot Finance Limited DLF Limited Indian Oil Corporation Limited	0.05 0.05 0.05
Nippon Life India Assets Management Ltd VA Tech Wabag Ltd Muthoot Finance Limited DLF Limited Indian Oli Corporation Limited Bharat Electronics Limited	0.05 0.05 0.05 0.05
Nippon Life India Assets Management Ltd VA Tech Wabag Ltd Muthoot Finance Limited DLF Limited Indian Oil Corporation Limited Bharat Electronics Limited Piramal Enterprises Limited	0.05 0.05 0.05 0.05 0.05
Nippon Life India Assets Management Ltd VA Tech Wabag Ltd Muthoot Finance Limited DLF Limited Indian Oil Corporation Limited Bharat Electronics Limited Piramal Enterprises Limited Britannia Industries Limited	0.05 0.05 0.05 0.05 0.05 0.04
Nippon Life India Assets Management Ltd VA Tech Wabag Ltd Muthoot Finance Limited DLF Limited Indian Oil Corporation Limited Bharat Electronics Limited Piramal Enterprises Limited Britannia Industries Limited Equitas Small Finance Bank Ltd	0.05 0.05 0.05 0.05 0.05 0.04 0.04
Nippon Life India Assets Management Ltd VA Tech Wabag Ltd Muthoot Finance Limited DLF Limited Indian Oil Corporation Limited Bharat Electronics Limited Piramal Enterprises Limited Britannia Industries Limited	0.05 0.05 0.05 0.05 0.05 0.04

7.36% GOI 2052 (MD 12/09/2052)

7.54% GOI 2036 (MD 23/05/2036)

1.85

0.18

UTI Asset Management Company Limited	0.04
Eicher Motors Limited	0.04
Tech Mahindra Limited	0.04
Uniparts India Limited	0.04
Adani Ports And Special Economic Zone Limited	0.04
Interglobe Aviation Limited	0.04
ACC Limited	0.03
Cera Sanitaryware Limited	0.03
Havells India Limited	0.03
Wipro Limited	0.03
Aavas Financiers Limited	0.03
LTIMindtree Limited	0.03
Hero Motocorp Limited	0.03
Titagarh Wagons Limited	0.03
Tata Consumer Products Ltd	0.03
Divis Laboratories Limited	0.03
SBI Cards And Payments Services Limited	0.02
Ambuja Cements Limited	0.02
Zee Entertainment Enterprises Limited	0.02
Tata Power Company Limited	0.02
Dabur India Limited	0.02
Marico Limited	0.02
Bharat Forge Limited FV 2	0.02
Siemens Limited	0.02
Bank Of Baroda	0.02
Ashok Leyland Limited FV 1	0.02
HDFC Standard Life Insurance Company Limited	0.01
ICICI Lombard General Insurance Company Limited	0.004
ICICI Prudential Life Insurance Company Limited	0.002
MMI, Deposits, CBLO & Others	2.20
Trep-03 Oct 2023	0.93
Cash & Cash Equivalent	1.27

-03 Oct 2023	
& Cash Equivalent	

Builder Fund

Government Securities	41.44
7.36% GOI 2052 (MD 12/09/2052)	13.24
7.54% GOI 2036 (MD 23/05/2036)	9.02
7.26% GOI 2032 (MD 22/08/2032)	8.06
6.54% GOI 2032 (MD 17/01/2032)	4.23
7.88% GOI 2030 (MD 19/03/2030)	4.16
8.30% GOI 2040 (MD 02/07/2040)	1.53
7.38% GOI 2027 (MD 20/06/2027)	0.61
7.30% GOI 2053 (MD 19/06/2053)	0.60
Corporate Debt	35.08
5.70% Kotak Mahindra Prime Ltd NCD (MD 19/07/2024)	7.94
7.10% NABARD GOI Fully Serviced NCD (MD 08/02/2030)	5.92
6.00% HDFC Bank. NCD Z-001 Md (29/05/2026)(HDFC)	5.80
9.25% Power Grid Corporation Ltd NCD (MD 09/03/2027)	3.37
8.12% Export Import Bank Of India NCD (MD 25/04/2031) SR-T02	2.07
8.85% Axis Bank NCD (MD 05/12/2024)	2.04
8.29% Mtnl NCD (MD 28/11/2024) Series IV-D 2014	2.03
8.45% HDFC Bank. NCD Md (18/05/2026) (Series P - 012) (HDFC)	1.64
9.39% Power Finance Corporation Ltd NCD (MD 27/08/2029)	1.09
7.79% REC Limited NCD 2030 (MD 21/05/2030)	0.97
9.45% Power Finance Corpn NCD (01/09/2026) Series 77 B	0.76
9.39% Power Finance Corporation Ltd NCD (MD 27/08/2024)	0.61
9.05% Reliance Industries Ltd NCD (MD 17/10/2028)	0.43
8.49% L And T Infra Debt Fund Ltd NCD (MD 28/01/2025)	0.41
Equity	19.64
HDFC Bank Limited	2.32
Reliance Industries Limited	1.60
ICICI Bank Limited	1.40
Infosys Limited	1.08
ITC Limited	0.79
Tata Consultancy Services Limited Larsen And Toubro Limited	0.76
Axis Bank Limited	0.67
Hindustan Unilever Limited	0.55
Kotak Mahindra Bank Limited	0.55
State Bank Of India	0.31
Bharti Airtel Limited	0.47
Bajaj Finance Limited	0.43
Sun Pharmaceuticals Industries Limited	0.32
Ultratech Cement Limited	0.29

Titan Company Limited	0.29
Mahindra And Mahindra Limited	0.29
HCL Technologies Limited	0.28
Tata Motors Limited	0.27
Power Grid Corporation Of India Limited	0.24
Tech Mahindra Limited	0.24
NTPC Limited	0.24
Asian Paints Limited	0.23
Maruti Suzuki India Limited	0.23
Tata Steel Limited	0.22
IndusInd Bank Limited	0.19
Bajaj Finserv Limited	0.19
Hindalco Industries Limited	0.18
SBI Life Insurance Company Limited	0.18
Nestle India Limited	0.17
Bajaj Auto Limited	0.16
Bharat Electronics Limited	0.15
Oil And Natural Gas Corporation Limited	0.14
Trent Ltd	0.14
Archean Chemicals Limited	0.13
Cipla Limited FV 2	0.13
Cholamandalam Investment And Finance Company Ltd	0.12
Britannia Industries Limited	0.12
Dr Reddy Laboratories	0.11
Tata Consumer Products Ltd	0.11
Adani Ports And Special Economic Zone Limited	0.11
· · · · · · · · · · · · · · · · · · ·	0.11
Divis Laboratories Limited	
Biocon Limited	0.10
Glaxosmithkline Pharmaceuticals Limited	0.10
Ambuja Cements Limited	0.10
Wipro Limited	0.10
Tata Power Company Limited	0.10
Godrej Consumer Products Limited	0.10
GAIL (India) Limited	0.09
Eicher Motors Limited	0.09
Uniparts India Limited	0.09
Marico Limited	0.08
Bharat Forge Limited FV 2	0.08
Hero Motocorp Limited	0.08
Ajanta Pharma Ltd	0.08
SRF Limited	0.08
Info Edge (India) Ltd	0.08
LTIMindtree Limited	0.07
Bharat Petroleum Corporation Limited	0.07
UPL Limited	0.07
HDFC Standard Life Insurance Company Limited	0.07
	0.07
Jio Financial Services Ltd	0.07
Interglobe Aviation Limited	0.07
Interglobe Aviation Limited Siemens Limited	0.07 0.07
Interglobe Aviation Limited	0.07
Interglobe Aviation Limited Siemens Limited	0.07 0.07
Interglobe Aviation Limited Siemens Limited Dabur India Limited Ashok Leyland Limited FV 1	0.07 0.07 0.07
Interglobe Aviation Limited Siemens Limited Dabur India Limited Ashok Leyland Limited FV 1 Indian Oil Corporation Limited	0.07 0.07 0.07 0.06 0.06
Interglobe Aviation Limited Siemens Limited Dabur India Limited Ashok Leyland Limited FV 1 Indian Oil Corporation Limited Bank Of Baroda	0.07 0.07 0.07 0.06 0.06 0.06
Interglobe Aviation Limited Siemens Limited Dabur India Limited Ashok Leyland Limited FV 1 Indian Oil Corporation Limited Bank Of Baroda ACC Limited	0.07 0.07 0.06 0.06 0.06 0.06
Interglobe Aviation Limited Siemens Limited Dabur India Limited Ashok Leyland Limited FV 1 Indian Oil Corporation Limited Bank Of Baroda ACC Limited Havells India Limited	0.07 0.07 0.07 0.06 0.06 0.06 0.06 0.06
Interglobe Aviation Limited Siemens Limited Dabur India Limited Ashok Leyland Limited FV 1 Indian Oil Corporation Limited Bank Of Baroda ACC Limited Havells India Limited Apollo Hospitals Enterprise Limited	0.07 0.07 0.06 0.06 0.06 0.06 0.06 0.06
Interglobe Aviation Limited Siemens Limited Dabur India Limited Ashok Leyland Limited FV 1 Indian Oil Corporation Limited Bank Of Baroda ACC Limited Havells India Limited	0.07 0.07 0.07 0.06 0.06 0.06 0.06 0.06
Interglobe Aviation Limited Siemens Limited Dabur India Limited Ashok Leyland Limited FV 1 Indian Oil Corporation Limited Bank Of Baroda ACC Limited Havells India Limited Apollo Hospitals Enterprise Limited	0.07 0.07 0.06 0.06 0.06 0.06 0.06 0.06
Interglobe Aviation Limited Siemens Limited Dabur India Limited Ashok Leyland Limited FV 1 Indian Oil Corporation Limited Bank Of Baroda ACC Limited Havells India Limited Apollo Hospitals Enterprise Limited PI Industries Limited ICICI Lombard General Insurance Company Limited	0.07 0.07 0.06 0.06 0.06 0.06 0.06 0.06
Interglobe Aviation Limited Siemens Limited Dabur India Limited Ashok Leyland Limited FV 1 Indian Oil Corporation Limited Bank Of Baroda ACC Limited Havells India Limited Apollo Hospitals Enterprise Limited PI Industries Limited ICICI Lombard General Insurance Company Limited SBI Cards And Payments Services Limited	0.07 0.07 0.06 0.06 0.06 0.06 0.06 0.06
Interglobe Aviation Limited Siemens Limited Dabur India Limited Ashok Leyland Limited FV 1 Indian Oil Corporation Limited Bank Of Baroda ACC Limited Havells India Limited Apollo Hospitals Enterprise Limited PI Industries Limited ICICI Lombard General Insurance Company Limited SBI Cards And Payments Services Limited Crompton Greaves Consumer Electricals Limited	0.07 0.07 0.06 0.06 0.06 0.06 0.06 0.06
Interglobe Aviation Limited Siemens Limited Dabur India Limited Ashok Leyland Limited FV 1 Indian Oil Corporation Limited Bank Of Baroda ACC Limited Havells India Limited Apollo Hospitals Enterprise Limited PI Industries Limited ICICI Lombard General Insurance Company Limited SBI Cards And Payments Services Limited	0.07 0.07 0.06 0.06 0.06 0.06 0.06 0.06
Interglobe Aviation Limited Siemens Limited Dabur India Limited Ashok Leyland Limited FV 1 Indian Oil Corporation Limited Bank Of Baroda ACC Limited Havells India Limited Apollo Hospitals Enterprise Limited PI Industries Limited ICICI Lombard General Insurance Company Limited SBI Cards And Payments Services Limited Crompton Greaves Consumer Electricals Limited	0.07 0.07 0.06 0.06 0.06 0.06 0.06 0.06
Interglobe Aviation Limited Siemens Limited Dabur India Limited Ashok Leyland Limited FV 1 Indian Oil Corporation Limited Bank Of Baroda ACC Limited Havells India Limited Havells India Limited PI Industries Limited ICICI Lombard General Insurance Company Limited SBI Cards And Payments Services Limited Crompton Greaves Consumer Electricals Limited Zee Entertainment Enterprises Limited MMI, Deposits, CBLO & Others	0.07 0.07 0.06 0.06 0.06 0.06 0.06 0.06
Interglobe Aviation Limited Siemens Limited Dabur India Limited Ashok Leyland Limited FV 1 Indian Oil Corporation Limited Bank Of Baroda ACC Limited Havells India Limited Havells India Limited PI Industries Limited PI Industries Limited ICICI Lombard General Insurance Company Limited SBI Cards And Payments Services Limited Crompton Greaves Consumer Electricals Limited Zee Entertainment Enterprises Limited MII, Deposits, CBLO & Others Trep-03 Oct 2023	0.07 0.07 0.06 0.06 0.06 0.06 0.06 0.06
Interglobe Aviation Limited Siemens Limited Dabur India Limited Ashok Leyland Limited FV 1 Indian Oil Corporation Limited Bank Of Baroda ACC Limited Havells India Limited Havells India Limited PI Industries Limited ICICI Lombard General Insurance Company Limited SBI Cards And Payments Services Limited Crompton Greaves Consumer Electricals Limited Zee Entertainment Enterprises Limited MMI, Deposits, CBLO & Others	0.07 0.07 0.06 0.06 0.06 0.06 0.06 0.06
Interglobe Aviation Limited Siemens Limited Dabur India Limited Ashok Leyland Limited FV 1 Indian Oil Corporation Limited Bank Of Baroda ACC Limited Havells India Limited Havells India Limited PI Industries Limited ICICI Lombard General Insurance Company Limited SBI Cards And Payments Services Limited Crompton Greaves Consumer Electricals Limited Zee Entertainment Enterprises Limited MMI, Deposits, CBLO & Others Trep-03 Oct 2023 Cash & Cash Equivalent	0.07 0.07 0.06 0.06 0.06 0.06 0.06 0.06
Interglobe Aviation Limited Siemens Limited Dabur India Limited Ashok Leyland Limited FV 1 Indian Oil Corporation Limited Bank Of Baroda ACC Limited Havells India Limited Havells India Limited PI Industries Limited PI Industries Limited ICICI Lombard General Insurance Company Limited SBI Cards And Payments Services Limited Crompton Greaves Consumer Electricals Limited Zee Entertainment Enterprises Limited MII, Deposits, CBLO & Others Trep-03 Oct 2023	0.07 0.07 0.06 0.06 0.06 0.06 0.06 0.06
Interglobe Aviation Limited Siemens Limited Dabur India Limited Ashok Leyland Limited FV 1 Indian Oil Corporation Limited Bank Of Baroda ACC Limited Havells India Limited Apollo Hospitals Enterprise Limited PI Industries Limited ICIC Lombard General Insurance Company Limited SBI Cards And Payments Services Limited Crompton Greaves Consumer Electricals Limited Zee Entertainment Enterprises Limited MII, Deposits, CBLO & Others Trep-03 Oct 2023 Cash & Cash Equivalent Balancer Fund	0.07 0.07 0.06 0.06 0.06 0.06 0.06 0.06
Interglobe Aviation Limited Siemens Limited Dabur India Limited Ashok Leyland Limited FV 1 Indian Oil Corporation Limited Bank Of Baroda ACC Limited Havells India Limited Apollo Hospitals Enterprise Limited PI Industries Limited ICIC Lombard General Insurance Company Limited SBI Cards And Payments Services Limited Crompton Greaves Consumer Electricals Limited Zee Entertainment Enterprises Limited MII, Deposits, CBLO & Others Trep-03 Oct 2023 Cash & Cash Equivalent Balancer Fund Government Securities	0.07 0.07 0.06 0.06 0.06 0.06 0.06 0.06
Interglobe Aviation Limited Siemens Limited Dabur India Limited Dabur India Limited Ashok Leyland Limited FV 1 Indian Oil Corporation Limited Bank Of Baroda ACC Limited Havells India Limited Apollo Hospitals Enterprise Limited PI Industries Limited ICICI Lombard General Insurance Company Limited SBI Cards And Payments Services Limited Crompton Greaves Consumer Electricals Limited Zee Entertainment Enterprises Limited MII, Deposits, CBLO & Others Trep-03 Oct 2023 Cash & Cash Equivalent Balancer Fund Government Securities 7.38% 60I 2027 (MD 20/06/2027)	0.07 0.07 0.06 0.06 0.06 0.06 0.06 0.05 0.05 0.05
Interglobe Aviation Limited Siemens Limited Dabur India Limited Ashok Leyland Limited FV 1 Indian Oil Corporation Limited Bank Of Baroda ACC Limited Havells India Limited Apollo Hospitals Enterprise Limited PI Industries Limited ICIC Lombard General Insurance Company Limited SBI Cards And Payments Services Limited Crompton Greaves Consumer Electricals Limited Zee Entertainment Enterprises Limited MII, Deposits, CBLO & Others Trep-03 Oct 2023 Cash & Cash Equivalent Balancer Fund Government Securities	0.07 0.07 0.06 0.06 0.06 0.06 0.06 0.06
Interglobe Aviation Limited Siemens Limited Dabur India Limited Dabur India Limited Ashok Leyland Limited FV 1 Indian Oil Corporation Limited Bank Of Baroda ACC Limited Havells India Limited Apollo Hospitals Enterprise Limited PI Industries Limited ICICI Lombard General Insurance Company Limited SBI Cards And Payments Services Limited Crompton Greaves Consumer Electricals Limited Zee Entertainment Enterprises Limited MII, Deposits, CBLO & Others Trep-03 Oct 2023 Cash & Cash Equivalent Balancer Fund Government Securities 7.38% 60I 2027 (MD 20/06/2027)	0.07 0.07 0.06 0.06 0.06 0.06 0.06 0.05 0.05 0.05
Interglobe Aviation Limited Siemens Limited Dabur India Limited Dabur India Limited FV 1 Indian Oil Corporation Limited Bank Of Baroda ACC Limited Havells India Limited FV 1 Havells India Limited Apollo Hospitals Enterprise Limited PI Industries Limited ICICI Lombard General Insurance Company Limited SBI Cards And Payments Services Limited Crompton Greaves Consumer Electricals Limited Zee Entertainment Enterprises Limited MII, Deposits, CBLO & Others Trep-03 Oct 2023 Cash & Cash Equivalent Balancer Fund Government Securities 7.38% 60I 2027 (MD 20/06/2027) 7.54% 60I 2036 (MD 23/05/2036)	0.07 0.07 0.07 0.06 0.06 0.06 0.06 0.06
Interglobe Aviation Limited Siemens Limited Dabur India Limited Ashok Leyland Limited FV 1 Indian Oil Corporation Limited Bank Of Baroda ACC Limited Havells India Limited Havells India Limited PI Industries Limited ICIC Lombard General Insurance Company Limited SBI Cards And Payments Services Limited Crompton Greaves Consumer Electricals Limited Zee Entertainment Enterprises Limited MII, Deposits, CBLO & Others Trep-03 Oct 2023 Cash & Cash Equivalent Balancer Fund Government Securities 7.38% G0I 2027 (MD 20/06/2027) 7.54% G0I 2032 (MD 22/08/2032) 7.36% G0I 2052 (MD 12/09/2052)	0.07 0.07 0.06 0.06 0.06 0.06 0.06 0.06
Interglobe Aviation Limited Siemens Limited Dabur India Limited Ashok Leyland Limited FV 1 Indian Oil Corporation Limited Bank Of Baroda ACC Limited Havells India Limited Apollo Hospitals Enterprise Limited PI Industries Limited ICIC Lombard General Insurance Company Limited SBI Cards And Payments Services Limited Crompton Greaves Consumer Electricals Limited Zee Entertainment Enterprises Limited MII, Deposits, CBLO & Others Trep-03 Oct 2023 Cash & Cash Equivalent Balancer Fund Government Securities 7.38% 601 2027 (MD 22/06/2027) 7.54% 601 2032 (MD 22/08/2032) 7.36% 601 2032 (MD 22/08/2032) 7.36% 601 2032 (MD 22/09/2037)	0.07 0.07 0.06 0.06 0.06 0.06 0.06 0.05 0.05 0.05
Interglobe Aviation Limited Siemens Limited Dabur India Limited Dabur India Limited FV 1 Indian Oil Corporation Limited Bank Of Baroda ACC Limited Havells India Limited FV 1 Havells India Limited Apollo Hospitals Enterprise Limited FI Industries Limited ICICI Lombard General Insurance Company Limited SBI Cards And Payments Services Limited Crompton Greaves Consumer Electricals Limited Zee Entertainment Enterprises Limited MII, Deposits, CBLO & Others Trep-03 Oct 2023 Cash & Cash Equivalent Balancer Fund Government Securities 7.38% 60I 2027 (MD 22/06/2027) 7.54% 60I 2036 (MD 23/05/2036) 7.26% 60I 2037 (MD 22/08/2032) 7.36% 60I 2037 (MD 22/08/2032) 7.30% 60I 2053 (MD 19/06/2053)	0.07 0.07 0.06 0.06 0.06 0.06 0.06 0.05 0.05 0.05
Interglobe Aviation Limited Siemens Limited Dabur India Limited Dabur India Limited FV 1 Indian Oil Corporation Limited Bank Of Baroda ACC Limited Havells India Limited FV 1 Houspitals Enterprise Limited PI Industries Limited ICICI Lombard General Insurance Company Limited SBI Cards And Payments Services Limited Crompton Greaves Consumer Electricals Limited Zee Entertainment Enterprises Limited MII, Deposits, CBLO & Others Trep-03 Oct 2023 Cash & Cash Equivalent Balancer Fund Government Securities 7.38% 601 2027 (MD 24/05/2036) 7.26% 601 2032 (MD 22/08/2032) 7.36% 601 2052 (MD 12/09/2052) 7.18% 601 2033 (MD 24/07/2037) 7.30% 601 2033 (MD 19/06/2053) 6.54% 601 2032 (MD 17/01/2032)	0.07 0.07 0.06 0.06 0.06 0.06 0.06 0.05 0.05 0.05
Interglobe Aviation Limited Siemens Limited Dabur India Limited Dabur India Limited FV 1 Indian Oil Corporation Limited Bank Of Baroda ACC Limited Havells India Limited FV 1 Havells India Limited Apollo Hospitals Enterprise Limited FI Industries Limited ICICI Lombard General Insurance Company Limited SBI Cards And Payments Services Limited Crompton Greaves Consumer Electricals Limited Zee Entertainment Enterprises Limited MII, Deposits, CBLO & Others Trep-03 Oct 2023 Cash & Cash Equivalent Balancer Fund Government Securities 7.38% 60I 2027 (MD 22/06/2027) 7.54% 60I 2036 (MD 23/05/2036) 7.26% 60I 2037 (MD 22/08/2032) 7.36% 60I 2037 (MD 22/08/2032) 7.30% 60I 2053 (MD 19/06/2053)	0.07 0.07 0.06 0.06 0.06 0.06 0.06 0.05 0.05 0.05
Interglobe Aviation Limited Siemens Limited Dabur India Limited Dabur India Limited FV 1 Indian Oil Corporation Limited Bank Of Baroda ACC Limited Havells India Limited FV 1 Havells India Limited Apollo Hospitals Enterprise Limited FI Industries Limited ICICI Lombard General Insurance Company Limited SBI Cards And Payments Services Limited Crompton Greaves Consumer Electricals Limited Zee Entertainment Enterprises Limited MII, Deposits, CBLO & Others Trep-03 Oct 2023 Cash & Cash Equivalent Balancer Fund Government Securities 7.38% 60I 2027 (MD 20/06/2027) 7.54% 60I 2036 (MD 23/05/2036) 7.26% 60I 2032 (MD 22/08/2032) 7.36% 60I 2033 (MD 23/07/2037) 7.30% 60I 2033 (MD 24/07/2037) 7.30% 60I 2032 (MD 17/01/2032) 8.28% 60I (MD 15/02/2032)	0.07 0.07 0.06 0.06 0.06 0.06 0.05 0.05 0.05 0.05
Interglobe Aviation Limited Siemens Limited Dabur India Limited FV 1 Indian Oil Corporation Limited Bank Of Baroda ACC Limited Havells India Limited Apollo Hospitals Enterprise Limited PI Industries Limited ICICI Lombard General Insurance Company Limited SBI Cards And Payments Services Limited Crompton Greaves Consumer Electricals Limited Zee Entertainment Enterprises Limited MII, Deposits, CBLO & Others Trep-03 Oct 2023 Cash & Cash Equivalent Balancer Fund Government Securities 7.38% 60I 2027 (MD 20/06/2027) 7.54% 60I 2036 (MD 23/05/2036) 7.26% 60I 2032 (MD 22/08/2032) 7.36% 60I 2052 (MD 12/09/2052) 7.36% 60I 2033 (MD 24/07/2037) 7.30% 60I 2033 (MD 19/06/2053) 6.54% 60I 2032 (MD 15/02/2032) 8.28% 60I (MD 15/02/2032)	0.07 0.07 0.06 0.06 0.06 0.06 0.06 0.05 0.05 0.05
Interglobe Aviation Limited Siemens Limited Dabur India Limited Ashok Leyland Limited FV 1 Indian Oil Corporation Limited Bank Of Baroda ACC Limited Havells India Limited Havells India Limited PI Industries Limited ICICI Lombard General Insurance Company Limited SBI Cards And Payments Services Limited Crompton Greaves Consumer Electricals Limited Zee Entertainment Enterprises Limited MMI, Deposits, CBLO & Others Trep-03 Oct 2023 Cash & Cash Equivalent Balancer Fund Government Securities 7.38% Gol 2027 (MD 22/06/2027) 7.54% Gol 2036 (MD 22/08/2032) 7.36% Gol 2032 (MD 22/08/2032) 7.36% Gol 2032 (MD 12/09/2052) 7.18% Gol 2032 (MD 12/09/2053) 6.54% Gol 2032 (MD 19/06/2053) 8.28% Gol (MD 15/02/2032) Corporate Debt 8.40% Cholamandalam Invt And Fin Co Ltd NCD (MD	0.07 0.07 0.06 0.06 0.06 0.06 0.05 0.05 0.05 0.05
Interglobe Aviation Limited Siemens Limited Dabur India Limited FV 1 Indian Oil Corporation Limited Bank Of Baroda ACC Limited Havells India Limited Apollo Hospitals Enterprise Limited PI Industries Limited ICICI Lombard General Insurance Company Limited SBI Cards And Payments Services Limited Crompton Greaves Consumer Electricals Limited Zee Entertainment Enterprises Limited MII, Deposits, CBLO & Others Trep-03 Oct 2023 Cash & Cash Equivalent Balancer Fund Government Securities 7.38% 60I 2027 (MD 20/06/2027) 7.54% 60I 2036 (MD 23/05/2036) 7.26% 60I 2032 (MD 22/08/2032) 7.36% 60I 2052 (MD 12/09/2052) 7.36% 60I 2033 (MD 24/07/2037) 7.30% 60I 2033 (MD 19/06/2053) 6.54% 60I 2032 (MD 15/02/2032) 8.28% 60I (MD 15/02/2032)	0.07 0.07 0.07 0.06 0.06 0.06 0.06 0.06 0.05 0.05 0.05 0.05 0.05 0.05 0.04 0.04 0.04 3.84 2.53 1.31 61.56 24.17 12.24 9.63 7.19 2.38 2.37 2.30 1.28

Figures in percentage (%)

8.03% Aditya Birla Finance Ltd Subdebt NCD (MD 24/06/2033)	1.98
Equity	24.44
HDFC Bank Limited	2.87
Reliance Industries Limited ICICI Bank Limited	1.93
Infosys Limited	1.74
ITC Limited	0.96
Tata Consultancy Services Limited	0.93
Larsen And Toubro Limited Axis Bank Limited	0.81
Hindustan Unilever Limited	0.77
Kotak Mahindra Bank Limited	0.64
State Bank Of India	0.62
Bajaj Finance Limited	0.53
Bharti Airtel Limited Ultratech Cement Limited	0.51
Titan Company Limited	0.38
Sun Pharmaceuticals Industries Limited	0.37
NTPC Limited	0.36
HCL Technologies Limited	0.36
Tata Motors Limited Mahindra And Mahindra Limited	0.34
Maruti Suzuki India Limited	0.34
Tech Mahindra Limited	0.28
Bajaj Finserv Limited	0.26
Asian Paints Limited Nestle India Limited	0.26
Tata Steel Limited	0.25
Power Grid Corporation Of India Limited	0.24
Hindalco Industries Limited	0.23
IndusInd Bank Limited	0.23
SBI Life Insurance Company Limited	0.22
Archean Chemicals Limited Oil And Natural Gas Corporation Limited	0.20
Adani Ports And Special Economic Zone Limited	0.13
Dr Reddy Laboratories	0.16
Trent Ltd	0.16
Cipla Limited FV 2	0.15
Wipro Limited Tata Consumer Products Ltd	0.14
Bharat Electronics Limited	0.14
Tata Power Company Limited	0.14
Cholamandalam Investment And Finance Company Limited	0.13
Britannia Industries Limited	0.13
Divis Laboratories Limited	0.13
Biocon Limited	0.13
Ambuja Cements Limited	0.12
Apollo Hospitals Enterprise Limited Bajaj Auto Limited	0.12
Godrej Consumer Products Limited	0.12
Eicher Motors Limited	0.12
GAIL (India) Limited	0.11
Indian Oil Corporation Limited	0.11
Bharat Petroleum Corporation Limited Uniparts India Limited	0.10
Hero Motocorp Limited	0.10
DLF Limited	0.10
LTIMindtree Limited	0.10
Ajanta Pharma Ltd UPL Limited	0.10
HDFC Standard Life Insurance Company Limited	0.09
Siemens Limited	0.09
Dabur India Limited	0.09
SRF Limited	0.09
Bharat Forge Limited FV 2 Ashok Leyland Limited FV 1	0.08
Jio Financial Services Ltd	0.08
Interglobe Aviation Limited	0.08
Info Edge (India) Ltd	0.08
Bank Of Baroda	0.08
ACC Limited Havells India Limited	0.07
ICICI Lombard General Insurance Company Limited	0.07
Zee Entertainment Enterprises Limited	0.06
Page Industries Limited	0.06
SBI Cards And Payments Services Limited	0.05

36

Marico Limited 0.04 PI Industries Limited 0.03 MMI, Deposits, CBLO & Others 10.80 Cash & Cash Equivalent -4.65 Enhancer Fund 33.73 7.26% G0I 2032 (MD 22/08/2032) 5.64 7.36% G0I 2035 (MD 12/09/2052) 3.73 7.54% G0I 2036 (MD 23/05/2036) 3.02 8.60% G0I 2036 (MD 12/06/2083) 1.87 7.258% G0I 2036 (MD 12/06/2083) 1.87 7.86% G0I 2036 (MD 15/12/2051) 1.26 7.75% G0I 2026 (MD 06/01/2028) 1.16 7.59% G0I 2029 (MD 26/12/2029) 0.65 7.95% G0I 2029 (MD 26/12/2029) 0.65 7.50% G0I 2029 (MD 26/12/2035) 0.62 7.57% G0I (MD 17/06/2033) 0.59 7.38% G0I 2027 (MD 20/06/2027) 0.55 7.39% G0I 2034 (MD 19/12/2034) 0.42 7.57% G0I (MD 20/06/2025) 0.42 7.10% G0I 2034 (MD 17/01/2032) 0.32 8.22% State Developement -Punjab SPL 2026 (M2 (MD 30/03/2026) 0.42 7.10% G0I 2037 (MD 24/07/2037) 0.32 6.54% G0I 2034 (MD 17/10/2028)		
MMI, Deposits, CBLO & Others 6.15 Trep-03 Oct 2023 10.80 Cash & Cash Equivalent -4.65 Enhancer Fund 33.73 7.26% GOI 2032 (MD 22/08/2032) 5.64 7.36% GOI 2032 (MD 22/08/2032) 3.73 7.54% GOI 2036 (MD 23/05/2036) 3.02 8.60% GOI 2036 (MD 12/09/2052) 3.73 7.54% GOI 2036 (MD 12/06/2083) 1.44 7.25% GOI 2036 (MD 12/06/2036) 1.28 6.99% GOI 2036 (MD 15/12/2051) 1.26 7.74% GOI 2026 (MD 08/01/2029) 1.16 7.59% GOI 2035 (MD 16/03/2035) 0.62 6.99% GOI 2035 (MD 16/03/2035) 0.62 7.57% GOI 2033 (MD 19/12/2034) 0.48 8.22% State Developement -Punjab SPL 2026 0.42 7.05% GOI 2032 (MD 17/06/2033) 0.34 7.69% GOI 2027 (MD 21/09/2027) 0.32 7.38% GOI 2027 (MD 21/09/2027) 0.32 7.38% GOI 2032 (MD 17/10/12032) 0.32 7.27% GOI (MD 02/08/2032) 0.32 7.58% GOI 2033 (MD 16/09/2034) 0.23 7.27% GOI (MD 02/08/2037) 0.22 7.27% GOI (M		
Trep-03 Oct 2023 10.80 Cash & Cash Equivalent -4.65 Enhancer Fund 33.73 7.26% 601 2032 (MD 22/08/2032) 5.64 7.36% 601 2035 (MD 12/09/2052) 3.73 7.54% 601 2036 (MD 23/05/2036) 3.02 8.60% 601 2036 (MD 12/06/2028) 2.44 7.25% 601 2036 (MD 12/06/2030) 1.46 8.33% 601 2030 (MD 19/03/2030) 1.46 8.33% 601 2036 (MD 12/02/036) 1.28 6.99% 601 2024 (MD 08/01/2028) 1.16 7.59% 601 2026 (MD 11/01/2025) 0.69 6.79% 601 2034 (10.08.2034) 0.62 7.59% 601 2027 (MD 22/06/2027) 0.55 7.73% 601 2027 (MD 22/06/2027) 0.55 7.73% 601 2027 (MD 21/09/2027) 0.52 7.73% 601 2027 (MD 21/09/2027) 0.32 8.22% State Developement -Punjab SPL 2026 0.42 7.10% 601 SGRB 2028 (Md27/01/2028) 0.34 7.59% 601 2033 (MD 17/06/2043) 0.34 7.59% 601 2033 (MD 17/06/2031) 0.32 6.19% 601 2033 (MD 17/06/2037) 0.22 8.30% 601 2033 (MD 17/12/2025) 0.23 0		0.03
Cash & Cash Equivalent -4.65 Enhancer Fund 33.73 7.26% 601 2032 (MD 22/08/2032) 5.64 7.36% 601 2025 (MD 12/09/2052) 3.73 7.54% 601 2036 (MD 23/05/2036) 3.02 8.60% 601 2028 (MD 02/06/2028) 2.44 7.25% 601 2036 (MD 12/06/2063) 1.87 7.88% 601 2036 (MD 16/03/2030) 1.46 8.33% 601 2036 (07/06/2036) 1.28 6.99% 601 2025 (MD 11/12/2051) 1.26 7.75% 601 2028 (MD 08/01/2028) 0.65 6.22% 601 2025 (MD 11/01/2026) 0.69 6.79% 601 2024 (MD 26/12/2029) 0.65 6.22% 601 2034 (MD 16/03/2035) 0.62 7.57% 601 (MD 17/06/2033) 0.59 7.38% 601 2027 (MD 21/06/2027) 0.55 7.73% 601 2034 (MD 19/12/2034) 0.48 8.22% 5tate Developement -Punjab SPL 2026 0.42 7.10% 601 2034 (MD 17/06/2043) 0.34 7.69% 601 2032 (MD 17/01/2028) 0.34 7.89% 601 2034 (MD 16/09/2034) 0.32 8.28% 601 2037 (MD 24/07/2037) 0.32 6.19% 601 2034 (MD 16/09/2034) 0.32		
Enhancer Fund Government Securities 33.73 7.26% 601 2032 (MD 22/08/2032) 5.64 7.36% 601 2052 (MD 12/09/2052) 3.73 7.54% 601 2036 (MD 23/05/2036) 3.02 8.60% 601 2026 (MD 02/06/2028) 2.44 7.25% 601 2036 (MD 12/06/2063) 1.87 7.88% 601 2036 (MD 19/03/2030) 1.46 8.33% 601 2036 (MD 15/12/2051) 1.26 5.99% 601 2026 (MD 08/01/2028) 1.16 7.59% 601 2032 (MD 16/03/2035) 0.62 7.59% 601 2032 (MD 16/03/2035) 0.62 7.59% 601 2032 (MD 16/03/2035) 0.62 7.59% 601 2032 (MD 16/03/2035) 0.62 7.59% 601 2032 (MD 19/12/2034) 0.48 8.22% State Developement -Punjab SPL 2026 0.42 7.09% 601 2032 (MD 17/01/2028) 0.34 7.99% 601 2032 (MD 17/01/2028) 0.34 7.99% 601 2034 (MD 17/02/2034) 0.34 7.99% 601 2034 (MD 17/02/2032) 0.32 6.54% 601 2032 (MD 17/01/2028) 0.32 6.54% 601 2033 (MD 107/01/2032) 0.32 6.54% 601 2033 (MD 107/01/2031) 0.19 9% STRIPS 601 2031	•	
Government Securities 33.73 7.26% G0I 2032 (MD 22/08/2032) 5.64 7.36% G0I 2052 (MD 12/09/2052) 3.73 7.54% G0I 2036 (MD 22/05/2036) 3.02 8.60% G0I 2026 (MD 02/06/2028) 2.44 7.25% G0I 2036 (MD 12/06/2030) 1.46 8.33% G0I 2036 (07/06/2036) 1.28 6.99% G0I 2051 (MD 15/12/2051) 1.26 7.17% G0I 2026 (MD 08/01/2028) 1.16 7.59% G0I 2034 (10.08 2014) 0.62 7.59% G0I 2035 (MD 16/03/2035) 0.62 7.59% G0I 2034 (10.08 2034) 0.62 7.57% G0I (MD 17/06/2033) 0.59 7.38% G0I 2027 (MD 20/06/2027) 0.55 7.73% G0I (MD 08/04/2026) 0.42 7.10% G0I SGRB 2028 (Md27/01/2028) 0.34 8.28% G0I 2027 (MD 21/09/2027) 0.32 6.54% G0I 2034 (MD 17/01/2032) 0.32 6.54% G0I 2034 (MD 17/01/2032) 0.32 7.10% G0I SGRB 2028 (Md27/01/2028) 0.34 7.89% G0I 2034 (MD 17/01/2032) 0.32 6.54% G0I 2032 (MD 17/01/2032) 0.32 6.54% G0I 2034 (MD 12/02/2037) 0.22		1.00
7.26% 601 2032 (MD 22/08/2032) 5.64 7.36% 601 2052 (MD 12/09/2052) 3.73 7.54% 601 2036 (MD 23/05/2036) 3.02 8.60% 601 2028 (MD 02/06/2028) 2.44 7.25% 601 2033 (MD 12/06/2063) 1.87 7.86% 601 2030 (MD 19/03/2030) 1.46 8.33% 601 2036 (07/06/2036) 1.28 6.99% 601 2051 (MD 15/12/2051) 1.26 7.17% 601 2028 (MD 08/01/2028) 1.16 7.59% 601 2029 (MD 26/12/2029) 0.65 6.22% 601 2035 (MD 16/03/2035) 0.62 7.50% 601 2029 (MD 26/12/2029) 0.55 7.27% 601 (MD 17/06/2033) 0.59 7.38% 601 2027 (MD 20/06/2027) 0.55 7.73% 601 2024 (MD 19/12/2034) 0.48 8.22% State Developement -Punjab SPL 2026 0.42 7.10% 601 SGRB 2028 (Md27/01/2028) 0.34 7.69% 601 2037 (MD 21/09/2027) 0.32 6.54% 601 2037 (MD 17/02/2032) 0.32 6.54% 601 2037 (MD 24/07/2037) 0.22 8.30% 601 2037 (MD 24/07/2037) 0.22 8.30% 601 2037 (MD 24/07/2037) 0.22 8.30% 601 2037 (MD 24/07/2037) 0.22	Enhancer Fund	
7.36% G0I 2052 (MD 12/09/2052) 3.73 7.54% G0I 2036 (MD 23/05/2036) 3.02 8.60% G0I 2028 (MD 02/06/2028) 2.44 7.25% G0I 2030 (MD 19/03/2030) 1.46 8.33% G0I 2036 (07/06/2036) 1.28 6.99% G0I 2013 (MD 15/12/2051) 1.26 7.79% G0I 2028 (MD 08/01/2028) 1.16 7.59% G0I 2029 (MD 26/12/2029) 0.65 6.22% G0I 2035 (MD 16/03/2035) 0.62 7.57% G0I 2027 (MD 20/06/2027) 0.55 7.57% G0I 2034 (MD 19/12/2034) 0.48 8.22% State Developement -Punjab SPL 2026 0.42 7.10% G0I 2034 (MD 19/02/2027) 0.32 7.59% G0I 2032 (MD 17/06/2043) 0.34 7.59% G0I 2032 (MD 17/01/2028) 0.34 7.59% G0I 2032 (MD 17/01/2028) 0.34 7.59% G0I 2032 (MD 17/01/2028) 0.34 7.59% G0I 2032 (MD 17/01/2032) 0.32 6.54% G0I 2032 (MD 15/12/2025) 0.23 7.18% G0I 2037 (MD 24/07/2037) 0.22 8.32% G0I 2043 (MD 17/02/2031) 0.19 9% STRIPS G0I 2041 (MD 12/12/2031) 0.19 9% STRIPS G0I 2035 (MD 15/12/2030) 0.18 8.35% State Developement Loan-Tn2028	Government Securities	33.73
7.54% G0I 2036 (MD 23/05/2036) 3.02 8.60% G0I 2028 (MD 02/06/2028) 2.44 7.25% G0I 2033 (MD 12/06/2033) 1.87 7.88% G0I 2036 (07/06/2036) 1.28 6.99% G0I 2025 (MD 15/12/2051) 1.26 7.17% G0I 2028 (MD 08/01/2028) 1.16 7.59% G0I 2026 (MD 11/01/2026) 0.69 6.79% G0I 2026 (MD 11/01/2026) 0.65 6.22% G0I 2035 (MD 16/03/2035) 0.62 7.50% G0I 2034 (MD 20/06/2027) 0.55 7.38% G0I 2027 (MD 20/06/2027) 0.55 7.38% G0I 2027 (MD 20/06/2027) 0.55 7.38% G0I 2027 (MD 20/06/2027) 0.42 7.10% G0I 2034 (MD 17/06/2033) 0.44 8.22% State Developement -Punjab SPL 2026 (MD 30/03/2026) 0.42 7.10% G0I 2032 (MD 17/06/2034) 0.34 7.69% G0I 2023 (MD 17/01/2028) 0.34 8.28% G0I 2027 (MD 24/07/2037) 0.32 6.19% G0I 2034 (MD 16/09/2034) 0.23 0% STRIPS G0I 2034 (MD 15/12/2030) 0.18 8.35% State Developement -Gujrat 2029 0.17 0% STRIPS G0I 2034 (MD 15/12/2031) 0.19 0% STRIPS G0I 2034 (MD 05/12/2030) 0.18 8.35% State Devel	7.26% GOI 2032 (MD 22/08/2032)	5.64
8.60% G0I 2028 (MD 02/06/2028) 2.44 7.25% G0I 203 (MD 12/06/2033) 1.87 7.88% G0I 2030 (MD 19/03/2030) 1.46 8.33% G0I 2036 (07/06/2036) 1.28 6.99% G0I 2013 (MD 15/12/2051) 1.26 7.17% G0I 2028 (MD 08/01/2028) 1.16 7.59% G0I 2026 (MD 11/01/2026) 0.65 6.22% G0I 2035 (MD 16/03/2035) 0.62 7.50% G0I 2034 (10.08.2034) 0.62 7.57% G0I (MD 17/106/2033) 0.59 7.38% G0I 2027 (MD 20/06/2027) 0.55 7.73% G0I (MD 08/04/2026) 0.42 7.10% G0I SGRB 2028 (Md27/01/2028) 0.34 7.89% G0I 2034 (MD 19/12/2043) 0.34 8.28% G0I 2027 (MD 21/09/2027) 0.32 6.54% G0I 2032 (MD 17/06/2043) 0.34 8.28% G0I 2027 (MD 24/07/2037) 0.22 8.32% State Developerment -Quipat SPL 2026 0.42 7.10% G0I 2034 (MD 16/09/2034) 0.23 0.54 G0I 2027 (MD 21/09/2027) 0.32 6.54% G0I 2037 (MD 24/07/2037) 0.22 8.30% G0I 2034 (MD 16/09/2034) 0.23 0% STRIPS G0I 2051 (MD 15/12/2025) <	7.36% GOI 2052 (MD 12/09/2052)	3.73
7.25% G0I 2063 (MD 12/06/2063) 1.87 7.88% G0I 2030 (MD 19/03/2030) 1.46 8.33% G0I 2036 (07/06/2036) 1.28 6.99% G0I 2021 (MD 15/12/2051) 1.26 7.17% G0I 2028 (MD 08/01/2028) 1.16 7.59% G0I 2026 (MD 11/01/2026) 0.69 6.79% G0I 2029 (MD 26/12/2029) 0.65 6.22% G0I 2035 (MD 16/03/2035) 0.62 7.57% G0I (M1 17/06/2033) 0.59 7.38% G0I 2027 (MD 20/06/2027) 0.55 7.73% G0I 2034 (MD 19/12/2034) 0.48 8.22% State Developement -Punjab SPL 2026 0.42 7.10% G0I SGRB 2028 (Md27/01/2028) 0.34 7.89% G0I 2027 (MD 21/09/2027) 0.32 6.54% G0I 2027 (MD 21/09/2032) 0.32 6.19% G0I 2033 (MD 17/01/2032) 0.32 6.19% G0I 2034 (MD 16/09/2034) 0.23 0% STRIPS G0I 2041 (MD 12/02/2031) 0.13 0% STRIPS G0I 2041 (MD 12/06/2031) 0.13 0% STRIPS G0I 2041 (MD 12/06/2031) 0.13 8.35% State Developement Loan-Tn2028 0.17 6.18% G0I 2030 (MD 05/12/2030) 0.18 8.35% State Developement Loan-Tn2028 <td>7.54% GOI 2036 (MD 23/05/2036)</td> <td>3.02</td>	7.54% GOI 2036 (MD 23/05/2036)	3.02
7.88% G0I 2030 (MD 19/03/2030) 1.46 8.33% G0I 2036 (07/06/2036) 1.28 6.99% G0I 2051 (MD 15/12/2051) 1.26 7.17% G0I 2028 (MD 08/01/2028) 1.16 7.59% G0I 2029 (MD 26/12/2029) 0.655 6.22% G0I 2035 (MD 16/03/2035) 0.62 7.50% G0I 2034 (10.08.2034) 0.62 7.57% G0I (MD 17/06/2033) 0.59 7.38% G0I 2027 (MD 20/06/2027) 0.55 7.73% G0I 2034 (MD 19/12/2034) 0.48 8.22% State Developement -Punjab SPL 2026 0.42 7.10% G0I SGRB 2028 (Md27/01/2028) 0.34 7.69% G0I 2023 (MD 17/06/2043) 0.34 8.28% G0I 2027 (MD 21/09/2027) 0.32 6.54% G0I 2032 (MD 17/01/2032) 0.32 6.54% G0I 2032 (MD 17/01/2032) 0.32 6.19% G0I 2034 (MD 16/09/2034) 0.23 0% STRIPS G0I 2051(MD 15/12/2025) 0.23 7.18% G0I 2037 (MD 24/07/2037) 0.22 8.30% G0I 2042 (MD 31/12/2042) 0.22 0% STRIPS G0I 2041(MD 12/12/2031) 0.19 9% STRIPS G0I 2051(MD 15/12/2025) 0.15 0% STRIPS G0I 2041(MD 12/12/2031) 0.18 8.35% State Developement Loan-Tn2028	8.60% GOI 2028 (MD 02/06/2028)	2.44
8.33% G0I 2036 (07/06/2036) 1.28 6.99% G0I 2051 (MD 15/12/2051) 1.26 7.17% G0I 2028 (MD 08/01/2028) 1.16 7.59% G0I 2026 (MD 11/01/2026) 0.659 6.22% G0I 2035 (MD 16/03/2035) 0.622 7.50% G0I 2029 (MD 26/12/2029) 0.655 6.22% G0I 2035 (MD 17/06/2033) 0.599 7.38% G0I 2027 (MD 20/06/2027) 0.555 7.73% G0I 2034 (MD 19/12/2034) 0.442 8.22% State Developement -Punjab SPL 2026 0.42 7.10% G0I SGRB 2028 (Md27/01/2028) 0.34 7.69% G0I 2023 (MD 17/06/2043) 0.34 8.28% G0I 2027 (MD 21/09/2027) 0.32 6.54% G0I 2032 (MD 17/01/2032) 0.32 6.19% G0I 2032 (MD 17/01/2032) 0.32 6.19% G0I 2037 (MD 24/07/2037) 0.22 8.30% G0I 2042 (MD 31/12/2042) 0.22 0% STRIPS G0I 2041 (MD 12/12/2031) 0.19 0% STRIPS G0I 2051 (MD 15/12/2023) 0.18 8.35% State Developement - Gujrat 2029 0.17 (MD 06/02/0229) 0.17 6.18% G0I (2026 (MD 19/09/2062) 0.16 0% STRIPS G0I 2051 (MD 15/12/2030)	7.25% GOI 2063 (MD 12/06/2063)	1.87
6.99% G0I 2051 (MD 15/12/2051) 1.26 7.17% G0I 2028 (MD 08/01/2028) 1.16 7.59% G0I 2026 (MD 11/01/2026) 0.659 6.22% G0I 2035 (MD 16/03/2035) 0.622 7.50% G0I 2034 (10.08.2034) 0.622 7.57% G0I (MD 17/06/2033) 0.59 7.38% G0I 2027 (MD 20/06/2027) 0.55 7.73% G0I 2034 (MD 19/12/2034) 0.48 8.22% State Developement -Punjab SPL 2026 0.42 7.10% G0I SGRB 2028 (Md27/01/2028) 0.34 7.69% G0I 2034 (MD 17/06/2043) 0.34 8.28% G0I 2027 (MD 21/09/2027) 0.32 6.54% G0I 2032 (MD 17/01/2032) 0.32 6.54% G0I 2032 (MD 17/01/2032) 0.32 6.19% G0I 2034 (MD 16/09/2034) 0.23 0% STRIPS G0I 2031 (MD 15/12/2025) 0.23 7.18% G0I 2037 (MD 24/07/2037) 0.22 8.30% G0I 2030 (MD 05/12/2030) 0.18 8.35% State Developement -Gujrat 2029 0.17 (MD 06/03/2029) 0.17 (MD 06/03/2029) 0.17 8.43% State Developement Loan-Tn2028 0.17 (MD 07/03/2028) 0.17 6.18% G0I 2031 (MD 15/12/2030) 0.18		
7.17% GOI 2028 (MD 08/01/2028) 1.16 7.59% GOI 2026 (MD 11/01/2026) 0.69 6.79% GOI 2029 (MD 26/12/2029) 0.65 6.22% GOI 2035 (MD 16/03/2035) 0.62 7.50% GOI 2034 (10.8.2034) 0.62 7.57% GOI (MD 17/06/2033) 0.59 7.38% GOI 2027 (MD 20/06/2027) 0.55 7.73% GOI 2034 (MD 19/12/2034) 0.48 8.22% State Developement -Punjab SPL 2026 0.42 7.10% GOI SGRB 2028 (Md27/01/2028) 0.34 7.69% GOI 2034 (MD 17/06/2043) 0.34 8.28% GOI 2027 (MD 21/09/2027) 0.32 6.54% GOI 2032 (MD 17/01/2032) 0.32 6.19% GOI 2032 (MD 17/01/2032) 0.32 6.19% GOI 2034 (MD 16/09/2034) 0.23 0% STRIPS GOI 2031 (MD 15/12/2025) 0.23 7.18% GOI 2030 (MD 20/12/2037) 0.22 8.30% GOI 2030 (MD 05/12/2030) 0.18 8.35% State Developement -Gujrat 2029 0.17 (MD 06/03/2029) 0.17 8.43% State Developement Loan-Tn2028 0.17 (MD 06/03/2028) 0.17 6.18% GOI 2031 (MD 15/12/2030) 0.18 8.35% State Developement Loan-Tn2028 0.17		
7.59% GOI 2026 (MD 11/01/2026) 0.69 6.79% GOI 2029 (MD 26/12/2029) 0.65 6.22% GOI 2035 (MD 16/03/2035) 0.62 7.50% GOI 2034 (10.08.2034) 0.62 7.57% GOI (MD 17/06/2033) 0.59 7.73% GOI 2034 (MD 19/12/2034) 0.48 8.22% State Developement -Punjab SPL 2026 0.42 (MD 30/03/2026) 0.42 7.10% GOI SGRB 2028 (Md27/01/2028) 0.34 7.69% GOI 2043 (MD 17/06/2043) 0.34 8.28% GOI 2027 (MD 21/09/2027) 0.32 6.54% GOI 2032 (MD 17/01/2032) 0.32 6.54% GOI 2032 (MD 17/01/2032) 0.32 6.19% GOI 2034 (MD 16/09/2034) 0.23 0% STRIPS GOI 2031 (MD 15/12/2025) 0.23 7.18% GOI 2032 (MD 15/12/2031) 0.19 0% STRIPS GOI 2041 (MD 12/06/2031) 0.19 0% STRIPS GOI 2030 (MD 05/12/2030) 0.18 8.35% State Developement -Gujrat 2029 0.17 (MD 06/03/2029) 0.17 (MD 07/03/2029) 0.17 6.43% State Developement Loan-Tn2028 0.17 (MD 07/03/2029) 0.16 0% S		
6.79% GOI 2029 (MD 26/12/2029) 0.65 6.22% GOI 2035 (MD 16/03/2035) 0.62 7.50% GOI 2034 (10.08.2034) 0.62 7.57% GOI (MD 17/06/2033) 0.59 7.38% GOI 2027 (MD 20/06/2027) 0.55 7.73% GOI 2034 (MD 19/12/2034) 0.48 8.22% State Developement -Punjab SPL 2026 0.42 7.10% GOI SGRB 2028 (Md27/01/2028) 0.34 7.69% GOI 2034 (MD 17/06/2043) 0.34 8.28% GOI 2027 (MD 21/09/2027) 0.32 6.54% GOI 2032 (MD 17/01/2032) 0.32 6.54% GOI 2032 (MD 17/01/2032) 0.32 6.19% GOI 2034 (MD 16/09/2034) 0.23 0% STRIPS GOI 2031 (MD 15/12/2025) 0.23 7.18% GOI 2032 (MD 15/12/2030) 0.18 8.35% State Developement -Gujrat 2029 0.17 (MD 06/03/2029) 0.17 0% STRIPS GOI 2031 (MD 05/12/2030) 0.18 8.35% State Developement Loan-Tn2028 0.17 (MD 06/03/2029) 0.17 (MD 07/03/2029) 0.16 7.40% GOI 2032 (MD 15/12/2030) 0.18 8.35% State Developement Loan-Tn2028 0.17		
6.22% GOI 2035 (MD 16/03/2035) 0.62 7.50% GOI 2034 (10.08.2034) 0.62 7.57% GOI (MD 17/06/2033) 0.59 7.38% GOI 2027 (MD 20/06/2027) 0.55 7.73% GOI 2034 (MD 19/12/2034) 0.48 8.22% State Developement -Punjab SPL 2026 0.42 (MD 30/03/2026) 0.42 7.27% GOI (MD 08/04/2026) 0.43 7.69% GOI 2043 (MD 17/06/2043) 0.34 7.69% GOI 2043 (MD 17/06/2043) 0.34 8.28% GOI 2027 (MD 21/09/2027) 0.32 6.54% GOI 2032 (MD 17/01/2032) 0.32 6.54% GOI 2032 (MD 17/01/2032) 0.32 6.19% GOI 2034 (MD 16/09/2034) 0.23 0% STRIPS GOI 2051 (MD 15/12/2025) 0.23 7.18% GOI 2030 (MD 05/12/2037) 0.22 0% STRIPS GOI 2041 (MD 12/06/2031) 0.19 0% STRIPS GOI 2030 (MD 05/12/2030) 0.18 8.35% State Developement -Gujrat 2029 0.17 (MD 06/03/2029) 0.17 (MD 06/03/2029) 0.16 7.40% GOI 2026 (MD 19/09/2062) 0.16 0% STRIPS GOI 2031 (MD 15/12/2030) 0.18		
7.50% G0I 2034 (10.08.2034) 0.62 7.57% G0I (MD 17/06/2033) 0.59 7.38% G0I 2027 (MD 20/06/2027) 0.55 7.73% G0I 2034 (MD 19/12/2034) 0.48 8.22% State Developement -Punjab SPL 2026 0.42 7.77% G0I (MD 08/04/2026) 0.42 7.10% G0I SGRB 2028 (Md27/01/2028) 0.34 7.69% G0I 2043 (MD 17/06/2043) 0.34 8.28% G0I 2027 (MD 21/09/2027) 0.32 6.54% G0I 2032 (MD 17/01/2032) 0.32 6.54% G0I 2032 (MD 17/01/2032) 0.32 6.19% G0I 2034 (MD 16/09/2034) 0.23 0% STRIPS G0I 2051 (MD 15/12/2025) 0.23 7.18% G0I 2037 (MD 24/07/2037) 0.22 8.30% G0I 2042 (MD 31/12/2042) 0.22 0% STRIPS G0I 2041 (MD 12/06/2031) 0.19 0% STRIPS G0I 2030 (MD 05/12/2030) 0.18 8.35% State Developement -Gujrat 2029 0.17 (MD 06/03/2029) 0.17 (MD 06/03/2028) 0.17 6.18% G0I (MD 04/11/2024) 0.16 7.40% G0I 2062 (MD 19/09/2062) 0.16 0% STRIPS G0I 2051 (MD 15/12/2026) 0.11 0% STRIPS G0I 2033 (MD 10/11/2023) 0.13		
7.57% 601 (MD 17/06/2033) 0.59 7.38% 601 2027 (MD 20/06/2027) 0.55 7.38% 601 2027 (MD 20/06/2027) 0.55 7.73% 601 (MD 19/12/2034) 0.48 8.22% State Developement -Punjab SPL 2026 0.42 7.10% 601 SGRB 2028 (Md27/01/2028) 0.34 7.69% 601 2043 (MD 17/06/2043) 0.34 8.28% 601 2027 (MD 21/09/2027) 0.32 6.54% 601 2032 (MD 17/01/2032) 0.32 6.19% 601 2034 (MD 16/09/2034) 0.23 0% STRIPS 601 2037 (MD 24/07/2037) 0.22 8.30% 601 2037 (MD 24/07/2037) 0.22 8.30% 601 2037 (MD 24/07/2037) 0.22 0% STRIPS 601 2031 (MD 15/12/2030) 0.18 8.35% State Developement -Gujrat 2029 0.17 (MD 06/03/2029) 0.17 6.18% 601 (MD 04/11/2024) 0.16 7.40% 601 2033 (MD 10/11/2025) 0.15 0% STRIPS 601 2031(MD 15/12/2026) 0.14 8.20% 601 01 SPL Bond 2023 (MD - 10/11/2023) 0.13 8.24% 601 2033 (MD 10/11/2025) 0.12 8.17% 601 2044 (MD 01/12/2061) 0.11 0% STRIPS 601 2031(MD 10/11/2025) 0.12 8.17% 601 2041 (MD 12/12/2039)		
7.38% 601 2027 (MD 20/06/2027) 0.55 7.73% 601 2034 (MD 19/12/2034) 0.48 8.22% State Developement -Punjab SPL 2026 0.42 7.27% 601 (MD 08/04/2026) 0.42 7.10% 601 SGRB 2028 (Md27/01/2028) 0.34 7.69% 601 2043 (MD 17/06/2043) 0.34 8.28% 601 2027 (MD 21/09/2027) 0.32 6.54% 601 2032 (MD 17/01/2032) 0.32 6.19% 601 2034 (MD 16/09/2034) 0.23 0% STRIPS 601 2034 (MD 16/09/2034) 0.23 0% STRIPS 601 2037 (MD 24/07/2037) 0.22 8.30% 601 2042 (MD 31/12/2042) 0.22 0% STRIPS 601 2037 (MD 24/07/2031) 0.19 0% STRIPS 601 2030 (MD 05/12/2030) 0.18 8.35% State Developement -Gujrat 2029 0.17 (MD 06/03/2029) 0.17 6.18% 601 (MD 04/11/2024) 0.16 7.40% 601 2032 (MD 15/12/2030) 0.18 8.35% State Developement Loan-Tn2028 0.17 (MD 07/03/2028) 0.17 6.18% 601 (MD 04/11/2024) 0.16 7.40% 601 2052 (MD 19/09/2062) 0.16 0% STRIPS 601 2051(MD 15/12/2026) 0.14 8.20% 601 01 SPL Bond 2023 (MD - 10/11/2023) <t< td=""><td></td><td></td></t<>		
7.73% 601 2034 (MD 19/12/2034) 0.48 8.22% State Developement -Punjab SPL 2026 (MD 30/03/2026) 0.42 7.27% 601 (MD 08/04/2026) 0.42 7.10% 601 SGRB 2028 (Md27/01/2028) 0.34 7.69% 601 2034 (MD 17/06/2043) 0.34 8.28% 601 2027 (MD 21/09/2027) 0.32 6.54% 601 2032 (MD 17/01/2032) 0.32 8.32% 601 (MD 02/08/2032) 0.32 6.19% 601 2034 (MD 16/09/2034) 0.23 0% STRIPS 601 2051 (MD 15/12/2025) 0.23 7.18% 601 2037 (MD 24/07/2037) 0.22 8.30% 601 2042 (MD 31/12/2042) 0.22 0% STRIPS 601 2030 (MD 05/12/2030) 0.18 8.35% State Developement -Gujrat 2029 0.17 (MD 06/03/2029) 0.17 8.43% State Developement Loan-Tn2028 0.17 (MD 07/03/2028) 0.16 7.40% 601 2051 (MD 15/12/2026) 0.16 0% STRIPS 601 2051 (MD 15/12/2026) 0.14 8.20% 601 0il SPL Bond 2023 (MD - 10/11/2023) 0.13 8.24% 601 2052 (MD 19/09/2062) 0.16 0% STRIPS 601 2051 (MD 15/12/2026) 0.11 0% STRIPS 601 2033 (MD 10/11/2025) 0.12 8.17% 601 2044 (MD 01		
8.22% State Developement -Punjab SPL 2026 (MD 30/03/2026) 0.42 7.27% GOI (MD 08/04/2026) 0.42 7.10% GOI SGRB 2028 (Md27/01/2028) 0.34 7.69% GOI 2043 (MD 17/06/2043) 0.34 8.28% GOI 2027 (MD 21/09/2027) 0.32 6.54% GOI 2032 (MD 17/01/2032) 0.32 6.54% GOI 2032 (MD 17/01/2032) 0.32 6.19% GOI 2034 (MD 16/09/2034) 0.23 0% STRIPS GOI 2051 (MD 15/12/2025) 0.23 7.18% GOI 2037 (MD 24/07/2037) 0.22 8.30% GOI 2042 (MD 31/12/2042) 0.22 0% STRIPS GOI 2041 (MD 12/106/2031) 0.19 0% STRIPS GOI 2041 (MD 12/12/2030) 0.18 8.35% State Developement -Gujrat 2029 0.17 (MD 06/03/2029) 0.17 8.43% State Developement Loan-Tn2028 0.17 (MD 07/03/2028) 0.15 0% STRIPS GOI 2051 (MD 15/12/2026) 0.16 0% STRIPS GOI 2051 (MD 15/12/2026) 0.16 0% STRIPS GOI 2051 (MD 15/12/2026) 0.17 6.18% GOI MD 04/11/2024) 0.12 0% STRIPS GOI 2051 (MD 15/12/2026) 0.14 8.20% GOI 01 SPL Bond 2023 (MD -		
(MD 30/03/2026) 0.42 7.27% GOI (MD 08/04/2026) 0.42 7.10% GOI SGRB 2028 (Md27/01/2028) 0.34 7.69% GOI 2043 (MD 17/06/2043) 0.34 8.28% GOI 2027 (MD 21/09/2027) 0.32 6.54% GOI 2032 (MD 17/01/2032) 0.32 8.32% GOI (MD 02/08/2032) 0.32 6.19% GOI 2034 (MD 16/09/2034) 0.23 0% STRIPS GOI 2051 (MD 15/12/2025) 0.23 7.18% GOI 2037 (MD 24/07/2037) 0.22 8.30% GOI 2042 (MD 31/12/2042) 0.22 0% STRIPS GOI 2041 (MD 12/16/2031) 0.19 0% STRIPS GOI 2030 (MD 05/12/2030) 0.18 8.35% State Developement -Gujrat 2029 0.17 (MD 00/03/2029) 0.17 8.43% State Developement Loan-Tn2028 0.17 (MD 00/03/2029) 0.16 7.40% GOI 2051 (MD 15/12/2026) 0.15 0% STRIPS GOI 2051 (MD 15/12/2026) 0.14 8.20% GOI 0il SPL Bond 2023 (MD - 10/11/2023) 0.13 8.43% State Developement Loan-Tn2028 0.17 0% STRIPS GOI 2051 (MD 15/12/2026) 0.14 8.20% GOI 0il SPL Bond 2023 (MD - 10/11/2023) <td< td=""><td></td><td></td></td<>		
7.10% GOI SGRB 2028 (Md27/01/2028) 0.34 7.69% GOI 2043 (MD 17/06/2043) 0.34 8.28% GOI 2027 (MD 21/09/2027) 0.32 6.54% GOI 2032 (MD 17/01/2032) 0.32 8.32% GOI (MD 02/08/2032) 0.32 6.19% GOI 2034 (MD 16/09/2034) 0.23 0% STRIPS GOI 2051 (MD 15/12/2025) 0.23 7.18% GOI 2037 (MD 24/07/2037) 0.22 8.30% GOI 2042 (MD 31/12/2042) 0.22 0% STRIPS GOI 2041 (MD 12/06/2031) 0.19 0% STRIPS GOI 2041 (MD 12/12/2031) 0.19 0% STRIPS GOI 2030 (MD 05/12/2030) 0.18 8.35% State Developement -Gujrat 2029 0.17 (MD 06/03/2029) 0.17 6.18% GOI (MD 04/11/2024) 0.16 7.40% GOI 2052 (MD 19/09/2062) 0.16 0% STRIPS GOI 2051 (MD 15/06/2025) 0.15 0% STRIPS GOI 2051 (MD 15/12/2026) 0.14 8.20% GOI 0il SPL Bond 2023 (MD - 10/11/2023) 0.13 8.24% GOI 2033 (MD 10/11/2033) 0.12 0% STRIPS GOI 2033 (MD 10/11/2025) 0.12 8.17% GOI 2044 (MD 01/12/2044) 0.12 6.95% GOI 2061 (MD 16/12/2061) 0.11 0% STRIPS	(MD 30/03/2026)	
7.69% GOI 2043 (MD 17/06/2043) 0.34 8.28% GOI 2027 (MD 21/09/2027) 0.32 6.54% GOI 2032 (MD 17/01/2032) 0.32 8.32% GOI (MD 02/08/2032) 0.32 6.19% GOI 2034 (MD 16/09/2034) 0.23 0% STRIPS GOI 2051 (MD 15/12/2025) 0.23 7.18% GOI 2037 (MD 24/07/2037) 0.22 8.30% GOI 2042 (MD 31/12/2042) 0.22 0% STRIPS GOI 2041 (MD 12/06/2031) 0.19 0% STRIPS GOI 2041 (MD 12/12/2030) 0.18 8.35% State Developement -Gujrat 2029 0.17 (MD 06/03/2029) 0.17 6.18% GOI 2052 (MD 19/09/2062) 0.16 7.40% GOI 2052 (MD 15/12/2026) 0.15 0% STRIPS GOI 2051 (MD 15/12/2026) 0.14 8.20% GOI 0il SPL Bond 2023 (MD - 10/11/2023) 0.13 8.24% GOI 2033 (MD 10/11/2033) 0.12 0% STRIPS GOI 2031(MD 10/11/2025) 0.12 8.17% GOI 2044 (MD 01/12/2044) 0.12 6.95% GOI 2051 (MD 15/06/2029) 0.11 0% STRIPS GOI 2033 (MD 10/11/2025) 0.12 8.17% GOI 2044 (MD 01/12/2044) 0.12 6.95% GOI 2041 (MD 12/106/2029) 0.11 0% STRIPS GOI 2034 (MD 10/10/2026)		
8.28% 601 2027 (MD 21/09/2027) 0.32 6.54% 601 2032 (MD 17/01/2032) 0.32 8.32% 601 (MD 02/08/2032) 0.32 6.19% 601 2034 (MD 16/09/2034) 0.23 0% STRIPS 601 2034 (MD 15/12/2025) 0.23 7.18% 601 2037 (MD 24/07/2037) 0.22 8.30% 601 2042 (MD 31/12/2042) 0.22 0% STRIPS 601 2041 (MD 12/16/2031) 0.19 0% STRIPS 601 2030 (MD 05/12/2030) 0.18 8.35% State Developement -Gujrat 2029 0.17 (MD 06/03/2029) 0.17 6.18% 601 (MD 04/11/2024) 0.16 7.40% 601 2052 (MD 15/12/2030) 0.16 0% STRIPS 601 2051 (MD 15/12/2026) 0.16 0% STRIPS 601 2051 (MD 15/12/2026) 0.16 0% STRIPS 601 2051 (MD 15/12/2026) 0.14 8.20% 601 0il SPL Bond 2023 (MD - 10/11/2023) 0.13 8.24% 601 2033 (MD 10/11/2033) 0.12 0% STRIPS 601 2031(MD 10/11/2025) 0.12 8.17% 601 2044 (MD 01/12/2044) 0.12 6.95% 601 2061 (MD 16/12/2061) 0.11 0% STRIPS 601 2033(MD 10/11/2025) 0.11 0% STRIPS 601 2034 (MD 10/11/20264) <td></td> <td></td>		
6.54% GOI 2032 (MD 17/01/2032) 0.32 8.32% GOI (MD 02/08/2032) 0.32 6.19% GOI 2034 (MD 16/09/2034) 0.23 0% STRIPS GOI 2051(MD 15/12/2025) 0.23 7.18% GOI 2037 (MD 24/07/2037) 0.22 8.30% GOI 2042 (MD 31/12/2042) 0.22 0% STRIPS GOI 2041(MD 12/06/2031) 0.19 0% STRIPS GOI 2041(MD 12/12/2030) 0.18 8.35% State Developement -Gujrat 2029 0.17 (MD 06/03/2029) 0.17 8.43% State Developement Loan-Tn2028 0.17 (MD 07/03/2028) 0.16 7.40% GOI 2052 (MD 19/09/2062) 0.16 0% STRIPS GOI 2051(MD 15/12/2026) 0.14 8.20% GOI 0il SPL Bond 2023 (MD - 10/11/2023) 0.13 8.24% GOI 2033 (MD 10/11/2033) 0.12 0% STRIPS GOI 2051(MD 15/12/2026) 0.14 8.20% GOI 0il SPL Bond 2023 (MD - 10/11/2023) 0.13 8.24% GOI 2033 (MD 10/11/2033) 0.12 0% STRIPS GOI 2031(MD 10/11/2025) 0.12 8.17% GOI 2044 (MD 01/12/2044) 0.12 6.95% GOI 2061 (MD 16/12/2061) 0.11 0% STRIPS GOI 2034(MD 10/11/2026)		
8.32% GOI (MD 02/08/2032) 0.32 6.19% GOI 2034 (MD 16/09/2034) 0.23 0% STRIPS GOI 2051 (MD 15/12/2025) 0.23 7.18% GOI 2037 (MD 24/07/2037) 0.22 8.30% GOI 2042 (MD 31/12/2042) 0.22 0% STRIPS GOI 2041 (MD 12/06/2031) 0.19 0% STRIPS GOI 2041 (MD 12/12/2031) 0.19 0% STRIPS GOI 2041 (MD 12/12/2030) 0.18 8.35% State Developement -Gujrat 2029 0.17 (MD 06/03/2029) 0.17 8.43% State Developement Loan-Tn2028 0.17 (MD 07/03/2028) 0.17 6.18% GOI (MD 04/11/2024) 0.16 7.40% GOI 2052 (MD 19/09/2062) 0.16 0% STRIPS GOI 2051 (MD 15/12/2026) 0.14 8.20% GOI 0il SPL Bond 2023 (MD - 10/11/2023) 0.13 8.24% GOI 2033 (MD 10/11/2033) 0.12 0% STRIPS GOI 2051 (MD 15/12/2026) 0.11 0% STRIPS GOI 203 (MD 10/11/2025) 0.12 8.17% GOI 2044 (MD 01/12/2044) 0.12 6.95% GOI 2061 (MD 16/12/2061) 0.11 0% STRIPS GOI 2033 (MD 10/11/2025) 0.11 0% STRIPS GOI 2041 (MD 12/106/2039)		
6.19% GOI 2034 (MD 16/09/2034) 0.23 0% STRIPS GOI 2051 (MD 15/12/2025) 0.23 7.18% GOI 2037 (MD 24/07/2037) 0.22 8.30% GOI 2042 (MD 31/12/2042) 0.22 0% STRIPS GOI 2041 (MD 12/06/2031) 0.19 0% STRIPS GOI 2041 (MD 12/12/2031) 0.19 0% STRIPS GOI 2030 (MD 05/12/2030) 0.18 8.35% State Developement -Gujrat 2029 0.17 (MD 06/03/2029) 0.17 8.43% State Developement Loan-Tn2028 0.17 (MD 07/03/2028) 0.16 7.40% GOI 2062 (MD 19/09/2062) 0.16 0% STRIPS GOI 2051 (MD 15/12/2026) 0.14 8.20% GOI 0il SPL Bond 2023 (MD - 10/11/2023) 0.13 8.24% GOI 2051 (MD 15/12/2026) 0.14 8.20% GOI 0il SPL Bond 2023 (MD - 10/11/2023) 0.13 8.24% GOI 2033 (MD 10/11/2033) 0.12 90% STRIPS GOI 2031 (MD 10/11/2025) 0.12 8.17% GOI 2044 (MD 01/12/2044) 0.12 6.95% GOI 2051 (MD 16/12/2061) 0.11 0% STRIPS GOI 2033 (MD 10/11/2025) 0.11 0% STRIPS GOI 2041 (MD 12/06/2039) 0.111 0% STRIPS GOI 2041		
0% STRIPS 60I 2051 (MD 15/12/2025) 0.23 7.18% 60I 2037 (MD 24/07/2037) 0.22 8.30% 60I 2037 (MD 24/07/2037) 0.22 8.30% 60I 2042 (MD 31/12/2042) 0.22 0% STRIPS 60I 2041 (MD 12/06/2031) 0.19 0% STRIPS 60I 2030 (MD 05/12/2030) 0.18 8.35% State Developement -Gujrat 2029 0.17 (MD 06/03/2029) 0.17 8.43% State Developement Loan-Tn2028 0.17 (MD 07/03/2028) 0.17 6.18% 60I (MD 04/11/2024) 0.16 7.40% 60I 2062 (MD 19/09/2062) 0.16 0% STRIPS 60I 2051 (MD 15/12/2026) 0.14 8.20% 60I 01SPL Bond 2023 (MD - 10/11/2023) 0.13 8.24% 60I 2033 (MD 10/11/2033) 0.12 0% STRIPS 60I 2051 (MD 15/12/2026) 0.14 8.20% 60I 01SPL Bond 2023 (MD - 10/11/2023) 0.13 8.24% 60I 2033 (MD 10/11/2033) 0.12 0% STRIPS 60I 2051 (MD 15/12/2061) 0.11 0% STRIPS 60I 2041 (MD 12/06/2029) 0.11 0% STRIPS 60I 2041 (MD 12/06/2039) 0.11 0% STRIPS 60I 2041 (MD 12/12/2030) 0.10 0% STRIPS 60I 2041 (MD 12		
7.18% G0I 2037 (MD 24/07/2037) 0.22 8.30% G0I 2042 (MD 31/12/2042) 0.22 0% STRIPS G0I 2041 (MD 12/06/2031) 0.19 0% STRIPS G0I 2041 (MD 12/12/2031) 0.19 0% STRIPS G0I 2041 (MD 12/12/2031) 0.19 8.35% State Developement -Gujrat 2029 0.17 8.43% State Developement Loan-Tn2028 0.17 6.18% G0I (MD 04/11/2024) 0.16 7.40% G0I 2052 (MD 19/09/2062) 0.16 0% STRIPS G0I 2051 (MD 15/06/2025) 0.15 0% STRIPS G0I 2051 (MD 15/12/2026) 0.14 8.20% G0I 0il SPL Bond 2023 (MD - 10/11/2023) 0.13 8.24% G0I 2033 (MD 10/11/2033) 0.12 0% STRIPS G0I 2051 (MD 15/12/2061) 0.11 0% STRIPS G0I 2033 (MD 10/11/2025) 0.12 8.17% G0I 2044 (MD 01/12/2044) 0.12 6.95% G0I 2041 (MD 12/06/2029) 0.11 0% STRIPS G0I 2033 (MD 10/11/2025) 0.11 0% STRIPS G0I 2041 (MD 12/12/2061) 0.11 0% STRIPS G0I 2041 (MD 12/12/2030) 0.10 0% STRIPS G0I 2041 (MD 12/12/2030) 0.10 0% STRIPS G0I 2041 (MD 12/12/2032) 0.09 0% STRIPS G0I 2041 (MD 12/12/2032) 0.09		
8.30% GOI 2042 (MD 31/12/2042) 0.22 0% STRIPS GOI 2041 (MD 12/06/2031) 0.19 0% STRIPS GOI 2041 (MD 12/12/2031) 0.19 0% STRIPS GOI 2041 (MD 12/12/2031) 0.19 8.37% GOI 2030 (MD 05/12/2030) 0.18 8.35% State Developement -Gujrat 2029 0.17 (MD 06/03/2029) 0.17 8.43% State Developement Loan-Tn2028 0.17 6.18% GOI (MD 04/11/2024) 0.16 7.40% GOI 2062 (MD 19/09/2062) 0.16 0% STRIPS GOI 2051 (MD 15/12/2026) 0.14 8.20% GOI 0il SPL Bond 2023 (MD - 10/11/2023) 0.13 8.24% GOI 2033 (MD 10/11/2033) 0.12 0% STRIPS GOI 2031 (MD 10/11/2033) 0.12 0% STRIPS GOI 2041 (MD 12/06/2029) 0.11 0% STRIPS GOI 2033 (MD 10/11/2025) 0.12 8.17% GOI 2041 (MD 12/06/2029) 0.11 0% STRIPS GOI 2033 (MD 10/11/2026) 0.11 0% STRIPS GOI 2033 (MD 10/11/2026) 0.11 0% STRIPS GOI 2041 (MD 12/12/2030) 0.10 0% STRIPS GOI 2041 (MD 12/12/2030) 0.10 0% STRIPS GOI 2041 (MD 12/12/2032) 0.09 0% STRIPS		
0% STRIPS 60I 2041(MD 12/06/2031) 0.19 0% STRIPS 60I 2041(MD 12/12/2031) 0.19 8.97% 60I 2030 (MD 05/12/2030) 0.18 8.35% State Developement -Gujrat 2029 0.17 8.43% State Developement Loan-Tn2028 0.17 6.18% 60I (MD 04/11/2024) 0.16 7.40% 60I 2062 (MD 19/09/2062) 0.16 0% STRIPS 60I 2051(MD 15/06/2025) 0.15 0% STRIPS 60I 2051(MD 15/12/2026) 0.14 8.20% 60I 0il SPL Bond 2023 (MD - 10/11/2023) 0.13 8.24% 60I 2033 (MD 10/11/2033) 0.12 0% STRIPS 60I 2031(MD 10/11/2033) 0.12 0% STRIPS 60I 2041 (MD 12/06/2029) 0.11 0% STRIPS 60I 2033(MD 10/11/2044) 0.12 6.95% 60I 2041 (MD 12/06/2029) 0.11 0% STRIPS 60I 2041 (MD 12/06/2029) 0.11 0% STRIPS 60I 2041 (MD 12/12/2043) 0.11 0% STRIPS 60I 2041 (MD 12/12/2029) 0.11 0% STRIPS 60I 2041 (MD 12/12/2030) 0.10 0% STRIPS 60I 2041 (MD 12/12/2030) 0.10 0% STRIPS 60I 2041 (MD 12/12/2032) 0.09 0% STRIPS 60I 2041 (MD 12/12/2032) 0.09		
0% STRIPS 60I 2041(MD 12/12/2031) 0.19 8.97% 60I 2030 (MD 05/12/2030) 0.18 8.35% State Developement -Gujrat 2029 0.17 (MD 06/03/2029) 0.17 8.43% State Developement Loan-Tn2028 0.17 (MD 07/03/2028) 0.16 7.40% 60I 2062 (MD 19/09/2062) 0.16 0% STRIPS G0I 2051(MD 15/06/2025) 0.15 0% STRIPS G0I 2051(MD 15/12/2026) 0.14 8.20% 60I 0il SPL Bond 2023 (MD - 10/11/2023) 0.13 8.24% 60I 2033 (MD 10/11/2033) 0.12 0% STRIPS G0I 2044 (MD 01/12/2044) 0.12 6.95% 60I 2061 (MD 16/12/2061) 0.11 0% STRIPS G0I 2040 (MD 10/11/2025) 0.11 0% STRIPS G0I 2041 (MD 12/06/2029) 0.11 0% STRIPS G0I 2041 (MD 12/06/2029) 0.11 0% STRIPS G0I 2041 (MD 12/12/2030) 0.10 0% STRIPS G0I 2041 (MD 12/12/2030) 0.10 0% STRIPS G0I 2041 (MD 12/12/2030) 0.10 0% STRIPS 60I 2041 (MD 12/12/2032) 0.09 0% STRIPS 60I 2041 (MD 12/06/2032) 0.09 0% STRIPS 60I 2041 (MD 12/12/2032) 0.09 0% STRIPS 60I 2040		
8.97% GOI 2030 (MD 05/12/2030) 0.18 8.97% GOI 2030 (MD 05/12/2030) 0.17 (MD 06/03/2029) 0.17 8.43% State Developement - Gujrat 2029 0.17 (MD 07/03/2028) 0.17 6.18% GOI (MD 04/11/2024) 0.16 7.40% GOI 2062 (MD 19/09/2062) 0.16 0% STRIPS GOI 2051(MD 15/06/2025) 0.15 0% STRIPS GOI 2051(MD 15/12/2026) 0.14 8.20% GOI 0il SPL Bond 2023 (MD - 10/11/2023) 0.13 8.24% GOI 2033 (MD 10/11/2033) 0.12 0% STRIPS GOI 2033 (MD 10/11/2025) 0.12 8.17% GOI 2044 (MD 01/12/2044) 0.12 6.95% GOI 2061 (MD 16/12/2061) 0.11 0% STRIPS GOI 2044 (MD 11/12/0263) 0.11 0% STRIPS GOI 2033(MD 10/11/2026) 0.11 0% STRIPS GOI 2041 (MD 12/105/2048) 0.11 0% STRIPS GOI 2041 (MD 12/12/2039) 0.11 0% STRIPS GOI 2041 (MD 12/12/2030) 0.10 0% STRIPS GOI 2041 (MD 12/12/2030) 0.10 0% STRIPS GOI 2041 (MD 12/06/2032) 0.09 0% STRIPS GOI 2041 (MD 12/06/2032) 0.09 0% STRIPS GOI 2041 (MD 12/06/2032)<		
8.35% State Developement -Gujrat 2029 0.17 (MD 06/03/2029) 0.17 8.43% State Developement Loan-Tn2028 0.17 (MD 07/03/2028) 0.17 6.18% GOI (MD 04/11/2024) 0.16 7.40% GOI 2062 (MD 19/09/2062) 0.16 0% STRIPS GOI 2051 (MD 15/06/2025) 0.15 0% STRIPS GOI 2051 (MD 15/12/2026) 0.14 8.20% GOI 0il SPL Bond 2023 (MD - 10/11/2023) 0.13 8.24% GOI 2033 (MD 10/11/2033) 0.12 0% STRIPS GOI 2033 (MD 10/11/2025) 0.12 8.17% GOI 2044 (MD 01/12/2044) 0.12 6.95% GOI 2061 (MD 16/12/2061) 0.11 0% STRIPS GOI 2033 (MD 10/11/2025) 0.11 0% STRIPS GOI 2041 (MD 12/06/2029) 0.11 0% STRIPS GOI 2041 (MD 12/106/2029) 0.11 0% STRIPS GOI 2041 (MD 12/12/2030) 0.10 0% STRIPS GOI 2041 (MD 12/12/2030) 0.10 0% STRIPS GOI 2041 (MD 12/12/2030) 0.10 0% STRIPS GOI 2041 (MD 12/106/2032) 0.09 0% STRIPS GOI 2041 (MD 12/106/2032) 0.09 0% STRIPS GOI 2041 (MD 12/106/2032) 0.09 0% STRIPS GOI 2041 (0.18
(MD 0b/05/20/39) (MD 0b/05/20/39) 8.43% State Developement Loan-Tn2028 (MD 07/03/2028) 6.18% GOI (MD 04/11/2024) 0.16 7.40% GOI 2062 (MD 19/09/2062) 0.16 0% STRIPS GOI 2051 (MD 15/06/2025) 0% STRIPS GOI 2051 (MD 15/12/2026) 0.14 8.20% GOI 0il SPL Bond 2023 (MD - 10/11/2023) 0.13 8.24% GOI 2033 (MD 10/11/2033) 0.12 0% STRIPS GOI 2031 (MD 10/11/2025) 0.12 8.17% GOI 2044 (MD 01/12/2044) 0.12 6.95% GOI 2061 (MD 16/12/2061) 0.11 0% STRIPS GOI 2033 (MD 10/11/2025) 0.12 6.95% GOI 2061 (MD 16/12/2061) 0.11 0% STRIPS GOI 2041 (MD 12/06/2039) 0.11 0% STRIPS GOI 2041 (MD 12/12/2029) 0.11 0% STRIPS GOI 2041 (MD 12/12/2030) 0.10 0% STRIPS GOI 2041 (MD 12/12/2030) 0.10 0% STRIPS GOI 2041 (MD 12/06/2032) 0.10 0% STRIPS GOI 2041 (MD 12/06/2032) 0		
(MD 07/03/2028) 0.17 6.18% GOI (MD 04/11/2024) 0.16 7.40% GOI 2062 (MD 19/09/2062) 0.16 0% STRIPS GOI 2051 (MD 15/06/2025) 0.15 0% STRIPS GOI 2051 (MD 15/12/2026) 0.14 8.20% GOI 0il SPL Bond 2023 (MD - 10/11/2023) 0.13 8.24% GOI 2033 (MD 10/11/2033) 0.12 0% STRIPS GOI 2051 (MD 15/12/2026) 0.14 8.20% GOI 0il SPL Bond 2023 (MD - 10/11/2023) 0.13 8.24% GOI 2033 (MD 10/11/2033) 0.12 0% STRIPS GOI 2033 (MD 10/11/2025) 0.12 8.17% GOI 2044 (MD 01/12/2044) 0.12 6.95% GOI 2061 (MD 16/12/2061) 0.11 0% STRIPS GOI 2041 (MD 12/06/2039) 0.11 0% STRIPS GOI 2041 (MD 12/106/2039) 0.11 0% STRIPS GOI 2041 (MD 12/12/2030) 0.10 0% STRIPS GOI 2041 (MD 12/12/2030) 0.10 0% STRIPS GOI 2041 (MD 12/06/2032) 0.09 0%		
7.40% GOI 2062 (MD 19/09/2062) 0.16 0% STRIPS GOI 2051 (MD 15/06/2025) 0.15 0% STRIPS GOI 2051 (MD 15/12/2026) 0.14 8.20% GOI oil SPL Bond 2023 (MD - 10/11/2023) 0.13 8.24% GOI 2033 (MD 10/11/2033) 0.12 0% STRIPS GOI 2033 (MD 10/11/2033) 0.12 0% STRIPS GOI 2033 (MD 10/11/2033) 0.12 0% STRIPS GOI 2033 (MD 10/11/2025) 0.12 8.7% GOI 2044 (MD 01/12/2044) 0.12 6.95% GOI 2061 (MD 16/12/2061) 0.11 0% STRIPS GOI 2041 (MD 12/06/2029) 0.11 7.32% Telangana SGS 2048 (MD 17/05/2048) 0.11 0% STRIPS GOI 2031(MD 10/11/2026) 0.11 0% STRIPS GOI 2041 (MD 12/12/2029) 0.11 0% STRIPS GOI 2041 (MD 12/12/2030) 0.10 0% STRIPS GOI 2041 (MD 12/12/2030) 0.10 0% STRIPS GOI 2041 (MD 12/12/2030) 0.10 0% STRIPS GOI 2041 (MD 12/106/2032) 0.09 0% STRIPS GOI 2041 (MD 12/12/2032) 0.09 0% STRIPS GOI 2041 (MD 12/12/2032) 0.09 0% STRIPS GOI 2041 (MD 12/12/2032) 0.09	· ·	0.17
0% STRIPS G0I 2051 (MD 15/06/2025) 0.15 0% STRIPS G0I 2051 (MD 15/12/2026) 0.14 8.20% G0I 0il SPL Bond 2023 (MD - 10/11/2023) 0.13 8.24% G0I 2033 (MD 10/11/2033) 0.12 0% STRIPS G0I 2033 (MD 10/11/2033) 0.12 0% STRIPS G0I 2033 (MD 10/11/2025) 0.12 8.24% G0I 2044 (MD 01/12/2044) 0.12 6.95% G0I 2061 (MD 16/12/2061) 0.11 0% STRIPS G0I 2044 (MD 12/06/2029) 0.11 0% STRIPS G0I 2041 (MD 12/06/2029) 0.11 0% STRIPS G0I 2033 (MD 10/11/2026) 0.11 0% STRIPS G0I 2041 (MD 12/12/2029) 0.11 0% STRIPS G0I 2041 (MD 12/12/2029) 0.11 0% STRIPS G0I 2041 (MD 12/12/2030) 0.10 0% STRIPS G0I 2041 (MD 12/12/2030) 0.10 0% STRIPS G0I 2041 (MD 12/06/2032) 0.09 0% STRIPS G0I 2041 (MD 12/12/2032) 0.09	6.18% GOI (MD 04/11/2024)	0.16
0% STRIPS G0I 2051 (MD 15/12/2026) 0.14 8.20% G0I 0il SPL Bond 2023 (MD - 10/11/2023) 0.13 8.24% G0I 2033 (MD 10/11/2033) 0.12 0% STRIPS G0I 2033 (MD 10/11/2025) 0.12 8.24% G0I 2033 (MD 10/11/2025) 0.12 8.17% G0I 2044 (MD 01/12/2044) 0.12 6.95% G0I 2061 (MD 16/12/2061) 0.11 0% STRIPS G0I 2041 (MD 12/06/2029) 0.11 0% STRIPS G0I 2041 (MD 12/06/2039) 0.11 0% STRIPS G0I 2041 (MD 12/12/2029) 0.11 0% STRIPS G0I 2041 (MD 12/12/2029) 0.11 0% STRIPS G0I 2041 (MD 12/12/2030) 0.10 0% STRIPS G0I 2041 (MD 12/12/2030) 0.10 0% STRIPS G0I 2041 (MD 12/12/2030) 0.10 0% STRIPS G0I 2041 (MD 12/106/2032) 0.09 0% STRIPS G0I 2041 (MD 12/06/2032) 0.09 0% STRIPS G0I 2041 (MD 12/12/2032) 0.09		0.16
8.20% GOI Oil SPL Bond 2023 (MD - 10/11/2023) 0.13 8.24% GOI 2033 (MD 10/11/2033) 0.12 0% STRIPS GOI 2033 (MD 10/11/2025) 0.12 8.17% GOI 2044 (MD 01/12/2044) 0.12 6.95% GOI 2061 (MD 16/12/2061) 0.11 0% STRIPS GOI 2033 (MD 10/11/2026) 0.11 0% STRIPS GOI 2041 (MD 12/06/2029) 0.11 0% STRIPS GOI 2033 (MD 10/11/2026) 0.11 0% STRIPS GOI 2041 (MD 12/12/2029) 0.11 0% STRIPS GOI 2041 (MD 12/12/2029) 0.11 0% STRIPS GOI 2041 (MD 12/12/2030) 0.10 0% STRIPS GOI 2041 (MD 12/12/2030) 0.10 0% STRIPS GOI 2041 (MD 12/106/2032) 0.09	0% STRIPS GOI 2051(MD 15/06/2025)	0.15
8.24% GOI 2033 (MD 10/11/2033) 0.12 0% STRIPS GOI 2033(MD 10/11/2025) 0.12 8.17% GOI 2044 (MD 01/12/2044) 0.12 6.95% GOI 2061 (MD 16/12/2061) 0.11 0% STRIPS GOI 2041 (MD 12/06/2029) 0.11 7.32% Telangana SGS 2048 (MD 17/05/2048) 0.11 0% STRIPS GOI 2033(MD 10/11/2026) 0.11 0% STRIPS GOI 2041 (MD 12/12/2029) 0.11 0% STRIPS GOI 2041 (MD 12/12/2029) 0.11 0% STRIPS GOI 2041 (MD 12/12/2030) 0.10 0% STRIPS GOI 2041 (MD 12/12/2030) 0.10 0% STRIPS GOI 2041 (MD 12/12/2030) 0.10 0% STRIPS GOI 2041 (MD 12/06/2032) 0.09 0% STRIPS GOI 2041 (MD 12/12/2032) 0.09		0.14
0% STRIPS 60I 2033 (MD 10/11/2025) 0.12 8.17% 60I 2044 (MD 01/12/2044) 0.12 6.95% 60I 2061 (MD 16/12/2061) 0.11 0% STRIPS 60I 2041 (MD 12/06/2029) 0.11 7.32% Telangana SGS 2048 (MD 17/05/2048) 0.11 0% STRIPS 60I 2033 (MD 10/11/2026) 0.11 0% STRIPS 60I 2041 (MD 12/12/2029) 0.11 0% STRIPS 60I 2041 (MD 12/12/2029) 0.11 0% STRIPS 60I 2041 (MD 12/12/2030) 0.10 0% STRIPS 60I 2041 (MD 12/12/2030) 0.10 0% STRIPS 60I 2044 (MD 12/06/2032) 0.09 0% STRIPS 60I 2041 (MD 12/06/2032) 0.09 0% STRIPS 60I 2044 (MD 12/12/2032) 0.09		
8.17% GOI 2044 (MD 01/12/2044) 0.12 6.95% GOI 2061 (MD 16/12/2061) 0.11 0% STRIPS GOI 2041 (MD 12/06/2029) 0.11 7.32% Telangana SGS 2048 (MD 17/05/2048) 0.11 0% STRIPS GOI 2033 (MD 10/11/2026) 0.11 0% STRIPS GOI 2033 (MD 10/11/2026) 0.11 0% STRIPS GOI 2041 (MD 12/12/2029) 0.11 0% STRIPS GOI 2041 (MD 12/12/2029) 0.11 0% STRIPS GOI 2041 (MD 12/12/2030) 0.10 0% STRIPS GOI 2041 (MD 12/12/2030) 0.10 0% STRIPS GOI 2041 (MD 12/06/2032) 0.09 0% STRIPS GOI 2036 (MD 07/06/2027) 0.10 0% STRIPS GOI 2041 (MD 12/12/2032) 0.09 0% STRIPS GOI 2041 (MD 12/12/2032) 0.09		
6.95% GOI 2061 (MD 16/12/2061) 0.11 0% STRIPS GOI 2041 (MD 12/06/2029) 0.11 7.32% Telangana SGS 2048 (MD 17/05/2048) 0.11 0% STRIPS GOI 2033(MD 10/11/2026) 0.11 0% STRIPS GOI 2033(MD 10/11/2026) 0.11 0% STRIPS GOI 2041 (MD 12/12/2029) 0.11 0% STRIPS GOI 2041 (MD 12/12/2029) 0.11 0% STRIPS GOI 2041 (MD 12/12/2030) 0.10 0% STRIPS GOI 2041 (MD 12/12/2030) 0.10 0% STRIPS GOI 2036(MD 07/06/2027) 0.10 0% STRIPS GOI 2036(MD 07/06/2028) 0.09 0% STRIPS GOI 2041(MD 12/12/2032) 0.09 0% STRIPS GOI 2041(MD 12/12/2032) 0.09		
0% STRIPS GOI 2041 (MD 12/06/2029) 0.11 7.32% Telangana SGS 2048 (MD 17/05/2048) 0.11 0% STRIPS GOI 2033(MD 10/11/2026) 0.11 0% STRIPS GOI 2033(MD 10/11/2026) 0.11 0% STRIPS GOI 2041 (MD 12/12/2029) 0.11 0% STRIPS GOI 2041 (MD 12/12/2029) 0.11 0% STRIPS GOI 2041 (MD 12/12/2030) 0.10 0% STRIPS GOI 2041 (MD 12/12/2030) 0.10 0% STRIPS GOI 2036(MD 07/06/2027) 0.10 0% STRIPS GOI 2041(MD 12/06/2032) 0.09 0% STRIPS GOI 2036(MD 07/06/2028) 0.09 0% STRIPS GOI 2041(MD 12/12/2032) 0.09		
7.32% Telangana SGS 2048 (MD 17/05/2048) 0.11 0% STRIPS GOI 2033(MD 10/11/2026) 0.11 0% STRIPS GOI 2041 (MD 12/12/2029) 0.11 0% STRIPS GOI 2041 (MD 12/12/2029) 0.11 0% STRIPS GOI 2041 (MD 12/12/2029) 0.11 0% STRIPS GOI 2041 (MD 12/12/2030) 0.10 0% STRIPS GOI 2041 (MD 12/12/2030) 0.10 0% STRIPS GOI 2036(MD 07/06/2027) 0.10 0% STRIPS GOI 2041(MD 12/06/2032) 0.09 0% STRIPS GOI 2036(MD 07/06/2028) 0.09 0% STRIPS GOI 2041(MD 12/12/2032) 0.09		
0% STRIPS GOI 2033 (MD 10/11/2026) 0.11 0% STRIPS GOI 2041 (MD 12/12/2029) 0.11 0% STRIPS GOI 2041 (MD 12/06/2030) 0.10 0% STRIPS GOI 2041 (MD 12/12/2030) 0.10 0% STRIPS GOI 2041 (MD 12/12/2030) 0.10 0% STRIPS GOI 2036 (MD 07/06/2027) 0.10 0% STRIPS GOI 2036 (MD 07/06/2032) 0.09 0% STRIPS GOI 2036 (MD 07/06/2028) 0.09 0% STRIPS GOI 2041 (MD 12/12/2032) 0.09		
0% STRIPS GOI 2041 (MD 12/12/2029) 0.11 0% STRIPS GOI 2041 (MD 12/06/2030) 0.10 0% STRIPS GOI 2041 (MD 12/12/2030) 0.10 0% STRIPS GOI 2041 (MD 12/12/2030) 0.10 0% STRIPS GOI 2036(MD 07/06/2027) 0.10 0% STRIPS GOI 2036(MD 07/06/2032) 0.09 0% STRIPS GOI 2036(MD 07/06/2028) 0.09 0% STRIPS GOI 2041(MD 12/12/2032) 0.09		
0% STRIPS 60I 2041 (MD 12/06/2030) 0.10 0% STRIPS 60I 2041 (MD 12/12/2030) 0.10 0% STRIPS 60I 2041 (MD 12/12/2030) 0.10 0% STRIPS 60I 2036 (MD 07/06/2027) 0.10 0% STRIPS 60I 2041 (MD 12/06/2032) 0.09 0% STRIPS 60I 2036 (MD 07/06/2028) 0.09 0% STRIPS 60I 2036 (MD 07/06/2028) 0.09 0% STRIPS 60I 2041 (MD 12/12/2032) 0.09		
0% STRIPS 60I 2041 (MD 12/12/2030) 0.10 0% STRIPS 60I 2036(MD 07/06/2027) 0.10 0% STRIPS 60I 2036(MD 12/06/2032) 0.09 0% STRIPS 60I 2036(MD 07/06/2028) 0.09 0% STRIPS 60I 2036(MD 07/06/2028) 0.09 0% STRIPS 60I 2041(MD 12/12/2032) 0.09		
0% STRIPS GOI 2036(MD 07/06/2027) 0.10 0% STRIPS GOI 2041(MD 12/06/2032) 0.09 0% STRIPS GOI 2036(MD 07/06/2028) 0.09 0% STRIPS GOI 2041(MD 12/12/2032) 0.09		
0% STRIPS GOI 2041(MD 12/06/2032) 0.09 0% STRIPS GOI 2036(MD 07/06/2028) 0.09 0% STRIPS GOI 2041(MD 12/12/2032) 0.09		
0% STRIPS GOI 2036(MD 07/06/2028) 0.09 0% STRIPS GOI 2041(MD 12/12/2032) 0.09		
0% STRIPS 60I 2041(MD 12/12/2032) 0.09		
0% STRIPS GOI 2061(MD 22/08/2025) 0.07		0.09
	0% STRIPS GOI 2061 (MD 22/08/2025)	0.07

0% STRIPS GOI 2040(MD 02/07/2027)	0.07
8.24% GOI (MD 15/02/2027)	0.07
8.83% GOI 2023 (MD 25/11/2023)	0.07
10.18% GOI 2026 (M/D. 11.09.2026)	0.06
8.30% Fertilizer Co GOI (MD 07/12/2023)	0.05
0% STRIPS GOI 2061(MD 22/02/2030)	0.05
0% STRIPS GOI 2033(MD 10/05/2027)	0.05
0% STRIPS GOI 2033(MD 10/11/2027)	0.05
0% STRIPS GOI 2033(MD 10/05/2028)	0.05
0% STRIPS GOI 2033(MD 10/05/2025)	0.05
6.97% GOI 2026 (MD 06/09/2026)	0.04
0% STRIPS GOI 2036(MD 07/06/2025)	0.04
6.13% GOI 2028 (MD 04.06.2028)	0.04
8.33% GOI 2026 (MD 09/07/2026)	0.03
8.20% GOI 2025 (MD 24/09/2025)	0.03
3.03% Fci SPL Bonds (MD 15/12/2024)	0.03
7.41% GOI 2036 (MD 19/12/2036)	0.03
7.32% GOI 2024 (MD 28/01/2024)	0.03
3.83% GOI 2041 (MD 12/12/2041)	0.03
0% STRIPS GOI 2040(MD 02/01/2027)	0.03
7.06% GOI 2028 (MD 10/04/2028)	0.02
7.06% GOI 2046 (MD 10/10/2046)	0.02
0% STRIPS GOI 2061(MD 22/08/2027)	0.02
7.40% GOI 2035 (MD 09/09/2035)	0.02
7.18% State Developement Loan-Maharashtra2022	0.02
(MD 28/06/2029)	
8.26% GOI 2027 (MD - 02/08/2027)	0.02
7.62% GOI 2039 (MD 15/09/2039)	0.01
8.20% GOI Oil (MD 12/02/2024)	0.01
8.40% Oil Mkt Co GOI Bond 2026 (MD 29/03/2026)	0.01
7.63% GOI 2059 (MD 17/06/2059)	0.01
7.59% GOI 2029 (MD 20/03/2029)	0.01
0% STRIPS GOI 2061(MD 22/02/2027)	0.004
0% STRIPS GOI 2061(MD 22/02/2028)	0.003
7.95% GOI Fertilizers Co SPL Bonds (MD 18/02/2026)	0.003
8.23% FCI GOI Bond 2027 (MD 12/02/2027)	0.002
9.23% GOI 2043 (MD 23/12/2043)	0.001
8.00% Oil Mkt Co GOI Bond 2026	0.001
6.90% Oil Mkt Co GOI Bond 2026 (MD 04/02/2026)	0.001
Correcte Debt	30.38
Corporate Debt	
7.44% NTPC Ltd NCD (MD 25/08/2032)	1.64
7.44% NTPC Ltd NCD (MD 25/08/2032) 6.69% NTPC Ltd NCD (MD 13/09/2031) 7.30% Power Grid Corporation NCD (MD 19/06/2027)	
7.44% NTPC Ltd NCD (MD 25/08/2032) 6.69% NTPC Ltd NCD (MD 13/09/2031) 7.30% Power Grid Corporation NCD (MD 19/06/2027) 8.90% SBI 10 Year Basel 3 Compliant Tier 2	1.64 1.57
7.44% NTPC Ltd NCD (MD 25/08/2032) 6.69% NTPC Ltd NCD (MD 13/09/2031) 7.30% Power Grid Corporation NCD (MD 19/06/2027) 8.90% SBI 10 Year Basel 3 Compliant Tier 2 SR 1(02/11/28)	1.64 1.57 1.23
7.44% NTPC Ltd NCD (MD 25/08/2032) 6.69% NTPC Ltd NCD (MD 13/09/2031) 7.30% Power Grid Corporation NCD (MD 19/06/2027) 8.90% SBI 10 Year Basel 3 Compliant Tier 2 SR 1(02/11/28) 5.23% NABARD NCD SR 22C (MD 31/01/2025) 8.30% REC Limited NCD 2029 (MD 25/06/2029)	1.64 1.57 1.23 0.87
7.44% NTPC Ltd NCD (MD 25/08/2032) 6.69% NTPC Ltd NCD (MD 13/09/2031) 7.30% Power Grid Corporation NCD (MD 19/06/2027) 8.90% SBI 10 Year Basel 3 Compliant Tier 2 SR 1(02/11/28) 5.23% NABARD NCD SR 22C (MD 31/01/2025) 8.30% REC Limited NCD 2029 (MD 25/06/2029) 8.30% Rural Electrification CrpltdNCD GOI S-VIII MD	1.64 1.57 1.23 0.87 0.81
7.44% NTPC Ltd NCD (MD 25/08/2032) 6.69% NTPC Ltd NCD (MD 13/09/2031) 7.30% Power Grid Corporation NCD (MD 19/06/2027) 8.90% SBI 10 Year Basel 3 Compliant Tier 2 SR 1(02/11/28) 5.23% NABARD NCD SR 22C (MD 31/01/2025) 8.30% REC Limited NCD 2029 (MD 25/06/2029) 8.30% Rural Electrification CrpltdNCD GOI S-VIII MD 25/03/202	1.64 1.57 1.23 0.87 0.81 0.68
7.44% NTPC Ltd NCD (MD 25/08/2032) 6.69% NTPC Ltd NCD (MD 13/09/2031) 7.30% Power Grid Corporation NCD (MD 19/06/2027) 8.90% SBI 10 Year Basel 3 Compliant Tier 2 SR 1(02/11/28) 5.23% NABARD NCD SR 22C (MD 31/01/2025) 8.30% REC Limited NCD 2029 (MD 25/06/2029) 8.30% Rural Electrification CrpttdNCD GOI S-VIII MD 25/03/202 7.00% India Infradebt Ltd NCD (MD 12/11/2025) 9.05% Reliance Industries Ltd NCD (MD 17/10/2028)	1.64 1.57 1.23 0.87 0.81 0.68 0.65
7.44% NTPC Ltd NCD (MD 25/08/2032) 6.69% NTPC Ltd NCD (MD 13/09/2031) 7.30% Power Grid Corporation NCD (MD 19/06/2027) 8.90% SBI 10 Year Basel 3 Compliant Tier 2 SR 1(02/11/28) 5.23% NABARD NCD SR 22C (MD 31/01/2025) 8.30% REC Limited NCD 2029 (MD 25/06/2029) 8.30% Rural Electrification CrpItdNCD GOI S-VIII MD 25/03/202 7.00% India Infradebt Ltd NCD (MD 12/11/2025) 9.05% Reliance Industries Ltd NCD (MD 17/10/2028) 7.50% Apollo Tyres Limited Maturity 20Th Oct 2023	1.64 1.57 1.23 0.87 0.81 0.68 0.65 0.60
7.44% NTPC Ltd NCD (MD 25/08/2032) 6.69% NTPC Ltd NCD (MD 13/09/2031) 7.30% Power Grid Corporation NCD (MD 19/06/2027) 8.90% SBI 10 Year Basel 3 Compliant Tier 2 SR 1(02/11/28) 5.23% NABARD NCD SR 22C (MD 31/01/2025) 8.30% REC Limited NCD 2029 (MD 25/06/2029) 8.30% Rural Electrification CrpltdNCD GOI S-VIII MD 25/03/202 7.00% India Infradebt Ltd NCD (MD 12/11/2025) 9.05% Reliance Industries Ltd NCD (MD 17/10/2028) 7.50% Apollo Tyres Limited Maturity 20Th Oct 2023 9.33% Power Finance Corporation Ltd NCD (MD 27/08/2029)	1.64 1.57 1.23 0.87 0.81 0.68 0.65 0.60 0.59
7.44% NTPC Ltd NCD (MD 25/08/2032) 6.69% NTPC Ltd NCD (MD 13/09/2031) 7.30% Power Grid Corporation NCD (MD 19/06/2027) 8.90% SBI 10 Year Basel 3 Compliant Tier 2 SR 1(02/11/28) 5.23% NABARD NCD SR 22C (MD 31/01/2025) 8.30% REC Limited NCD 2029 (MD 25/06/2029) 8.30% Rural Electrification CrpltdNCD GOI S-VIII MD 25/03/202 7.00% India Infradebt Ltd NCD (MD 12/11/2025) 9.05% Reliance Industries Ltd NCD (MD 17/10/2028) 7.50% Apollo Tyres Limited Maturity 20Th Oct 2023 9.39% Power Finance Corporation Ltd NCD (MD 16/10/2028) 9.05 HDFC Bank. NCD Series U-001 (MD 16/10/2028)	1.64 1.57 1.23 0.87 0.81 0.68 0.65 0.65 0.59 0.50
7.44% NTPC Ltd NCD (MD 25/08/2032) 6.69% NTPC Ltd NCD (MD 13/09/2031) 7.30% Power Grid Corporation NCD (MD 19/06/2027) 8.90% SBI 10 Year Basel 3 Compliant Tier 2 8.1 (02/11/28) 5.23% NABARD NCD SR 22C (MD 31/01/2025) 8.30% REC Limited NCD 2029 (MD 25/06/2029) 8.30% Rural Electrification CrpItdNCD GOI S-VIII MD 25/03/202 7.00% India Infradebt Ltd NCD (MD 12/11/2025) 9.05% Reliance Industries Ltd NCD (MD 17/10/2028) 7.50% Apollo Tyres Limited Maturity 20Th Oct 2023 9.39% Power Finance Corporation Ltd NCD (MD 16/10/2028) (MD 27/08/2029) 9.05 HDFC Bank. NCD Series U-001 (MD 16/10/2028)	1.64 1.57 1.23 0.87 0.81 0.68 0.65 0.60 0.59 0.50 0.46
7.44% NTPC Ltd NCD (MD 25/08/2032) 6.69% NTPC Ltd NCD (MD 13/09/2031) 7.30% Power Grid Corporation NCD (MD 19/06/2027) 8.90% SBI 10 Year Basel 3 Compliant Tier 2 SR 1(02/11/28) 5.23% NABARD NCD SR 22C (MD 31/01/2025) 8.30% REC Limited NCD 2029 (MD 25/06/2029) 8.30% Rural Electrification CrpItdNCD GOI S-VIII MD 25/03/202 7.00% India Infradebt Ltd NCD (MD 12/11/2025) 9.05% Reliance Industries Ltd NCD (MD 17/10/2028) 7.50% Apollo Tyres Limited Maturity 20Th Oct 2023 9.39% Power Finance Corporation Ltd NCD (MD 16/10/2028) MDF Bank. NCD Series U-001 (MD 16/10/2028) 9.5 HIFC Bank. NCD Series U-001 (MD 16/10/2028) 8.45% IRFC NCD (MD 04/12/2028) 5.65% Bajaj Finance Limited NCD (MD 10/05/2024)	1.64 1.57 1.23 0.87 0.81 0.68 0.65 0.60 0.59 0.50 0.46 0.44 0.43 0.43
7.44% NTPC Ltd NCD (MD 25/08/2032) 6.69% NTPC Ltd NCD (MD 13/09/2031) 7.30% Power Grid Corporation NCD (MD 19/06/2027) 8.90% SBI 10 Year Basel 3 Compliant Tier 2 SR 1(02/11/28) 5.23% NABARD NCD SR 22C (MD 31/01/2025) 8.30% REC Limited NCD 2029 (MD 25/06/2029) 8.30% Rural Electrification CrpItdNCD GOI S-VIII MD 25/03/202 7.00% India Infradebt Ltd NCD (MD 12/11/2025) 9.05% Reliance Industries Ltd NCD (MD 17/10/2028) 7.50% Apollo Tyres Limited Maturity 20Th Oct 2023 9.39% Power Finance Corporation Ltd NCD (MD 16/10/2028) (MD 27/08/2029) 9.05 HDFC Bank, NCD Series U-001 (MD 16/10/2028) (HDFC) 8.45% IRFC NCD (MD 04/12/2028) 5.65% Bajaj Finance Limited NCD (MD 10/05/2024) 7.93% Power Finance Corpn. Ltd. NCD (MD 31/12/2029)	1.64 1.57 1.23 0.87 0.81 0.68 0.65 0.60 0.59 0.50 0.46 0.44 0.43 0.43 0.42
7.44% NTPC Ltd NCD (MD 25/08/2032) 6.69% NTPC Ltd NCD (MD 13/09/2031) 7.30% Power Grid Corporation NCD (MD 19/06/2027) 8.90% SBI 10 Year Basel 3 Compliant Tier 2 SR 1(02/11/28) 5.23% NABARD NCD SR 22C (MD 31/01/2025) 8.30% REC Limited NCD 2029 (MD 25/06/2029) 8.30% Rural Electrification CrpltdNCD GOI S-VIII MD 25/03/202 7.00% India Infradebt Ltd NCD (MD 12/11/2025) 9.05% Reliance Industries Ltd NCD (MD 17/10/2028) 7.50% Apollo Tyres Limited Maturity 20Th Oct 2023 9.33% Power Finance Corporation Ltd NCD (MD 16/10/2028) NO5 HDFC Bank. NCD Series U-001 (MD 16/10/2028) (HDFC) 8.45% IRFC NCD (MD 04/12/2028) 5.65% Bajaj Finance Limited NCD (MD 10/05/2024) 7.33% Power Finance Corpn. Ltd. NCD (MD 31/12/2029) 8.27% Rural Electrification Corpn. Ltd. NCD (MD 04/02/2025)	1.64 1.57 1.23 0.87 0.81 0.68 0.65 0.60 0.59 0.50 0.46 0.44 0.43 0.43
Corporate Debt 7.44% NTPC Ltd NCD (MD 25/08/2032) 6.69% NTPC Ltd NCD (MD 13/09/2031) 7.30% Power Grid Corporation NCD (MD 19/06/2027) 8.90% SBI 10 Year Basel 3 Compliant Tier 2 SR 1(02/11/28) 5.23% NABARD NCD SR 22C (MD 31/01/2025) 8.30% REC Limited NCD 2029 (MD 25/06/2029) 8.30% REC Limited NCD 2029 (MD 12/11/2025) 9.05% Reliance Industries Ltd NCD (MD 12/11/2025) 9.05% Reliance Industries Ltd NCD (MD 17/10/2028) 7.50% Apollo Tyres Limited Maturity 20Th Oct 2023 9.39% Power Finance Corporation Ltd NCD (MD 27/08/2029) 9.05 HDFC Bank. NCD Series U-001 (MD 16/10/2028) (HDFC) 8.45% IRFC NCD (MD 04/12/2028) 5.65% Bajaj Finance Limited NCD (MD 10/05/2024) 7.39% Power Finance Corporation Ltd. NCD (MD 06/02/2025) 8.03% Power Finance Corporation Ltd. NCD 8.03% Power Finance Corporation Ltd. NCD (MD 06/02/2025) 8.03% Power Finance Corporation Ltd. NCD 8.03% Power Finance Corporation Ltd. NCD (MD 02/05/2026) (Put	1.64 1.57 1.23 0.87 0.81 0.68 0.65 0.60 0.59 0.50 0.46 0.43 0.43
7.44% NTPC Ltd NCD (MD 25/08/2032) 6.69% NTPC Ltd NCD (MD 13/09/2031) 7.30% Power Grid Corporation NCD (MD 19/06/2027) 8.90% SBI 10 Year Basel 3 Compliant Tier 2 SR 1(02/11/28) 5.23% NABARD NCD SR 22C (MD 31/01/2025) 8.30% REC Limited NCD 2029 (MD 25/06/2029) 8.30% Rural Electrification CrpltdNCD GOI S-VIII MD 25/03/202 7.00% India Infradebt Ltd NCD (MD 12/11/2025) 9.05% Reliance Industries Ltd NCD (MD 17/10/2028) 7.50% Apollo Tyres Limited Maturity 20Th Oct 2023 9.39% Power Finance Corporation Ltd NCD (MD 16/10/2028) (MD 27/08/2029) 9.05 HDFC Bank. NCD Series U-001 (MD 16/10/2028) (HDFC) 8.45% IRFC NCD (MD 04/12/2028) 5.65% Bajaj Finance Limited NCD (MD 10/05/2024) 7.39% Power Finance Corpn. Ltd. NCD (MD 31/12/2029) 8.27% Rural Electrification Corpn. Ltd. NCD (MD 33/12/2029) 8.27% Rural Electrification Corpn. Ltd. NCD (MD 06/02/2025) 8.03% Power Finance Corporation Ltd NCD	1.64 1.57 1.23 0.87 0.81 0.68 0.65 0.60 0.59 0.50 0.46 0.44 0.43 0.43 0.43 0.42
7.44% NTPC Ltd NCD (MD 25/08/2032) 6.69% NTPC Ltd NCD (MD 13/09/2031) 7.30% Power Grid Corporation NCD (MD 19/06/2027) 8.90% SBI 10 Year Basel 3 Compliant Tier 2 SH 102/11/28) 5.23% NABARD NCD SR 22C (MD 31/01/2025) 8.30% REC Limited NCD 2029 (MD 25/06/2029) 8.30% Rural Electrification CrpItdNCD GOI S-VIII MD 25/03/202 7.00% India Infradebt Ltd NCD (MD 12/11/2025) 9.05% Reliance Industries Ltd NCD (MD 17/10/2028) 7.50% Apollo Tyres Limited Maturity 20Th Oct 2023 9.39% Power Finance Corporation Ltd NCD (MD 16/10/2028) (HDFC) 8.45% IRFC NCD (MD 04/12/2028) 5.65% Bajaj Finance Limited NCD (MD 10/05/2024) 7.33% Power Finance Corpn. Ltd. NCD (MD 31/12/2029) 8.27% Rural Electrification Cryn. Ltd. NCD (MD 03/12/2029) 8.17% Tata Steel Ltd NCD (MD 01/10/2026) 8.15% Tata Steel Ltd. NCD (MD 01/10/2026) 8.15% Case Ltd. NCD (MD 01/10/2026)	1.64 1.57 1.23 0.87 0.81 0.68 0.65 0.60 0.59 0.50 0.44 0.43 0.42 0.42
7.44% NTPC Ltd NCD (MD 25/08/2032) 6.69% NTPC Ltd NCD (MD 13/09/2031) 7.30% Power Grid Corporation NCD (MD 19/06/2027) 8.90% SBI 10 Year Basel 3 Compliant Tier 2 SR 1(02/11/28) 5.23% NABARD NCD SR 22C (MD 31/01/2025) 8.30% REC Limited NCD 2029 (MD 25/06/2029) 8.30% Rural Electrification CrpltdNCD GOI S-VIII MD 25/03/202 7.00% India Infradebt Ltd NCD (MD 12/11/2025) 9.05% Reliance Industries Ltd NCD (MD 17/10/2028) 7.50% Apollo Tyres Limited Maturity 20Th Oct 2023 9.39% Power Finance Corporation Ltd NCD (MD 16/10/2028) (HDFC) 8.45% IRFC NCD (MD 04/12/2028) 5.65% Bajaj Finance Limited NCD (MD 10/05/2024) 7.93% Power Finance Corporation Ltd. NCD (MD 31/12/2029) 8.27% Rural Electrification Corpn. Ltd. NCD (MD 31/12/2029) 8.27% Rural Electrification Corpn. Ltd. NCD (MD 04/2026) 8.03% Power Finance Corporation Ltd NCD (MD 02/05/2024) 7.93% Power Finance Corporation Ltd. NCD (MD 02/05/2026) 8.03% Power Finance Corporation Ltd. NCD (MD 02/05/2026) 8.03% Power Finance Corporation Ltd NCD (MD 02/05/2026) (Put 8.15% Tata Steel Ltd NCD (MD 01/10/2026)	1.64 1.57 1.23 0.87 0.81 0.68 0.65 0.60 0.59 0.50 0.44 0.43 0.42 0.42

Figures in percentage (%)

6.32% IRC NCD (MD 31/06/2031) 0.40 6.44% HDFC Bank Ltd. Infra Bond NCD (MD 27/09/2028) 0.49 6.60% SB1 IS Year Basel 3 Tire 2 [Call 21/67/03] 0.39 8.30% Cholamandalam Int And Fin Co Ltd NCD 0.37 8.63% L And T Infra Debt Fund Ltd NCD (MD 07/01/2026) 0.34 Scries 0.33 8.63% L And T Infra Debt Fund Ltd NCD (MD 07/01/2026) 0.34 Scries 0.33 7.75% LIC Housing Finance Ltd NCD (MD 23/11/2027) 0.33 7.38% Cholamandalam Int And Fin Co Ltd NCD 0.31 7.35% LIC Housing Finance Ltd NCD (MD 12/02/2025) 0.26 8.50% Cholamandalam Int And Fin Co Ltd NCD 0.25 6.00% Hindustan Petroleum Corp Ltd NCD 0.25 5.00% HDB Financial Services Ltd NCD (MD 27/12/2031) 0.24 7.15% Embassy-Reit NCD Md (18/10/2026) 0.25 5.00% The Ramco Gements Ltd NCD Mo (27/02/031) 0.24 6.90% The Ramco Caremets Ltd NCD Mo (27/02/031) 0.24 6.90% The Ramco Caremets Ltd NCD Mo (27/03/2027) 0.22 7.80% Godrei Industries Ltd. NCD Md (28/09/28) 0.27 7.80% Godrei Industries Ltd. NCD Md (27/03/2027) 0.22 6.90% The		
6.80% SBI 15 Year Basel 3 Tier 2 [Call 21/8/30] 0.39 (21/08/2035) 8.30% Cholamandalam Invt And Fin Co Ltd NCD 0.37 8.63% L And T Infra Debt Fund Ltd NCD (MD 07/01/2026) 0.34 8.57% Rural Electrification Corpn. Ltd. NCD 0.34 8.57% Rural Electrification Corpn. Ltd. NCD 0.33 7.38% Cholamandalam Invt And Fin Co Ltd NCD 0.31 7.33% LI Chousing Finance Ltd NCD (MD 12/02/2025) 0.26 8.50% Knolaxing Finance Ltd NCD (MD 12/02/2025) 0.26 8.50% Cholamandalam Invt And Fin Co Ltd NCD 0.25 8.00% Finduston Petroleum Corp Ltd NCD 0.25 7.80% Can Fin Homes Ltd. NCD Md (24/11/2025) 0.25 5.03% HDB Financial Services Ltd NCD (MD 27/12/2031) 0.24 8.25% Nzis Ban Tier 2(Call 27/06/28) 0.24 8.25% Mz Bank NCD (MD 02/12/2031) 0.24 8.50% Nzi Bank NCD (MD 02/12/2031) 0.24 8.55% Avis Bank NCD (MD 02/12/2024) 0.22 7.86% (Step Up) HDFC Bank NCD (MD 27/03/2027) 0.22 7.86% (Step Up) HDFC Bank NCD (MD 27/03/2027) 0.22 7.89% Koder Bank NCD (MD 12/07/024) 0.18 8.95% Avis Bank Banird Parine Ltd NCD MD 19/07/2024)	· · · · · · · · · · · · · · · · · · ·	
(21/08/2035) 0.39 8.30% Cholamandalam Invt And Fin Co Ltd NCD 0.37 8.63% LAnd T Infra Debt Fund Ltd NCD (MD 07/01/2026) 0.34 8.57% Rural Electrification Corpn. Ltd. NCD 0.34 7.75% LIC Housing Finance Ltd NCD (MD 23/11/2027) 0.33 7.38% Cholamandalam Invt And Fin Co Ltd NCD 0.31 7.38% Cholamandalam Invt And Fin Co Ltd NCD 0.31 8.00% Cholamandalam Invt And Fin Co Ltd NCD 0.25 8.00% Cholamandalam Invt And Fin Co Ltd NCD 0.25 8.00% Cholamandalam Invt And Fin Co Ltd NCD 0.25 8.00% Can Fin Homes Ltd. NCD Md (24/11/2025) 0.25 7.05% Erbassy-Reit NCD Md (18/10/2026) 0.25 8.00% HDB Financial Services Ltd NCD (MD 22/12/031) 0.24 8.25% Arail Electrification Co.Ltd GOI Serviced 0.24 9.26(03/2030) 0.24 8.25% Akis Bank NCD (MD 05/12/2024) 0.22 7.78% Citep Up) HOFC Bank NCD (MD 27/03/2027) 0.22 7.89% Gotolawing Finance Bank Limited NCD 0.20 MD 22/06/2033) 0.24 8.95% Akis Bank NCD (MD 05/12/2024) 0.22 7.80% Gitep Up) HOFC Bank NCD (MD 27/03/2027) 0.2		0.40
(MD 12/12/2025) 0.37 863% L And T Infra Debt Fund Ltd NCD (MD 07/01/2026) 0.34 857% Rural Electrification Corpn. Ltd. NCD 0.34 7.75% LIC Housing Finance Ltd NCD (MD 23/11/2027) 0.33 7.38% Cholamandalam Invt And Fin Co Ltd NCD 0.31 7.38% Cholamandalam Invt And Fin Co Ltd NCD 0.26 8.50% Cholamandalam Invt And Fin Co Ltd NCD 0.25 8.00% Hindusta Petroleum Corp Ltd NCD 0.25 8.00% Hindusta Petroleum Corp Ltd NCD 0.25 7.80% Can Fin Homes Ltd. NCD Md (24/11/2025) 0.25 5.08% HDB Financial Services Ltd NCD (MD 28/11/2023) 0.25 6.106 0.25 0.204 7.05% Embassy-Reit NCD Md (18/10/2026) 0.24 7.05% Embassy-Reit NCD Md (18/10/2026) 0.24 8.09% Inte Ramco Cements Ltd NCD Md 02/12/2031 0.24 8.09% Inte Ramco Cements Ltd NCD Md 02/10/2021 0.24 8.09% Auis Bank NCD (MD 05/12/2024) 0.22 7.8% Kotse Up) HDFC Bank NCD (MD 27/03/2027) 0.22 7.8% Kotse Mahindra Prime Ltd NCD (MD 19/07/2024) 0.18 8.03% Lead Corporation Of India Ltd NCD 0.20 MD 26/02/2033	(21/08/2035)	0.39
Series 0.34 8.57% Rural Electrification Corpn. Ltd. NCD 0.34 7.75% LCF Housing Finance Ltd NCD (MD 23/11/2027) 0.33 7.38% Cholamandalam Invt And Fin Co Ltd NCD 0.31 7.33% LCF Housing Finance Ltd NCD (MD 12/02/2025) 0.26 8.50% Cholamandalam Invt And Fin Co Ltd NCD 0.25 8.00% Hindustan Petroleum Corp Ltd NCD 0.25 8.00% Hindustan Petroleum Corp Ltd NCD 0.25 7.80% Can Fin Homes Ltd. NCD Md (24/11/2025) 0.26 5.08% HDB Financial Services Ltd NLD (MD 28/11/2023) 0.25 7.05% Embassy-Reit NCD Md (18/10/2026) 0.25 1.060 0.25 6.09% The Ramce Ltd. NCD Md (25/02/2025) 0.24 8.25%Rural Electrification Co.Ltd G0I Serviced 0.24 8.09% Idf Erits Bank Tier 2(Call 27/06/28) 0.22 (MD 22/03/2027) 0.22 8.40% Idf Erits Bank Tier 2(Call 27/06/28) 0.20 (MD 22/03/203) 0.24 8.40% Idf Erits Bank Tier 2(Call 27/06/28) 0.21 (MD 22/03/2027) 0.22 7.78% (Step Up) HDFC Bank NCD (MD 27/03/2027) 0.22 7.89% Power Grid Corporation Of Ind	(MD 12/12/2025)	0.37
(MD 21/12/2024) 0.34 7.75% LIC Housing Finance Ltd NCD (MD 23/11/2027) 0.33 7.38% LIC Housing Finance Ltd NCD (MD 12/02/2025) 0.26 8.50% Cholamandalam Invt And Fin Co Ltd NCD 0.25 8.00% Hindustan Petroleum Corp Ltd NCD 0.25 8.00% Hindustan Petroleum Corp Ltd NCD 0.25 7.89% Can Fin Hormes Ltd. NCD Md (24/11/2025) 0.25 7.89% Can Fin Hormes Ltd. NCD Md (24/11/2025) 0.24 7.95% Erbassy-Reit NCD Md (18/10/2026) 0.25 7.05% Canbassy-Reit NCD Md (18/10/2026) 0.24 8.09% Indicance Limited NCD (MD 02/12/2031) 0.24 8.25%Rural Electrification Co.Ltd GOI Serviced 0.24 8.09% Infe Ramec Gements Ltd NCD Series H (MD 22/03/2027) 8.40% dtdF First Bank Tier 2(Call 27/06/28) 0.22 7.78% (Step Up) HDFC Bank NCD (MD 27/03/2027) 0.22 7.78% Kotse Up) HDFC Bank NCD (MD 27/03/2027) 0.22 9.39% Power Grid Corporation 0F India Ltd NCD 0.20 MM 23/01/2025) 0.21 8.39% Rural Electrification Corpn. Ltd. NCD (MD 22/01/2024) 8.29% Neure Grid Corporation 0F India Ltd NCD 0.20 MM 23/01/202	Series	0.34
7.75% LIC Housing Finance Ltd NCD (MD 23/11/2027) 0.33 7.33% Cholamandalam Invt And Fin Co Ltd NCD 0.31 7.33% LIC Housing Finance Ltd NCD (MD 12/02/2025) 0.26 8.50% Cholamandalam Invt And Fin Co Ltd NCD 0.25 8.00% Hindustan Petroleum Corp Ltd NCD 0.25 7.80% Can Fin Homes Ltd. NCD Md (24/11/2025) 0.25 5.06% HDB Financial Services Ltd NCD (MD 28/11/2023) 0.25 5.076 D6 0.25 6.10% Enhancial Services Ltd NCD (MD 22/12/2031) 0.24 8.25% Rule Electrification Could GU Serviced 0.24 8.25% Rule Electrification Could GU Serviced 0.24 8.25% MD 22/06/2033) 0.24 8.65% Akis Bank NCD (MD 05/12/2024) 0.22 7.78% Gtep Up) HDFC Bank NCD (MD 27/03/2027) 0.22 10.90% AU Small Finance Bank Limited NCD 0.21 8.93% Power Grid Corporation 0f India Ltd NCD 0.21 8.93% Power Grid Corporation 0f India Ltd NCD 0.22 7.78% Godrej Industries Ltd. NCD M(28/09/28) (Step Up) 0.17 8.93% <td></td> <td>0.34</td>		0.34
7.38% ECholamandalam Invt And Fin Co Ltd NCD 0.31 (MD 31/07/2024) 0.26 8.50% Kholamandalam Invt And Fin Co Ltd NCD 0.25 8.00% Hindustan Petroleum Corp Ltd NCD 0.25 0.00% Lindustan Petroleum Corp Ltd NCD 0.25 7.80% Can Fin Homes Ltd. NCD Md (24/11/2025) 0.25 5.00% HDB Financial Services Ltd NCD (MD 28/11/2023) 0.25 7.05% Embassy-Reit NCD Md (18/10/2026) 0.24 7.15% Bajaj Finance Limited NCD (MD 02/12/2031) 0.24 8.25%Rural Electrification Catl GOI Serviced 0.24 8.25%Rural Electrification Catl GOI Serviced 0.24 8.40% 1/dc First Bank Tier 2(Call 27/06/28) 0.24 8.40% 1/dc First Bank Tier 2(Call 27/06/28) 0.22 7.78% (Step Up) HDFC Bank NCD (MD 27/03/2027) 0.22 7.89% Godrej Industries Ltd. NCD Md (28/09/28) (Step Up 0.19 5.70% Kotak Mahindra Prime Ltd NCD (MD 19/07/2024) 0.18 8.39% Power Grid Corporation Of India Ltd NCD 0.20 MUD 26/04/2024) 0.17 8.40% NL2 Elevtrification Corpn. Ltd. NCD (MD 15/07/2028) 0.17 8.39% Power Grid Corporation NC (MD 25/01/2031) 0.17 8.39% Power Grid Corporation NC (MD 15/07/2028) 0.17<	7.75% LIC Housing Finance Ltd NCD (MD 23/11/2027)	0.33
7.33% LIC Housing Finance Ltd NCD (MD 12/02/2025) 0.26 8.50% Cholamandalam Invt And Fin Co Ltd NCD 0.25 8.00% Hindustan Petroleum Corp Ltd NCD 0.25 7.30% Can Fin Hornes Ltd. NCD Md (24/11/2025) 0.25 7.80% Can Fin Hornes Ltd. NCD Md (24/11/2025) 0.25 7.05% Ernbassy-Reit NCD Md (18/10/2026) 0.25 7.05% Ernbassy-Reit NCD MD (25/02/2025) 0.24 7.15% Bajg Finance Limited NCD (MD 02/12/2031) 0.24 8.09% The Ranco Cements Ltd NCD Series H (MD 24/03/2027) 8.40% ldfc First Bank Tier 2(Call 27/06/28) 0.24 8.09% The Ranco Cements Ltd NCD MD 02/12/2024) 0.22 10.90% AU Small Finance Bank Limited NCD 0.21 8.33% Power Grid Corporation Of India Ltd NCD 0.21 8.33% Power Grid Corporation Of India Ltd NCD 0.20 7.50% Godrej Industries Ltd. NCD M0 (28/09/28) (Step Up 0.18 8.33% Power Grid Corporation NCD (MD 25/01/2024) 0.18 8.33% Power Grid Corporation NCD (MD 25/01/2024) 0.17 8.23% Rural Electrification Corpn. Ltd. NCD 0.18 8.33% Power Grid Corporation NCD (MD 12/07/2024) 0.17 8.23% Rural Electrification Corpn. Ltd. NCD <td>7.38% Cholamandalam Invt And Fin Co Ltd NCD</td> <td>0.31</td>	7.38% Cholamandalam Invt And Fin Co Ltd NCD	0.31
8:50% Cholamandalam Invt And Fin Co Ltd NCD 0.25 (MD 27/03/2026) 0.25 8:00% Hindustan Petroleum Corp Ltd NCD 0.25 7.80% Can Fin Homes Ltd. NCD Md (24/11/2025) 0.25 5:00% HDB Financial Services Ltd NCD (MD 28/11/2023) 0.25 5:07% Can Fin Homes Ltd. NCD MD (25/02/2025) 0.24 7.15% Bajaj Finance Limited NCD (MD 02/12/2031) 0.24 8:25%Rural Electrification Co.Ltd GOI Serviced 0.24 6:00% The Ramco Cements Ltd NCD MD 27/02/2031) 0.24 8:40% Idf First Bank Tier 2(Call 27/06/28) 0.24 8:5% Axis Bank NED (MD 05/12/2024) 0.22 10:90% AU Small Finance Bank Limited NCD 0.21 MO 20/10/2025) 0.21 8:3% Axis Bank NED (MD 05/12/2024) 0.28 7.78% (Step Up) HDFC Bank NCD (MD 27/03/2027) 0.22 10:90% AU Small Finance Bank Limited NCD 0.20 MO 20/10/2025) 0.21 8:3% Axis Bank NCD (MD 25/01/2024) 0.18 8:3% Rural Electrification Corpn. Ltd. NCD 0.18 MD 26/04/2024) 0.17 8:2% NLPC Ltd NCD SR-T-STRRP K (MD 14/07/2028) 0.17 8:1% NBARD		0.26
(MD 25/04/2024) U.25 7.80% Can Fin Homes Ltd. NCD Md (24/11/2025) 0.25 5.08% HDB Financial Services Ltd NCD (MD 28/11/2023) 0.25 7.160 0.25 7.05% Embassy-Reit NCD Md (18/10/2026) 0.24 7.15% Bajaj Finance Limited NCD (MD 02/12/2031) 0.24 8.25%Rural Electrification Co.Ltd GOI Serviced 0.24 6.90% The Ramco Cements Ltd NCD Series H 0.24 8.40% Idfe First Bank Tire 2(Call 27/06/28) 0.24 MD 27/05/2033) 0.24 8.40% Idfe First Bank Tire 2(Call 27/06/28) 0.22 (MD 24/03/2027) 0.22 (HDFC) 0.22 10.90% AU Small Finance Bank Limited NCD 0.20 MO 30/05/2025) 0.21 8.3% Power Grid Corporation Of India Ltd NCD 0.28 MD 23/01/2025) 0.18 NDB Financial Services Ltd 2b(585%XIRR)NCD 0.18 MD 26/04/2024) 0.18 8.23% Power Grid Corporation CD (MD 15/07/2024) 0.17 8.12% Export Import Bank Of India NCD (MD 25/04/2031) 0.17 8.23% Power Grid Corporation NCD (MD 15/07/2028) 0.17 8	8.50% Cholamandalam Invt And Fin Co Ltd NCD	0.25
7.80% Can Fin Homes Ltd. NCD Md (24/11/2025) 0.25 5.0% HDB Financial Services Ltd NCD (MD 28/11/2023) 0.25 7.05% Embassy-Reit NCD Md (18/10/2026) 0.25 7.05% Embassy-Reit NCD MD (25/02/2025) 0.24 7.15% Baja Finance Limited NCD MD 02/12/2031) 0.24 8.25% MRURAL Electrification Co.Ltd GOI Serviced 0.24 6.90% The Ramco Cements Ltd NCD Series H 0.24 8.40% IdfC First Bank Tier 2(Call 27/06/28) 0.24 8.45% Axis Bank NCD (MD 05/12/2024) 0.22 10.90% AU Small Finance Bank Limited NCD 0.21 8.33% Power Grid Corporation Of India Ltd NCD 0.20 MD 20/10/2025 0.20 7.56% Godrej Industries Ltd. NCD Md (28/09/28) (Step Up 0.18 8.33% Power Grid Corporation Of India Ltd NCD 0.18 MD 26/04/2024) 0.18 8.30% LUE Housing Finance Ltd NCD (MD 25/01/2029) 0.17 8.10% NHPC Ltd NCD SR-T-STRRP K (MD 14/07/2028) 0.17 8.10% NHPC Ltd NCD SR-T-STRRP K (MD 14/07/2028) 0.17 8.10% NHPC Ltd NCD SR-T-STRRP K (MD 14/07/2029) 0.17 8.10% NHPC Ltd NCD SR-T-STRRP K (MD 14/07/2028) 0.17 8.30% Power	•	0.25
Sr-160 U.25 7.05% Embassy-Reit NCD Md (18/10/2026) 0.25 6.70% Can Fin Homes Ltd. NCD MD (25/02/2025) 0.24 7.15% Bajaj Finance Limited NCD (MD 02/12/2031) 0.24 8.25%Rural Electrification Co.Ltd GOI Serviced 0.24 6.90% The Ramco Cements Ltd NCD Series H 0.24 8.40% Idfe First Bank Tier 2(Call 27/06/28) 0.24 8.40% Idfe First Bank NED (MD 05/12/2024) 0.22 7.78% (Step Up) HDFC Bank NCD (MD 27/03/2027) 0.22 10.90% AU Small Finance Bank Limited NCD 0.21 8.33% Axis Bank NCD (MD 05/12/2024) 0.22 7.58% Gotrej Industries Ltd. NCD Md (28/09/28) (Step Up 0.19 5.70% Kotak Mahindra Prime Ltd NCD (MD 19/07/2024) 0.18 8.33% Power Grid Corporation Of India Ltd NCD 0.20 MD 26/04/2025) 0.17 8.33% Barue Electrification Corp. Ltd. NCD 0.18 MD 26/04/2024) 0.18 KMD 26/04/2024) 0.18 8.09% LIC Housing Finance Ltd NCD (MD 15/07/2028) [C] 0.17 8.10% NHPC Ltd NCD SR-T-STRRP K (MD 14/07/2029) 0.17 8.14% Nuclear Power Grid Corporation NCI (MD 15/01/2026) 0.17		0.25
7.05% Embassy-Reit NCD Md (18/10/2026) 0.25 6.70% Can Fin Homes Ltd. NCD MD (25/02/2025) 0.24 7.15% Bajaj Finance Limited NCD (MD 02/12/2031) 0.24 8.25%Rural Electrification Co.Ltd GOI Serviced 0.24 8.09% The Ramco Cements Ltd NCD Series H 0.24 MD 24/03/2030 0.24 8.40% Idfc First Bank Tier 2(Call 27/06/28) 0.24 8.45% Axis Bank NCD (MD 05/12/2024) 0.22 7.78% (Step Up) HDFC Bank NCD (MD 27/03/2027) 0.22 10.90% AU Small Finance Bank Limited NCD 0.21 0.93% Power Grid Corporation Of India Ltd NCD 0.20 MD 20/05/2025) 0.21 7.58% Godrej Industries Ltd. NCD Md (28/09/28) (Step Up 0.19 5.70% Kotak Mahindra Prime Ltd NCD (MD 19/07/2024) 0.18 MD 26/04/2024) 8.80% LIC Housing Finance Ltd NCD (MD 25/01/2029) 0.17 8.70% Power Grid Corporation NCD (MD 15/07/2028) [C] 0.17 8.70% NHPC Ltd NCD SR-T-STRRP J (MD 14/07/2028) 0.17 8.50% NHPC Ltd NCD SR-T-STRRP J (MD 14/07/2028) 0.17 8.50% NHPC Ltd NCD SR-T-STRRP J (MD 14/07/2028) 0.17 8.50% NHPC Ltd NCD SR-T-STRRP J (MD 14/07/2027) 0.17 <td>5.08% HDB Financial Services Ltd NCD (MD 28/11/2023)</td> <td>0.25</td>	5.08% HDB Financial Services Ltd NCD (MD 28/11/2023)	0.25
6.70% Can Fin Homes Ltd. NCD MD (25/02/2025) 0.24 7.15% Bajaj Finance Limited NCD (MD 02/12/2031) 0.24 8.25%Rural Electrification Co.Ltd GOI Serviced 0.24 6.90% The Ramco Cements Ltd NCD Series H 0.24 8.40% Idfc First Bank Tier 2 (Call 27/06/28) 0.24 8.40% Idfc First Bank NCD (MD 05/12/2024) 0.22 7.78% (Step Up) HDFC Bank NCD (MD 27/03/2027) 0.22 10.90% AU Small Finance Bank Limited NCD 0.21 8.93% Power Grid Corporation Of India Ltd NCD 0.20 7.58% Godrej Industries Ltd. NCD Md (28/09/28) (Step Up 0.19 5.70% Kotak Mahindra Prime Ltd NCD (MD 19/07/2024) 0.18 8.03% Lice Housing Finance Ltd NCD (MD 25/01/2029) 0.17 8.12% Export Import Bank Of India NCD (MD 25/04/2031) 0.17 8.12% Export Import Bank Of India NCD (MD 15/07/2028) 0.17 8.10% LIC Housing Finance Ltd NCD (MD 14/07/2028) 0.17 8.10% NHCP Ltd NCD SR-T-STRRP J (MD 14/07/2028) 0.17 8.10% NHCP tud NCD SR-T-STRRP J (MD 14/07/2028) 0.17 8.10% NHCP tud NCD SR-T-STRRP J (MD 11/06/2027) 0.16 7.44% Power Grid Corporation Of India Ltd NCD 0.17 8.10% NHCP tud	7.05% Embassy-Reit NCD Md (18/10/2026)	0.25
7.15% Bajaj Finance Limited NCD (MD 02/12/2031) 0.24 8.25%Rural Electrification Co.Ltd GOI Serviced 0.24 (MD 26/03/2030) 0.24 6.90% The Ramco Cements Ltd NCD Series H 0.24 MD 24/03/2027) 0.24 8.40% Idfc First Bank Tier 2(Call 27/06/28) 0.22 7.78% (Step Up) HDFC Bank NCD (MD 27/03/2027) 0.22 10.90% AU Small Finance Bank Limited NCD 0.21 MD 30/05/2025) 0.21 8.93% Power Grid Corporation Of India Ltd NCD 0.20 VMD 20/10/2025 0.20 7.58% Godrej Industries Ltd. NCD Md (28/09/28) (Step Up 0.19 5.70% Kotak Mahindra Prime Ltd NCD (MD 19/07/2024) 0.18 8.23% Rural Electrification Corpn. Ltd. NCD 0.18 MD 26/04/2024) 0.17 8.12% Export Import Bank Of India NCD (MD 25/01/2029) 0.17 8.12% Export Import Bank Of India NCD (MD 15/07/2028) [C] 0.17 8.12% Export Import Bank Of India Ltd NCD 0.17 8.50% NHPC Ltd NCD SR-T-STRRP J (MD 14/07/2028) 0.17 8.50% NHPC Ltd NCD SR-T-STRRP J (MD 14/07/2028) 0.17 8.51% NABARD NCD (MD 19/12/203) Series Ltif 3C 0.17		0.24
8.25%Rural Electrification Co.Ltd GOI Serviced 0.24 6.90% The Ramco Cements Ltd NCD Series H 0.24 8.40% Idfc First Bank Tier 2(Call 27/06/28) 0.24 8.40% Idfc First Bank Tier 2(Call 27/06/28) 0.24 8.85% Axis Bank NCD (MD 05/12/2024) 0.22 7.78% (Step Up) HDFC Bank NCD (MD 27/03/2027) 0.22 10.90% AU Small Finance Bank Limited NCD 0.20 (MD 30/05/2025) 0.21 8.93% Kiral Electrification Corpn. Itd. NCD 0.20 (MD 20/10/2025) 0.21 8.93% Rural Electrification Corpn. Ltd. NCD 0.18 8.23% Rural Electrification Corpn. Ltd. NCD 0.18 8.23% Rural Electrification Corpn. Ltd. NCD 0.18 8.23% Rural Electrification NCD (MD 25/01/2029) 0.17 8.12% Export Import Bank Of India NCD (MD 25/01/2029) 0.17 8.70% Power Grid Corporation NCD (MD 15/07/2028) [C] 0.17 8.70% NHPC Ltd NCD SR-T-STRRP K (MD 14/07/2028) 0.17 8.14% Nuclear Power Corpn Of India Ltd NCD 0.17 8.14% Nuclear Power Grid Corporation Of India Ltd NCD 0.17 8.14% Nuclear Power Grid Corporation NCD (MD 17/05/2027) 0.17 <td< td=""><td></td><td></td></td<>		
6.90% The Ramco Cements Ltd NCD Series H 0.24 8.40% (dfc First Bank Tier 2(Call 27/06/28) 0.24 8.85% Axis Bank NCD (MD 05/12/2024) 0.22 7.78% (Step Up) HDFC Bank NCD (MD 27/03/2027) 0.22 10.90% AU Small Finance Bank Limited NCD 0.21 8.93% Power Grid Corporation Of India Ltd NCD 0.20 VMD 20/10/2025 0.20 7.58% Godrej Industries Ltd. NCD Md (28/09/28) (Step Up 0.19 5.70% Kotak Mahindra Prime Ltd NCD (MD 19/07/2024) 0.18 8.23% Rural Electrification Corpn. Ltd. NCD 0.18 MD 23/01/2025) 0.18 8.0% LIC Housing Finance Ltd NCD (MD 25/01/2029) 0.17 8.12% Export Import Bank Of India NCD (MD 25/04/2031) 0.17 8.12% Export Import Bank Of India NCD (MD 15/07/2028) [C] 0.17 8.12% NMBARD NCD (MD 19/12/2033) Series Ltfi 3C 0.17 8.14% Nuclear Power Corpn Of India Ltd NCD 0.17 8.14% Nuclear Power Grid Corporation Of India Ltd NCD 0.17 8.14% Nuclear Power Grid Corporation NCD (MD 17/05/2027) 0.17 8.14% Nuclear Power Grid Corporation Of India Ltd NCD 0.17 8.14% Nuclear Power Grid Corporation NCD (MD 11/06/2027)	8.25%Rural Electrification Co.Ltd GOI Serviced	
8.40% Idfc First Bank Tier 2(Call 27/06/28) 0.24 (MD 27/06/2033) 0.22 7.78% (Step Up) HDFC Bank NCD (MD 27/03/2027) 0.22 (HDFC) 0.21 10.90% AU Small Finance Bank Limited NCD 0.21 8.85% Axis Bank NCD (MD 05/12/2024) 0.21 8.93% Power Grid Corporation Of India Ltd NCD 0.20 (MD 20/10/2025) 0.20 5.70% Kotak Mahindra Prime Ltd NCD (MD 19/07/2024) 0.18 8.23% Rural Electrification Corpn. Ltd. NCD 0.18 (MD 23/01/2025) 0.18 MD 26/04/2024) 0.18 8.00% LIC Housing Finance Ltd NCD (MD 25/01/2029) 0.17 8.12% Export Import Bank Of India NCD (MD 25/04/2031) 0.17 8.70% Power Grid Corporation NCD (MD 15/07/2028) [C] 0.17 8.50% NHPC Ltd NCD SR-T-STRRP K (MD 14/07/2028) 0.17 8.51% NABARD NCD (MD 19/12/2033) Series Lti 3C 0.17 8.32% Power Grid Corporation Of India Ltd NCD 0.17 8.32% Power Grid Corporation NCD (MD 17/05/2027) 0.17 8.51% NABARD NCD (MD 19/12/2033) Series Lti 3C 0.17 8.32% Power Grid Corporation NCD (MD 11/06/2027) 0.16 <	6.90% The Ramco Cements Ltd NCD Series H	0.24
8.85% Axis Bank NCD (MD 05/12/2024) 0.22 7.78% (Step Up) HDFC Bank NCD (MD 27/03/2027) 0.22 (HDFC) 0.21 0.90% AU Small Finance Bank Limited NCD 0.21 (MD 30/05/2025) 0.21 8.93% Power Grid Corporation Of India Ltd NCD 0.20 (MD 20/10/2025) 0.20 5.70% Kotak Mahindra Prime Ltd NCD (MD 19/07/2024) 0.18 8.23% Rural Electrification Corpn. Ltd. NCD 0.18 MD 26/04/2024) 0.18 8.80% LIC Housing Finance Ltd NCD (MD 25/01/2029) 0.17 8.10% Export Import Bank Of India NCD (MD 25/04/2031) 0.17 8.70% Power Grid Corporation NCD (MD 15/07/2028) [C] 0.17 8.70% Power Grid Corporation NCD (MD 14/07/2029) 0.17 8.50% NHPC Ltd NCD SR-T-STRRP J (MD 14/07/2028) 0.17 8.51% NABARD NCD (MD 19/12/2033) Series Ltif 3C 0.17 8.14% Nuclear Power Grid Corporation Of India Ltd 0.17 8.32% Power Grid Corporation Of India Ltd NCD 0.17 7.86% LIC Housing Finance Ltd. NCD (MD 17/05/2027) 0.16 6.8975% LIC Housing Finance Ltd. NCD (MD 17/05/2027) 0.16 6.890% Embassy-Reit NCD Md (07/09/2026)	8.40% Idfc First Bank Tier 2(Call 27/06/28)	0.24
7.78% (Step Up) HDFC Bank NCD (MD 27/03/2027) 0.22 10.90% AU Small Finance Bank Limited NCD 0.21 M0 30/05/2025) 0.21 8.93% Power Grid Corporation Of India Ltd NCD 0.20 (MD 20/10/2025) 0.19 5.70% Kotak Mahindra Prime Ltd NCD (MD 19/07/2024) 0.18 8.23% Rural Electrification Corpn. Ltd. NCD 0.18 8.23% Rural Electrification Corpn. Ltd. NCD 0.18 8.03% LIC Housing Finance Ltd NCD (MD 25/01/2029) 0.17 8.10% Export Import Bank Of India NCD (MD 25/04/2031) 0.17 s.70% Foxer Grid Corporation NCD (MD 15/07/2028) [C] 0.17 8.70% Power Grid Corporation NCD (MD 14/07/2029) 0.17 8.50% NHPC Ltd NCD SR-T-STRRP J (MD 14/07/2028) 0.17 8.50% NHPC Ltd NCD SR-T-STRRP J (MD 14/07/2028) 0.17 8.14% Nuclear Power Corp Of India Ltd 0.17 8.14% Nuclear Power Corpor Of India Ltd NCD 0.17 8.14% Nuclear Power Grid Corporation NCD (MD 17/05/2027) 0.17 8.32% Power Grid Corporation NCD (MD 19/08/2027) 0.16 6.80% Embassy-Reit NCD Md (07/09/2026) 0.16 6.80% Embassy-Reit NCD Md (07/09/2026) 0.16		0.22
10.90% AU Small Finance Bank Limited NCD 0.21 KMB 30/05/2025) 0.20 8.93% Power Grid Corporation Of India Ltd NCD 0.20 MD 20/10/2025 0.20 7.58% Godrej Industries Ltd. NCD Md (28/09/28) (Step Up 0.19 5.70% Kotak Mahindra Prime Ltd NCD (MD 19/07/2024) 0.18 8.23% Rural Electrification Corpn. Ltd. NCD 0.18 MD 23/01/2025) 0.17 8.10% Export Import Bank Of India NCD (MD 25/04/2031) 0.17 8.70% Power Grid Corporation NCD (MD 15/07/2028) [C] 0.17 8.70% Power Grid Corporation NCD (MD 14/07/2029) 0.17 8.50% NHPC Ltd NCD SR-T-STRRP K (MD 14/07/2028) 0.17 8.50% NHPC Ltd NCD SR-T-STRRP J (MD 14/07/2028) 0.17 8.14% Nuclear Power Corp Of India Ltd NCD 0.17 MD 25/03/2026) SR X 0.17 8.32% Power Grid Corporation Of India Ltd NCD 0.17 7.20% Power Grid Corporation NCD (MD 17/05/2027) 0.17 7.20% Power Finance Corpn. Ltd. NCD (MD 11/06/2027) 0.16 6.80% Ernbassy-Reit NCD Md (07/09/2026) 0.16 6.10% Power Finance Corpn. Ltd. NCD (MD 22/07/2030) 0.15 8.30% Rural Electrification	7.78% (Step Up) HDFC Bank NCD (MD 27/03/2027)	
8.93% Power Grid Corporation Of India Ltd NCD 0.20 (MD 20/10/2025 0.19 7.58% Godrej Industries Ltd. NCD Md (28/09/28) (Step Up 0.19 5.70% Kotak Mahindra Prime Ltd NCD (MD 19/07/2024) 0.18 8.23% Rural Electrification Corpn. Ltd. NCD 0.18 8.23% Rural Electrification Corpn. Ltd. NCD 0.18 8.05% LIC Housing Finance Ltd NCD (MD 25/01/2029) 0.17 8.12% Export Import Bank Of India NCD (MD 25/04/2031) 0.17 s.70% Forder Grid Corporation NCD (MD 15/07/2028) [C] 0.17 8.50% LIC Housing Finance Ltd NCD (MD 14/07/2029) 0.17 8.50% NHPC Ltd NCD SR-T-STRRP K (MD 14/07/2029) 0.17 8.50% NHPC Ltd NCD SR-T-STRRP J (MD 14/07/2028) 0.17 8.14% Nuclear Power Corp Of India Ltd 0.17 8.14% Nuclear Power Corp Of India Ltd NCD 0.17 MD 23/12/2025 0.17 8.32% Power Grid Corporation Of India Ltd NCD 0.17 MD 23/12/2025 0.17 7.86% LIC Housing Finance Ltd. NCD (MD 17/05/2027) 0.16 6.80% Embassy-Reit NCD Md (07/09/2026) 0.16 6.80% Embassy-Reit NCD Md (07/09/2026) 0.16 7.44% Power Finance	10.90% AU Small Finance Bank Limited NCD	0.21
7.58% Godrej Industries Ltd. NCD Md (28/09/28) (Step Up 0.19 5.70% Kotak Mahindra Prime Ltd NCD (MD 19/07/2024) 0.18 8.23% Rural Electrification Corpn. Ltd. NCD 0.18 MD 23/01/2025) 0.18 MD 26/04/2024) 0.18 8.80% LIC Housing Finance Ltd NCD (MD 25/01/2029) 0.17 8.12% Export Import Bank Of India NCD (MD 25/04/2031) 0.17 8.70% Power Grid Corporation NCD (MD 15/07/2028) [C] 0.17 8.50% NHPC Ltd NCD SR-T-STRRP K (MD 14/07/2029) 0.17 8.50% NHPC Ltd NCD SR-T-STRRP J (MD 14/07/2028) 0.17 8.51% NABARD NCD (MD 19/12/2033) Series Ltif 3C 0.17 8.14% Nuclear Power Corp Of India Ltd NCD 0.17 7.20% Power Grid Corporation Of India Ltd NCD 0.17 7.20% Power Grid Corporation NCD (MD 17/05/2027) 0.16 6.80% Ernbassy-Reit NCD Md (07/09/2026) 0.16 7.20% Power Finance Corpn. Ltd. NCD (MD 11/06/2027) 0.16 8.30% Rural Electrification Corpn. Ltd. NCD (MD 22/07/2030) 0.15 8.30% Rural Electrification Corpn. Ltd. NCD (MD 22/07/2030) 0.16 7.29% Power Finance Corpn. Ltd. NCD (MD 25/04/2026) [G] 0.13 8.13% Power Grid Corporation NCD (MD 25/04/2026) [G] 0.13	8.93% Power Grid Corporation Of India Ltd NCD	0.20
5.70% Kotak Mahindra Prime Ltd NCD (MD 19/07/2024) 0.18 8.23% Rural Electrification Corpn. Ltd. NCD 0.18 HDB Financial Services Ltd. Zcb(5.85%XIRR)NCD 0.18 MD 26/04/2024) 0.18 8.80% LIC Housing Finance Ltd NCD (MD 25/01/2029) 0.17 8.12% Export Import Bank Of India NCD (MD 25/04/2031) 0.17 S.70% Power Grid Corporation NCD (MD 15/07/2028) 0.17 8.50% NHPC Ltd NCD SR-T-STRRP K (MD 14/07/2029) 0.17 8.51% NABARD NCD (MD 19/12/2033) Series Ltif 3C 0.17 8.51% NABARD NCD (MD 19/12/2033) Series Ltif 3C 0.17 8.14% Nuclear Power Corpn Of India Ltd 0.17 8.32% Power Grid Corporation Of India Ltd NCD 0.17 (MD 25/03/2025) SR X 0.17 8.32% Power Grid Corporation Of India Ltd NCD 0.17 (MD 23/12/2025 0.17 7.20% Power Grid Corporation NCD (MD 17/05/2027) 0.16 6.8975% LIC Housing Finance Ltd. NCD (MD 11/06/2027) 0.16 6.14.07/03/26] 0.16 Call-07/03/26] 0.16 7.20% Power Finance Corpn. Ltd. NCD (MD 12/07/2030) 0.15 8.30% Rural Electrification Corpn. Ltd. NCD (MD 25/04/2026) [G] 0.13 8.13% Power G		<u>η</u> 10
8.23% Rural Electrification Corpn. Ltd. NCD 0.18 (MD 23/01/2025) 0.18 HDB Financial Services Ltd. Zcb(5.85%XIRR)NCD 0.18 MD 26/04/2024) 0.17 8.80% LIC Housing Finance Ltd NCD (MD 25/01/2029) 0.17 8.12% Export Import Bank Of India NCD (MD 25/04/2031) 0.17 SrT02 0.17 8.70% Power Grid Corporation NCD (MD 15/07/2028) [C] 0.17 8.50% NHPC Ltd NCD SR-T-STRRP K (MD 14/07/2029) 0.17 8.50% NHPC Ltd NCD SR-T-STRRP J (MD 14/07/2028) 0.17 8.51% NABARD NCD (MD 19/12/2033) Series Ltif 3C 0.17 8.14% Nuclear Power Corp Of India Ltd 0.17 MD 25/03/2026) SR X 0.17 8.32% Power Grid Corporation Of India Ltd NCD 0.17 MD 23/12/2025 0.17 7.86% LIC Housing Finance Ltd. NCD (MD 17/05/2027) 0.16 6.80% Embassy-Reit NCD Md (07/09/2026) 0.16 [Call-07/03/26] 0.16 7.39% Power Grid Corporation NCD (MD 11/06/2027) 0.16 8.30% Rural Electrification Corpn. Ltd. NCD (MD 11/06/2027) 0.16 7.95% Mindspace-Reit NCD Md (27/07/2027) 0.14 MD		
(MD 23/01/2025) (MD 26/04/2024) 0.18 1MD Financial Services Ltd. Zcb(5.85%XIRR)NCD (MD 26/04/2024) 8.80% LIC Housing Finance Ltd NCD (MD 25/01/2029) 0.17 8.12% Export Import Bank Of India NCD (MD 25/04/2031) Sr-T02 8.70% Power Grid Corporation NCD (MD 15/07/2028) [C] 0.17 8.50% NHPC Ltd NCD SR-T-STRRP K (MD 14/07/2029) 0.17 8.51% NABARD NCD (MD 19/12/2033) Series Ltif 3C 0.17 8.14% Nuclear Power Corp Of India Ltd (MD 25/03/2025) SR X 8.32% Power Grid Corporation Of India Ltd NCD (MD 23/01/2025) 7.86% LIC Housing Finance Ltd. NCD (MD 17/05/2027) 0.17 (MD 23/01/2025) 7.20% Power Grid Corporation NCD (MD 09/08/2027) 0.16 [Calt-07/03/26] 7.44% Power Finance Corpn. Ltd. NCD (MD 11/06/2027) 0.14 (MD 10/04/2025) 7.95% Mindspace-Reit NCD Md (27/07/2027) 0.14 (MD 10/04/2025) 7.95% Mindspace-Reit NCD Md (27/07/2027) 0.14 (MD 10/04/20		
(MD 26/04/2024) 0.17 8.80% LIC Housing Finance Ltd NCD (MD 25/01/2029) 0.17 8.12% Export Import Bank Of India NCD (MD 25/04/2031) 0.17 Sr.702 8.70% Power Grid Corporation NCD (MD 15/07/2028) [C] 0.17 8.50% NHPC Ltd NCD SR-T-STRRP K (MD 14/07/2029) 0.17 8.50% NHPC Ltd NCD SR-T-STRRP K (MD 14/07/2028) 0.17 8.15% NABRAD NCD (MD 19/12/2033) Series Ltif 3C 0.17 8.14% Nuclear Power Corp of India Ltd 0.17 8.32% Power Grid Corporation Of India Ltd NCD 0.17 8.32% Power Grid Corporation Of India Ltd NCD 0.17 7.86% LIC Housing Finance Ltd. NCD (MD 17/05/2027) 0.17 7.86% DE Housing Finance Ltd. NCD (MD 16/11/2023) 0.17 7.20% Power Grid Corporation NCD (MD 09/08/2027) 0.16 6.80% Embassy-Reit NCD Md (07/09/2026) 0.16 7.44% Power Finance Corpn. Ltd. NCD (MD 11/06/2027) 0.14 7.95% Mindspace-Reit NCD Md (27/07/2027) 0.14 8.55% HDFC Bank NCD (MD 27/03/2029)(HDFC) 0.13 8.13% Power Grid Corporation NCD (MD 25/04/2026) [G] 0.13 8.13% Power Grid Corporation NCD (MD 25/04/2025) 0.13 8.13% Power Grid Corpora		
8.12% Export Import Bank Of India NCD (MD 25/04/2031) 0.17 Sr-T02 0.17 8.70% Power Grid Corporation NCD (MD 15/07/2028) [C] 0.17 8.50% NHPC Ltd NCD SR-T-STRRP K (MD 14/07/2028) 0.17 8.51% NABARD NCD (MD 19/12/2033) Series Ltif 3C 0.17 8.51% NABARD NCD (MD 19/12/2033) Series Ltif 3C 0.17 8.14% Nuclear Power Corpn Of India Ltd 0.17 8.32% Power Grid Corporation Of India Ltd NCD 0.17 0.832% Power Grid Corporation Of India Ltd NCD 0.17 0.8975% LIC Housing Finance Ltd. NCD (MD 17/05/2027) 0.17 7.86% LIC Housing Finance Ltd NCD (MD 16/11/2023) 0.17 7.40% Power Grid Corporation NCD (MD 09/08/2027) 0.16 7.44% Power Finance Corpn. Ltd. NCD (MD 11/06/2027) 0.16 7.44% Power Finance Corpn. Ltd. NCD (MD 11/06/2027) 0.14 MD 10/04/2025) 0.13 8.30% Rural Electrification Corpn. Ltd. NCD (MD 22/07/2030) 0.15 8.33% Power Grid Corporation NCD (MD 25/04/2025) 0.13 8.13% Power Grid Corporation NCD (MD 25/04/2025) 0.13 8.13% Power Grid Corporation NCD (MD 25/04/2025) 0.12 8.49% L And T Infra Debt Fund Ltd NCD (MD 28/01/2025)		
8.70% Power Grid Corporation NCD (MD 15/07/2028) [C] 0.17 8.50% NHPC Ltd NCD SR-T-STRRP K (MD 14/07/2029) 0.17 8.50% NHPC Ltd NCD SR-T-STRRP J (MD 14/07/2028) 0.17 8.51% NABARD NCD (MD 19/12/2033) Series Ltf 3C 0.17 8.14% Nuclear Power Corp of India Ltd 0.17 8.32% Power Grid Corporation Of India Ltd NCD 0.17 8.32% Power Grid Corporation Of India Ltd NCD 0.17 8.32% Power Grid Corporation Of India Ltd NCD 0.17 7.86% LIC Housing Finance Ltd. NCD (MD 17/05/2027) 0.17 7.20% Power Grid Corporation NCD (MD 09/08/2027) 0.16 6.80% Ernbassy-Reit NCD Md (07/09/2026) 0.16 7.44% Power Finance Corpn. Ltd. NCD (MD 11/06/2027) 0.16 7.79% Power Finance Corpn. Ltd. NCD (MD 12/07/2030) 0.15 8.30% Rural Electrification Corpn. Ltd. NCD (MD 22/07/2030) 0.14 MD 10/04/2025) 0.13 7.95% Mindspace-Reit NCD Md (27/07/2027) 0.14 8.13% Power Grid Corporation NCD (MD 25/04/2026) [6] 0.13 8.13% Power Grid Corporation NCD (MD 25/04/2026) [6] 0.13 8.13% Power Grid Corporation NCD (MD 25/04/2026) [6] 0.12 8.13% Power Grid Corporation N	8.12% Export Import Bank Of India NCD (MD 25/04/2031)	
8.50% NHPC Ltd NCD SR-T-STRRP K (MD 14/07/2029) 0.17 8.50% NHPC Ltd NCD SR-T-STRRP J (MD 14/07/2028) 0.17 8.51% NABARD NCD (MD 19/12/2033) Series Ltif 3C 0.17 8.14% Nuclear Power Corpn Of India Ltd 0.17 8.32% Power Grid Corporation Of India Ltd NCD 0.17 8.32% Power Grid Corporation Of India Ltd NCD 0.17 (MD 25/03/2025) SR X 0.17 8.32% Power Grid Corporation Of India Ltd NCD 0.17 (MD 23/12/2025) 0.17 7.86% LIC Housing Finance Ltd. NCD (MD 17/05/2027) 0.17 6.8975% LIC Housing Finance Ltd. NCD (MD 16/11/2023) 0.17 7.20% Power Grid Corporation NCD (MD 09/08/2027) 0.16 6.80% Embassy-Reit NCD Md (07/09/2026) 0.16 [Call-07/03/26] 0.16 7.44% Power Finance Corpn. Ltd. NCD (MD 11/06/2027) 0.14 MD 10/04/2025) 0.14 7.95% Mindspace-Reit NCD Md (27/07/2027) 0.14 8.55% HDFC Bank NCD (MD 27/03/2029)(HDFC) 0.13 8.13% Power Grid Corporation NCD (MD 25/04/2026) [6] 0.13 8.13% Power Grid Corporation NCD (MD 25/04/2025) 0.12 8.49% LANT Infra Debt Fund Ltd NCD (MD 28/01/		0.17
8.51% NABARD NCD (MD 19/12/2033) Series Ltif 3C 0.17 8.14% Nuclear Power Corpn Of India Ltd 0.17 8.14% Nuclear Power Corpn Of India Ltd 0.17 8.32% Power Grid Corporation Of India Ltd NCD 0.17 8.32% Power Grid Corporation Of India Ltd NCD 0.17 6.8975% LIC Housing Finance Ltd. NCD (MD 17/05/2027) 0.17 7.86% LIC Housing Finance Ltd. NCD (MD 16/11/2023) 0.17 7.80% Dever Grid Corporation NCD (MD 09/08/2027) 0.16 6.80% Embassy-Reit NCD Md (07/09/2026) 0.16 [Call-07/03/26] 0.16 7.49% Power Finance Corpn. Ltd. NCD (MD 11/06/2027) 0.16 7.79% Power Finance Corpn. Ltd. NCD (MD 22/07/2030) 0.15 8.30% Rural Electrification Corpn. Ltd. NCD 0.14 (MD 10/04/2025) 0.14 7.95% Mindspace-Reit NCD Md (27/07/2027) 0.14 8.55% HDFC Bank NCD (MD 27/03/2029)(HDFC) 0.13 8.13% Power Grid Corporation NCD (MD 25/04/2026) [6] 0.13 8.13% Power Grid Corporation NCD (MD 28/01/2025) 0.12 8.49% L And T Infra Debt Fund Ltd NCD (MD 28/01/2025) 0.12 8.49% L And T Infra Debt Fund Ltd NCD (MD 28/01/2025) 0.12		0.17
8.14% Nuclear Power Corpn Of India Ltd 0.17 (MD 25/03/2026) SR X 0.17 8.32% Power Grid Corporation Of India Ltd NCD 0.17 (MD 23/12/2025) 0.17 7.86% LIC Housing Finance Ltd. NCD (MD 17/05/2027) 0.17 6.8975% LIC Housing Finance Ltd. NCD (MD 16/11/2023) 0.17 7.20% Power Grid Corporation NCD (MD 09/08/2027) 0.16 6.80% Embassy-Reit NCD Md (07/09/2026) 0.16 7.40% Power Finance Corpn. Ltd. NCD (MD 11/06/2027) 0.16 7.44% Power Finance Corpn. Ltd. NCD (MD 22/07/2030) 0.15 8.30% Rural Electrification Corpn. Ltd. NCD 0.14 MD 10/04/2025) 0.14 7.95% Mindspace-Reit NCD Md (27/07/2027) 0.13 8.55% HDFC Bank NCD (MD 27/03/2029)(HDFC) 0.13 8.13% Power Grid Corporation NCD (MD 25/04/2026) [6] 0.13 8.13% Power Grid Corporation NCD (MD 25/04/2025) 0.12 8.13% Power Grid Corporation NCD (MD 28/01/2025) 0.12 8.49%		0.17
(MD 25/03/2026) SR X 0.17 8.32% Power Grid Corporation Of India Ltd NCD 0.17 8.32% Power Grid Corporation Of India Ltd NCD 0.17 7.86% LIC Housing Finance Ltd. NCD (MD 17/05/2027) 0.17 7.86% LIC Housing Finance Ltd. NCD (MD 17/05/2027) 0.17 7.86% LIC Housing Finance Ltd. NCD (MD 16/11/2023) 0.17 7.20% Power Grid Corporation NCD (MD 09/08/2027) 0.16 6.8075% LIC Housing Finance Ltd. NCD (MD 11/06/2027) 0.16 7.44% Power Finance Corpn. Ltd. NCD (MD 11/06/2027) 0.16 7.44% Power Finance Corpn. Ltd. NCD (MD 22/07/2030) 0.15 8.30% Rural Electrification Corpn. Ltd. NCD 0.14 MD 10/04/2025) 0.14 7.95% Mindspace-Reit NCD Md (27/07/2027) 0.14 8.55% HDFC Bank NCD (MD 27/03/2029)(HDFC) 0.13 8.13% Power Grid Corporation NCD (MD 25/04/2026) [6] 0.13 8.13% Power Grid Corporation NCD (MD 25/04/2024) [E] 0.12 8.13% Power Grid Corporation NCD (MD 25/04/2024) [E] 0.12 8.13% Power Grid Corporation NCD (MD 23/03/2029) 0.11 8.13% Power Grid Corporation NCD (MD 23/03/2029) 0.12 6.90% Rural Electrification Corpn.Ltd.NCD(MD		0.17
8.32% Power Grid Corporation Of India Ltd NCD 0.17 (MD 23/12/2025 0.17 7.86% LIC Housing Finance Ltd. NCD (MD 17/05/2027) 0.17 6.8975% LIC Housing Finance Ltd. NCD (MD 16/11/2023) 0.17 7.20% Power Grid Corporation NCD (MD 09/08/2027) 0.16 6.8975% LIC Housing Finance Ltd NCD (MD 11/06/2027) 0.16 6.80% Embassy-Reit NCD Md (07/09/2026) 0.16 [Call-07/03/26] 0.16 7.49% Power Finance Corpn. Ltd. NCD (MD 11/06/2027) 0.16 7.79% Power Finance Corpn. Ltd. NCD (MD 22/07/2030) 0.15 8.30% Rural Electrification Corpn. Ltd. NCD (MD 22/07/2030) 0.14 MD 10/04/2025) 0.14 7.95% Mindspace-Reit NCD Md (27/07/2027) 0.14 8.55% HDFC Bank NCD (MD 27/03/2029)(HDFC) 0.13 8.13% Power Grid Corporation NCD (MD 25/04/2026) [6] 0.13 8.13% Power Grid Corporation NCD (MD 25/04/2026) [7] 0.12 8.49% L And T Infra Debt Fund Ltd NCD (MD 28/01/2025) 0.12 6.90% Rural Electrification Corpn.Ltd.NCD(MD 0.11 31/01/2031)204A 0.11 8.70% LL Housing Finance NCD (MD 23/03/2029) 0.11 8.40% HDFC Ban	(MD 25/03/2026) SR_X	0.17
7.86% LIC Housing Finance Ltd. NCD (MD 17/05/2027) 0.17 6.8975% LIC Housing Finance Ltd NCD (MD 16/11/2023) 0.17 7.20% Power Grid Corporation NCD (MD 09/08/2027) 0.16 6.80% Embassy-Reit NCD Md (07/09/2026) 0.16 [Call-07/03/26] 0.16 7.49% Power Finance Corpn. Ltd. NCD (MD 11/06/2027) 0.16 7.79% Power Finance Corpn. Ltd. NCD (MD 22/07/2030) 0.15 8.30% Rural Electrification Corpn. Ltd. NCD 0.14 (MD 10/04/2025) 0.14 7.95% Mindspace-Reit NCD Md (27/07/2027) 0.14 8.55% HDFC Bank NCD (MD 27/03/2029)(HDFC) 0.13 8.13% Power Grid Corporation NCD (MD 25/04/2026) [G] 0.13 8.13% Power Grid Corporation NCD (MD 25/04/2026) [G] 0.13 8.13% Power Grid Corporation NCD (MD 25/04/2025) 0.12 8.49% L And T Infra Debt Fund Ltd NCD (MD 28/01/2025) 0.12 7.85% LIC Housing Finance Ltd NCD (MD 18/08/2032) 0.12 8.70% Rural Electrification Corpn.Ltd.NCD(MD 0.11 8.70% Nuclear Power Corp Of India Ltd (B) 0.10 (MD 28/11/2026) Se 0.10 8.40% Muclear Power Corp Of India Ltd (B) 0.10 (MD 28/11/2026) Se 0.10 8	8.32% Power Grid Corporation Of India Ltd NCD	0.17
6.8975% LIC Housing Finance Ltd NCD (MD 16/11/2023) 0.17 7.20% Power Grid Corporation NCD (MD 09/08/2027) 0.16 6.80% Ernbassy-Reit NCD Md (07/09/2026) 0.16 7.44% Power Finance Corpn. Ltd. NCD (MD 11/06/2027) 0.16 7.44% Power Finance Corpn. Ltd. NCD (MD 22/07/2030) 0.15 8.30% Rural Electrification Corpn. Ltd. NCD (MD 22/07/2030) 0.14 7.95% Mindspace-Reit NCD Md (27/07/2027) 0.14 8.55% HDFC Bank NCD (MD 27/03/2029)(HDFC) 0.13 8.13% Power Grid Corporation NCD (MD 25/04/2026) [6] 0.13 8.13% Power Grid Corporation NCD (MD 25/04/2026) [7] 0.12 8.13% Power Grid Corporation NCD (MD 25/04/2025) 0.12 8.49% L And T Infra Debt Fund Ltd NCD (MD 28/01/2025) 0.12 8.49% L L Housing Finance Ltd NCD (MD 28/01/2025) 0.12 8.09% Rural Electrification Corpn.Ltd.NCD(MD 0.11 31/01/2031)204A 0.11 8.70% LIC Housing Finance NCD (MD 23/03/2029) 0.11 8.46% HDFC Bank NCD Md(15/06/2026)V115/07/2017 0.10 8.46% HDFC Bank NCD Md (18/05/2026) (Series P - 012) 0.10 8.45% HDFC Bank NCD Md (18/05/2026) (Series P - 012) 0.10		0.17
6.80% Embassy-Reit NCD Md (07/09/2026) 0.16 [Call-07/03/26] 0.16 7.44% Power Finance Corpn. Ltd. NCD (MD 11/06/2027) 0.16 7.79% Power Finance Corpn. Ltd. NCD (MD 22/07/2030) 0.15 8.30% Rural Electrification Corpn. Ltd. NCD 0.14 (MD 10/04/2025) 0.14 7.95% Mindspace-Reit NCD Md (27/07/2027) 0.14 8.55% HDFC Bank NCD (MD 27/03/2029)(HDFC) 0.13 5.45% NTPC Ltd NCD (MD 15/10/2025) 0.13 8.13% Power Grid Corporation NCD (MD 25/04/2026) [6] 0.13 8.13% Power Grid Corporation NCD (MD 25/04/2024) [E] 0.12 8.43% Power Grid Corporation NCD (MD 25/04/2024) [E] 0.12 8.49% LAnd T Infra Debt Fund Ltd NCD (MD 28/01/2025) 0.12 8.90% Rural Electrification Corpn.Ltd.NCD(MD 0.11 31/01/2031)204A 0.11 8.70% Nuclear Power Corp Of India Ltd (B) 0.10 (MD 28/11/2025) Se 0.10 8.46% HDFC Bank NCD Md (18/05/2026) (Series P - 012) 0.10 8.45% HDFC Bank NCD Md (18/05/2026) (Series P - 012) 0.10		
[Call-07/03/26] U.16 7.44% Power Finance Corpn. Ltd. NCD (MD 11/06/2027) 0.16 7.79% Power Finance Corpn. Ltd. NCD (MD 22/07/2030) 0.15 8.30% Rural Electrification Corpn. Ltd. NCD 0.14 (MD 10/04/2025) 0.14 7.95% Mindspace-Reit NCD Md (27/07/2027) 0.14 8.55% HDFC Bank NCD (MD 27/03/2029)(HDFC) 0.13 5.45% NTPC Ltd NCD (MD 15/10/2025) 0.13 8.13% Power Grid Corporation NCD (MD 25/04/2026) [G] 0.13 8.13% Power Grid Corporation NCD (MD 25/04/2025) [F] 0.13 8.13% Power Grid Corporation NCD (MD 25/04/2025) [F] 0.12 8.49% L And T Infra Debt Fund Ltd NCD (MD 28/01/2025) 0.12 7.85% LIC Housing Finance Ltd NCD (MD 18/08/2032) 0.12 7.09% Rural Electrification Corpn.Ltd.NCD(MD 0.11 31/01/2011/2041 0.11 8.70% Nuclear Power Corp Of India Ltd (B) 0.10 (MD 28/11/2026) Se 0.10 8.45% HDFC Bank NCD Md (18/05/2026) (Series P - 012) 0.10 % A45% HDFC Bank NCD Md (18/05/2026) (Series P - 012) 0.10 % A45% HDFC Mank NCD Md (18/05/2026) (Series P - 012) 0.10 % A45% HDFC Mank NC		0.16
7.44% Power Finance Corpn. Ltd. NCD (MD 11/06/2027) 0.16 7.79% Power Finance Corpn. Ltd. NCD (MD 22/07/2030) 0.15 8.30% Rural Electrification Corpn. Ltd. NCD 0.14 (MD 10/04/2025) 0.14 7.95% Mindspace-Reit NCD Md (27/07/2027) 0.14 8.55% HDFC Bank NCD (MD 27/03/2029)(HDFC) 0.13 5.45% NTPC Ltd NCD (MD 15/10/2025) 0.13 8.13% Power Grid Corporation NCD (MD 25/04/2026) [6] 0.13 8.13% Power Grid Corporation NCD (MD 25/04/2026) [F] 0.12 8.49% L And T Infra Debt Fund Ltd NCD (MD 28/01/2025) 0.12 7.85% LIC Housing Finance Ltd NCD (MD 18/08/2032) 0.12 7.90% Rural Electrification Corpn.Ltd.NCD(MD 0.11 31/01/2031)204A 0.11 8.40% Nuclear Power Corp Of India Ltd (B) 0.10 (MD 28/11/2026) Se 8.46% HDFC Bank NCD Md (15/06/2026) V15/07/2017 0.10 8.45% HDFC Bank NCD Md (18/05/2026) (Series P - 012) 0.10 0.10 WLD 28/1 NCD (MD 27/12/2027) 0.09 0.10		0.16
8.30% Rural Electrification Corpn. Ltd. NCD 0.14 (MD 10/04/2025) 0.14 7.95% Mindspace-Reit NCD Md (27/07/2027) 0.14 8.55% HDFC Bank NCD (MD 27/03/2029)(HDFC) 0.13 5.45% NTPC Ltd NCD (MD 15/10/2025) 0.13 8.13% Power Grid Corporation NCD (MD 25/04/2026) [6] 0.13 8.13% Power Grid Corporation NCD (MD 25/04/2024) [F] 0.12 8.49% L And T Infra Debt Fund Ltd NCD (MD 28/01/2025) 0.12 7.85% LLC Housing Finance Ltd NCD (MD 28/01/2025) 0.12 6.90% Rural Electrification Corpn.td.NCD (MD 23/03/2029) 0.11 31/01/2031)204A 0.11 8.40% HDFC Bank NCD Md(15/06/2026)Put15/07/2017 0.10 8.46% HDFC Bank NCD Md(15/06/2026)Put15/07/2017 0.10 8.45% HDFC Bank NCD Md (18/05/2026) (Series P - 012) 0.10 7.92% ABFL NCD (MD 27/12/2027) 0.09		0.16
(MD 10/04/2025) U.14 7.95% Mindspace-Reit NCD Md (27/07/2027) 0.14 8.55% HDFC Bank NCD (MD 27/03/2029)(HDFC) 0.13 5.45% NTPC Ltd NCD (MD 15/10/2025) 0.13 8.13% Power Grid Corporation NCD (MD 25/04/2026) [6] 0.13 8.13% Power Grid Corporation NCD (MD 25/04/2025) [F] 0.13 8.13% Power Grid Corporation NCD (MD 25/04/2025) [F] 0.13 8.13% Power Grid Corporation NCD (MD 25/04/2024) [E] 0.12 8.49% L And T Infra Debt Fund Ltd NCD (MD 28/01/2025) 0.12 7.85% LIC Housing Finance Ltd NCD (MD 18/08/2032) 0.12 6.90% Rural Electrification Corpn.Ltd.NCD(MD 0.11 31/01/2031)204A 0.10 8.40% Nuclear Power Corp Of India Ltd (B) 0.10 (MD 28/11/2026) Se 8.45% HDFC Bank NCD Md(15/06/2026)Put15/07/2017 0.10 R 45% HDFC Bank. NCD Md (18/05/2026) (Series P - 012) 0.10 0.10 (HDFC) 0.10 0.712/2027) 0.09		0.15
7.95% Mindspace-Reit NCD Md (27/07/2027) 0.14 8.55% HDFC Bank NCD (MD 27/03/2029)(HDFC) 0.13 5.45% NTPC Ltd NCD (MD 15/10/2025) 0.13 8.13% Power Grid Corporation NCD (MD 25/04/2026) [G] 0.13 8.13% Power Grid Corporation NCD (MD 25/04/2026) [F] 0.13 8.13% Power Grid Corporation NCD (MD 25/04/2025) [F] 0.13 8.13% Power Grid Corporation NCD (MD 25/04/2024) [E] 0.12 8.49% L And T Infra Debt Fund Ltd NCD (MD 28/01/2025) 0.12 7.85% LIC Housing Finance Ltd NCD (MD 18/08/2032) 0.12 6.90% Rural Electrification Corpn.Ltd.NCD(MD 0.11 31/01/2031)204A 0.11 8.40% Nuclear Power Corp Of India Ltd (B) 0.10 (MD 28/11/2026) Se 8.46% HDFC Bank NCD Md(15/06/2026)Put15/07/2017 0.10 SR 4-56 HDFC Bank. NCD Md (18/05/2026) (Series P - 012) 0.10 0.10 (HDFC) 0.10 0.10 0.10 7.92% ABFL NCD (MD 27/12/2027) 0.09 0.09		0.14
5.45% NTPC Ltd NCD (MD 15/10/2025) 0.13 8.13% Power Grid Corporation NCD (MD 25/04/2026) [G] 0.13 8.13% Power Grid Corporation NCD (MD 25/04/2025) [F] 0.13 8.13% Power Grid Corporation NCD (MD 25/04/2025) [F] 0.13 8.13% Power Grid Corporation NCD (MD 25/04/2024) [E] 0.12 8.49% L And T Infra Debt Fund Ltd NCD (MD 28/01/2025) 0.12 7.85% LIC Housing Finance Ltd NCD (MD 18/08/2032) 0.12 6.90% Rural Electrification Corpn.Ltd.NCD(MD 0.11 31/01/2031)204A 0.11 8.40% Nuclear Power Corp Of India Ltd (B) 0.10 (MD 28/11/2026) Se 0.10 8.45% HDFC Bank NCD Md (18/05/2026) (Series P - 012) 0.10 (HDFC) 0.10 7.92% ABFL NCD (MD 27/12/2027) 0.09	7.95% Mindspace-Reit NCD Md (27/07/2027)	0.14
8.13% Power Grid Corporation NCD (MD 25/04/2026) [G] 0.13 8.13% Power Grid Corporation NCD (MD 25/04/2025) [F] 0.13 8.13% Power Grid Corporation NCD (MD 25/04/2025) [F] 0.13 8.13% Power Grid Corporation NCD (MD 25/04/2024) [E] 0.12 8.49% L And T Infra Debt Fund Ltd NCD (MD 28/01/2025) 0.12 7.85% LIC Housing Finance Ltd NCD (MD 18/08/2032) 0.12 6.90% Rural Electrification Corpn.Ltd.NCD(MD 0.11 31/01/2031)204A 0.11 8.70% Nuclear Power Corp Of India Ltd (B) 0.10 (MD 28/11/2026) Se 0.10 8.46% HDFC Bank NCD Md(15/06/2026)(Series P - 012) 0.10 (HDFC) 0.10 7.92% ABFL NCD (MD 27/12/2027) 0.09	8.55% HDFC Bank NCD (MD 27/03/2029)(HDFC)	0.13
8.13% Power Grid Corporation NCD (MD 25/04/2025) [F] 0.13 8.13% Power Grid Corporation NCD (MD 25/04/2024) [E] 0.12 8.49% L And T Infra Debt Fund Ltd NCD (MD 28/01/2025) 0.12 7.85% LIC Housing Finance Ltd NCD (MD 18/08/2032) 0.12 6.90% Rural Electrification Corpn.Ltd.NCD(MD 0.11 31/01/2031)204A 0.11 8.70% LIC Housing Finance NCD (MD 23/03/2029) 0.11 8.40% Nuclear Power Corp Of India Ltd (B) 0.10 MM 28/11/2026) Se 0.10 8.45% HDFC Bank NCD Md(15/06/2026)Put15/07/2017 0.10 8.45% HDFC Bank. NCD Md (18/05/2026) (Series P - 012) 0.10 7.92% ABFL NCD (MD 27/12/2027) 0.09	5.45% NTPC Ltd NCD (MD 15/10/2025)	0.13
8.13% Power Grid Corporation NCD (MD 25/04/2024) [E] 0.12 8.49% L And T Infra Debt Fund Ltd NCD (MD 28/01/2025) 0.12 8.49% L And T Infra Debt Fund Ltd NCD (MD 28/01/2025) 0.12 6.90% Rural Electrification Corpn.Ltd.NCD (MD 18/08/2032) 0.12 6.90% Rural Electrification Corpn.Ltd.NCD (MD 13/08/2032) 0.11 3.1/01/2031)204A 0.11 8.70% LIC Housing Finance NCD (MD 23/03/2029) 0.11 8.40% Nuclear Power Corp Of India Ltd (B) 0.10 (MD 28/11/2026) Se 0.10 8.46% HDFC Bank NCD Md(15/06/2026)Put15/07/2017 0.10 SR P-16(HDFC) 0.10 7.92% ABFL NCD (MD 27/12/2027) 0.09		
8.49% L And T Infra Debt Fund Ltd NCD (MD 28/01/2025) 0.12 7.85% LIC Housing Finance Ltd NCD (MD 18/08/2032) 0.12 6.90% Rural Electrification Corpn.Ltd.NCD(MD 18/08/2032) 0.11 31/01/2031)204A 0.11 8.70% LIC Housing Finance NCD (MD 23/03/2029) 0.11 8.40% Nuclear Power Corp Of India Ltd (B) 0.10 MD 28/11/2026) Se 8.46% HDFC Bank NCD Md(15/06/2026)Put15/07/2017 SR P-16(HDFC) 0.10 8.45% HDFC Bank. NCD Md (18/05/2026) (Series P - 012) 0.10 7.92% ABFL NCD (MD 27/12/2027) 0.09		
7.85% LIC Housing Finance Ltd NCD (MD 18/08/2032) 0.12 6.90% Rural Electrification Corpn.Ltd.NCD(MD 0.11 31/01/2031)204A 0.11 8.70% LIC Housing Finance NCD (MD 23/03/2029) 0.11 8.40% Nuclear Power Corp Of India Ltd (B) 0.10 (MD 28/11/2026) Se 0.10 8.46% HDFC Bank NCD Md(15/06/2026)Put15/07/2017 0.10 S.45% HDFC Bank. NCD Md (18/05/2026) (Series P - 012) 0.10 (HDFC) 7.92% ABFL NCD (MD 27/12/2027) 0.09		
6.90% Rural Electrification Corpn.Ltd.NCD(MD 0.11 31/01/2031)204A 0.11 8.70% LIC Housing Finance NCD (MD 23/03/2029) 0.11 8.40% Nuclear Power Corp Of India Ltd (B) 0.10 (MD 28/11/2026) Se 0.10 8.46% HDFC Bank NCD Md(15/06/2026)Put15/07/2017 0.10 S.45% HDFC Bank. NCD Md (18/05/2026) (Series P - 012) 0.10 (HDFC) 0.10 7.92% ABFL NCD (MD 27/12/2027) 0.09		
31/01/2031/2048 0.11 8.70% LIC Housing Finance NCD (MD 23/03/2029) 0.11 8.40% Nuclear Power Corp Of India Ltd (B) 0.10 (MD 28/11/2026) Se 0.10 8.40% Nuclear Power Corp Of India Ltd (B) 0.10 S.70% LIC Housing Finance NCD (MD 23/03/2029) 0.10 S.40% Nuclear Power Corp Of India Ltd (B) 0.10 S.40% NDFC Bank NCD Md(15/06/2026)Put15/07/2017 0.10 S.45% HDFC Bank. NCD Md (18/05/2026) (Series P - 012) 0.10 (HDFC) 0.10 7.92% ABFL NCD (MD 27/12/2027) 0.09	6.90% Rural Electrification Corpn.Ltd.NCD(MD	
8.40% Nuclear Power Corp Of India Ltd (B) 0.10 (MD 28/11/2026) Se 0.10 8.46% HDFC Bank NCD Md(15/06/2026)Put15/07/2017 0.10 SR P-16(HDFC) 0.10 8.45% HDFC Bank. NCD Md (18/05/2026) (Series P - 012) 0.10 (HDFC) 0.10 7.92% ABFL NCD (MD 27/12/2027) 0.09		
(MD 28/11/2026) 5e 8.46% HDFC Bank NCD Md(15/06/2026)Put15/07/2017 0.10 SR P-16(H0FC) 8.45% HDFC Bank. NCD Md (18/05/2026) (Series P - 012) (HDFC) 7.92% ABFL NCD (MD 27/12/2027)	8.40% Nuclear Power Corp Of India Ltd (B)	
SR F-16(HDFC) 0.10 8.45% HDFC Bank. NCD Md (18/05/2026) (Series P - 012) 0.10 (HDFC) 0.92% ABFL NCD (MD 27/12/2027) 0.09	8.46% HDFC Bank NCD Md(15/06/2026)Put15/07/2017	
(HDFL) 7.92% ABFL NCD (MD 27/12/2027) 0.09	8.45% HDFC Bank. NCD Md (18/05/2026) (Series P - 012)	
	(HDEC)	0.10
		0.00

9.75% Cholamandalam Invt And Fin Co Ltd NCD	0.09
(MD 23/08/2028) 8.85% Power Finance Corpn. Ltd. NCD (MD 25/05/2029)	0.09
9.50% Gruh Finance Ltd NCD (MD 30/10/28) F 016	0.09
8.67% Power Finance Corporation Ltd NCD Bs-	0.00
179(MD18/11/2028)	0.09
9.25% Power Grid Corporation Ltd NCD (MD 09/03/2027)	0.09
8.54% NHPC Ltd NCD (MD 26/11/2029) (SR S2)	0.09
8.37% Rural Electrification Corpn. Ltd. NCD	0.09
(MD 07/12/2028) 8.32% Power Grid Corporation Of India Ltd NCD	
(MD 23/12/2030)	0.09
8.54% NHPC Ltd NCD (MD 26/11/2028) (SR S2)	0.09
8.55% Rural Electrification Corpn.Ltd.NCD	0.00
(MD 09/08/2028)	0.09
8.40% IRFC NCD (MD 08/01/2029)	0.09
8.35% IRFC NCD (MD 13/03/2029)	0.09
8.54% NHPC Ltd NCD (MD 26/11/2027) (SR S2)	0.09
8.15% Power Grid Corporation NCD (MD 09/03/2030).	0.09
8.65% India Infradebt Ltd NCD (MD 21/03/2026) Series II	0.09
8.54% NHPC Ltd NCD (MD 26/11/2026) (SR S2)	0.08
8.50% NHPC Ltd NCD SR-T-STRRP H (MD 14/07/2026)	0.08
8.54% NHPC Ltd NCD (MD 26/11/2025) (SR S2)	0.08
9.39% Power Finance Corporation Ltd NCD	0.08
(MD 27/08/2024)	
9.34% HDFC Bank. NCD Md (28/08/2024)(HDFC)	0.08
9.70% HDB Fin.Ser.Ltd NCD T-Ii S-2014I/1/7Sub	0.00
(MD 20/06/2024)	0.08
9.30% India Infradebt Ltd NCD (MD 19/06/2024) Series I	0.08
8.54% NHPC Ltd NCD (MD 26/11/2024) (SR S2)	0.08
8.49% NHPC Ltd NCD (MD 26/11/2024) (SR S1)	0.08
8.60% Power Finance Corporation Ltd NCD (MD	0.08
07/08/2024) 7.02% Deven Crick Comparison NCD (ND 20/05/2027) [//]	0.00
7.93% Power Grid Corporation NCD (MD 20/05/2027) [K]	0.08
8.15% Power Grid Corporation NCD (MD 09/03/2025)	0.08
7.93% Power Grid Corporation NCD (MD 20/05/2026) [J]	0.08
7.93% Power Grid Corporation NCD (MD 20/05/2025) [I] 7.68% Power Finance Corporation Ltd (MD 15/07/2030)	0.08
Sr 201	0.08
8.54% NHPC Ltd NCD (MD 26/11/2023) (Sr S2)	0.08
8.49% NHPC Ltd NCD (MD 26/11/2023) (Sr S1)	0.08
7.93% Power Grid Corporation NCD (MD 20/05/2024) [H]	0.08
7.60% Axis Bank Ltd NCD (MD 20/10/2023)	0.08
7.25% Nuclear Power Corpn Of India Ltd	
(MD 15/12/2028) SR_X	0.08
7.25% Nuclear Power Corpn Of India Ltd	0.08
(MD 15/12/2027) SR_X	
7.41% Power Finance Corpn. Ltd. NCD (MD 25/02/2030)	0.08
7.25% Nuclear Power Corpn Of India Ltd	0.08
(MD 15/12/2029) SR_X 7.25% Nuclear Power Corpn Of India Ltd	
(MD 15/12/2030) SR X	0.08
7.25% Nuclear Power Corpn Of India Ltd	0.00
(MD 15/12/2031) SR_X	0.08
7.25% HDFC Bank NCD (MD 17/06/2030)(HDFC)	0.08
7.40% HDFC Bank NCD (MD 28/02/2030)(HDFC)	0.08
7.93% Power Grid Corporation NCD (MD 20/05/2028) [L]	0.08
8.50% LIC Housing Finance Ltd. NCD (MD 24/02/2025)	0.07
Put Optio	
6.48% Sundaram Finance Ltd. NCD (MD 15/05/2026) 6.59% Pachtriva Chom. & Eartilizars Ltd. NCD	0.07
6.59% Rashtriya Chem. & Fertilizers Ltd. NCD (MD 31/01/2025)	0.07
8.14% Nuclear Power Corpn Of India Ltd	0.07
(MD 25/03/2027) SR_XX	0.07
7.77% HDFC Bank. NCD Aa-008 Md (28/06/2027)(HDFC)	0.07
7.60% Grasim Industries Ltd. NCD (MD 04/06/2024)	0.07
7.53% Ultratech Cement Ltd NCD (MD 21/08/2026)	0.07
8.94% Power Finance Corporation Ltd (MD 25/03/2028)	0.06
8.45% Bajaj Finance Limited Sub Tier li NCD	0.05
(MD 29/09/2026)	0.00
9.37% Power Finance Corporation Ltd NCD	0.05
(MD 19/08/2024) 7.75% Power Finance Corpn. Ltd. NCD (MD 11/06/2030)	0.05
7.75% Power Finance Corpn. Ltd. NCD (MD 11/06/2030) 7.99% LIC Housing Finance Ltd.NCD (MD 12/07/2029)	
[Put120721]	0.05
8.40% Nuclear Power Corp Of India Ltd (E)	0.05
	0.05
(MD 28/11/2029) Se	0.07
	0.04
(MD 28/11/2029) Se	0.04
(MD 28/11/2029) Se 8.50% NHPC Ltd NCD SR-T-STRRP L (MD 14/07/2030) 8.13% Power Grid Corporation NCD (MD 25/04/2031) [L] 8.13% Power Grid Corporation NCD (MD 25/04/2030) [K]	
(MD 28/11/2029) Se 8.50% NHPC Ltd NCD SR-T-STRRP L (MD 14/07/2030) 8.13% Power Grid Corporation NCD (MD 25/04/2031) [L]	0.04

8.98% Power Finance Corpn Ltd NCD (MD 08/10/24) P	ut
(08/10/1	0.04
8.13% Power Grid Corporation NCD (MD 25/04/2027)	[H] 0.04
9.00 HDFC Bank NCD (MD 29/11/2028) Series U-	.11] 0.04
005(HDFC)	0.04
7.52% NHPC Ltd NCD Sr-V2 Strrp E (MD 06/06/2027)	0.04
Tata Ind Ltd. Zero Coupon (6.69% XIRR) NCD	0.04
(MD 16/01/2026)	0.04
	0.00
8.55% LIC Housing Finance Ltd. NCD (MD 14/08/2025)	0.03
7.85% Power Finance Corpn. Ltd. NCDpfc-Bs-177	0.03
(MD 03/04/2028)	
7.34% Power Finance Corpn. Ltd. NCD (MD 29/09/203	5) 0.03
8.93% Power Grid Corporation Of India Ltd NCD	0.03
(MD 20/10/2029	0.05
8.93% Power Grid Corporation Of India Ltd NCD	0.03
(MD 20/10/2028	0.03
9.45% Power Finance Corpn NCD (01/09/2026)	0.02
Series 77 B	0.03
8.93% Power Grid Corporation Of India Ltd NCD	0.02
(MD 20/10/2027)	0.03
8.93% Power Grid Corporation Of India Ltd NCD	0.02
(MD 20/10/2026)	0.03
8.93% Power Grid Corporation Of India Ltd NCD	0.02
(MD 20/10/2024)	0.03
8.93% Power Grid Corporation Of India Ltd NCD	0.02
(MD 20/10/2023)	0.02
5.75% Sundaram Finance Ltd. NCD (MD 07/05/2024)	0.02
8.00% HDFC Bank. NCD AA-009 MD (27/07/2032)(HDF	
9.24% LIC Housing Finance Ltd NCD (MD 30/09/2024)	
• • • •	
7.86 % Nexus Select Trust (MD 16.06.2026)	0.02
7.79% REC Limited NCD 2030 (MD 21/05/2030)	0.02
7.20% Power Finance Corpn. Ltd. NCD (MD 10/08/203	5) 0.02
7.20% Tower Thildlice Colph. Etd. NCD (MD 10/00/203.	5) 0.02
7.13% LIC Housing Finance Ltd NCD (MD 28/11/2031)	0.01
8.70% Power Finance Corporation Ltd. NCD	0.01
(MD 14/05/2025)	0.01
5.50% Britannia Bonus NCD (MD 03/06/2024)	0.002
8.49% NTPC Ltd Bonus NCD Part Redemption MD	
(25/03/2025) (FV)	0.002
6.43% Godrej Industries Ltd. NCD Md (26/04/24) (Step	Up 0.002
	, ob 0:005
Equity	29.86
HDFC Bank Limited	3.51
Reliance Industries Limited	2 3 3
Reliance Industries Limited	2.33
ICICI Bank Limited	2.06
ICICI Bank Limited Infosys Limited	2.06 1.51
ICICI Bank Limited	2.06
ICICI Bank Limited Infosys Limited	2.06 1.51
ICICI Bank Limited Infosys Limited ITC Limited	2.06 1.51 1.15
ICICI Bank Limited Infosys Limited ITC Limited Tata Consultancy Services Limited Larsen And Toubro Limited	2.06 1.51 1.15 1.05 0.99
ICICI Bank Limited Infosys Limited ITC Limited Tata Consultancy Services Limited Larsen And Toubro Limited Hindustan Unilever Limited	2.06 1.51 1.15 1.05 0.99 0.93
ICICI Bank Limited Infosys Limited ITC Limited Tata Consultancy Services Limited Larsen And Toubro Limited Hindustan Unilever Limited Axis Bank Limited	2.06 1.51 1.15 0.99 0.93 0.85
ICICI Bank Limited Infosys Limited ITC Limited Tata Consultancy Services Limited Larsen And Toubro Limited Hindustan Unilever Limited Axis Bank Limited Kotak Mahindra Bank Limited	2.06 1.51 1.15 0.99 0.93 0.85 0.72
ICICI Bank Limited Infosys Limited ITC Limited Tata Consultancy Services Limited Larsen And Toubro Limited Hindustan Unilever Limited Axis Bank Limited Kotak Mahindra Bank Limited Bharti Airtel Limited	2.06 1.51 1.15 0.99 0.93 0.85 0.72 0.69
ICICI Bank Limited Infosys Limited ITC Limited Tata Consultancy Services Limited Larsen And Toubro Limited Hindustan Unilever Limited Axis Bank Limited Kotak Mahindra Bank Limited	2.06 1.51 1.15 0.99 0.93 0.85 0.72
ICICI Bank Limited Infosys Limited ITC Limited Tata Consultancy Services Limited Larsen And Toubro Limited Hindustan Unilever Limited Axis Bank Limited Kotak Mahindra Bank Limited Bharti Airtel Limited	2.06 1.51 1.15 0.99 0.93 0.85 0.72 0.69
ICICI Bank Limited Infosys Limited ITC Limited Tata Consultancy Services Limited Larsen And Toubro Limited Hindustan Unilever Limited Axis Bank Limited Kotak Mahindra Bank Limited Bharti Airtel Limited State Bank Of India	2.06 1.51 1.15 0.99 0.93 0.85 0.72 0.69 0.67
ICICI Bank Limited Infosys Limited ITC Limited Tata Consultancy Services Limited Larsen And Toubro Limited Hindustan Unilever Limited Axis Bank Limited Kotak Mahindra Bank Limited Bharti Airtel Limited State Bank Of India Bajaj Finance Limited Bank Of Maharashtra	2.06 1.51 1.15 0.99 0.93 0.85 0.72 0.69 0.67 0.64 0.52
ICICI Bank Limited Infosys Limited ITC Limited Tata Consultancy Services Limited Larsen And Toubro Limited Hindustan Unilever Limited Axis Bank Limited Kotak Mahindra Bank Limited Bharti Airtel Limited State Bank Of India Bajaj Finance Limited Bank Of Maharashtra Mahindra And Mahindra Limited	2.06 1.51 1.15 0.99 0.93 0.85 0.72 0.69 0.67 0.64 0.52 0.43
ICICI Bank Limited Infosys Limited ITC Limited Tata Consultancy Services Limited Larsen And Toubro Limited Hindustan Unilever Limited Axis Bank Limited Kotak Mahindra Bank Limited Bharti Airtel Limited State Bank Of India Bajaj Finance Limited Bank Of Maharashtra Mahindra And Mahindra Limited	2.06 1.51 1.15 0.99 0.93 0.85 0.72 0.69 0.67 0.64 0.52 0.43
ICICI Bank Limited Infosys Limited ITC Limited Tata Consultancy Services Limited Larsen And Toubro Limited Hindustan Unilever Limited Axis Bank Limited Kotak Mahindra Bank Limited Bharti Airtel Limited State Bank Of India Bajaj Finance Limited Bank Of Maharashtra Mahindra And Mahindra Limited Maruti Suzuki India Limited HCL Technologies Limited	2.06 1.51 1.15 0.99 0.93 0.85 0.72 0.69 0.67 0.64 0.52 0.43 0.43 0.42
ICICI Bank Limited Infosys Limited ITC Limited Tata Consultancy Services Limited Larsen And Toubro Limited Hindustan Unilever Limited Axis Bank Limited Kotak Mahindra Bank Limited Bharti Airtel Limited State Bank Of India Bajaj Finance Limited Bank Of Maharashtra Mahindra And Mahindra Limited HCL Technologies Limited Titan Company Limited	2.06 1.51 1.15 1.05 0.93 0.93 0.85 0.72 0.69 0.67 0.64 0.52 0.43 0.43 0.42 0.41
ICICI Bank Limited Infosys Limited ITC Limited Tata Consultancy Services Limited Larsen And Toubro Limited Hindustan Unilever Limited Axis Bank Limited Kotak Mahindra Bank Limited Bharti Airtel Limited State Bank Of India Bajaj Finance Limited Bank Of Maharashtra Mahindra And Mahindra Limited Maruti Suzuki India Limited HCL Technologies Limited	2.06 1.51 1.15 0.99 0.93 0.85 0.72 0.69 0.67 0.64 0.52 0.43 0.43 0.42
ICICI Bank Limited Infosys Limited ITC Limited Tata Consultancy Services Limited Larsen And Toubro Limited Hindustan Unilever Limited Axis Bank Limited Kotak Mahindra Bank Limited Bharti Airtel Limited State Bank Of India Bajaj Finance Limited Bank Of Maharashtra Mahindra And Mahindra Limited HCL Technologies Limited Titan Company Limited	2.06 1.51 1.15 1.05 0.93 0.93 0.85 0.72 0.69 0.67 0.64 0.52 0.43 0.43 0.42 0.41
ICICI Bank Limited Infosys Limited ITC Limited Tata Consultancy Services Limited Larsen And Toubro Limited Hindustan Unilever Limited Axis Bank Limited Kotak Mahindra Bank Limited Bharti Airtel Limited Bharti Airtel Limited State Bank Of India Bajaj Finance Limited Bank Of Maharashtra Mahindra And Mahindra Limited Maruti Suzuki India Limited HCL Technologies Limited Titan Company Limited Sun Pharmaceuticals Industries Limited Asian Paints Limited	2.06 1.51 1.15 1.05 0.99 0.93 0.85 0.72 0.69 0.67 0.64 0.52 0.43 0.43 0.43 0.42 0.41 0.40 0.38
ICICI Bank Limited Infosys Limited ITC Limited Tata Consultancy Services Limited Larsen And Toubro Limited Hindustan Unilever Limited Axis Bank Limited Kotak Mahindra Bank Limited Bharti Airtel Limited Bharti Airtel Limited State Bank Of India Bajaj Finance Limited Bank Of Maharashtra Mahindra And Mahindra Limited Maruti Suzuki India Limited HCL Technologies Limited Titan Company Limited Sun Pharmaceuticals Industries Limited Asian Paints Limited	2.06 1.51 1.15 1.05 0.99 0.93 0.85 0.72 0.69 0.67 0.64 0.52 0.43 0.43 0.43 0.42 0.41 0.40 0.38 0.37
ICICI Bank Limited Infosys Limited ITC Limited Tata Consultancy Services Limited Larsen And Toubro Limited Hindustan Unilever Limited Axis Bank Limited Kotak Mahindra Bank Limited Bharti Airtel Limited State Bank Of India Bajaj Finance Limited Bank Of Maharashtra Mahindra And Mahindra Limited HCL Technologies Limited Stan Paints Limited NTPC Limited NTPC Limited	2.06 1.51 1.15 1.05 0.99 0.93 0.85 0.72 0.69 0.67 0.64 0.52 0.43 0.43 0.43 0.42 0.41 0.40 0.38 0.37 0.34
ICICI Bank Limited Infosys Limited ITC Limited ITC Limited ITC Limited ITC Limited Larsen And Toubro Limited Hindustan Unilever Limited Axis Bank Limited Kotak Mahindra Bank Limited Bharti Airtel Limited Bank Of India Bajaj Finance Limited Bank Of Maharashtra Mahindra And Mahindra Limited HCL Technologies Limited ITtan Company Limited Sun Pharmaceuticals Industries Limited Asian Paints Limited Ultratech Cement Limited Tata Motors Limited	2.06 1.51 1.15 0.99 0.93 0.85 0.72 0.69 0.67 0.64 0.52 0.43 0.43 0.43 0.42 0.41 0.40 0.38 0.37 0.34 0.34
ICICI Bank Limited Infosys Limited ITC Limited ITC Limited ITC Limited ITC Limited Itarsen And Toubro Limited Larsen And Toubro Limited Hindustan Unilever Limited Kotak Mahindra Bank Limited Bharti Airtel Limited State Bank Of India Bajaj Finance Limited Bank Of Maharashtra Mahindra And Mahindra Limited Maruti Suzuki India Limited HCL Technologies Limited Sun Pharmaceuticals Industries Limited Asia Paints Limited Ultratech Cement Limited Itata Motors Limited Netle India Limited	2.06 1.51 1.15 1.05 0.93 0.85 0.72 0.69 0.67 0.64 0.52 0.43 0.43 0.43 0.42 0.41 0.40 0.38 0.37 0.34 0.34 0.34 0.33
ICICI Bank Limited Infosys Limited ITC Limited ITC Limited ITC Limited ITC Limited Itarsen And Toubro Limited Larsen And Toubro Limited Hindustan Unilever Limited Kotak Mahindra Bank Limited Bharti Airtel Limited State Bank Of India Baja Finance Limited Bank Of Maharashtra Mahindra And Mahindra Limited HCL Technologies Limited Itata Company Limited Sun Pharmaceuticals Industries Limited Asian Paints Limited Ultratech Cement Limited NTPC Limited Nestle India Limited Nestle India Limited	2.06 1.51 1.15 1.05 0.93 0.85 0.72 0.69 0.67 0.64 0.52 0.43 0.43 0.43 0.42 0.41 0.40 0.38 0.37 0.34 0.34 0.34 0.34 0.33 0.30
ICICI Bank Limited Infosys Limited ITC Limited ITC Limited ITC Limited ITC Limited Itarsen And Toubro Limited Larsen And Toubro Limited Hindustan Unilever Limited Kotak Mahindra Bank Limited Bharti Airtel Limited State Bank Of India Bajaj Finance Limited Bank Of Maharashtra Mahindra And Mahindra Limited Maruti Suzuki India Limited HCL Technologies Limited Sun Pharmaceuticals Industries Limited Asia Paints Limited Ultratech Cement Limited Itata Motors Limited Netle India Limited	2.06 1.51 1.15 1.05 0.93 0.85 0.72 0.69 0.67 0.64 0.52 0.43 0.43 0.43 0.42 0.41 0.40 0.38 0.37 0.34 0.34 0.34 0.33
ICICI Bank Limited Infosys Limited ITC Limited Tata Consultancy Services Limited Larsen And Toubro Limited Hindustan Unilever Limited Axis Bank Limited Kotak Mahindra Bank Limited Bharti Airtel Limited State Bank Of India Bajaj Finance Limited Bank Of Maharashtra Mahindra And Mahindra Limited HCL Technologies Limited Titan Company Limited Sun Pharmaceuticals Industries Limited Asian Paints Limited Ultratech Cement Limited NTPC Limited Ultratech Cement Limited Nestle India Limited Nestle India Limited Power Grid Corporation Of India Limited	2.06 1.51 1.15 1.05 0.93 0.85 0.72 0.69 0.67 0.64 0.52 0.43 0.43 0.43 0.42 0.41 0.40 0.38 0.37 0.34 0.34 0.34 0.34 0.33 0.30
ICICI Bank Limited Infosys Limited ITC Limited Tata Consultancy Services Limited Larsen And Toubro Limited Hindustan Unilever Limited Axis Bank Limited Kotak Mahindra Bank Limited Bharti Airtel Limited State Bank Of India Bajaj Finance Limited Mahindra And Mahindra Limited Maruti Suzuki India Limited HCL Technologies Limited Titan Company Limited Sun Pharmaceuticals Industries Limited NTPC Limited Ultratech Cement Limited Tata Steel Limited Power Grid Corporation Of India Limited Bajaj Finserv Limited	2.06 1.51 1.15 1.05 0.93 0.85 0.72 0.69 0.67 0.64 0.52 0.43 0.43 0.43 0.43 0.43 0.42 0.41 0.40 0.38 0.37 0.34 0.33 0.30 0.29 0.28
ICICI Bank Limited Infosys Limited ITC Limited Tata Consultancy Services Limited Larsen And Toubro Limited Hindustan Unilever Limited Axis Bank Limited Kotak Mahindra Bank Limited Bharti Airtel Limited State Bank Of India Bajaj Finance Limited Bank Of Maharashtra Mahindra And Mahindra Limited HCL Technologies Limited Titan Company Limited Sun Pharmaceuticals Industries Limited Asian Paints Limited Ultratech Cement Limited Tata Steel Limited Power Grid Corporation Of India Limited Pajaj Finserv Limited IndusInd Bank Limited	2.06 1.51 1.15 1.05 0.93 0.85 0.72 0.69 0.67 0.64 0.52 0.43 0.43 0.43 0.43 0.43 0.42 0.41 0.40 0.38 0.37 0.34 0.33 0.30 0.29 0.28 0.28
ICICI Bank Limited Infosys Limited ITC Limited Tata Consultancy Services Limited Larsen And Toubro Limited Hindustan Unilever Limited Axis Bank Limited Kotak Mahindra Bank Limited Bharti Airtel Limited State Bank Of India Bajaj Finance Limited Maruti Suzuki India Limited HCL Technologies Limited Stane Dharmaceuticals Industries Limited Asian Paints Limited Ultratech Cement Limited Tata Motors Limited Power Grid Corporation Of India Limited Power Grid Corporation Of India Limited Bajaj Finserv Limited Corporation Of India Limited Bajak Limited Corporation Of India Limited Bajak Limited Astan Bank Limited Bajaj Finserv Limited GAIL (India) Limited	2.06 1.51 1.15 0.99 0.93 0.85 0.72 0.69 0.67 0.64 0.52 0.43 0.43 0.43 0.43 0.42 0.41 0.40 0.38 0.37 0.34 0.34 0.33 0.30 0.29 0.28 0.28 0.28 0.28
ICICI Bank Limited Infosys Limited ITC Limited Tata Consultancy Services Limited Larsen And Toubro Limited Hindustan Unilever Limited Axis Bank Limited Kotak Mahindra Bank Limited Bharti Airtel Limited State Bank Of India Bajaj Finance Limited Mahindra And Mahindra Limited Maruti Suzuki India Limited HCL Technologies Limited Sun Pharmaceuticals Industries Limited Asia Paints Limited Ultratech Cement Limited Vates Corporation Of India Limited Power Grid Corporation Of India Limited Bajaj Finserv Limited GAIL (India) Limited Hould Bank Limited	2.06 1.51 1.15 0.99 0.93 0.85 0.72 0.69 0.67 0.64 0.52 0.43 0.43 0.43 0.43 0.43 0.42 0.41 0.40 0.38 0.37 0.34 0.34 0.33 0.30 0.29 0.28 0.28 0.28
ICICI Bank Limited Infosys Limited ITC Limited Tata Consultancy Services Limited Larsen And Toubro Limited Hindustan Unilever Limited Axis Bank Limited Kotak Mahindra Bank Limited Bharti Airtel Limited State Bank Of India Baja Finance Limited Bank Of Maharashtra Mahindra And Mahindra Limited Maruti Suzuki India Limited HCL Technologies Limited Titan Company Limited Sun Pharmaceuticals Industries Limited Asia Paints Limited Ultratech Cement Limited Tata Motors Limited Power Grid Corporation Of India Limited Baja Finserv Limited IndusInd Bank Limited GALL (India) Limited Hindalco Industries Limited Oil And Natural Gas Corporation Limited	2.06 1.51 1.15 1.05 0.93 0.85 0.72 0.69 0.67 0.64 0.52 0.43 0.43 0.43 0.42 0.41 0.40 0.38 0.37 0.34 0.34 0.34 0.33 0.30 0.29 0.28 0.28 0.26 0.25 0.24
ICICI Bank Limited Infosys Limited ITC Limited Tata Consultancy Services Limited Larsen And Toubro Limited Hindustan Unilever Limited Axis Bank Limited Kotak Mahindra Bank Limited Bharti Airtel Limited State Bank Of India Bajaj Finance Limited Mahindra And Mahindra Limited Maruti Suzuki India Limited HCL Technologies Limited Sun Pharmaceuticals Industries Limited Asia Paints Limited Ultratech Cement Limited Vates Corporation Of India Limited Power Grid Corporation Of India Limited Bajaj Finserv Limited GAIL (India) Limited Hould Bank Limited	2.06 1.51 1.15 1.05 0.93 0.85 0.72 0.69 0.67 0.64 0.52 0.43 0.43 0.43 0.43 0.43 0.43 0.43 0.43 0.43 0.43 0.34 0.34 0.34 0.34 0.34 0.34 0.34 0.34 0.34 0.34 0.32 0.29 0.28 0.25 0.24 0.24
ICICI Bank Limited Infosys Limited ITC Limited Tata Consultancy Services Limited Larsen And Toubro Limited Hindustan Unilever Limited Axis Bank Limited Kotak Mahindra Bank Limited Bharti Airtel Limited State Bank Of India Baja Finance Limited Bank Of Maharashtra Mahindra And Mahindra Limited Maruti Suzuki India Limited HCL Technologies Limited Titan Company Limited Sun Pharmaceuticals Industries Limited Asia Paints Limited Ultratech Cement Limited Tata Motors Limited Power Grid Corporation Of India Limited Baja Finserv Limited IndusInd Bank Limited GALL (India) Limited Hindalco Industries Limited Oil And Natural Gas Corporation Limited	2.06 1.51 1.15 1.05 0.93 0.85 0.72 0.69 0.67 0.64 0.52 0.43 0.43 0.43 0.42 0.41 0.40 0.38 0.37 0.34 0.34 0.34 0.33 0.30 0.29 0.28 0.28 0.26 0.25 0.24
ICICI Bank Limited Infosys Limited ITC Limited Tata Consultancy Services Limited Larsen And Toubro Limited Hindustan Unilever Limited Axis Bank Limited Bharti Airtel Limited Bharti Airtel Limited Bank Of India Baja Finance Limited Bank Of Maharashtra Mahindra And Mahindra Limited Maruti Suzuki India Limited HCL Technologies Limited Stan Pharmaceuticals Industries Limited Asian Paints Limited Ultratech Cement Limited NTPC Limited Ultratech Cement Limited Power Grid Corporation Of India Limited Pata Steel Limited IndusInd Bank Limited IndusInd Bank Limited IndusInd Bank Limited GAIL (India) Limited Hindalco Industries Limited Oil And Natural Gas Corporation Limited Biocon Limited	2.06 1.51 1.15 1.05 0.93 0.85 0.72 0.69 0.67 0.64 0.52 0.43 0.43 0.43 0.43 0.43 0.43 0.43 0.43 0.43 0.43 0.34 0.34 0.34 0.34 0.34 0.34 0.34 0.34 0.34 0.34 0.32 0.29 0.28 0.25 0.24 0.24
ICICI Bank Limited Infosys Limited ITC Limited Tata Consultancy Services Limited Larsen And Toubro Limited Hindustan Unilever Limited Axis Bank Limited Kotak Mahindra Bank Limited Bharti Airtel Limited State Bank Of India Bajaj Finance Limited Bank Of Maharashtra Mahindra Limited HCL Technologies Limited HCL Technologies Limited NTPC Limited Ultratech Cement Limited NTPC Limited Ultratech Cement Limited Tata Steel Limited Power Grid Corporation Of India Limited Bajaj Finserv Limited IndusInd Bank Limited GAlL (India) Limited IndusInd Bank Limited Dil And Natural Gas Corporation Limited Biocon Limited Dil And Natural Gas Corporation Limited Biocon Limited Dil And Natural Gas Corporation Limited Dil And Natural Gas Corporation Limited Dil Limited FV 2 Tech Mahindra Limited	2.06 1.51 1.15 1.05 0.93 0.85 0.72 0.69 0.67 0.64 0.52 0.43 0.43 0.43 0.43 0.43 0.43 0.43 0.43 0.43 0.34 0.34 0.34 0.34 0.34 0.34 0.34 0.34 0.32 0.29 0.28 0.28 0.26 0.25 0.24 0.24 0.22 0.22
ICICI Bank Limited Infosys Limited ITC Limited Tata Consultancy Services Limited Larsen And Toubro Limited Hindustan Unilever Limited Axis Bank Limited Kotak Mahindra Bank Limited Bharti Airtel Limited State Bank Of India Bajaj Finance Limited Bank Of Maharashtra Mahindra And Mahindra Limited Maruti Suzuki India Limited HCL Technologies Limited Titan Company Limited Sun Pharmaceuticals Industries Limited Asian Paints Limited NTPC Limited Ultratech Cement Limited Tata Steel Limited Power Grid Corporation Of India Limited Bajaj Finserv Limited IndusInd Bank Limited GAIL (India) Limited Bidal Conductives Limited IndusInd Bank Limited GAIL (India) Limited Biocon Limited Biocon Limited Cipla Limited FV 2 Tech Mahindra Limited SBI Life Insurance Company Limited	2.06 1.51 1.05 0.99 0.93 0.85 0.72 0.69 0.67 0.64 0.52 0.43 0.43 0.43 0.43 0.43 0.42 0.41 0.40 0.38 0.37 0.34 0.34 0.33 0.30 0.29 0.28 0.28 0.28 0.25 0.24 0.22 0.22 0.22 0.21
ICICI Bank Limited Infosys Limited ITC Limited Tata Consultancy Services Limited Larsen And Toubro Limited Hindustan Unilever Limited Axis Bank Limited Kotak Mahindra Bank Limited Bharti Airtel Limited State Bank Of India Bajaj Finance Limited Mahindra And Mahindra Limited Maruti Suzuki India Limited HCL Technologies Limited Titan Company Limited Sun Pharmaceuticals Industries Limited Asian Paints Limited Ultratech Cement Limited Tata Steel Limited Power Grid Corporation Of India Limited Bajaj Finserv Limited IndusInd Bank Limited GAIL (India) Limited Hindalco Industries Limited Bajaj Finserv Limited Dil And Natural Gas Corporation Limited Biocon Limited Dil And Natural Gas Corporation Limited Biocon Limited SBI Life Insurance Company Limited Bajaj Auto Limited	2.06 1.51 1.15 1.05 0.93 0.85 0.72 0.69 0.67 0.64 0.52 0.43 0.43 0.43 0.43 0.43 0.42 0.41 0.40 0.38 0.37 0.34 0.33 0.30 0.29 0.28 0.28 0.28 0.22 0.22 0.22 0.22 0.22 0.22
ICICI Bank Limited Infosys Limited ITC Limited Tata Consultancy Services Limited Larsen And Toubro Limited Hindustan Unilever Limited Axis Bank Limited Kotak Mahindra Bank Limited Bharti Airtel Limited State Bank Of India Bajaj Finance Limited Bank Of Maharashtra Mahindra And Mahindra Limited Maruti Suzuki India Limited HCL Technologies Limited Titan Company Limited Sun Pharmaceuticals Industries Limited Asian Paints Limited Ultratech Cement Limited Tata Motors Limited Nestle India Limited Power Grid Corporation Of India Limited Bajaj Finserv Limited IndusInd Bank Limited GAIL (India) Limited Hindalco Industries Limited Oil And Natural Gas Corporation Limited Biocon Limited Oil And Natural Gas Corporation Limited Biocon Limited Bioler Insurance Company Limited Biotel Insurance Company Limited Biotel Insurance Company Limited Bioton Limited Dir Red	2.06 1.51 1.15 1.05 0.99 0.93 0.85 0.72 0.69 0.67 0.64 0.52 0.43 0.43 0.43 0.43 0.43 0.42 0.41 0.40 0.38 0.37 0.34 0.34 0.33 0.30 0.29 0.28 0.28 0.28 0.22 0.22 0.21 0.20 0.20
ICICI Bank Limited Infosys Limited ITC Limited Tata Consultancy Services Limited Larsen And Toubro Limited Hindustan Unilever Limited Axis Bank Limited Kotak Mahindra Bank Limited Bharti Airtel Limited State Bank Of India Bajaj Finance Limited Mahindra And Mahindra Limited Maruti Suzuki India Limited HCL Technologies Limited Titan Company Limited Sun Pharmaceuticals Industries Limited Asian Paints Limited Ultratech Cement Limited Tata Steel Limited Power Grid Corporation Of India Limited Bajaj Finserv Limited IndusInd Bank Limited GAIL (India) Limited Hindalco Industries Limited Bajaj Finserv Limited Dil And Natural Gas Corporation Limited Biocon Limited Dil And Natural Gas Corporation Limited Biocon Limited SBI Life Insurance Company Limited Bajaj Auto Limited	2.06 1.51 1.15 1.05 0.93 0.85 0.72 0.69 0.67 0.64 0.52 0.43 0.43 0.43 0.43 0.43 0.42 0.41 0.40 0.38 0.37 0.34 0.33 0.30 0.29 0.28 0.28 0.28 0.22 0.22 0.22 0.22 0.22 0.22
ICICI Bank Limited Infosys Limited ITC Limited Tata Consultancy Services Limited Larsen And Toubro Limited Hindustan Unilever Limited Axis Bank Limited Kotak Mahindra Bank Limited Bharti Airtel Limited State Bank Of India Bajaj Finance Limited Bank Of Maharashtra Mahindra And Mahindra Limited Maruti Suzuki India Limited HCL Technologies Limited Titan Company Limited Sun Pharmaceuticals Industries Limited Asian Paints Limited Ultratech Cement Limited Tata Motors Limited Nestle India Limited Power Grid Corporation Of India Limited Bajaj Finserv Limited IndusInd Bank Limited GAIL (India) Limited Hindalco Industries Limited Oil And Natural Gas Corporation Limited Biocon Limited Oil And Natural Gas Corporation Limited Biocon Limited Bioler Insurance Company Limited Biotel Insurance Company Limited Biotel Insurance Company Limited Bioton Limited Dir Red	2.06 1.51 1.15 1.05 0.99 0.93 0.85 0.72 0.69 0.67 0.64 0.52 0.43 0.43 0.43 0.43 0.43 0.42 0.41 0.40 0.38 0.37 0.34 0.34 0.33 0.30 0.29 0.28 0.28 0.28 0.22 0.22 0.21 0.20 0.20

Figures in percentage (%)

Winne Linited	0.10
Wipro Limited	0.18
Britannia Industries Limited	0.17
Tata Consumer Products Ltd Eicher Motors Limited	0.16
Trent I td	0.16
Coal India Limited	0.16
Cholamandalam Investment And Finance Company	
Limited	0.16
Tata Power Company Limited	0.15
Apollo Hospitals Enterprise Limited	0.15
Jio Financial Services Ltd	0.15
LTIMindtree Limited	0.15
Dabur India Limited	0.14
Bharat Electronics Limited	0.14
Updater Services Ltd	0.14
Karur Vysya Bank Limited	0.13
Godrej Consumer Products Limited	0.13
Shriram Transport Finance Company Limited	0.12
Avenue Supermarts Limited	0.12
Info Edge (India) Ltd	0.12
ICICI Lombard General Insurance Company Limited	0.11
Indian Oil Corporation Limited	0.11
Lupin Limited	0.11
Marico Limited	0.11
Siemens Limited	0.10
Bharat Forge Limited FV 2	0.10
Colgate Palmolive India Limited	0.10
UPL Limited	0.10
Ashok Leyland Limited FV 1	0.10
Bharat Petroleum Corporation Limited	0.09
Zee Entertainment Enterprises Limited	0.09
Page Industries Limited	0.09
DLF Limited	0.09
ICICI Prudential Life Insurance Company Limited	0.09
PI Industries Limited	0.09
Ambuja Cements Limited	0.09
Shree Cement Limited	0.09
ACC Limited	0.08
SBI Cards And Payments Services Limited	0.08
SBI Cards And Payments Services Limited Voltas Limited	0.08 0.08
SBI Cards And Payments Services Limited Voltas Limited Jubilant Foodworks Limited	0.08 0.08 0.07
SBI Cards And Payments Services Limited Voltas Limited Jubilant Foodworks Limited Crompton Greaves Consumer Electricals Limited	0.08 0.08 0.07 0.06
SBI Cards And Payments Services Limited Voltas Limited Jubilant Foodworks Limited	0.08 0.08 0.07
SBI Cards And Payments Services Limited Voltas Limited Jubilant Foodworks Limited Crompton Greaves Consumer Electricals Limited MMI, Deposits, CBLO & Others Trep-03 Oct 2023	0.08 0.08 0.07 0.06
SBI Cards And Payments Services Limited Voltas Limited Jubilant Foodworks Limited Crompton Greaves Consumer Electricals Limited MMI, Deposits, CBLO & Others Trep-03 Oct 2023 Pilani Investment & Industries Corp Ltd CP	0.08 0.08 0.07 0.06 6.04
SBI Cards And Payments Services Limited Voltas Limited Jubilant Foodworks Limited Crompton Greaves Consumer Electricals Limited MMI, Deposits, CBL0 & Others Trep-03 Oct 2023 Pilani Investment & Industries Corp Ltd CP (MD 21/12/2023)	0.08 0.07 0.06 6.04 2.97 0.69
SBI Cards And Payments Services Limited Voltas Limited Jubilant Foodworks Limited Crompton Greaves Consumer Electricals Limited MMI, Deposits, CBLO & Others Trep-03 Oct 2023 Pilani Investment & Industries Corp Ltd CP (MD 21/12/2023) 8.25% Karur Vysya Bank FD QTR Comp (MD 24/04/2024)	0.08 0.08 0.07 0.06 6.04 2.97
SBI Cards And Payments Services Limited Voltas Limited Jubilant Foodworks Limited Crompton Greaves Consumer Electricals Limited MMI, Deposits, CBLO & Others Trep-03 Oct 2023 Pilani Investment & Industries Corp. Ltd CP (MD 21/12/2023) 8.25% Karur Vysya Bank FD QTR Comp (MD 24/04/2024) 8.12% Ujjivan Small Finance Bank FD QTR Comp	0.08 0.07 0.06 6.04 2.97 0.69
SBI Cards And Payments Services Limited Voltas Limited Jubilant Foodworks Limited Crompton Greaves Consumer Electricals Limited MMI, Deposits, CBLO & Others Trep-03 Oct 2023 Pilani Investment & Industries Corp Ltd CP (MD 21/12/2023) 8.25% Karur Vysya Bank FD QTR Comp (MD 24/04/2024) 8.12% Ujiyan Small Finance Bank FD QTR Comp (MD 27/10/2023)	0.08 0.07 0.06 6.04 2.97 0.69 0.42 0.33
SBI Cards And Payments Services Limited Voltas Limited Jubilant Foodworks Limited Crompton Greaves Consumer Electricals Limited MMI, Deposits, CBLO & Others Trep-03 Oct 2023 Pilani Investment & Industries Corp Ltd CP (MD 21/12/2023) 8.25% Karur Vysya Bank FD QTR Comp (MD 24/04/2024) 8.12% Ujjivan Small Finance Bank FD QTR Comp (MD 27/10/2023) Cash & Cash Equivalent	0.08 0.07 0.06 6.04 2.97 0.69 0.42
SBI Cards And Payments Services Limited Voltas Limited Jubilant Foodworks Limited Crompton Greaves Consumer Electricals Limited MMI, Deposits, CBLO & Others Trep-03 Oct 2023 Pilani Investment & Industries Corp Ltd CP (MD 21/12/2023) 8.25% Karur Vysya Bank FD QTR Comp (MD 24/04/2024) 8.12% Ujiyan Small Finance Bank FD QTR Comp (MD 27/10/2023)	0.08 0.07 0.06 6.04 2.97 0.69 0.42 0.33
SBI Cards And Payments Services Limited Voltas Limited Jubilant Foodworks Limited Crompton Greaves Consumer Electricals Limited MMI, Deposits, CBLO & Others Trep-03 Oct 2023 Pilani Investment & Industries Corp Ltd CP (MD 21/12/2023) 8.25% Karur Vysya Bank FD QTR Comp (MD 24/04/2024) 8.12% Ujijvan Small Finance Bank FD QTR Comp (MD 27/10/2023) Cash & Cash Equivalent Creator Fund	0.08 0.07 0.06 6.04 2.97 0.69 0.42 0.33 1.64
SBI Cards And Payments Services Limited Voltas Limited Jubilant Foodworks Limited Crompton Greaves Consumer Electricals Limited MMI, Deposits, CBLO & Others Trep-03 Oct 2023 Pilani Investment & Industries Corp Ltd CP (MD 21/12/2023) 8.25% Karur Vysya Bank FD QTR Comp (MD 24/04/2024) 8.12% Ujjivan Small Finance Bank FD QTR Comp (MD 27/10/2023) Cash & Cash Equivalent Creator Fund Government Securities	0.08 0.07 0.06 6.04 2.97 0.69 0.42 0.33 1.64
SBI Cards And Payments Services Limited Voltas Limited Jubilant Foodworks Limited Crompton Greaves Consumer Electricals Limited MMI, Deposits, CBLO & Others Trep-03 Oct 2023 Pilani Investment & Industries Corp Ltd CP (MD 21/12/2023) 8.25% Karur Vysya Bank FD QTR Comp (MD 24/04/2024) 8.12% Ujijvan Small Finance Bank FD QTR Comp (MD 27/10/2023) Cash & Cash Equivalent Creator Fund	0.08 0.07 0.06 6.04 2.97 0.69 0.42 0.33 1.64
SBI Cards And Payments Services Limited Voltas Limited Jubilant Foodworks Limited Crompton Greaves Consumer Electricals Limited MMI, Deposits, CBLO & Others Trep-03 Oct 2023 Pilani Investment & Industries Corp Ltd CP (MD 21/12/2023) 8.25% Karur Vysya Bank FD QTR Comp (MD 24/04/2024) 8.12% Ujijvan Small Finance Bank FD QTR Comp (MD 27/10/2023) Cash & Cash Equivalent Creator Fund Government Securities 6.99% GOI 2051 (MD 15/12/2051) 7.26% GOI 2036 (MD 22/08/2032) 7.54% GOI 2036 (MD 23/05/2036)	0.08 0.07 0.06 6.04 2.97 0.69 0.42 0.33 1.64 25.47 5.17 3.87 3.296
SBI Cards And Payments Services Limited Voltas Limited Jubilant Foodworks Limited Crompton Greaves Consumer Electricals Limited MMI, Deposits, CBLO & Others Trep-03 Oct 2023 Pilani Investment & Industries Corp Ltd CP (MD 21/12/2023) 8.25% Karur Vysya Bank FD QTR Comp (MD 24/04/2024) 8.12% Ujjivan Small Finance Bank FD QTR Comp (MD 27/10/2023) Cash & Cash Equivalent Creator Fund Government Securities 6.99% GOI 2051 (MD 15/12/2051) 7.26% GOI 2032 (MD 22/08/2032) 7.54% GOI 2035 (MD 23/05/2036) 7.30% GOI 2053 (MD 19/06/2053)	0.08 0.07 0.06 6.04 2.97 0.69 0.42 0.33 1.64 25.47 5.17 3.87 2.96 2.85
SBI Cards And Payments Services Limited Voltas Limited Jubilant Foodworks Limited Crompton Greaves Consumer Electricals Limited MMI, Deposits, CBLO & Others Trep-03 Oct 2023 Pilani Investment & Industries Corp Ltd CP (MD 21/12/2023) 8.25% Karur Vysya Bank FD QTR Comp (MD 24/04/2024) 8.12% Ujjivan Small Finance Bank FD QTR Comp (MD 27/10/2023) Cash & Cash Equivalent Creator Fund Government Securities 6.99% 601 2051 (MD 15/12/2051) 7.54% 601 2032 (MD 22/08/2032) 7.54% 601 2035 (MD 19/06/2053) 7.38% 601 2027 (MD 20/06/2027)	0.08 0.07 0.06 6.04 2.97 0.69 0.42 0.33 1.64 25.47 5.17 3.87 2.96 2.85 2.63
SBI Cards And Payments Services Limited Voltas Limited Jubilant Foodworks Limited Crompton Greaves Consumer Electricals Limited MMI, Deposits, CBLO & Others Trep-03 Oct 2023 Pilani Investment & Industries Corp Ltd CP (MD 21/12/2023) 8.25% Karur Vysya Bank FD QTR Comp (MD 24/04/2024) 8.12% Ujjivan Small Finance Bank FD QTR Comp (MD 27/10/2023) Cash & Cash Equivalent Creator Fund Government Securities 6.99% GOI 2051 (MD 15/12/2051) 7.26% GOI 2032 (MD 22/08/2032) 7.54% GOI 2035 (MD 23/05/2036) 7.30% GOI 2053 (MD 19/06/2053)	0.08 0.07 0.06 6.04 2.97 0.69 0.42 0.33 1.64 25.47 5.17 3.87 2.96 2.85
SBI Cards And Payments Services Limited Voltas Limited Jubilant Foodworks Limited Crompton Greaves Consumer Electricals Limited MMI, Deposits, CBLO & Others Trep-03 Oct 2023 Pilani Investment & Industries Corp Ltd CP (MD 21/12/2023) 8.25% Karur Vysya Bank FD QTR Comp (MD 24/04/2024) 8.12% Ujjivan Small Finance Bank FD QTR Comp (MD 27/10/2023) Cash & Cash Equivalent Creator Fund Government Securities 6.99% GOI 2051 (MD 15/12/2051) 7.26% GOI 2032 (MD 22/08/2032) 7.54% GOI 2035 (MD 15/06/2053) 7.38% GOI 2027 (MD 20/06/2027) 7.69% GOI 2043 (MD 17/06/2043) 0% STRIPS GOI 2051 (MD 15/06/2029) 7.36% GOI 2052 (MD 12/09/2052)	0.08 0.07 0.06 6.04 2.97 0.69 0.42 0.33 1.64 25.47 5.17 3.87 2.96 2.63 2.11 1.35
SBI Cards And Payments Services Limited Voltas Limited Jubilant Foodworks Limited Crompton Greaves Consumer Electricals Limited MMI, Deposits, CBLO & Others Trep-03 Oct 2023 Pilani Investment & Industries Corp Ltd CP (MD 21/12/2023) 8.25% Karur Vysya Bank FD QTR Comp (MD 24/04/2024) 8.12% Ujijvan Small Finance Bank FD QTR Comp (MD 27/10/2023) Cash & Cash Equivalent Creator Fund Government Securities 6.99% GOI 2051 (MD 15/12/2051) 7.26% GOI 2032 (MD 23/05/2036) 7.30% GOI 2035 (MD 19/06/2053) 7.38% GOI 2043 (MD 17/06/2043) 0% STRIPS GOI 2051 (MD 15/06/2029) 7.36% GOI 2052 (MD 20/06/2027) 7.66% GOI 2052 (MD 12/09/2052) 7.36% GOI 2052 (MD 19/03/2030)	0.08 0.07 0.06 6.04 2.97 0.69 0.42 0.33 1.64 25.47 5.17 3.87 2.96 2.85 2.63 2.61 1.35 1.00
SBI Cards And Payments Services Limited Voltas Limited Jubilant Foodworks Limited Crompton Greaves Consumer Electricals Limited MMI, Deposits, CBLO & Others Trep-03 Oct 2023 Pilani Investment & Industries Corp Ltd CP (MD 21/12/2023) 8.25% Karur Vysya Bank FD QTR Comp (MD 24/04/2024) 8.12% Ujjivan Small Finance Bank FD QTR Comp (MD 27/10/2023) Cash & Cash Equivalent Creator Fund Government Securities 6.99% GOI 2051 (MD 15/12/2051) 7.26% GOI 2032 (MD 22/08/2032) 7.54% GOI 2035 (MD 15/06/2053) 7.38% GOI 2027 (MD 20/06/2027) 7.69% GOI 2043 (MD 17/06/2043) 0% STRIPS GOI 2051 (MD 15/06/2029) 7.36% GOI 2052 (MD 12/09/2052)	0.08 0.07 0.06 6.04 2.97 0.69 0.42 0.33 1.64 25.47 5.17 3.87 2.96 2.63 2.11 1.35
SBI Cards And Payments Services Limited Voltas Limited Jubilant Foodworks Limited Crompton Greaves Consumer Electricals Limited MMI, Deposits, CBLO & Others Trep-03 Oct 2023 Pilani Investment & Industries Corp Ltd CP (MD 21/12/2023) 8.25% Karur Vysya Bank FD QTR Comp (MD 24/04/2024) 8.12% Ujiyan Small Finance Bank FD QTR Comp (MD 27/10/2023) Cash & Cash Equivalent Creator Fund 60vernment Securities 6.99% GOI 2051 (MD 15/12/051) 7.26% GOI 2032 (MD 22/08/2032) 7.38% GOI 2033 (MD 19/06/2053) 7.38% GOI 2043 (MD 17/06/2043) 0% STRIPS GOI 2051 (MD 15/02/209) 7.36% GOI 2033 (MD 19/03/2030) 0% STRIPS GOI 2040(MD 02/07/2029) 0% STRIPS GOI 2040(MD 02/01/2027) 7.57% GOI (MD 17/06/2033)	0.08 0.07 0.06 6.04 2.97 0.69 0.42 0.33 1.64 25.47 5.17 3.87 2.96 2.85 2.85 2.11 1.35 1.35 1.00 0.69 0.42
SBI Cards And Payments Services Limited Voltas Limited Jubilant Foodworks Limited Crompton Greaves Consumer Electricals Limited MMI, Deposits, CBLO & Others Trep-03 Oct 2023 Pilani Investment & Industries Corp Ltd CP (MD 21/12/2023) 8.25% Karur Vysya Bank FD QTR Comp (MD 24/04/2024) 8.12% Ujivan Small Finance Bank FD QTR Comp (MD 27/10/2023) Cash & Cash Equivalent Creator Fund Government Securities 6.99% GOI 2051 (MD 15/12/2051) 7.26% GOI 2036 (MD 23/05/2036) 7.30% GOI 2053 (MD 19/06/2053) 7.30% GOI 2053 (MD 19/06/2053) 7.30% GOI 2053 (MD 19/06/2029) 7.36% GOI 2054 (MD 17/06/2043) 0% STRIPS GOI 2051 (MD 15/06/2029) 7.36% GOI 2030 (MD 19/09/2052) 7.36% GOI 2030 (MD 12/09/2023) 7.36% GOI 2030 (MD 12/03/2030) 0% STRIPS GOI 2040(MD 02/07/2029)	0.08 0.07 0.06 6.04 2.97 0.69 0.42 0.33 1.64 25.47 5.17 3.87 2.96 2.85 2.63 2.11 1.35 1.35 1.30 0.69 0.52 0.49 0.29
SBI Cards And Payments Services Limited Voltas Limited Jubilant Foodworks Limited Crompton Greaves Consumer Electricals Limited MMI, Deposits, CBLO & Others Trep-03 Oct 2023 Pilani Investment & Industries Corp Ltd CP (MD 21/12/2023) 8.25% Karur Vysya Bank FD QTR Comp (MD 24/04/2024) 8.12% Ujiyan Small Finance Bank FD QTR Comp (MD 27/10/2023) Cash & Cash Equivalent Creator Fund Government Securities 6.99% G0I 2051 (MD 15/12/2051) 7.26% G0I 2032 (MD 22/08/2032) 7.30% G0I 2033 (MD 19/06/2053) 7.38% G0I 2027 (MD 20/06/2027) 7.69% G0I 2043 (MD 17/06/2043) 0% STRIPS G0I 2051 (MD 15/06/2029) 7.36% G0I 2030 (MD 19/03/2030) 0% STRIPS G0I 2040(MD 02/01/2027) 7.57% G0I (MD 17/06/2033) 8.30% G0I 2040 (MD 02/01/2027) 7.57% G0I (MD 17/06/2033) 8.30% G0I 2040 (MD 02/01/2024)	0.08 0.07 0.06 6.04 2.97 0.69 0.42 0.33 1.64 25.47 5.17 3.87 2.96 2.85 2.63 2.11 1.35 1.00 0.69 0.52 0.49 0.52 0.49
SBI Cards And Payments Services Limited Voltas Limited Jubilant Foodworks Limited Crompton Greaves Consumer Electricals Limited MMI, Deposits, CBLO & Others Trep-03 Oct 2023 Pilani Investment & Industries Corp Ltd CP (MD 21/12/2023) 8.25% Karur Vysya Bank FD QTR Comp (MD 24/04/2024) 8.12% Ujivan Small Finance Bank FD QTR Comp (MD 27/10/2023) Cash & Cash Equivalent Creator Fund Government Securities 6.99% GOI 2051 (MD 15/12/2051) 7.26% GOI 2036 (MD 23/05/2036) 7.30% GOI 2053 (MD 19/06/2053) 7.30% GOI 2053 (MD 19/06/2053) 7.30% GOI 2053 (MD 19/06/2029) 7.36% GOI 2054 (MD 17/06/2043) 0% STRIPS GOI 2051 (MD 15/06/2029) 7.36% GOI 2030 (MD 19/09/2052) 7.36% GOI 2030 (MD 12/09/2023) 7.36% GOI 2030 (MD 12/03/2030) 0% STRIPS GOI 2040(MD 02/07/2029)	0.08 0.07 0.06 6.04 2.97 0.69 0.42 0.33 1.64 25.47 5.17 3.87 2.96 2.85 2.63 2.11 1.35 1.00 0.69 0.52 0.49 0.52 0.49
SBI Cards And Payments Services Limited Voltas Limited Jubilant Foodworks Limited Crompton Greaves Consumer Electricals Limited MMI, Deposits, CBLO & Others Trep-03 Oct 2023 Pilani Investment & Industries Corp Ltd CP (MD 21/12/2023) 8.25% Karur Vysya Bank FD QTR Comp (MD 24/04/2024) 8.12% Ujjivan Small Finance Bank FD QTR Comp (MD 27/10/2023) Cash & Cash Equivalent Creator Fund Government Securities 6.99% 601 2051 (MD 15/12/2051) 7.56% 601 2032 (MD 22/08/2032) 7.56% 601 2033 (MD 27/08/2035) 7.30% 601 2053 (MD 19/06/2053) 7.38% 601 2027 (MD 20/06/2027) 7.68% 601 2053 (MD 19/06/2028) 7.86% 601 2053 (MD 19/06/2029) 7.86% 601 2054 (MD 19/06/2029) 7.36% 601 2052 (MD 15/06/2029) 7.36% 601 2053 (MD 19/03/2030) 0% STRIPS 601 2040 (MD 02/07/2029) 0% STRIPS 601	0.08 0.07 0.06 6.04 2.97 0.69 0.42 0.33 1.64 25.47 5.17 3.87 2.96 2.85 2.63 2.11 1.35 1.35 1.35 1.35 1.35 1.35 1.35 1
SBI Cards And Payments Services Limited Voltas Limited Jubilant Foodworks Limited Crompton Greaves Consumer Electricals Limited MMI, Deposits, CBLO & Others Trep-03 Oct 2023 Pilani Investment & Industries Corp Ltd CP (MD 21/12/2023) 8.25% Karur Vysya Bank FD QTR Comp (MD 24/04/2024) 8.12% Ujjivan Small Finance Bank FD QTR Comp (MD 27/10/2023) Cash & Cash Equivalent Creator Fund Overnment Securities 6.99% 601 2051 (MD 15/12/2051) 7.26% 601 2032 (MD 22/08/2032) 7.54% 601 2032 (MD 22/08/2032) 7.54% 601 2035 (MD 19/06/2053) 7.38% 601 2027 (MD 20/05/2036) 7.38% 601 2025 (MD 12/09/2052) 7.88% 601 2032 (MD 12/09/2052) 7.88% 601 2032 (MD 12/09/2023) 0% STRIPS 601 2040(MD 02/07/2029) 0% STRIPS 601 2040 (MD 02/07/2040) 6.54% 601 2032 (MD 17/01/2032) Corporate Debt 8.05% NTPC Ltd NCD (MD 05/05/2026)-Series 60 8.00% HDFC Bank. NCD AA-009 MD (27/07/2032)(HDFC)	0.08 0.07 0.06 6.04 2.97 0.69 0.42 0.33 1.64 25.47 5.17 3.87 2.96 2.63 2.11 1.35 1.00 0.69 0.52 0.49 0.52 0.49 0.52 0.49 0.52 0.49 0.52 0.49 0.52 0.49 0.52 0.49 0.52 0.49 0.52 0.49 0.52 0.49 0.52 0.49 0.52 0.49 0.52 0.52 0.55 0.55 0.55 0.55 0.55 0.55
SBI Cards And Payments Services Limited Voltas Limited Jubilant Foodworks Limited Crompton Greaves Consumer Electricals Limited MMI, Deposits, CBLO & Others Trep-03 Oct 2023 Pilani Investment & Industries Corp Ltd CP (MD 21/12/2023) 8.25% Karur Vysya Bank FD QTR Comp (MD 24/04/2024) 8.12% Ujjivan Small Finance Bank FD QTR Comp (MD 27/10/2023) Cash & Cash Equivalent Corvente Securities 6.99% GOI 2051 (MD 15/12/2051) 7.26% GOI 2051 (MD 15/12/2051) 7.26% GOI 2032 (MD 22/08/2032) 7.54% GOI 2036 (MD 23/05/2036) 7.30% GOI 2043 (MD 19/06/2023) 7.36% GOI 2052 (MD 12/06/2023) 7.86% GOI 2030 (MD 19/03/2030) 0% STRIPS GOI 2040 (MD 02/07/2029) 0% STRIPS GOI 2040 (MD 02/07/2023) 8.05% NTPC Ltd NCD (MD 05/05/2026)-Series 60 8.005% NTPC Ltd NCD A-009 MD (27/07/2032)(HDFC)	0.08 0.07 0.06 6.04 2.97 0.69 0.42 0.33 1.64 25.47 5.17 3.87 2.96 2.85 2.85 2.85 2.85 2.85 2.85 2.11 1.35 1.00 0.69 0.52 0.49 0.52 0.49 0.52 0.49 0.52 0.49 1.35 1.35 1.35 1.35 1.35 1.35 1.35 1.35
SBI Cards And Payments Services Limited Voltas Limited Jubilant Foodworks Limited Crompton Greaves Consumer Electricals Limited MMI, Deposits, CBLO & Others Trep-03 Oct 2023 Pilani Investment & Industries Corp Ltd CP (MD 21/12/2023) 8.25% Karur Vysya Bank FD QTR Comp (MD 24/04/2024) 8.12% Ujivan Small Finance Bank FD QTR Comp (MD 27/10/2023) Cash & Cash Equivalent Creator Fund Covernment Securities 6.99% GOI 2051 (MD 15/12/2051) 7.26% GOI 2032 (MD 22/08/2032) 7.36% GOI 2033 (MD 19/06/2053) 7.36% GOI 2043 (MD 19/06/2053) 7.36% GOI 2043 (MD 17/06/2043) 0% STRIPS GOI 2051 (MD 15/06/2029) 7.36% GOI 2030 (MD 19/03/2030) 0% STRIPS GOI 2051 (MD 15/06/2029) 7.36% GOI 2030 (MD 19/03/2030) 0% STRIPS GOI 2040 (MD 02/07/2029) 0% STRIPS GOI 2040 (MD 02/07/2040) 6.54% GOI 2032 (MD 27/07/2032) Corporate Debt 8.05% NTPC Ltd NCD (MD 05/05/2026)-Series GO 8.00% HDFC Bank. NCD AA-009 MD (27/07/2032)(HDFC) 7.85% LdD Housing Finance Ltd NCD (MD 18/08/2032) 8.51% NABARD NCD (MD 19/12/2033) Series Ltif 3C	0.08 0.07 0.06 6.04 2.97 0.69 0.42 0.33 1.64 25.47 5.17 3.87 2.96 2.85 2.85 2.61 1.35 1.35 1.35 1.35 1.35 1.35 1.00 0.69 0.49 0.29 0.19 21.78 4.10 1.996 4.10
SBI Cards And Payments Services Limited Voltas Limited Jubilant Foodworks Limited Crompton Greaves Consumer Electricals Limited MMI, Deposits, CBLO & Others Trep-03 Oct 2023 Pilani Investment & Industries Corp Ltd CP (MD 21/12/2023) 8.25% Karur Vysya Bank FD QTR Comp (MD 24/04/2024) 8.12% Ujiyan Small Finance Bank FD QTR Comp (MD 27/10/2023) Cash & Cash Equivalent Creator Fund Government Securities 6.99% GOI 2051 (MD 15/12/2051) 7.26% GOI 2032 (MD 22/08/2032) 7.36% GOI 2033 (MD 29/08/2032) 7.36% GOI 2036 (MD 23/05/2036) 7.30% GOI 2043 (MD 19/06/2053) 7.38% GOI 2043 (MD 19/06/2053) 7.38% GOI 2043 (MD 17/06/2043) 0% STRIPS GOI 2043 (MD 17/06/2029) 7.36% GOI 2030 (MD 19/06/2023) 7.36% GOI 2030 (MD 19/03/2030) 0% STRIPS GOI 2040(MD 02/07/2029) 0% STRIPS GOI 2040(MD 02/07/2029) 0% STRIPS GOI 2040 (MD 02/07/2029) 0% STRIPS GOI 2040 (MD 02/07/2040) 6.54% GOI 2032 (MD 17/06/2033) 8.30% GOI 2040 (MD 02/07/2040) 6.54% GOI 2032 (MD 17/07/2032)(HDFC) 7.85% LIC Housing Finance Ltd NCD (MD 18/08/2032) 8.51% NABARD NCD (MD 19/12/2033) Series Ltif 3C 5.75% Sundaram Finance Ltd. NCD (MD 07/05/2024)	0.08 0.07 0.06 6.04 2.97 0.69 0.42 0.33 1.64 25.47 5.17 3.87 2.96 2.85 2.85 2.85 2.85 2.85 2.85 2.11 1.35 1.00 0.69 0.52 0.49 0.52 0.49 0.52 0.49 0.52 0.49 1.35 1.35 1.35 1.35 1.35 1.35 1.35 1.35
SBI Cards And Payments Services Limited Voltas Limited Jubilant Foodworks Limited Crompton Greaves Consumer Electricals Limited MMI, Deposits, CBLO & Others Trep-03 Oct 2023 Pilani Investment & Industries Corp Ltd CP (MD 21/12/2023) 255% Karur Vysva Bank FD QTR Comp (MD 24/04/2024) 8.12% Ujjivan Small Finance Bank FD QTR Comp (MD 27/10/2023) Cash & Cash Equivalent Creator Fund Government Securities 6.99% 601 2051 (MD 15/12/2051) 7.26% 601 2032 (MD 22/08/2032) 7.54% 601 2033 (MD 15/12/2051) 7.26% 601 2033 (MD 15/12/2053) 7.38% 601 2027 (MD 20/06/2023) 7.38% 601 2027 (MD 20/06/2023) 7.38% 601 2027 (MD 20/06/2023) 7.36% 601 2053 (MD 17/06/2043) 0% STRIPS 601 2040 (MD 02/07/2024) 0% STRIPS 601 2040 (MD 02/07/2023) 0% STRIPS 601 2040 (MD 02/07/2024) 0% STRIPS 601 2040 (MD 02/07/2023) 7.55% 601 (MD 17/01/2032) Corporate Debt 8.05% NTPC Ltd NCD (MD 05/05/2026)-Series 60 8.00% HDFC Bank. NCD AA-009 MD (27/07/2032)(HDFC) 7.85% LIC Housing Finance Ltd. NCD (MD 07/05/2024) 8.51% NABARD NCD (MD 19/12/2033) Series Ltif 3C 5.75% Sundamar Finance Ltd. NCD (MD 07/05/2024) 6.90% Rural Electrification Corpn.Ltd.NCD	0.08 0.07 0.06 6.04 2.97 0.69 0.42 0.33 1.64 25.47 5.17 3.87 2.96 2.85 2.85 2.61 1.35 1.35 1.35 1.35 1.35 1.35 1.00 0.69 0.49 0.29 0.19 21.78 4.10 1.996 4.10
SBI Cards And Payments Services Limited Voltas Limited Jubilant Foodworks Limited Crompton Greaves Consumer Electricals Limited MMI, Deposits, CBLO & Others Trep-03 Oct 2023 Pilani Investment & Industries Corp Ltd CP (MD 21/12/203) 825% Karur Vysya Bank FD QTR Comp (MD 24/04/2024) 8.12% Ujjivan Small Finance Bank FD QTR Comp (MD 27/10/2023) Cash & Cash Equivalent Creator Fund Covernment Securities 6.99% GOI 2051 (MD 15/12/2051) 7.26% GOI 2032 (MD 22/08/2032) 7.54% GOI 2032 (MD 22/08/2032) 7.54% GOI 2033 (MD 19/06/2043) 0% STRIPS GOI 2040 (MD 12/01/2023) 7.89% GOI 2030 (MD 19/03/2030) 0% STRIPS GOI 2040 (MD 02/07/2029)	0.08 0.07 0.06 6.04 2.97 0.69 0.42 0.33 1.64 25.47 5.17 3.87 2.96 2.85 2.85 2.85 2.85 2.85 2.85 2.11 1.35 1.35 1.35 1.35 1.35 1.35 1.35 1
SBI Cards And Payments Services Limited Voltas Limited Jubilant Foodworks Limited Crompton Greaves Consumer Electricals Limited MMI, Deposits, CBLO & Others Trep-03 Oct 2023 Pilani Investment & Industries Corp Ltd CP (MD 21/12/2023) 255% Karur Vysva Bank FD QTR Comp (MD 24/04/2024) 8.12% Ujjivan Small Finance Bank FD QTR Comp (MD 27/10/2023) Cash & Cash Equivalent Creator Fund Government Securities 6.99% 601 2051 (MD 15/12/2051) 7.26% 601 2032 (MD 22/08/2032) 7.54% 601 2033 (MD 15/12/2051) 7.26% 601 2033 (MD 15/12/2053) 7.38% 601 2027 (MD 20/06/2023) 7.38% 601 2027 (MD 20/06/2023) 7.38% 601 2027 (MD 20/06/2023) 7.36% 601 2053 (MD 17/06/2043) 0% STRIPS 601 2040 (MD 02/07/2024) 0% STRIPS 601 2040 (MD 02/07/2023) 0% STRIPS 601 2040 (MD 02/07/2024) 0% STRIPS 601 2040 (MD 02/07/2023) 7.55% 601 (MD 17/01/2032) Corporate Debt 8.05% NTPC Ltd NCD (MD 05/05/2026)-Series 60 8.00% HDFC Bank. NCD AA-009 MD (27/07/2032)(HDFC) 7.85% LIC Housing Finance Ltd. NCD (MD 07/05/2024) 8.51% NABARD NCD (MD 19/12/2033) Series Ltif 3C 5.75% Sundamar Finance Ltd. NCD (MD 07/05/2024) 6.90% Rural Electrification Corpn.Ltd.NCD	0.08 0.07 0.06 6.04 2.97 0.69 0.42 0.33 1.64 25.47 5.17 3.87 2.96 2.85 2.85 2.85 2.85 2.85 2.85 2.85 2.85
SBI Cards And Payments Services Limited Voltas Limited Jubilant Foodworks Limited Crompton Greaves Consumer Electricals Limited MMI, Deposits, CBLO & Others Trep-03 Oct 2023 Pilani Investment & Industries Corp Ltd CP (MD 21/12/023) 8.25% Karur Vysya Bank FD QTR Comp (MD 24/04/2024) 8.12% Ujivan Small Finance Bank FD QTR Comp (MD 27/10/2023) Cash & Cash Equivalent Creator Fund 6.99% 60I 2051 (MD 15/12/2051) 7.26% 60I 2032 (MD 22/08/2032) 7.30% 60I 2033 (MD 23/05/2036) 7.30% 60I 2033 (MD 19/06/2053) 7.38% 60I 2027 (MD 20/06/2027) 7.69% G0I 2023 (MD 15/06/2029) 7.58% 60I 2023 (MD 15/06/2029) 7.88% 60I 2030 (MD 19/06/2033) 7.88% 60I 2030 (MD 19/03/2030) 0% STRIPS 60I 2040(MD 02/07/2029) 0% STRIPS 60I 2040(MD 02/07/2029) 0% STRIPS 60I 2040 (MD 02/07/2040) 5.5% Sundaram Finance Ltd NCD (MD 07/05/2024) 6.90% Rural Electrification Corpn.Ltd.NCD (MD 31/01/2031)204A	0.08 0.07 0.06 6.04 2.97 0.69 0.42 0.33 1.64 25.47 5.17 3.87 2.96 2.85 2.85 2.85 2.85 2.85 2.85 2.85 2.85
SBI Cards And Payments Services Limited Voltas Limited Jubilant Foodworks Limited Crompton Greaves Consumer Electricals Limited MMI, Deposits, CBLO & Others Trep-03 Oct 2023 Pilani Investment & Industries Corp Ltd CP (MD 21/12/2023) 8.25% Karur Vysya Bank FD QTR Comp (MD 24/04/2024) 8.12% Ujiwan Small Finance Bank FD QTR Comp (MD 27/10/2023) Cash & Cash Equivalent Creator Fund 6.99% GOI 2051 (MD 15/12/2051) 7.26% GOI 2032 (MD 22/08/2032) 7.54% GOI 2033 (MD 19/06/2053) 7.30% GOI 2033 (MD 19/06/2053) 7.36% GOI 2043 (MD 17/06/2043) 0% STRIPS GOI 2051 (MD 15/06/2029) 7.86% GOI 2030 (MD 19/06/2023) 7.86% GOI 2030 (MD 19/03/2030) 0% STRIPS GOI 2040 (MD 02/07/2029) 0% STRIPS GOI 2040 (MD 02/07/2029) 0% STRIPS GOI 2040 (MD 02/07/2040) 6.54% GOI 2032 (MD 21/09/2052) 7.57% GOI (MD 17/06/2033) 8.30% GOI 2040 (MD 02/07/2040) 6.54% GOI 2032 (MD 21/09/2052) 7.57% SUI (MD 17/06/2033) 8.30% GOI 2040 (MD 02/07/2040) 6.54% GOI 2032 (MD 17/06/2033) 8.30% SOI 2040 (MD 02/07/2040) 6.54% GOI 2032 (MD 17/01/2032) Corporate Debt 8.05% NTPC Ltd NCD (MD 05/05/2026)-Series GO 8.00% HDFC Bank. NCD AA-009 MD (27/07/2032)(HDFC) 7.35% Sundaram Finance Ltd NCD (MD 07/05/2024) 6.50% Rural Electrification Corpn. Ltd. NCD (MD 02/05/2024) 6.90% Rural Electrification Corpn. Ltd. NCD (MD 29/09/2035) 7.79% Power Finance Corpn. Ltd. NCD (MD 29/09/2035) 7.79% Power Finance Corpn. Ltd. NCD (MD 22/07/2030)	0.08 0.07 0.06 6.04 2.97 0.69 0.42 0.33 1.64 25.47 5.17 3.296 2.85 2.63 2.63 2.63 2.63 2.63 2.63 2.63 2.63

6.67% HDFC Life Insurance Co Ltd Call(29/07/25) Md(29/07/30)	0.83
6.43% Godrej Industries Ltd. NCD Md (26/04/24) (Step Up	0.77
8.02% Bpcl Ltd NCD (MD 11/03/2024)	0.68
9.39% Power Finance Corporation Ltd NCD (MD 27/08/2029)	0.52
7.99% LIC Housing Finance Ltd.NCD (MD 12/07/2029)	0.41
[Put120721] 5.65% Bajaj Finance Limited NCD (MD 10/05/2024)	0.19
7.15% Bajaj Finance Limited NCD (MD 10/03/2024)	0.13
7.40% HDFC Bank NCD (MD 28/02/2030)(HDFC)	0.02
Equity	48.78
HDFC Bank Limited	5.65
Reliance Industries Limited	4.00
ICICI Bank Limited	3.32
Infosys Limited ITC Limited	<u>2.79</u> 1.84
Tata Consultancy Services Limited	1.82
Larsen And Toubro Limited	1.60
Axis Bank Limited	1.58
Hindustan Unilever Limited	1.33
Kotak Mahindra Bank Limited State Bank Of India	<u>1.21</u> 1.10
Bharti Airtel Limited	1.06
Bajaj Finance Limited	1.03
Sun Pharmaceuticals Industries Limited	0.74
HCL Technologies Limited	0.72
Mahindra And Mahindra Limited Ultratech Cement Limited	0.68
Tech Mahindra Limited	0.65
Tata Motors Limited	0.65
Maruti Suzuki India Limited	0.63
Titan Company Limited	0.61
SBI Life Insurance Company Limited Tata Steel Limited	0.57
NTPC Limited	0.56
Nestle India Limited	0.52
Asian Paints Limited	0.52
Power Grid Corporation Of India Limited	0.49
IndusInd Bank Limited Bajaj Auto Limited	0.46
Hindalco Industries Limited	0.39
Godrej Consumer Products Limited	0.36
Oil And Natural Gas Corporation Limited	0.36
Bajaj Finserv Limited	0.35
Dr Reddy Laboratories Cipla Limited FV 2	0.35
Trent Ltd	0.33
GAIL (India) Limited	0.32
Adani Ports And Special Economic Zone Limited	0.32
Jio Financial Services Ltd	0.31
Rhi Magnesita India Ltd Westlife Foodworld Limited	0.31
Dabur India Limited	0.30
Tata Consumer Products Ltd	0.30
Ajanta Pharma Ltd	0.29
Bharat Electronics Limited	0.29
PVR Limited Eicher Motors Limited	0.28
Zee Entertainment Enterprises Limited	0.27
Cholamandalam Investment And Finance Company	0.26
Limited	
Divis Laboratories Limited	0.26
Biocon Limited ACC Limited	0.25
Indraprastha Gas Limited	0.24
Ambuja Cements Limited	0.23
Nazara Technologies Ltd	0.22
Sona Blw Precision Forgings Limited	0.22
Gujarat Gas Company Limited Clean Science Technologies Limited	0.22
Uniparts India Limited	0.20
Hero Motocorp Limited	0.20
Bharat Petroleum Corporation Limited	0.19
Navin Fluorine International Limited Siemens Limited	0.18
Siemens Limited	0.18

Ashok Leyland Limited FV 1 0.1 UPL Limited 0.1 Apollo Hospitals Enterprise Limited 0.1 Tata Power Company Limited 0.1 Tata Power Company Limited 0.1 Bharat Forge Limited FV 2 0.1 Indian Oil Corporation Limited 0.1 SBI Cards And Payments Services Limited 0.1 LTIMindtree Limited 0.1 ICICI Lombard General Insurance Company Limited 0.1 Interglobe Aviation Limited 0.1 Glaxosmithkline Pharmaceuticals Limited 0.1 DLF Limited 0.0 MMI, Deposits, CBLO & Others 3.9 Trep-03 Oct 2023 2.9 Cash & Cash Equivalent 1.0 Magnifier Fund Magnifier Fund O% STRIPS GOI 2061(MD 22/02/2030) 0% STRIPS GOI 2061(MD 22/02/2030) 0.5 0% STRIPS GOI 2061(MD 22/02/2030) 0.5 0% STRIPS GOI 2061(MD 22/02/2030) 0.5 0% STRIPS GOI 2061(MD 22/02/2030) 0.4 9.52% State Developement-Andhra Pradesh 0.2 0.20% GOI 0IL SPL Bond 2023 (MD - 10/11/2023) 0.1	17 16 15 14 12 12 11 11 17 96 01 97 96 01 97 96 01
Apollo Hospitals Enterprise Limited 0.1 Tata Power Company Limited 0.1 Bharat Forge Limited FV 2 0.1 Indian Dil Corporation Limited 0.1 SBI Cards And Payments Services Limited 0.1 LTIMindtree Limited 0.1 LTIMindtree Limited 0.1 IclCI Lombard General Insurance Company Limited 0.1 Interglobe Aviation Limited 0.1 BLF Limited 0.0 MMI, Deposits, CBLO & Others 3.9 Trep-03 Oct 2023 2.9 Cash & Cash Equivalent 1.0 Magnifier Fund 0.5 0% STRIPS GOI 2061 (MD 22/02/2030) 0.5 0% STRIPS GOI 2061 (MD 22/02/2030) 0.5 0% STRIPS GOI 2061 (MD 22/08/2024) 0.4 9.52% State Developement-Andhra Pradesh (MD 18/12/2023) 0.2	17 16 15 14 12 12 11 11 07 07 07 06 01 01 03 05 52
Tata Power Company Limited 0.1 Bharat Forge Limited FV 2 0.1 Indian Dil Corporation Limited 0.1 SBI Cards And Payments Services Limited 0.1 LTIMindtree Limited 0.1 Interglobe Aviation Limited 0.1 Interglobe Aviation Limited 0.1 Interglobe Aviation Limited 0.1 DLF Limited 0.1 DLF Limited 0.0 MMI, Deposits, CBLO & Others 3.9 Trep-03 Oct 2023 2.9 Cash & Cash Equivalent 1.0 Bovernment Securities 1.9 0% STRIPS GOI 2061 (MD 22/02/2030) 0.5 0% STRIPS GOI 2061 (MD 22/08/2024) 0.4 9.52% State Developement-Andhra Pradesh (MD 18/12/2023) 0.2	16 15 14 14 12 12 11 11 17 96 01 97 96 01 97 96 01 97 96 01 97 96 01
Bharat Forge Limited FV 2 0.1 Indian Oil Corporation Limited 0.1 SBI Cards And Payments Services Limited 0.1 LTIMindtree Limited 0.1 ICICI Lombard General Insurance Company Limited 0.1 Interglobe Aviation Limited 0.1 Glaxosmithkline Pharmaceuticals Limited 0.1 DLF Limited 0.0 MMI, Deposits, CBLO & Others 3.9 Trep-03 Oct 2023 2.9 Cash & Cash Equivalent 1.0 Magnifier Fund 0.5 Ø% STRIPS GOI 2061 (MD 22/02/2030) 0.5 Ø% STRIPS GOI 2061 (MD 22/02/2030) 0.5 Ø% STRIPS GOI 2061 (MD 22/08/2024) 0.4 9.52% State Developement-Andhra Pradesh (MD 18/12/2023) 0.2	15 14 12 12 11 11 07 7 7 7 7 7 7 7 7 7 7
Indian Oil Corporation Limited 0.1 SBI Cards And Payments Services Limited 0.1 LTIMindtree Limited 0.1 ICICI Lombard General Insurance Company Limited 0.1 Interglobe Aviation Limited 0.1 Glaxosmithkline Pharmaceuticals Limited 0.1 DLF Limited 0.0 MMI, Deposits, CBLO & Others 3.9 Trep-03 Oct 2023 2.9 Cash & Cash Equivalent 1.0 Magnifier Fund 0.5 0% STRIPS GOI 2061 (MD 22/02/2030) 0.5 0% STRIPS GOI 2061 (MD 22/02/2030) 0.5 0% STRIPS GOI 2061 (MD 22/08/2024) 0.4 9.52% State Developement-Andhra Pradesh (MD 18/12/2023) 0.2	14 14 12 12 11 11 07 97 97 96 01 01 93 3 55 52
SBI Cards And Payments Services Limited 0.1 LTIMindtree Limited 0.1 LCICI Lombard General Insurance Company Limited 0.1 Interglobe Aviation Limited 0.1 Glaxosmithkline Pharmaceuticals Limited 0.1 DLF Limited 0.0 MMI, Deposits, CBLO & Others 3.9 Trep-03 Oct 2023 2.9 Cash & Cash Equivalent 1.0 Magnifier Fund 0.5 O% STRIPS GOI 2061(MD 22/02/2030) 0.5 0% STRIPS GOI 2061(MD 22/08/2024) 0.4 9.52% State Developement-Andhra Pradesh (MD 18/12/2023) 0.2	14 12 11 11 17 96 01 93 93 55 52
LTIMindtree Limited 0.1 LCICI Lombard General Insurance Company Limited 0.1 Interglobe Aviation Limited 0.1 Glaxosmithkline Pharmaceuticals Limited 0.1 DLF Limited 0.0 MMI, Deposits, CBLO & Others 3.9 Trep-03 Oct 2023 2.9 Cash & Cash Equivalent 1.0 Magnifier Fund MSRIPS GOI 2061(MD 22/02/2030) 0% STRIPS GOI 2061(MD 22/02/2030) 0.5 0% STRIPS GOI 2061(MD 22/08/2024) 0.4 9.52% State Developement-Andhra Pradesh (MD 18/12/2023) 0.2	12 12 11 11 07 07 06 01 01 03 05 55 52
ICICI Lombard General Insurance Company Limited 0.1 Interglobe Aviation Limited 0.1 Glaxosmithkline Pharmaceuticals Limited 0.1 DLF Limited 0.1 DLF Limited 0.0 MMI, Deposits, CBLO & Others 3.9 Trep-03 Oct 2023 2.9 Cash & Cash Equivalent 1.0 Magnifier Fund 1.0 Government Securities 1.9 0% STRIPS GOI 2061(MD 22/02/2030) 0.5 0% STRIPS GOI 2061(MD 22/08/2024) 0.4 9.52% State Developement-Andhra Pradesh (MD 18/12/2023) 0.2	12 11 17 97 96 01 93 93 93 95 55
Interglobe Aviation Limited 0.1 Glaxosmithkline Pharmaceuticals Limited 0.1 DLF Limited 0.0 MMI, Deposits, CBL0 & Others 3.9 Trep-03 Oct 2023 2.9 Cash & Cash Equivalent 1.0 Magnifier Fund 1.0 Government Securities 1.9 0% STRIPS GOI 2061(MD 22/02/2030) 0.5 0% STRIPS GOI 2061(MD 22/08/2024) 0.4 9.52% State Developement-Andhra Pradesh (MD 18/12/2023) 0.2	11 17 97 96 01 93 55 52
Interglobe Aviation Limited 0.1 Glaxosmithkline Pharmaceuticals Limited 0.1 DLF Limited 0.0 MMI, Deposits, CBL0 & Others 3.9 Trep-03 Oct 2023 2.9 Cash & Cash Equivalent 1.0 Magnifier Fund 1.0 Government Securities 1.9 0% STRIPS GOI 2061(MD 22/02/2030) 0.5 0% STRIPS GOI 2061(MD 22/08/2024) 0.4 9.52% State Developement-Andhra Pradesh (MD 18/12/2023) 0.2	11 07 07 06 01 01 03 05 55
DLF Limited 0.0 MMI, Deposits, CBLO & Others 3.9 Trep-03 Oct 2023 2.9 Cash & Cash Equivalent 1.0 Magnifier Fund 1.0 Government Securities 1.9 0% STRIPS GOI 2061 (MD 22/02/2030) 0.5 0% STRIPS GOI 2061 (MD 12/12/2030) 0.5 0% STRIPS GOI 2061 (MD 22/08/2024) 0.4 9.52% State Developement-Andhra Pradesh (MD 18/12/2023) 0.2	07 97 96 01 93 93 55 52
DLF Limited 0.0 MMI, Deposits, CBLO & Others 3.9 Trep-03 Oct 2023 2.9 Cash & Cash Equivalent 1.0 Magnifier Fund 1.0 Government Securities 1.9 0% STRIPS GOI 2061 (MD 22/02/2030) 0.5 0% STRIPS GOI 2061 (MD 12/12/2030) 0.5 0% STRIPS GOI 2061 (MD 22/08/2024) 0.4 9.52% State Developement-Andhra Pradesh (MD 18/12/2023) 0.2	07 97 96 01 93 93 55 52
MMI, Deposits, CBLO & Others 3.9 Trep-03 Oct 2023 2.9 Cash & Cash Equivalent 1.0 Magnifier Fund Government Securities 1.9 0% STRIPS GOI 2061 (MD 22/02/2030) 0.5 0% STRIPS GOI 2061 (MD 12/12/2030) 0.5 0% STRIPS GOI 2061 (MD 22/08/2024) 0.4 9.52% State Developement-Andhra Pradesh (MD 18/12/2023) 0.2	97 96 01 93 93
Trep-03 Oct 2023 2.9 Cash & Cash Equivalent 1.0 Magnifier Fund Government Securities 0% STRIPS G0I 2061 (MD 22/02/2030) 0.5 0% STRIPS G0I 2061 (MD 12/12/2030) 0.5 0% STRIPS G0I 2061 (MD 22/08/2024) 0.4 9.52% State Developement-Andhra Pradesh (MD 18/12/2023) 0.2	96 01 93 55 52
Cash & Cash Equivalent 1.0 Magnifier Fund 1.9 Government Securities 1.9 0% STRIPS G0I 2061 (MD 22/02/2030) 0.5 0% STRIPS G0I 2061 (MD 12/12/2030) 0.5 0% STRIPS G0I 2061 (MD 22/08/2024) 0.4 9.52% State Developement-Andhra Pradesh (MD 18/12/2023) 0.2	01 93 55 52
Magnifier Fund Government Securities 1.9 0% STRIPS GOI 2061 (MD 22/02/2030) 0.5 0% STRIPS GOI 2061 (MD 12/12/2030) 0.5 0% STRIPS GOI 2061 (MD 22/08/2024) 0.4 9.52% State Developement-Andhra Pradesh (MD 18/12/2023) 0.2	93 55 52
Government Securities 1.9 0% STRIPS GOI 2061 (MD 22/02/2030) 0.5 0% STRIPS GOI 2041 (MD 12/12/2030) 0.5 0% STRIPS GOI 2041 (MD 12/12/2030) 0.5 0% STRIPS GOI 2061 (MD 22/08/2024) 0.4 9.52% State Developement-Andhra Pradesh (MD 18/12/2023) 0.2	55 52
0% STRIPS GOI 2061 (MD 22/02/2030) 0.5 0% STRIPS GOI 2041 (MD 12/12/2030) 0.5 0% STRIPS GOI 2061 (MD 22/08/2024) 0.4 9.52% State Developement-Andhra Pradesh (MD 18/12/2023) 0.2	55 52
0% STRIPS GOI 2061 (MD 22/02/2030) 0.5 0% STRIPS GOI 2041 (MD 12/12/2030) 0.5 0% STRIPS GOI 2061 (MD 22/08/2024) 0.4 9.52% State Developement-Andhra Pradesh (MD 18/12/2023) 0.2	55 52
0% STRIPS GOI 2041 (MD 12/12/2030) 0.5 0% STRIPS GOI 2061(MD 22/08/2024) 0.4 9.52% State Developement-Andhra Pradesh 0.2 (MD 18/12/2023) 0.2	52
0% STRIPS G0I 2061(MD 22/08/2024) 0.4 9.52% State Developement-Andhra Pradesh 0.2 (MD 18/12/2023) 0.2	
0% STRIPS G0I 2061(MD 22/08/2024) 0.4 9.52% State Developement-Andhra Pradesh 0.2 (MD 18/12/2023) 0.2	1
9.52% State Developement-Andhra Pradesh 0.2 (MD 18/12/2023)	+ 1
(MD 18/12/2023) U.2	
(MD 18/12/2023)	26
8.20% GOI Oil SPL Bond 2023 (MD - 10/11/2023) 0.1	
	9
0% STRIPS GOI 2061(MD 22/02/2025) 0.0)1
Corporate Debt 6.8	36
7.00% India Infradebt Ltd NCD (MD 12/11/2025) 2.2	
5.32% LIC Housing Finance Ltd NCD (MD 12/11/2025) 2.2 1.1	
5.27% NABARD NCD Sr 228 (MD 23/07/2024) 1.0	
7.79% LIC Housing Finance Ltd NCD (MD 18/10/2024) 0.8	
5.78% NTPC Ltd NCD (MD 29/04/2024) 0.4	
6.75% India Infradebt Ltd NCD (MD 14/06/2027) 0.4	
9 30% L And T Infra Debt Fund NCD Ont-2	
(MD 26/06/2024) 0.3	35
5.74% Rural Electrification Corpn. Ltd. NCD 0.1	17
(MD 20/06/2024) 8.49% NTPC Ltd Bonus NCD Part Redemption MD	
(25/03/2025) (FV) 0.1	2
7.25% Larsen & Toubro Ltd NCD (MD 06/05/2024) 0.0	9
8.49% L And T Infra Debt Fund Ltd NCD (MD 28/01/2025) 0.0)6
Equity 86.	04
HDFC Bank Limited 9.0	9
Reliance Industries Limited 7.3	36
ICICI Bank Limited 6.3	31
Infosys Limited 5.2	26
Tata Consultancy Services Limited 3.4	40
ITC Limited 3.2	21
Larsen And Toubro Limited 2.6	
Hindustan Unilever Limited 2.6	
AXIS Darik Limited	10
Kotak Mahindra Bank Limited 2.0)2
Kotak Mahindra Bank Limited2.0State Bank Of India1.7)2 77
Kotak Mahindra Bank Limited 2.0 State Bank Of India 1.7 Bharti Airtel Limited 1.7)2 77 72
Kotak Mahindra Bank Limited2.0State Bank Of India1.7Bharti Airtel Limited1.7Bajaj Finance Limited1.5	02 77 72 53
Kotak Mahindra Bank Limited2.0State Bank Of India1.7Bharti Airtel Limited1.7Bajaj Finance Limited1.5Sun Pharmaceuticals Industries Limited1.4	02 77 72 53
Kotak Mahindra Bank Limited2.0State Bank Of India1.7Bharti Airtel Limited1.7Bajaj Finance Limited1.5Sun Pharmaceuticals Industries Limited1.4Maruti Suzuki India Limited1.3	02 77 72 53 45 36
Kotak Mahindra Bank Limited2.0State Bank Of India1.7Bharti Airtel Limited1.7Bajaj Finance Limited1.5Sun Pharmaceuticals Industries Limited1.4Maruti Suzuki India Limited1.3Ultratech Cement Limited1.2	02 77 72 53 45 36 29
Kotak Mahindra Bank Limited2.0State Bank Of India1.7Bharti Airtel Limited1.7Bajaj Finance Limited1.5Sun Pharmaceuticals Industries Limited1.4Maruti Suzuki India Limited1.3Ultratech Cement Limited1.2NTPC Limited1.2	02 77 72 53 45 36 29 22
Kotak Mahindra Bank Limited 2.0 State Bank Of India 1.7 Bharti Airtel Limited 1.7 Bajaj Finance Limited 1.5 Sun Pharmaceuticals Industries Limited 1.4 Maruti Suzuki India Limited 1.3 Ultratech Cement Limited 1.2 NTPC Limited 1.2 Tata Steel Limited 1.1)2 77 53 53 55 56 29 22 19
Kotak Mahindra Bank Limited 2.0 State Bank Of India 1.7 Bharti Airtel Limited 1.7 Bajaj Finance Limited 1.5 Sun Pharmaceuticals Industries Limited 1.4 Maruti Suzuki India Limited 1.3 Ultratech Cement Limited 1.2 Tata Steel Limited 1.1 Asian Paints Limited 1.1)2 77 72 53 53 53 53 6 29 22 19 16
Kotak Mahindra Bank Limited 2.0 State Bank Of India 1.7 Bharti Airtel Limited 1.7 Bajaj Finance Limited 1.5 Sun Pharmaceuticals Industries Limited 1.4 Maruti Suzuki India Limited 1.3 Ultratech Cement Limited 1.2 Tata Steel Limited 1.1 Asian Paints Limited 1.1 HCL Technologies Limited 1.1	02 77 53 53 53 53 53 53 53 53 53 53 53 53 53
Kotak Mahindra Bank Limited 2.0 State Bank Of India 1.7 Bharti Airtel Limited 1.7 Bajaj Finance Limited 1.5 Sun Pharmaceuticals Industries Limited 1.4 Maruti Suzuki India Limited 1.3 Ultratech Cement Limited 1.2 NTPC Limited 1.2 Asian Paints Limited 1.1 HCL Technologies Limited 1.1 Nestle India Limited 1.1)2 77 53 53 53 53 53 53 53 53 53 53 53 53 53
Kotak Mahindra Bank Limited 2.0 State Bank Of India 1.7 Bharti Airtel Limited 1.7 Bajaj Finance Limited 1.5 Sun Pharmaceuticals Industries Limited 1.4 Maruti Suzuki India Limited 1.3 Ultratech Cement Limited 1.2 NTPC Limited 1.2 Asian Paints Limited 1.1 HCL Technologies Limited 1.1 Nestle India Limited 1.1 Tata Motors Limited 1.1)2 77 72 53 53 53 6 29 22 19 16 14 11
Kotak Mahindra Bank Limited2.0State Bank Of India1.7Bharti Airtel Limited1.7Bajaj Finance Limited1.5Sun Pharmaceuticals Industries Limited1.4Maruti Suzuki India Limited1.3Ultratech Cement Limited1.2Tata Steel Limited1.1Asian Paints Limited1.1HCL Technologies Limited1.1Nestle India Limited1.1Tata Motors Limited1.1Manti Limited1.1Nestle India Limited1.1Tata Motors Limited1.1Mahindra And Mahindra Limited1.0	02 77 72 53 45 36 29 22 19 16 14 11 11 08
Kotak Mahindra Bank Limited 2.0 State Bank Of India 1.7 Bharti Airtel Limited 1.7 Bajaj Finance Limited 1.5 Sun Pharmaceuticals Industries Limited 1.4 Maruti Suzuki India Limited 1.3 Ultratech Cement Limited 1.2 Tata Steel Limited 1.1 Asian Paints Limited 1.1 Nestle India Limited 1.1 Nestle India Limited 1.1 Nestle India Limited 1.1 Matuti Suzuki India Limited 1.1 Matuti Suzuki India Limited 1.1 India Mahindra Limited 1.1 Mahindra And Mahindra Limited 1.0 Titan Company Limited 0.9)2 77 72 53 45 36 29 22 19 16 14 11 11)8 99
Kotak Mahindra Bank Limited 2.0 State Bank Of India 1.7 Bharti Airtel Limited 1.7 Bajaj Finance Limited 1.5 Sun Pharmaceuticals Industries Limited 1.4 Maruti Suzuki India Limited 1.3 Ultratech Cement Limited 1.2 NTPC Limited 1.2 Tata Steel Limited 1.1 HC Technologies Limited 1.1 Nestle India Limited 1.1 Tata Motors Limited 1.1 Matotis Limited 1.1 Tata Motors Limited 1.1 Tata Motors Limited 1.1 Tata Motors Limited 1.0 Titan Company Limited 0.9 Jio Financial Services Ltd 0.9)2 77 72 53 45 36 29 22 19 16 14 11 11 11 08 99 97
Kotak Mahindra Bank Limited 2.0 State Bank Of India 1.7 Bharti Airtel Limited 1.7 Bajaj Finance Limited 1.5 Sun Pharmaceuticals Industries Limited 1.4 Maruti Suzuki India Limited 1.3 Ultratech Cement Limited 1.2 Tata Steel Limited 1.1 Asian Paints Limited 1.1 HCL Technologies Limited 1.1 Nestle India Limited 1.1 Tata Motors Limited 1.1 Tata Motors Limited 1.0 Titan Company Limited 0.9 Jio Financial Services Ltd 0.9 Power Grid Corporation Of India Limited 0.9	02 77 72 53 6 53 6 29 22 19 16 14 11 11 11 08 99 97 91
Kotak Mahindra Bank Limited 2.0 State Bank Of India 1.7 Bharti Airtel Limited 1.7 Bajaj Finance Limited 1.5 Sun Pharmaceuticals Industries Limited 1.4 Maruti Suzuki India Limited 1.3 Ultratech Cement Limited 1.2 Tata Steel Limited 1.1 Asian Paints Limited 1.1 HCL Technologies Limited 1.1 Nestle India Limited 1.1 Tata Steel Limited 1.1 Mestle India Limited 1.1 Mahindra And Mahindra Limited 1.1 Jio Financial Services Ltd 0.9 Power Grid Corporation Of India Limited 0.9 Honeywell Automation India Ltd 0.9	02 77 72 53 6 53 6 29 22 19 16 14 11 11 11 08 99 97 91
Kotak Mahindra Bank Limited 2.0 State Bank Of India 1.7 Bharti Airtel Limited 1.7 Bajaj Finance Limited 1.5 Sun Pharmaceuticals Industries Limited 1.4 Maruti Suzuki India Limited 1.3 Ultratech Cement Limited 1.2 Tata Steel Limited 1.1 Asian Paints Limited 1.1 HCL Technologies Limited 1.1 Nestle India Limited 1.1 Tata Motors Limited 1.1 Tata Motors Limited 1.0 Titan Company Limited 0.9 Jio Financial Services Ltd 0.9 Power Grid Corporation Of India Limited 0.9)2 77 72 53 45 36 29 22 19 16 14 11 11 11 08 99 97 91 90
Kotak Mahindra Bank Limited 2.0 State Bank Of India 1.7 Bharti Airtel Limited 1.7 Bajaj Finance Limited 1.5 Sun Pharmaceuticals Industries Limited 1.4 Maruti Suzuki India Limited 1.3 Ultratech Cement Limited 1.2 Tata Steel Limited 1.1 Asian Paints Limited 1.1 HCL Technologies Limited 1.1 Nestle India Limited 1.1 Tata Steel Limited 1.1 Mestle India Limited 1.1 Mahindra And Mahindra Limited 1.1 Jio Financial Services Ltd 0.9 Power Grid Corporation Of India Limited 0.9 Honeywell Automation India Ltd 0.9)2 77 72 53 45 36 29 22 19 16 14 11 11 11 08 99 97 91 90 39
Kotak Mahindra Bank Limited 2.0 State Bank Of India 1.7 Bharti Airtel Limited 1.7 Bajaj Finance Limited 1.5 Sun Pharmaceuticals Industries Limited 1.4 Maruti Suzuki India Limited 1.3 Ultratech Cement Limited 1.2 Tata Steel Limited 1.1 Asian Paints Limited 1.1 HCL Technologies Limited 1.1 Nestle India Limited 1.1 Tata Steel Limited 1.1 Nestle India Limited 1.1 Tata Motors Limited 1.1 Tata Company Limited 0.9 Jio Financial Services Ltd 0.9 Power Grid Corporation Of India Limited 0.9 Honeywell Automation India Ltd 0.9 SBI Life Insurance Company Limited 0.8)2 77 72 53 45 36 29 22 19 16 14 11 11 11 11 11 12 8 99 97 91 90 39 70
Kotak Mahindra Bank Limited 2.0 State Bank Of India 1.7 Bharti Airtel Limited 1.7 Bajaj Finance Limited 1.5 Sun Pharmaceuticals Industries Limited 1.4 Maruti Suzuki India Limited 1.3 Ultratech Cement Limited 1.2 Tata Steel Limited 1.1 Asian Paints Limited 1.1 HCL Technologies Limited 1.1 Nestle India Limited 1.1 Tata Steel Limited 1.1 Nestle India Limited 1.1 Tata Motors Limited 1.1 Tata Orse Limited 1.1 Mahindra And Mahindra Limited 1.0 Titan Company Limited 0.9 Jio Financial Services Ltd 0.9 Honeywell Automation India Limited 0.9 Bil Life Insurance Company Limited 0.8 Biocon Limited 0.7	D2 77 72 53 45 36 29 22 19 16 14 11 08 99 97 91 90 97 91 90 97 90 97 90 97 90 97 90 97 90 97 90 97 90 97 90 97 90 97 90 93 90 91 92 93 94 95
Kotak Mahindra Bank Limited 2.0 State Bank Of India 1.7 Bharti Airtel Limited 1.7 Bajaj Finance Limited 1.5 Sun Pharmaceuticals Industries Limited 1.4 Maruti Suzuki India Limited 1.3 Ultratech Cement Limited 1.2 NTPC Limited 1.2 Tata Steel Limited 1.1 Asian Paints Limited 1.1 Nestle India Limited 1.1 Nestle India Limited 1.1 Nestle India Limited 1.1 Mahindra And Mahindra Limited 1.0 Titan Company Limited 0.9 Power Grid Corporation Of India Limited 0.9 Honeywell Automation India Ltd 0.9 Bil Life Insurance Company Limited 0.8 Biocon Limited 0.7 Uniparts India Limited 0.6	D2 77 72 53 45 36 29 22 19 16 14 11 08 399 37 30 37 39 37 39 37 39 37 30 339 70 35 35
Kotak Mahindra Bank Limited 2.0 State Bank Of India 1.7 Bharti Airtel Limited 1.7 Bajaj Finance Limited 1.7 Bajaj Finance Limited 1.5 Sun Pharmaceuticals Industries Limited 1.4 Maruti Suzuki India Limited 1.3 Ultratech Cement Limited 1.2 NTPC Limited 1.2 Tata Steel Limited 1.1 Asian Paints Limited 1.1 Nestle India Limited 1.1 Nestle India Limited 1.1 Nestle India Limited 1.1 Mahindra And Mahindra Limited 1.0 Titan Company Limited 0.9 Jio Financial Services Ltd 0.9 Power Grid Corporation Of India Limited 0.9 SBI Life Insurance Company Limited 0.8 Biocon Limited 0.7 Uniparts India Limited 0.7 Uniparts India Limited 0.6	D2 77 72 53 45 36 29 22 19 16 14 11 08 99 97 90 39 97 90 39 70 55 55 54

Figures in percentage (%)

Interglobe Aviation Limited	0.61
Tech Mahindra Limited	0.59
Can Fin Homes Ltd	0.55
Apollo Hospitals Enterprise Limited	0.52
Blue Dart Express Ltd	0.52
PVR Limited	0.50
Sula Vineyards Limited	0.50
SJS Enterprises	0.49
Dr Reddy Laboratories	0.48
Bajaj Finserv Limited	0.48
Bharat Electronics Limited	0.47
Archean Chemicals Limited	0.47
Wipro Limited	0.47
Sona Blw Precision Forgings Limited	0.46
Sheela Foam Limited Glaxosmithkline Pharmaceuticals Limited	0.45
	0.45
Zee Entertainment Enterprises Limited	0.45
Shoppers Stop Limited	0.45
Eicher Motors Limited SJVN Limited	0.43
-	0.41
Cipla Limited FV 2 Kalpataru Power Transmission Limited	0.41
Oil And Natural Gas Corporation Limited	0.41
Trent Ltd	0.40
Kirloskar Oil Engines Limited	0.40
Shriram Transport Finance Company Limited	0.34
Cholamandalam Investment And Finance Company Ltd	0.34
HDFC Standard Life Insurance Company Limited	0.33
Adani Ports And Special Economic Zone Limited	0.32
Nazara Technologies Ltd	0.30
Indian Oil Corporation Limited	0.30
Dabur India Limited	0.30
GAIL (India) Limited	0.28
Siemens Limited	0.28
DLF Limited	0.27
Indian Hotels Co. Limited	0.25
Voltas Limited	0.24
Bajaj Electricals Limited	0.20
Ashok Leyland Limited FV 1	0.20
Crompton Greaves Consumer Electricals Limited	0.17
Bajel Projects Limited	0.02
MMI, Deposits, CBLO & Others	5.16
Trep-03 Oct 2023	3.47
Aditya Birla Sun Life Banking ETF	1.94
NABARD Cd (MD 28/03/2024)	0.41
Cash & Cash Equivalent	-0.66
Maximiser Fund	
Maximiser Fund	
Equity	90.07
HDFC Bank Limited	9.20
Reliance Industries Limited	7.91
ICICI Bank Limited	5.78
Infosys Limited	5.43
Tata Consultancy Services Limited	3.66
Larsen And Toubro Limited	3.32
ITC Limited	3.29
Hindustan Unilever Limited	2.88
Bharti Airtel Limited	2.29
Ultratech Cement Limited	2.22

Bajaj Finance Limited Axis Bank Limited

State Bank Of India

Nestle India Limited

Tata Motors Limited

Titan Company Limited Asian Paints Limited

Jio Financial Services Ltd

Tech Mahindra Limited

Tata Steel Limited

NTPC Limited

Kotak Mahindra Bank Limited

Maruti Suzuki India Limited

Mahindra And Mahindra Limited

Sun Pharmaceuticals Industries Limited HCL Technologies Limited

SBI Life Insurance Company Limited

Power Grid Corporation Of India Limited

2.10

2.06

2.00

1.75

1.51

1.50

1.49 1.39

1.34

1.30

1.25

1.22 1.14

1.13

0.99

0.93

0.93

0.76

Glaxosmithkline Pharmaceuticals Limited	0.74
GAIL (India) Limited	0.73
Dr Reddy Laboratories	0.71
Hindalco Industries Limited	0.71
Biocon Limited	0.71
Cipla Limited FV 2	0.69
Bharat Electronics Limited	0.65
NHPC Limited	0.61
Wipro Limited	0.55
HDFC Standard Life Insurance Company Limited	0.54
Sheela Foam Limited	0.53
Bajaj Auto Limited	0.51
LTIMindtree Limited	0.51
IndusInd Bank Limited	0.51
Cholamandalam Investment And Finance Company	
Limited	0.50
Zee Entertainment Enterprises Limited	0.49
PVR Limited	0.48
Tata Consumer Products Ltd	0.48
Westlife Foodworld Limited	0.47
Honeywell Automation India Ltd	0.46
Tata Power Company Limited	0.45
Trent Ltd	0.45
Tata Communications Limited	0.42
Shriram Transport Finance Company Limited	0.41
Dabur India Limited	0.41
ICICI Lombard General Insurance Company Limited	0.39
Mahindra Logistics Limited	0.39
Ashok Leyland Limited FV 1	0.39
Shoppers Stop Limited	0.37
Indian Oil Corporation Limited	0.36
Siemens Limited	0.35
Archean Chemicals Limited	0.35
Clean Science Technologies Limited	0.35
Indian Hotels Co. Limited	0.35
EPL Limited	0.35
Uniparts India Limited	0.34
Sona Blw Precision Forgings Limited	0.34
Kalpataru Power Transmission Limited	0.34
Bharat Forge Limited FV 2	0.33
Sula Vineyards Limited	0.31
UPL Limited	0.24
MMI, Deposits, CBLO & Others	9.93
Trep-03 Oct 2023	2.53
Kotak Nifty Bank ETF	1.42
SBI-ETF Nifty Bank	1.42
UTI Nifty Bank ETF	1.30
Aditya Birla Sun Life Banking ETF	1.18
ICICI Prudential Bank FTF	0.97

Maximiser Guaranteed Fund

0.97 0.73

0.43

ICICI Prudential Bank ETF Nippon India ETF Bank Bees

Cash & Cash Equivalent

Equity	91.32
HDFC Bank Limited	9.08
Reliance Industries Limited	7.89
ICICI Bank Limited	6.37
Infosys Limited	5.55
Tata Consultancy Services Limited	3.84
ITC Limited	3.41
Larsen And Toubro Limited	3.38
Hindustan Unilever Limited	2.92
Ultratech Cement Limited	2.49
Bharti Airtel Limited	2.46
Axis Bank Limited	2.27
Bajaj Finance Limited	2.15
State Bank Of India	2.07
Kotak Mahindra Bank Limited	1.82
HCL Technologies Limited	1.59
Sun Pharmaceuticals Industries Limited	1.52
Mahindra And Mahindra Limited	1.50
Maruti Suzuki India Limited	1.43
NTPC Limited	1.41
Tata Motors Limited	1.35
Tata Steel Limited	1.25
Asian Paints Limited	1.18
Titan Company Limited	1.14
SBI Life Insurance Company Limited	1.02
Bharat Electronics Limited	1.00
Jio Financial Services Ltd	0.93

r offici officion of finale Efficient	0.00
Hindalco Industries Limited	0.86
Tech Mahindra Limited	0.82
GAIL (India) Limited	0.78
Dr Reddy Laboratories	0.77
Nestle India Limited	0.72
Cipla Limited FV 2	0.72
Cholamandalam Investment And Finance Company	0.71
Limited Biocon Limited	0.71
Syngene International Limited	0.61
HDFC Standard Life Insurance Company Limited	0.59
Glaxosmithkline Pharmaceuticals Limited	
Wipro Limited	0.56
· · ·	
Tata Consumer Products Ltd	0.53
Sula Vineyards Limited	0.53
NHPC Limited	0.51
Bajaj Auto Limited	0.50
Tata Power Company Limited	0.50
Zee Entertainment Enterprises Limited	0.49
PVR Limited	0.47
Dabur India Limited	0.46
Indian Oil Corporation Limited	0.46
Trent Ltd	0.46
Westlife Foodworld Limited	0.44
Honeywell Automation India Ltd	0.44
Ashok Leyland Limited FV 1	0.43
ICICI Lombard General Insurance Company Limited	0.40
Indian Hotels Co. Limited	0.40
LTIMindtree Limited	0.40
EPL Limited	0.39
Bharat Petroleum Corporation Limited	0.39
Mahindra Logistics Limited	0.39
Sona Blw Precision Forgings Limited	0.35
Bharat Forge Limited FV 2	0.32
Shoppers Stop Limited	0.31
UPL Limited	0.25
Clean Science Technologies Limited	0.25
Tata Communications Limited	0.06
MMI, Deposits, CBLO & Others	8.68
Nippon India ETF Bank Bees	5.40
Trep-03 Oct 2023	2.42
Aditya Birla Sun Life Banking ETF	0.50
Cash & Cash Equivalent	0.36
Super 20 Fund	
Equity	83.22
HDFC Bank Limited	9.20
Reliance Industries Limited	8.94
Infosys Limited	8.41
ICICI Bank Limited	6.85
Hindustan Unilever Limited	5.56
Tata Consultancy Services Limited	5.10

0.88

0.86

IndusInd Bank Limited

Power Grid Corporation Of India Limited

ICICI Bank Limited	6.85
Hindustan Unilever Limited	5.56
Tata Consultancy Services Limited	5.10
ITC Limited	4.62
Larsen And Toubro Limited	4.37
Bharti Airtel Limited	3.08
Nestle India Limited	2.98
SBI Life Insurance Company Limited	2.98
Power Grid Corporation Of India Limited	2.82
Axis Bank Limited	2.63
Kotak Mahindra Bank Limited	2.56
Ultratech Cement Limited	2.41
Sun Pharmaceuticals Industries Limited	2.31
Maruti Suzuki India Limited	2.23
GAIL (India) Limited	2.11
State Bank Of India	2.03
Tata Motors Limited	2.02
MMI, Deposits, CBLO & Others	16.78
ICICI Prudential Bank ETF	3.31
Trep-03 Oct 2023	3.12
Kotak Nifty Bank ETF	2.86
UTI Nifty Bank ETF	2.56
SBI-ETF Nifty Bank	2.43
Aditya Birla Sun Life Banking ETF	1.46
Nippon India ETF Bank Bees	1.09
Cash & Cash Equivalent	-0.04

Figures in percentage (%)

Multiplier Fund	
Equity	96.32
Rural Electrification Corporation Limited	3.04
Shriram Transport Finance Company Limited	2.66
HDFC Bank Limited Trent Ltd	2.29
Hindustan Unilever Limited	2.20
Blue Dart Express Ltd	2.02
Zee Entertainment Enterprises Limited	1.98
PVR Limited Max Healthcare Institute Limited	1.92
Fedral Bank Limited	1.83
Can Fin Homes Ltd	1.66
SBI Life Insurance Company Limited	1.66
Nazara Technologies Ltd	1.57
Indian Hotels Co. Limited Sun Pharmaceuticals Industries Limited	1.55
NTPC Limited	1.50
Nestle India Limited	1.50
AU Small Finance Bank Limited	1.35
Tata Communications Limited	1.32
Honeywell Automation India Ltd	1.30
Tube Investments Of India Ltd Tata Steel Limited	1.29
Sona Blw Precision Forgings Limited	1.24
Ashok Leyland Limited FV 1	1.22
Biocon Limited	1.21
Gujarat State Petronet Limited	1.20
ICICI Bank Limited Infosys Limited	1.19
Max Financial Services Limited	1.13
Sheela Foam Limited	1.18
Tvs Motor Company Limited	1.15
V-Mart Retail Limited	1.13
NHPC Limited Interglobe Aviation Limited	1.13
Bharat Electronics Limited	1.12
SJS Enterprises	1.10
Apollo Hospitals Enterprise Limited	1.10
Crompton Greaves Consumer Electricals Limited	1.08
Tata Elxsi Ltd	1.07
Coforge LimitedSJVN Limited	1.04
Petronet Lng Limited	0.99
Mahindra N Mahindra Financial Services Limited	0.98
Persistent Systems Limited	0.96
Uniparts India Limited	0.92
Archean Chemicals Limited Godrej Properties Limited	0.92
Vishnu Chemicals Limited	0.90
State Bank Of India	0.89
Yes Bank Limited	0.89
Voltas Limited	0.88
Dalmia Bharat Limited Laurus Labs Limited	0.87
Astral Ltd	0.85
Bharat Forge Limited FV 2	0.83
Cummins India Limited FV 2	0.80
J.K. Lakshmi Cement Limited	0.79
Hindustan Petroleum Corporation Limited FV 10 Bharat Heavy Electricals Limited	0.75
Kalpataru Power Transmission Limited	0.75
DLF Limited	0.74
Alkem Laboratories Ltd	0.74
Indraprastha Gas Limited	0.73
Coromandel International Limited	0.72
JSW Infrastructure Limited JSW Energy Limited	0.71
Updater Services Ltd	0.70
Sula Vineyards Limited	0.70
Tata Chemicals Limited	0.68
Glaxosmithkline Pharmaceuticals Limited	0.68
Apollo Tyres Limited	0.66
LIC Housing Finance Limited Container Corporation Of India Limited	0.65
Kirloskar Oil Engines Limited	0.60
Navin Fluorine International Limited	0.60
Gujarat Gas Company Limited	0.59
Rishabh Instruments Limited	0.59

40

Dixon Technologies (India) Ltd C Krsnaa Diagnostics C Abbott India Ltd C Supriya Lifescience Limited C L&T Technology Services Limited C Bajaj Electricals Limited C Jio Financial Services Ltd C Tata Motors Limited C Piramal Enterprises Limited C Shoppers Stop Limited C Steel STRIPS Wheels Limited C Wankind Pharma Ltd C Westlife Foodworld Limited C Bajel Projects Limited C MII, Deposits, CBLO & Others 3 Nippon India ETF PSU Bank Bee 1 Trep-03 Oct 2023 1	0.58 0.57 0.56 0.55 0.54 0.53 0.52 0.48 0.42 0.33 0.30 0.06
Krsnaa Diagnostics C Abbott India Ltd C Supriya Lifescience Limited C L&T Technology Services Limited C Bajaj Electricals Limited C Jio Financial Services Ltd C Tata Motors Limited C Piramal Enterprises Limited C Shoppers Stop Limited C Steel STRIPS Wheels Limited C Wankind Pharma Ltd C Westlife Foodworld Limited C Bajel Projects Limited C MII, Deposits, CBLO & Others 3 Nippon India ETF PSU Bank Bee 1 Trep-03 Oct 2023 1	0.56 0.55 0.54 0.53 0.52 0.48 0.45 0.48 0.45 0.44 0.42 0.35 0.33 0.30 0.06 .68 .28
Abbott India Ltd C Supriya Lifescience Limited C L&T Technology Services Limited C Bajaj Electricals Limited C Jio Financial Services Ltd C Tata Motors Limited C Piramal Enterprises Limited C Schoppers Stop Limited C Steel STRIPS Wheels Limited C Mankind Pharma Ltd C Westlife Foodworld Limited C Bajel Projects Limited C MII, Deposits, CBLO & Others 3 Nippon India ETF PSU Bank Bee 1 Trep-03 Oct 2023 1 Axis Mutual Fund - Axis Nifty Bank ETF C	0.55 0.54 0.54 0.53 0.52 0.48 0.45 0.45 0.45 0.45 0.44 0.45 0.33 0.30 0.06 .68 .28
L&T Technology Services Limited C Bajaj Electricals Limited C Jio Financial Services Ltd C Tata Motors Limited C Piramal Enterprises Limited C Shoppers Stop Limited C Steel STRIPS Wheels Limited C Mankind Pharma Ltd C Westlife Foodworld Limited C Mult, Deposits, CBLO & Others 3 Nippon India ETF PSU Bank Bee 1 Trep-03 Oct 2023 1 Axis Mutual Fund - Axis Nifty Bank ETF C	0.54 0.53 0.52 0.48 0.45 0.45 0.45 0.45 0.45 0.35 0.30 0.30 0.06 0.68 .28
Bajaj Electricals Limited C Jio Financial Services Ltd C Tata Motors Limited C Piramal Enterprises Limited C Shoppers Stop Limited C Steel STRIPS Wheels Limited C Westlife Foodworld Limited C Bajel Projects Limited C MII, Deposits, CBLO & Others 3 Nippon India ETF PSU Bank Bee 1 Trep-03 Oct 2023 1	0.53 0.52 0.48 0.45 0.45 0.44 0.42 0.35 0.33 0.30 0.06 0.06 0.68 0.28
Jio Financial Services Ltd C Tata Motors Limited C Piramal Enterprises Limited C Shoppers Stop Limited C Steel STRIPS Wheels Limited C Wankind Pharma Ltd C Westlife Foodworld Limited C Bajel Projects Limited C MMI, Deposits, CBLO & Others 3 Nippon India ETF PSU Bank Bee 1 Trep-03 Oct 2023 1 Axis Mutual Fund - Axis Nifty Bank ETF C	0.52 0.48 0.45 0.44 0.42 0.35 0.33 0.30 0.06 .68 .28
Tata Motors Limited C Piramal Enterprises Limited C Concord Biotech Limited C Shoppers Stop Limited C Steel STRIPS Wheels Limited C Mankind Pharma Ltd C Westlife Foodworld Limited C Bajel Projects Limited C MII, Deposits, CBLO & Others 3 Nippon India ETF PSU Bank Bee 1 Trep-03 Oct 2023 1 Axis Mutual Fund - Axis Nifty Bank ETF C	0.48 0.45 0.44 0.35 0.33 0.30 0.06 .68 .28
Piramal Enterprises Limited C Concord Biotech Limited C Shoppers Stop Limited C Steel STRIPS Wheels Limited C Mankind Pharma Ltd C Westlife Foodworld Limited C Bajel Projects Limited C MII, Deposits, CBLO & Others 3 Nippon India ETF PSU Bank Bee 1 Trep-03 Oct 2023 1 Axis Mutual Fund - Axis Nifty Bank ETF C).45).44).42).35).33).30).06 .68 .28
Shoppers Stop Limited C Steel STRIPS Wheels Limited C Mankind Pharma Ltd C Westlife Foodworld Limited C Bajel Projects Limited C MMI, Deposits, CBLO & Others 3 Nippon India ETF PSU Bank Bee 1 Trep-03 Oct 2023 1 Axis Mutual Fund - Axis Nifty Bank ETF C	0.42 0.35 0.33 0.30 0.06 .68 .28
Steel STRIPS Wheels Limited C Mankind Pharma Ltd C Westlife Foodworld Limited C Bajel Projects Limited C MMI, Deposits, CBLO & Others 3 Nippon India ETF PSU Bank Bee 1 Trep-03 Oct 2023 1 Axis Mutual Fund - Axis Nifty Bank ETF C).35).33).30).06 .68 .28
Mankind Pharma Ltd C Westlife Foodworld Limited C Bajel Projects Limited C MMI, Deposits, CBLO & Others 3 Nippon India ETF PSU Bank Bee 1 Trep-03 Oct 2023 1 Axis Mutual Fund - Axis Nifty Bank ETF C).33).30).06 .68 .28
Westlife Foodworld Limited C Bajel Projects Limited C MMI, Deposits, CBLO & Others 3 Nippon India ETF PSU Bank Bee 1 Trep-03 Oct 2023 1 Axis Mutual Fund - Axis Nifty Bank ETF C).30).06 .68 .28
Bajel Projects Limited C MMI, Deposits, CBLO & Others 3 Nippon India ETF PSU Bank Bee 1 Trep-03 Oct 2023 1 Axis Mutual Fund - Axis Nifty Bank ETF C	.06 .68 .28
Nippon India ETF PSU Bank Bee 1 Trep-03 Oct 2023 1 Axis Mutual Fund - Axis Nifty Bank ETF C	.28
Nippon India ETF PSU Bank Bee 1 Trep-03 Oct 2023 1 Axis Mutual Fund - Axis Nifty Bank ETF C	.28
Trep-03 Oct 2023 1 Axis Mutual Fund - Axis Nifty Bank ETF C	
	. <u> </u>
Coole & Coole Francisco Loope).98
Cash & Cash Equivalent 0).23
Pure Equity Fund	
	.01
).01
Equity 95	5.45
	.73
	., s .38
Hindustan Unilever Limited 7	.32
Nestle India Limited 6	6.40
	.13
	8.75
	3.67 3.53
	8.50
	3.49
GAIL (India) Limited 3	8.40
	8.30
· · · · · · · · · · · · · · · · · · ·	3.17
	3.12 3.11
	3.07
	2.37
Supriya Lifescience Limited 2	2.33
	.89
	.67
	.65 .64
	.04
	.41
Sona Blw Precision Forgings Limited 1	.41
	.37
	.36
Clean Science Technologies Limited 1	.23 .21
Il ninarts India Limited 1	. 4 1
	.05
MTAR Technologies 1	.05 .02
MTAR Technologies 1 Avalon Technologies Limited 1	
MTAR Technologies 1 Avalon Technologies Limited 1 Krsnaa Diagnostics 0 Vishnu Chemicals Limited 0	.02).95).63
MTAR Technologies 1 Avalon Technologies Limited 1 Krsnaa Diagnostics 0 Vishnu Chemicals Limited 0 GE Power India Limited 0	.02).95).63).38
MTAR Technologies 1 Avalon Technologies Limited 1 Krsnaa Diagnostics 0 Vishnu Chemicals Limited 0 GE Power India Limited 0 SJS Enterprises 0	.02).95).63).38).34
MTAR Technologies 1 Avalon Technologies Limited 1 Krsnaa Diagnostics 0 Vishnu Chemicals Limited 0 GE Power India Limited 0 SJS Enterprises 0 JSW Infrastructure Limited 0	.02).95).63).38).34).02
MTAR Technologies 1 Avalon Technologies Limited 1 Krsnaa Diagnostics 0 Vishnu Chemicals Limited 0 GE Power India Limited 0 SJS Enterprises 0 JSW Infrastructure Limited 0 MMI, Deposits, CBL0 & Others 4	.02).95).63).38).34).02
MTAR Technologies 1 Avalon Technologies Limited 1 Krsnaa Diagnostics 0 Vishnu Chemicals Limited 0 GE Power India Limited 0 SJS Enterprises 0 JSW Infrastructure Limited 0 MMI, Deposits, CBLO & Others 4 Trep-03 Oct 2023 4	.02 0.95 0.63 0.38 0.34 0.02 .55
MTAR Technologies 1 Avalon Technologies Limited 1 Krsnaa Diagnostics 0 Vishnu Chemicals Limited 0 GE Power India Limited 0 SJS Enterprises 0 JSW Infrastructure Limited 0 MMI, Deposits, CBLO & Others 4 Trep-03 Oct 2023 4 Cash & Cash Equivalent 0	.02).95).63).38).34).02
MTAR Technologies 1 Avalon Technologies Limited 1 Krsnaa Diagnostics 0 Vishnu Chemicals Limited 0 GE Power India Limited 0 SJS Enterprises 0 JSW Infrastructure Limited 0 MMI, Deposits, CBLO & Others 4 Trep-03 Oct 2023 4	.02 0.95 0.63 0.38 0.34 0.02 .55
MTAR Technologies 1 Avalon Technologies Limited 1 Krsnaa Diagnostics 0 Vishnu Chemicals Limited 0 GE Power India Limited 0 SJS Enterprises 0 JSW Infrastructure Limited 0 MNI, Deposits, CBL0 & Others 4 Trep-03 Oct 2023 4 Cash & Cash Equivalent 0	.02 0.95 0.63 0.38 0.34 0.02 .55
MTAR Technologies 1 Avalon Technologies Limited 1 Krsnaa Diagnostics 0 Vishnu Chemicals Limited 0 GE Power India Limited 0 SJS Enterprises 0 JSW Infrastructure Limited 0 MNI, Deposits, CBL0 & Others 4 Trep-03 Oct 2023 4 Cash & Cash Equivalent 0 Value & Momentum Fund 0	.02).95).63).38).34).02 .55 (.03).52
MTAR Technologies 1 Avalon Technologies Limited 1 Krsnaa Diagnostics 0 Vishnu Chemicals Limited 0 GE Power India Limited 0 SJS Enterprises 0 JSW Infrastructure Limited 0 MMI, Deposits, CBLO & Others 4 Trep-03 Oct 2023 4 Cash & Cash Equivalent 0 Value & Momentum Fund 0 5.50% Britannia Bonus NCD (MD 03/06/2024) 0	.02 0.95 0.63 0.38 0.34 0.02 .55 0.52
MTAR Technologies 1 Avalon Technologies Limited 1 Krsnaa Diagnostics 0 Vishnu Chemicals Limited 0 GE Power India Limited 0 SJS Enterprises 0 JSW Infrastructure Limited 0 MMI, Deposits, CBLO & Others 4 Trep-03 Oct 2023 4 Cash & Cash Equivalent 0 Value & Momentum Fund 0 5.50% Britannia Bonus NCD (MD 03/06/2024) 0 Equity 96	.02 0.95 0.63 0.38 0.34 0.02 55 6.03 0.52
MTAR Technologies 1 Avalon Technologies Limited 1 Krsnaa Diagnostics 0 Vishnu Chemicals Limited 0 GE Power India Limited 0 SJS Enterprises 0 JSW Infrastructure Limited 0 MII, Deposits, CBLO & Others 4 Trep-03 Oct 2023 4 Cash & Cash Equivalent 0 SJS0% Britannia Bonus NCD (MD 03/06/2024) 0 Equity 96 HDFC Bank Limited 8	.02 0.95 0.63 0.38 0.34 0.02 .55 0.52
MTAR Technologies 1 Avalon Technologies Limited 1 Krsnaa Diagnostics 0 Vishnu Chemicals Limited 0 GE Power India Limited 0 SJS Enterprises 0 JSW Infrastructure Limited 0 MNI, Deposits, CBLO & Others 4 Trep-03 Oct 2023 4 Cash & Cash Equivalent 0 SJS0% Britannia Bonus NCD (MD 03/06/2024) 0 Equity 9 HDFC Bank Limited 7	.02 0.95 0.63 0.38 0.34 0.02 0.55 0.55 0.55 0.01 0.01 0.01 0.01 0.01

Tata Consultancy Services Limited3.53Glaxosmithkline Pharmaceuticals Limited3.17Hindustan Unilever Limited3.03Supriya Lifescience Limited3.04State Bank Of India3.03Rural Electrification Corporation Limited2.79Baja Electricals Limited2.78Bank Of Maharashtra2.67SJS Enterprises2.56Kirkoskar Oli Engines Limited2.54Uniparts India Limited2.14Larsen And Toubro Limited2.19Blue Dart Express Ltd2.02Divgi Torqtransfer Systems Limited1.67JK. Lakshmi Cement Limited1.54HCL Technologies Limited1.57HPCL Limited1.57MTPC Limited1.57MTPC Limited1.30Gujarat State Petronet Limited1.45Shoppers Stop Limited1.22Kotak Mahindra Bank Limited1.10JVN Limited1.03Sheela Foam Limited1.10Sheela Foam Limited1.10Sheela Foam Limited1.03Gujarat State Petronet Limited1.03Krana Diagnostics0.97Vishnu Chemicals Limited0.62Coal India Limited0.58Mindra Logistics Limited0.52Ujjivan Small Finance Bank Ltd0.52Ujjivan Small Finance Bank Ltd0.52Usinu Chemicals Limited0.53Ge Power India Limited0.52United0.51Ge Power Grid Corporation Of India Limited0.52Ujjivan Sma
Glaxosmithkline Pharmaceuticals Limited3.17Hindustan Unilever Limited3.07Supriya Lifescience Limited3.03Rural Electrification Corporation Limited2.79Bajaj Electricals Limited2.78Bank Of Maharashtra2.66SJS Enterprises2.56Kirtoskar Oil Engines Limited2.51Nazara Technologies Ltd2.44Larsen And Toubro Limited2.02Divgi Torqtransfer Systems Limited1.67J.K. Lakshmi Cernent Limited1.57Rhat Express Ltd2.02Divgi Torqtransfer Systems Limited1.57NTPC Limited1.57Bharat Electronics Limited1.57Shoppers Stop Limited1.37Tata Steel Limited1.30Gujarat State Petronet Limited1.22Interglobe Aviation Limited1.18Sheela Foam Limited1.10SJVN Limited1.03Sylvn Limited1.03Frana Diagnostics0.97Vishnu Chemicals Limited0.73Tech Mahindra Bank Limited0.73Tech Mahindra Limited0.53Shriram Transport Finance Company Limited0.52Jingiran State Petronet Limited0.53Shriram Transport Finance Company Limited0.52Jujar State Petronet Limited0.53Shriram Transport Finance Company Limited0.52Jujar State Petronet Limited0.53Shriram Transport Finance Company Limited0.52Jujara State Petronet Limited0.53Shriram Transport
Supriya Lifescience Limited3.04State Bank Of India3.03Rural Electrification Corporation Limited2.78Bajaj Electricals Limited2.78Bank Of Maharashtra2.67SJS Enterprises2.56Kirkoskar Oll Engines Limited2.54Uniparts India Limited2.54Nazara Technologies Ltd2.44Larsen And Toubro Limited2.19Blue Dart Express Ltd2.02Divgi Torqtransfer Systems Limited1.67J.K. Lakshmi Cement Limited1.58HCL Technologies Limited1.57Bharat Electronics Limited1.57Bharat Electronics Limited1.37Tata Steel Limited1.30Gujarat State Petronet Limited1.34NHPC Limited1.37Tata Steel Limited1.37Tata Steel Limited1.18Shepers Stop Limited1.17LiC Housing Finance Limited1.18Sheale Foam Limited1.03Krsnaa Diagnostics0.97Vishnu Chemicals Limited0.93Tata Communications Limited0.78GE Power India Limited0.53Joi Financial Services Ltd0.78Ge Power India Limited0.53Shriam Transport Finance Company Limited0.51Ujiyan Small Finance Bank Ltd0.52Ujiyan Small Finance Bank Ltd0.52Ujiyan Small Finance Company Limited0.53Gas Company Limited0.53Gas As Cash Equivalent-0.03Capped Nifty Index Fund0.
State Bank Of India3.03Rural Electrification Corporation Limited2.79Baja Electricals Limited2.78Bank Of Maharashtra2.67SJS Enterprises2.56Kirloskar Oil Engines Limited2.54Uniparts India Limited2.51Nazara Technologies Ltd2.44Larsen And Toubro Limited2.19Blue Dart Express Ltd2.02Divgi Torqtransfer Systems Limited1.67J.K. Lakshmi Cement Limited1.57NTPC Limited1.57Bharat Electronics Limited1.54Zee Entertainment Enterprises Limited1.34NHPC Limited1.30Gujarat State Petronet Limited1.30Gujarat State Petronet Limited1.17LIC Housing Finance Limited1.17LIC Housing Finance Limited1.03Sinsna Diagnostics0.97Yishnu Chemicals Limited0.93Tata Steel Corporation Of India Limited0.66Indusind Bank Limited0.62Shriram Transport Finance Company Limited0.53Shriram Transport Finance Company Limited0.53Shriram Transport Finance Company Limited0.53Shriram Transport Finance Company Limited0.52Bharat Heavy Electricals Limited0.53Shriram Transport Finance Company Limited0.52Bharat Heavy Electricals Limited0.52Bharat Heavy Electricals Limited0.53Shriram Transport Finance Company Limited0.51Gujarat Gas Company Limited0.52Bhara
Rural Electrification Corporation Limited2.79Bajaj Electricals Limited2.78Bank Of Maharashtra2.67SJS Enterprises2.56Kirloskar Oll Engines Limited2.51Nazara Technologies Ltd2.44Larsen And Toubro Limited2.19Blue Dart Express Ltd2.02Divgi Torqtransfer Systems Limited1.67J.K. Lakshmi Cernent Limited1.54HCL Technologies Limited1.57NTPC Limited1.57Bharat Electronics Limited1.54Shoppers Stop Limited1.57Stoppers Stop Limited1.37Tata Steel Limited1.34NHPC Limited1.22Interglobe Aviation Limited1.18Sheela Foam Limited1.17LiC Housing Finance Limited1.03Synk Limited0.93Tata Communications Limited0.93Tata Communications Limited0.73Tech Mahindra Bank Limited0.73Tech Mahindra Elimited0.73Sheela Foam Limited0.73Tata Communications Limited0.62Ji Orinancial Services Ltd0.62Di Financial Services Ltd0.52Bharat Heavy Electricals Limited0.53Mahindra Limited0.52Binarat Heavy Electricals Limited0.52Ujivan Small Finance Bank Ltd0.52Ujivan Small Finance Bank Ltd0.52Bharat Heavy Electricals Limited0.33GALL (India) Limited0.33GALL (India) Limited0.33 <t< td=""></t<>
Bajaj Electricals Limited2.78Bank Of Maharashtra2.67SJS Enterprises2.56Kirkoskar Oil Engines Limited2.54Uniparts India Limited2.51Nazara Technologies Ltd2.44Larsen And Toubro Limited2.19Blue Dart Express Ltd2.02Divgi Torqtransfer Systems Limited1.67JK. Lakshmi Cement Limited1.57HCL Technologies Limited1.57Bharat Electronics Limited1.57Bharat Electronics Limited1.37Tata Steel Limited1.37Tata Steel Limited1.22Interglobe Aviation Limited1.22Interglobe Aviation Limited1.17LIC Housing Finance Limited1.10SylvN Limited1.03Krsnaa Diagnostics0.97Vishnu Chemicals Limited0.78Jo Financial Services Ltd0.78Ger Over India Limited0.52Jio Financial Services Ltd0.78Ger Over India Limited0.53Shriram Transport Finance Company Limited0.52Ujivan Small Finance Bank Ltd0.52Ujivan Small Finance Bank Ltd0.52Ujivan Small Finance Bank Ltd0.53Shriram Transport Finance Company Limited0.44India Dil Corporation Of India Limited0.52Ujivan Small Finance Bank Ltd0.52Ujivan Small Finance Bank Ltd0.52Ujivan Small Finance Bank Ltd0.52Ujivan Small Finance Bank Ltd0.52Ujivan Small Finance Company Limited
Bank Of Maharashtra2.67SJS Enterprises2.56Kirloskar Oli Engines Limited2.54Uniparts India Limited2.51Nazara Technologies Ltd2.44Larsen And Toubro Limited2.19Blue Dart Express Ltd2.02Dirgi Torqtransfer Systems Limited1.67J.K. Lakshmi Cement Limited1.58HCL Technologies Limited1.57Bharat Electronics Limited1.57Bharat Electronics Limited1.37Tata Steel Limited1.30Gujarat State Petronet Limited1.22Interglobe Aviation Limited1.17Lin Lussing Finance Limited1.17Lin Lussing Finance Limited1.10SlyNu Limited1.03Krsnaa Diagnostics0.97Vishnu Chemicals Limited0.73Tata Communications Limited0.78GE Power India Limited0.73Tata Communications Limited0.78Jo Financial Services Ltd0.78Jo Financial Services Ltd0.53Shriram Transport Finance Company Limited0.52Ujivan Small Finance Bank Ltd0.52Ujivan Small Finance Bank Ltd0.52Ujivan Small Finance Bank Ltd0.53Shriram Transport Finance Company Limited0.44India Limited0.33GALL (India) Limited0.33GALL (India) Limited0.53Shriram Transport Finance Company Limited0.52Ujivan Small Finance Bank Ltd0.52Ujivan Small Finance Bank Ltd0.52
SJS Enterprises2.56Kirloskar Oil Engines Limited2.54Uniparts India Limited2.51Nazara Technologies Ltd2.44Larsen And Toubro Limited2.19Blue Dart Express Ltd2.02Divgi Torqtransfer Systems Limited1.67J.K. Lakshmi Cement Limited1.68HCL Technologies Limited1.57Bharat Electronics Limited1.54Zee Entertainment Enterprises Limited1.34Tata Steel Limited1.37Tata Steel Limited1.37Gujarat State Petronet Limited1.22Interglobe Aviation Limited1.18Sheela Foam Limited1.10SJVN Limited1.03Krsnaa Diagnostics0.97Vishnu Chemicals Limited0.78Jo Financial Services Ltd0.78Ge Power India Limited0.52Undial Limited0.53Shriram Transport Finance Company Limited0.52Ujivan Small Finance Bank Ltd0.52Ujivan Small Finance Bank Ltd0.52Ujivan Small Finance Bank Ltd0.52Ujivan Small Finance Bank Ltd0.53Shriram Transport Finance Company Limited0.44Bajel Projects Limited0.33GAL (India) Limited0.33G
Kirloskar Oil Engines Limited2.54Uniparts India Limited2.51Nazara Technologies Ltd2.44Larsen And Toubro Limited2.02Divgi Torqtransfer Systems Limited1.67J.K. Lakshmi Cement Limited1.64Archean Chemicals Limited1.57NTPC Limited1.57Bharat Electronics Limited1.54Zee Entertainment Enterprises Limited1.37Tata Steel Limited1.30Gujarat State Petronet Limited1.30Gujarat State Petronet Limited1.17LIC Housing Finance Limited1.17LIC Housing Finance Limited1.17LIC Housing Finance Limited0.93Tata Corporation Of India Limited0.88Power Grid Corporation Of India Limited0.78GE Power India Limited0.73Tech Mahindra Bank Limited0.52Juip Finance Limited0.53Shriram Transport Finance Company Limited0.52Ujivan Small Finance Bank Ltd0.52Ujivan Small Finance Bank Ltd0.52Bharat Heavy Electricals Limited0.33GALL (India) Limited0.44India Oil Corporation Limited0.44India Oil Corporation Limited0.33GALL (India) Limited0.33GALL (India) Limited0.33Gapped Nifty Index Fund0.33Gash Campany Limited0.33Gash Campany Limited0.33Gash Cash Equivalent-0.03Cash & Cash Equivalent-0.03Cash & Cash Equivalent <td< td=""></td<>
Uniparts India Limited2.51Nazara Technologies Ltd2.44Larsen And Toubro Limited2.19Blue Dart Express Ltd2.02Divgi Torqtransfer Systems Limited1.67J.K. Lakshmi Cement Limited1.58HCL Technologies Limited1.57Bharat Electronics Limited1.57Bharat Electronics Limited1.37Tata Steel Limited1.30Gujarat State Petronet Limited1.22Interglobe Aviation Limited1.17LIC Housing Finance Limited1.17LIC Housing Finance Limited1.17LIC Housing Finance Limited1.03Sheela Foam Limited1.03Krishaa Diagnostics0.97Vishnu Chemicals Limited0.88Jio Financial Services Ltd0.78GE Power India Limited0.51Industing Bank Limited0.52Ujivan Small Finance Bank Ltd0.52Ujivan Small Finance Bank Ltd0.52Ujivan Small Finance Bank Ltd0.52Bharat Heavy Electricals Limited0.33GALL (India) Limited0.33GALL (India) Limited0.33GALL (India) Limited0.33GALL (India) Limited0.51Shriram Transport Finance Company Limited0.51Mahindra Logistics Limited0.33GALL (India) Limited0.33GALL (India) Limited0.33GALL (India) Limited0.33GALL (India) Limited0.33GALL (India) Limited0.33Gujarat Gas Company Limited
Nazara Technologies Ltd2.44Larsen And Toubro Limited2.19Blue Dart Express Ltd2.02Divgi Torqtransfer Systems Limited1.67J.K. Lakshmi Cement Limited1.58HCL Technologies Limited1.57NTPC Limited1.57Bharat Electronics Limited1.45Zee Entertainment Enterprises Limited1.37Tata Steel Limited1.30Gujarat State Petronet Limited1.27Kotak Mahindra Bank Limited1.27Kotak Mahindra Bank Limited1.17LiC Housing Finance Limited1.17LiC Housing Finance Limited1.10SyNV Limited0.93Yinshnu Chemicals Limited0.93Krsnaa Diagnostics0.97Vishnu Chemicals Limited0.78GE Power India Limited0.78GE Power India Limited0.51IndusInd Bank Limited0.62Coal India Limited0.52Ujivan Small Finance Bank Ltd0.52Ujivan Small Finance Bank Ltd0.52Ujivan Small Finance Bank Ltd0.52Ujivan Small Finance Bank Ltd0.53Shriram Transport Finance Company Limited0.44India Limited0.64India Limited0.33GAIL (India) Limited0.03Cash & Cash E
Larsen And Toubro Limited2.19Blue Dart Express Ltd2.02Divgi Torqtransfer Systems Limited1.67J.K. Lakshmi Cement Limited1.64Archean Chemicals Limited1.57NTPC Limited1.57Bharat Electronics Limited1.57Shoppers Stop Limited1.37Tata Steel Limited1.30Gujarat State Petronet Limited1.22Interglobe Aviation Limited1.17Linterglobe Aviation Limited1.17Li C Housing Finance Limited1.10SlyNu Limited1.03Krsnaa Diagnostics0.97Vishnu Chemicals Limited0.93Tata Communications Limited0.93Tata Communications Limited0.93Gip Finance Limited0.73GE Power India Limited0.73Ge Power India Limited0.52Ujivan Small Finance Bank Ltd0.52Ujivan Small Finance Bank Ltd0.53Shriram Transport Finance Company Limited0.44India Limited0.33GAIL (India) Limited0.33G
Blue Dart Express Ltd2.02Divgi Torqtransfer Systems Limited1.67J.K. Lakshmi Cement Limited1.68Archean Chemicals Limited1.57NTPC Limited1.57Bharat Electronics Limited1.54Zee Entertainment Enterprises Limited1.37Tata Steel Limited1.37Gujarat State Petronet Limited1.37Kotak Mahindra Bank Limited1.22Interglobe Aviation Limited1.17LIC Housing Finance Limited1.10SJVN Limited1.03Krsnaa Diagnostics0.97Vishnu Chemicals Limited0.93Tact Comportion Of India Limited0.78Jo Financial Services Ltd0.78Jo Financial Services Ltd0.78Gaulard Bank Limited0.52Uijavar Gas Company Limited0.53Shriram Transport Finance Company Limited0.52Ujjivan Small Finance Bank Ltd0.52Ujjivan Small Finance Bank Ltd0.52Ujjivan Small Finance Bank Ltd0.53GALL (India) Limited0.33GALL (India) Limited0.33 <t< td=""></t<>
Blue Dart Express Ltd2.02Divgi Torqtransfer Systems Limited1.67J.K. Lakshmi Cement Limited1.68Archean Chemicals Limited1.57NTPC Limited1.57Bharat Electronics Limited1.54Zee Entertainment Enterprises Limited1.37Tata Steel Limited1.37Gujarat State Petronet Limited1.37Kotak Mahindra Bank Limited1.22Interglobe Aviation Limited1.17LIC Housing Finance Limited1.10SJVN Limited1.03Krsnaa Diagnostics0.97Vishnu Chemicals Limited0.93Tact Comportion Of India Limited0.78Jo Financial Services Ltd0.78Jo Financial Services Ltd0.78Gaulard Bank Limited0.52Uijavar Gas Company Limited0.53Shriram Transport Finance Company Limited0.52Ujjivan Small Finance Bank Ltd0.52Ujjivan Small Finance Bank Ltd0.52Ujjivan Small Finance Bank Ltd0.53GALL (India) Limited0.33GALL (India) Limited0.33 <t< td=""></t<>
Divgi Torqtransfer Systems Limited1.67J.K. Lakshmi Cement Limited1.64Archean Chemicals Limited1.57HCL Technologies Limited1.57MTPC Limited1.57Bharat Electronics Limited1.45Shoppers Stop Limited1.37Tata Steel Limited1.37Gujarat State Petronet Limited1.22Interglobe Aviation Limited1.22Interglobe Aviation Limited1.18Sheela Foam Limited1.03SJVN Limited1.03JVI Limited1.03SJVN Limited1.03SJVN Limited0.93Tata Communications Limited0.88Power Grid Corporation Of India Limited0.86Jio Financial Services Ltd0.78GE Power India Limited0.62Coal India Limited0.53Shriram Transport Finance Company Limited0.52Ujivan Small Finance Bank Ltd0.52Ujivan Small Finance Bank Ltd0.52Bharat Heavy Electricals Limited0.33GALL (India) Limited0.44India Oil Corporation Limited0.44India Oil Corporation Limited0.33GALL (India) Limited0.33Gashabh Instruments Limited0.33GALL (India) Limited0.33GALL (India) Limited0.33Gujart Gas Company Limited0.33Gashabh Instruments Limited0.33Gashabh Instruments Limited0.33GALL (India) Limited0.33Gashabh Instruments Limited0.33
J.K. Lakshmi Cement Limited1.64Archean Chemicals Limited1.58HCL Technologies Limited1.57NTPC Limited1.57Bharat Electronics Limited1.54Zee Entertainment Enterprises Limited1.45Shoppers Stop Limited1.37Tata Steel Limited1.37Gujarat State Petronet Limited1.27Kotak Mahindra Bank Limited1.22Interglobe Aviation Limited1.18Sheela Foam Limited1.10SJVN Limited0.93Tata Communications Limited0.93Tata Communications Limited0.93Tata Communications Limited0.78GE Power India Limited0.78Jio Financial Services Ltd0.78Ge Power India Limited0.53Shriram Transport Finance Company Limited0.52Uijivan Small Finance Bank Ltd0.52Uijivan Small Finance Bank Ltd0.52Bharat Heavy Electricals Limited0.33GALL (India) Limited0.44India Oil Corporation Limited0.44India Oil Corporation Limited0.33GALL (India) Limited0.33GALL (India) Limited0.33GALL (India) Limited0.33Gas Company Limited0.33Gas Company Limited0.33Gujart Gas Company Limited0.33Gula Limited0.33Gash Lamited0.33GALL (India) Limited0.33GALL (India) Limited0.33Gash Sash Equivalent-0.03Capped
Archean Chemicals Limited1.58HCL Technologies Limited1.57NTPC Limited1.57Bharat Electronics Limited1.54Zee Entertainment Enterprises Limited1.37Tata Steel Limited1.34NHPC Limited1.30Gujarat State Petronet Limited1.22Kotak Mahindra Bank Limited1.17Linterglobe Aviation Limited1.10SyNU Limited1.03Krana Diagnostics0.97Vishnu Chemicals Limited0.88Power Grid Corporation Of India Limited0.88Jio Financial Services Ltd0.78GE Power India Limited0.62Loal India Limited0.53Shriram Transport Finance Company Limited0.52Ujivan Small Finance Bank Ltd0.52Ujivan Small Finance Bank Ltd0.52Ujivan Small Finance Bank Ltd0.53Shriram Transport Finance Company Limited0.44India Limited0.33GALL (India) Limited
HCL Technologies Limited1.57NTPC Limited1.57Bharat Electronics Limited1.54Zee Entertainment Enterprises Limited1.45Shoppers Stop Limited1.37Tata Steel Limited1.30Gujarat State Petronet Limited1.27Kotak Mahindra Bank Limited1.27Kotak Mahindra Bank Limited1.18Sheele Foam Limited1.17LIC Housing Finance Limited1.03Krsnaa Diagnostics0.97Vishnu Chemicals Limited0.93Jata Communications Limited0.88Jio Financial Services Ltd0.78GE Power India Limited0.51IndusInd Bank Limited0.62Local India Limited0.53Shriram Transport Finance Company Limited0.51Ujivan Small Finance Bank Ltd0.52Ujivan Small Finance Bank Ltd0.52Ujivan Small Finance Bank Ltd0.53Shriram Transport Finance Company Limited0.44India Ol Corporation Limited0.41Bajel Projects Limited0.33GAIL (India) Limited0.33GAIL (India) Limited0.03Capped Nifty Index Fund0.03Rishabh Instruments Limited0.03Reliance Industries Limited0.03Reliance Industries Limited8.74HDFC Bank Limited8.74HDFC Bank Limited8.74HDFC Bank Limited6.87
NTPC Limited1.57Bharat Electronics Limited1.54Zee Entertainment Enterprises Limited1.35Shoppers Stop Limited1.37Tata Steel Limited1.30Gujarat State Petronet Limited1.27Kotak Mahindra Bank Limited1.22Interglobe Aviation Limited1.18Sheela Foam Limited1.10SJVN Limited1.03Krsnaa Diagnostics0.97Vishnu Chemicals Limited0.93Tata Communications Limited0.89Power Grid Corporation Of India Limited0.78GE Power India Limited0.73Tech Mahindra Limited0.66Indusind Bank Limited0.658Jio Financial Services Ltd0.78GE Power India Limited0.53Shriram Transport Finance Company Limited0.52Ujjivan Small Finance Bank Ltd0.51Gujarat Gas Company Limited0.44India Optorst, CBLO & Others3.01Trep-03 Oct 20233.04Cash & Cash Equivalent-0.03Capped Nifty Index Fund8.74HDFC Bank Limited8.74IDFC Bank Limited8.74IDFC Bank Limited8.74
Bharat Electronics Limited1.54Zee Entertainment Enterprises Limited1.45Shoppers Stop Limited1.37Tata Steel Limited1.34NHPC Limited1.30Gujarat State Petronet Limited1.22Kotak Mahindra Bank Limited1.22Interglobe Aviation Limited1.18Sheela Foam Limited1.17LIC Housing Finance Limited1.03Krsnaa Diagnostics0.97Vishnu Chemicals Limited0.93Tata Communications Limited0.88Power Grid Corporation Of India Limited0.73GE Power India Limited0.73GE Power India Limited0.62Lodu India Limited0.52Ujivan Small Finance Bank Ltd0.52Ujivan Small Finance Bank Ltd0.52Ujivan Small Finance Bank Ltd0.53Shriram Transport Finance Company Limited0.44India Oil Corporation Limited0.44India Oil Corporation Limited0.33GALL (India) Limited0.33GALL (India) Limited0.33GALL (India) Limited0.33GALL (India) Limited0.33GALL (India) Limited0.33GALL (India) Limited0.01MMI, Deposits, CBLO & Others3.01Trep-03 Oct 20233.04Cash & Cash Equivalent-0.03Equity99.32Reliance Industries Limited8.74HDFC Bank Limited6.87ICIC Bank Limited6.87
Zee Entertainment Enterprises Limited1.45Shoppers Stop Limited1.37Tata Steel Limited1.34NHPC Limited1.20Gujarat State Petronet Limited1.27Kotak Mahindra Bank Limited1.22Interglobe Aviation Limited1.17LIC Housing Finance Limited1.03SJVN Limited0.93Krsnaa Diagnostics0.97Vishnu Chemicals Limited0.88Power Grid Corporation Of India Limited0.78Ge Power India Limited0.73Tech Mahindra Limited0.62Jojar State Schompany Limited0.53Shriram Transport Finance Company Limited0.52Ujivan Small Finance Bank Ltd0.52Ujivan Small Finance Bank Ltd0.52Bharat Heavy Electricals Limited0.33GALL (India) Limited0.33GALL (India) Limited0.33GALL (India) Limited0.51Bharat Heavy Electricals Limited0.51Bharat Heavy Electricals Limited0.33GALL (India) Limited0.01MMI, Deposits, CBLO & Others3.01Trep-03 Oct 20233.04Cash & Cash Equivalent-0.03Equity99.32Reliance Industries Limited8.74HDFC Bank Limited8.87ICIC Bank Limited6.87
Shoppers Stop Limited1.37Tata Steel Limited1.34NHPC Limited1.30Gujarat State Petronet Limited1.27Kotak Mahindra Bank Limited1.22Interglobe Aviation Limited1.18Sheela Foam Limited1.17LIC Housing Finance Limited1.03SJVN Limited0.93Krsnaa Diagnostics0.97Vishnu Chemicals Limited0.88Power Grid Corporation Of India Limited0.86Jio Financial Services Ltd0.78GE Power India Limited0.62Local India Limited0.53Shriram Transport Finance Company Limited0.52Ujjivan Small Finance Bank Ltd0.52Ujjivan Small Finance Bank Ltd0.51Gujaret Gas Company Limited0.44India Oil Corporation Limited0.44India Oil Corporation Limited0.33GALL (India) Limited0.33GALL (India) Limited0.33GALL (India) Limited0.33GALL (India) Limited0.33GALL (India) Limited0.01MMI, Deposits, CBLO & Others3.01Trep-03 Oct 20233.04Cash & Cash Equivalent-0.03Equity99.32Reliance Industries Limited8.74HDFC Bank Limited8.74HDFC Bank Limited6.87
Tata Steel Limited1.34NHPC Limited1.30Gujarat State Petronet Limited1.27Kotak Mahindra Bank Limited1.27Kotak Mahindra Bank Limited1.17Linterglobe Aviation Limited1.18Sheela Foam Limited1.10SJVN Limited1.03Krisnaa Diagnostics0.97Vishnu Chemicals Limited0.89Power Grid Corporation Of India Limited0.86Jio Financial Services Ltd0.78GE Power India Limited0.62Coal India Limited0.53Shriram Transport Finance Bank Ltd0.52Ujiyan Small Finance Bank Ltd0.52Ujiyan Small Finance Bank Ltd0.52Gujarat Gas Company Limited0.44India Limited0.33GAIL (India) Limite
NHPC Limited1.30Gujarat State Petronet Limited1.27Kotak Mahindra Bank Limited1.22Interglobe Aviation Limited1.18Sheela Foam Limited1.17LIC Housing Finance Limited1.03Krsnaa Diagnostics0.97Vishnu Chemicals Limited0.93Tata Communications Limited0.89Power Grid Corporation Of India Limited0.78GE Power India Limited0.73Tech Mahindra Limited0.66Indusind Bank Limited0.66Indusind Bank Limited0.66Coal India Limited0.53Shriram Transport Finance Company Limited0.52Ujjivan Small Finance Bank Ltd0.52Ujjava Gas Company Limited0.41Bajel Projects Limited0.33GAIL (India) Limited0.33GAIL (India) Limited0.03Capped Nifty Index Fund0.03Relance Industries Limited0.03Lapped Nifty Index Fund8.74HDFC Bank Limited8.74HDFC Bank Limited6.87
Gujarat State Petronet Limited1.27Kotak Mahindra Bank Limited1.22Interglobe Aviation Limited1.18Sheela Foam Limited1.17LIC Housing Finance Limited1.01SJVN Limited1.03Krsnaa Diagnostics0.97Vishnu Chemicals Limited0.89Jata Communications Limited0.89Jo Financial Services Ltd0.78GE Power India Limited0.66India Limited0.53Shriram Transport Finance Company Limited0.52Uijivan Small Finance Bank Ltd0.52Ujivan Small Finance Bank Ltd0.53GAIL (India) Limited0.33GAIL (India) Limited0.51Guigart Gas Company Limited0.51Guigart Gas Company Limited0.44Bajel Projects Limited0.33GAIL (India) Limited0.33GAIL (India) Limited0.03Capped Nifty Index Fund0.03Capped Nifty Index Fund0.03Reliance Industries Limited0.03Caphed Nifty Index Fund8.74HDFC Bank Limited8.45ICICI Bank Limited6.87
Kotak Mahindra Bank Limited1.22Interglobe Aviation Limited1.18Sheela Foam Limited1.17LIC Housing Finance Limited1.01SJVN Limited1.03Krsnaa Diagnostics0.97Vishnu Chemicals Limited0.93Tata Communications Limited0.89Power Grid Corporation Of India Limited0.86Jio Financial Services Ltd0.78GE Power India Limited0.62IndusInd Bank Limited0.62Coal India Limited0.53Shriram Transport Finance Company Limited0.52Ujiran Small Finance Bank Ltd0.52Ujiran Small Finance Bank Ltd0.51Gujarat Gas Company Limited0.44India Oil Corporation Limited0.33GALL (India) Limited0.33GALL (India) Limited0.33GALL (India) Limited0.33GALL (India) Limited0.33GALL (India) Limited0.01MMI, Deposits, CBLO & Others3.01Trep-03 Oct 20233.04Cash & Cash Equivalent-0.03Equity99.32Reliance Industries Limited8.74HDFC Bank Limited8.74HDFC Bank Limited6.87
Interglobe Aviation Limited1.18Sheela Foam Limited1.17LIC Housing Finance Limited1.01SJVN Limited1.03Krsnaa Diagnostics0.97Vishnu Chemicals Limited0.93Tata Communications Limited0.89Power Grid Corporation Of India Limited0.86Jio Financial Services Ltd0.78GE Power India Limited0.62Coal India Limited0.62Coal India Limited0.53Shriram Transport Finance Company Limited0.52Ujiyan Small Finance Bank Ltd0.52Bharat Heavy Electricals Limited0.33GALL (India) Limited0.33GALL (India) Limited0.33GALL (India) Limited0.33GALL (India) Limited0.33GALL (India) Limited0.33GALL (India) Limited0.01MMI, Deposits, CBLO & Others3.01Trep-03 Oct 20233.04Cash & Cash Equivalent-0.03Equity99.32Reliance Industries Limited8.74HDFC Bank Limited6.87ICICI Bank Limited6.87
Sheela Foam Limited1.17LIC Housing Finance Limited1.10SJVN Limited1.03Krsnaa Diagnostics0.97Vishnu Chemicals Limited0.93Tata Communications Limited0.89Power Grid Corporation Of India Limited0.86Jio Financial Services Ltd0.78GE Power India Limited0.62Coal India Limited0.53Shriram Transport Finance Bank Ltd0.52Ujivan Small Finance Bank Ltd0.52Bharat Heavy Electricals Limited0.44India O Corporation Limited0.44India O Corporation Limited0.33GALL (India) Limited0.33GALL (India) Limited0.51Shriram Transport Finance Company Limited0.52Ujivan Small Finance Bank Ltd0.52Bharat Heavy Electricals Limited0.33GALL (India) Limited0.33GALL (India) Limited0.33GALL (India) Limited0.01MNI, Deposits, CBLO & Others3.01Trep-03 Oct 20233.04Cash & Cash Equivalent-0.03Capped Nifty Index Fund8.74HDFC Bank Limited8.74HDFC Bank Limited6.87
LIC Housing Finance Limited 1.10 SJVN Limited 1.03 Krsnaa Diagnostics 0.97 Vishnu Chemicals Limited 0.89 Power Grid Corporation Of India Limited 0.89 Power Grid Corporation Of India Limited 0.78 GE Power India Limited 0.73 Tech Mahindra Limited 0.66 IndusInd Bank Limited 0.66 Coal India Limited 0.53 Shriram Transport Finance Company Limited 0.52 Ujjivan Small Finance Bank Ltd 0.52 Bharat Heavy Electricals Limited 0.44 India Instruments Limited 0.41 Bajel Projects Limited 0.33 GAIL (India) Limited 0.33 GAIL (India) Limited 0.01 MIN Deposits, CBLO & Others 3.01 Trep-03 Oct 2023 3.04 Cash & Cash Equivalent -0.03 Capped Nifty Index Fund 8.74 HDFC Bank Limited 8.45 ICIC Bank Limited 6.87
SJVN Limited1.03Krsnaa Diagnostics0.97Vishnu Chemicals Limited0.93Tata Communications Limited0.89Power Grid Corporation Of India Limited0.86Jio Financial Services Ltd0.78GE Power India Limited0.73Tech Mahindra Limited0.66Indusind Bank Limited0.53Shriram Transport Finance Company Limited0.52Ujjivan Small Finance Bank Ltd0.51Gujarat Gas Company Limited0.44India Limited0.33GAIL (India) Limited0.33GAIL (India) Limited0.33GAIL (India) Limited0.33GAIL (India) Limited0.01MNI, Deposits, CBLO & Others3.01Trep-03 Oct 20233.04Cash & Cash Equivalent-0.03Equity99.32Reliance Industries Limited8.74HDFC Bank Limited8.45ICICI Bank Limited6.87
Krsnaa Diagnostics0.97Vishnu Chemicals Limited0.93Tata Communications Limited0.89Power Grid Corporation Of India Limited0.86Jio Financial Services Ltd0.78GE Power India Limited0.73Tech Mahindra Limited0.66IndusInd Bank Limited0.62Coal India Limited0.53Shriram Transport Finance Company Limited0.52Ujivan Small Finance Bank Ltd0.51Gujarat Gas Company Limited0.44India Oil Corporation Limited0.41Bajel Projects Limited0.33GALL (India) Limited0.01MMI, Deposits, CBLO & Others3.01Trep-03 Oct 20233.04Cash & Cash Equivalent-0.03Equity99.32Reliance Industries Limited8.74HDFC Bank Limited8.45ICICI Bank Limited6.87
Vishnu Chemicals Limited 0.93 Tata Communications Limited 0.89 Power Grid Corporation Of India Limited 0.86 Jio Financial Services Ltd 0.78 GE Power India Limited 0.73 Tech Mahindra Limited 0.66 IndusInd Bank Limited 0.62 Coal India Limited 0.53 Mahindra Logistics Limited 0.53 Shriram Transport Finance Company Limited 0.52 Ujjivan Small Finance Bank Ltd 0.52 Bharat Heavy Electricals Limited 0.44 India Oil Corporation Limited 0.44 India Dil Corporation Limited 0.33 GALL (India) Limited 0.33 GALL (India) Limited 0.33 GALL (India) Limited 0.31 Trep-03 Oct 2023 3.04 Cash & Cash Equivalent -0.03 Equity 99.32 Reliance Industries Limited 8.74 HDFC Bank Limited 8.45 ICICI Bank Limited 6.87
Tata Communications Limited 0.89 Power Grid Corporation Of India Limited 0.86 Jio Financial Services Ltd 0.78 GE Power India Limited 0.73 Tech Mahindra Limited 0.62 Coal India Limited 0.62 Coal India Limited 0.53 Shriram Transport Finance Company Limited 0.52 Ujiyan Small Finance Bank Ltd 0.52 Bharat Heavy Electricals Limited 0.51 Gojart Gas Company Limited 0.44 Indian Oil Corporation Limited 0.44 India Oil Corporation Limited 0.33 GALL (India) Limited 0.33 Gashabh Instruments Limited 0.01 MMI, Deposits, CBLO & Others 3.01 Trep-03 Oct 2023 3.04 Cash & Cash Equivalent -0.03 Equity 99.32 Reliance Industries Limited 8.74 HDFC Bank Limited 8.845 ICICI Bank Limited 6.87
Power Grid Corporation Of India Limited 0.86 Jio Financial Services Ltd 0.78 GE Power India Limited 0.73 Tech Mahindra Limited 0.62 Loal India Limited 0.62 Coal India Limited 0.53 Shriram Transport Finance Company Limited 0.52 Ujjivan Small Finance Bank Ltd 0.52 Bharat Heavy Electricals Limited 0.51 Gujarat Gas Company Limited 0.44 India Ol Corporation Limited 0.41 Bajel Projects Limited 0.33 GAIL (India) Limited 0.01 MNI, Deposits, CBLO & Others 3.01 Trep-03 Oct 2023 3.04 Cash & Cash Equivalent -0.03 Equity 99.32 Reliance Industries Limited 8.74 HDFC Bank Limited 8.87 ICICI Bank Limited 6.87
Jio Financial Services Ltd 0.78 GE Power India Limited 0.73 Tech Mahindra Limited 0.66 IndusInd Bank Limited 0.62 Coal India Limited 0.53 Shriram Transport Finance Company Limited 0.52 Ujjivan Small Finance Bank Ltd 0.52 Bharat Heavy Electricals Limited 0.51 Gujarat Gas Company Limited 0.44 India Oli Corporation Limited 0.43 Bajel Projects Limited 0.33 GAIL (India) Limited 0.33 GAIL (India) Corporation Limited 0.01 MNI, Deposits, CBLO & Others 3.01 Trep-03 Oct 2023 3.04 Cash & Cash Equivalent -0.03 Equity 99.32 Reliance Industries Limited 8.74 HDFC Bank Limited 8.45 ICICI Bank Limited 6.87
GE Power India Limited 0.73 Tech Mahindra Limited 0.66 IndusInd Bank Limited 0.62 Coal India Limited 0.53 Mahindra Logistics Limited 0.53 Shriram Transport Finance Company Limited 0.52 Ujjivan Small Finance Bank Ltd 0.52 Gujarat Gas Company Limited 0.44 Indian Oil Corporation Limited 0.41 Bajel Projects Limited 0.33 GAIL (India) Limited 0.33 Rishabh Instruments Limited 0.01 MMI, Deposits, CBLO & Others 3.01 Trep-03 Oct 2023 3.04 Cash & Cash Equivalent -0.03 Equity 99.32 Reliance Industries Limited 8.74 HDFC Bank Limited 8.45 ICICI Bank Limited 6.87
Tech Mahindra Limited 0.66 IndusInd Bank Limited 0.62 Coal India Limited 0.58 Mahindra Logistics Limited 0.53 Shriarm Transport Finance Company Limited 0.52 Ujiyan Small Finance Bank Ltd 0.52 Bharat Heavy Electricals Limited 0.51 Gujarat Gas Company Limited 0.44 Indian Oil Corporation Limited 0.41 Bajel Projects Limited 0.33 GALL (India) Limited 0.33 Rishabh Instruments Limited 0.01 MMI, Deposits, CBLO & Others 3.01 Trep-03 Oct 2023 3.04 Cash & Cash Equivalent -0.03 Equity 99.32 Reliance Industries Limited 8.74 HDFC Bank Limited 8.45 ICICI Bank Limited 6.87
IndusInd Bank Limited 0.62 Coal India Limited 0.58 Mahindra Logistics Limited 0.53 Shriram Transport Finance Company Limited 0.52 Ujjivan Small Finance Bank Ltd 0.52 Bharat Heavy Electricals Limited 0.51 Gujarat Gas Company Limited 0.44 Indian Oil Corporation Limited 0.41 Bajel Projects Limited 0.33 GALL (India) Limited 0.33 Rishabh Instruments Limited 0.01 MMI, Deposits, CBLO & Others 3.01 Trep-03 Oct 2023 3.04 Cash & Cash Equivalent -0.03 Equity 99.32 Reliance Industries Limited 8.74 HDFC Bank Limited 8.45 ICICI Bank Limited 6.87
IndusInd Bank Limited 0.62 Coal India Limited 0.58 Mahindra Logistics Limited 0.53 Shriram Transport Finance Company Limited 0.52 Ujjivan Small Finance Bank Ltd 0.52 Bharat Heavy Electricals Limited 0.51 Gujarat Gas Company Limited 0.44 Indian Oil Corporation Limited 0.41 Bajel Projects Limited 0.33 GALL (India) Limited 0.33 Rishabh Instruments Limited 0.01 MMI, Deposits, CBLO & Others 3.01 Trep-03 Oct 2023 3.04 Cash & Cash Equivalent -0.03 Equity 99.32 Reliance Industries Limited 8.74 HDFC Bank Limited 8.45 ICICI Bank Limited 6.87
Coal India Limited 0.58 Mahindra Logistics Limited 0.53 Shriram Transport Finance Company Limited 0.52 Ujiyan Small Finance Bank Ltd 0.52 Bharat Heavy Electricals Limited 0.51 Gujarat Gas Company Limited 0.44 Indian Oil Corporation Limited 0.41 Bajel Projects Limited 0.33 GALL (India) Limited 0.33 Rishabh Instruments Limited 0.01 MMI, Deposits, CBLO & Others 3.01 Trep-03 Oct 2023 3.04 Cash & Cash Equivalent -0.03 Equity 99.32 Reliance Industries Limited 8.74 HDFC Bank Limited 8.45 ICICI Bank Limited 6.87
Mahindra Logistics Limited 0.53 Shriram Transport Finance Company Limited 0.52 Ujjivan Small Finance Bank Ltd 0.52 Bharat Heavy Electricals Limited 0.51 Gujarat Gas Company Limited 0.44 Indian Oil Corporation Limited 0.44 Bajel Projects Limited 0.33 GAIL (India) Limited 0.33 GAIL (India) Limited 0.33 GAIL (India) Limited 0.01 MMI, Deposits, CBLO & Others 3.01 Trep-03 Oct 2023 3.04 Cash & Cash Equivalent -0.03 Equity 99.32 Reliance Industries Limited 8.74 HDFC Bank Limited 8.45 ICICI Bank Limited 6.87
Shriram Transport Finance Company Limited 0.52 Ujjivan Small Finance Bank Ltd 0.52 Bharat Heavy Electricals Limited 0.51 Gujarat Gas Company Limited 0.44 Indian Oil Corporation Limited 0.44 Bajel Projects Limited 0.33 GAIL (India) Limited 0.33 GAIL (India) Limited 0.33 GAIL (India) Limited 0.01 MNI, Deposits, CBLO & Others 3.01 Trep-03 Oct 2023 3.04 Cash & Cash Equivalent -0.03 Equity 99.32 Reliance Industries Limited 8.74 HDFC Bank Limited 8.45 ICICI Bank Limited 6.87
Ujivan Small Finance Bank Ltd 0.52 Bharat Heavy Electricals Limited 0.51 Gujarat Gas Company Limited 0.44 Indian Oil Corporation Limited 0.41 Bajel Projects Limited 0.33 GAIL (India) Limited 0.33 Rishabh Instruments Limited 0.01 MMI, Deposits, CBLO & Others 3.01 Trep-03 Oct 2023 3.04 Cash & Cash Equivalent -0.03 Equity 99.32 Reliance Industries Limited 8.74 HDFC Bank Limited 8.45 ICICI Bank Limited 6.87
Bharat Heavy Electricals Limited 0.51 Gujarat Gas Company Limited 0.44 Indian Oil Corporation Limited 0.41 Bajel Projects Limited 0.33 GAIL (India) Limited 0.33 Rishabh Instruments Limited 0.01 MMI, Deposits, CBLO & Others 3.01 Trep-03 Oct 2023 3.04 Cash & Cash Equivalent -0.03 Equity 99.32 Reliance Industries Limited 8.74 HDFC Bank Limited 8.45 ICICI Bank Limited 6.87
Gujarat Gas Company Limited 0.44 Indian Oil Corporation Limited 0.41 Bajel Projects Limited 0.33 GAIL (India) Limited 0.33 Rishabh Instruments Limited 0.01 MMI, Deposits, CBLO & Others 3.01 Trep-03 Oct 2023 3.04 Cash & Cash Equivalent -0.03 Equity 99.32 Reliance Industries Limited 8.74 HDFC Bank Limited 8.45 ICICI Bank Limited 6.87
Indian Oil Corporation Limited 0.41 Bajel Projects Limited 0.33 GAL (India) Limited 0.33 Rishabh Instruments Limited 0.01 MMI, Deposits, CBLO & Others 3.01 Trep-03 Oct 2023 3.04 Cash & Cash Equivalent -0.03 Equity 99.32 Reliance Industries Limited 8.74 HDFC Bank Limited 8.45 ICICI Bank Limited 6.87
Bajel Projects Limited 0.33 GAIL (India) Limited 0.33 Rishabh Instruments Limited 0.01 MMI, Deposits, CBL0 & Others 3.01 Trep-03 Oct 2023 3.04 Cash & Cash Equivalent -0.03 Equity Index Fund Pelance Industries Limited 8.74 HDFC Bank Limited 8.45 ICICI Bank Limited 6.87
GAIL (India) Limited 0.33 Rishabh Instruments Limited 0.01 MMI, Deposits, CBLO & Others 3.01 Trep-03 Oct 2023 3.04 Cash & Cash Equivalent -0.03 Capped Nifty Index Fund Equity 99.32 Reliance Industries Limited 8.74 HDFC Bank Limited 8.45 ICICI Bank Limited 6.87
Rishabh Instruments Limited 0.01 MMI, Deposits, CBL0 & Others 3.01 Trep-03 Oct 2023 3.04 Cash & Cash Equivalent -0.03 Capped Nifty Index Fund Equity 99.32 Reliance Industries Limited 8.74 HDFC Bank Limited 8.45 ICICI Bank Limited 6.87
MMI, Deposits, CBLO & Others 3.01 Trep-03 Oct 2023 3.04 Cash & Cash Equivalent -0.03 Capped Nifty Index Fund Equity 99.32 Reliance Industries Limited 8.74 HDFC Bank Limited 8.45 ICICI Bank Limited 6.87
Trep-03 Oct 2023 3.04 Cash & Cash Equivalent -0.03 Capped Nifty Index Fund Equity 99.32 Reliance Industries Limited 8.74 HDFC Bank Limited 8.45 ICICI Bank Limited 6.87
Trep-03 Oct 2023 3.04 Cash & Cash Equivalent -0.03 Capped Nifty Index Fund Equity 99.32 Reliance Industries Limited 8.74 HDFC Bank Limited 8.45 ICICI Bank Limited 6.87
Cash & Cash Equivalent -0.03 Capped Nifty Index Fund 99.32 Equity 99.32 Reliance Industries Limited 8.74 HDFC Bank Limited 8.45 ICICI Bank Limited 6.87
Capped Nifty Index Fund Equity 99.32 Reliance Industries Limited 8.74 HDFC Bank Limited 8.45 ICICI Bank Limited 6.87
Equity99.32Reliance Industries Limited8.74HDFC Bank Limited8.45ICICI Bank Limited6.87
Reliance Industries Limited8.74HDFC Bank Limited8.45ICICI Bank Limited6.87
HDFC Bank Limited 8.45 ICICI Bank Limited 6.87
HDFC Bank Limited 8.45 ICICI Bank Limited 6.87
ICICI Bank Limited 6.87
3.00 J.00
ITC Limited 5.52
Tata Consultancy Services Limited 4.19 Phase di Attach Limited 2.27
Bharti Airtel Limited 3.27
Hindustan Unilever Limited 3.10
Axis Bank Limited 2.91
Kotak Mahindra Bank Limited 2.61
State Bank Of India 2.32
State Bank Of India2.32Bajaj Finance Limited2.13
State Bank Of India 2.32
State Bank Of India2.32Bajaj Finance Limited2.13
State Bank Of India 2.32 Bajaj Finance Limited 2.13 Asian Paints Limited 1.99
State Bank 0f India2.32Bajaj Finance Limited2.13Asian Paints Limited1.99Maruti Suzuki India Limited1.97
State Bank 0f India2.32Bajaj Finance Limited2.13Asian Paints Limited1.99Maruti Suzuki India Limited1.97Mahindra And Mahindra Limited1.95
State Bank 0f India2.32Bajaj Finance Limited2.13Asian Paints Limited1.99Maruti Suzuki India Limited1.97Mahindra And Mahindra Limited1.95Titan Company Limited1.84Sun Pharmaceuticals Industries Limited1.74
State Bank Of India 2.32 Bajaj Finance Limited 2.13 Asian Paints Limited 1.99 Maruti Suzuki India Limited 1.97 Mahindra And Mahindra Limited 1.95 Titan Company Limited 1.84 Sun Pharmacceuticals Industries Limited 1.74 NTPC Limited 1.63
State Bank 0f India2.32Bajaj Finance Limited2.13Asian Paints Limited1.99Maruti Suzuki India Limited1.97Mahindra And Mahindra Limited1.95Titan Company Limited1.84Sun Pharmaceuticals Industries Limited1.74NTPC Limited1.63Tata Motors Limited1.55
State Bank Of India2.32Bajaj Finance Limited2.13Asian Paints Limited1.99Maruti Suzuki India Limited1.97Mahindra And Mahindra Limited1.95Titan Company Limited1.84Sun Pharmaceuticals Industries Limited1.63Tata Motors Limited1.55HCL Technologies Limited1.50
State Bank 0f India2.32Bajaj Finance Limited2.13Asian Paints Limited1.99Maruti Suzuki India Limited1.97Mahindra And Mahindra Limited1.95Titan Company Limited1.84Sun Pharmaceuticals Industries Limited1.74NTPC Limited1.63Tata Motors Limited1.55

Figures in percentage (%)

Power Grid Corporation Of India Limited	1.27
Nestle India Limited	1.12
Oil And Natural Gas Corporation Limited	1.05
Adani Enterprises Limited	1.04
JSW Steels Limited	1.04
Hindalco Industries Limited	1.01
Adani Ports And Special Economic Zone Limited	0.97
Dr Reddy Laboratories	0.95
IndusInd Bank Limited	0.94
Coal India Limited	0.92
Cipla Limited FV 2	0.87
Tech Mahindra Limited	0.87
Bajaj Finserv Limited	0.85
Bajaj Auto Limited	0.80
Britannia Industries Limited	0.75
Tata Consumer Products Ltd	0.73
Apollo Hospitals Enterprise Limited	0.73
HDFC Standard Life Insurance Company Limited	0.70
Wipro Limited	0.69
Divis Laboratories Limited	0.68
Eicher Motors Limited	0.66
SBI Life Insurance Company Limited	0.59
Hero Motocorp Limited	0.56
LTIMindtree Limited	0.54
Bharat Petroleum Corporation Limited	0.47
UPL Limited	0.43
MMI, Deposits, CBLO & Others	0.68
Trep-03 Oct 2023	1.02
Cash & Cash Equivalent	-0.34
Asset Allocation Fund	
Government Securities	24.42
7.18% GOI 2037 (MD 24/07/2037)	6.01
7.30% GOI 2053 (MD 19/06/2053)	3.20
6.99% GOI 2051 (MD 15/12/2051)	3.09
0% STRIPS GOI 2061(MD 22/08/2029)	1.62
0% STRIPS GOI 2040(MD 02/01/2028)	1.62
0% STRIPS GOI 2040(MD 02/07/2028)	1.56
0% STRIPS GOI 2040(MD 02/01/2029)	1.50
0% STRIPS GOI 2061 (MD 22/02/2030)	1.31
0% STRIPS GOI 2033(MD 10/05/2029)	1.12
7.54% GOI 2036 (MD 23/05/2036)	1.12
0% STRIPS GOI 2033 (MD 10/11/2029)	1.08
0% STRIPS GOI 2053(MD 10/11/2029)	1.08
7.88% GOI 2030 (MD 19/03/2030)	0.08
8.28% GOI (MD 15/02/2032)	0.00
· · ·	
Corporate Debt	2.13
Tata Ind Ltd. Zero Coupon (6.69% XIRR) NCD (MD 16/01/2026)	1.42
8.40% Power Grid Corporation NCD (MD 27/05/2030) [L]	0.51
8.49% NTPC Ltd Bonus NCD Part Redemption MD (25/03/2025) (FV)	0.21
Equity	73.06
HDFC Bank Limited	8.51
HOLE DUITH LITTILEU	0.01

(25/U3/2U25) (FV)	
Equity	73.06
HDFC Bank Limited	8.51
ICICI Bank Limited	6.72
Reliance Industries Limited	6.66
Infosys Limited	4.54
ITC Limited	3.15
Larsen And Toubro Limited	2.97
Tata Consultancy Services Limited	2.72
Hindustan Unilever Limited	2.39
Kotak Mahindra Bank Limited	2.32
Axis Bank Limited	2.23
State Bank Of India	1.95
Bharti Airtel Limited	1.93
Bajaj Finance Limited	1.65
NTPC Limited	1.32
HCL Technologies Limited	1.26
Mahindra And Mahindra Limited	1.22
Sun Pharmaceuticals Industries Limited	1.21
Maruti Suzuki India Limited	1.11
Ultratech Cement Limited	1.03
Asian Paints Limited	1.00
Power Grid Corporation Of India Limited	0.93
Tata Motors Limited	0.85

Tata Power Company Limited Tata Steel Limited	
lata Steel Limited	0.81
Tech Mahindra Limited	0.79
Bharat Electronics Limited	0.71
Dabur India Limited	0.69
SBI Life Insurance Company Limited	0.69
Jio Financial Services Ltd	0.66
Honeywell Automation India Ltd	0.65
Cipla Limited FV 2	0.64
Mahindra Logistics Limited	0.60
Oil And Natural Gas Corporation Limited	0.58
Dr Reddy Laboratories	0.57
Wipro Limited Indian Oil Corporation Limited	0.55
Cholamandalam Investment And Finance Company	
Limited	0.51
Westlife Foodworld Limited	0.50
HDFC Standard Life Insurance Company Limited	0.48
Bajaj Auto Limited	0.45
ICICI Lombard General Insurance Company Limited	0.43
Tata Consumer Products Ltd	0.43
Divis Laboratories Limited	0.41
Britannia Industries Limited SBI Cards And Payments Services Limited	0.39
Bharat Forge Limited FV 2	0.34
UPL Limited	0.34
Ashok Leyland Limited FV 1	0.29
ACC Limited	0.28
PI Industries Limited	0.26
Shree Cement Limited	0.22
Crompton Greaves Consumer Electricals Limited	0.20
Zee Entertainment Enterprises Limited	0.20
Page Industries Limited	0.18
MMI, Deposits, CBLO & Others	0.39
Trep-03 Oct 2023	0.17
Cash & Cash Equivalent	0.22
MNC Fund	
Government Securities	1.64
0% STRIPS GOI 2041 (MD 12/06/2030)	1.64
Equity	94.95
Nestle India Limited	
	8.36
Hindustan Unilever Limited	7.19
Maruti Suzuki India Limited	7.19 5.97
Maruti Suzuki India Limited Oracle Financial Services Software Limited	7.19 5.97 5.54
Maruti Suzuki India Limited Oracle Financial Services Software Limited GMM Pfaudler Limited	7.19 5.97 5.54 5.43
Maruti Suzuki India Limited Oracle Financial Services Software Limited GMM Pfaudler Limited Glaxosmithkline Pharmaceuticals Limited	7.19 5.97 5.54 5.43 4.79
Maruti Suzuki India Limited Oracle Financial Services Software Limited GMM Pfaudler Limited Glaxosmithkline Pharmaceuticals Limited Abbott India Ltd	7.19 5.97 5.54 5.43 4.79 4.39
Maruti Suzuki India Limited Oracle Financial Services Software Limited GMM Pfaudler Limited Glaxosmithkline Pharmaceuticals Limited Abbott India Ltd Honeywell Automation India Ltd	7.19 5.97 5.54 5.43 4.79
Maruti Suzuki India Limited Oracle Financial Services Software Limited GMM Pfaudler Limited Glaxosmithkline Pharmaceuticals Limited Abbott India Ltd	7.19 5.97 5.54 5.43 4.79 4.39 4.39
Maruti Suzuki India Limited Oracle Financial Services Software Limited GMM Pfaudler Limited Glaxosmithkline Pharmaceuticals Limited Abbott India Ltd Honeywell Automation India Ltd Mphasis Limited	7.19 5.97 5.54 5.43 4.79 4.39 4.39 4.35
Maruti Suzuki India Limited Oracle Financial Services Software Limited GMM Pfaudler Limited Glaxosmithkline Pharmaceuticals Limited Abbott India Ltd Honeywell Automation India Ltd Mphasis Limited EPL Limited	7.19 5.97 5.54 5.43 4.79 4.39 4.39 4.35 3.42
Maruti Suzuki India Limited Oracle Financial Services Software Limited GMM Pfaudler Limited Glaxosmithkline Pharmaceuticals Limited Abbott India Ltd Honeywell Automation India Ltd Mphasis Limited EPL Limited Whirtpool Of India Limited Siemens Limited 3M India Ltd	7.19 5.97 5.54 5.43 4.79 4.39 4.39 4.35 3.42 3.34 2.98 2.71
Maruti Suzuki India Limited Oracle Financial Services Software Limited GMM Pfaudler Limited Glaxosmithkline Pharmaceuticals Limited Abbott India Ltd Honeywell Automation India Ltd Mphasis Limited EPL Limited Whirlpool Of India Limited Siemens Limited 3M India Ltd Blue Dart Express Ltd	7.19 5.97 5.54 5.43 4.79 4.39 4.39 4.39 4.35 3.42 3.34 2.98 2.71 2.70
Maruti Suzuki India Limited Oracle Financial Services Software Limited GMM Pfaudler Limited Glaxosmithkline Pharmaceuticals Limited Abbott India Ltd Honeywell Automation India Ltd Mphasis Limited EPL Limited Whirlpool Of India Limited Siemens Limited 3M India Ltd Blue Dart Express Ltd Crisil Limited	7.19 5.97 5.54 5.43 4.79 4.39 4.35 3.42 3.34 2.98 2.71 2.70 2.35
Maruti Suzuki India Limited Oracle Financial Services Software Limited GMM Pfaudler Limited Glaxosmithkline Pharmaceuticals Limited Abbott India Ltd Honeywell Automation India Ltd Mphasis Limited EPL Limited Whirlpool Of India Limited Siemens Limited 3M India Ltd Blue Dart Express Ltd Crisil Limited United Spirits Limited	7.19 5.97 5.54 5.43 4.79 4.39 4.39 4.35 3.42 3.34 2.98 2.71 2.70 2.35 2.26
Maruti Suzuki India Limited Oracle Financial Services Software Limited GMM Pfaudler Limited Glaxosmithkline Pharmaceuticals Limited Abbott India Ltd Honeywell Automation India Ltd Mphasis Limited EPL Limited Whirlpool Of India Limited Siemens Limited 3M India Ltd Blue Dart Express Ltd Crisil Limited United Spirits Limited Rhi Magnesita India Ltd	7.19 5.97 5.54 5.43 4.39 4.39 4.39 4.39 4.35 3.42 3.34 2.98 2.71 2.70 2.35 2.26 2.25
Maruti Suzuki India Limited Oracle Financial Services Software Limited GMM Pfaudler Limited Glaxosmithkline Pharmaceuticals Limited Abbott India Ltd Honeywell Automation India Ltd Mphasis Limited EPL Limited Whirlpool Of India Limited Siemens Limited 3M India Ltd Blue Dart Express Ltd Crisil Limited United Spirits Limited Rhi Magnesita India Ltd Procter And Gamble Hygiene And Health Care Limited	7.19 5.97 5.54 5.43 4.79 4.39 4.39 4.39 4.35 3.42 3.34 2.98 2.71 2.70 2.35 2.26 2.25 2.24
Maruti Suzuki India Limited Oracle Financial Services Software Limited GMM Pfaudler Limited Glaxosmithkline Pharmaceuticals Limited Abbott India Ltd Honeywell Automation India Ltd Mphasis Limited EPL Limited Whirlpool Of India Limited Siemens Limited 3M India Ltd Blue Dart Express Ltd Crisil Limited United Spirits Limited Rhi Magnesita India Ltd Procter And Gamble Hygiene And Health Care Limited Wabco India Limited	7.19 5.97 5.54 5.43 4.79 4.39 4.39 4.35 3.42 3.34 2.98 2.71 2.70 2.35 2.26 2.25 2.24 2.17
Maruti Suzuki India Limited Oracle Financial Services Software Limited GMM Pfaudler Limited Glaxosmithkline Pharmaceuticals Limited Abbott India Ltd Honeywell Automation India Ltd Mphasis Limited EPL Limited Whirlpool Of India Limited Siemens Limited 3M India Ltd Blue Dart Express Ltd Crisil Limited United Spirits Limited Rhi Magnesita India Ltd Procter And Gamble Hygiene And Health Care Limited	7.19 5.97 5.54 5.43 4.79 4.39 4.39 4.39 4.35 3.42 3.34 2.98 2.71 2.70 2.35 2.26 2.25 2.24
Maruti Suzuki India Limited Oracle Financial Services Software Limited GMM Pfaudler Limited Glaxosmithkline Pharmaceuticals Limited Abbott India Ltd Honeywell Automation India Ltd Mphasis Limited EPL Limited Whirlpool Of India Limited Siemens Limited 3M India Ltd Blue Dart Express Ltd Crisil Limited United Spirits Limited Rhi Magnesita India Ltd Procter And Gamble Hygiene And Health Care Limited Wabco India Limited Bayer Cropscience Limited	7.19 5.97 5.54 5.43 4.79 4.39 4.39 4.35 3.42 3.34 2.98 2.71 2.70 2.35 2.26 2.25 2.24 2.17 2.09
Maruti Suzuki India Limited Oracle Financial Services Software Limited GMM Pfaudler Limited Glaxosmithkline Pharmaceuticals Limited Abbott India Ltd Honeywell Automation India Ltd Mphasis Limited EPL Limited Whirlpool Of India Limited Siemens Limited 3M India Ltd Blue Dart Express Ltd Crisil Limited United Spirits Limited Rhi Magnesita India Ltd Procter And Gamble Hygiene And Health Care Limited Wabco India Limited Bayer Cropscience Limited ABB India Limited ABB India Limited	7.19 5.97 5.54 4.79 4.39 4.39 4.35 3.42 3.34 2.91 2.70 2.35 2.26 2.25 2.24 2.17 2.09 1.92
Maruti Suzuki India Limited Oracle Financial Services Software Limited GMM Pfaudler Limited Glaxosmithkline Pharmaceuticals Limited Abbott India Ltd Honeywell Automation India Ltd Mphasis Limited EPL Limited Whirlpool Of India Limited Siemens Limited 3M India Ltd Blue Dart Express Ltd Crisil Limited United Spirts Limited Rhi Magnesita India Ltd Procter And Gamble Hygiene And Health Care Limited Wabco India Limited Bayer Cropscience Limited Bosch Limited ABB India Limited Kansai Nerolac Paints Limited Grindwell Norton Limited	7.19 5.97 5.54 5.43 4.79 4.39 4.35 3.42 3.34 2.98 2.71 2.70 2.35 2.26 2.25 2.24 2.17 2.09 1.92 1.80 1.34 1.34
Maruti Suzuki India Limited Oracle Financial Services Software Limited GMM Pfaudler Limited Glaxosmithkline Pharmaceuticals Limited Abbott India Ltd Honeywell Automation India Ltd Mphasis Limited EPL Limited Whirlpool Of India Limited Siemens Limited Siemens Limited Blue Dart Express Ltd Crisil Limited United Spirits Limited Rhi Magnesita India Ltd Procter And Gamble Hygiene And Health Care Limited Wabco India Limited Bayer Cropscience Limited Bayer Cropscience Limited Kansai Nerolac Pants Limited Grindwell Norton Limited Timken India Limited	7.19 5.97 5.54 5.43 4.79 4.39 4.35 3.42 3.34 2.98 2.71 2.70 2.35 2.26 2.25 2.24 2.17 2.09 1.92 1.80 1.34 1.34 1.30
Maruti Suzuki India Limited Oracle Financial Services Software Limited GMM Pfaudler Limited Glaxosmithkline Pharmaceuticals Limited Abbott India Ltd Honeywell Automation India Ltd Mphasis Limited EPL Limited Whirdpool Of India Limited Siemens Limited 3M India Ltd Blue Dart Express Ltd Crisil Limited United Spirits Limited Rhi Magnesita India Ltd Procter And Gamble Hygiene And Health Care Limited Wabco India Limited Bayer Cropscience Limited Bosch Limited ABB India Limited Kansai Nerolac Paints Limited Grindwell Norton Limited Timken India Limited Heidelbergcement India Limited	7.19 5.97 5.54 4.79 4.39 4.39 4.35 3.42 3.34 2.98 2.71 2.70 2.35 2.26 2.25 2.24 2.17 2.09 1.92 1.80 1.34 1.34 1.30
Maruti Suzuki India Limited Oracle Financial Services Software Limited GMM Pfaudler Limited Glaxosmithkline Pharmaceuticals Limited Abbott India Ltd Honeywell Automation India Ltd Mphasis Limited EPL Limited Whirlpool Of India Limited Siemens Limited Minited Blue Dart Express Ltd Crisil Limited United Spirits Limited United Spirits Limited Rhi Magnesita India Ltd Procter And Gamble Hygiene And Health Care Limited Bayer Cropscience Limited Bosch Limited ABB India Limited Frinked Crisid Limited Grindwell Norton Limited Timken India Limited Heidelbergement India Limited	7.19 5.97 5.54 4.79 4.39 4.39 4.35 3.42 3.34 2.98 2.71 2.70 2.35 2.26 2.25 2.24 2.17 2.09 1.92 1.80 1.34 1.30 1.30 1.26
Maruti Suzuki India Limited Oracle Financial Services Software Limited GMM Pfaudler Limited Glaxosmithkline Pharmaceuticals Limited Abbott India Ltd Honeywell Automation India Ltd Mphasis Limited EPL Limited Whirlpool Of India Limited Siemens Limited 3M India Ltd Blue Dart Express Ltd Crisil Limited United Spirits Limited Rhi Magnesita India Ltd Procter And Gamble Hygiene And Health Care Limited Wabco India Limited Bayer Cropscience Limited Bayer Cropscience Limited Basch Limited Kansai Nerolac Paints Limited Findwell Norton Limited Heidelbergcement India Limited Skf India Limited Cummins India Limited FV 2	7.19 5.97 5.54 4.79 4.39 4.35 3.42 3.34 2.98 2.71 2.70 2.35 2.26 2.25 2.24 2.17 2.09 1.92 1.80 1.34 1.34 1.30 1.26 1.24
Maruti Suzuki India Limited Oracle Financial Services Software Limited GMM Pfaudler Limited Glaxosmithkline Pharmaceuticals Limited Abbott India Ltd Honeywell Automation India Ltd Mphasis Limited EPL Limited Whirlpool Of India Limited Siemens Limited 3M India Ltd Blue Dart Express Ltd Crisil Limited United Spirits Limited Rhi Magnesita India Ltd Procter And Gamble Hygiene And Health Care Limited Wabco India Limited Bayer Cropscience Limited Bosch Limited ABB India Limited Kansai Nerolac Paints Limited Grindwell Norton Limited Timken India Limited Heidelbergcement India Limited Skf India Limited Cummins India Limited FV 2 Bata India Limited	7.19 5.97 5.54 5.43 4.79 4.39 4.35 3.42 3.34 2.98 2.71 2.70 2.35 2.26 2.25 2.24 2.17 2.09 1.92 1.80 1.34 1.30 1.30 1.26 1.24 1.13
Maruti Suzuki India Limited Oracle Financial Services Software Limited GMM Pfaudler Limited Glaxosmithkline Pharmaceuticals Limited Abbott India Ltd Honeywell Automation India Ltd Mphasis Limited EPL Limited Whirlpool Of India Limited Siemens Limited 3M India Ltd Blue Dart Express Ltd Crisil Limited United Spirits Limited Rhi Magnesita India Ltd Procter And Gamble Hygiene And Health Care Limited Wabco India Limited Bayer Cropscience Limited Bayer Cropscience Limited Kansai Nerolac Paints Limited Grindwell Norton Limited Timken India Limited Heidelbergcement India Limited Skf India Limited Cummins India Limited FV 2 Bata India Limited Basf India Limited	7.19 5.97 5.54 5.43 4.79 4.39 4.35 3.42 3.34 2.98 2.71 2.70 2.35 2.26 2.25 2.24 2.17 2.09 1.92 1.80 1.34 1.34 1.30 1.26 1.26 1.26 1.26
Maruti Suzuki India Limited Oracle Financial Services Software Limited GMM Pfaudler Limited Glaxosmithkline Pharmaceuticals Limited Abbott India Ltd Honeywell Automation India Ltd Mphasis Limited EPL Limited Whirlpool Of India Limited Siemens Limited 3M India Ltd Blue Dart Express Ltd Crisil Limited United Spirits Limited Rhi Magnesita India Ltd Procter And Gamble Hygiene And Health Care Limited Wabco India Limited Bayer Cropscience Limited Bosch Limited Kansai Nerolac Paints Limited Timken India Limited Skf India Limited Heidelbergcement India Limited Shf India Limited Bata India Limited Bata India Limited Bata India Limited Bata India Limited Bata India Limited Cummins India Limited Bata India Limited	7.19 5.97 5.54 5.43 4.79 4.39 4.35 3.42 3.34 2.98 2.71 2.70 2.35 2.26 2.25 2.24 2.17 2.09 1.92 1.80 1.34 1.34 1.30 1.30 1.26 1.24 1.13 1.07 0.79
Maruti Suzuki India Limited Oracle Financial Services Software Limited GMM Pfaudler Limited Glaxosmithkline Pharmaceuticals Limited Abbott India Ltd Honeywell Automation India Ltd Mphasis Limited EPL Limited Whirlpool Of India Limited Siemens Limited 3M India Ltd Blue Dart Express Ltd Crisil Limited United Spirits Limited Rhi Magnesita India Ltd Procter And Gamble Hygiene And Health Care Limited Wabco India Limited Bayer Cropscience Limited Bayer Cropscience Limited Kansai Nerolac Paints Limited Grindwell Norton Limited Timken India Limited Heidelbergcement India Limited Skf India Limited Cummins India Limited FV 2 Bata India Limited Basf India Limited	7.19 5.97 5.54 5.43 4.79 4.39 4.35 3.42 3.34 2.98 2.71 2.70 2.35 2.26 2.25 2.24 2.17 2.09 1.92 1.80 1.34 1.34 1.30 1.26 1.26 1.26 1.26
Maruti Suzuki India Limited Oracle Financial Services Software Limited GMM Pfaudler Limited Glaxosmithkline Pharmaceuticals Limited Abbott India Ltd Honeywell Automation India Ltd Mphasis Limited EPL Limited Whirlpool Of India Limited Siemens Limited 3M India Ltd Blue Dart Express Ltd Crisil Limited United Spirits Limited Rhi Magnesita India Ltd Procter And Gamble Hygiene And Health Care Limited Wabco India Limited Bayer Cropscience Limited Kansai Nerolac Paints Limited Findue Limited Timken India Limited Kansai Nerolac Paints Limited Firinde India Limited Kansai Nerolac Paints Limited Kansai India Limited Skf India Limited Cummins India Limited FV 2 Bata India Limited Colgate Palmolive India Limited Goodyear India Limited	7.19 5.97 5.54 5.43 4.79 4.39 4.35 3.42 3.34 2.98 2.71 2.70 2.35 2.26 2.25 2.24 2.17 2.09 1.92 1.80 1.34 1.34 1.30 1.30 1.26 1.24 1.17 0.79 0.61
Maruti Suzuki India Limited Oracle Financial Services Software Limited GMM Pfaudler Limited Glaxosmithkline Pharmaceuticals Limited Abbott India Ltd Honeywell Automation India Ltd Mphasis Limited EPL Limited Whirlpool Of India Limited Siemens Limited 3M India Ltd Blue Dart Express Ltd Crisil Limited United Spirits Limited Rhi Magnesita India Ltd Procter And Gamble Hygiene And Health Care Limited Bayer Cropscience Limited Sarinde Limited Findia Limited Crindu Limited Timken India Limited Skf India Limited Skf India Limited Skf India Limited Skf India Limited Cummins India Limited Basf India Limited Colgate Palmolive India Limited Ge Power India Limited Ge Power India Limited	7.19 5.97 5.54 5.43 4.79 4.39 4.35 3.42 3.34 2.98 2.71 2.70 2.35 2.26 2.25 2.24 2.17 2.09 1.92 1.80 1.34 1.34 1.30 1.30 1.26 1.24 1.13 1.07 9.061 0.49
Maruti Suzuki India Limited Oracle Financial Services Software Limited GMM Pfaudler Limited GMA Pfaudler Limited GMA Pfaudler Limited Abbott India Ltd Abbott India Ltd Mphasis Limited EPL Limited Whirlpool Of India Limited Siemens Limited Minited Biue Dart Express Ltd Crisil Limited United Spirits Limited Rhi Magnesita India Ltd Procter And Gamble Hygiene And Health Care Limited Bayer Cropscience Limited Basch Limited Findia Limited Crinduel India Limited Ski India Limited Ski India Limited Ski India Limited Cirimkel India Limited Ski India Limited Cirimkel India Limited Basch Limited Corposcience Limited Kansai Nerolac Paints Limited Ski India Limited Cummins India Limited Ski India Limited Cummins India Limited Colgate Palmolive India Limited Kennametal India Limited	7.19 5.97 5.54 5.43 4.79 4.39 4.35 3.42 3.34 2.98 2.71 2.70 2.35 2.26 2.25 2.24 2.17 2.09 1.92 1.80 1.34 1.34 1.30 1.26 1.24 1.30 1.26 1.24 1.13 1.07 9.061 0.49 0.45

MMI Denosite CDI 0.4 Others	
MMI, Deposits, CBLO & Others	100.00
Trep-03 Oct 2023	80.67
Cash & Cash Equivalent Platinum Advantage Fund	19.33
	100.00
MMI, Deposits, CBLO & Others Trep-03 Oct 2023	100.00
Cash & Cash Equivalent	-5.94
Titanium 1 Fund	
MMI, Deposits, CBLO & Others	100.00
Cash & Cash Equivalent	100.00
Foresight Fund - SP	
MMI, Deposits, CBLO & Others	99.41
Trep-03 Oct 2023	93.98
Cash & Cash Equivalent	6.02
Foresight Fund - FP	
Government Securities	80.23
0% STRIPS GOI 2051 (MD 15/06/2026)	23.33
0% STRIPS GOI 2036(MD 07/06/2024) 0% STRIPS GOI 2051(MD 15/06/2025)	19.30 13.38
0% STRIPS GOI 2040(MD 02/07/2025)	12.87
0% STRIPS GOI 2041 (MD 12/06/2024)	11.35
Corporate Debt	21.90
9.18% Nuclear Power Corporation Of India	11.00
Limited (A) (MD 23/ 9.24% LIC Housing Finance Ltd NCD (MD 30/09/2024)	8.22
7.33% LIC Housing Finance Ltd NCD (MD 12/02/2025)	2.68
MMI, Deposits, CBLO & Others	-2.14
Trep-03 Oct 2023	9.38
Cash & Cash Equivalent	-11.52
Pension Nourish Fund	
Government Securities	43.32
7.26% GOI 2032 (MD 22/08/2032) 6.99% GOI 2051 (MD 15/12/2051)	12.75
6.54% GOI 2032 (MD 17/01/2032)	
0.3470 001 2032 (1010 17/01/2032)	8.12
7.54% GOI 2036 (MD 23/05/2036)	8.12 4.32
7.54% GOI 2036 (MD 23/05/2036) 8.30% GOI 2040 (MD 02/07/2040)	8.12 4.32 3.09
7.54% G0I 2036 (MD 23/05/2036) 8.30% G0I 2040 (MD 02/07/2040) 7.40% G0I 2062 (MD 19/09/2062)	8.12 4.32 3.09 1.42
7.54% GOI 2036 (MD 23/05/2036) 8.30% GOI 2040 (MD 02/07/2040)	8.12 4.32 3.09
7.54% G0I 2036 (MD 23/05/2036) 8.30% G0I 2040 (MD 02/07/2040) 7.40% G0I 2062 (MD 19/09/2062) 7.18% G0I 2037 (MD 24/07/2037)	8.12 4.32 3.09 1.42 1.40
7.54% G0I 2036 (MD 23/05/2036) 8.30% G0I 2040 (MD 02/07/2040) 7.40% G0I 2062 (MD 19/09/2062) 7.18% G0I 2037 (MD 24/07/2037) 7.30% G0I 2053 (MD 19/06/2053) Corporate Debt 5.75% Sundaram Finance Ltd. NCD (MD 07/05/2024)	8.12 4.32 3.09 1.42 1.40 1.40
7.54% GOI 2036 (MD 23/05/2036) 8.30% GOI 2040 (MD 02/07/2040) 7.40% GOI 2062 (MD 19/09/2062) 7.18% GOI 2037 (MD 24/07/2037) 7.30% GOI 2053 (MD 19/06/2053) Corporate Debt 5.75% Sundaram Finance Ltd. NCD (MD 07/05/2024) 7.13% LIC Housing Finance Ltd NCD (MD 28/11/2031)	8.12 4.32 3.09 1.42 1.40 1.40 43.98 9.81 9.61
7.54% GOI 2036 (MD 23/05/2036) 8.30% GOI 2040 (MD 02/07/2040) 7.40% GOI 2062 (MD 19/09/2062) 7.18% GOI 2037 (MD 24/07/2037) 7.30% GOI 2053 (MD 19/06/2053) Corporate Debt 5.75% Sundaram Finance Ltd. NCD (MD 07/05/2024) 7.13% LIC Housing Finance Ltd NCD (MD 28/11/2031) 7.97% HDFC Bank. NCD Ab-002 Md (17/02/2033)(HDFC)	8.12 4.32 3.09 1.42 1.40 1.40 43.98 9.81 9.61 8.69
7.54% GOI 2036 (MD 23/05/2036) 8.30% GOI 2040 (MD 02/07/2040) 7.40% GOI 2062 (MD 19/09/2062) 7.18% GOI 2037 (MD 24/07/2037) 7.30% GOI 2053 (MD 19/06/2053) Corporate Debt 5.75% Sundaram Finance Ltd. NCD (MD 07/05/2024) 7.13% LIC Housing Finance Ltd NCD (MD 28/11/2031) 7.97% HDFC Bank. NCD Ab-002 Md (17/02/2033)(HDFC) 8.22% NABARD GOI NCD Pmayg-Pb-2 (MD 13/12/2028) 8.30% IRFC NCD (MD 25/03/2029)	8.12 4.32 3.09 1.42 1.40 1.40 43.98 9.81 9.61
7.54% GOI 2036 (MD 23/05/2036) 8.30% GOI 2040 (MD 02/07/2040) 7.40% GOI 2062 (MD 19/09/2062) 7.18% GOI 2037 (MD 24/07/2037) 7.30% GOI 2053 (MD 19/06/2053) Corporate Debt 5.75% Sundaram Finance Ltd, NCD (MD 07/05/2024) 7.13% LIC Housing Finance Ltd NCD (MD 28/11/2031) 7.97% HDFC Bank, NCD Ab-002 Md (17/02/2033)(HDFC) 8.22% NABARD GOI NCD Pmayg-Pb-2 (MD 13/12/2028) 8.30% IRFC NCD (MD 25/03/2029) 7.68% Power Finance Corporation Ltd (MD 15/07/2030)	8.12 4.32 3.09 1.42 1.40 1.40 43.98 9.81 9.61 8.69 4.38
7.54% GOI 2036 (MD 23/05/2036) 8.30% GOI 2040 (MD 02/07/2040) 7.40% GOI 2062 (MD 19/09/2062) 7.18% GOI 2037 (MD 24/07/2037) 7.30% GOI 2053 (MD 19/06/2053) Corporate Debt 5.75% Sundaram Finance Ltd. NCD (MD 07/05/2024) 7.13% LIC Housing Finance Ltd NCD (MD 28/11/2031) 7.97% HDFC Bank. NCD Ab-002 Md (17/02/2033)(HDFC) 8.22% NABARD GOI NCD Pmays-Pb-2 (MD 13/12/2028) 8.30% IRFC NCD (MD 25/03/2029) 7.68% Power Finance Corporation Ltd (MD 15/07/2030) Sr 201 7.44% Power Finance Corpn. Ltd. NCD (MD 11/06/2027)	8.12 4.32 3.09 1.42 1.40 43.98 9.81 9.61 8.69 4.38 4.37
7.54% GOI 2036 (MD 23/05/2036) 8.30% GOI 2040 (MD 02/07/2040) 7.40% GOI 2062 (MD 19/09/2062) 7.18% GOI 2037 (MD 24/07/2037) 7.30% GOI 2053 (MD 19/06/2053) Corporate Debt 5.75% Sundaram Finance Ltd. NCD (MD 07/05/2024) 7.13% LIC Housing Finance Ltd NCD (MD 28/11/2031) 7.97% HDFC Bank. NCD Ab-002 Md (17/02/2033)(HDFC) 8.22% NABARD GOI NCD Pmayg-Pb-2 (MD 13/12/2028) 8.30% IRFC NCD (MD 25/03/2029) 7.64% Power Finance Corporation Ltd (MD 15/07/2030) Sr 201 7.44% Power Finance Corpn. Ltd. NCD (MD 11/06/2027) 8.40% Cholamandalam Invt And Fin Co Ltd NCD (MD	8.12 4.32 3.09 1.42 1.40 43.98 9.81 9.61 8.69 4.38 4.37 2.84
7.54% GOI 2036 (MD 23/05/2036) 8.30% GOI 2040 (MD 02/07/2040) 7.40% GOI 2062 (MD 19/09/2062) 7.18% GOI 2037 (MD 24/07/2037) 7.30% GOI 2053 (MD 19/06/2053) Corporate Debt 5.75% Sundaram Finance Ltd. NCD (MD 07/05/2024) 7.13% LIC Housing Finance Ltd NCD (MD 28/11/2031) 7.97% HDFC Bank. NCD Ab-002 Md (17/02/2033)(HDFC) 8.22% NABARD GOI NCD Pmayg-Pb-2 (MD 13/12/2028) 8.30% IRFC NCD (MD 25/03/2029) 7.68% Power Finance Corporation Ltd (MD 15/07/2030) 5r 744% Power Finance Corpn. Ltd. NCD (MD 11/06/2027) 8.40% Cholamandalam Invt And Fin Co Ltd NCD (MD 09/08/2028) 8.49% NTPC Ltd Bonus NCD Part Redemption MD	8.12 4.32 3.09 1.42 1.40 4.3.98 9.81 9.61 8.69 4.38 4.37 2.84 2.81
7.54% GOI 2036 (MD 23/05/2036) 8.30% GOI 2040 (MD 02/07/2040) 7.40% GOI 2062 (MD 19/09/2062) 7.18% GOI 2037 (MD 24/07/2037) 7.30% GOI 2053 (MD 19/06/2053) Corporate Debt 5.75% Sundaram Finance Ltd, NCD (MD 07/05/2024) 7.13% LIC Housing Finance Ltd, NCD (MD 28/11/2031) 7.97% HDFC Bank, NCD Ab-002 Md (17/02/2033)(HDFC) 8.22% NABARD GOI NCD Pmayg-Pb-2 (MD 13/12/2028) 8.30% IRFC NCD (MD 25/03/2029) 7.68% Power Finance Corporation Ltd (MD 15/07/2030) Sr 201 7.44% Power Finance Corpn. Ltd. NCD (MD 11/06/2027) 8.40% Cholamandalam Invt And Fin Co Ltd NCD (MD 09/08/2028) 8.49% NTPC Ltd Bonus NCD Part Redemption MD (25/03/2025) (FV)	8.12 4.32 3.09 1.42 1.40 43.98 9.81 9.61 8.69 4.38 4.37 2.84 2.81 1.44 0.01
7.54% GOI 2036 (MD 23/05/2036) 8.30% GOI 2040 (MD 02/07/2040) 7.40% GOI 2062 (MD 19/09/2062) 7.18% GOI 2037 (MD 24/07/2037) 7.30% GOI 2053 (MD 19/06/2053) Corporate Debt 5.75% Sundaram Finance Ltd. NCD (MD 07/05/2024) 7.13% LIC Housing Finance Ltd NCD (MD 28/11/2031) 7.97% HDFC Bank. NCD Ab-002 Md (17/02/2033)(HDFC) 8.22% NABARD GOI NCD Pmayg-Pb-2 (MD 13/12/2028) 8.30% IRFC NCD (MD 25/03/2029) 7.68% Power Finance Corporation Ltd (MD 15/07/2030) 5r 744% Power Finance Corpn. Ltd. NCD (MD 11/06/2027) 8.40% Cholamandalam Invt And Fin Co Ltd NCD (MD 09/08/2028) 8.49% NTPC Ltd Bonus NCD Part Redemption MD	8.12 4.32 3.09 1.42 1.40 43.98 9.81 9.61 8.69 4.38 4.37 2.84 2.81 1.44
7.54% GOI 2036 (MD 23/05/2036) 8.30% GOI 2040 (MD 02/07/2040) 7.40% GOI 2062 (MD 19/09/2062) 7.18% GOI 2037 (MD 24/07/2037) 7.30% GOI 2053 (MD 19/06/2053) Corporate Debt 5.75% Sundaram Finance Ltd. NCD (MD 07/05/2024) 7.13% LIC Housing Finance Ltd NCD (MD 28/11/2031) 7.97% HDFC Bank. NCD Ab-002 Md (17/02/2033)(HDFC) 8.22% NABARD GOI NCD Pmayg-Pb-2 (MD 13/12/2028) 8.30% IRFC NCD (MD 25/03/2029) 7.68% Power Finance Corporation Ltd (MD 15/07/2030) Sr 201 7.44% Power Finance Corporation Ltd (MD 15/07/2030) Sr 201 8.40% Cholamandalam Invt And Fin Co Ltd NCD (MD 20/08/2028) 8.49% TPC Ltd Bonus NCD Part Redemption MD (25/03/2025) (FV) Equity HDFC Bank Limited Reliance Industries Limited	8.12 4.32 3.09 1.42 1.40 43.98 9.81 8.69 4.38 4.37 2.84 2.81 1.44 0.01 9.68 1.21 0.84
7.54% GOI 2036 (MD 23/05/2036) 8.30% GOI 2040 (MD 02/07/2040) 7.40% GOI 2062 (MD 19/09/2062) 7.18% GOI 2037 (MD 24/07/2037) 7.30% GOI 2053 (MD 19/06/2053) Corporate Debt 5.75% Sundaram Finance Ltd. NCD (MD 07/05/2024) 7.13% LIC Housing Finance Ltd NCD (MD 28/11/2031) 7.97% HDFC Bank. NCD Ab-002 Md (17/02/2033)(HDFC) 8.22% NABARD GOI NCD Pmayg-Pb-2 (MD 13/12/2028) 8.30% IRFC NCD (MD 25/03/2029) 7.68% Power Finance Corporation Ltd (MD 15/07/2030) Sr 201 7.44% Power Finance Corpn. Ltd. NCD (MD 11/06/2027) 8.49% NTPC Ltd Bonus NCD Part Redemption MD (25/03/2025) (FV) Equity HDFC Bank Limited Reliance Industries Limited	8.12 4.32 3.09 1.42 1.40 43.98 9.81 9.61 8.69 4.38 4.37 2.84 2.81 1.44 0.01 9.68 1.21 0.84 0.79
7.54% GOI 2036 (MD 23/05/2036) 8.30% GOI 2040 (MD 02/07/2040) 7.40% GOI 2062 (MD 19/09/2062) 7.18% GOI 2037 (MD 24/07/2037) 7.30% GOI 2053 (MD 19/06/2053) Corporate Debt 5.75% Sundaram Finance Ltd. NCD (MD 07/05/2024) 7.13% LIC Housing Finance Ltd NCD (MD 28/11/2031) 7.97% HDFC Bank. NCD Ab-002 Md (17/02/2033)(HDFC) 8.22% NABARD GOI NCD Pmay_Pb-2 (MD 13/12/2028) 8.30% IRFC NCD (MD 25/03/2029) 7.64% Power Finance Corporation Ltd (MD 15/07/2030) Sr 201 7.44% Power Finance Corp. Ltd. NCD (MD 11/06/2027) 8.40% Cholamandalam Invt And Fin Co Ltd NCD (MD 09/08/2028) 8.49% NTPC Ltd Bonus NCD Part Redemption MD (25/03/2025) (FV) Equity HDFC Bank Limited ICICI Bank Limited Infosys Limited	8.12 4.32 3.09 1.42 1.40 43.98 9.81 8.69 4.38 4.37 2.84 2.81 1.44 0.01 9.68 1.21 0.84
7.54% GOI 2036 (MD 23/05/2036) 8.30% GOI 2040 (MD 02/07/2040) 7.40% GOI 2062 (MD 19/09/2062) 7.18% GOI 2037 (MD 24/07/2037) 7.30% GOI 2053 (MD 19/06/2053) Corporate Debt 5.75% Sundaram Finance Ltd. NCD (MD 07/05/2024) 7.13% LIC Housing Finance Ltd NCD (MD 28/11/2031) 7.97% HDFC Bank. NCD Ab-002 Md (17/02/2033)(HDFC) 8.22% NABARD GOI NCD Pmayg-Pb-2 (MD 13/12/2028) 8.30% IRFC NCD (MD 25/03/2029) 7.68% Power Finance Corporation Ltd (MD 15/07/2030) Sr 201 7.44% Power Finance Corporation Ltd (MD 15/07/2030) Sr 201 7.44% Power Finance Corporation Ltd (MD 11/06/2027) 8.49% NTPC Ltd Bonus NCD Part Redemption MD (25/03/2025) (FV) Equity HDFC Bank Limited Reliance Industries Limited Infosys Limited Tata Consultancy Services Limited ITC Limited	8.12 4.32 3.09 1.42 1.40 43.98 9.81 9.61 8.69 4.38 4.37 2.84 2.81 1.44 0.01 9.68 1.21 0.84 0.79 0.63
7.54% GOI 2036 (MD 23/05/2036) 8.30% GOI 2040 (MD 02/07/2040) 7.40% GOI 2062 (MD 19/09/2062) 7.18% GOI 2037 (MD 24/07/2037) 7.30% GOI 2053 (MD 19/06/2053) Corporate Debt 5.75% Sundaram Finance Ltd. NCD (MD 07/05/2024) 7.13% LIC Housing Finance Ltd NCD (MD 28/11/2031) 7.97% HDFC Bank. NCD Ab-002 Md (17/02/2033)(HDFC) 8.22% NABARD GOI NCD Pmayg-Pb-2 (MD 13/12/2028) 8.30% IRFC NCD (MD 25/03/2029) 7.68% Power Finance Corporation Ltd (MD 15/07/2030) Sr 201 7.44% Power Finance Corporation Ltd (MD 11/06/2027) 8.49% NTPC Ltd Bonus NCD Part Redemption MD (25/03/2025) (FV) Equity HDFC Bank Limited Reliance Industries Limited ICIC Bank Limited Infosys Limited Tata Consultancy Services Limited ITC Limited Larsen And Toubro Limited	8.12 4.32 3.09 1.42 1.40 43.98 9.81 8.69 4.38 4.37 2.84 2.81 1.44 0.01 9.68 1.21 0.84 0.79 0.63 0.41 0.38 0.27
7.54% GOI 2036 (MD 23/05/2036) 8.30% GOI 2040 (MD 02/07/2040) 7.40% GOI 2062 (MD 19/09/2062) 7.18% GOI 2037 (MD 24/07/2037) 7.30% GOI 2053 (MD 19/06/2053) Corporate Debt 5.75% Sundaram Finance Ltd. NCD (MD 07/05/2024) 7.13% LIC Housing Finance Ltd NCD (MD 28/11/2031) 7.97% HDFC Bank. NCD Ab-002 Md (17/02/2033)(HDFC) 8.22% NABARD GOI NCD Pmayg-Pb-2 (MD 13/12/2028) 8.30% IRFC NCD (MD 25/03/2029) 7.68% Power Finance Corporation Ltd (MD 15/07/2030) Sr 201 7.44% Power Finance Corporation Ltd (MD 15/07/2030) Sr 201 7.44% Power Finance Corporation Ltd (MD 11/06/2027) 8.49% NTPC Ltd Bonus NCD Part Redemption MD (25/03/2025) (FV) Equity HDFC Bank Limited Reliance Industries Limited Infosys Limited Tata Consultancy Services Limited ITC Limited	8.12 4.32 3.09 1.42 1.40 43.98 9.81 8.69 4.38 4.37 2.84 2.81 1.44 0.01 9.68 1.21 0.84 0.79 0.63 0.41 0.38 0.27 0.25
7.54% GOI 2036 (MD 23/05/2036) 8.30% GOI 2040 (MD 02/07/2040) 7.40% GOI 2062 (MD 19/09/2062) 7.18% GOI 2037 (MD 24/07/2037) 7.30% GOI 2053 (MD 19/06/2053) Corporate Debt 5.75% Sundaram Finance Ltd. NCD (MD 07/05/2024) 7.13% LIC Housing Finance Ltd NCD (MD 28/11/2031) 7.97% HDFC Bank. NCD Ab-002 Md (17/02/2033)(HDFC) 8.22% NABARD GOI NCD Pmayg-Pb-2 (MD 13/12/2028) 8.30% IRFC NCD (MD 25/03/2029) 7.68% Power Finance Corporation Ltd (MD 15/07/2030) Sr 201 7.44% Power Finance Corporation Ltd (MD 15/07/2030) Sr 201 8.49% NTPC Ltd Bonus NCD Part Redemption MD (25/03/2028) 8.49% NTPC Ltd Bonus NCD Part Redemption MD (25/03/2025) (FV) Equity HDFC Bank Limited ICICI Bank Limited Infosys Limited Tata Consultancy Services Limited ITC Limited Larsen And Toubro Limited Axis Bank Limited	8.12 4.32 3.09 1.42 1.40 43.98 9.81 8.69 4.38 4.37 2.84 2.81 1.44 0.01 9.68 1.21 0.84 0.79 0.63 0.41 0.38 0.27
7.54% GOI 2036 (MD 23/05/2036) 8.30% GOI 2040 (MD 02/07/2040) 7.40% GOI 2062 (MD 19/09/2062) 7.18% GOI 2037 (MD 24/07/2037) 7.30% GOI 2053 (MD 19/06/2053) Corporate Debt 5.75% Sundaram Finance Ltd. NCD (MD 07/05/2024) 7.13% LIC Housing Finance Ltd NCD (MD 28/11/2031) 7.97% HDFC Bank. NCD Ab-002 Md (17/02/2033)(HDFC) 8.22% NABARD GOI NCD Pmayg-Pb-2 (MD 13/12/2028) 8.30% IRFC NCD (MD 25/03/2029) 7.68% Power Finance Corporation Ltd (MD 15/07/2030) Sr 201 7.44% Power Finance Corponation Ltd (MD 15/07/2030) Sr 201 7.44% Power Finance Corponation Ltd (MD 15/07/2030) Sr 201 7.44% Power Finance Corponation Ltd (MD 15/07/2030) Sr 201 7.44% Power Finance Corponation Ltd (MD 11/06/2027) 8.49% NTPC Ltd Bonus NCD Part Redemption MD (25/03/2025) (FV) Equity HDFC Bank Limited Infossy Limited Tata Consultancy Services Limited ITC Limited Larsen And Toubro Limited Axis Bank Limited Kotak Mahindra Bank Limited Kotak Mahindra Bank Limited State Bank Of India	8.12 4.32 3.09 1.42 1.40 43.98 9.61 8.69 4.38 4.37 2.84 2.81 1.44 0.01 9.68 1.21 0.84 0.79 0.63 0.41 0.38 0.27 0.25 0.23 0.22
7.54% GOI 2036 (MD 23/05/2036) 8.30% GOI 2040 (MD 02/07/2040) 7.40% GOI 2062 (MD 19/09/2062) 7.18% GOI 2037 (MD 24/07/2037) 7.30% GOI 2053 (MD 19/06/2053) Corporate Debt 5.75% Sundaram Finance Ltd. NCD (MD 07/05/2024) 7.13% LIC Housing Finance Ltd NCD (MD 28/11/2031) 7.97% HDFC Bank. NCD Ab-002 Md (17/02/2033)(HDFC) 8.22% NABARD GOI NCD Pmayg-Pb-2 (MD 13/12/2028) 8.30% IRFC NCD (MD 25/03/2029) 7.68% Power Finance Corporation Ltd (MD 15/07/2030) Sr 201 7.44% Power Finance Corporation Ltd (MD 15/07/2030) Sr 201 7.44% Power Finance Corporation Ltd (MD 15/07/2030) Sr 201 7.44% Power Finance Corporation Ltd (MD 15/07/2030) Sr 201 7.44% Power Finance Corporation Ltd (MD 15/07/2030) Sr 201 7.44% Power Finance Corporation Ltd (MD 11/06/2027) 8.49% NTPC Ltd Bonus NCD Part Redemption MD (25/03/2025) (FV) Equity HDFC Bank Limited Reliance Industries Limited Infosys Limited Tata Consultancy Services Limited ITC Limited Larsen And Toubro Limited Axis Bank Limited	8.12 4.32 3.09 1.42 1.40 43.98 9.61 8.69 4.38 4.37 2.84 2.81 1.44 0.01 9.68 1.21 0.84 0.79 0.63 0.41 0.38 0.27 0.25 0.23 0.22 0.21
7.54% GOI 2036 (MD 23/05/2036) 8.30% GOI 2040 (MD 02/07/2040) 7.40% GOI 2062 (MD 19/09/2062) 7.18% GOI 2037 (MD 24/07/2037) 7.30% GOI 2053 (MD 19/06/2053) Corporate Debt 5.75% Sundaram Finance Ltd. NCD (MD 07/05/2024) 7.13% LIC Housing Finance Ltd NCD (MD 28/11/2031) 7.97% HDFC Bank. NCD Ab-002 Md (17/02/2033)(HDFC) 8.22% NABARD GOI NCD Pmayg-Pb-2 (MD 13/12/2028) 8.30% IRFC NCD (MD 25/03/2029) 7.68% Power Finance Corporation Ltd (MD 15/07/2030) Sr 201 7.44% Power Finance Corponation Ltd (MD 15/07/2030) Sr 201 7.44% Power Finance Corponation Ltd (MD 15/07/2030) Sr 201 7.44% Power Finance Corponation Ltd (MD 11/06/2027) 8.49% NTPC Ltd Bonus NCD Part Redemption MD (25/03/2025) (FV) Equity HDFC Bank Limited Infossy Limited Infossy Limited Tata Consultancy Services Limited ITC Limited Larsen And Toubro Limited Kotak Mahindra Bank Limited Kotak Mahindra Bank Limited Kotak Mahindra Bank Limited State Bank Of India Hindustan Unilev	8.12 4.32 3.09 1.42 1.40 43.98 9.61 8.69 4.38 4.37 2.84 2.81 1.44 0.01 9.68 1.21 0.84 0.79 0.63 0.41 0.38 0.27 0.25 0.23 0.22

Figures in percentage (%)

Maruti Suzuki India Limited	0.15
Asian Paints Limited	0.15
Titan Company Limited	0.13
HCL Technologies Limited	0.12
Ultratech Cement Limited	0.12
Tata Motors Limited	0.12
Power Grid Corporation Of India Limited	0.12
Tata Steel Limited	0.12
SBI Life Insurance Company Limited Mahindra And Mahindra Limited	0.11
IndusInd Bank Limited	0.10
Nestle India Limited	0.10
Archean Chemicals Limited	0.09
Tech Mahindra Limited	0.09
Shriram Transport Finance Company Limited	0.08
Oil And Natural Gas Corporation Limited	0.07
Dr Reddy Laboratories	0.07
Adani Ports And Special Economic Zone Limited	0.07
Hindalco Industries Limited	0.07
Cipla Limited FV 2	0.07
JSW Steels Limited	0.07
Glaxosmithkline Pharmaceuticals Limited	0.07
Apollo Hospitals Enterprise Limited	0.07
Bajaj Finserv Limited	0.07
Jio Financial Services Ltd	0.06
Coal India Limited	0.06
Tata Consumer Products Ltd	0.06
Bharat Electronics Limited	0.06
Trent Ltd	0.06
Zee Entertainment Enterprises Limited	0.06
Tata Power Company Limited	0.06
Wipro Limited	0.05
HDFC Standard Life Insurance Company Limited	0.05
Cholamandalam Investment And Finance Company Limited	0.05
Biocon Limited	0.05
Eicher Motors Limited	0.05
Ambuja Cements Limited	0.05
UPL Limited	0.04
Godrej Consumer Products Limited	0.04
GAIL (India) Limited	0.04
Dabur India Limited	0.04
Britannia Industries Limited	0.04
DLF Limited	0.04
Bharat Petroleum Corporation Limited	0.03
PI Industries Limited	0.03
Indian Oil Corporation Limited	0.03
Ashok Leyland Limited FV 1	0.03
Bharat Forge Limited FV 2	0.03
Crompton Greaves Consumer Electricals Limited	0.03
Voltas Limited	0.01
MMI, Deposits, CBL0 & Others	3.02
Trep-03 Oct 2023	1.84
Cash & Cash Equivalent	1.18
	1.10
Pension Growth Fund	
Government Securities	48.4
7.18% State Developement Loan-Maharashtra2022	
(MD 28/06/2029)	12.01
7.59% GOI 2029 (MD 20/03/2029)	8.66
7.54% GOI 2036 (MD 23/05/2036)	6.94
6.99% GOI 2051 (MD 15/12/2051)	6.50
7.26% GOI 2032 (MD 22/08/2032)	4.87
7.40% GOI 2062 (MD 19/09/2062)	2.44
7.18% GOI 2037 (MD 24/07/2037)	2.40
7.30% GOI 2053 (MD 19/06/2053)	2.40
	1.32
8.17% GOI 2044 (MD 01/12/2044)	
8.17% GOI 2044 (MD 01/12/2044) 6.01% GOI 2028 (MD 25/03/2028)	0.95
6.01% GOI 2028 (MD 25/03/2028)	24.1
6.01% GOI 2028 (MD 25/03/2028) Corporate Debt	24.1
6.01% GOI 2028 (MD 25/03/2028)	
6.01% GOI 2028 (MD 25/03/2028) Corporate Debt 8.375% Exim Bank MD 24/07/2025 (SR. S 02-2025)	24.1
6.01% GOI 2028 (MD 25/03/2028) Corporate Debt 8.375% Exim Bank MD 24/07/2025 (SR. S 02-2025)	8.37
6.01% GOI 2028 (MD 25/03/2028) Corporate Debt 8.375% Exim Bank MD 24/07/2025 (SR. S 02-2025) 8.025% LIC Housing Finance Ltd NCD (MD 23/03/2033)	24.1 8.37 6.00 3.99
6.01% GOI 2028 (MD 25/03/2028) Corporate Debt 8.375% Exim Bank MD 24/07/2025 (SR. S 02-2025) 8.025% LIC Housing Finance Ltd NCD (MD 23/03/2033) 8.00% HDFC Bank. NCD Aa-009 Md (27/07/2032)(HDFC) 8.70% Power Finance Corporation Ltd. NCD (MD 14/05/2025)	24.1 8.37 6.00 3.99 1.98
6.01% GOI 2028 (MD 25/03/2028) Corporate Debt 8.375% Exim Bank MD 24/07/2025 (SR. S 02-2025) 8.025% LIC Housing Finance Ltd NCD (MD 23/03/2033) 8.00% HDFC Bank. NCD Aa-009 Md (27/07/2032)(HDFC) 8.70% Power Finance Corporation Ltd. NCD	24.1 8.37 6.00 3.99

8.40% Cholamandalam Invt And Fin Co Ltd NCD (MD 09/08/2028)	0.99
Equity	18.61
HDFC Bank Limited	2.36
Reliance Industries Limited	1.61
ICICI Bank Limited	1.39
Infosys Limited	1.07
Tata Consultancy Services Limited ITC Limited	0.77
Larsen And Toubro Limited	0.74
Axis Bank Limited	0.54
Hindustan Unilever Limited	0.49
Kotak Mahindra Bank Limited	0.49
Bharti Airtel Limited	0.44
State Bank Of India	0.43
Bajaj Finance Limited NTPC Limited	0.37
Sun Pharmaceuticals Industries Limited	0.32
Maruti Suzuki India Limited	0.29
Asian Paints Limited	0.28
HCL Technologies Limited	0.28
Titan Company Limited	0.26
Mahindra And Mahindra Limited	0.26
Tata Steel Limited	0.24
Power Grid Corporation Of India Limited	0.23
Tata Motors Limited SBI Life Insurance Company Limited	0.22
Archean Chemicals Limited	0.20
Tech Mahindra Limited	0.18
IndusInd Bank Limited	0.17
Nestle India Limited	0.16
Ultratech Cement Limited	0.16
Shriram Transport Finance Company Limited	0.15
Oil And Natural Gas Corporation Limited	0.14
Hindalco Industries Limited	0.14
JSW Steels Limited	0.14
Dr Reddy Laboratories	0.14
Trent Ltd Jio Financial Services Ltd	0.12
HDFC Standard Life Insurance Company Limited	0.12
Coal India Limited	0.12
Cipla Limited FV 2	0.12
Bharat Electronics Limited	0.11
Glaxosmithkline Pharmaceuticals Limited	0.11
Adani Ports And Special Economic Zone Limited	0.11
Tata Consumer Products Ltd Zee Entertainment Enterprises Limited	0.11
Britannia Industries Limited	0.11
Eicher Motors Limited	0.11
Wipro Limited	0.11
Cholamandalam Investment And Finance Company	0.11
Limited	
Tata Power Company Limited	0.11
Bajaj Finserv Limited Biocon Limited	0.11
Apollo Hospitals Enterprise Limited	0.10
UPL Limited	0.10
Godrej Consumer Products Limited	0.09
Ambuja Cements Limited	0.08
GAIL (India) Limited	0.08
DLF Limited	0.08
Dabur India Limited	0.08
Bharat Forge Limited FV 2 Indian Oil Corporation Limited	0.07
Ashok Leyland Limited FV 1	0.07
Bharat Petroleum Corporation Limited	0.06
PI Industries Limited	0.05
Crompton Greaves Consumer Electricals Limited	0.05
Voltas Limited	0.02
MMI, Deposits, CBLO & Others	8.79
Trep-03 Oct 2023	8.38
Cash & Cash Equivalent	0.42

Pension Enrich Fund	
Government Securities	39.88
7.26% GOI 2032 (MD 22/08/2032)	9.93
7.54% GOI 2036 (MD 23/05/2036)	6.25
6.54% GOI 2032 (MD 17/01/2032)	5.87
7.40% GOI 2062 (MD 19/09/2062)	4.40
8.28% GOI 2027 (MD 21/09/2027)	3.64

C 00% COL 2051 (ND 15/12/2051)	2.00
6.99% GOI 2051 (MD 15/12/2051) 8.60% GOI 2028 (MD 02/06/2028)	2.68
9.15% GOI 2024 (MD 14/11/2024)	1.79
7.18% GOI 2037 (MD 24/07/2037)	1.73
7.30% GOI 2053 (MD 19/06/2053)	1.73
Corporate Debt	20.49
9.25% Power Grid Corporation Ltd NCD (MD 09/03/2027)	9.18
8.12% Export Import Bank Of India NCD	4.33
(MD 25/04/2031) SR-T02	
8.51% NABARD NCD (MD 19/12/2033) Series Ltif 3C	1.86
8.05% NTPC Ltd NCD (MD 05/05/2026)-Series 60 8.55% HDFC Bank NCD (MD 27/03/2029)(HDFC)	1.77 0.91
8.49% L And T Infra Debt Fund Ltd NCD (MD 28/01/2025)	0.89
8.02% Bpcl Ltd NCD (MD 11/03/2024)	0.88
9.70% L And T Infra Debt Fund Ltd NCD	0.67
(MD 10/06/2024) Option	
Equity	33.07
HDFC Bank Limited	4.09
Reliance Industries Limited	2.95
ICICI Bank Limited	2.56
Infosys Limited Tata Consultancy Services Limited	1.43
ITC Limited	1.31
Axis Bank Limited	0.99
Larsen And Toubro Limited	0.99
Kotak Mahindra Bank Limited	0.88
Hindustan Unilever Limited	0.84
State Bank Of India Bharti Airtel Limited	0.75
Bajaj Finance Limited	0.65
NTPC Limited	0.57
Sun Pharmaceuticals Industries Limited	0.56
HCL Technologies Limited	0.50
Maruti Suzuki India Limited	0.50
Titan Company Limited Asian Paints Limited	0.48
Kirloskar Oil Engines Limited	0.48
Mahindra And Mahindra Limited	0.45
Tata Steel Limited	0.43
Power Grid Corporation Of India Limited	0.40
Tata Motors Limited	0.39
Ultratech Cement Limited	0.35
Nestle India Limited Tech Mahindra Limited	0.32
SBI Life Insurance Company Limited	0.29
IndusInd Bank Limited	0.28
Hindalco Industries Limited	0.26
Shriram Transport Finance Company Limited	0.25
Oil And Natural Gas Corporation Limited	0.24
JSW Steels Limited lio Financial Services Ltd	0.24
Trent Ltd	0.22
HDFC Standard Life Insurance Company Limited	0.20
Cipla Limited FV 2	0.20
Bharat Electronics Limited	0.20
Glaxosmithkline Pharmaceuticals Limited	0.20
Dr Reddy Laboratories	0.20
Adani Ports And Special Economic Zone Limited Tata Consumer Products Ltd	0.19
Wipro Limited	0.19
Cholamandalam Investment And Finance Company	
Limited	0.19
Biocon Limited	0.18
Coal India Limited	0.18
Apollo Hospitals Enterprise Limited Bajaj Finserv Limited	0.18
Tata Power Company Limited	0.18
Britannia Industries Limited	0.17
Zee Entertainment Enterprises Limited	0.17
Godrej Consumer Products Limited	0.17
Eicher Motors Limited	0.17
Ambuja Cements Limited UPL Limited	0.15 0.13
	0.13
GAIL (India) Limited	0.10
GAIL (India) Limited Dabur India Limited	0.13
	0.13 0.13
Dabur India Limited	

Figures in percentage (%)

0.11
0.11
0.08
0.08
0.04
6.56
5.08
1.48

Linked Discontinued Policy Fund	
Government Securities	87.04
364 Days TBill (MD 18/01/2024)	8.52
364 Days TBill (MD 02/05/2024)	5.69
364 Days TBill (MD 13/06/2024)	5.64
364 Days TBill (MD 12/09/2024)	4.56
364 Days TBill (MD 09/11/2023)	4.14
364 Days TBill (MD 05/10/2023)	3.86
364 Days TBill (MD 20/06/2024)	3.65
364 Days TBill (MD 25/04/2024)	3.35
364 Days TBill (MD 25/07/2024)	3.29
8.40% GOI 2024 (MD 28/07/2024)	3.16
364 Days TBill (MD 21/12/2023)	3.08
364 Days TBill (MD 07/03/2024)	3.03
364 Days TBill (MD 04/04/2024)	3.03
364 Days TBill (MD 04/07/2024)	2.65
364 Days TBill (MD 18/04/2024)	2.47
364 Days TBill (MD 11/01/2024)	2.39
364 Days TBill (MD 08/02/2024)	2.38
364 Days TBill (MD 23/05/2024)	2.33
364 Days TBill (MD 30/05/2024)	2.00
364 Days TBill (MD 07/12/2023)	1.72
364 Days TBill (MD 29/02/2024)	1.69
364 Days TBill (MD 14/03/2024)	1.69
364 Days TBill (MD 29/03/2024)	1.68
364 Days TBill (MD 18/07/2024)	1.65
364 Days TBill (MD 16/08/2024)	1.64
0% STRIPS GOI 2051(MD 15/12/2023)	1.49
364 Days TBill (MD 09/05/2024)	1.34
364 Days TBill (MD 08/08/2024)	1.31
364 Days TBill (MD 29/08/2024)	1.05
364 Days TBill (MD 04/01/2024)	0.68
0% STRIPS GOI 2033(MD 10/11/2023)	0.57
0% STRIPS GOI 2036(MD 07/12/2023)	0.52
0% STRIPS GOI 2041 (MD 12/12/2023)	0.30
0% STRIPS GOI 2051(MD 15/12/2024)	0.16
6.18% GOI (MD 04/11/2024)	0.14
0% STRIPS GOI 2051 (MD 15/06/2024)	0.11
8.83% GOI 2023 (MD 25/11/2023)	0.05
0% STRIPS GOI 2040(MD 02/01/2024)	0.03
MMI, Deposits, CBLO & Others	12.96
Trep-03 Oct 2023	3.98
Kotak Mahindra Bank CD (MD 06/12/2023)	1.72
Kotak Mahindra Bank CD (MD 26/07/2024)	1.64
Kotak Mahindra Bank CD (MD 17/04/2024)	1.44
Kotak Mahindra Bank CD (MD 30/05/2024)	1.33
Indian Bank CD (MD 05/02/2024)	1.02
NABARD Cd (MD 28/03/2024)	0.67
Axis Bank Ltd Cd (MD 20/06/2024)	0.66
SIDBI Bank CD (MD 06/06/2024)	0.20
Pilani Investment & Industries Corp Ltd CP	0.14
(MD 21/12/2023) Cash & Cash Equivalent	0.17
Pension Discontinued Policy Fund	0.17
· · · · · · · · · · · · · · · · · · ·	OF CC
Government Securities	85.66
364 Days TBill (MD 07/12/2023)	21.09
364 Days TBill (MD 21/12/2023) 364 Days TBill (MD 18/01/2024)	8.41
364 Days TBill (MD 18/01/2024) 364 Days TBill (MD 20/06/2024)	8.37
	8.14
364 Days TBill (MD 09/11/2023) 364 Days TBill (MD 04/01/2024)	4.24
JUT Days IDIII (IVID 04/01/2024)	4.20

364 Days TBill (MD 11/01/2024)

364 Days TBill (MD 08/02/2024)

364 Days TBill (MD 04/04/2024)

364 Days TBill (MD 02/05/2024)

364 Days TBill (MD 30/05/2024)

364 Days TBill (MD 13/06/2024)

364 Days TBill (MD 04/07/2024)

364 Days TBill (MD 12/09/2024)

4.19

4.17

4.13

4.11

4.09

4.07

4.06 2.40

For any service related queries, please contact us:

്ര 1800 270 7000

care.lifeinsurance@adityabirlacapital.com

adityabirlasunlifeinsurance.com

Aditya Birla Sun Life Insurance Company Limited (Formerly known as Birla Sun Life Insurance Company Limited) Write to us at: Customer Service, Aditya Birla Sun Life Insurance Company Limited, G Corp Tech Park, 6th Floor, Kasar Wadavali, Ghodbunder Road, Thane - 400601. Registered office: Aditya Birla Sun Life Insurance Company Limited, One Indiabulls Centre, Tower 1, 16th Floor, Jupiter Mill Compound, 841, Senapati Bapat Marg, Elphinstone Road, Mumbai - 400 013 Tel. No. +91 22 6723 9100 | CIN: U99999MH2000PLC128110 | Reg. No. 109



adityabirlacapital.com

All Rights Reserved. No part of this publication may be reproduced or transmitted in any form or by any means, electronic or mechanical, including photocopy, recording or any information storage and retrieval system, without permission in writing from Aditya Birla Sun Life Insurance Company Limited.