# Individual Fund Factsheet January 2023

# Life Insurance

Aditya Birla Sun Life Insurance Company Limited



Aditya Birla Sun Life Insurance Company Limited | adityabirlasunlifeinsurance.com

## LIFE INSURANCE

Aditya Birla Sun Life Insurance Company Limited



PROTECTING INVESTING FINANCING ADVISING

Index	Page No.
Market Outlook	1
Fund Management Details	3
Investment Performance	4
Liquid Plus	6
Assure Fund	7
Income Advantage Fund	8
Income Advantage Guaranteed Fund	9
Protector Fund	10
Builder Fund	11
Balancer Fund	12
Enhancer Fund	13
Creator Fund	14
Magnifier Fund	15
Maximiser Fund	16
Maximiser Guaranteed Fund	17
Super 20 Fund	18
Multiplier Fund	19
Pure Equity Fund	20
Value & Momentum Fund	21
Capped Nifty Index Fund	22
Asset Allocation Fund	23
MNC Fund	24
Platinum Premier Fund	25
Platinum Advantage Fund	26
Foresight Single Pay Fund	27
Foresight 5 Pay Fund	28
Titanium I Fund	29
Pension Nourish Fund	30
Pension Growth Fund	31
Pension Enrich Fund	32
Linked Discontinued Policy Fund	33
Pension Discountinued Fund	34
Annexure	35

## **Market Update**

#### **Economy Review**

The key events in the month were -

#### **Domestic Factors**

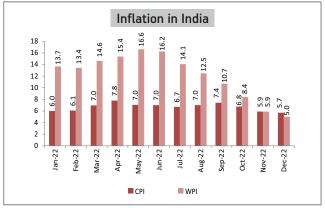
- a) GST Collection GST collection for the month of December'2022 (collected in January'2023) was Rs 1.55tn, second highest ever.
- b) Manufacturing PMI- India's Manufacturing PMI has cooled off to a three-month low of 55.4 in January'2023 from 57.8 in December'2022.
- c) Trade Deficit- Trade deficit for December'2022 was largely flat at \$23.76 bn compared to previous month. Imports declined 3.4% yoy and exports declined by 12.2% yoy in December'2022.
- d) Economic Survey- The economic survey expects a baseline real GDP growth of 6.5% (within a range of 6- 6.8%) for FY2024, which follows growth of 7% in FY2023.

#### **Global Factors**

- a) FED- The Federal Reserve raised the target range for the Fed funds rate by 25bps to 4.50%-4.75% in its February'2023 meeting, inline with market estimates.
- b) ECB- The European Central Bank in its February'2023 meet announced 50bps interest rate hike to combat inflation and said it intended to do the same in March. The rise takes the rate it pays on bank deposits to 2.5%, in line with market expectations.
- c) China- Non-Manufacturing PMI for China increased sharply to 54.4 in January'2023 from 41.6 a month earlier. This was the first expansion in the service sector in four months due to lifting zero-Covid policy.

#### **Domestic Macro Economic Data**

**Inflation-** CPI inflation declined to 5.7% in December'2022 from 5.9% in November'2022 due to sharp moderation in vegetable prices. WPI inflation cooled off to 5.0% in December'2022 from 5.9% in November'2022 on high base and moderating input prices.



Source: Tradingeconomics.com

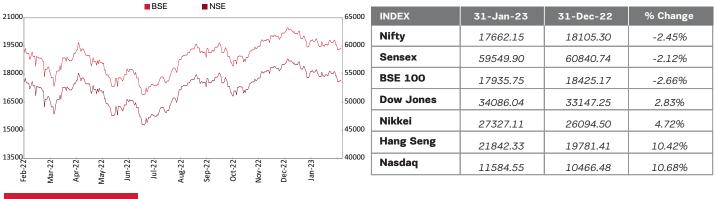
## **Market Update**

#### Outlook for Equities

The Nifty Index declined 2.4% in January'2023. Nifty moved down sharply in last few days of January primarily due to US based research report on Adani Group in India. Mid-cap and small-cap indices were down 2.6% and 2.4%, respectively. Globally, most of the markets ended with positive returns, Indian equity markets were the worst-performing markets globally during the month. The FOMC raised its policy Fed Funds rate by 25bps to 4.50%-4.75% in its February'2023 meeting. The European Central Bank in its February'2023 meet announced 50bps interest rate hike to combat inflation and said it intended to do the same in March. The World Bank slashed its growth forecasts for most countries and regions and warned that new adverse shocks could tip the global economy into a recession.

On the domestic front, the Q3FY23 results were mostly in-line but auto numbers were beat. Banks delivered healthy NIM expansion in the rising interest rate regime. IT sector results were also mostly in line. Government presented a prudent budget for FY24 with no negatives for equity markets. Government continued its focus on infrastructure capex this year along with reduction in subsidies. Incentives given to the middle class by way of tax cuts (for the new tax regime) should boost consumption. There were no populist measures despite upcoming Union Election next year. FIIs were net sellers in the month of January'2023 to the tune of \$3.7bn and DIIs bought to the tune of \$4.0bn.

Post the recent correction, Nifty is currently trading at ~18.9x FY24 P/E. We expect Nifty earnings to grow at around 14% CAGR from FY22-24. We are cautiously optimistic on Indian equities. Investors can continue to invest in equities from a long-term perspective.



#### **Outlook for Debt**

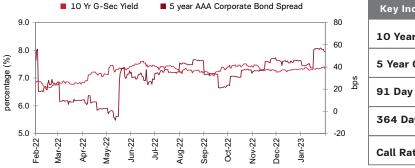
Union Budget was the most awaited event in February, and it did not disappoint the markets. Government adhered to fiscal prudence and met the fiscal deficit target for FY23 at 6.4% of GDP. Borrowing program of Government for FY24 on a gross basis is budgeted at Rs 15.43tn while net borrowing is budgeted at Rs 11.81tn. The numbers were in line with estimates along with approximations of gross fiscal deficit to GDP which is pegged at 5.9% for FY24. Budget avoided a populist tilt while at the same time aims to provide fiscal impulse to growth through high capex spend. Effective capital expenditure is pegged at 4.5% of GDP. Numbers on revenue estimates look credible as does nominal GDP growth estimate of 10.50%.

The first auction of India's sovereign green bonds was held on 25th January'2023. Rs 80bn of green bonds were issued in two tenors of 5-year and 10-year. Liquidity towards end of January fell into deficit mode and continues to be on the lower end of surplus on durable basis. Government cash balances however in end December stood at Rs 1.3tn.

Trade deficit in December'2022 remained steady at US\$23.8 bn as December imports fell by 3.5% on a y-o-y basis. December'2022 WPI inflation moderated to 5%. December'2022 CPI inflation surprised marginally on the downside at 5.7% led again by a sequential fall in food prices – mainly a sharp fall in vegetable prices. December core inflation remained steady at 6.3%. November'2022 IIP grew by 7.1%, sharp increase in IIP growth was due to a low base in November 2021, which had lower number of working days as it was a festive month.

FOMC delivered a 25bps hike in its February'2023 meeting, in line with consensus market expectations. In the press conference Chairman Powell mentioned current scenario as "disinflationary process at an early stage", giving the policy a dovish tilt. US treasury yields declined during the month, from 3.83% in end December these closed at 3.41% in beginning of February. Dollar index also languished near its 9-month lows post FED meeting. ECB and BOE hiked key rates by 50bps in tune with market expectations. ECB's tone was hawkish stating inflation fight was not over, while BOE believes inflation has turned the corner. Brent oil prices had touched ~\$89/bbl during January as China reopening provided much room for optimism, however these have wilted towards ~\$83/bbl.

In the near term, key influencing factors for market will be RBI MPC, CPI numbers and supply absorption by markets. 10 year yield closed at 7.34% as on 31st January 2023 up by 1 bps. In the near term 10 year is likely to remain between 7.10%-7.35%. Spread of 10 year Gsec with 10 year corporate bond is 20 bps and likely to remain between 20-40 bps.



Key Indices	31-Jan-23	31-Dec-22	% Change		
10 Year G-Sec	7.34	7.33	0.22%		
5 Year G-Sec	7.21	7.23	-0.24%		
91 Day T Bill	6.47	6.26	3.35%		
364 Day T-Bill	6.89	6.87	0.29%		
Call Rates	6.45	5.97	8.04%		

2

# Fund Management Details

Debt Funds	SFIN No	Fund Manager
Liquid Plus	ULIF02807/10/11BSLLIQPLUS109	Ms. Richa Sharma
Assure Fund	ULIF01008/07/05BSLIASSURE109	Ms. Richa Sharma
Income Advantage Fund	ULIF01507/08/08BSLIINCADV109	Ms. Richa Sharma
Income Advantage Guaranteed Fund	ULIF03127/08/13BSLIINADGT109	Ms. Richa Sharma

Balanced Funds	SEIN No	Fund Manager				
		Equity	Debt			
Protector Fund	ULIF00313/03/01BSLPROTECT109	Mr. Sujit Lodha	Ms. Richa Sharma			
Builder Fund	ULIF00113/03/01BSLBUILDER109	Mr. Sujit Lodha	Ms. Richa Sharma			
Balancer Fund	ULIF00931/05/05BSLBALANCE109	Mr. Sujit Lodha	Ms. Richa Sharma			
Enhancer Fund	ULIF00213/03/01BSLENHANCE109	Mr. Sameer Mistry	Ms. Richa Sharma			
Creator Fund	ULIF00704/02/04BSLCREATOR109	Mr. Sujit Lodha Ms. Richa Sharma				

Equity Funds	SFIN No	Fund Manager				
		Equity	Debt			
Magnifier Fund	ULIF00826/06/04BSLIIMAGNI109	Mr. Bhaumik Bhatia	Ms. Richa Sharma			
Maximiser Fund	ULIF01101/06/07BSLIINMAXI109	Mr. Sameer Mistry	-			
Maximiser Guaranteed Fund	ULIF03027/08/13BSLIMAXGT109	Mr. Sameer Mistry	-			
Super 20 Fund	ULIF01723/06/09BSLSUPER20109	Mr. Sameer Mistry	-			
Multiplier Fund	ULIF01217/10/07BSLINMULTI109	Mr. Bhaumik Bhatia	-			
Pure Equity Fund	ULIF02707/10/11BSLIPUREEQ109	Mr. Sameer Mistry	-			
Value & Momentum Fund	ULIF02907/10/11BSLIVALUEM109	Mr. Bhaumik Bhatia -				
Capped Nifty Index Fund	ULIF03530/10/14BSLICNFIDX109	Mr. Bhaumik Bhatia -				
MNC Fund	ULIF03722/06/18ABSLIMUMNC109	Mr. Sameer Mistry Ms. Richa Sharma				

Asset allocation Fund	SFIN No	Fund Manager				
		Equity	Debt			
Asset Allocation Fund	ULIF03430/10/14BSLIASTALC109	Mr. Sameer Mistry	Ms. Richa Sharma			
Pension Funds	SFIN No	Fund Manager				
		Equity	Debt			
Pension Nourish Fund	ULIF00604/03/03BSLNOURISH109	Mr. Bhaumik Bhatia	Ms. Richa Sharma			
Pension Growth Fund	ULIF00504/03/03BSLIGROWTH109	Mr. Bhaumik Bhatia	Ms. Richa Sharma			
Pension Enrich Fund	ULIF00404/03/03BSLIENRICH109	Mr. Bhaumik Bhatia	Ms. Richa Sharma			
Guaranteed NAV Funds	SEIN No	Fund Ma	anager			

Guaranteed NAV Funds	SFIN No	Fund Manager				
		Equity	Debt			
Platinum Premier Fund	ULIF02203/02/10BSLPLATPR1109	Mr. Sameer Mistry	Ms. Richa Sharma			
Platinum Advantage Fund	ULIF02408/09/10BSLPLATADV109	Mr. Sameer Mistry	Ms. Richa Sharma			
Foresight Single Pay Fund	ULIF02610/02/11BSLFSITSP1109	Mr. Sameer Mistry	Ms. Richa Sharma			
Foresight 5 Pay Fund	ULIF02510/02/11BSLFSIT5P1109	Mr. Sameer Mistry	Ms. Richa Sharma			
Titanium I Fund	ULIF01911/12/09BSLITITAN1109	Mr. Sameer Mistry	Ms. Richa Sharma			
Discontinued Policy Funds	SFIN No	Fund M	lanager			
Linked Discontinued Policy Fund	ULIF03205/07/13BSLILDIS109	Ms. Richa Sharma				
Pension Discontinued Policy Fund	ULIF03305/07/13BSLIPNDIS109	Ms. Richa Sharma				

Fund Manager	No. of Funds Managed											
	Debt Fund	Balanced Fund	Equity Fund	Asset allocation Fund	Guaranteed NAV Fund	Pension Fund	Discontinued Policy Fund					
Mr. Sameer Mistry	-	1	5	1	5	-	-					
Mr. Sujit Lodha	-	4	-	-	-	-	-					
Mr. Bhaumik Bhatia	-	-	4	-	-	3	-					
Ms. Richa Sharma	4	5	2	1	5	3	2					

## Performance at a glance as on 31st January 2023

Individual Funds

Figures in percentage (%)

Returns	Period	Liquid Plus	ВМ	Assure	ВМ	Income Advantage	ВМ	Income Advantage Guarantee	ВМ	Protector	ВМ
	1 month	0.45	0.46	0.34	0.41	0.37	0.37	0.32	0.34	0.06	0.05
Absolute	3 months	1.41	1.39	1.61	1.63	1.87	1.84	1.73	1.75	1.34	1.42
	6 months	2.69	2.60	2.51	2.39	2.84	2.83	2.54	2.65	2.37	2.78
	1 Year	4.36	4.16	3.33	2.75	2.92	2.67	2.91	2.31	2.43	2.42
	2 Years	3.70	3.32	3.48	3.15	3.01	2.36	2.65	2.00	3.73	3.34
0400	3 Years	4.03	3.29	5.12	4.74	5.59	4.42	5.02	4.05	5.55	5.64
CAGR	4 Years	4.69	3.84	6.12	5.71	7.04	5.58	6.46	5.21	6.77	6.59
	5 Years	5.14	4.36	6.34	5.75	7.13	5.56	6.48	5.19	6.52	6.16
	Since Inception	6.46	5.82	8.14	6.62	8.93	6.80	7.50	6.36	8.10	7.20

Returns	Period	Builder	ВМ	Balancer	ВМ	Enhancer	ВМ	Creator	вм	Magnifier	ВМ
	1 month	-0.14	-0.26	-0.17	-0.44	-0.48	-0.59	-1.05	-1.21	-1.70	-2.30
Absolute	3 months	1.14	0.95	0.92	0.64	0.54	0.40	-0.48	-0.55	-1.51	-2.28
	6 months	2.79	2.68	2.48	2.49	2.55	2.44	2.60	2.22	3.17	1.71
	1 Year	2.76	2.33	2.62	1.99	2.32	1.94	2.30	1.66	2.23	0.94
	2 Years	5.06	4.44	5.83	4.69	6.04	5.23	8.40	7.36	14.11	10.94
04.00	3 Years	6.75	6.67	7.94	6.86	7.54	7.34	9.55	9.10	13.22	11.34
CAGR	4 Years	7.80	7.33	8.59	7.38	8.04	7.71	9.97	8.94	12.33	10.33
	5 Years	7.14	6.56	7.83	6.44	6.71	6.62	8.21	7.19	8.66	7.53
	Since Inception	9.64	8.02	9.53	7.70	10.29	8.77	11.41	9.07	12.51	11.48

Returns	Period	Maximiser	BM	Maximiser Guarantee		вм	Multiplier		Pure Equity	Value Momentum	BM	Capped Nifty Index	Asset Allocation	мис
	1 month	-1.94	-2.46	-2.01	-1.29	-1.98	-2.15	-2.45	-1.26	-1.99	-2.46	-2.00	-1.20	-2.14
Absolute	3 months	-2.09	-2.50	-2.18	-1.06	-1.97	-1.26	-2.37	-3.24	-0.19	-2.50	-1.94	-1.11	-3.77
	6 months	2.85	1.65	2.81	4.78	2.66	4.22	2.71	1.40	4.91	1.65	3.08	2.84	-2.17
	1 Year	2.16	0.72	2.62	5.32	1.47	2.60	0.35	0.27	6.24	0.72	3.89	7.20	-4.71
	2 Years	15.09	11.39	14.22	14.22	10.87	18.95	17.65	16.42	17.38	11.38	15.06	6.62	6.24
04.05	3 Years	14.57	11.70	14.12	14.92	11.20	17.63	16.55	16.96	15.92	11.69	15.23	9.44	6.29
CAGR	4 Years	13.44	10.62	12.91	14.35	10.93	15.03	13.57	14.99	11.64	10.62	13.29	9.74	-
	5 Years	9.62	7.63	9.25	11.29	8.66	8.19	6.56	10.19	4.26	7.63	10.08	8.77	-
	Since Inception	10.35	8.07	11.99	12.20	9.29	12.14	8.10	15.37	11.14	9.73	11.45	10.34	6.69

			05101				
Fund Name	Weightage	Index	Weightage	Index	Weightage	Index	SFIN
Liquid Plus	-	-	-	-	100%	Crisil Liquid Fund Index	ULIF02807/10/11BSLLIQPLUS109
Assure	-	-	100%	Crisil Short Term Bond Fund Index	-	-	ULIF01008/07/05BSLIASSURE109
Income Advantage	-	-	80%	Crisil Composite Bond Fund Index	20%	Crisil Liquid Fund Index	ULIF01507/08/08BSLIINCADV109
Income Advantage Guaranteed	-	-	80%	Crisil Composite Bond Fund Index	20%	Crisil Liquid Fund Index	ULIF03127/08/13BSLIINADGT109
Protector	10%	BSE 100	80%	Crisil Composite Bond Fund Index	10%	Crisil Liquid Fund Index	ULIF00313/03/01BSLPROTECT109
Builder	20%	BSE 100	70%	Crisil Composite Bond Fund Index	10%	Crisil Liquid Fund Index	ULIF00113/03/01BSLBUILDER109
Balancer	25%	BSE 100	65%	Crisil Composite Bond Fund Index	10%	Crisil Liquid Fund Index	ULIF00931/05/05BSLBALANCE109
Enhancer	30%	BSE 100	60%	Crisil Composite Bond Fund Index	10%	Crisil Liquid Fund Index	ULIF00213/03/01BSLENHANCE109
Creator	50%	BSE 100	40%	Crisil Composite Bond Fund Index	10%	Crisil Liquid Fund Index	ULIF00704/02/04BSLCREATOR109
Magnifier	85%	BSE 100	-	-	15%	Crisil Liquid Fund Index	ULIF00826/06/04BSLIIMAGNI109
Maximiser	90%	BSE 100	-	-	10%	Crisil Liquid Fund Index	ULIF01101/06/07BSLIINMAXI109
Maximiser Guaranteed	-	-	-	-	-	-	ULIF03027/08/13BSLIMAXGT109
Super 20	90%	BSE Sensex	-	-	10%	Crisil Liquid Fund Index	ULIF01723/06/09BSLSUPER20109
Multiplier	90%	Nifty Midcap 100	-	-	10%	Crisil Liquid Fund Index	ULIF01217/10/07BSLINMULTI109
Pure Equity	-	-	-	-	-	-	ULIF02707/10/11BSLIPUREEQ109
Value & Momentum	90%	BSE 100	-	-	10%	Crisil Liquid Fund Index	ULIF02907/10/11BSLIVALUEM109
Asset Allocation	-	-	-	-	-	-	ULIF03430/10/14BSLIASTALC109
MNC	-	-	-	-	-	-	ULIF03722/06/18ABSLIMUMNC109
Capped Nifty Index	-	-	-	-	-	-	ULIF03530/10/14BSLICNFIDX109
Disclaimer:							

Disclaimer: This document is issued by ABSLI. While all reasonable care has been taken in preparing this document, no responsibility or liability is accepted for errors of fact or for any opinion expressed herein. This document is for information purposes only. It does not constitute any offer, recommendation or solicitation to any person to enter into any transaction or adopt any investment strategy, nor does it constitute any prediction of likely future movements in NAVs. Past performance is not necessarily indicative of future performance. We have reviewed the report, and in so far as it includes current or historical information, it is believed to be reliable though its accuracy or completeness cannot be guaranteed. Neither Aditya Birla Sun Life Insurance Company Limited, nor any person connected with it, accepts any liability arising from the use of this document. You are advised to make your own independent judgment with respect to any matter contained herein. The funds do not in any way indicate their quality, future prospects or returns. The premium paid in unit linked life insurance policies are subject to investment risk associated with capital markets and the unit price of the units may go up or down based on the performance of investment fund and factors influencing the capital market and the policyholder. The rake sale of any kind of insurance is the subject matter of solicitation. **BEWARE OF SPURIOUS PHONE CALLS AND FICTITIOUS/FRAUDULENT OFFERS**: IRDA clarifies to public that IRDA or its officials do not involve inactivities like sale of any kind of insurance or financial products nor invest premiums. IRDA does not announce any bonus. Public receiving such phone calls are requested to lodge a police complaint along with details of phone call, number.

4

## Performance at a glance as on 31st January 2023

Guaranteed NAV Funds Figures in percentage (%						n percentage (%)
Returns	Period	Platinum Premier	Platinum Advantage	Foresight - Single Pay	Foresight - 5 Pay	Titanium I
	1 month	0.28	0.30	0.23	0.32	-0.15
Absolute	3 months	0.82	0.90	0.71	1.06	-0.44
, 19001010	6 months	1.56	1.74	1.43	1.65	-0.90
	1 Year	2.34	2.90	2.53	2.31	-1.75
	2 Years	1.66	2.29	2.10	2.07	-1.75
	3 Years	1.73	1.76	2.98	1.88	-1.52
CAGR	4 Years	2.54	2.97	4.31	3.39	0.29
	5 Years	2.23	2.72	3.84	3.05	0.22
	Since Inception	6.33	5.80	7.08	5.92	5.79

#### **Pension Funds**

### Figures in percentage (%)

Returns	Period	Pension - Nourish	вм	Pension - Growth	вм	Pension - Enrich	вм
	1 month	0.10	0.05	-0.05	-0.26	-0.54	-0.64
Absolute	3 months	1.52	1.42	1.31	0.95	0.49	0.31
	6 months	2.73	2.78	3.10	2.68	2.79	2.41
	1 Year	2.98	2.42	3.17	2.33	2.45	1.99
	2 Years	4.16	3.34	5.74	4.44	6.70	5.44
04.00	3 Years	6.69	5.64	8.09	6.67	8.80	7.51
CAGR	4 Years	7.72	6.59	8.72	7.33	9.26	7.82
	5 Years	7.31	6.16	7.99	6.56	7.82	6.61
	Since Inception	8.14	7.15	9.78	8.12	10.85	9.24

Returns	Period	Linked Discontinued Policy Fund	Pension Discontinued Policy Fund
	1 month	0.46	0.48
Absolute	3 months	1.34	1.36
	6 months	2.52	2.56
	1 Year	4.17	4.32
	2 Years	3.65	3.77
04.00	3 Years	3.73	3.81
CAGR	4 Years	4.23	4.26
	5 Years	4.63	4.62
	Since Inception	5.35	5.34

E. J. Maria	Benchmark Composition						05101
Fund Name	Weightage	Index	Weightage	Index	Weightage	Index	SFIN
Platinum Premier	-	-	-	-	-	-	ULIF02203/02/10BSLPLATPR1109
Platinum Advantage	-	-	-	-	-	-	ULIF02408/09/10BSLPLATADV109
Foresight - Single Pay	-	-	-	-	-	-	ULIF02610/02/11BSLFSITSP1109
Foresight - 5 Pay	-	-	-	-	-	-	ULIF02510/02/11BSLFSIT5P1109
Titanium I	-	-	-	-	-	-	ULIF01911/12/09BSLITITAN1109
Pension Nourish	10%	BSE 100	80%	Crisil Composite Bond Fund Index	10%	Crisil Liquid Fund Index	ULIF00604/03/03BSLNOURISH109
Pension Growth	20%	BSE 100	70%	Crisil Composite Bond Fund Index	10%	Crisil Liquid Fund Index	ULIF00504/03/03BSLIGROWTH109
Pension Enrich	35%	BSE 100	55%	Crisil Composite Bond Fund Index	10%	Crisil Liquid Fund Index	ULIF00404/03/03BSLIENRICH109
Linked Discontinued Policy Fund	-	-	-	-	-	-	ULIF03205/07/13BSLILDIS109
Pension Discontinued Policy Fund	-	-	-	-	-	-	ULIF03305/07/13BSLIPNDIS109
						-	

#### Disclaimer:

This document is issued by ABSLI. While all reasonable care has been taken in preparing this document, no responsibility or liability is accepted for errors of fact or for any opinion expressed herein. This document is for information purposes only. It does not constitute any offer, recommendation or solicitation to any person to enter into any transaction or adopt any investment strategy, nor does it constitute any prediction of likely thure performance. We have reviewed the report, and in so far as it includes current to historical information, it is believed to be reliable though its accuracy or completeness cannot be guaranteed. Neither Aditya Bird Sun Life Insurance Company Limited, nor any person connected with it, accepts any liability arising from the use of this document. You are advised to make your own independent judgment with respect to any matter contained herein. The investment risk in investment portfolio is borne by the policyholder. The premium paid in unit linked life insurance policies are subject to investment risk associated with capital markets and the unit price of the units may go up or down based on the performance or investment fund and factors influencing the capital market and the policyholder is responsible for his/her decisions Insurance is the subject matter of solicitation. **BEWARE OF SPURIOUS PHONE CALLS AND FICTITIOUS/FRAUDULENT OFFERS:** IRDA clarifies to public that IRDA or its officials do not involve inactivities like sale of any kind of insurance or financial products nor invest premiums. IRDA does not announce any bonus. Public receiving such phone calls are requested to lodge a police complaint along with details of phone calls are requested to lodge a police complaint along with details of phone calls are requested to lodge a police complaint along with details of phone calls are requested to lodge a police complaint along with details of phone calls are requested to lodge a police complaint along with details of phone calls are requested to lodge a police complaint al

## Liquid Plus SFIN No.ULIF02807/10/11BSLLIQPLUS109

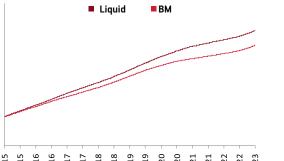
#### **About The Fund**

## **OBJECTIVE:** To provide superior risk-adjusted returns with low volatility at a high level of safety and liquidity through investments in high quality short term fixed income instruments – upto one year maturity.

**STRATEGY:** Fund will invest in high quality short-term fixed income instruments – upto one year maturity. The endeavour will be to optimize returns while providing liquidity and safety with very low risk profile.

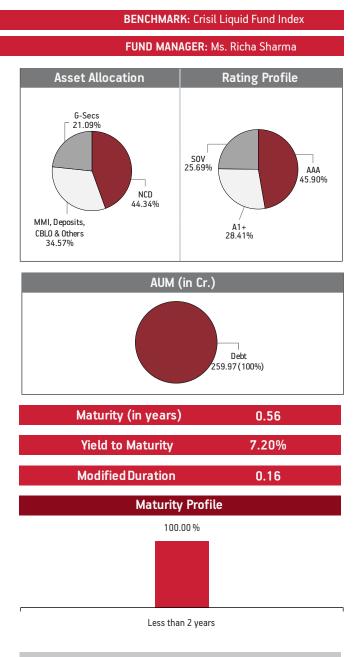
#### NAV as on 31st January 2023: ₹ 19.7891

#### Asset held as on 31st January 2023: ₹ 259.97 Cr



#### Jan-15 Jul-15 Jul-16 Jul-17 Jul-17 Jul-19 Jul-19 Jul-20 Jul-20 Jul-21 Jul-21 Jul-21 Jul-22 Jan-22

SECURITIES	Holding
GOVERNMENT SECURITIES	21.09%
364 Days TBill (MD 15/06/2023)	5.64%
364 Days TBill (MD 10/08/2023)	5.22%
364 Days TBill (MD 31/08/2023)	3.71%
364 Days TBill (MD 14/09/2023)	2.78%
364 Days TBill (MD 21/12/2023) 9.52% State Developement-Andhra Pradesh	1.81%
(MD 18/12/2023)	1.18%
364 Days TBill (MD 29/06/2023)	0.75%
CORPORATE DEBT	44.34%
5.04% IRFC NCD (MD 05/05/2023)	6.50%
7.20% Reliance Industries NCD (MD 17/04/2023)	5.76%
6.8975% LIC Housing Finance Ltd NCD (MD 16/11/2023)	5.73%
5.69% REC Limited NCD (MD 30/09/2023)	5.69%
7.60% Axis Bank Ltd NCD (MD 20/10/2023)	5.56%
6.98% Power Finance Corpn. Ltd. NCD	
PFC-BS-198 (MD 20/04/2023)	3.84%
5.32% LIC Housing Finance Ltd NCD (MD 30/11/2023)	3.39%
8.13% Power Grid Corporation NCD (MD 25/04/2023) [D]	2.89%
6.55% NTPC Ltd NCD (MD 17/04/2023)	1.92%
8.82% Rural Electrification Corpn. Ltd. NCD (MD 12/04/2023)	1.54%
Other Corporate Debt	1.51%
MMI, Deposits, CBL0 & Others	34.57%



#### Fund Update:

The average maturity of the fund has slightly decreased to 0.56 years from 0.62 years on a MOM basis.

Liquid plus fund continues to be predominantly invested in highest rated fixed income instruments.

## Date of Inception: 09-Mar-12

Refer annexure for complete portfolio details.

6

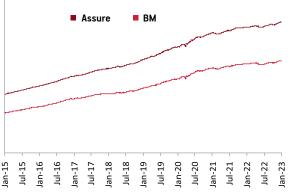
#### Date of Inception: 12-Sep-05

OBJECTIVE: To provide capital conservation at a high level of safety and liquidity through judicious investments in high quality short-term debt.

STRATEGY: To generate better return with low level of risk through investment into fixed interest securities having short-term maturity profile.

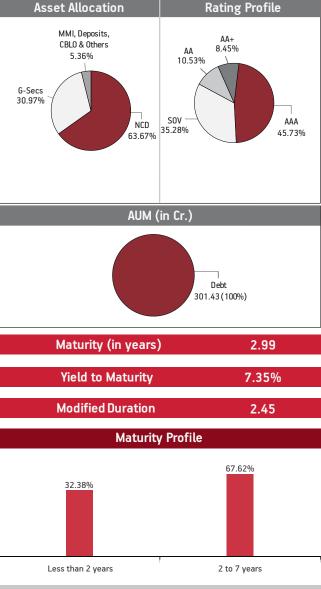
#### NAV as on 31st January 2023: ₹ 39.0407

#### Asset held as on 31st January 2023: ₹ 301.43 Cr



SECURITIES	Holding
GOVERNMENT SECURITIES	30.97%
7.38% GOI 2027 (MD 20/06/2027)	23.35%
364 Days TBill (MD 02/03/2023)	6.61%
8.20% Oil Mkt Co GOI Bond 2024 (MD 15/09/2024)	1.01%
CORPORATE DEBT	63.67%
8.08% Can Fin Homes Ltd. NCD MD (23/03/2026)	8.32%
7.70% Axis Finance Limited (MD 08/09/27)	8.31%
7.7201% LIC Housing Finance Ltd NCD (MD 12/02/2026)	6.64%
6.43% Godrej Industries Ltd. NCD MD (26/04/24) (Step Up	5.20%
6.59% Rashtriya Chem. & Fertilizers Ltd.	
NCD (MD 31/01/2025)	5.16%
7.92% ABFL NCD (MD 27/12/2027)	4.86%
5.70% Kotak Mahindra Prime Ltd NCD (MD 19/07/2024)	3.88%
7.77% HDFC Ltd. NCD Aa-008 MD (28/06/2027)	3.66%
7.90% Mahindra And Mahindra Fin Serv Ltd.	
NCD (MD 30/08/2027)	3.35%
5.70% Bajaj Housing Finance Ltd NCD (MD 10/06/2024)	3.24%
Other Corporate Debt	11.06%
MMI, Deposits, CBL0 & Others	5.36%

# Cr FUND MANAGER: Ms. Richa Sharma Asset Allocation Rati



#### Fund Update:

The average maturity of the fund has decreased to 2.99 years from 3.08 years on a MOM basis.

Assure fund continues to be predominantly invested in highest rated fixed income instruments.

## Income Advantage Fund SFIN No.ULIF01507/08/08BSLIINCADV109

#### **About The Fund**

Date of Inception: 22-Aug-08

**OBJECTIVE:** To provide capital preservation and regular income, at a high level of safety over a medium term horizon by investing in high quality debt instruments.

**STRATEGY:** To actively manage the fund by building a portfolio of fixed income instruments with medium term duration. The fund will invest in government securities, high rated corporate bonds, high quality money market instruments and other fixed income securities. The quality of the assets purchased would aim to minimize the credit risk and liquidity risk of the portfolio. The fund will maintain reasonable level of liquidity.

#### NAV as on 31st January 2023: ₹ 34.4452

Asset held as on 31st January 2023: ₹ 811.73 Cr

 Jan-15
 Income Advantage
 BM

 Jan-16
 Jan-17
 Jan-18

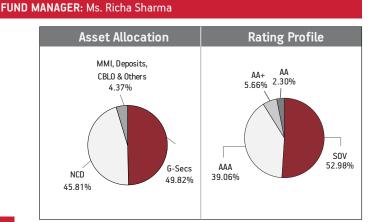
 Jan-13
 Jan-19
 Jan-19

 Jan-21
 Jan-21
 Jan-21


 Jan-22
 Jan-21
 Jan-21

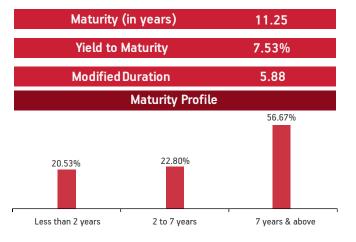
 Jan-23
 Jan-22
 Jan-22

SECURITIES	Holding
GOVERNMENT SECURITIES	<b>49.82</b> %
7.26% GOI 2032 (MD 22/08/2032)	15.63%
7.54% GOI 2036 (MD 23/05/2036)	13.65%
7.36% GOI 2052 (MD 12/09/2052)	10.37%
6.99% GOI 2051 (MD 15/12/2051) 7.40% GOI 2062 (MD 19/09/2062)	7.78% 1.84%
8.18% State Developement Loan-Tamilnadu	1.04%
2028 (MD 19/12/2028)	0.26%
8.19% Karnataka Sdl (23/01/2029)	0.17%
7.63% GOI 2059 (MD 17/06/2059)	0.12%
CORPORATE DEBT	45.81%
5.55% Kotak Mahindra Prime Ltd NCD (MD 20/05/2024)	4.80%
7.39% SBI Cards & Payment Ltd NCD (MD 15/09/2025)	4.40%
7.80% Can Fin Homes Ltd. NCD MD (24/11/2025)	4.29%
7.80% HDFC Ltd. NCD Aa-010 MD (06/09/2032)	3.11%
5.72% Axis Finance Limited (MD 21/06/24)	3.00%
5.40% Kotak Mahindra Prime Ltd NCD (MD 20/09/2024)	2.98%
6.35% HDB Financial Services Ltd NCD (MD 11/09/2026)	2.96%
7.95% Mindspace-Reit NCD MD (27/07/2027)	2.07%
8.83% ONGC Petro Additions Limited	
NCD (MD 10/03/2025)	1.89%
7.60% Grasim Industries Ltd. NCD (MD 04/06/2024)	1.85%
Other Corporate Debt	14.47%
MMI, Deposits, CBL0 & Others	4.37%



BENCHMARK: Crisil Composite Bond Fund Index & Crisil Liquid Fund Index





#### Fund Update:

Exposure to G-secs has slightly increased to 49.82% from 49.64% and MMI has slightly decreased to 4.37% from 4.64% on a MOM basis.

Income Advantage fund continues to be predominantly invested in highest rated fixed income instruments.

#### Refer annexure for complete portfolio details.

8

## Income Advantage Guaranteed Fund SFIN No.ULIF03127/08/13BSLIINADGT109

#### **About The Fund**

#### Date of Inception: 01-Jan-14

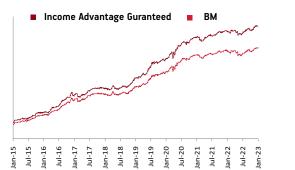
**OBJECTIVE:** To provide capital preservation and regular income, at a high level of safety over a medium term horizon by investing in high quality debt instruments.

**STRATEGY:** To actively manage the fund by building a portfolio of fixed income instruments with medium term duration. The fund will invest in government securities, high rated corporate bonds, high quality money market instruments and other fixed income securities. The quality of the assets purchased would aim to minimize the credit risk and liquidity risk of the portfolio. The fund will maintain reasonable level of liquidity.

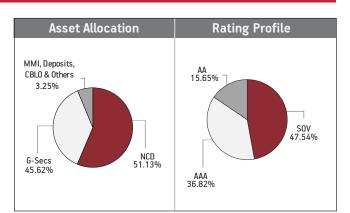
#### NAV as on 31st January 2023: ₹ 19.2890

#### Asset held as on 31st January 2023: ₹ 91.95 Cr

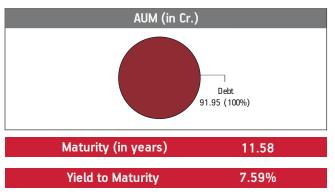
FUND MANAGER: Ms. Richa Sharma



SECURITIES	Holding
GOVERNMENT SECURITIES	45.62%
7.36% GOI 2052 (MD 12/09/2052)	21.54%
7.26% GOI 2032 (MD 22/08/2032)	11.88%
7.54% GOI 2036 (MD 23/05/2036)	6.03%
7.57% GOI (MD 17/06/2033)	2.75%
8.18% State Developement Loan-Tamilnadu 2028 (MD 19/12/2028)	2.24%
8.30% GOI 2040 (MD 02/07/2040)	1.18%
CORPORATE DEBT	51.13%
6.59% Rashtriya Chem. & Fertilizers Ltd.	
NCD (MD 31/01/2025)	9.51%
8.51% NABARD NCD (MD 19/12/2033) Series Ltif 3C	5.77%
10.90% AU Small Finance Bank Limited NCD (MD 30/05/2025)	5.74%
8.14% Nuclear Power Corpn Of India Ltd.	0.7 170
(MD 25/03/2026) Sr-X	4.42%
6.67% HDFC Life Insurance Co Ltd Call	
(29/07/25) MD(29/07/30)	4.12%
7.68% Power Finance Corporation Ltd. (MD 15/07/2030) Sr 201	3.05%
8.50% NHPC Ltd NCD Sr-T Strrp L (MD 14/07/2030)	2.85%
9.25% Power Grid Corporation Ltd NCD (MD 09/03/2027)	2.29%
8.14% Nuclear Power Corpn Of India Ltd.	
(MD 25/03/2027) Sr-Xx	1.67%
8.70% Power Finance Corporation Ltd.	1 6 70/
NCD (MD 14/05/2025) Other Corporate Debt	1.67% 10.04%
MMI, Deposits, CBL0 & Others	<b>3.25%</b>
Mini, Deposits, CDLo & others	3.23%



BENCHMARK: Crisil Composite Bond Fund Index & Crisil Liquid Fund Index



**Modified Duration** 



6.05

#### Fund Update:

Exposure to G-secs has slightly increased to 45.62% from 45.45% and MMI has slightly decreased to 3.25% from 3.44% on a MOM basis. Income Advantage Guaranteed fund continues to be predominantly invested in highest rated fixed income instruments.

Jan-15

#### Date of Inception: 22-Mar-01

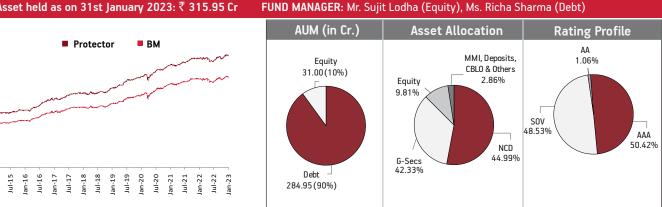
OBJECTIVE: To generate consistent returns through active management of a fixed income portfolio and focus on creating a long-term equity portfolio, which will enhance the yield of the composite portfolio with minimum risk appetite.

STRATEGY: To invest in fixed income securities with marginal exposure to equity up to 10% at low level of risk. This investment fund is suitable for those who want to preserve their capital and earn steady return on investment through higher exposure to debt securities.

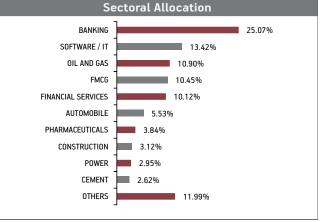
#### NAV as on 31st January 2023: ₹ 54.9203

Asset held as on 31st January 2023: ₹ 315.95 Cr

## BENCHMARK: BSE 100, Crisil Composite Bond Fund Index & Crisil Liquid Fund Index



SECURITIES	Holding
GOVERNMENT SECURITIES	42.33%
7.26% GOI 2032 (MD 22/08/2032)	12.58%
7.36% GOI 2052 (MD 12/09/2052)	10.03%
7.54% GOI 2036 (MD 23/05/2036)	6.38%
7.88% GOI 2030 (MD 19/03/2030)	4.89%
6.54% GOI 2032 (MD 17/01/2032)	3.59%
6.99% GOI 2051 (MD 15/12/2051)	3.00%
7.63% GOI 2059 (MD 17/06/2059)	1.30%
8.32% GOI (MD 02/08/2032)	0.57%
CORPORATE DEBT	44.99%
7.49% NHAI NCD MD (01/08/2029)	7.86%
5.65% Bajaj Finance Limited NCD (MD 10/05/2024)	7.11%
7.79% LIC Housing Finance Ltd NCD (MD 18/10/2024)	6.34%
6.48% Sundaram Finance Ltd. NCD (MD 15/05/2026)	6.11%
8.05% HDFC NCD (MD 22/10/2029)-W003 Sr	3.23%
5.70% Kotak Mahindra Prime Ltd NCD (MD 19/07/2024)	2.93%
8.00% HDFC Ltd. NCD Aa-009 MD (27/07/2032)	2.26%
9.25% Power Grid Corporation Ltd NCD (MD 09/03/2027)	1.67%
8.45% HDFC Ltd. NCD MD (18/05/2026) (Series P - 012)	1.62%
7.60% Grasim Industries Ltd. NCD (MD 04/06/2024) Other Corporate Debt	1.58% 4.29%
EQUITY	9.81%
Reliance Industries Limited	0.89%
HDFC Bank Limited	0.82%
ICICI Bank Limited	0.72%
Infosys Limited	0.61%
Housing Development Finance Corporation	0.51%
Tata Consultancy Services Limited	0.39%
ITC Limited	0.34%
Axis Bank Limited	0.28%
Hindustan Unilever Limited	0.28%
Larsen And Toubro Limited	0.28%
Other Equity	4.69%
MMI, Deposits, CBL0 & Others	2.86%



Maturity (in years)	10.11
Yield to Maturity	7.53%
<b>Modified Duration</b>	5.60



#### Fund Update:

Exposure to G-secs has increased to 42.33% from 41.88% and MMI has decreased to 2.86% from 3.71% on a MOM basis.

Protector fund continues to be predominantly invested in highest rated fixed income instruments.

Date of Inception: 22-Mar-01

**OBJECTIVE:** To build your capital and generate better returns at moderate level of risk, over a medium or long-term period through a balance of investment in equity and debt.

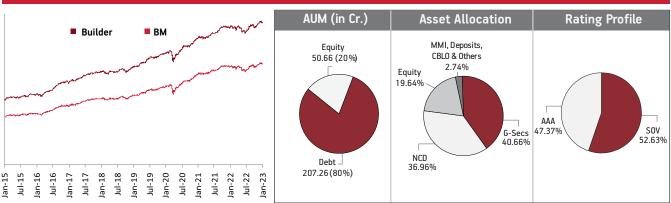
**STRATEGY:** To generate better return with moderate level of risk through active management of fixed income portfolio and focus on creating long term equity portfolio, which will enhance yield of composite portfolio with low level of risk appetite.

#### NAV as on 31st January 2023: ₹ 74.8240

Asset held as on 31st January 2023: ₹ 257.91 Cr

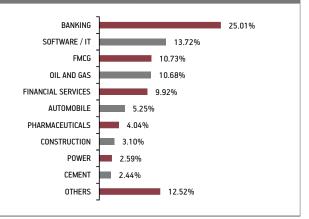
## FUND MANAGER: Mr. Sujit Lodha (Equity), Ms. Richa Sharma (Debt)

BENCHMARK: BSE 100, Crisil Composite Bond Fund Index & Crisil Liquid Fund Index



SECURITIES	Holding
GOVERNMENT SECURITIES	40.66%
7.36% GOI 2052 (MD 12/09/2052)	12.67%
7.54% GOI 2036 (MD 23/05/2036)	8.59%
7.26% GOI 2032 (MD 22/08/2032) 6.54% GOI 2032 (MD 17/01/2032)	7.70% 6.23%
7.88% GOI 2030 (MD 19/03/2030)	4.00%
8.30% GOI 2040 (MD 02/07/2040)	1.47%
CORPORATE DEBT	36.96%
5.70% Kotak Mahindra Prime Ltd NCD (MD 19/07/2024)	7.55%
7.10% NABARD GOI Fully Serviced NCD (MD 08/02/2030)	5.70%
6.00% HDFC Ltd. NCD Z-001 MD (29/05/2026) 9.25% Power Grid Corporation Ltd NCD (MD 09/03/2027)	5.54% 3.27%
8.12% Export Import Bank Of India NCD	J.27 70
(MD 25/04/2031) Sr-T02	2.00%
8.85% Axis Bank NCD (MD 05/12/2024)	1.98%
8.29% MTNL NCD (MD 28/11/2024) Series Iv-D 2014 5.08% HDB Financial Services Ltd NCD	1.96%
(MD 28/11/2023)Sr-160	1.90%
8.45% HDFC Ltd. NCD MD (18/05/2026) (Series P - 012) 9.39% Power Finance Corporation Ltd	1.58%
NCD (MD 27/08/2029)	1.05%
Other Corporate Debt	4.44%
EQUITY	19.64%
Reliance Industries Limited	1.78%
HDFC Bank Limited	1.64%
ICICI Bank Limited Infosys Limited	1.44% 1.21%
Housing Development Finance Corporation	1.01%
Tata Consultancy Services Limited	0.77%
ITC Limited	0.69%
Hindustan Unilever Limited	0.62%
Axis Bank Limited	0.57%
Larsen And Toubro Limited	0.55%
Other Equity	9.36%
MMI, Deposits, CBL0 & Others	2.74%

**Sectoral Allocation** 



Maturity (in years)	10.37
Yield to Maturity	7.50%
<b>Modified Duration</b>	5.76

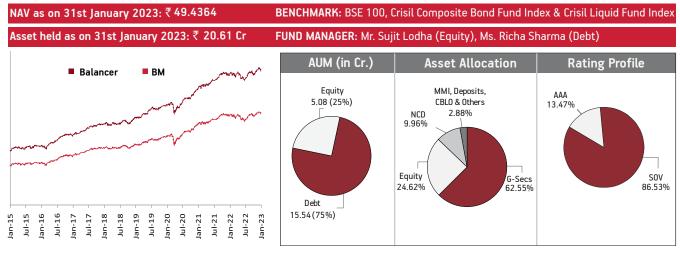


Exposure to NCD has slightly increased to 36.96% from 36.76% and MMI has decreased to 2.74% from 3.51% on a MOM basis.

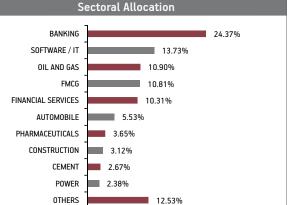
Builder fund continues to be predominantly invested in highest rated fixed income instruments.

**OBJECTIVE:** The objective of this investment fund is to achieve value creation of the policyholder at an average risk level over medium to long-term period.

**STRATEGY:** The strategy is to invest predominantly in debt securities with an additional exposure to equity, maintaining medium term duration profile of the portfolio.



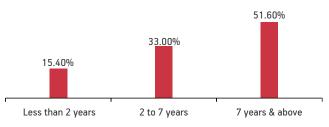
SECURITIES	Holding
GOVERNMENT SECURITIES	62.55%
7.38% GOI 2027 (MD 20/06/2027)	24.40%
7.54% GOI 2036 (MD 23/05/2036)	12.22%
7.26% GOI 2032 (MD 22/08/2032)	9.64%
6.54% GOI 2032 (MD 17/01/2032)	7.80%
7.36% GOI 2052 (MD 12/09/2052)	7.21%
8.28% GOI (MD 15/02/2032)	1.28%
CORPORATE DEBT	9.96%
5.75% Sundaram Finance Ltd. NCD (MD 07/05/2024)	5.22%
5.65% Bajaj Finance Limited NCD (MD 10/05/2024)	4.74%
EQUITY	24.62%
Reliance Industries Limited	2.18%
HDFC Bank Limited	2.02%
ICICI Bank Limited	1.72%
Infosys Limited	1.56%
Housing Development Finance Corporation	1.34%
Tata Consultancy Services Limited	1.01%
ITC Limited	0.90%
Hindustan Unilever Limited	0.74%
Axis Bank Limited	0.71%
Kotak Mahindra Bank Limited	0.70%
Other Equity	11.73%



Date of Inception: 18-Jul-05

Maturity (in years)	9.06
Yield to Maturity	7.36%
<b>Modified Duration</b>	5.51

**Maturity Profile** 



#### Fund Update:

Exposure to equities has slightly increased to 24.62% from 24.32% and MMI has slightly decreased to 2.88% from 2.93% on a MOM basis.

Balancer fund continues to be predominantly invested in highest rated fixed income instruments.

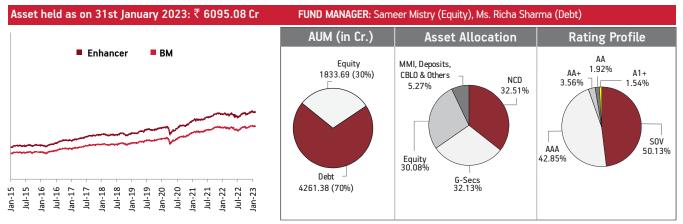
#### Date of Inception: 22-Mar-01

OBJECTIVE: To grow capital through enhanced returns over a medium to long-term period through investments in equity and debt instruments, thereby providing a good balance between risk and return. This investment fund is suitable for those who want to earn higher return on investment through balanced exposure to equity and debt securities.

STRATEGY: To earn capital appreciation by maintaining a diversified equity portfolio and seek to earn regular returns on the fixed income portfolio by active management resulting in wealth creation for policy owners.

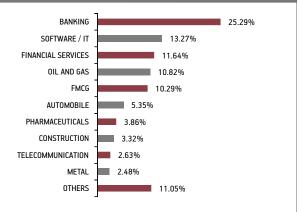
#### NAV as on 31st January 2023: ₹ 85.2562

BENCHMARK: BSE 100, Crisil Composite Bond Fund Index & Crisil Liquid Fund Index



SECURITIES	Holding
GOVERNMENT SECURITIES	32.13%
7.26% GOI 2032 (MD 22/08/2032)	5.54%
7.36% GOI 2052 (MD 12/09/2052)	3.74%
7.54% GOI 2036 (MD 23/05/2036)	2.95%
8.60% GOI 2028 (MD 02/06/2028)	2.43%
9.23% GOI 2043 (MD 23/12/2043)	1.56%
7.88% GOI 2030 (MD 19/03/2030)	1.44%
8.33% GOI 2036 (07/06/2036)	1.30%
6.99% GOI 2051 (MD 15/12/2051)	1.21%
7.17% GOI 2028 (MD 08/01/2028)	1.14%
7.59% GOI 2026 (MD 11/01/2026)	0.69%
Other Government Securities	10.13%
CORPORATE DEBT	32.51%
7.44% NTPC Ltd NCD (MD 25/08/2032)	1.62%
6.69% NTPC Ltd NCD (MD 13/09/2031) 5.27% NABARD NCD Sr 22B (MD 23/07/2024)	1.54% 1.44%
7.30% Power Grid Corporation NCD (MD 19/06/2027) 8.90% SBI 10 Year Basel 3 Compliant Tier	1.21%
2 Sr 1(02/11/28)	0.87%
5.75% Sundaram Finance Ltd. NCD (MD 07/05/2024) 5.53% NABARD NCD Sr 21H (MD 22/02/2024)	0.80% 0.80%
5.23% NABARD NCD Sr 22C (MD 31/01/2025)	0.78%
8.30% REC Limited NCD 2029 (MD 25/06/2029)	0.68%
8.30% Rural Electrification Crp Ltd NCD GOI	0.0/0/
S-VIII MD 25/03/202 Other Corporate Debt	0.64% 22.13%
EQUITY	30.08%
Reliance Industries Limited	2.72%
HDFC Bank Limited	2.47%
ICICI Bank Limited	2.06%
Infosys Limited	1.83%
Housing Development Finance Corporation	1.53%
Tata Consultancy Services Limited	1.12% 1.02%
Larsen And Toubro Limited	1.02% 0.87%
Kotak Mahindra Bank Limited	0.87%
Axis Bank Limited	0.86%
Other Equity	14.72%
MMI, Deposits, CBL0 & Others	5.27%

**Sectoral Allocation** 



Maturity (in years)	8.14
Yield to Maturity	7.48%
<b>Modified Duration</b>	4.92



**Fund Update:** 

Exposure to equities has increased to 30.08% from 29.73% and MMI has slightly decreased to 5.27% from 5.48% on a MOM basis.

Enhancer fund continues to be predominantly invested in highest rated fixed income instruments. 13

Refer annexure for complete portfolio details.

Aditya Birla Sun Life Insurance Company Limited | adityabirlasunlifeinsurance.com

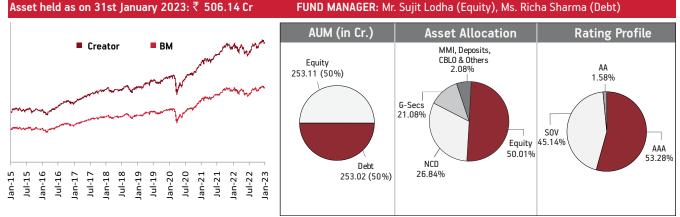
#### Date of Inception: 23-Feb-04

OBJECTIVE: To achieve optimum balance between growth and stability to provide long-term capital appreciation with balanced level of risk by investing in fixed income securities and high quality equity security. This fund option is for those who are willing to take average to high level of risk to earn attractive returns over a long period of time.

STRATEGY: To invest into fixed income securities & maintaining diversified equity portfolio along with active fund management of the policyholder's wealth in long run.

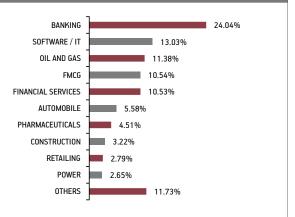
#### NAV as on 31st January 2023: ₹ 77.4581

## BENCHMARK: BSE 100, Crisil Composite Bond Fund Index & Crisil Liquid Fund Index



SECURITIES	Holding
GOVERNMENT SECURITIES	21.08%
6.99% GOI 2051 (MD 15/12/2051) 7.26% GOI 2032 (MD 22/08/2032) 7.54% GOI 2036 (MD 23/05/2036) 7.69% GOI 2043 (MD 17/06/2043) 7.36% GOI 2052 (MD 12/09/2052) 0% Strips GOI 2051 (MD 15/06/2029) 6.54% GOI 2032 (MD 17/01/2032) 7.88% GOI 2030 (MD 19/03/2030) 0% Strips GOI 2040(MD 02/07/2029) 0% Strips GOI 2040(MD 02/01/2027) 0ther Government Securities	5.24% 3.92% 2.99% 2.13% 1.37% 1.12% 1.02% 0.67% 0.51% 0.80%
CORPORATE DEBT	26.84%
8.05% NTPC Ltd NCD (MD 05/05/2026)-Series 60 7.79% LIC Housing Finance Ltd NCD (MD 18/10/2024) 8.00% HDFC Ltd. NCD Aa-009 MD (27/07/2032) 7.85% LIC Housing Finance Ltd NCD (MD 18/08/2032) 8.51% NABARD NCD (MD 19/12/2033) Series Ltif 3C 5.75% Sundaram Finance Ltd. NCD (MD 07/05/2024) 6.90% Rural Electrification Corpn.Ltd. NCD(MD 31/01/2031)204A 7.34% Power Finance Corpn. Ltd. NCD (MD 29/09/2035) 7.79% Power Finance Corpn. Ltd. NCD (MD 22/07/2030) 8.02% BPCL Ltd NCD (MD 11/03/2024) Other Corporate Debt	4.19% 2.87% 2.02% 2.00% 1.68% 1.56% 1.51% 1.35% 1.20% 1.19% 7.27%
EQUITY	50.01%
Reliance Industries Limited HDFC Bank Limited ICICI Bank Limited Infosys Limited Housing Development Finance Corporation Tata Consultancy Services Limited ITC Limited Hindustan Unilever Limited Axis Bank Limited Larsen And Toubro Limited Other Equity	4.33% 4.13% 3.56% 3.17% 2.70% 1.98% 1.84% 1.59% 1.41% 1.38% 23.93%
MMI, Deposits, CBL0 & Others	2.08%

**Sectoral Allocation** 



Maturity (in years)	10.08
Yield to Maturity	7.53%
<b>Modified Duration</b>	5.74



Exposure to equities has increased to 50.01% from 49.33% and MMI has decreased to 2.08% from 2.38% on a MOM basis.

Creator fund continues to be predominantly invested in large cap stocks and maintains a well diversified portfolio with investments made across various 14 sectors

an-15

Date of Inception: 12-Aug-04

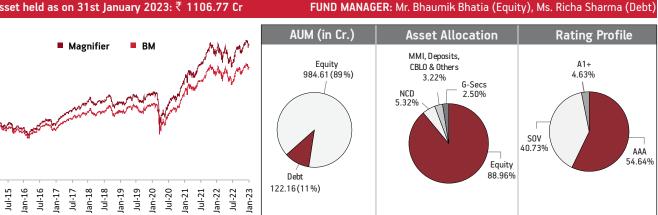
OBJECTIVE: To maximize wealth by actively managing a diversified equity portfolio.

STRATEGY: To invest in high quality equity security to provide long-term capital appreciation with high level of risk. This fund is suitable for those who want to have wealth maximization over long-term period with equity market dynamics.

#### NAV as on 31st January 2023: ₹ 88.3470

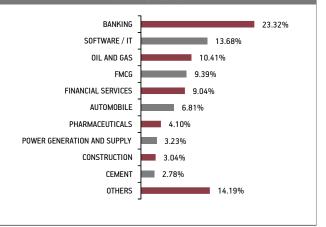
#### Asset held as on 31st January 2023: ₹ 1106.77 Cr

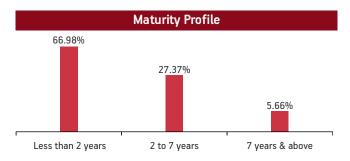
#### BENCHMARK: BSE 100 & Crisil Liquid Fund Index



SECURITIES	Holding
GOVERNMENT SECURITIES	2.50%
0% Strips GOI 2061(MD 22/08/2023) 0% Strips GOI 2061(MD 22/02/2030) 0% Strips GOI 2061(MD 22/08/2024) 8.20% GOI Oil Spl Bond 2023 (MD - 10/11/2023) 0% Strips GOI 2061(MD 22/02/2025)	1.32% 0.55% 0.41% 0.21% 0.01%
CORPORATE DEBT	5.32%
<ul> <li>7.00% India Infradebt Ltd NCD (MD 12/11/2025)</li> <li>7.79% LIC Housing Finance Ltd NCD (MD 18/10/2024)</li> <li>7.45% LIC Housing Finance Ltd NCD (MD 10/02/2023)</li> <li>6.75% India Infradebt Ltd NCD (MD 14/06/2027)</li> <li>5.32% LIC Housing Finance Ltd NCD (MD 30/11/2023)</li> <li>5.69% REC Limited NCD (MD 30/09/2023)</li> <li>8.82% Rural Electrification Corpn. Ltd.</li> <li>NCD (MD 12/04/2023)</li> </ul>	2.22% 1.09% 1.08% 0.44% 0.27% 0.18%
EQUITY	88.96%
Reliance Industries Limited HDFC Bank Limited ICICI Bank Limited Infosys Limited Housing Development Finance Corporation Tata Consultancy Services Limited ITC Limited Kotak Mahindra Bank Limited Larsen And Toubro Limited	8.42% 6.92% 6.22% 5.91% 4.26% 3.42% 2.85% 2.64% 2.45%

#### Sectoral Allocation





#### Fund Update:

Exposure to equities has increased to 88.96% from 81.31% and MMI has decreased to 3.22% from 9.49% on a MOM basis.

Magnifier fund continues to be predominantly invested in large cap stocks and maintains a well diversified portfolio with investments made across various sectors.

Modified Duration of the Fund is 1.43.

MMI, Deposits, CBLO & Others

Hindustan Unilever Limited

Other Equity

2.39%

43.48%

3.22%

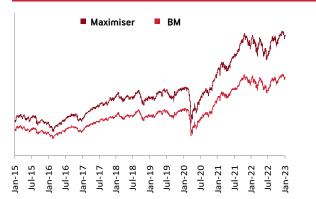
Date of Inception: 12-Jun-07

**OBJECTIVE:** To provide long term capital appreciation by actively managing a well-diversified equity portfolio of fundamentally strong blue chip companies. Further, the fund seeks to provide a cushion against the sudden volatility in the equities through some investments in short term money market instruments.

**STRATEGY:** To build and actively manage a well-diversified equity portfolio of value and growth driven stocks by following a research focused investment approach. While appreciating the high risk associated with equities, the fund would attempt to maximize the risk-return pay off for the long-term advantage of the policyholders. The fund will also explore the option of having exposure to quality mid cap stocks. The non-equity portion of the fund will be invested in good rated (P1/A1 & above) money market instruments and fixed deposits. The fund will also maintain a reasonable level of liquidity.

#### NAV as on 31st January 2023: ₹ 46.6922

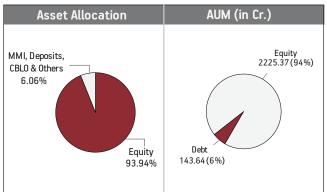
#### Asset held as on 31st January 2023: ₹ 2369.01 Cr

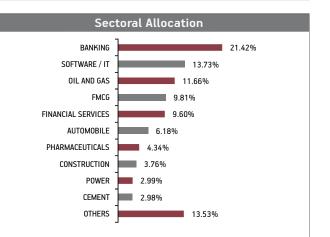


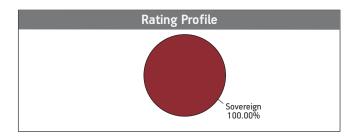
SECURITIES	Holding
EQUITY	93.94%
Reliance Industries Limited	9.17%
HDFC Bank Limited	6.96%
Infosys Limited	6.22%
ICICI Bank Limited	6.07%
Housing Development Finance Corporation	5.14%
Tata Consultancy Services Limited	3.62%
ITC Limited	3.06%
Larsen And Toubro Limited	3.01%
Hindustan Unilever Limited	2.74%
Bharti Airtel Limited	2.25%
Other Equity	45.70%
MMI, Deposits, CBLO & Others	6.06%

#### BENCHMARK: BSE 100 & Crisil Liquid Fund Index











Less than 2 years

#### Fund Update:

Exposure to equities has increased to 93.94% from 91.40% and MMI has decreased to 6.06% from 8.11% on a MOM basis.

Maximiser fund is predominantly invested in large cap stocks and maintains a well diversified portfolio with investments made across various sectors.

## Maximiser Guaranteed Fund SFIN No.ULIF03027/08/13BSLIMAXGT109

#### About The Fund

#### Date of Inception: 01-Jan-14

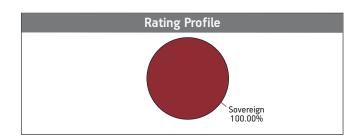
**OBJECTIVE:** To provide long term capital appreciation by actively managing a well-diversified equity portfolio of fundamentally strong bluechip companies. Further, the fund seeks to provide a cushion against the sudden volatility in the equities through some investments in short-term money market instruments.

**STRATEGY:** To build and actively manage a well-diversified equity portfolio of value and growth driven stocks by following a research focused investment approach. While appreciating the high risk associated with equities, the fund would attempt to maximise the risk-return pay off for the long-term advantage of the policyholders. The fund will also explore the option of having exposure to quality mid-cap stocks. The non-equity portion of the fund will be invested in good rated (P1/A1 & above) money market instruments and fixed deposits. The fund will also maintain a reasonable level of liquidity.

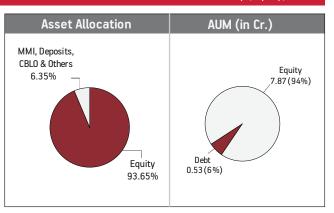
#### NAV as on 31st January 2023: ₹27.9850

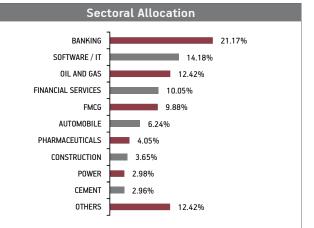
#### Asset held as on 31st January 2023: ₹ 8.41 Cr


SECURITIES	Holding
EQUITY	93.65%
Reliance Industries Limited	9.21%
HDFC Bank Limited	7.01%
Infosys Limited	6.22%
ICICI Bank Limited	6.01%
Housing Development Finance Corporation	5.32%
Tata Consultancy Services Limited	3.79%
Larsen And Toubro Limited	3.20%
ITC Limited	3.07%
Hindustan Unilever Limited	2.68%
Bharti Airtel Limited	2.26%
Other Equity	44.88%
MMI, Deposits, CBLO & Others	6.35%



#### FUND MANAGER: Mr. Sameer Mistry (Equity)







#### Less than 2 years

#### Fund Update:

Exposure to equities has increased to 93.65% from 89.11% and MMI has decreased to 6.35% from 10.89% on a MOM basis.

Maximiser Guaranteed fund is predominantly invested in large cap stocks and maintains a well diversified portfolio with investments made across various sectors.

**OBJECTIVE:** To generate long-term capital appreciation for policy holders by making investments in fundamentally strong and liquid large cap companies.

**STRATEGY:** To build and actively manage an equity portfolio of 20 fundamentally strong large cap stocks in terms of market capitalization by following an in-depth research-focused investment approach. The fund will attempt to adequately diversify across sectors. The fund will invest in companies having financial strength, robust, efficient & visionary management, enjoying competitive advantage along with good growth prospects & adequate market liquidity. The fund will adopt a disciplined yet flexible long-term approach towards investing with a focus on generating long-term capital appreciation. The non-equity portion of the fund will be invested in high rated money market instruments and fixed deposits. The fund will also maintain reasonable level of liquidity.

#### NAV as on 31st January 2023: ₹ 47.7461

#### Asset held as on 31st January 2023: ₹ 1577.19 Cr

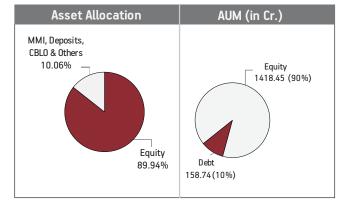
#### BENCHMARK: BSE Sensex & Crisil Liquid Fund Index

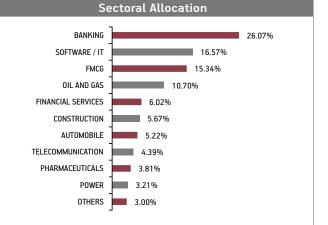
Date of Inception: 06-Jul-09

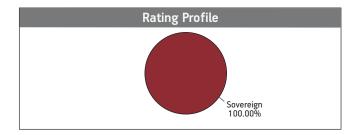
#### FUND MANAGER: Mr. Sameer Mistry (Equity)

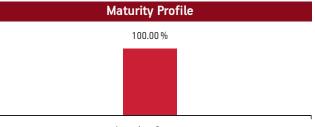


SECURITIES	Holding
EQUITY	89.94%
Reliance Industries Limited	9.62%
Infosys Limited	9.31%
HDFC Bank Limited	9.30%
ICICI Bank Limited	8.35%
Tata Consultancy Services Limited	5.59%
Housing Development Finance Corporation	5.42%
Larsen And Toubro Limited	5.10%
Hindustan Unilever Limited	4.91%
ITC Limited	4.51%
Bharti Airtel Limited	3.95%
Other Equity	23.87%
MMI, Deposits, CBLO & Others	10.06%









Less than 2 years

#### Fund Update:

Exposure to equities has increased to 89.94% from 84.90% and MMI has decreased to 10.06% from 14.64% on a MOM basis.

Super 20 fund is predominantly invested in large cap stocks and maintains a concentrated portfolio.

## Multiplier Fund SFIN No.ULIF01217/10/07BSLINMULTI109

#### **About The Fund**

#### Date of Inception: 30-Oct-07

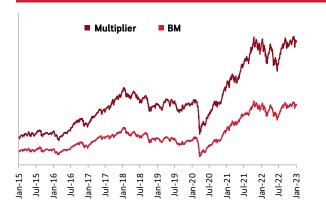
**OBJECTIVE:** To provide long-term wealth maximization by actively managing a well-diversified equity portfolio, predominantly comprising of companies whose market capitalisation is close to Rs. 1000 crores and above.

**STRATEGY:** To build and actively manage a well-diversified equity portfolio of value and growth driven stocks by following a research driven investment approach. The investments would be predominantly made in mid-cap stocks, with an option to invest 30% in large-cap stocks as well. While appreciating the high risk associated with equities, the fund would attempt to maximize the risk-return pay-off for the long-term advantage of the policyholders. The fund will also maintain reasonable level of liquidity.

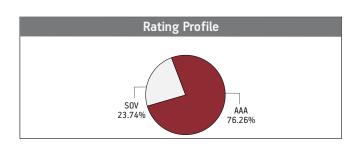
#### NAV as on 31st January 2023: ₹ 57.4771

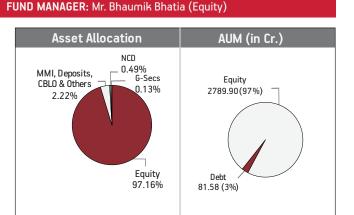
## BENCHMARK: Nifty Midcap 100 & Crisil Liquid Fund Index

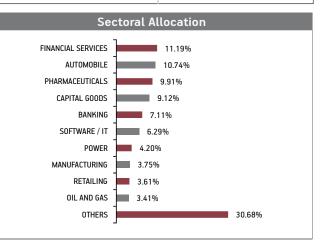
#### Asset held as on 31st January 2023: ₹ 2871.49 Cr



SECURITIES	Holding
Government Securities	0.13%
0% Strips GOI 2051(MD 15/12/2024) 0% Strips GOI 2051(MD 15/06/2024)	0.08% 0.05%
Corporate Debt	0.49%
7.77% HDFC Ltd. NCD Aa-008 MD (28/06/2027)	0.49%
EQUITY	97.16%
Rural Electrification Corporation Limited Trent Ltd Fedral Bank Limited Shriram Transport Finance Company Limited Eicher Motors Limited Ashok Leyland Limited Fv 1 Dalmia Bharat Limited Varun Beverages Limited Alkem Laboratories Ltd Zee Entertainment Enterprises Limited Other Equity	2.56% 2.34% 2.29% 2.09% 2.03% 1.97% 1.97% 1.91% 1.86% 1.85% 76.29%
MMI, Deposits, CBL0 & Others	2.22%









#### **Fund Update:**

Exposure to equities has increased to 97.16% from 95.31% and MMI has decreased to 2.22% from 3.74% on MOM basis.

Multiplier fund is predominantly invested in high quality mid cap stocks and maintains a well diversified portfolio with investments made across various sectors.

#### Date of Inception: 09-Mar-12

**OBJECTIVE:** To provide long-term wealth creation by actively managing portfolio through investment in selective businesses. Fund will not invest in businesses that provide goods or services in gambling, lottery /contests, animal produce, liquor, tobacco, entertainment like films or hotels, banks and financial institutions.

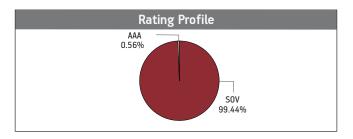
**STRATEGY:** To build and actively manage a well-diversified equity portfolio of value and growth driven fundamentally strong companies by following a research-focused investment approach. Equity investments in companies will be made in strict compliance with the objective of the fund. The fund will not invest in banks and financial institutions and companies whose interest income exceeds 3% of total revenues. Investment in leveraged-firms is restrained on the provision that heavily indebted companies ought to serve a considerable amount of their revenue in interest payments.

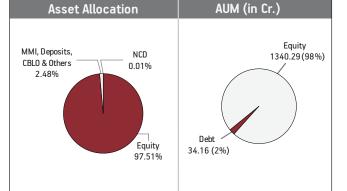
#### NAV as on 31st January 2023: ₹ 47.5235

#### Asset held as on 31st January 2023: ₹ 1374.45 Cr

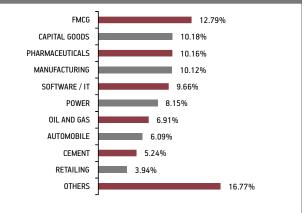
#### FUND MANAGER: Mr. Sameer Mistry (Equity)







Sectoral Allocation





#### Fund Update:

Exposure to equities has decreased to 97.51% from 98.58% and MMI has increased to 2.48% from 1.42% on a MOM basis.

Pure Equity fund maintains a diversified portfolio across various sectors excluding Media, Financial and Liquor sector.

## Value & Momentum Fund SFIN No.ULIF02907/10/11BSLIVALUEM109

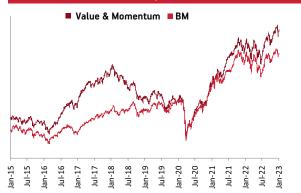
#### **About The Fund**

**OBJECTIVE:** To provide long-term wealth maximization by managing a well-diversified equity portfolio predominantly comprising of deep value stocks with strong price and earnings momentum.

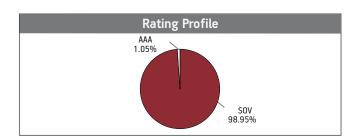
**STRATEGY:** To build and manage a well-diversified equity portfolio of value and momentum driven stocks by following a prudent mix of qualitative and quantitative investment factors. This strategy has outperformed the broader market indices over long-term. The fund would seek to identify companies, which have attractive business fundamentals, competent management and prospects of robust future growth and are yet available at a discount to their intrinsic value and display good momentum. The fund will also maintain reasonable levels of liquidity.

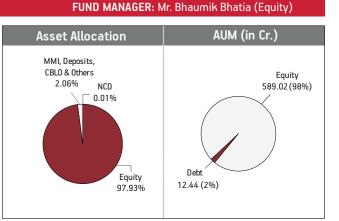
#### NAV as on 31st January 2023: ₹ 31.6319

#### Asset held as on 31st January 2023: ₹ 601.46 Cr



SECURITIES	Holding
Corporate Debt	0.01%
5.50% Britannia Bonus NCD (MD 03/06/2024)	0.01%
EQUITY	97.93%
ICICI Bank Limited	7.10%
Infosys Limited	6.90%
HDFC Bank Limited	5.60%
Ujjivan Small Finance Bank Ltd	4.69%
Tata Consultancy Services Limited	3.80%
Glaxosmithkline Pharmaceuticals Limited	3.60%
Housing Development Finance Corporation	3.46%
State Bank Of India	3.15%
ITC Limited	3.14%
Larsen And Toubro Limited	2.82%
Other Equity	53.68%
MMI, Deposits, CBLO & Others	2.06%

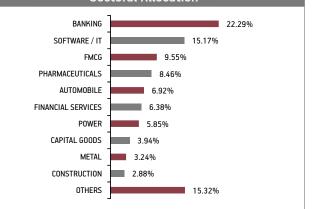




BENCHMARK: BSE 100 & Crisil Liquid Fund Index

Date of Inception: 09-Mar-12

#### Sectoral Allocation





#### Fund Update:

Exposure to equities has increased to 97.93% from 94.74% and MMI has decreased to 2.06% from 5.25% on a MOM basis.

Value & Momentum fund is predominantly invested in quality midcap stocks complying with value criteria.

Date of Inception: 24-Sep-15

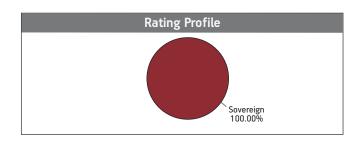
OBJECTIVE: To provide capital appreciation by investing in a portfolio of equity shares that form part of a capped nifty Index.

**STRATEGY:** To invest in all the equity shares that form part of the Capped Nifty in the same proportion as the Capped Nifty. The Capped Nifty Index will have all 50 companies that form part of Nifty index and will be rebalanced on a quarterly basis. The index composition will change with every change in the price of Nifty constituents. Rebalancing to meet the capping requirements will be done on a quarterly basis.

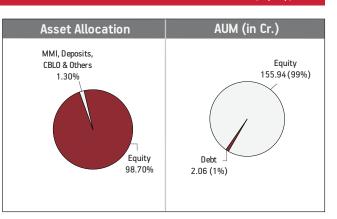
#### NAV as on 31st January 2023: ₹ 22.2100

#### Asset held as on 31st January 2023: ₹ 157.99 Cr

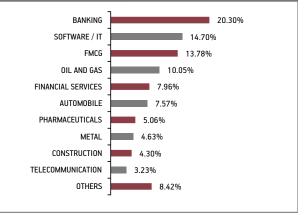
SECURITIES	Holding
EQUITY	98.70%
Reliance Industries Limited	8.47%
Infosys Limited	7.19%
HDFC Bank Limited	6.84%
ICICI Bank Limited	5.70%
ITC Limited	5.13%
Housing Development Finance Corporation	4.58%
Tata Consultancy Services Limited	4.27%
Larsen And Toubro Limited	4.25%
Hindustan Unilever Limited	3.80%
Bharti Airtel Limited	3.19%
Other Equity	45.27%
MMI Denosits CBI 0 & Others	1 30%



#### FUND MANAGER: Mr. Bhaumik Bhatia (Equity)







#### Fund Update:

Exposure to equities has slightly increased to 98.70% from 98.09% and MMI has slightly decreased to 1.30% from 1.91% on a MOM basis.

Capped Nifty Index fund continues to be invested in all equity shares forming part of the nifty index.

Date of Inception: 24-Sep-15

**OBJECTIVE:** To provide capital appreciation by investing in a suitable mix of cash, debt and equities. The investment strategy will involve a flexible policy for allocating assets among equities, bonds and cash.

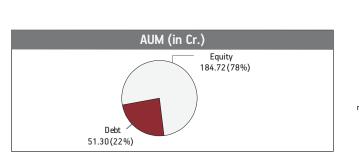
**STRATEGY:** To appropriately allocate money between equity, debt and money market instruments, to take advantage of the movement of asset prices resulting from changing financial and economic conditions.

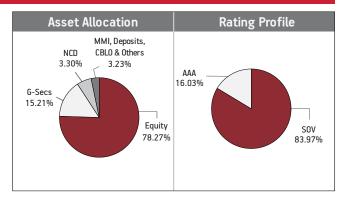
#### NAV as on 31st January 2023: ₹ 20.6299

#### Asset held as on 31st January 2023: ₹ 236.01 Cr

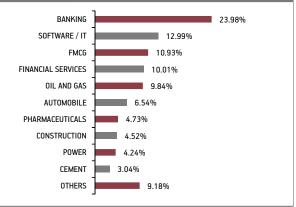
FUND MANAGER: Mr. Sameer Mistry (Equity), Ms. Richa Sharma (Debt)

SECURITIES	Holding
GOVERNMENT SECURITIES	15.21%
7.36% GOI 2052 (MD 12/09/2052)	2.73%
0% Strips GOI 2040(MD 02/01/2028)	1.61%
0% Strips GOI 2061(MD 22/08/2029)	1.60%
0% Strips GOI 2040(MD 02/07/2028)	1.55%
0% Strips GOI 2040(MD 02/01/2029)	1.49%
0% Strips GOI 2061(MD 22/02/2030)	1.29%
7.54% GOI 2036 (MD 23/05/2036)	1.15%
0% Strips GOI 2033(MD 10/05/2029)	1.11%
0% Strips GOI 2061(MD 22/08/2027)	1.07%
0% Strips GOI 2033(MD 10/11/2029)	1.07%
Other Government Securities	0.53%
CORPORATE DEBT	3.30%
Tata Ind Ltd. Zero Coupon (6.69% XIRR)	
NCD (MD 16/01/2026)	1.41%
8.40% Power Grid Corporation NCD (MD 27/05/2030) [L] 8.40% Nuclear Power Corp Of India Ltd	0.53%
(B) (MD 28/11/2026) Se	0.44%
8.45% HDFC Ltd. NCD MD (18/05/2026) (Series P - 012) 8.49% NTPC Ltd Bonus NCD Part Redemption	0.43%
MD (25/03/2025) (FV) 8.32% Power Grid Corporation Of India Ltd.	0.27%
NCD (MD $23/12/2030$	0.22%
EQUITY	78.27%
HDFC Bank Limited	6.97%
Reliance Industries Limited	6.76%
ICICI Bank Limited	6.13%
Infosys Limited	5.06%
Housing Development Finance Corporation	4.28%
Larsen And Toubro Limited	3.54%
ITC Limited	2.77%
Tata Consultancy Services Limited Hindustan Unilever Limited	2.71% 2.61%
Axis Bank Limited	1.95%
Other Equity	35.48%
MMI, Deposits, CBL0 & Others	3.23%





Sectoral Allocation



Maturity (in years)	8.66
Yield to Maturity	7.37%
<b>Modified Duration</b>	5.57



#### Fund Update:

Exposure to equities has increased to 78.27% from 75.52% and MMI has decreased to 3.23% from 5.92% on a MOM basis.

Asset Allocation fund continues to be predominantly invested in large cap stocks and highest rated fixed income instruments.

#### Date of Inception: 15-Feb-19

OBJECTIVE: To provide capital appreciation by investing in equity and equity related instruments of multi-national companies.

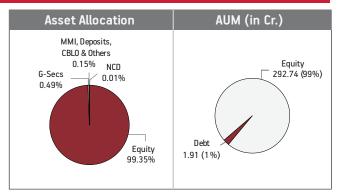
**STRATEGY:** The fund will predominantly invest in companies where FII / FDI and MNC parent combined holding is more than 50%. This theme has outperformed the broader market indices over long-term. The companies chosen are likely to have above average growth, enjoy distinct competitive advantages, and have superior financial strengths. The fund will also invest in high quality money market instruments and maintain adequate liquidity.

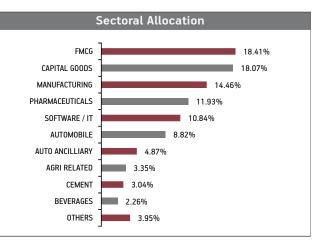
#### NAV as on 31st January 2023: ₹ 12.9232

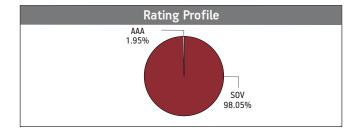
#### Asset held as on 31st January 2023: ₹ 294.65 Cr

FUND MANAGER: Mr. Sameer Mist	(Equity)	), Ms. Richa Sharma (	(Debt)
-------------------------------	----------	-----------------------	--------

SECURITIES	Holding
Government Securities	0.49%
0% Strips GOI 2051(MD 15/12/2026)	0.38%
0% Strips GOI 2061 (MD 22/02/2027)	0.07%
0% Strips GOI 2061(MD 22/02/2028)	0.03%
Corporate Debt	0.01%
5.50% Britannia Bonus NCD (MD 03/06/2024)	0.01%
EQUITY	99.35%
Nestle India Limited	8.05%
Maruti Suzuki India Limited	7.08%
Hindustan Unilever Limited	6.79%
Glaxosmithkline Pharmaceuticals Limited	6.70%
Oracle Financial Services Software Limited	5.83%
Abbott India Ltd	5.14%
Mphasis Limited	4.94%
Honeywell Automation India Ltd	4.72%
EPL Limited	4.53%
GMM Pfaudler Limited	4.10%
Other Equity	41.46%
MMI, Deposits, CBL0 & Others	0.15%









#### Fund Update:

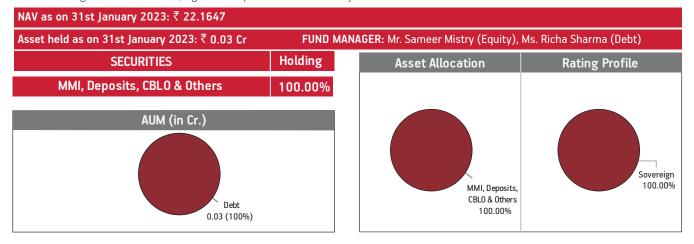
Exposure to equities has increased to 99.35% from 97.35% and MMI has increased to 0.15% from -0.11% on a MOM basis.

MNC Fund predominantly invests in companies where FII/FDI and MNC parent combined holding is above 50%.

Date of Inception: 15-Feb-10

**OBJECTIVE:** To optimise the participation in an actively managed well-diversified equity portfolio of fundamentally strong blue chip companies while using debt instruments and derivatives to lock-in capital appreciations. The use of derivatives will be for hedging purposes only and as approved by the IRDA.

**STRATEGY:** To dynamically manage the allocation between equities and fixed income instruments, while using derivatives when necessary and for hedging purposes only. The equity investment strategy will revolve around building and actively managing a well-diversified equity portfolio of value & growth driven fundamentally strong blue chip companies by following a research-focused investment approach. On the fixed income side, investments will be made in government securities, high rated corporate bonds and money market instruments.



Yield to Maturity 6.37%
-------------------------



#### Fund Update:

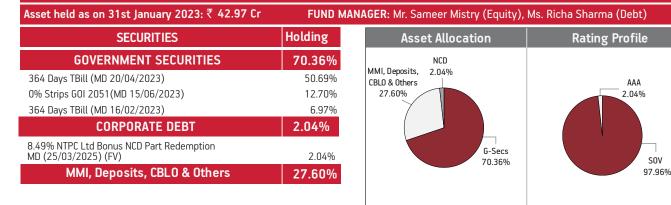
Exposure to MMI has remains constant to 100.00% on a MOM basis. Platinum Premier fund continues to be predominantly invested in large cap stocks and highest rated fixed income instruments.

Date of Inception: 20-Sep-10

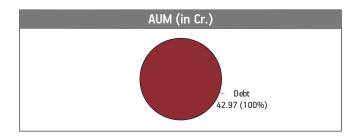
**OBJECTIVE:** To optimize the participation in an actively managed well-diversified equity portfolio of fundamentally strong blue chip companies while using debt instruments and derivatives to lock-in capital appreciations. The use of derivatives will be for hedgingpurposes only and as approved by the IRDA.

**STRATEGY:** To dynamically manage the allocation between equities and fixed income instruments, while using derivatives when necessary and for hedging purposes only. The equity investment strategy will revolve around building and actively managing awell-diversified equity portfolio of value & growth driven fundamentally strong blue-chipcompanies by following a research-focused investment approach. On the fixed income side, investments will be made in government securities, high rated corporate bonds and money market instruments.

#### NAV as on 31st January 2023: ₹ 20.0775







#### Fund Update:

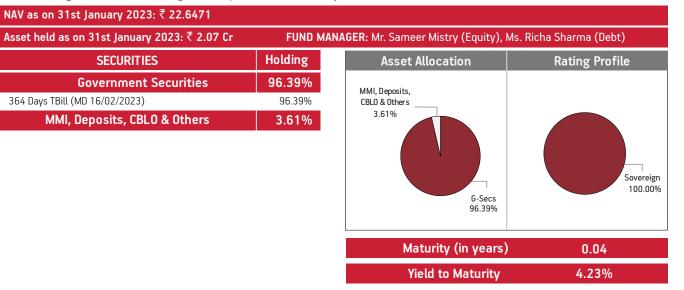
Exposure to G-secs has increased to 70.36% from 69.81%, NCD has increased to 2.04% from 1.77% and MMI has decreased to 27.60% from 28.42% on a MOM basis.


Platinum advantage fund continues to be predominantly invested in large cap stocks and highest rated fixed income instruments.

Date of Inception: 22-Feb-11

**OBJECTIVE:** To optimise the participation in an actively managed well-diversified equity portfolio of fundamentally strong blue chip companies while using debt instruments and derivatives to lock-in capital appreciations. The use of derivatives will be for hedging purposes only and as approved by the IRDA.

**STRATEGY:** To dynamically manage the allocation between equities and fixed income instruments, while using derivatives when necessary and for hedging purposes only. The equity investment strategy will revolve around building and actively managing a well-diversified equity portfolio of value & growth driven fundamentally strong blue-chip companies by following a research-focused investment approach. On the fixed income side, investments will be made in government securities, high rated corporate bonds and money market instruments.





Foresight single pay fund continues to be predominantly invested in larg cap stocks and highest rated fixed income instruments.

Debt 2.07 (100%)


**OBJECTIVE:** To optimise the participation in an actively managed well-diversified equity portfolio of fundamentally strong blue chip companies while using debt instruments and derivatives to lock-in capital appreciations. The use of derivatives will be for hedging purposes only and as approved by the IRDA.

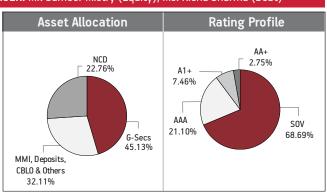
**STRATEGY:** To dynamically manage the allocation between equities and fixed income instruments, while using derivatives when necessary and for hedging purposes only. The equity investment strategy will revolve around building and actively managing a well-diversified equity portfolio of value & growth driven fundamentally strong blue-chip companies by following a research-focused investment approach. On the fixed income side, investments will be made in government securities, high rated corporate bonds and money market instruments.

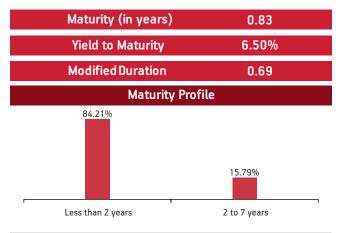
#### NAV as on 31st January 2023: ₹ 19.8849

Asset held as on 31st January 2023: ₹ 283.12 Cr FUND MANAGER: Mr. Sameer Mistry (Equity), Ms. Richa Sharma (Debt)

SECURITIES	Holding
GOVERNMENT SECURITIES	45.13%
364 Days TBill (MD 16/03/2023)	4.74%
0% Strips GOI 2051(MD 15/12/2025)	4.64%
364 Days TBill (MD 27/04/2023)	4.19%
0% Strips GOI 2051(MD 15/06/2026)	2.92%
0% Strips GOI 2033(MD 10/05/2023)	2.86%
0% Strips GOI 2033(MD 10/11/2023)	2.76%
0% Strips GOI 2036(MD 07/06/2023)	2.59%
0% Strips GOI 2036(MD 07/12/2023)	2.50% 2.41%
0% Strips GOI 2036(MD 07/06/2024) 364 Days TBill (MD 16/02/2023)	2.41%
Other Government Securities	13.39%
CORPORATE DEBT	22.76%
9.30% L And T Infra Debt Fund NCD Opt:2	
(MD 26/06/2024)	3.60%
6.95% Reliance Industries NCD (MD 15/03/2023)	3.53%
5.45% NTPC Ltd NCD (MD 15/10/2025)	2.68%
7.38% Cholamandalam Invt And Fin Co Ltd	
NCD (MD 31/07/2024)	2.63%
9.24% LIC Housing Finance Ltd NCD (MD 30/09/2024)	2.17%
4.96% LIC Housing Finance Ltd NCD (MD 14/09/2023)	1.56%
9.18% Nuclear Power Corporation Of India	
Limited (A) (MD 23/)	1.46%
8.40% Power Grid Corporation NCD (MD 27/05/2023) [E]	0.85%
Tata Ind Ltd. Zero Coupon (6.69% XIRR) NCD (MD 16/01/2026)	0.78%
7.6351% Kotak Mahindra Prime Ltd	0.71%
NCD (MD 23/02/2023)	
Other Corporate Debt	2.79%
MMI, Deposits, CBL0 & Others	32.11%







#### Fund Update:

Exposure to G-secs has slightly decreased to 45.13% from 45.42% and MMI has increased to 32.11% from 28.54% on a MOM basis.

Foresight 5 pay fund continues to be predominantly invested in large cap stocks and highest rated fixed income instruments.

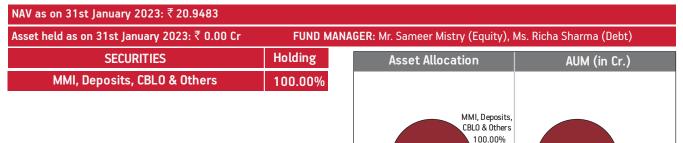
## Date of Inception: 22-Feb-11

Date of Inception: 16-Dec-09

Debt 0.005 (100%)

**OBJECTIVE:** To optimize the participation in an actively managed well-diversified equity portfolio of fundamentally strong blue chip companies which using debt instruments and derivatives to ensure capital protection after five years. The use of derivatives will be for hedging purposes only and as approved by the IRDA.

**STRATEGY:** To dynamically manage the allocation between equities and fixed income instruments, while using derivatives when necessary and for hedging purposes only. The equity investment strategy will revolve around building and actively managing a well-diversified equity portfolio of value & growth driven fundamentally strong blue-chip companies by following a research-focused investment approach. On the fixed income side, investments will be made in government securities, high rated corporate bonds and money market instruments.



#### Fund Update:

Exposure to MMI has remains constant to 100.00% on a MOM basis. Titanium I fund continues to be predominantly invested in large cap stocks and highest rated fixed income instruments.

#### Date of Inception: 12-Mar-03

**OBJECTIVE:** The objective of this Investment Fund Option is to generate consistent returns through active management of fixed income portfolio and focus on creating long-term equity portfolio, which will enhance yield of composite portfolio with minimum risk.

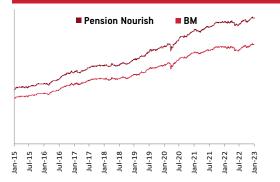
**STRATEGY:** To invest in fixed income securities with marginal exposure to equity up to 10% at low level of risk. This product is suitable for those who want to preserve their capital and earn steady return on investment through higher exposure to debt securities.

NAV as on 31st January 2023: ₹47.4668

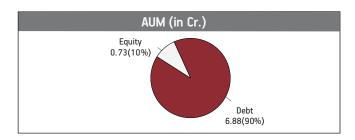
BENCHMARK: BSE 100, Crisil Composite Bond Fund Index & Crisil Liquid Fund Index

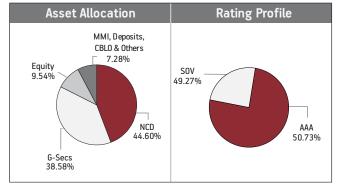
#### Asset held as on 31st January 2023: ₹ 7.60 Cr FUN

#### FUND MANAGER: Mr. Bhaumik Bhatia (Equity), Ms. Richa Sharma (Debt)

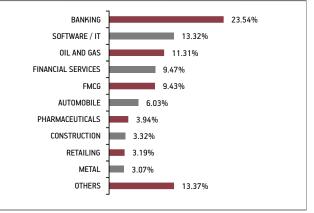


SECURITIES	Holding
GOVERNMENT SECURITIES	38.58%
7.26% GOI 2032 (MD 22/08/2032) 6.99% GOI 2051 (MD 15/12/2051) 6.54% GOI 2032 (MD 17/01/2032) 7.54% GOI 2036 (MD 23/05/2036) 8.30% GOI 2040 (MD 02/07/2040) 7.40% GOI 2062 (MD 19/09/2062)	11.76% 9.98% 8.71% 3.98% 2.85% 1.31%
CORPORATE DEBT	44.60%
5.75% Sundaram Finance Ltd. NCD (MD 07/05/2024) 7.13% LIC Housing Finance Ltd NCD (MD 28/11/2031) 8.00% Reliance Jio Infocomm Limited	9.00% 8.90%
NCD (MD 16/04/2023) 8.22% NABARD GOI NCD Pmayg-Pb-2 (MD 13/12/2028) 8.30% IRFC NCD (MD 25/03/2029) 8.70% Power Finance Corporation Ltd.	6.58% 4.08% 4.07%
NCD (MD 14/05/2025) 10.70% IRFC NCD (MD 11/09/2023) 7.68% Power Finance Corporation Ltd	4.03% 2.68%
(MD 15/07/2030) Sr 201 7.44% Power Finance Corpn. Ltd. NCD (MD 11/06/2027) 8.49% NTPC Ltd Bonus NCD Part Redemption	2.64% 2.61%
MD (25/03/2025) (FV)	0.01%
EQUITY	9.54%
Reliance Industries Limited HDFC Bank Limited Infosys Limited ICICI Bank Limited Housing Development Finance Corporation Tata Consultancy Services Limited	0.91% 0.80% 0.69% 0.66% 0.47% 0.36%
ITC Limited Kotak Mahindra Bank Limited Larsen And Toubro Limited Hindustan Unilever Limited Other Equity	0.31% 0.27% 0.27% 0.24% 4.56%
MMI, Deposits, CBLO & Others	7.28%





#### **Sectoral Allocation**



Maturity (in years)	9.28
Yield to Maturity	7.42%
<b>Modified Duration</b>	5.27



#### Fund Update:

Exposure to equities has slightly increased to 9.54% from 9.46% and MMI has slightly decreased to 7.28% from 7.53% on a MOM basis.

Pension nourish fund continues to be predominantly invested in highest rated fixed income instruments.

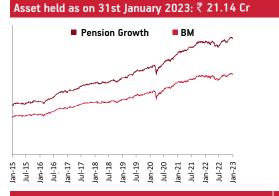
Date of Inception: 18-Mar-03

**OBJECTIVE:** This Investment Fund Option helps you grow your capital through enhanced returns over a medium to long term period through investments in equity and debt instruments, thereby providing a good balance between risk and return. This Investment Fund Option is suitable for those who want to earn a higher return on investment through balanced exposure to equity and debt securities.

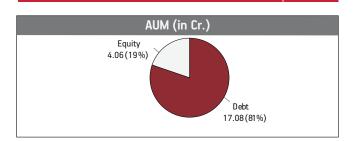
**STRATEGY:** To earn capital appreciation by maintaining diversified equity portfolio and seek to earn regular return on the fixed income portfolio by active management resulting in wealth creation for policyholders.

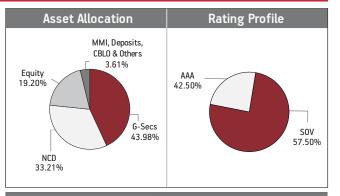
#### NAV as on 31st January 2023: ₹ 63.9254

## **BENCHMARK:** BSE 100, Crisil Composite Bond Fund Index & Crisil Liquid Fund Index **FUND MANAGER:** Mr. Bhaumik Bhatia (Equity), Ms. Richa Sharma (Debt)

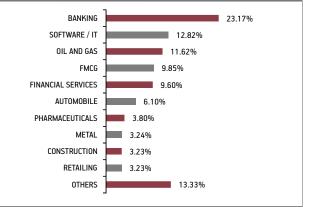


SECURITIES	Holding
GOVERNMENT SECURITIES	43.98%
7.18% State Developement Loan-Maharashtra2022 (MD 28/06/2029) 7.59% G0I 2029 (MD 20/03/2029) 7.54% G0I 2036 (MD 23/05/2036) 6.99% G0I 2036 (MD 25/12/2051) 7.26% G0I 2032 (MD 12/08/2032) 7.40% G0I 2032 (MD 19/09/2062) 6.54% G0I 2032 (MD 17/01/2032) 8.17% G0I 2044 (MD 01/12/2044) 6.01% G0I 2028 (MD 25/03/2028)	11.62% 8.38% 6.67% 6.28% 4.70% 2.35% 1.79% 1.27% 0.92%
CORPORATE DEBT	33.21%
8.00% HDFC Ltd. NCD Aa-009 MD (27/07/2032) 8.375% Exim Bank MD 24/07/2025 (Sr. S 02-2025) 5.27% NABARD NCD Sr 22B (MD 23/07/2024) 7.52% NHPC Ltd NCD Sr-V2 Strrp A (MD 06/06/2023) 8.23% Rural Electrification Corpn. Ltd.	8.70% 8.16% 4.58% 4.26%
NCD (MD 23/01/2025)	2.87%
8.70% Power Finance Corporation Ltd. NCD (MD 14/05/2025) 8.51% NABARD NCD (MD 19/12/2033) Series Ltif 3C 9.70% L And T Infra Debt Fund Ltd	1.93% 1.51%
NCD (MD 10/06/2024) Option	1.21%
EQUITY	19.20%
Reliance Industries Limited HDFC Bank Limited Infosys Limited ICICI Bank Limited Housing Development Finance Corporation Tata Consultancy Services Limited ITC Limited Kotak Mahindra Bank Limited Hindustan Unilever Limited Larsen And Toubro Limited Other Equity	$\begin{array}{c} 1.88\% \\ 1.60\% \\ 1.25\% \\ 1.23\% \\ 0.98\% \\ 0.71\% \\ 0.63\% \\ 0.54\% \\ 0.54\% \\ 0.51\% \\ 9.31\% \end{array}$
MMI, Deposits, CBL0 & Others	3.61%









Maturity (in years)	9.24
Yield to Maturity	7.49%
<b>Modified Duration</b>	5.30



#### Fund Update:

Exposure to equities has increased to 19.20% from 18.92% and MMI has slightly decreased to 3.61% from 3.63% on a MOM basis.

Pension growth fund continues to be predominantly invested in highest rated fixed income instruments.

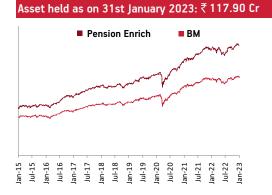
**OBJECTIVE:** This Investment Fund Option helps build your capital and generate better returns at moderate level of risk, over a medium or long-term period through a proper balance of investment in equity and debt.

**STRATEGY:** To generate better return with moderate level of risk through active management of fixed income portfolio and focus on creating a long-term equity portfolio, which will enhance yield of the composite portfolio with low level of risk.

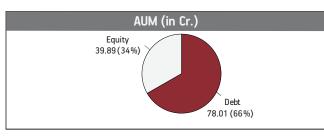
#### NAV as on 31st January 2023: ₹ 77.6858

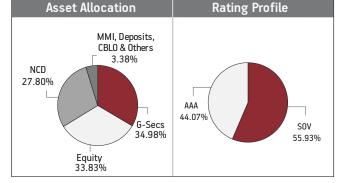
BENCHMARK: BSE 100, Crisil Composite Bond Fund Index & Crisil Liquid Fund Index

FUND MANAGER: Mr. Bhaumik Bhatia (Equity), Ms. Richa Sharma (Debt)



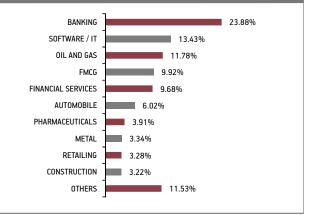
SECURITIES	Holding
GOVERNMENT SECURITIES	34.98%
7.26% GOI 2032 (MD 22/08/2032) 7.54% GOI 2036 (MD 23/05/2036) 6.54% GOI 2032 (MD 17/01/2032) 7.40% GOI 2062 (MD 19/09/2062) 8.28% GOI 2027 (MD 21/09/2027) 6.99% GOI 2051 (MD 15/12/2051) 8.60% GOI 2028 (MD 02/06/2028) 9.15% GOI 2024 (MD 14/11/2024)	9.52% 5.98% 5.62% 4.22% 3.52% 2.57% 1.80% 1.75%
CORPORATE DEBT	27.80%
9.25% Power Grid Corporation Ltd NCD (MD 09/03/2027) 5.27% NABARD NCD Sr 228 (MD 23/07/2024) 8.12% Export Import Bank Of India	8.94% 5.75%
8.12% EXPORT IMPORE BAIK OF INDIA NCD (MD 25/04/2031) Sr-T02 8.51% NABARD NCD (MD 19/12/2033) Series Ltif 3C 9.37% Power Finance Corporation Ltd NCD (MD 19/08/2024) 8.05% NTPC Ltd NCD (MD 05/05/2026)-Series 60 8.55% HDFC Ltd NCD (MD 27/03/2029) 8.49% L And T Infra Debt Fund Ltd NCD (MD 28/01/2025) 8.02% BPCL Ltd NCD (MD 11/03/2024) 9.70% L And T Infra Debt Fund Ltd	4.19% 1.80% 1.74% 1.71% 0.89% 0.86% 0.85%
NCD (MD 10/06/2024) Option Other Corporate Debt	0.65% 0.43%
EQUITY	33.83%
Reliance Industries Limited HDFC Bank Limited Infosys Limited ICICI Bank Limited Housing Development Finance Corporation Tata Consultancy Services Limited ITC Limited Kotak Mahindra Bank Limited Hindustan Unilever Limited Larsen And Toubro Limited Other Equity	3.40% 2.94% 2.32% 2.26% 1.76% 1.35% 1.19% 0.97% 0.92% 0.91% 15.81%
MMI, Deposits, CBLO & Others	3.38%





Date of Inception: 12-Mar-03

#### Sectoral Allocation



Maturity (in years)	9.65
Yield to Maturity	7.49%
<b>Modified</b> Duration	5.40



#### Fund Update:

Exposure to equities has increased to 33.83% from 33.04% and MMI has decreased to 3.38% from 3.80% on a MOM basis.

Pension enrich fund continues to be predominantly invested in large cap stocks and highest rated fixed income instruments.

#### Refer annexure for complete portfolio details.

Aditya Birla Sun Life Insurance Company Limited | adityabirlasunlifeinsurance.com

32

## Linked Discontinued Policy Fund SFIN No.ULIF03205/07/13BSLILDIS109

#### **About The Fund**

#### Date of Inception: 01-Jan-14

**OBJECTIVE:** The objective of the fund is to invest in a portfolio of money market instruments and Government Securities in order to generate superior returns within the prudent guidelines prescribed by IRDA from time to time.

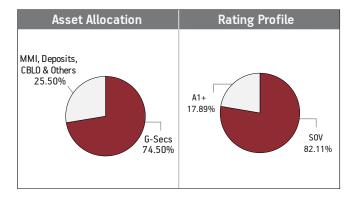
**STRATEGY:** To keep the returns less volatile, the fund will invest in shorter tenor instruments with minimal credit and interest rate risk. The fund will invest in high quality money market instruments and Government securities.

#### NAV as on 31st January 2023: ₹16.0599

#### Asset held as on 31st January 2023: ₹ 1402.19 Cr

SECURITIES	Holding
GOVERNMENT SECURITIES	74.50%
364 Days TBill (MD 18/01/2024)	8.36%
7.37% GOI 2023 (MD 16/04/2023)	5.36%
364 Days TBill (MD 15/06/2023)	4.36%
364 Days TBill (MD 09/11/2023)	4.06%
7.16% GOI 2023 (MD 20/05/2023)	3.79%
4.26% GOI 2023 (MD 17/05/2023)	3.54%
364 Days TBill (MD 17/08/2023)	3.10%
364 Days TBill (MD 02/03/2023)	2.81%
364 Days TBill (MD 06/07/2023)	2.78%
364 Days TBill (MD 21/12/2023)	2.69%
Other Government Securities	33.65%
MMI, Deposits, CBLO & Others	25.50%





```
Maturity (in years)
```

Yield to Maturity 6.16%

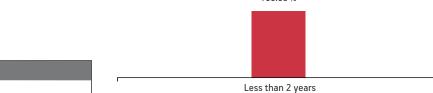
0.44

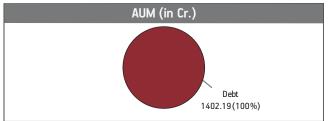
0.01

Modified Duration

**Maturity Profile** 

100.00%





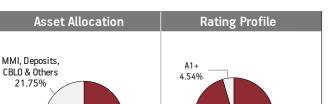
OBJECTIVE: The objective of the fund is to invest in a portfolio of money market instruments and Government Securities in order to generate superior returns within the prudent guidelines prescribed by IRDA from time to time.

STRATEGY: To keep the returns less volatile, the fund will invest in shorter tenor instruments with minimal credit and interest rate risk. The fund will invest in high quality money market instruments and Government securities.

#### NAV as on 31st January 2023: ₹ 16.0403

#### Asset held as on 31st January 2023: ₹97.78 Cr

SECURITIES	Holding
GOVERNMENT SECURITIES	78.25%
364 Days TBill (MD 07/12/2023)	24.17%
364 Days TBill (MD 18/01/2024)	9.59%
7.16% GOI 2023 (MD 20/05/2023)	7.17%
364 Days TBill (MD 01/06/2023)	5.02%
364 Days TBill (MD 15/06/2023)	5.00%
364 Days TBill (MD 06/07/2023)	4.99%
364 Days TBill (MD 09/11/2023)	4.86%
364 Days TBill (MD 21/12/2023)	4.82%
364 Days TBill (MD 04/01/2024)	4.81%
364 Days TBill (MD 11/01/2024)	4.80%
Other Government Securities	3.02%
MMI, Deposits, CBL0 & Others	21.75%



0.57

Maturity (in years)

**Yield to Maturity** 

G-Secs

78.25%

**Modified Duration** 

0.00

6.48%

SOV

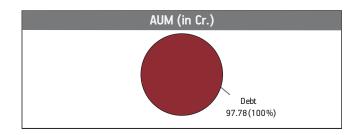
95.46%



100.00%



Less than 2 years



FUND MANAGER: Ms. Richa Sharma

Date of Inception: 01-Jan-14

Liquid Plus Fund	
Government Securities	21.09
364 Days TBill (MD 15/06/2023)	5.64
364 Days TBill (MD 10/08/2023)	5.22
364 Days TBill (MD 31/08/2023)	3.71
364 Days TBill (MD 14/09/2023)	2.78
364 Days TBill (MD 21/12/2023)	1.81
9.52% State Developement-Andhra Pradesh (MD 18/12/2023)	1.18
364 Days TBill (MD 29/06/2023)	0.75
Corporate Debt	44.34
5.04% IRFC NCD (MD 05/05/2023)	6.50
7.20% Reliance Industries NCD (MD 17/04/2023)	5.76
6.8975% LIC Housing Finance Ltd NCD (MD 16/11/2023)	5.73
5.69% REC Limited NCD (MD 30/09/2023)	5.69
7.60% Axis Bank Ltd NCD (MD 20/10/2023)	5.56
6.98% Power Finance Corpn. Ltd. NCD pfc-Bs-198 (MD 20/04/2023)	3.84
5.32% LIC Housing Finance Ltd NCD (MD 30/11/2023)	3.39
8.13% Power Grid Corporation NCD (MD 25/04/2023) [D]	2.89
6.55% NTPC Ltd NCD (MD 17/04/2023)	1.92
8.82% Rural Electrification Corpn. Ltd. NCD (MD 12/04/2023)	1.54
5.08% HDB Financial Services Ltd NCD (MD 28/11/2023) SR-160	1.43
9.00% LIC Housing Finance Ltd NCD (MD 09/04/2023)	0.04
8.89% LIC Housing Finance Ltd NCD (MD 25/04/2023)	0.04
MMI, Deposits, CBLO & Others	34.57
HDFC Ltd CP (MD 25/07/2023)	7.45
Kotak Mahindra Investments Ltd CP (MD 21/11/2023)	6.52
NABARD CD (MD 23/01/2024)	5.37
Federal Bank Ltd Cd (MD 13/11/2023)	4.53
Trep-01 Feb 2023	3.73
Pilani Investment & Industries Corp Ltd CP (MD 21/12/2023)	3.58
8.12% Ujjivan Small Finance Bank FD QTR Comp	1.92
(MD 27/10/2023) Cash & Cash Equivalent	1.47
	1.47
Assure Fund	
Government Securities	30.97
7.38% GOI 2027 (MD 20/06/2027)	23.35
364 Days TBill (MD 02/03/2023)	6.61
8.20% Oil Mkt Co GOI Bond 2024 (MD 15/09/2024)	1.01
Corporate Debt	63.67
8.08% Can Fin Homes Ltd. NCD MD (23/03/2026)	8.32
7.70% Axis Finance Limited (MD 08/09/27)	8.31
7.7201% LIC Housing Finance Ltd NCD (MD 12/02/2026)	6.64
6.43% Godrej Industries Ltd. NCD MD (26/04/24) (Step Up	5.20
6.59% Rashtriya Chem. & Fertilizers Ltd. NCD (MD 31/01/2025)	5.16
7.92% ABFL NCD (MD 27/12/2027)	4.86
5.70% Kotak Mahindra Prime Ltd NCD (MD 19/07/2024)	3.88
7.77% HDFC Ltd. NCD AA-008 MD (28/06/2027)	3.66
7.90% Mahindra And Mahindra Fin Serv Ltd NCD (MD 30/08/2027)	3.35

7.92% ABFL NCD (MD 27/12/2027)	4.86
5.70% Kotak Mahindra Prime Ltd NCD (MD 19/07/2024)	3.88
7.77% HDFC Ltd. NCD AA-008 MD (28/06/2027)	3.66
7.90% Mahindra And Mahindra Fin Serv Ltd NCD	3.35
(MD 30/08/2027)	J.JJ
5.70% Bajaj Housing Finance Ltd NCD (MD 10/06/2024)	3.24
7.95% Mindspace-Reit NCD MD (27/07/2027)	2.88
8.02% BPCL Ltd NCD (MD 11/03/2024)	1.83
8.85% Axis Bank NCD (MD 05/12/2024)	1.69
8.50% NHPC Ltd NCD SR-T STRRP E (MD 14/07/2023)	1.66
8.25% Indian Railway Fin Corp NCD (MD 28/02/2024)	1.50
7.79% LIC Housing Finance Ltd NCD (MD 18/10/2024)	1.00
10.70% IRFC NCD (MD 11/09/2023)	0.51
MMI, Deposits, CBLO & Others	5.36
Trep-01 Feb 2023	3.74
Cash & Cash Equivalent	1.62
Income Advantage Fund	

Government Securities	49.82
7.26% GOI 2032 (MD 22/08/2032)	15.63
7.54% GOI 2036 (MD 23/05/2036)	13.65
7.36% GOI 2052 (MD 12/09/2052)	10.37
6.99% GOI 2051 (MD 15/12/2051)	7.78
7.40% GOI 2062 (MD 19/09/2062)	1.84

8.18% State Developement Loan-Tamilnadu 2028 (MD	0.26
19/12/2028) 8.19% Karnataka Sdl (23/01/2029)	0.17
7.63% GOI 2059 (MD 17/06/2059)	0.17
7.85% 801 2059 (MD 17/00/2059)	0.12
Corporate Debt	45.81
5.55% Kotak Mahindra Prime Ltd NCD (MD 20/05/2024)	4.80
7.39% SBI Cards & Payment Ltd NCD (MD 15/09/2025)	4.40
7.80% Can Fin Homes Ltd. NCD MD (24/11/2025)	4.29
7.80% HDFC Ltd. NCD Aa-010 MD (06/09/2032)	3.11
5.72% Axis Finance Limited (MD 21/06/24)	3.00
5.40% Kotak Mahindra Prime Ltd NCD (MD 20/09/2024)	2.98
6.35% HDB Financial Services Ltd NCD (MD 11/09/2026)	2.96
7.95% Mindspace-Reit NCD MD (27/07/2027)	2.07
8.83% ONGC Petro Additions Limited NCD	4.00
(MD 10/03/2025)	1.89
7.60% Grasim Industries Ltd. NCD (MD 04/06/2024)	1.85
9.25% Reliance Jio Infocomm Limited NCD	1.51
(MD 16/06/2024)	1.51
9.05% Reliance Industries Ltd NCD (MD 17/10/2028)	1.36
7.40% LIC Housing Finance Ltd NCD (MD 06/09/2024)	1.23
7.38% Cholamandalam Invt And Fin Co Ltd NCD	1.22
(MD 31/07/2024)	
7.58% Godrej Industries Ltd. NCD MD (28/09/28) (Step Up	1.20
7.79% LIC Housing Finance Ltd NCD (MD 18/10/2024)	1.11
10.90% AU Small Finance Bank Limited NCD	1.04
(MD 30/05/2025)	
8.00% HDFC Ltd. NCD Aa-009 MD (27/07/2032)	1.01
7.85% LIC Housing Finance Ltd NCD (MD 18/08/2032)	1.00
8.44% HDFC Ltd. NCD MD (01/06/2026)Put 01/12/2017	0.63
Sr P - 15	0.02
8.55% LIC Housing Finance Ltd. NCD (MD 14/08/2025) 7.05% Power Finance Corpn. Ltd. NCD (MD 09/08/2030)	0.63
SR-205 A	0.60
6.48% Sundaram Finance Ltd. NCD (MD 15/05/2026)	0.59
6.52% India Grid Trust NCD (MD 07/04/2025)	0.34
9.37% Power Finance Corporation Ltd NCD	0.05
(MD 19/08/2024)	0.25
8.85% Axis Bank NCD (MD 05/12/2024)	0.25
8.05% NTPC Ltd NCD (MD 05/05/2026)-Series 60	0.25
8.55% HDFC Ltd NCD (MD 27/03/2029)	0.13
8.25% Rural Electrification Co.Ltd GOI Serviced	0.13
(MD 26/03/2030	0.15
MMI, Deposits, CBL0 & Others	4.37
Trep-01 Feb 2023	1.80
Cash & Cash Equivalent	2.57

#### Income Advantage Guaranteed

Government Securities	45.62
7.36% GOI 2052 (MD 12/09/2052)	21.54
7.26% GOI 2032 (MD 22/08/2032)	11.88
7.54% GOI 2036 (MD 23/05/2036)	6.03
7.57% GOI (MD 17/06/2033)	2.75
8.18% State Developement Loan-Tamilnadu 2028	2.24
(MD 19/12/2028)	2.24
8.30% GOI 2040 (MD 02/07/2040)	1.18
Corporate Debt	51.13
6.59% Rashtriya Chem. & Fertilizers Ltd. NCD	9.51
(MD 31/01/2025)	
8.51% NABARD NCD (MD 19/12/2033) Series Ltif 3C	5.77
10.90% AU Small Finance Bank Limited NCD	5.74
(MD 30/05/2025)	5.7 4
8.14% Nuclear Power Corpn Of India Ltd	4.42
(MD 25/03/2026) SR-X 6.67% HDFC Life Insurance Co Ltd Call(29/07/25)	
MD(29/07/30)	4.12
7.68% Power Finance Corporation Ltd	
(MD 15/07/2030) SR 201	3.05
8.50% NHPC Ltd NCD SR-T STRRP L (MD 14/07/2030)	2.85
9.25% Power Grid Corporation Ltd NCD (MD 09/03/2027)	2.29
8.14% Nuclear Power Corpn Of India Ltd (MD 25/03/2027)	
SR-Xx	1.67
8.70% Power Finance Corporation Ltd. NCD	1.67
(MD 14/05/2025)	
5.27% NABARD NCD SR 22B (MD 23/07/2024)	1.26
8.85% Axis Bank NCD (MD 05/12/2024)	1.11
9.25% Reliance Jio Infocomm Limited NCD	1 1 1
(MD 16/06/2024)	1.11
8.49% L And T Infra Debt Fund Ltd NCD (MD 28/01/2025)	1.10
8.25% Indian Railway Fin Corp NCD (MD 28/02/2024)	1.09
8.84% Power Finance Corporation Ltd NCD	1.09
(MD 04/03/2023)	1.05

## Figures in percentage (%)

7.34% Power Finance Corpn. Ltd. NCD (MD 29/09/2035)	1.06
8.30% Rural Electrification CrpltdNCD GOI S-VIII MD	0.57
25/03/202	
10.70% IRFC NCD (MD 11/09/2023)	0.55
7.93% Power Grid Corporation NCD (MD 20/05/2028) [L]	0.55
8.70% Power Grid Corporation NCD (MD 15/07/2023) [B]	0.55
MMI, Deposits, CBLO & Others	3.25
Trep-01 Feb 2023	0.70
	2.55
Cash & Cash Equivalent	2.JJ
Protector Fund	
Government Securities	42.33
7.26% GOI 2032 (MD 22/08/2032)	12.58
7.36% GOI 2052 (MD 12/09/2052)	10.03
7.54% GOI 2036 (MD 23/05/2036)	6.38
7.88% GOI 2030 (MD 19/03/2030)	4.89
6.54% GOI 2032 (MD 17/01/2032)	3.59
6.99% GOI 2051 (MD 15/12/2051)	3.00
7.63% GOI 2059 (MD 17/06/2059)	1.30
8.32% GOI (MD 02/08/2032)	0.57
Companya Dala	11.00
Corporate Debt	44.99
7.49% NHAI NCD MD (01/08/2029)	7.86
5.65% Bajaj Finance Limited NCD (MD 10/05/2024)	7.11
7.79% LIC Housing Finance Ltd NCD (MD 18/10/2024)	6.34
6.48% Sundaram Finance Ltd. NCD (MD 15/05/2026)	6.11
8.05% HDFC NCD (MD 22/10/2029)-W003 SR	3.23
5.70% Kotak Mahindra Prime Ltd NCD (MD 19/07/2024)	2.93
8.00% HDFC Ltd. NCD Aa-009 MD (27/07/2032)	2.26
9.25% Power Grid Corporation Ltd NCD (MD 09/03/2027)	1.67
8.45% HDFC Ltd. NCD MD (18/05/2026) (Series P - 012)	1.62
7.60% Grasim Industries Ltd. NCD (MD 04/06/2024)	1.58
7.58% Godrej Industries Ltd. NCD MD (28/09/28)	0.92
(Step Up)	
7.20% Power Finance Corpn. Ltd. NCD (MD 10/08/2035)	0.76
9.45% Power Finance Corpn NCD (01/09/2026) Series	0.50
77 B 9.39% Power Finance Corporation Ltd NCD	
(MD 27/08/2024)	0.49
8.98% Power Finance Corpn Ltd NCD (MD 08/10/24)	
Put (08/10/1	0.48
8.70% Power Finance Corporation Ltd. NCD	0.22
(MD 14/05/2025)	0.32
8.02% BPCL Ltd NCD (MD 11/03/2024)	0.32
8.40% Power Grid Corporation NCD (MD 27/05/2030) [L]	0.26
8.95% Power Finance Corpn.Ltd.NCD 64.lii(A&B)	0.23
(MD 30/03/2025)	0.20
Equity	9.81
Reliance Industries Limited	0.89
HDFC Bank Limited	0.82
ICICI Bank Limited	0.72
Infosys Limited	0.61
Housing Development Finance Corporation	0.51
Tata Consultancy Services Limited	0.39
ITC Limited	0.34
Axis Bank Limited	0.28
Hindustan Unilever Limited	0.28
Larsen And Toubro Limited	0.28
Kotak Mahindra Bank Limited	0.27
State Bank Of India	0.26
Bharti Airtel Limited	0.21
Ultratech Cement Limited	0.20
Bajaj Finance Limited	0.17
Sun Pharmaceuticals Industries Limited	0.14
Mahindra And Mahindra Limited	0.14
Asian Paints Limited	0.13
Maruti Suzuki India Limited	0.13
HCL Technologies Limited	0.13
Tata Steel Limited	0.12
NTPC Limited	0.11
Titan Company Limited	0.11
Power Grid Corporation Of India Limited	
Uniparts India Limited Tata Motors Limited	0.10
Tala Muluis Limiteu	
Hindalco Industries Limited	0.10
Hindalco Industries Limited	0 00
Bajaj Finserv Limited	0.09
Bajaj Finserv Limited SBI Life Insurance Company Limited	0.08
Bajaj Finserv Limited SBI Life Insurance Company Limited Nestle India Limited	0.08 0.08
Bajaj Finserv Limited SBI Life Insurance Company Limited Nestle India Limited Cipla Limited FV 2	0.08 0.08 0.08
Bajaj Finserv Limited SBI Life Insurance Company Limited Nestle India Limited	0.08 0.08

Tech Mahindra Limited	0.07
Indian Oil Corporation Limited	0.06
Bajaj Auto Limited	0.06
Britannia Industries Limited	0.06
Tata Consumer Products Ltd	0.06
Oil And Natural Gas Corporation Limited	0.06
Siemens Limited	0.06
Ambuja Cements Limited	0.05
Eicher Motors Limited	0.05
Trent Ltd	0.05
Wipro Limited	0.05
Bharat Electronics Limited	0.05
Dabur India Limited	0.05
Sula Vineyards Limited	0.05
Apollo Hospitals Enterprise Limited	0.05
Adani Ports And Special Economic Zone Limited	0.05
Divis Laboratories Limited	0.05
SBI Cards And Payments Services Limited	0.04
UPL Limited	0.04
Tata Power Company Limited	0.04
Cholamandalam Investment And Finance Company	0.04
Limited	0.04
SRF Limited	0.04
Bank Of Baroda	0.03
Info Edge (India) Ltd	0.03
ICICI Lombard General Insurance Company Limited	0.03
NHPC Limited	0.03
HDFC Standard Life Insurance Company Limited	0.03
Ashok Leyland Limited FV 1	0.03
LTIMindtree Limited	0.03
DLF Limited	0.03
Bharat Petroleum Corporation Limited	0.03
Interglobe Aviation Limited	0.03
GAIL (India) Limited	0.03
Marico Limited	0.03
Zee Entertainment Enterprises Limited	0.03
Page Industries Limited	0.03
Hindustan Aeronautics Ltd	0.03
Crompton Greaves Consumer Electricals Limited	0.03
Bharat Forge Limited FV 2	0.02
Colgate Palmolive India Limited	0.02
Voltas Limited	0.02
PI Industries Limited	0.02
MMI, Deposits, CBLO & Others	2.86
Trep-01 Feb 2023	0.08
Cash & Cash Equivalent	2.78
	2.70
Builder Fund	
Government Securities	40.66
7.36% GOI 2052 (MD 12/09/2052)	12.67
7.54% GOI 2032 (MD 12/09/2032) 7.54% GOI 2036 (MD 23/05/2036)	8.59
7.26% GOI 2032 (MD 22/08/2032)	7.70
6.54% GOI 2032 (MD 17/01/2032)	6.23
7.88% GOI 2030 (MD 19/03/2030)	4.00
8.30% GOI 2040 (MD 02/07/2040)	1.47
Corporate Debt	36.96
5.70% Kotak Mahindra Prime Ltd NCD (MD 19/07/2024)	7.55
7 10% NABARD GOL Fully Serviced NCD (MD 08/02/2030)	5 70

Equity	19.64
5.50% Britannia Bonus NCD (MD 03/06/2024)	0.001
8.49% L And T Infra Debt Fund Ltd NCD (MD 28/01/2025)	0.39
9.05% Reliance Industries Ltd NCD (MD 17/10/2028)	0.41
7.79% LIC Housing Finance Ltd NCD (MD 18/10/2024)	0.58
(MD 27/08/2024)	0.60
Series 77 B 9.39% Power Finance Corporation Ltd NCD	
9.45% Power Finance Corpn NCD (01/09/2026)	0.73
8.02% BPCL Ltd NCD (MD 11/03/2024)	0.78
7.79% REC Limited NCD 2030 (MD 21/05/2030)	0.94
(MD 27/08/2029)	
9.39% Power Finance Corporation Ltd NCD	1.05
8.45% HDFC Ltd. NCD MD (18/05/2026) (Series P - 012)	1.58
Sr-160	1.90
5.08% HDB Financial Services Ltd NCD (MD 28/11/2023)	1.00
8.29% MTNL NCD (MD 28/11/2024) Series Iv-D 2014	1.96
8.85% Axis Bank NCD (MD 05/12/2024)	1.98
(MD 25/04/2031) SR-T02	2.00
8.12% Export Import Bank Of India NCD	
9.25% Power Grid Corporation Ltd NCD (MD 09/03/2027)	3.27
6.00% HDFC Ltd. NCD Z-001 MD (29/05/2026)	5.54
7.10% NABARD GOI Fully Serviced NCD (MD 08/02/2030)	5.70
5.70% Kotak Mahindra Prime Ltd NCD (MD 19/07/2024)	7.55

	4.70
Reliance Industries Limited HDFC Bank Limited	1.78
ICICI Bank Limited	1.44
Infosys Limited	1.21
Housing Development Finance Corporation	1.01
Tata Consultancy Services Limited	0.77
ITC Limited	0.69
Hindustan Unilever Limited	0.62
Axis Bank Limited	0.57
Larsen And Toubro Limited Kotak Mahindra Bank Limited	0.55
State Bank Of India	0.53
Bharti Airtel Limited	0.31
Ultratech Cement Limited	0.37
Bajaj Finance Limited	0.33
Asian Paints Limited	0.28
HCL Technologies Limited	0.27
Sun Pharmaceuticals Industries Limited	0.27
Mahindra And Mahindra Limited	0.27
Maruti Suzuki India Limited	0.26
Archean Chemicals Limited	0.24
Tata Steel Limited	0.24
Titan Company Limited	0.21
Hindalco Industries Limited	0.21
Power Grid Corporation Of India Limited	0.19
Tata Motors Limited Bajaj Finserv Limited	0.19
NTPC Limited	0.19
Cipla Limited FV 2	0.17
Tech Mahindra Limited	0.17
SBI Life Insurance Company Limited	0.16
Nestle India Limited	0.15
Indusind Bank Limited	0.14
Dr Reddy Laboratories	0.13
Syrma Sgs Technology Limited	0.12
Bajaj Auto Limited	0.12
Oil And Natural Gas Corporation Limited	0.11
Siemens Limited	0.11
Ambuja Cements Limited	0.11
Trent Ltd Britannia Industries Limited	0.11
Dabur India Limited	0.11
Tata Consumer Products Ltd	0.11
Wipro Limited	0.10
Bharat Electronics Limited	0.10
Sula Vineyards Limited	0.10
Divis Laboratories Limited	0.09
Indian Oil Corporation Limited	0.09
Glaxosmithkline Pharmaceuticals Limited	0.09
Crompton Greaves Consumer Electricals Limited	0.09
UPL Limited	0.08
Adani Ports And Special Economic Zone Limited	0.08
Tata Power Company Limited Eicher Motors Limited	0.08
Marico Limited	0.07
SBI Cards And Payments Services Limited	0.07
SRF Limited	0.07
Cholamandalam Investment And Finance Company Ltd	0.07
Bank Of Baroda	0.06
ICICI Lombard General Insurance Company Limited	0.06
Bharat Forge Limited FV 2	0.06
NHPC Limited	0.06
HDFC Standard Life Insurance Company Limited	0.06
Bharat Petroleum Corporation Limited	0.06
LTIMindtree Limited	0.06
Interglobe Aviation Limited	0.06
DLF Limited	0.06
GAIL (India) Limited	0.06
Zee Entertainment Enterprises Limited Ashok Leyland Limited FV 1	0.05
Hindustan Aeronautics Ltd	0.05
Page Industries Limited	0.05
Colgate Palmolive India Limited	0.05
Voltas Limited	0.04
Apollo Hospitals Enterprise Limited	0.04
PI Industries Limited	0.04
Honeywell Automation India Ltd	0.04
	2.7/
MMI, Deposits, CBLO & Others Trep-01 Feb 2023	<b>2.74</b>

## Figures in percentage (%)

Balancer Fund	
Government Securities	62.55
7.38% GOI 2027 (MD 20/06/2027)	24.40
7.54% GOI 2036 (MD 23/05/2036)	12.22
7.26% GOI 2032 (MD 22/08/2032)	9.64
6.54% GOI 2032 (MD 17/01/2032) 7.36% GOI 2052 (MD 12/09/2052)	7.80
8.28% GOI (MD 15/02/2032)	1.28
Corporate Debt	9.96
5.75% Sundaram Finance Ltd. NCD (MD 07/05/2024) 5.65% Bajaj Finance Limited NCD (MD 10/05/2024)	5.22
5.50% Britannia Bonus NCD (MD 03/06/2024)	0.002
Equity	24.62
Reliance Industries Limited	2.18
HDFC Bank Limited	2.02
ICICI Bank Limited	1.72
Infosys Limited	1.56
Housing Development Finance Corporation	1.34
Tata Consultancy Services Limited	1.01
ITC Limited	0.90
Hindustan Unilever Limited Axis Bank Limited	0.74
Axis Bank Limited Kotak Mahindra Bank Limited	0.71
Larsen And Toubro Limited	0.70
State Bank Of India	0.58
Bharti Airtel Limited	0.52
Ultratech Cement Limited	0.52
Bajaj Finance Limited	0.43
Archean Chemicals Limited	0.43
Mahindra And Mahindra Limited	0.36
Asian Paints Limited	0.34
Sun Pharmaceuticals Industries Limited HCL Technologies Limited	0.33
Maruti Suzuki India Limited	0.30
Titan Company Limited	0.29
Tata Steel Limited	0.28
NTPC Limited	0.28
Hindalco Industries Limited	0.28
Tata Motors Limited	0.25
Bajaj Finserv Limited	0.23
Nestle India Limited	0.21
SBI Life Insurance Company Limited Power Grid Corporation Of India Limited	0.21
Indian Oil Corporation Limited	0.19
Tech Mahindra Limited	0.18
Indusind Bank Limited	0.17
Dr Reddy Laboratories	0.17
Cipla Limited FV 2	0.16
Tata Consumer Products Ltd	0.16
Eicher Motors Limited	0.16
Wipro Limited Bajaj Auto Limited	0.15
Oil And Natural Gas Corporation Limited	0.15
Ambuja Cements Limited	0.14
Siemens Limited	0.14
Trent Ltd	0.14
Pritannia Industrias Limitad	0.13
Britannia Industries Limited	0.12
Adani Ports And Special Economic Zone Limited	
Adani Ports And Special Economic Zone Limited Apollo Hospitals Enterprise Limited	0.12
Adani Ports And Special Economic Zone Limited Apollo Hospitals Enterprise Limited Sula Vineyards Limited	0.12
Adani Ports And Special Economic Zone Limited Apollo Hospitals Enterprise Limited Sula Vineyards Limited Dabur India Limited	0.12 0.12
Adani Ports And Special Economic Zone Limited Apollo Hospitals Enterprise Limited Sula Vineyards Limited Dabur India Limited Divis Laboratories Limited	0.12 0.12 0.11
Adani Ports And Special Economic Zone Limited Apollo Hospitals Enterprise Limited Sula Vineyards Limited Dabur India Limited	0.12 0.12
Adani Ports And Special Economic Zone Limited Apollo Hospitals Enterprise Limited Sula Vineyards Limited Dabur India Limited Divis Laboratories Limited Tata Power Company Limited	0.12 0.12 0.11 0.11
Adani Ports And Special Economic Zone Limited Apollo Hospitals Enterprise Limited Sula Vineyards Limited Dabur India Limited Divis Laboratories Limited Tata Power Company Limited UPL Limited Bharat Petroleum Corporation Limited Bharat Electronics Limited	0.12 0.12 0.11 0.11 0.10
Adani Ports And Special Economic Zone Limited Apollo Hospitals Enterprise Limited Sula Vineyards Limited Dabur India Limited Divis Laboratories Limited Tata Power Company Limited UPL Limited Bharat Petroleum Corporation Limited Bharat Electronics Limited SBI Cards And Payments Services Limited	0.12 0.12 0.11 0.11 0.10 0.10 0.09 0.09
Adani Ports And Special Economic Zone Limited Apollo Hospitals Enterprise Limited Sula Vineyards Limited Dabur India Limited Divis Laboratories Limited Tata Power Company Limited UPL Limited Bharat Petroleum Corporation Limited Bharat Electronics Limited SBI Cards And Payments Services Limited LTIMindtree Limited	0.12 0.12 0.11 0.11 0.10 0.10 0.09 0.09 0.08
Adani Ports And Special Economic Zone Limited Apollo Hospitals Enterprise Limited Dabur India Limited Divis Laboratories Limited Tata Power Company Limited UPL Limited Bharat Petroleum Corporation Limited Bharat Electronics Limited SBI Cards And Payments Services Limited LTIMindtree Limited Bank Of Baroda	0.12 0.12 0.11 0.11 0.10 0.09 0.09 0.08 0.08
Adani Ports And Special Economic Zone Limited Apollo Hospitals Enterprise Limited Sula Vineyards Limited Dabur India Limited Divis Laboratories Limited Tata Power Company Limited UPL Limited Bharat Petroleum Corporation Limited Bharat Electronics Limited SBI Cards And Payments Services Limited LTIMindtree Limited Bank Of Baroda ICICI Lombard General Insurance Company Limited	0.12 0.12 0.11 0.11 0.10 0.09 0.09 0.09 0.08 0.08 0.08
Adani Ports And Special Economic Zone Limited Apollo Hospitals Enterprise Limited Sula Vineyards Limited Dabur India Limited Divis Laboratories Limited Tata Power Company Limited UPL Limited Bharat Petroleum Corporation Limited Bharat Electronics Limited SBI Cards And Payments Services Limited LTIMindtree Limited Bank Of Baroda ICICI Lombard General Insurance Company Limited HDFC Standard Life Insurance Company Limited	0.12 0.12 0.11 0.11 0.10 0.09 0.09 0.08 0.08 0.08 0.08 0.08
Adani Ports And Special Economic Zone Limited Apollo Hospitals Enterprise Limited Sula Vineyards Limited Dabur India Limited Divis Laboratories Limited Tata Power Company Limited UPL Limited Bharat Petroleum Corporation Limited Bharat Electronics Limited SBI Cards And Payments Services Limited LTIMindtree Limited Bank Of Baroda ICICI Lombard General Insurance Company Limited	0.12 0.12 0.11 0.11 0.10 0.09 0.09 0.09 0.08 0.08 0.08
Adani Ports And Special Economic Zone Limited Apollo Hospitals Enterprise Limited Sula Vineyards Limited Dabur India Limited Divis Laboratories Limited Tata Power Company Limited UPL Limited Bharat Petroleum Corporation Limited Bharat Petroleum Corporation Limited Bharat Electronics Limited SBI Cards And Payments Services Limited LTIMindtree Limited Bank Of Baroda ICICI Lombard General Insurance Company Limited HDFC Standard Life Insurance Company Limited Cholamandalam Investment And Finance	0.12 0.12 0.11 0.11 0.10 0.09 0.09 0.08 0.08 0.08 0.08 0.08
Adani Ports And Special Economic Zone Limited Apollo Hospitals Enterprise Limited Sula Vineyards Limited Dabur India Limited Divis Laboratories Limited Tata Power Company Limited UPL Limited Bharat Petroleum Corporation Limited Bharat Electronics Limited SBI Cards And Payments Services Limited LTIMindtree Limited Bank Of Baroda ICICI Lombard General Insurance Company Limited HDFC Standard Life Insurance Company Limited Cholamandalam Investment And Finance Company Limited	0.12 0.12 0.11 0.10 0.10 0.09 0.09 0.08 0.08 0.08 0.08 0.08 0.0

36

Info Edge (India) Ltd	0.07
Ashok Leyland Limited FV 1	0.07
GAIL (India) Limited	0.07
DLF Limited	0.07
Bharat Forge Limited FV 2 Crompton Greaves Consumer Electricals Limited	0.07
Colgate Palmolive India Limited	0.06
Hindustan Aeronautics Ltd	0.06
Voltas Limited	0.06
Page Industries Limited PI Industries Limited	0.06
Marico Limited	0.06
MMI, Deposits, CBLO & Others Trep-01 Feb 2023	2.88
Cash & Cash Equivalent	1.44
Enhancer Fund	
Government Securities	32.13
7.26% GOI 2032 (MD 22/08/2032)	5.54
7.36% GOI 2052 (MD 12/09/2052)	3.74
7.54% GOI 2036 (MD 23/05/2036)	2.95
8.60% GOI 2028 (MD 02/06/2028)	2.43
9.23% GOI 2043 (MD 23/12/2043)	1.56
7.88% GOI 2030 (MD 19/03/2030)	1.44
8.33% GOI 2036 (07/06/2036)	1.30
6.99% GOI 2051 (MD 15/12/2051)	1.21
7.17% GOI 2028 (MD 08/01/2028)	1.14
7.59% GOI 2026 (MD 11/01/2026)	0.69
6.79% GOI 2029 (MD 26/12/2029)	0.64
7.50% GOI 2034 (10.08.2034)	0.61
6.22% GOI 2035 (MD 16/03/2035)	0.61
7.57% GOI (MD 17/06/2033)	0.58
7.73% GOI 2034 (MD 19/12/2034)	0.47
8.30% GOI 2042 (MD 31/12/2042)	0.45
8.22% State Developement -Punjab SPL 2026	0.42
(MD 30/03/2026)	
7.27% GOI (MD 08/04/2026)	0.41
8.28% GOI 2027 (MD 21/09/2027)	0.35
7.10% GOI SGRB 2028 ( MD27/01/2028)	0.34
7.69% GOI 2043 (MD 17/06/2043)	0.33
8.32% GOI (MD 02/08/2032)	0.31
6.54% GOI 2032 (MD 17/01/2032)	0.31
6.19% GOI 2034 (MD 16/09/2034)	0.22
8.97% GOI 2030 (MD 05/12/2030)	0.18
8.35% State Developement -Gujrat 2029 (MD 06/03/2029)	0.17
8.43% State Developement Loan-Tn2028	0.17
(MD 07/03/2028)	
7.38% GOI 2027 (MD 20/06/2027)	0.16
6.18% GOI (MD 04/11/2024)	0.16
7.40% GOI 2062 (MD 19/09/2062)	0.15
0% Strips GOI 2051(MD 15/06/2025)	0.15
0% Strips GOI 2061(MD 22/08/2029)	0.15
0% Strips GOI 2061(MD 22/08/2030)	0.14
8.20% GOI Oil SPL Bond 2023 (MD - 10/11/2023)	0.13
9.63% State Developement -Maharashtra 2024 (MD 12/02/2024)	0.13
8.24% GOI 2033 (MD 10/11/2033)	0.12
8.17% GOI 2044 (MD 01/12/2044)	0.11
0% Strips GOI 2051(MD 15/12/2026)	0.11
0% Strips GOI 2033(MD 10/11/2025)	0.11
6.95% GOI 2061 (MD 16/12/2061)	0.11
0% Strips GOI 2061(MD 10/12/2001)	0.11
0% Strips GOI 2033(MD 10/11/2026)	0.11
0% Strips GOI 2061(MD 22/02/2031)	0.09
0% Strips GOI 2036(MD 07/06/2027)	0.09

0% Strips GOI 2061 (MD 22/08/2031)	0.09
0% Strips GOI 2061(MD 22/02/2032)	0.09
0% Strips GOI 2036(MD 07/06/2028)	0.08
0% Strips GOI 2061(MD 22/08/2032)	0.08
0% Strips GOI 2061(MD 22/08/2025)	0.07
8.83% GOI 2023 (MD 25/11/2023)	0.07
8.24% GOI (MD 15/02/2027)	0.07
10.18% GOI 2026 (M/D. 11.09.2026)	0.06
0% Strips GOI 2040(MD 02/07/2027)	0.06
8.30% Fertilizer Co GOI (MD 07/12/2023)	0.05
0% Strips GOI 2061 (MD 22/02/2030)	0.05
0% Strips GOI 2033(MD 10/05/2027)	0.05
0% Strips GOI 2033(MD 10/11/2027)	0.05
0% Strips GOI 2033(MD 10/05/2028)	0.05
0% Strips GOI 2033(MD 10/05/2025)	0.05
6.97% GOI 2026 (MD 06/09/2026)	0.03
6.13% GOI 2028 (MD 04.06.2028)	0.04
0% Strips GOI 2036(MD 07/06/2025)	
	0.03
8.33% GOI 2026 (MD 09/07/2026)	0.03
8.20% GOI 2025 (MD 24/09/2025)	0.03
8.03% Fci Spl Bonds (MD 15/12/2024)	0.03
7.32% GOI 2024 (MD 28/01/2024)	0.03
8.83% GOI 2041 (MD 12/12/2041)	0.03
0% Strips GOI 2040(MD 02/01/2027)	0.02
7.06% GOI 2046 (MD 10/10/2046)	0.02
0% Strips GOI 2061(MD 22/08/2027)	0.02
7.40% GOI 2035 (MD 09/09/2035)	0.02
7.18% State Developement Loan-Maharashtra2022 (MD 28/06/2029)	0.02
8.26% GOI 2027 (MD - 02/08/2027)	0.02
7.62% GOI 2039 (MD 15/09/2039)	0.01
7.62% GOI 2039 (MD 15/09/2039) 6.30% GOI 2023 (MD 09/04/2023)	0.01
6.30% GOI 2023 (MD 09/04/2023)	0.01
6.30% GOI 2023 (MD 09/04/2023) 8.20% GOI oil (MD 12/02/2024)	0.01 0.01
6.30% GOI 2023 (MD 09/04/2023) 8.20% GOI oil (MD 12/02/2024) 8.40% Oil Mkt Co GOI Bond 2026 (MD 29/03/2026)	0.01 0.01 0.01
6.30% GOI 2023 (MD 09/04/2023) 8.20% GOI Oil (MD 12/02/2024) 8.40% Oil Mkt Co GOI Bond 2026 (MD 29/03/2026) 7.63% GOI 2059 (MD 17/06/2059)	0.01 0.01 0.01 0.01
6.30% GOI 2023 (MD 09/04/2023) 8.20% GOI 0il (MD 12/02/2024) 8.40% 0il Mkt Co GOI Bond 2026 (MD 29/03/2026) 7.63% GOI 2059 (MD 17/06/2059) 7.59% GOI 2029 (MD 20/03/2029)	0.01 0.01 0.01 0.01 0.01
6.30% GOI 2023 (MD 09/04/2023)         8.20% GOI 0il (MD 12/02/2024)         8.40% 0il Mkt Co GOI Bond 2026 (MD 29/03/2026)         7.63% GOI 2059 (MD 17/06/2059)         7.59% GOI 2029 (MD 20/03/2029)         7.95% GOI Fertilizers Co SPL Bonds (MD 18/02/2026)	0.01 0.01 0.01 0.01 0.01 0.002
6.30% GOI 2023 (MD 09/04/2023)         8.20% GOI oil (MD 12/02/2024)         8.40% oil Mkt Co GOI Bond 2026 (MD 29/03/2026)         7.63% GOI 2059 (MD 17/06/2059)         7.59% GOI 2029 (MD 20/03/2029)         7.95% GOI Fertilizers Co SPL Bonds (MD 18/02/2026)         8.23% FCI GOI Bond 2027 (MD 12/02/2027)	0.01 0.01 0.01 0.01 0.01 0.002 0.002
6.30% GOI 2023 (MD 09/04/2023)         8.20% GOI 0il (MD 12/02/2024)         8.40% 0il Mkt Co GOI Bond 2026 (MD 29/03/2026)         7.63% GOI 2059 (MD 17/06/2059)         7.59% GOI 2029 (MD 20/03/2029)         7.95% GOI Fertilizers Co SPL Bonds (MD 18/02/2026)         8.23% FCI GOI Bond 2027 (MD 12/02/2027)         0% Strips GOI 2061 (MD 22/02/2028)	0.01 0.01 0.01 0.01 0.01 0.002 0.002 0.002
6.30% GOI 2023 (MD 09/04/2023)         8.20% GOI oil (MD 12/02/2024)         8.40% Oil Mkt Co GOI Bond 2026 (MD 29/03/2026)         7.63% GOI 2059 (MD 17/06/2059)         7.59% GOI 2029 (MD 20/03/2029)         7.95% GOI Pertilizers Co SPL Bonds (MD 18/02/2026)         8.23% FCI GOI Bond 2027 (MD 12/02/2027)         0% Strips GOI 2061 (MD 22/02/2028)         8.00% Oil Mkt Co GOI Bond 2026	0.01 0.01 0.01 0.01 0.002 0.002 0.002 0.002
6.30% GOI 2023 (MD 09/04/2023)         8.20% GOI oil (MD 12/02/2024)         8.40% oil Mkt Co GOI Bond 2026 (MD 29/03/2026)         7.63% GOI 2059 (MD 17/06/2059)         7.59% GOI 2029 (MD 20/03/2029)         7.95% GOI 2029 (MD 20/03/2029)         7.95% GOI Fertilizers Co SPL Bonds (MD 18/02/2026)         8.23% FCI GOI Bond 2027 (MD 12/02/2027)         0% Strips GOI 2061(MD 22/02/2028)         8.00% oil Mkt Co GOI Bond 2026         6.90% oil Mkt Co GOI Bond 2026 (MD 04/02/2026)	0.01 0.01 0.01 0.01 0.002 0.002 0.002 0.001
6.30% GOI 2023 (MD 09/04/2023)         8.20% GOI oil (MD 12/02/2024)         8.40% Oil Mkt Co GOI Bond 2026 (MD 29/03/2026)         7.63% GOI 2059 (MD 17/06/2059)         7.59% GOI 2029 (MD 20/03/2029)         7.95% GOI Pertilizers Co SPL Bonds (MD 18/02/2026)         8.23% FCI GOI Bond 2027 (MD 12/02/2027)         0% Strips GOI 2061 (MD 22/02/2028)         8.00% Oil Mkt Co GOI Bond 2026	0.01 0.01 0.01 0.01 0.002 0.002 0.002 0.001 0.001
6.30% GOI 2023 (MD 09/04/2023) 8.20% GOI 0il (MD 12/02/2024) 8.40% 0il Mkt Co GOI Bond 2026 (MD 29/03/2026) 7.63% GOI 2059 (MD 17/06/2059) 7.59% GOI 2029 (MD 20/03/2029) 7.95% GOI Fertilizers Co SPL Bonds (MD 18/02/2026) 8.23% FCI GOI Bond 2027 (MD 12/02/2027) 0% Strips GOI 2061 (MD 22/02/2028) 8.00% 0il Mkt Co GOI Bond 2026 6.90% 0il Mkt Co GOI Bond 2026 (MD 04/02/2026) 6.01% GOI 2028 (MD 25/03/2028) <b>Corporate Debt</b>	0.01 0.01 0.01 0.002 0.002 0.002 0.001 0.001 0.001 0.000 <b>32.51</b>
6.30% GOI 2023 (MD 09/04/2023) 8.20% GOI 0il (MD 12/02/2024) 8.40% 0il Mkt Co GOI Bond 2026 (MD 29/03/2026) 7.63% GOI 2059 (MD 17/06/2059) 7.59% GOI 2029 (MD 20/03/2029) 7.95% GOI Fertilizers Co SPL Bonds (MD 18/02/2026) 8.23% FCI GOI Bond 2027 (MD 12/02/2027) 0% Strips GOI 2061 (MD 22/02/2028) 8.00% 0il Mkt Co GOI Bond 2026 6.90% 0il Mkt Co GOI Bond 2026 (MD 04/02/2026) 6.01% GOI 2028 (MD 25/03/2028) Corporate Debt 7.44% NTPC Ltd NCD (MD 25/08/2032)	0.01 0.01 0.01 0.01 0.002 0.002 0.002 0.001 0.001 0.000 <b>32.51</b> 1.62
6.30% GOI 2023 (MD 09/04/2023) 8.20% GOI 0il (MD 12/02/2024) 8.40% 0il Mkt Co GOI Bond 2026 (MD 29/03/2026) 7.63% GOI 2059 (MD 17/06/2059) 7.59% GOI 2029 (MD 20/03/2029) 7.95% GOI Fertilizers Co SPL Bonds (MD 18/02/2026) 8.23% FCI GOI Bond 2027 (MD 12/02/2027) 0% Strips GOI 2061 (MD 22/02/2028) 8.00% 0il Mkt Co GOI Bond 2026 6.90% 0il Mkt Co GOI Bond 2026 (MD 04/02/2026) 6.01% GOI 2028 (MD 25/03/2028) Corporate Debt	0.01 0.01 0.01 0.002 0.002 0.002 0.001 0.001 0.001 0.000 <b>32.51</b>
6.30% GOI 2023 (MD 09/04/2023) 8.20% GOI 0il (MD 12/02/2024) 8.40% 0il Mkt Co GOI Bond 2026 (MD 29/03/2026) 7.63% GOI 2059 (MD 17/06/2059) 7.59% GOI 2029 (MD 20/03/2029) 7.95% GOI Fertilizers Co SPL Bonds (MD 18/02/2026) 8.23% FCI GOI Bond 2027 (MD 12/02/2027) 0% Strips GOI 2061(MD 22/02/2028) 8.00% 0il Mkt Co GOI Bond 2026 6.90% 0il Mkt Co GOI Bond 2026 (MD 04/02/2026) 6.01% GOI 2028 (MD 25/03/2028) Corporate Debt 7.44% NTPC Ltd NCD (MD 25/08/2032) 6.69% NTPC Ltd NCD (MD 13/09/2031) 5.27% NABARD NCD Sr 228 (MD 23/07/2024) 7.30% Power Grid Corporation NCD (MD 19/06/2027)	0.01 0.01 0.01 0.01 0.002 0.002 0.002 0.001 0.001 0.000 <b>32.51</b> 1.62 1.54
6.30% GOI 2023 (MD 09/04/2023) 8.20% GOI 0il (MD 12/02/2024) 8.40% 0il Mkt Co GOI Bond 2026 (MD 29/03/2026) 7.63% GOI 2059 (MD 17/06/2059) 7.59% GOI 2029 (MD 20/03/2029) 7.95% GOI Fertilizers Co SPL Bonds (MD 18/02/2026) 8.23% FCI GOI Bond 2027 (MD 12/02/2027) 0% Strips GOI 2061(MD 22/02/2028) 8.00% 0il Mkt Co GOI Bond 2026 6.90% 0il Mkt Co GOI Bond 2026 (MD 04/02/2026) 6.01% GOI 2028 (MD 25/03/2028) Corporate Debt 7.44% NTPC Ltd NCD (MD 25/08/2032) 6.69% NTPC Ltd NCD MD 25/08/2032) 6.69% NTPC Ltd NCD Sr 22B (MD 23/07/2024) 7.30% Power Grid Corporation NCD (MD 19/06/2027) 8.90% Sbi 10 Year Basel 3 Compliant Tier 2	0.01 0.01 0.01 0.01 0.002 0.002 0.002 0.002 0.001 0.001 0.000 <b>32.51</b> 1.62 1.54 1.44
6.30% GOI 2023 (MD 09/04/2023) 8.20% GOI 0il (MD 12/02/2024) 8.40% 0il Mkt Co GOI Bond 2026 (MD 29/03/2026) 7.63% GOI 2059 (MD 17/06/2059) 7.59% GOI 2029 (MD 20/03/2029) 7.95% GOI Fertilizers Co SPL Bonds (MD 18/02/2026) 8.23% FCI GOI Bond 2027 (MD 12/02/2027) 0% Strips GOI 2061 (MD 22/02/2028) 8.00% 0il Mkt Co GOI Bond 2026 6.90% 0il Mkt Co GOI Bond 2026 (MD 04/02/2026) 6.01% GOI 2028 (MD 25/03/2028) Corporate Debt 7.44% NTPC Ltd NCD (MD 25/08/2032) 6.69% NTPC Ltd NCD (MD 13/09/2031) 5.27% NABARD NCD Sr 22B (MD 23/07/2024) 7.30% Power Grid Corporation NCD (MD 19/06/2027) 8.90% Sbi 10 Year Basel 3 Compliant Tier 2 SR 1(02/11/28)	0.01 0.01 0.01 0.01 0.002 0.002 0.002 0.001 0.001 0.000 <b>32.51</b> 1.62 1.54 1.44 1.21
6.30% GOI 2023 (MD 09/04/2023) 8.20% GOI 0il (MD 12/02/2024) 8.40% 0il Mkt Co GOI Bond 2026 (MD 29/03/2026) 7.63% GOI 2059 (MD 17/06/2059) 7.59% GOI 2029 (MD 20/03/2029) 7.95% GOI Fertilizers Co SPL Bonds (MD 18/02/2026) 8.23% FCI GOI Bond 2027 (MD 12/02/2027) 0% Strips GOI 2061 (MD 22/02/2028) 8.00% 0il Mkt Co GOI Bond 2026 6.90% 0il Mkt Co GOI Bond 2026 (MD 04/02/2026) 6.01% GOI 2028 (MD 25/03/2028) Corporate Debt 7.44% NTPC Ltd NCD (MD 25/08/2032) 6.69% NTPC Ltd NCD (MD 13/09/2031) 5.27% NABARD NCD Sr 22B (MD 23/07/2024) 7.30% Power Grid Corporation NCD (MD 19/06/2027) 8.90% Sbi 10 Year Basel 3 Compliant Tier 2 SR 1(02/11/28) 5.75% NABARD NCD SR 21H (MD 22/02/2024)	0.01 0.01 0.01 0.02 0.002 0.002 0.001 0.001 0.000 <b>32.51</b> 1.62 1.54 1.44 1.21 0.87
6.30% GOI 2023 (MD 09/04/2023) 8.20% GOI 0il (MD 12/02/2024) 8.40% Oil Mkt Co GOI Bond 2026 (MD 29/03/2026) 7.63% GOI 2059 (MD 17/06/2059) 7.59% GOI 2029 (MD 20/03/2029) 7.95% GOI Fertilizers Co SPL Bonds (MD 18/02/2026) 8.23% FCI GOI Bond 2027 (MD 12/02/2027) 0% Strips GOI 2061(MD 22/02/2028) 8.00% 0il Mkt Co GOI Bond 2026 6.90% 0il Mkt Co GOI Bond 2026 (MD 04/02/2026) 6.01% GOI 2028 (MD 25/03/2028) Corporate Debt 7.44% NTPC Ltd NCD (MD 13/09/2031) 5.27% NABARD NCD Sr 22B (MD 23/07/2024) 7.30% Power Grid Corporation NCD (MD 19/06/2027) 8.90% Sbi 10 Year Basel 3 Compliant Tier 2 SR 1(02/11/28) 5.75% Sundaram Finance Ltd. NCD (MD 07/05/2024) 5.53% NABARD NCD SR 21H (MD 22/02/2024) 5.33% NABARD NCD SR 22C (MD 31/01/2025)	0.01 0.01 0.01 0.01 0.002 0.002 0.002 0.001 0.001 0.000 <b>32.51</b> 1.62 1.54 1.44 1.21 0.87 0.80 0.80 0.80 0.78
6.30% GOI 2023 (MD 09/04/2023) 8.20% GOI 0il (MD 12/02/2024) 8.40% Oil Mkt Co GOI Bond 2026 (MD 29/03/2026) 7.63% GOI 2059 (MD 17/06/2059) 7.59% GOI 2029 (MD 20/03/2029) 7.95% GOI Fertilizers Co SPL Bonds (MD 18/02/2026) 8.23% FCI GOI Bond 2027 (MD 12/02/2027) 0% Strips GOI 2061(MD 22/02/2028) 8.00% 0il Mkt Co GOI Bond 2026 6.90% 0il Mkt Co GOI Bond 2026 (MD 04/02/2026) 6.01% GOI 2028 (MD 25/03/2028) Corporate Debt 7.44% NTPC Ltd NCD (MD 25/08/2032) 6.69% NTPC Ltd NCD (MD 25/08/2032) 6.69% NTPC Ltd NCD MD 23/07/2024) 7.30% Power Grid Corporation NCD (MD 19/06/2027) 8.90% Sbi 10 Year Basel 3 Compliant Tier 2 SR 1(02/11/28) 5.75% NABARD NCD SR 21H (MD 22/02/2024) 5.23% NABARD NCD SR 21H (MD 22/02/2024) 5.23% NABARD NCD SR 22C (MD 31/01/2025) 8.30% REC Limited NCD 2029 (MD 25/06/2029)	0.01 0.01 0.01 0.01 0.002 0.002 0.002 0.001 0.001 0.000 <b>32.51</b> 1.62 1.54 1.44 1.21 0.87 0.80 0.80 0.80 0.78 0.68
6.30% GOI 2023 (MD 09/04/2023) 8.20% GOI 0il (MD 12/02/2024) 8.40% Oil Mkt Co GOI Bond 2026 (MD 29/03/2026) 7.63% GOI 2059 (MD 17/06/2059) 7.59% GOI 2029 (MD 20/03/2029) 7.95% GOI Fertilizers Co SPL Bonds (MD 18/02/2026) 8.23% FCI GOI Bond 2027 (MD 12/02/2027) 0% Strips GOI 2061(MD 22/02/2028) 8.00% 0il Mkt Co GOI Bond 2026 6.90% 0il Mkt Co GOI Bond 2026 (MD 04/02/2026) 6.01% GOI 2028 (MD 25/03/2028) Corporate Debt 7.44% NTPC Ltd NCD (MD 13/09/2031) 5.27% NABARD NCD Sr 22B (MD 23/07/2024) 7.30% Power Grid Corporation NCD (MD 19/06/2027) 8.90% Sbi 10 Year Basel 3 Compliant Tier 2 SR 1(02/11/28) 5.75% Sundaram Finance Ltd. NCD (MD 07/05/2024) 5.53% NABARD NCD SR 21H (MD 22/02/2024) 5.33% NABARD NCD SR 22C (MD 31/01/2025)	0.01 0.01 0.01 0.01 0.002 0.002 0.002 0.001 0.001 0.000 <b>32.51</b> 1.62 1.54 1.44 1.21 0.87 0.80 0.80 0.80 0.78
6.30% GOI 2023 (MD 09/04/2023) 8.20% GOI 0il (MD 12/02/2024) 8.40% 0il Mkt Co GOI Bond 2026 (MD 29/03/2026) 7.63% GOI 2059 (MD 17/06/2059) 7.59% GOI 2029 (MD 20/03/2029) 7.95% GOI Fertilizers Co SPL Bonds (MD 18/02/2026) 8.23% FCI GOI Bond 2027 (MD 12/02/2027) 0% Strips GOI 2061 (MD 22/02/2028) 8.00% 0il Mkt Co GOI Bond 2026 6.90% 0il Mkt Co GOI Bond 2026 (MD 04/02/2026) 6.01% GOI 2028 (MD 25/03/2028) Corporate Debt 7.44% NTPC Ltd NCD (MD 25/08/2032) 6.69% NTPC Ltd NCD (MD 13/09/2031) 5.27% NABARD NCD 5r 226 (MD 23/07/2024) 7.30% Power Grid Corporation NCD (MD 19/06/2027) 8.90% Sbi 10 Year Basel 3 Compliant Tier 2 SR 1 (02/11/28) 5.75% Sundaram Finance Ltd. NCD (MD 07/05/2024) 5.33% NABARD NCD SR 221 (MD 22/02/2024) 5.33% NABARD NCD SR 221 (MD 22/02/2024) 5.33% NABARD NCD SR 221 (MD 22/02/2024) 5.23% NABARD NCD SR 221 (MD 22/02/2024) 5.23% NABARD NCD SR 221 (MD 22/02/2024) 5.23% NABARD NCD SR 221 (MD 25/06/2029) 8.30% Rural Electrification Crpltd NCD GOI S-VIII MD 25/03/202 7.00% India Infradebt Ltd NCD (MD 12/11/2025)	0.01 0.01 0.01 0.01 0.002 0.002 0.002 0.001 0.001 0.000 <b>32.51</b> 1.62 1.54 1.44 1.21 0.87 0.80 0.80 0.78 0.68 0.64 0.59
6.30% GOI 2023 (MD 09/04/2023) 8.20% GOI 0il (MD 12/02/2024) 8.40% Oil Mkt Co GOI Bond 2026 (MD 29/03/2026) 7.63% GOI 2059 (MD 17/06/2059) 7.59% GOI 2029 (MD 20/03/2029) 7.95% GOI Fertilizers Co SPL Bonds (MD 18/02/2026) 8.23% FCI GOI Bond 2027 (MD 12/02/2027) 0% Strips GOI 2061(MD 22/02/2028) 8.00% 0il Mkt Co GOI Bond 2026 6.90% 0il Mkt Co GOI Bond 2026 (MD 04/02/2026) 6.01% GOI 2028 (MD 25/03/2028) Corporate Debt 7.44% NTPC Ltd NCD (MD 25/08/2032) 6.69% NTPC Ltd NCD (MD 13/09/2031) 5.27% NABARD NCD Sr 228 (MD 23/07/2024) 7.30% Power Grid Corporation NCD (MD 19/06/2027) 8.90% Sbi 10 Year Basel 3 Compliant Tier 2 SR 1(02/11/28) 5.75% Sundaram Finance Ltd. NCD (MD 07/05/2024) 5.33% NABARD NCD SR 21H (MD 22/02/2024) 5.33% NABARD NCD SR 22C (MD 31/01/2025) 8.30% Rurel Electrification CrpItd NCD GOI S-VIII MD 25/03/202 7.00% India Infradebt Ltd NCD (MD 12/11/2025) 9.05% Reliance Industries Ltd NCD (MD 17/10/2028)	0.01 0.01 0.01 0.02 0.002 0.002 0.001 0.001 0.001 0.000 <b>32.51</b> 1.62 1.54 1.44 1.21 0.87 0.80 0.80 0.80 0.78 0.68 0.64 0.59 0.59
6.30% GOI 2023 (MD 09/04/2023) 8.20% GOI 0il (MD 12/02/2024) 8.40% 0il Mkt Co GOI Bond 2026 (MD 29/03/2026) 7.63% GOI 2059 (MD 17/06/2059) 7.59% GOI 2029 (MD 20/03/2029) 7.95% GOI Fertilizers Co SPL Bonds (MD 18/02/2026) 8.23% FCI GOI Bond 2027 (MD 12/02/2027) 0% Strips GOI 2061 (MD 22/02/2028) 8.00% 0il Mkt Co GOI Bond 2026 6.90% 0il Mkt Co GOI Bond 2026 (MD 04/02/2026) 6.01% GOI 2028 (MD 25/03/2028) Corporate Debt 7.44% NTPC Ltd NCD (MD 25/08/2032) 6.69% NTPC Ltd NCD (MD 13/09/2031) 5.27% NABARD NCD 5r 226 (MD 23/07/2024) 7.30% Power Grid Corporation NCD (MD 19/06/2027) 8.90% Sbi 10 Year Basel 3 Compliant Tier 2 SR 1 (02/11/28) 5.75% Sundaram Finance Ltd. NCD (MD 07/05/2024) 5.33% NABARD NCD SR 221 (MD 22/02/2024) 5.33% NABARD NCD SR 221 (MD 22/02/2024) 5.33% NABARD NCD SR 221 (MD 22/02/2024) 5.23% NABARD NCD SR 221 (MD 22/02/2024) 5.23% NABARD NCD SR 221 (MD 22/02/2024) 5.23% NABARD NCD SR 221 (MD 25/06/2029) 8.30% Rural Electrification Crpltd NCD GOI S-VIII MD 25/03/202 7.00% India Infradebt Ltd NCD (MD 12/11/2025)	0.01 0.01 0.01 0.02 0.002 0.002 0.001 0.001 0.000 <b>32.51</b> 1.62 1.54 1.44 1.21 0.87 0.80 0.80 0.78 0.68 0.64 0.59 0.59 0.49
6.30% GOI 2023 (MD 09/04/2023) 8.20% GOI 0il (MD 12/02/2024) 8.40% 0il Mkt Co GOI Bond 2026 (MD 29/03/2026) 7.63% GOI 2059 (MD 17/06/2059) 7.59% GOI 2029 (MD 20/03/2029) 7.95% GOI Fertilizers Co SPL Bonds (MD 18/02/2026) 8.23% FCI GOI Bond 2027 (MD 12/02/2027) 0% Strips GOI 2061 (MD 22/02/2028) 8.00% 0il Mkt Co GOI Bond 2026 6.90% 0il Mkt Co GOI Bond 2026 (MD 04/02/2026) 6.01% GOI 2028 (MD 25/03/2028) Corporate Debt 7.44% NTPC Ltd NCD (MD 25/08/2032) 6.69% NTPC Ltd NCD (MD 13/09/2031) 5.27% NABARD NCD Sr 22B (MD 23/07/2024) 7.30% Power Grid Corporation NCD (MD 19/06/2027) 8.90% Sbi 10 Year Basel 3 Compliant Tier 2 SR 1(02/11/28) 5.75% Sundaram Finance Ltd. NCD (MD 07/05/2024) 5.33% NABARD NCD SR 22I (MD 31/01/2025) 8.30% Rec Limited NCD 2029 (MD 25/06/2029) 8.30% Rural Electrification CrpItd NCD GOI 5-VIII MD 25/03/202 7.00% India Infradebt Ltd NCD (MD 12/11/2025) 9.05% Reliance Industries Ltd NCD (MD 17/10/2028) 7.50% Apollo Tyres Limited Maturity 20Th Oct 2023 9.39% Power Finance Corporation Ltd NCD (MD 27/08/2029)	0.01 0.01 0.01 0.02 0.002 0.002 0.001 0.001 0.000 <b>32.51</b> 1.62 1.54 1.44 1.21 0.87 0.80 0.80 0.78 0.68 0.68 0.64 0.59 0.59 0.49 0.46
6.30% GOI 2023 (MD 09/04/2023) 8.20% GOI 0il (MD 12/02/2024) 8.40% 0il Mkt Co GOI Bond 2026 (MD 29/03/2026) 7.63% GOI 2059 (MD 17/06/2059) 7.59% GOI 2029 (MD 20/03/2029) 7.95% GOI Fertilizers Co SPL Bonds (MD 18/02/2026) 8.23% FCI GOI Bond 2027 (MD 12/02/2027) 0% Strips GOI 2061(MD 22/02/2028) 8.00% 0il Mkt Co GOI Bond 2026 6.90% 0il Mkt Co GOI Bond 2026 (MD 04/02/2026) 6.01% GOI 2028 (MD 25/03/2028) Corporate Debt 7.44% NTPC Ltd NCD (MD 13/09/2031) 5.27% NABARD NCD Sr 22B (MD 23/07/2024) 7.30% Power Grid Corporation NCD (MD 19/06/2027) 8.90% Sbi 10 Year Basel 3 Compliant Tier 2 SR 1(02/11/28) 5.75% Sundaram Finance Ltd. NCD (MD 07/05/2024) 5.33% NABARD NCD Sr 221 (MD 22/02/2024) 5.33% NABARD NCD SR 211 (MD 22/02/2024) 5.33% NABARD NCD SR 222 (MD 31/01/2025) 8.30% Rural Electrification CrpItd NCD Gol S-VIII MD 25/03/202 7.00% India Infradebt Ltd NCD (MD 12/11/2025) 9.05% Reliance Industries Ltd NCD (MD 17/10/2028) 7.50% Apollo Tyres Limited Maturity 20Th Oct 2023 9.39% Power Finance Corporation Ltd NCD (MD 27/08/2029) 9.05 HDFC Ltd. NCD Series U-001 (MD 16/10/2028)	0.01 0.01 0.01 0.02 0.002 0.002 0.001 0.000 <b>32.51</b> 1.62 1.54 1.44 1.21 0.87 0.80 0.78 0.80 0.78 0.68 0.64 0.59 0.59 0.49 0.46 0.44
6.30% GOI 2023 (MD 09/04/2023) 8.20% GOI 0il (MD 12/02/2024) 8.40% 0il Mkt Co GOI Bond 2026 (MD 29/03/2026) 7.63% GOI 2029 (MD 17/06/2059) 7.59% GOI 2029 (MD 20/03/2029) 7.95% GOI Fertilizers Co SPL Bonds (MD 18/02/2026) 8.23% FCI GOI Bond 2027 (MD 12/02/2027) 0% Strips GOI 2061 (MD 22/02/2028) 8.00% 0il Mkt Co GOI Bond 2026 6.90% 0il Mkt Co GOI Bond 2026 (MD 04/02/2026) 6.01% GOI 2028 (MD 25/03/2028) Corporate Debt 7.44% NTPC Ltd NCD (MD 25/08/2032) 6.69% NTPC Ltd NCD (MD 13/09/2031) 5.27% NABARD NCD Sr 22B (MD 23/07/2024) 7.30% Power Grid Corporation NCD (MD 19/06/2027) 8.90% Sbi 10 Year Basel 3 Compliant Tier 2 SR 1(02/11/28) 5.75% Sundaram Finance Ltd. NCD (MD 07/05/2024) 5.33% NABARD NCD SR 221H (MD 22/02/2024) 5.33% NABARD NCD SR 221C (MD 31/01/2025) 8.30% Rural Electrification CrpItd NCD GOI 5-VIII MD 25/03/202 7.00% India Infradebt Ltd NCD (MD 12/11/2025) 9.05% Reliance Industries Ltd NCD (MD 17/10/2028) 7.50% Apollo Tyres Limited Maturity 20Th Oct 2023 9.39% Power Finance Corporation Ltd NCD (MD 27/08/2029)	0.01 0.01 0.01 0.01 0.002 0.002 0.002 0.001 0.000 <b>32.51</b> 1.62 1.54 1.44 1.21 0.87 0.80 0.88 0.68 0.68 0.68 0.64 0.59 0.59 0.49 0.44 0.43
6.30% GOI 2023 (MD 09/04/2023) 8.20% GOI 0il (MD 12/02/2024) 8.40% Oil Mkt Co GOI Bond 2026 (MD 29/03/2026) 7.63% GOI 2029 (MD 17/06/2059) 7.59% GOI 2029 (MD 20/03/2029) 7.95% GOI Fertilizers Co SPL Bonds (MD 18/02/2026) 8.23% FCI GOI Bond 2027 (MD 12/02/2027) 0% Strips GOI 2061 (MD 22/02/2028) 8.00% 0il Mkt Co GOI Bond 2026 6.90% 0il Mkt Co GOI Bond 2026 (MD 04/02/2026) 6.01% GOI 2028 (MD 25/03/2028) Corporate Debt 7.44% NTPC Ltd NCD (MD 25/08/2032) 6.69% NTPC Ltd NCD (MD 25/08/2032) 6.69% NTPC Ltd NCD (MD 25/08/2032) 6.69% NTPC Ltd NCD Sr 22B (MD 23/07/2024) 7.30% Power Grid Corporation NCD (MD 19/06/2027) 8.90% Sbi 10 Year Basel 3 Compliant Tier 2 SR 1(02/11/28) 5.75% NABARD NCD SR 22H (MD 22/02/2024) 5.23% NABARD NCD SR 22H (MD 22/02/2024) 5.39% Ret Limited NCD CMD 17/10/2028) 7.50% Apollo Tyres Limited Maturity 20Th Oct 2023 9.39% Power Finance Corporation Ltd NCD (MD 27/08/2029) 9.05 HDFC Ltd. NCD Series U-001 (MD 16/10/2028) 8.45% IRFC NCD (MD 04/12/2028) 8.45% IRFC NCD (MD 04/12/2028	0.01 0.01 0.01 0.01 0.002 0.002 0.002 0.001 0.001 0.001 0.000 <b>32.51</b> 1.62 1.54 1.44 1.21 0.87 0.88 0.88 0.68 0.68 0.68 0.68 0.68 0.64 0.59 0.59 0.46 0.44 0.43 0.42
6.30% GOI 2023 (MD 09/04/2023) 8.20% GOI 0il (MD 12/02/2024) 8.40% 0il Mkt Co GOI Bond 2026 (MD 29/03/2026) 7.63% GOI 2029 (MD 17/06/2059) 7.59% GOI 2029 (MD 20/03/2029) 7.95% GOI Fertilizers Co SPL Bonds (MD 18/02/2026) 8.23% FCI GOI Bond 2027 (MD 12/02/2027) 0% Strips GOI 2061 (MD 22/02/2028) 8.00% 0il Mkt Co GOI Bond 2026 6.90% 0il Mkt Co GOI Bond 2026 (MD 04/02/2026) 6.01% GOI 2028 (MD 25/03/2028) <b>Corporate Debt</b> 7.44% NTPC Ltd NCD (MD 25/08/2032) 6.69% NTPC Ltd NCD (MD 13/09/2031) 5.27% NABARD NCD Sr 22B (MD 23/07/2024) 7.30% Power Grid Corporation NCD (MD 19/06/2027) 8.90% Sbi 10 Year Basel 3 Compliant Tier 2 SR 1(02/11/28) 5.75% Sundaram Finance Ltd. NCD (MD 07/05/2024) 5.23% NABARD NCD SR 21H (MD 22/02/2024) 5.23% NABARD NCD SR 220 (MD 13/01/2025) 8.30% Rural Electrification Crpitd NCD GOI S-VIII MD 25/03/202 7.00% India Infradebt Ltd NCD (MD 12/11/2028) 7.50% Apollo Tyres Limited Maturity 20Th Oct 2023 9.39% Power Finance Corporation Ltd NCD (MD 27/08/2029) 9.05 HDFC Ltd. NCD Series U-001 (MD 16/10/2028) 8.45% IRFC NCD (MD 04/12/2028) 8.45% IRFC NCD (MD 04/12/2028)	0.01 0.01 0.01 0.01 0.002 0.002 0.002 0.001 0.001 0.001 0.000 <b>32.51</b> 1.62 1.54 1.44 1.21 0.87 0.80 0.87 0.80 0.88 0.68 0.68 0.68 0.68 0.68 0.68
6.30% GOI 2023 (MD 09/04/2023) 8.20% GOI 0il (MD 12/02/2024) 8.40% Oil Mkt Co GOI Bond 2026 (MD 29/03/2026) 7.63% GOI 2029 (MD 17/06/2059) 7.59% GOI Pertilizers Co SPL Bonds (MD 18/02/2026) 8.23% FCI GOI Bond 2027 (MD 12/02/2027) 0% Strips GOI 2061 (MD 22/02/2028) 8.00% 0il Mkt Co GOI Bond 2026 6.90% 0il Mkt Co GOI Bond 2026 (MD 04/02/2026) 6.01% GOI 2028 (MD 25/03/2028) <b>Corporate Debt</b> 7.44% NTPC Ltd NCD (MD 25/08/2032) 6.69% NTPC Ltd NCD (MD 25/08/2032) 6.69% NTPC Ltd NCD (MD 25/08/2032) 6.69% NTPC Ltd NCD (MD 13/09/2031) 5.27% NABARD NCD Sr 22B (MD 23/07/2024) 7.30% Power Grid Corporation NCD (MD 19/06/2027) 8.90% Sbi 10 Year Basel 3 Compliant Tier 2 SR 1(02/11/28) 5.75% Sundaram Finance Ltd. NCD (MD 07/05/2024) 5.23% NABARD NCD SR 21H (MD 22/02/2024) 5.23% NABARD NCD SR 22C (MD 31/01/2025) 8.30% Retc Limited NCD 2029 (MD 25/06/2029) 8.30% Rural Electrification CrpItd NCD GOI S-VIII MD 25/03/202 7.00% India Infradet Ltd NCD (MD 17/10/2028) 7.50% Apollo Tyres Limited Maturity 20Th Oct 2023 9.39% Power Finance Corporation Ltd NCD (MD 27/08/2029) 9.05 HDFC Ltd. NCD Series U-001 (MD 16/10/2028) 8.45% IRFC NCD (MD 04/12/2028) 8.45% IRFC NCD (MD 04/12/2028) 8.45% IRFC NCD (MD 04/12/2028) 8.45% IRFC NCD (MD 04/12/2028)	0.01 0.01 0.01 0.01 0.002 0.002 0.002 0.001 0.001 0.001 0.000 <b>32.51</b> 1.62 1.54 1.44 1.21 0.87 0.88 0.88 0.68 0.68 0.68 0.68 0.68 0.64 0.59 0.59 0.46 0.44 0.43 0.42

## Figures in percentage (%)

8.03% Power Finance Corporation Ltd NCD	
(MD 02/05/2026) (Put	0.41
8.15% Tata Steel Ltd NCD (MD 01/10/2026)	0.41
6.45% Cholamandalam Invt And Fin Co Ltd NCD (MD 23/02/2024)	0.40
5.65% Bajaj Finance Limited NCD (MD 10/05/2024)	0.40
5.67% Balkrishna Industries Limited (MD 27/04/2025)	0.39
6.92% IRFC NCD (MD 31/08/2031)	0.39
6.44% HDFC Bank Ltd. Infra Bond NCD (MD 27/09/2028) 6.80% Sbi 15 Year Basel 3 Tier 2 [Call 21/8/30]	0.39
(21/08/2035)	0.38
8.30% Cholamandalam Invt And Fin Co Ltd NCD (MD 12/12/2025)	0.36
8.63% L And T Infra Debt Fund Ltd NCD (MD 07/01/2026) Series	0.34
8.57% Rural Electrification Corpn. Ltd. NCD (MD 21/12/2024)	0.33
7.75% LIC Housing Finance Ltd NCD (MD 23/11/2027) Tr 353	0.33
10.70% IRFC NCD (MD 11/09/2023)	0.30
8.25% Indian Railway Fin Corp NCD (MD 28/02/2024)	0.26
7.33% LIC Housing Finance Ltd NCD (MD 12/02/2025) 9.25% Reliance Jio Infocomm Limited NCD	0.26
(MD 16/06/2024)	0.25
8.48% Power Finance Corpn. Ltd. NCD (09/12/2024) Series 124 8.0004 Hindustan Potroloum Corp. Ltd NCD	0.25
8.00% Hindustan Petroleum Corp Ltd NCD (MD 25/04/2024)	0.25
7.80% Can Fin Homes Ltd. NCD MD (24/11/2025)	0.24
7.38% Cholamandalam Invt And Fin Co Ltd NCD (MD 31/07/2024)	0.24
7.05% Embassy-Reit NCD MD (18/10/2026) [Call-18/04/26]	0.24
6.70% Can Fin Homes Ltd. NCD MD (25/02/2025)	0.24
8.25%Rural Electrification Co.Ltd GOI Serviced (MD 26/03/2030	0.24
7.15% Bajaj Finance Limited NCD (MD 02/12/2031)	0.24
6.90% The Ramco Cements Ltd NCD Series H (MD 24/03/2027)	0.24
10.90% AU Small Finance Bank Limited NCD (MD 30/05/2025)	0.21
8.85% Axis Bank NCD (MD 05/12/2024) 8.93% Power Grid Corporation Of India Ltd NCD	0.20
(MD 20/10/2025 7.58% Godrej Industries Ltd. NCD MD (28/09/28)	0.19
(Step Up	0.19
8.80% LIC Housing Finance Ltd NCD (MD 25/01/2029) 8.12% Export Import Bank Of India NCD (MD 25/04/2031)	0.17
Sr-T02	0.17
8.70% Power Grid Corporation NCD (MD 15/07/2028) [C]	0.17
8.50% NHPC Ltd NCD SR-T STRRP K (MD 14/07/2029) 8.50% NHPC Ltd NCD SR-T STRRP J (MD 14/07/2028)	0.17
8.51% NABARD NCD (MD 19/12/2033) Series Ltif 3C	0.17
8.14% Nuclear Power Corpn Of India Ltd	0.17
(MD 25/03/2026) SR-X 8.32% Power Grid Corporation Of India Ltd NCD	0.17
(MD 23/12/2025 8.23% Rural Electrification Corpn. Ltd. NCD	0 17
· · · · · · · · · · · · · · · · · · ·	0.17
(MD 23/01/2025)	0.17
(MD 23/01/2025) 7.86% LIC Housing Finance Ltd. NCD (MD 17/05/2027)	0.10
(MD 23/01/2025) 7.86% LIC Housing Finance Ltd. NCD (MD 17/05/2027) 6.8975% LIC Housing Finance Ltd NCD (MD 16/11/2023)	0.16
(MD 23/01/2025) 7.86% LIC Housing Finance Ltd. NCD (MD 17/05/2027) 6.8975% LIC Housing Finance Ltd NCD (MD 16/11/2023) 7.20% Power Grid Corporation NCD (MD 09/08/2027) 6.80% Embassy-Reit NCD MD (07/09/2026)	
(MD 23/01/2025) 7.86% LIC Housing Finance Ltd. NCD (MD 17/05/2027) 6.8975% LIC Housing Finance Ltd NCD (MD 16/11/2023) 7.20% Power Grid Corporation NCD (MD 09/08/2027) 6.80% Embassy-Reit NCD MD (07/09/2026) [Call-07/03/26] 5.08% HDB Financial Services Ltd NCD (MD 28/11/2023)	0.16
(MD 23/01/2025) 7.86% LIC Housing Finance Ltd. NCD (MD 17/05/2027) 6.8975% LIC Housing Finance Ltd NCD (MD 16/11/2023) 7.20% Power Grid Corporation NCD (MD 09/08/2027) 6.80% Embassy-Reit NCD MD (07/09/2026) [Call-07/03/26] 5.08% HDB Financial Services Ltd NCD (MD 28/11/2023) SR-160 7.44% Power Finance Corpn. Ltd. NCD (MD 11/06/2027)	0.16 0.16 0.16 0.16
(MD 23/01/2025) 7.86% LIC Housing Finance Ltd. NCD (MD 17/05/2027) 6.8975% LIC Housing Finance Ltd NCD (MD 16/11/2023) 7.20% Power Grid Corporation NCD (MD 09/08/2027) 6.80% Embassy-Reit NCD MD (07/09/2026) [Call-07/03/26] 5.08% HDB Financial Services Ltd NCD (MD 28/11/2023) SR-160 7.44% Power Finance Corpn. Ltd. NCD (MD 11/06/2027) 8.02% BPCL Ltd NCD (MD 11/03/2024)	0.16 0.16 0.16 0.16 0.16
(MD 23/01/2025) 7.86% LIC Housing Finance Ltd. NCD (MD 17/05/2027) 6.8975% LIC Housing Finance Ltd NCD (MD 16/11/2023) 7.20% Power Grid Corporation NCD (MD 09/08/2027) 6.80% Embassy-Reit NCD MD (07/09/2026) [Call-07/03/26] 5.08% HDB Financial Services Ltd NCD (MD 28/11/2023) SR-160 7.44% Power Finance Corpn. Ltd. NCD (MD 11/06/2027) 8.02% BPCL Ltd NCD (MD 11/03/2024) 7.79% Power Finance Corpn. Ltd. NCD (MD 22/07/2030)	0.16 0.16 0.16 0.16 0.16 0.15
(MD 23/01/2025) 7.86% LIC Housing Finance Ltd. NCD (MD 17/05/2027) 6.8975% LIC Housing Finance Ltd NCD (MD 16/11/2023) 7.20% Power Grid Corporation NCD (MD 09/08/2027) 6.80% Embassy-Reit NCD MD (07/09/2026) [Call-07/03/26] 5.08% HDB Financial Services Ltd NCD (MD 28/11/2023) SR-160 7.44% Power Finance Corpn. Ltd. NCD (MD 11/06/2027) 8.02% BPCL Ltd NCD (MD 11/03/2024) 7.79% Power Finance Corpn. Ltd. NCD (MD 22/07/2030) 8.30% Rural Electrification Corpn. Ltd. NCD (MD 10/04/2025)	0.16 0.16 0.16 0.16 0.16 0.15 0.15
(MD 23/01/2025) 7.86% LIC Housing Finance Ltd. NCD (MD 17/05/2027) 6.8975% LIC Housing Finance Ltd NCD (MD 16/11/2023) 7.20% Power Grid Corporation NCD (MD 09/08/2027) 6.80% Embassy-Reit NCD MD (07/09/2026) [Call-07/03/26] 5.08% HDB Financial Services Ltd NCD (MD 28/11/2023) SR-160 7.44% Power Finance Corpn. Ltd. NCD (MD 11/06/2027) 8.02% BPCL Ltd NCD (MD 11/03/2024) 7.79% Power Finance Corpn. Ltd. NCD (MD 22/07/2030) 8.30% Rural Electrification Corpn. Ltd. NCD (MD 10/04/2025) 8.55% HDFC Ltd NCD (MD 27/03/2029)	0.16 0.16 0.16 0.16 0.16 0.15 0.14 0.13
(MD 23/01/2025) 7.86% LIC Housing Finance Ltd. NCD (MD 17/05/2027) 6.8975% LIC Housing Finance Ltd NCD (MD 16/11/2023) 7.20% Power Grid Corporation NCD (MD 09/08/2027) 6.80% Embassy-Reit NCD MD (07/09/2026) [Call-07/03/26] 5.08% HDB Financial Services Ltd NCD (MD 28/11/2023) SR-160 7.44% Power Finance Corpn. Ltd. NCD (MD 11/06/2027) 8.02% BPCL Ltd NCD (MD 11/03/2024) 7.79% Power Finance Corpn. Ltd. NCD (MD 22/07/2030) 8.30% Rural Electrification Corpn. Ltd. NCD (MD 10/04/2025) 8.15% HDFC Ltd NCD (MD 27/03/2029) 8.14% Nuclear Power Corpn 0f India Ltd (MD 25/03/2027) SR-XX	0.16 0.16 0.16 0.16 0.16 0.15 0.14 0.13 0.13
(MD 23/01/2025) 7.86% LIC Housing Finance Ltd. NCD (MD 17/05/2027) 6.8975% LIC Housing Finance Ltd NCD (MD 16/11/2023) 7.20% Power Grid Corporation NCD (MD 09/08/2027) 6.80% Embassy-Reit NCD MD (07/09/2026) [Call-07/03/26] 5.08% HDB Financial Services Ltd NCD (MD 28/11/2023) SR-160 7.44% Power Finance Corpn. Ltd. NCD (MD 11/06/2027) 8.02% BPCL Ltd NCD (MD 11/03/2024) 7.79% Power Finance Corpn. Ltd. NCD (MD 22/07/2030) 8.30% Rural Electrification Corpn. Ltd. NCD (MD 10/04/2025) 8.55% HDFC Ltd NCD (MD 27/03/2029) 8.14% Nuclear Power Corpn Of India Ltd (MD 25/03/2027) SR-XX 8.13% Power Grid Corporation NCD (MD 25/04/2026) [6]	0.16 0.16 0.16 0.16 0.15 0.15 0.14 0.13 0.13 0.12
(MD 23/01/2025)           7.86% LIC Housing Finance Ltd. NCD (MD 17/05/2027)           6.8975% LIC Housing Finance Ltd NCD (MD 16/11/2023)           7.20% Power Grid Corporation NCD (MD 09/08/2027)           6.80% Embassy-Reit NCD MD (07/09/2026)           [Call-07/03/26]           5.08% HDB Financial Services Ltd NCD (MD 28/11/2023)           SR-160           7.44% Power Finance Corpn. Ltd. NCD (MD 11/06/2027)           8.02% BPCL Ltd NCD (MD 11/03/2024)           7.79% Power Finance Corpn. Ltd. NCD (MD 22/07/2030)           8.30% Rural Electrification Corpn. Ltd. NCD (MD 22/07/2030)           8.30% Rural Electrification Corpn. Ltd. NCD (MD 10/04/2025)           8.13% Nuclear Power Corpn Of India Ltd           (MD 25/03/2027) SR-XX           8.13% Power Grid Corporation NCD (MD 25/04/2026) [6]           8.13% Power Grid Corporation NCD (MD 25/04/2025) [F]	0.16 0.16 0.16 0.16 0.15 0.14 0.13 0.12 0.12
(MD 23/01/2025) 7.86% LIC Housing Finance Ltd. NCD (MD 17/05/2027) 6.8975% LIC Housing Finance Ltd NCD (MD 16/11/2023) 7.20% Power Grid Corporation NCD (MD 09/08/2027) 6.80% Embassy-Reit NCD MD (07/09/2026) [Call-07/03/26] 5.08% HDB Financial Services Ltd NCD (MD 28/11/2023) SR-160 7.44% Power Finance Corpn. Ltd. NCD (MD 11/06/2027) 8.09% BPCL Ltd NCD (MD 11/03/2024) 7.79% Power Finance Corpn. Ltd. NCD (MD 22/07/2030) 8.30% Rural Electrification Corpn. Ltd. NCD (MD 10/04/2025) 8.55% HDFC Ltd NCD (MD 27/03/2029) 8.14% Nuclear Power Corpn 0f India Ltd (MD 25/03/2027) SR-XX 8.13% Power Grid Corporation NCD (MD 25/04/2026) [G] 8.13% Power Grid Corporation NCD (MD 25/04/2024) [E] 7.85% LIC Housing Finance Ltd NCD (MD 18/08/2032)	0.16 0.16 0.16 0.16 0.15 0.15 0.14 0.13 0.13 0.12
(MD 23/01/2025) 7.86% LIC Housing Finance Ltd. NCD (MD 17/05/2027) 6.8975% LIC Housing Finance Ltd NCD (MD 16/11/2023) 7.20% Power Grid Corporation NCD (MD 09/08/2027) 6.80% Embassy-Reit NCD MD (07/09/2026) [Call-07/03/26] 5.08% HDB Financial Services Ltd NCD (MD 28/11/2023) SR-160 7.44% Power Finance Corpn. Ltd. NCD (MD 11/06/2027) 8.02% BPCL Ltd NCD (MD 11/03/2024) 7.79% Power Finance Corpn. Ltd. NCD (MD 22/07/2030) 8.30% Rural Electrification Corpn. Ltd. NCD (MD 10/04/2025) 8.55% HDFC Ltd NCD (MD 27/03/2029) 8.13% Power Grid Corporation NCD (MD 25/04/2026) [F] 8.13% Power Grid Corporation NCD (MD 25/04/2026) [F] 8.13% Power Grid Corporation NCD (MD 25/04/2024) [E] 7.85% LIC Housing Finance Ltd NCD (MD 18/08/2032) 6.90% Rural Electrification Corpn.Ltd.NCD	0.16 0.16 0.16 0.16 0.15 0.14 0.13 0.13 0.12 0.12 0.12
(MD 23/01/2025) 7.86% LIC Housing Finance Ltd. NCD (MD 17/05/2027) 6.8975% LIC Housing Finance Ltd NCD (MD 16/11/2023) 7.20% Power Grid Corporation NCD (MD 09/08/2027) 6.80% Embassy-Reit NCD MD (07/09/2026) [Call-07/03/26] 5.08% HDB Financial Services Ltd NCD (MD 28/11/2023) SR-160 7.44% Power Finance Corpn. Ltd. NCD (MD 11/06/2027) 8.09% BPCL Ltd NCD (MD 11/03/2024) 7.79% Power Finance Corpn. Ltd. NCD (MD 22/07/2030) 8.30% Rural Electrification Corpn. Ltd. NCD (MD 10/04/2025) 8.55% HDFC Ltd NCD (MD 27/03/2029) 8.14% Nuclear Power Corpn 0f India Ltd (MD 25/03/2027) SR-XX 8.13% Power Grid Corporation NCD (MD 25/04/2026) [G] 8.13% Power Grid Corporation NCD (MD 25/04/2024) [E] 7.85% LIC Housing Finance Ltd NCD (MD 18/08/2032)	0.16 0.16 0.16 0.15 0.14 0.13 0.13 0.12 0.12 0.12 0.12
(MD 23/01/2025) 7.86% LIC Housing Finance Ltd. NCD (MD 17/05/2027) 6.8975% LIC Housing Finance Ltd NCD (MD 16/11/2023) 7.20% Power Grid Corporation NCD (MD 09/08/2027) 6.80% Embassy-Reit NCD MD (07/09/2026) [Call-07/03/26] 5.08% HDB Financial Services Ltd NCD (MD 28/11/2023) SR-160 7.44% Power Finance Corpn. Ltd. NCD (MD 11/06/2027) 8.02% BPCL Ltd NCD (MD 11/03/2024) 7.79% Power Finance Corpn. Ltd. NCD (MD 22/07/2030) 8.30% Rural Electrification Corpn. Ltd. NCD (MD 10/04/2025) 8.15% HDFC Ltd NCD (MD 27/03/2029) 8.14% Nuclear Power Corpn Of India Ltd (MD 25/03/2027) SR-XX 8.13% Power Grid Corporation NCD (MD 25/04/2026) [G] 8.13% Power Grid Corporation NCD (MD 25/04/2026) [F] 8.13% Power Grid Corporation NCD (MD 25/04/2026) [E] 7.85% LIC Housing Finance Ltd NCD (MD 18/08/2032) 6.90% Rural Electrification Corpn.Ltd.NCD (MD 31/01/2031)204A	0.16 0.16 0.16 0.16 0.16 0.15 0.14 0.13 0.13 0.12 0.12 0.12 0.12 0.12

Aditya Birla Sun Life Insurance Company Limited | adityabirlasunlifeinsurance.com

37

9.75% Cholamandalam Invt And Fin Co Ltd NCD	0.09
(MD 23/08/2028)	
8.85% Power Finance Corpn. Ltd. NCD (MD 25/05/2029)	0.09
9.50% Gruh Finance Ltd NCD (MD 30/10/28) F 016	0.09
8.67% Power Finance Corporation Ltd NCD Bs-	0.09
179(MD18/11/2028) 9.25% Power Grid Corporation Ltd NCD (MD 09/03/2027)	0.09
8.54% NHPC Ltd NCD (MD 26/11/2029) (SR S2)	0.09
8.54% NHPC Ltd NCD (MD 26/11/2028) (SR S2)	0.09
8.37% Rural Electrification Corpn. Ltd. NCD	0.09
(MD 07/12/2028) 8.55% Rural Electrification Corpn.Ltd.NCD	0.00
(MD 09/08/2028)	0.09
8.40% IRFC NCD (MD 08/01/2029)	0.08
8.54% NHPC Ltd NCD (MD 26/11/2027) (SR S2)	0.08
8.35% IRFC NCD (MD 13/03/2029)	0.08
8.65% India Infradebt Ltd NCD (MD 21/03/2026) Series li	0.08
8.40% Nuclear Power Corp Of India Ltd (B) (MD 28/11/2026) SE	0.08
8.54% NHPC Ltd NCD (MD 26/11/2026) (SR S2)	0.08
8.15% Power Grid Corporation NCD (MD 09/03/2030).	0.08
9.70% HDB Fin.Ser.Ltd NCD T-Ii S-2014I/1/7 Sub	0.08
(MD 20/06/2024)	
9.34% HDFC Ltd. NCD MD (28/08/2024) 8.50% NHPC Ltd NCD SR-T STRRP H (MD 14/07/2026)	0.08
8.54% NHPC Ltd NCD (MD 26/11/2025) (SR S2)	0.08
9.30% India Infradebt Ltd NCD (MD 19/06/2024) Series I	0.08
8.54% NHPC Ltd NCD (MD 26/11/2024) (SR S2)	0.08
8.49% NHPC Ltd NCD (MD 26/11/2024) (SR S1)	0.08
8.60% Power Finance Corporation Ltd NCD	0.08
(MD 07/08/2024) 7.93% Power Grid Corporation NCD (MD 20/05/2027) [K]	0.08
8.15% Power Grid Corporation NCD (MD 22/03/2027) [N]	0.08
9.20% Cholamandalam Invt And Fin Co Ltd NCD (MD	
09/11/2023)	0.08
7.93% Power Grid Corporation NCD (MD 20/05/2026) [J]	0.08
7.93% Power Grid Corporation NCD (MD 20/05/2025) [I]	0.08
8.54% NHPC Ltd NCD (MD 26/11/2023) (SR S2) 8.49% NHPC Ltd NCD (MD 26/11/2023) (SR S1)	0.08
7.68% Power Finance Corporation Ltd (MD 15/07/2030)	
Sr 201	0.08
7.93% Power Grid Corporation NCD (MD 20/05/2024) [H]	0.08
8.54% Nuclear Power Corporation Of India Limited (MD 15/03/2	0.08
7.93% Power Grid Corporation NCD (MD 20/05/2023) [G]	0.08
8.85% NHPC Ltd NCD (MD 11/02/2023) (Sr R2)	0.08
7.60% Axis Bank Ltd NCD (MD 20/10/2023)	0.08
7.60% ICICI Bank Ltd NCD (MD 07/10/2023)	0.08
7.25% Nuclear Power Corpn Of India Ltd	0.08
(MD 15/12/2027) SR-X 7.25% Nuclear Power Corpn Of India Ltd	
(MD 15/12/2028) SR-X	0.08
7.41% Power Finance Corpn. Ltd. NCD (MD 25/02/2030)	0.08
7.25% Nuclear Power Corpn Of India Ltd (MD	0.08
15/12/2029) SR-X 7.25% Nuclear Power Corpn Of India Ltd	
(MD 15/12/2030) SR-X	0.08
7.25% Nuclear Power Corpn Of India Ltd	0.08
(MD 15/12/2031) SR-X 7.25% HDFC Ltd NCD (MD 17/06/2030)	0.08
7.40% HDFC Ltd NCD (MD 28/02/2030)	0.08
8.32% Power Grid Corporation Of India Ltd NCD	
(MD 23/12/2030/)	0.08
	0.07
7.93% Power Grid Corporation NCD (MD 20/05/2028) [L]	
8.50% LIC Housing Finance Ltd. NCD (MD 24/02/2025)	0.07
8.50% LIC Housing Finance Ltd. NCD (MD 24/02/2025) Put Optio	
8.50% LIC Housing Finance Ltd. NCD (MD 24/02/2025) Put Optio 7.53% Ultratech Cement Ltd NCD (MD 21/08/2026)	0.07
8.50% LIC Housing Finance Ltd. NCD (MD 24/02/2025)           Put Optio           7.53% Ultratech Cement Ltd NCD (MD 21/08/2026)           8.94% Power Finance Corporation Ltd (MD 25/03/2028)	
8.50% LIC Housing Finance Ltd. NCD (MD 24/02/2025)         Put Optio         7.53% Ultratech Cement Ltd NCD (MD 21/08/2026)         8.94% Power Finance Corporation Ltd (MD 25/03/2028)         8.45% Bajaj Finance Limited Sub Tier li NCD	0.07
<ul> <li>8.50% LIC Housing Finance Ltd. NCD (MD 24/02/2025)</li> <li>Put Optio</li> <li>7.53% Ultratech Cement Ltd NCD (MD 21/08/2026)</li> <li>8.94% Power Finance Corporation Ltd (MD 25/03/2028)</li> <li>8.45% Bajaj Finance Limited Sub Tier li NCD (MD 29/09/2026)</li> </ul>	0.07 0.06 0.05
<ul> <li>8.50% LIC Housing Finance Ltd. NCD (MD 24/02/2025)</li> <li>Put Optio</li> <li>7.53% Ultratech Cement Ltd NCD (MD 21/08/2026)</li> <li>8.94% Power Finance Corporation Ltd (MD 25/03/2028)</li> <li>8.45% Bajaj Finance Limited Sub Tier li NCD (MD 29/09/2026)</li> <li>7.75% Power Finance Corpn. Ltd. NCD (MD 11/06/2030)</li> </ul>	0.07 0.06 0.05 0.05
8.50% LIC Housing Finance Ltd. NCD (MD 24/02/2025)           Put Optio           7.53% Ultratech Cement Ltd NCD (MD 21/08/2026)           8.94% Power Finance Corporation Ltd (MD 25/03/2028)           8.45% Bajaj Finance Limited Sub Tier li NCD (MD 29/09/2026)           7.75% Power Finance Corpn. Ltd. NCD (MD 11/06/2030)           7.99% LIC Housing Finance Ltd.NCD (MD 12/07/2029) [Put120721]	0.07 0.06 0.05
8.50% LIC Housing Finance Ltd. NCD (MD 24/02/2025)         Put Optio         7.53% Ultratech Cement Ltd NCD (MD 21/08/2026)         8.94% Power Finance Corporation Ltd (MD 25/03/2028)         8.45% Bajaj Finance Limited Sub Tier li NCD (MD 29/09/2026)         7.75% Power Finance Corpn. Ltd. NCD (MD 11/06/2030)         7.99% LIC Housing Finance Ltd.NCD (MD 12/07/2029)         [Put120721]         8.40% Nuclear Power Corp Of India Ltd (E)	0.07 0.06 0.05 0.05
<ul> <li>8.50% LIC Housing Finance Ltd. NCD (MD 24/02/2025) Put Optio</li> <li>7.53% Ultratech Cement Ltd NCD (MD 21/08/2026)</li> <li>8.94% Power Finance Corporation Ltd (MD 25/03/2028)</li> <li>8.45% Bajaj Finance Limited Sub Tier li NCD (MD 29/09/2026)</li> <li>7.75% Power Finance Corpn. Ltd. NCD (MD 11/06/2030)</li> <li>7.99% LIC Housing Finance Ltd.NCD (MD 12/07/2029) [Put120721]</li> <li>8.40% Nuclear Power Corp Of India Ltd (E) (MD 28/11/2029) SE</li> </ul>	0.07 0.06 0.05 0.05 0.05 0.05
8.50% LIC Housing Finance Ltd. NCD (MD 24/02/2025) Put Optio 7.53% Ultratech Cement Ltd NCD (MD 21/08/2026) 8.94% Power Finance Corporation Ltd (MD 25/03/2028) 8.45% Bajaj Finance Limited Sub Tier li NCD (MD 29/09/2026) 7.75% Power Finance Corpn. Ltd. NCD (MD 11/06/2030) 7.99% LIC Housing Finance Ltd.NCD (MD 12/07/2029) [Put120721] 8.40% Nuclear Power Corp 0f India Ltd (E) (MD 28/11/2029) SE 5.70% Kotak Mahindra Prime Ltd NCD (MD 19/07/2024)	0.07 0.06 0.05 0.05 0.05 0.05 0.05
<ul> <li>8.50% LIC Housing Finance Ltd. NCD (MD 24/02/2025) Put Optio</li> <li>7.53% Ultratech Cement Ltd NCD (MD 21/08/2026)</li> <li>8.94% Power Finance Corporation Ltd (MD 25/03/2028)</li> <li>8.45% Bajaj Finance Limited Sub Tier li NCD (MD 29/09/2026)</li> <li>7.75% Power Finance Corpn. Ltd. NCD (MD 11/06/2030)</li> <li>7.99% LIC Housing Finance Ltd.NCD (MD 12/07/2029) [Put120721]</li> <li>8.40% Nuclear Power Corp Of India Ltd (E) (MD 28/11/2029) SE</li> </ul>	0.07 0.06 0.05 0.05 0.05 0.05
8.50% LIC Housing Finance Ltd. NCD (MD 24/02/2025)           Put Optio           7.53% Ultratech Cement Ltd NCD (MD 21/08/2026)           8.94% Power Finance Corporation Ltd (MD 25/03/2028)           8.45% Bajaj Finance Limited Sub Tier Ii NCD (MD 29/09/2026)           7.75% Power Finance Corpn. Ltd. NCD (MD 11/06/2030)           7.99% LIC Housing Finance Ltd.NCD (MD 12/07/2029)           [Put120721]           8.40% Nuclear Power Corp Of India Ltd (E)           (MD 28/11/2029) SE           5.70% Kotak Mahindra Prime Ltd NCD (MD 19/07/2024)           8.50% NHPC Ltd NCD SR-T STRRP L (MD 14/07/2030)	0.07 0.06 0.05 0.05 0.05 0.05 0.05 0.05 0.04
8.50% LIC Housing Finance Ltd. NCD (MD 24/02/2025)           Put Optio           7.53% Ultratech Cement Ltd NCD (MD 21/08/2026)           8.94% Power Finance Corporation Ltd (MD 25/03/2028)           8.45% Bajaj Finance Limited Sub Tier Ii NCD (MD 29/09/2026)           7.75% Power Finance Corpn. Ltd. NCD (MD 11/06/2030)           7.99% LIC Housing Finance Ltd.NCD (MD 12/07/2029)           [Put120721]           8.40% Nuclear Power Corp 0f India Ltd (E)           (MD 28/11/2029) SE           5.70% Kotak Mahindra Prime Ltd NCD (MD 19/07/2024)           8.50% NHPC Ltd NCD SR-T STRRP L (MD 14/07/2030)           8.13% Power Grid Corporation NCD (MD 25/04/2031) [L]	0.07 0.06 0.05 0.05 0.05 0.05 0.05 0.05 0.04 0.04

8.13% Power Grid Corporation NCD (MD 25/04/2028) [I] 8.13% Power Grid Corporation NCD (MD 25/04/2027) [H]	0.04
	0.04
7.52% NHPC Ltd NCD SR-V2 STRRP E (MD 06/06/2027)	0.04
8.55% LIC Housing Finance Ltd. NCD (MD 14/08/2025)	0.03
7.85% Power Finance Corpn. Ltd. NCDpfc-Bs-177 (MD 03/04/2028)	0.03
7.34% Power Finance Corpn. Ltd. NCD (MD 29/09/2035)	0.03
8.93% Power Grid Corporation Of India Ltd NCD	0.03
(MD 20/10/2029) 8.93% Power Grid Corporation Of India Ltd NCD	
(MD 20/10/2028)	0.03
8.93% Power Grid Corporation Of India Ltd NCD	0.03
(MD 20/10/2027) 8.93% Power Grid Corporation Of India Ltd NCD	
(MD 20/10/2026)	0.03
8.93% Power Grid Corporation Of India Ltd NCD (MD 20/10/2024)	0.03
8.93% Power Grid Corporation Of India Ltd NCD	0.02
(MD 20/10/2023)	0.02
8.84% Power Finance Corporation Ltd NCD (MD 04/03/2023)	0.02
7.52% NHPC Ltd NCD SR-V2 STRRP A (MD 06/06/2023)	0.02
9.37% Power Finance Corporation Ltd NCD	0.02
(MD 19/08/2024) 9.24% LIC Housing Finance Ltd NCD (MD 30/09/2024)	0.02
8.98% Power Finance Corpn Ltd NCD (MD 08/10/24) Put	0.02
(08/10/1 7.70% DEC Limited NCD 2020 (MD 21/05/2020)	
7.79% REC Limited NCD 2030 (MD 21/05/2030)	0.02
7.20% Power Finance Corpn. Ltd. NCD (MD 10/08/2035)	0.02
7.13% LIC Housing Finance Ltd NCD (MD 28/11/2031)	0.01
7.92% ABFL NCD (MD 27/12/2027) 8.70% Power Finance Corporation Ltd. NCD	0.01
(MD 14/05/2025)	0.01
8.49% NTPC Ltd Bonus NCD Part Redemption	0.002
MD (25/03/2025) (FV) 8.00% HDFC Ltd. NCD Aa-009 MD (27/07/2032)	0.002
8.40% Power Grid Corporation NCD (MD 27/05/2023) [E]	0.002
5.50% Britannia Bonus NCD (MD 03/06/2024)	0.001
Equity	30.08
Reliance Industries Limited	2.72
HDFC Bank Limited ICICI Bank Limited	2.47
Infosys Limited	1.83
Housing Development Finance Corporation	1.53
Tata Consultancy Services Limited	1.12
ITC Limited Larsen And Toubro Limited	1.02 0.87
Kotak Mahindra Bank Limited	0.87
Axis Bank Limited	0.86
Hindustan Unilever Limited	0.79
State Bank Of India	0.78
Bharti Airtel Limited	0.73
Bharti Airtel Limited Bajaj Finance Limited	0.73 0.53
Bharti Airtel Limited Bajaj Finance Limited Mahindra And Mahindra Limited Asian Paints Limited HCL Technologies Limited	0.73 0.53 0.46 0.41 0.40
Bharti Airtel Limited Bajaj Finance Limited Mahindra And Mahindra Limited Asian Paints Limited HCL Technologies Limited Sun Pharmaceuticals Industries Limited	0.73 0.53 0.46 0.41 0.40 0.39
Bharti Airtel Limited Bajaj Finance Limited Mahindra And Mahindra Limited Asian Paints Limited HCL Technologies Limited Sun Pharmaceuticals Industries Limited Maruti Suzuki India Limited	0.73 0.53 0.46 0.41 0.40 0.39 0.39
Bharti Airtel Limited Bajaj Finance Limited Mahindra And Mahindra Limited Asian Paints Limited HCL Technologies Limited Sun Pharmaceuticals Industries Limited	0.73 0.53 0.46 0.41 0.40 0.39
Bharti Airtel Limited Bajaj Finance Limited Mahindra And Mahindra Limited Asian Paints Limited HCL Technologies Limited Sun Pharmaceuticals Industries Limited Maruti Suzuki India Limited Ultratech Cement Limited Tata Steel Limited Titan Company Limited	0.73 0.53 0.46 0.41 0.40 0.39 0.39 0.37
Bharti Airtel Limited Bajaj Finance Limited Mahindra And Mahindra Limited Asian Paints Limited HCL Technologies Limited Sun Pharmaceuticals Industries Limited Maruti Suzuki India Limited Ultratech Cement Limited Tata Steel Limited Titan Company Limited NTPC Limited	0.73 0.53 0.46 0.41 0.40 0.39 0.39 0.37 0.33 0.33 0.31
Bharti Airtel Limited Bajaj Finance Limited Mahindra And Mahindra Limited Asian Paints Limited HCL Technologies Limited Sun Pharmaceuticals Industries Limited Maruti Suzuki India Limited Ultratech Cement Limited Tata Steel Limited Titan Company Limited NTPC Limited Power Grid Corporation Of India Limited	0.73 0.53 0.46 0.41 0.39 0.39 0.37 0.33 0.33 0.31 0.29
Bharti Airtel Limited Bajaj Finance Limited Mahindra And Mahindra Limited Asian Paints Limited HCL Technologies Limited Sun Pharmaceuticals Industries Limited Maruti Suzuki India Limited Ultratech Cement Limited Tata Steel Limited Titan Company Limited NTPC Limited	0.73 0.53 0.46 0.41 0.40 0.39 0.39 0.37 0.33 0.33 0.31
Bharti Airtel Limited Bajaj Finance Limited Mahindra And Mahindra Limited Asian Paints Limited HCL Technologies Limited Sun Pharmaceuticals Industries Limited Maruti Suzuki India Limited Ultratech Cement Limited Tata Steel Limited Titan Company Limited NTPC Limited Power Grid Corporation Of India Limited Tata Motors Limited	0.73 0.53 0.46 0.41 0.39 0.39 0.37 0.33 0.33 0.33 0.31 0.29 0.27
Bharti Airtel Limited Bajaj Finance Limited Mahindra And Mahindra Limited Asian Paints Limited HCL Technologies Limited Sun Pharmaceuticals Industries Limited Maruti Suzuki India Limited Ultratech Cement Limited Tata Steel Limited Tata Steel Limited NTPC Limited Power Grid Corporation Of India Limited Tata Motors Limited Bajaj Finserv Limited Nestle India Limited Karur Vysya Bank Limited	0.73 0.53 0.46 0.41 0.39 0.39 0.37 0.33 0.33 0.33 0.31 0.29 0.27 0.27 0.27 0.25
Bharti Airtel Limited Bajaj Finance Limited Mahindra And Mahindra Limited Asian Paints Limited HCL Technologies Limited Sun Pharmaceuticals Industries Limited Maruti Suzuki India Limited Ultratech Cement Limited Tata Steel Limited Tata Steel Limited NTPC Limited Power Grid Corporation Of India Limited Tata Motors Limited Bajaj Finserv Limited Nestle India Limited Karur Vysya Bank Limited	0.73 0.53 0.46 0.41 0.39 0.39 0.37 0.33 0.33 0.33 0.31 0.29 0.27 0.27 0.27 0.25 0.24
Bharti Airtel Limited Bajaj Finance Limited Mahindra And Mahindra Limited Asian Paints Limited HCL Technologies Limited Sun Pharmaceuticals Industries Limited Maruti Suzuki India Limited Ultratech Cement Limited Tata Steel Limited Tata Steel Limited NTPC Limited Power Grid Corporation Of India Limited Tata Motors Limited Bajaj Finserv Limited Nestle India Limited Karur Vysya Bank Limited	0.73 0.53 0.46 0.41 0.39 0.39 0.37 0.33 0.33 0.33 0.31 0.29 0.27 0.27 0.27 0.25
Bharti Airtel Limited Bajaj Finance Limited Mahindra And Mahindra Limited Asian Paints Limited HCL Technologies Limited Sun Pharmaceuticals Industries Limited Ultratech Cement Limited Ultratech Cement Limited Tata Steel Limited Titan Company Limited NTPC Limited Power Grid Corporation Of India Limited Bajaj Finserv Limited Nestle India Limited Karur Vysya Bank Limited Sula Vineyards Limited Hindalco Industries Limited	0.73 0.53 0.46 0.41 0.39 0.39 0.37 0.33 0.33 0.33 0.31 0.29 0.27 0.27 0.27 0.25 0.24 0.24
Bharti Airtel Limited Bajaj Finance Limited Mahindra And Mahindra Limited Asian Paints Limited HCL Technologies Limited Sun Pharmaceuticals Industries Limited Maruti Suzuki India Limited Ultratech Cement Limited Tata Steel Limited Tata Steel Limited NTPC Limited Power Grid Corporation Of India Limited Tata Motors Limited Bajaj Finserv Limited Nestle India Limited Karur Vysya Bank Limited Sula Vineyards Limited Hindalco Industries Limited Indusind Bank Limited Tech Mahindra Limited	0.73 0.53 0.46 0.41 0.40 0.39 0.37 0.33 0.33 0.33 0.33 0.33 0.27 0.27 0.27 0.27 0.27 0.27 0.27 0.25 0.24 0.24 0.23 0.23 0.22
Bharti Airtel Limited Bajaj Finance Limited Mahindra And Mahindra Limited Asian Paints Limited HCL Technologies Limited Sun Pharmaceuticals Industries Limited Ultratech Cement Limited Tata Steel Limited Tata Steel Limited Power Grid Corporation Of India Limited Bajaj Finserv Limited Nestle India Limited Karur Vysya Bank Limited Sula Vineyards Limited Indusind Bank Limited Indusind Bank Limited Ultrated Wipro Limited Oil And Natural Gas Corporation Limited	0.73 0.53 0.46 0.41 0.39 0.37 0.33 0.33 0.33 0.33 0.33 0.27 0.27 0.27 0.27 0.27 0.27 0.22 0.24 0.24 0.23 0.23 0.22 0.21
Bharti Airtel Limited Bajaj Finance Limited Mahindra And Mahindra Limited Asian Paints Limited HCL Technologies Limited Sun Pharmaceuticals Industries Limited Maruti Suzuki India Limited Ultratech Cement Limited Tata Steel Limited Tata Steel Limited NTPC Limited Power Grid Corporation Of India Limited Tata Motors Limited Bajaj Finserv Limited Nestle India Limited Karur Vysya Bank Limited Sula Vineyards Limited Hindalco Industries Limited Indusind Bank Limited Tech Mahindra Limited Wipro Limited Oil And Natural Gas Corporation Limited Dr Reddy Laboratories	0.73 0.53 0.46 0.41 0.39 0.39 0.37 0.33 0.33 0.33 0.31 0.29 0.27 0.27 0.27 0.27 0.27 0.27 0.22 0.24 0.24 0.24 0.23 0.22 0.21 0.20
Bharti Airtel Limited Bajaj Finance Limited Mahindra And Mahindra Limited Asian Paints Limited HCL Technologies Limited Sun Pharmaceuticals Industries Limited Ultratech Cement Limited Tata Steel Limited Tata Steel Limited Power Grid Corporation Of India Limited Bajaj Finserv Limited Nestle India Limited Karur Vysya Bank Limited Sula Vineyards Limited Indusind Bank Limited Indusind Bank Limited Ultrated Wipro Limited Oil And Natural Gas Corporation Limited	0.73 0.53 0.46 0.41 0.39 0.37 0.33 0.33 0.33 0.33 0.33 0.27 0.27 0.27 0.27 0.27 0.27 0.22 0.24 0.24 0.23 0.23 0.22 0.21
Bharti Airtel Limited         Bajaj Finance Limited         Mahindra And Mahindra Limited         Asian Paints Limited         HCL Technologies Limited         Sun Pharmaceuticals Industries Limited         Maruti Suzuki India Limited         Ultratech Cement Limited         Tata Steel Limited         Titan Company Limited         NTPC Limited         Power Grid Corporation Of India Limited         Tata Motors Limited         Bajaj Finserv Limited         Nestle India Limited         Karur Vysya Bank Limited         Sula Vineyards Limited         Hindalco Industries Limited         Indusind Bank Limited         Wipro Limited         Oil And Natural Gas Corporation Limited         Dr Reddy Laboratories         SBI Life Insurance Company Limited	0.73 0.53 0.46 0.41 0.39 0.39 0.37 0.33 0.33 0.31 0.29 0.27 0.27 0.27 0.27 0.27 0.27 0.22 0.24 0.24 0.23 0.23 0.22 0.21 0.20
Bharti Airtel Limited         Bajaj Finance Limited         Mahindra And Mahindra Limited         Asian Paints Limited         HCL Technologies Limited         Sun Pharmaceuticals Industries Limited         Maruti Suzuki India Limited         Ultratech Cement Limited         Tata Steel Limited         Power Grid Corporation Of India Limited         Power Grid Corporation Of India Limited         Tata Motors Limited         Bajaj Finserv Limited         Nestle India Limited         Sula Vineyards Limited         Hindalco Industries Limited         Hindalco Industries Limited         Oil And Natural Gas Corporation Limited         Dr Reddy Laboratories         SBI Life Insurance Company Limited	0.73 0.53 0.46 0.41 0.39 0.39 0.37 0.33 0.33 0.31 0.29 0.27 0.27 0.27 0.27 0.27 0.27 0.27 0.22 0.24 0.24 0.23 0.23 0.22 0.21 0.20 0.20 0.19

## Figures in percentage (%)

Coal India Limited	0.18
Avenue Supermarts Limited	0.10
Tata Consumer Products Ltd	0.17
UPL Limited	0.17
Eicher Motors Limited	0.15
Aditya Birla Capital Limited	0.14
Kfin Technologies Limited	0.14
Ambuja Cements Limited	0.14
Bharat Electronics Limited	0.14
Divis Laboratories Limited	0.14
Adani Ports And Special Economic Zone Limited	0.13
Indian Oil Corporation Limited	0.13
Apollo Hospitals Enterprise Limited	0.12
Tata Power Company Limited	0.12
Bharat Petroleum Corporation Limited	0.12
· · · · · · · · · · · · · · · · · · ·	
Godrej Consumer Products Limited	0.11
Dabur India Limited	0.11
Info Edge (India) Ltd	0.10
Shriram Transport Finance Company Limited	0.10
ICICI Lombard General Insurance Company Limited	0.10
Page Industries Limited	0.09
Marico Limited	0.09
PI Industries Limited	0.09
Trent Ltd	0.09
LTIMindtree Limited	0.09
	0.09
Cholamandalam Investment And Finance Company	0.09
Limited	0.00
Colgate Palmolive India Limited	0.09
Siemens Limited	0.08
Ujjivan Small Finance Bank Ltd	0.08
Bharat Forge Limited FV 2	0.08
ACC Limited	0.08
GAIL (India) Limited	0.08
Shree Cement Limited	0.08
Zee Entertainment Enterprises Limited	0.08
Ashok Leyland Limited FV 1	0.08
SBI Cards And Payments Services Limited	0.00
ICICI Prudential Life Insurance Company Limited	0.07
Voltas Limited	0.07
Voltas Limited	0.07
Voltas Limited Lupin Limited	0.07 0.07
Voltas Limited Lupin Limited Max Financial Services Limited Jubilant Foodworks Limited	0.07 0.07 0.07
Voltas Limited Lupin Limited Max Financial Services Limited Jubilant Foodworks Limited Crompton Greaves Consumer Electricals Limited	0.07 0.07 0.07 0.06 0.06
Voltas Limited Lupin Limited Max Financial Services Limited Jubilant Foodworks Limited Crompton Greaves Consumer Electricals Limited Godrej Properties Limited	0.07 0.07 0.07 0.06 0.06 0.06
Voltas Limited Lupin Limited Max Financial Services Limited Jubilant Foodworks Limited Crompton Greaves Consumer Electricals Limited Godrej Properties Limited DLF Limited	0.07 0.07 0.06 0.06 0.06 0.06
Voltas Limited Lupin Limited Max Financial Services Limited Jubilant Foodworks Limited Crompton Greaves Consumer Electricals Limited Godrej Properties Limited DLF Limited Indus Towers Limited	0.07 0.07 0.06 0.06 0.06 0.06 0.06 0.06
Voltas Limited Lupin Limited Max Financial Services Limited Jubilant Foodworks Limited Crompton Greaves Consumer Electricals Limited Godrej Properties Limited DLF Limited	0.07 0.07 0.06 0.06 0.06 0.06
Voltas Limited Lupin Limited Max Financial Services Limited Jubilant Foodworks Limited Crompton Greaves Consumer Electricals Limited Godrej Properties Limited DLF Limited Indus Towers Limited Aurobindo Pharma Limited	0.07 0.07 0.06 0.06 0.06 0.06 0.06 0.06
Voltas Limited Lupin Limited Max Financial Services Limited Jubilant Foodworks Limited Crompton Greaves Consumer Electricals Limited Godrej Properties Limited DLF Limited Indus Towers Limited Aurobindo Pharma Limited MMI, Deposits, CBLO & Others	0.07 0.07 0.06 0.06 0.06 0.06 0.06 0.06
Voltas Limited Lupin Limited Max Financial Services Limited Jubilant Foodworks Limited Crompton Greaves Consumer Electricals Limited Godrej Properties Limited DLF Limited Indus Towers Limited Aurobindo Pharma Limited MMI, Deposits, CBLO & Others Trep-01 Feb 2023	0.07 0.07 0.06 0.06 0.06 0.06 0.06 0.06
Voltas Limited Lupin Limited Max Financial Services Limited Jubilant Foodworks Limited Crompton Greaves Consumer Electricals Limited Godrej Properties Limited DLF Limited Indus Towers Limited Aurobindo Pharma Limited MMI, Deposits, CBLO & Others Trep-01 Feb 2023 Pilani Investment & Industries Corp Ltd CP	0.07 0.07 0.06 0.06 0.06 0.06 0.06 0.06
Voltas Limited Lupin Limited Max Financial Services Limited Jubilant Foodworks Limited Crompton Greaves Consumer Electricals Limited Godrej Properties Limited DLF Limited Indus Towers Limited Aurobindo Pharma Limited MMI, Deposits, CBLO & Others Trep-01 Feb 2023 Pilani Investment & Industries Corp Ltd CP (MD 21/12/2023)	0.07 0.07 0.07 0.06 0.06 0.06 0.06 0.06
Voltas Limited Lupin Limited Max Financial Services Limited Jubilant Foodworks Limited Crompton Greaves Consumer Electricals Limited Godrej Properties Limited DLF Limited Indus Towers Limited Aurobindo Pharma Limited MMI, Deposits, CBLO & Others Trep-01 Feb 2023 Pilani Investment & Industries Corp Ltd CP (MD 21/12/2023) HDFC Bank Limited CD (MD 12/09/2023)	0.07 0.07 0.06 0.06 0.06 0.06 0.06 0.06
Voltas Limited Lupin Limited Max Financial Services Limited Jubilant Foodworks Limited Crompton Greaves Consumer Electricals Limited Godrej Properties Limited DLF Limited Indus Towers Limited MMI, Deposits, CBLO & Others Trep-01 Feb 2023 Pilani Investment & Industries Corp Ltd CP (MD 21/12/2023) HDFC Bank Limited CD (MD 12/09/2023) 8.12% Ujijvan Small Finance Bank FD QTR Comp	0.07 0.07 0.07 0.06 0.06 0.06 0.06 0.06
Voltas Limited Lupin Limited Max Financial Services Limited Jubilant Foodworks Limited Crompton Greaves Consumer Electricals Limited Godrej Properties Limited DLF Limited Indus Towers Limited Aurobindo Pharma Limited MMI, Deposits, CBLO & Others Trep-01 Feb 2023 Pilani Investment & Industries Corp Ltd CP (MD 21/12/2023) HDFC Bank Limited CD (MD 12/09/2023) 8.12% Ujivan Small Finance Bank FD QTR Comp (MD 27/10/2023)	0.07 0.07 0.06 0.06 0.06 0.06 0.06 0.05 <b>5.27</b> 1.60 0.64 0.39 0.33
Voltas Limited Lupin Limited Max Financial Services Limited Jubilant Foodworks Limited Crompton Greaves Consumer Electricals Limited Godrej Properties Limited DLF Limited Indus Towers Limited Aurobindo Pharma Limited MUI, Deposits, CBLO & Others Trep-01 Feb 2023 Pilani Investment & Industries Corp Ltd CP (MD 21/12/2023) HDFC Bank Limited CD (MD 12/09/2023) 8.12% Ujjivan Small Finance Bank FD QTR Comp (MD 27/10/2023) 5.50% Karur Vysya Bank FD QTR Comp (MD 31/03/2023)	0.07 0.07 0.06 0.06 0.06 0.06 0.05 5.27 1.60 0.64 0.39 0.33 0.25
Voltas Limited Lupin Limited Max Financial Services Limited Jubilant Foodworks Limited Crompton Greaves Consumer Electricals Limited Godrej Properties Limited DLF Limited Indus Towers Limited Aurobindo Pharma Limited MUI, Deposits, CBLO & Others Trep-01 Feb 2023 Pilani Investment & Industries Corp Ltd CP (MD 21/12/2023) HDFC Bank Limited CD (MD 12/09/2023) 8.12% Ujjivan Small Finance Bank FD QTR Comp (MD 27/10/2023) 5.50% Karur Vysya Bank FD QTR Comp (MD 31/03/2023) 6.70% DCB FD QTR Comp (MD 24/06/2023) (F.V. 5Cr)	0.07 0.07 0.06 0.06 0.06 0.06 0.06 0.05 <b>5.27</b> 1.60 0.64 0.39 0.33 0.25 0.25
Voltas Limited Lupin Limited Max Financial Services Limited Jubilant Foodworks Limited Crompton Greaves Consumer Electricals Limited Godrej Properties Limited DLF Limited Indus Towers Limited Aurobindo Pharma Limited MMI, Deposits, CBLO & Others Trep-01 Feb 2023 Pliani Investment & Industries Corp. Ltd CP (MD 21/12/2023) HDFC Bank Limited CD (MD 12/09/2023) 8.12% Ujjivan Small Finance Bank FD QTR Comp (MD 27/10/2023) 5.50% Karur Vysya Bank FD QTR Comp (MD 31/03/2023) 6.70% DCB FD QTR Comp (MD 24/06/2023) (F.V. 5Cr) 6.70% DCB FD QTR Comp (MD 30/06/2023) (F.V. 5Cr)	0.07 0.07 0.06 0.06 0.06 0.06 0.05 <b>5.27</b> 1.60 0.64 0.39 0.33 0.25 0.25 0.08
Voltas Limited Lupin Limited Max Financial Services Limited Jubilant Foodworks Limited Crompton Greaves Consumer Electricals Limited Godrej Properties Limited DLF Limited Indus Towers Limited Aurobindo Pharma Limited MUI, Deposits, CBLO & Others Trep-01 Feb 2023 Pilani Investment & Industries Corp Ltd CP (MD 21/12/2023) HDFC Bank Limited CD (MD 12/09/2023) 8.12% Ujjivan Small Finance Bank FD QTR Comp (MD 27/10/2023) 5.50% Karur Vysya Bank FD QTR Comp (MD 31/03/2023) 6.70% DCB FD QTR Comp (MD 24/06/2023) (F.V. 5Cr)	0.07 0.07 0.06 0.06 0.06 0.06 0.06 0.05 <b>5.27</b> 1.60 0.64 0.39 0.33 0.25 0.25
Voltas Limited Lupin Limited Max Financial Services Limited Jubilant Foodworks Limited Crompton Greaves Consumer Electricals Limited Godrej Properties Limited DLF Limited Indus Towers Limited Aurobindo Pharma Limited MMI, Deposits, CBLO & Others Trep-01 Feb 2023 Pilani Investment & Industries Corp Ltd CP (MD 21/12/2023) HDFC Bank Limited CD (MD 12/09/2023) 8.12% Ujjivan Small Finance Bank FD QTR Comp (MD 27/10/2023) 5.50% Karur Vysya Bank FD QTR Comp (MD 31/03/2023) 6.70% DCB FD QTR Comp (MD 24/06/2023) (F.V. Scr) 6.70% DCB FD QTR Comp (MD 30/06/2023) (F.V. Scr) Cash & Cash Equivalent	0.07 0.07 0.06 0.06 0.06 0.06 0.05 <b>5.27</b> 1.60 0.64 0.39 0.33 0.25 0.25 0.08
Voltas Limited Lupin Limited Max Financial Services Limited Jubilant Foodworks Limited Godrej Properties Limited DLF Limited Indus Towers Limited Aurobindo Pharma Limited MII, Deposits, CBLO & Others Trep-01 Feb 2023 Pilani Investment & Industries Corp Ltd CP (MD 21/12/2023) HDFC Bank Limited CD (MD 12/09/2023) 8.12% Ujjivan Small Finance Bank FD QTR Comp (MD 27/10/2023) 5.50% Karur Vysya Bank FD QTR Comp (MD 31/03/2023) 6.70% DCB FD QTR Comp (MD 24/06/2023) (F.V. 5Cr) 6.70% DCB FD QTR Comp (MD 30/06/2023) (F.V. 5Cr)	0.07 0.07 0.06 0.06 0.06 0.06 0.05 <b>5.27</b> 1.60 0.64 0.39 0.33 0.25 0.25 0.08
Voltas Limited Lupin Limited Max Financial Services Limited Jubilant Foodworks Limited Godrej Properties Limited DLF Limited Indus Towers Limited Aurobindo Pharma Limited MMI, Deposits, CBLO & Others Trep-01 Feb 2023 Pilani Investment & Industries Corp Ltd CP (MD 21/12/2023) HDFC Bank Limited CD (MD 12/09/2023) 8.12% Ujjivan Small Finance Bank FD QTR Comp (MD 27/10/2023) 5.50% Karur Vysya Bank FD QTR Comp (MD 31/03/2023) 6.70% DCB FD QTR Comp (MD 24/06/2023) (F.V. 5Cr) 6.70% DCB FD QTR Comp (MD 30/06/2023) (F.V. 5Cr) Cash & Cash Equivalent Creator Fund	0.07 0.07 0.06 0.06 0.06 0.06 0.05 <b>5.27</b> 1.60 0.64 0.39 0.33 0.25 0.25 0.08 1.74
Voltas Limited Lupin Limited Max Financial Services Limited Jubilant Foodworks Limited Crompton Greaves Consumer Electricals Limited Godrej Properties Limited DLF Limited Indus Towers Limited Aurobindo Pharma Limited MMI, Deposits, CBLO & Others Trep-01 Feb 2023 Pilani Investment & Industries Corp. Ltd CP (MD 21/12/2023) HDFC Bank Limited CD (MD 12/09/2023) 8.12% Ujjivan Small Finance Bank FD QTR Comp (MD 27/10/2023) 5.50% Karur Vysya Bank FD QTR Comp (MD 31/03/2023) 6.70% DCB FD QTR Comp (MD 24/06/2023) (F.V. 5Cr) 6.70% DCB FD QTR Comp (MD 30/06/2023) (F.V. 5Cr) Cash & Cash Equivalent Creator Fund	0.07 0.07 0.06 0.06 0.06 0.06 0.05 <b>5.27</b> 1.60 0.64 0.39 0.33 0.25 0.25 0.25 0.08 1.74
Voltas Limited Lupin Limited Max Financial Services Limited Jubilant Foodworks Limited Crompton Greaves Consumer Electricals Limited Godrej Properties Limited DLF Limited Indus Towers Limited <b>MMI, Deposits, CBLO &amp; Others</b> Trep-01 Feb 2023 Pilani Investment & Industries Corp. Ltd CP (MD 21/12/2023) HDFC Bank Limited CD (MD 12/09/2023) 8.12% Ujiyan Small Finance Bank FD QTR Comp (MD 27/10/2023) 5.50% Karur Vysya Bank FD QTR Comp (MD 31/03/2023) 5.70% DCB FD QTR Comp (MD 31/03/2023) 6.70% DCB FD QTR Comp (MD 30/06/2023) (FV. 5Cr) Cash & Cash Equivalent <b>Creator Fund</b> 6.99% GOI 2051 (MD 15/12/2051)	0.07 0.07 0.06 0.06 0.06 0.06 0.05 <b>5.27</b> 1.60 0.64 0.39 0.33 0.25 0.25 0.25 0.08 1.74 <b>21.08</b> 5.24
Voltas Limited Lupin Limited Max Financial Services Limited Jubilant Foodworks Limited Crompton Greaves Consumer Electricals Limited Godrej Properties Limited DLF Limited Indus Towers Limited Aurobindo Pharma Limited MMI, Deposits, CBLO & Others Trep-01 Feb 2023 Pilani Investment & Industries Corp Ltd CP (MD 21/12/2023) HDFC Bank Limited CD (MD 12/09/2023) 8.12% Ujivan Small Finance Bank FD QTR Comp (MD 27/10/2023) 5.50% Karur Vysya Bank FD QTR Comp (MD 31/03/2023) 6.70% DCB FD QTR Comp (MD 24/06/2023) (F.V. 5Cr) 6.70% DCB FD QTR Comp (MD 30/06/2023) (F.V. 5Cr) 6.70% DCB FD QTR Comp (MD 30/06/2023) (F.V. 5Cr) Cash & Cash Equivalent Creator Fund 6.99% G01 2051 (MD 15/12/2051) 7.26% G01 2032 (MD 22/08/2032)	0.07 0.07 0.06 0.06 0.06 0.05 5.27 1.60 0.64 0.39 0.33 0.25 0.08 1.74 21.08 5.24 3.92
Voltas Limited Lupin Limited Max Financial Services Limited Jubilant Foodworks Limited Crompton Greaves Consumer Electricals Limited Godrej Properties Limited DLF Limited Indus Towers Limited Aurobindo Pharma Limited MMI, Deposits, CBLO & Others Trep-01 Feb 2023 Pilani Investment & Industries Corp Ltd CP (MD 21/12/2023) HDFC Bank Limited CD (MD 12/09/2023) 8.12% Ujjivan Small Finance Bank FD QTR Comp (MD 27/10/2023) 5.50% Karur Vysya Bank FD QTR Comp (MD 31/03/2023) 6.70% DCB FD QTR Comp (MD 24/06/2023) (F.V. 5Cr) 6.70% DCB FD QTR Comp (MD 30/06/2023) (F.V. 5Cr) Creator Fund <u>Creator Fund</u> 6.99% G0I 2051 (MD 15/12/2051) 7.26% G0I 2032 (MD 22/08/2032) 7.54% G0I 2036 (MD 23/05/2036)	0.07 0.07 0.06 0.06 0.06 0.06 0.05 5.27 1.60 0.64 0.39 0.33 0.25 0.25 0.25 0.08 1.74 21.08 5.24 3.92 2.99
Voltas Limited Lupin Limited Max Financial Services Limited Jubilant Foodworks Limited Crompton Greaves Consumer Electricals Limited Godrej Properties Limited DLF Limited Indus Towers Limited Aurobindo Pharma Limited MMI, Deposits, CBLO & Others Trep-01 Feb 2023 Pilani Investment & Industries Corp Ltd CP (MD 21/12/2023) HDFC Bank Limited CD (MD 12/09/2023) 8.12% Ujjivan Small Finance Bank FD QTR Comp (MD 27/10/2023) 5.50% Karur Vysya Bank FD QTR Comp (MD 31/03/2023) 6.70% DCB FD QTR Comp (MD 24/06/2023) (F.V. 5Cr) 6.70% DCB FD QTR Comp (MD 30/06/2023) (F.V. 5Cr) Cash & Cash Equivalent Creator Fund 6.99% GOI 2051 (MD 15/12/2051) 7.26% GOI 2032 (MD 23/05/2036) 7.54% GOI 2036 (MD 23/05/2036) 7.69% GOI 2043 (MD 17/06/2043)	0.07 0.07 0.06 0.06 0.06 0.05 5.27 1.60 0.64 0.39 0.33 0.25 0.25 0.25 0.25 0.25 0.25 0.25 0.25
Voltas Limited Lupin Limited Max Financial Services Limited Jubilant Foodworks Limited Crompton Greaves Consumer Electricals Limited Godrej Properties Limited DLF Limited Indus Towers Limited Aurobindo Pharma Limited MMI, Deposits, CBLO & Others Trep-01 Feb 2023 Pilani Investment & Industries Corp Ltd CP (MD 21/12/2023) HDFC Bank Limited CD (MD 12/09/2023) 8.12% Ujjivan Small Finance Bank FD QTR Comp (MD 27/10/2023) 5.50% Karur Vysya Bank FD QTR Comp (MD 31/03/2023) 6.70% DCB FD QTR Comp (MD 24/06/2023) (F.V. 5Cr) 6.70% DCB FD QTR Comp (MD 30/06/2023) (F.V. 5Cr) Cash & Cash Equivalent Creator Fund 6.99% GOI 2051 (MD 15/12/2051) 7.26% GOI 2036 (MD 23/05/2036) 7.54% GOI 2036 (MD 23/05/2036) 7.56% GOI 2043 (MD 17/06/2043) 7.36% GOI 2052 (MD 12/09/2052)	0.07 0.07 0.07 0.06 0.06 0.06 0.05 5.27 1.60 0.64 0.39 0.33 0.25 0.25 0.25 0.25 0.08 1.74 21.08 5.24 3.92 2.99 2.13 1.37
Voltas Limited Lupin Limited Max Financial Services Limited Jubilant Foodworks Limited Crompton Greaves Consumer Electricals Limited Godrej Properties Limited DLF Limited Indus Towers Limited Aurobindo Pharma Limited <b>MMI, Deposits, CBLO &amp; Others</b> Trep-01 Feb 2023 Pilani Investment & Industries Corp Ltd CP (MD 21/12/2023) HDFC Bank Limited CD (MD 12/09/2023) 8.12% Ujijvan Small Finance Bank FD QTR Comp (MD 27/10/2023) 5.50% Karur Vysya Bank FD QTR Comp (MD 31/03/2023) 5.50% Karur Vysya Bank FD QTR Comp (MD 31/03/2023) 6.70% DCB FD QTR Comp (MD 24/06/2023) (F.V. 5Cr) 6.70% DCB FD QTR Comp (MD 30/06/2023) (F.V. 5Cr) Cash & Cash Equivalent <b>Creator Fund</b> <b>6.</b> 99% GOI 2051 (MD 15/12/2051) 7.26% GOI 2032 (MD 22/08/2032) 7.54% GOI 2035 (MD 17/06/2043) 7.36% GOI 2052 (MD 12/09/2052) 0% Strips GOI 2051 (MD 15/06/2029)	0.07 0.07 0.06 0.06 0.06 0.06 0.05 <b>5.27</b> 1.60 0.64 0.39 0.33 0.25 0.25 0.25 0.25 0.25 0.25 0.25 0.25
Voltas Limited Lupin Limited Max Financial Services Limited Crompton Greaves Consumer Electricals Limited Godrej Properties Limited DLF Limited Indus Towers Limited Aurobindo Pharma Limited MMI, Deposits, CBLO & Others Trep-01 Feb 2023 Pilani Investment & Industries Corp Ltd CP (MD 21/12/2023) HDFC Bank Limited CD (MD 12/09/2023) 8.12% Ujivan Small Finance Bank FD QTR Comp (MD 27/10/2023) 5.50% Karur Vysya Bank FD QTR Comp (MD 31/03/2023) 6.70% DCB FD QTR Comp (MD 24/06/2023) (F.V. 5Cr) 6.70% DCB FD QTR Comp (MD 30/06/2023) (F.V. 5Cr) 6.70% DCB FD QTR Comp (MD 30/06/2023) (F.V. 5Cr) Cash & Cash Equivalent Creator Fund 6.99% GOI 2051 (MD 15/12/2051) 7.26% GOI 2032 (MD 22/08/2032) 7.54% GOI 2034 (MD 23/05/2036) 7.69% GOI 2043 (MD 17/06/2043) 7.69% GOI 2052 (MD 12/09/2052) 0% Strips GOI 2051 (MD 15/06/2029) 6.54% GOI 2032 (MD 17/01/2032)	0.07 0.07 0.06 0.06 0.06 0.05 5.27 1.60 0.64 0.39 0.33 0.25 0.25 0.25 0.25 0.25 0.08 1.74 21.08 5.24 3.92 2.99 2.13 1.37
Voltas Limited Lupin Limited Max Financial Services Limited Jubilant Foodworks Limited Godrej Properties Limited DLF Limited Indus Towers Limited Aurobindo Pharma Limited MMI, Deposits, CBLO & Others Trep-01 Feb 2023 Pilani Investment & Industries Corp Ltd CP (MD 21/12/2023) HDFC Bank Limited CD (MD 12/09/2023) 8.12% Ujjivan Small Finance Bank FD QTR Comp (MD 27/10/2023) 5.50% Karur Vysya Bank FD QTR Comp (MD 31/03/2023) 6.70% DCB FD QTR Comp (MD 24/06/2023) (F.V. 5Cr) 6.70% DCB FD QTR Comp (MD 30/06/2023) (F.V. 5Cr) Cash & Cash Equivalent Creator Fund 6.99% GOI 2051 (MD 15/12/2051) 7.26% GOI 2032 (MD 22/08/2032) 7.54% GOI 2032 (MD 22/08/2036) 7.69% GOI 2052 (MD 15/06/2029)	0.07 0.07 0.06 0.06 0.06 0.06 0.05 <b>5.27</b> 1.60 0.64 0.39 0.33 0.25 0.25 0.25 0.25 0.08 1.74 <b>21.08</b> 5.24 3.92 2.99 2.13 1.37 1.31
Voltas Limited Lupin Limited Max Financial Services Limited Jubilant Foodworks Limited Crompton Greaves Consumer Electricals Limited Godrej Properties Limited DLF Limited Indus Towers Limited Aurobindo Pharma Limited MMI, Deposits, CBLO & Others Trep-01 Feb 2023 Pilani Investment & Industries Corp Ltd CP (MD 21/12/2023) HDFC Bank Limited CD (MD 12/09/2023) 8.12% Ujjivan Small Finance Bank FD QTR Comp (MD 27/10/2023) 5.50% Karur Vysya Bank FD QTR Comp (MD 31/03/2023) 6.70% DCB FD QTR Comp (MD 24/06/2023) (F.V. 5Cr) 6.70% DCB FD QTR Comp (MD 30/06/2023) (F.V. 5Cr) Cash & Cash Equivalent Creator Fund 6.99% GOI 2051 (MD 15/12/2051) 7.26% GOI 2032 (MD 22/08/2032) 7.54% GOI 2034 (MD 17/06/2043) 7.36% GOI 2055 (MD 15/06/2029) 6.54% GOI 2032 (MD 12/09/2052)	0.07 0.07 0.06 0.06 0.06 0.05 <b>5.27</b> 1.60 0.64 0.39 0.33 0.25 0.25 0.08 1.74 <b>21.08</b> 5.24 3.92 2.99 2.13 1.37 1.31
Voltas Limited Lupin Limited Max Financial Services Limited Jubilant Foodworks Limited Crompton Greaves Consumer Electricals Limited Godrej Properties Limited DLF Limited Indus Towers Limited Aurobindo Pharma Limited MMI, Deposits, CBLO & Others Trep-01 Feb 2023 Pilani Investment & Industries Corp Ltd CP (MD 21/12/2023) HDFC Bank Limited CD (MD 12/09/2023) 8.12% Ujjivan Small Finance Bank FD QTR Comp (MD 27/10/2023) 5.50% Karur Vysya Bank FD QTR Comp (MD 31/03/2023) 6.70% DCB FD QTR Comp (MD 24/06/2023) (F.V. 5Cr) 6.70% DCB FD QTR Comp (MD 24/06/2023) (F.V. 5Cr) Cash & Cash Equivalent Creator Fund 6.99% GOI 2051 (MD 15/12/2051) 7.26% GOI 2032 (MD 22/08/2032) 7.54% GOI 2036 (MD 23/05/2036) 7.96% GOI 2051 (MD 15/06/2029) 6.54% GOI 2032 (MD 12/09/2052) 0% Strips GOI 2051 (MD 15/06/2029) 6.54% GOI 2032 (MD 17/01/2032) 7.88% GOI 2030 (MD 19/03/2030)	0.07 0.07 0.06 0.06 0.06 0.06 0.05 5.27 1.60 0.64 0.39 0.33 0.25 0.25 0.08 1.74 21.08 5.24 3.92 2.99 2.13 1.37 1.31 1.12 1.02
Voltas Limited Lupin Limited Max Financial Services Limited Jubilant Foodworks Limited Crompton Greaves Consumer Electricals Limited Godrej Properties Limited DLF Limited Indus Towers Limited Aurobindo Pharma Limited MMI, Deposits, CBLO & Others Trep-01 Feb 2023 Pilani Investment & Industries Corp Ltd CP (MD 21/12/2023) HDFC Bank Limited CD (MD 12/09/2023) 8.12% Ujjivan Small Finance Bank FD QTR Comp (MD 27/10/2023) 5.50% Karur Vysya Bank FD QTR Comp (MD 31/03/2023) 6.70% DCB FD QTR Comp (MD 24/06/2023) (F.V. 5Cr) 6.70% DCB FD QTR Comp (MD 30/06/2023) (F.V. 5Cr) Cash & Cash Equivalent Creator Fund 6.99% GOI 2051 (MD 15/12/2051) 7.26% GOI 2032 (MD 22/08/2032) 7.54% GOI 2036 (MD 23/05/2036) 7.69% GOI 2051 (MD 15/06/2023) 9.550% GOI 2051 (MD 15/06/2023) 7.86% GOI 2032 (MD 17/01/2032) 7.86% GOI 2032 (MD 17/01/2032) 7.86% GOI 2032 (MD 17/01/2032) 7.86% GOI 2032 (MD 17/01/2032) 7.86% GOI 2032 (MD 19/03/2030) 0% Strips GOI 2040(MD 02/07/2029) 0% Strips GOI 2040(MD 02/07/2027)	0.07 0.07 0.07 0.06 0.06 0.06 0.05 5.27 1.60 0.64 0.39 0.33 0.25 0.25 0.25 0.25 0.25 0.25 0.25 0.25
Voltas Limited Lupin Limited Max Financial Services Limited Jubilant Foodworks Limited Crompton Greaves Consumer Electricals Limited Godrej Properties Limited DLF Limited Indus Towers Limited Aurobindo Pharma Limited MMI, Deposits, CBLO & Others Trep-01 Feb 2023 Pilani Investment & Industries Corp Ltd CP (MD 21/12/2023) HDFC Bank Limited CD (MD 12/09/2023) 8.12% Ujjivan Small Finance Bank FD QTR Comp (MD 27/10/2023) 5.50% Karur Vysya Bank FD QTR Comp (MD 31/03/2023) 6.70% DCB FD QTR Comp (MD 24/06/2023) (F.V. 5Cr) 6.70% DCB FD QTR Comp (MD 30/06/2023) (F.V. 5Cr) Cash & Cash Equivalent Creator Fund 6.99% GOI 2051 (MD 15/12/2051) 7.26% GOI 2032 (MD 22/08/2032) 7.54% GOI 2036 (MD 23/05/2036) 7.69% GOI 2051 (MD 15/06/2023) 0% Strips GOI 2051 (MD 15/06/2029) 6.54% GOI 2030 (MD 12/09/2052) 0% Strips GOI 2030 (MD 19/03/2030) 0% Strips GOI 2030 (MD 19/03/2030)	0.07 0.07 0.06 0.06 0.06 0.06 0.05 5.27 1.60 0.64 0.39 0.33 0.25 0.25 0.08 1.74 21.08 5.24 3.92 2.99 2.13 1.37 1.31 1.12 1.02 0.67
Voltas Limited Lupin Limited Max Financial Services Limited Jubilant Foodworks Limited Crompton Greaves Consumer Electricals Limited Godrej Properties Limited DLF Limited Indus Towers Limited Aurobindo Pharma Limited MMI, Deposits, CBLO & Others Trep-01 Feb 2023 Pilani Investment & Industries Corp Ltd CP (MD 21/12/2023) HDFC Bank Limited CD (MD 12/09/2023) 8.12% Ujjivan Small Finance Bank FD QTR Comp (MD 27/10/2023) 5.50% Karur Vysya Bank FD QTR Comp (MD 31/03/2023) 6.70% DCB FD QTR Comp (MD 24/06/2023) (F.V. 5Cr) 6.70% DCB FD QTR Comp (MD 30/06/2023) (F.V. 5Cr) Cash & Cash Equivalent Creator Fund 6.99% GOI 2051 (MD 15/12/2051) 7.26% GOI 2052 (MD 22/08/2032) 7.54% GOI 2036 (MD 23/05/2036) 7.69% GOI 2051 (MD 15/06/2023) 9.55% GOI 2051 (MD 15/06/2023) 7.54% GOI 2032 (MD 12/09/2052) 0% Strips GOI 2051 (MD 15/03/2030) 0% Strips GOI 2040(MD 02/07/2029) 0% Strips GOI 2040(MD 02/07/2029) 0% Strips GOI 2040(MD 02/07/2040) 8.00% GOI 2040 (MD 02/07/2040)	0.07 0.07 0.06 0.06 0.06 0.05 5.27 1.60 0.64 0.39 0.33 0.25 0.25 0.25 0.25 0.25 0.25 0.25 0.25
Voltas Limited Lupin Limited Max Financial Services Limited Jubilant Foodworks Limited Godrej Properties Limited DLF Limited Indus Towers Limited Aurobindo Pharma Limited MMI, Deposits, CBLO & Others Trep-01 Feb 2023 Pilani Investment & Industries Corp Ltd CP (MD 21/12/2023) HDFC Bank Limited CD (MD 12/09/2023) 8.12% Ujjivan Small Finance Bank FD QTR Comp (MD 27/10/2023) 5.50% Karur Vysya Bank FD QTR Comp (MD 31/03/2023) 6.70% DCB FD QTR Comp (MD 31/03/2023) 6.70% DCB FD QTR Comp (MD 31/03/2023) (FV. 5Cr) Cash & Cash Equivalent Creator Fund 6.99% GOI 2051 (MD 15/12/2051) 7.54% GOI 2036 (MD 23/05/2036) 7.54% GOI 2036 (MD 23/05/2036) 7.54% GOI 2035 (MD 15/06/2029) 6.54% GOI 2051 (MD 15/06/2029) 0.54% GOI 2052 (MD 12/09/2052) 0% Strips GOI 2051(MD 15/06/2029) 6.54% GOI 2032 (MD 17/01/2032) 7.88% GOI 2030 (MD 19/03/2030) 0% Strips GOI 2040(MD 02/01/2027) 7.87% GOI (MD 17/06/2033)	0.07 0.07 0.06 0.06 0.06 0.05 5.27 1.60 0.64 0.39 0.33 0.25 0.25 0.25 0.25 0.25 0.25 0.25 0.25

 8.05% NTPC Ltd NCD (MD 05/05/2026)-Series 60
 4.19

 7.79% LIC Housing Finance Ltd NCD (MD 18/10/2024)
 2.87

 8.00% HDFC Ltd. NCD AA-009 MD (27/07/2032)
 2.02

7.85% LIC Housing Finance Ltd NCD (MD 18/08/2032)	2.00
8.51% NABARD NCD (MD 19/12/2033) Series Ltif 3C 5.75% Sundaram Finance Ltd. NCD (MD 07/05/2024)	1.68
6.90% Rural Electrification Corpn.Ltd.NCD(MD	
31/01/2031)204A	1.51
7.34% Power Finance Corpn. Ltd. NCD (MD 29/09/2035) 7.79% Power Finance Corpn. Ltd. NCD (MD 22/07/2030)	1.35
8.02% BPCL Ltd NCD (MD 11/03/2024)	1.19
5.70% Kotak Mahindra Prime Ltd NCD (MD 19/07/2024)	1.06
8.29% MTNL NCD (MD 28/11/2024) Series Iv-D 2014	1.00
7.85% Grasim Industries Ltd. NCD (MD 15/04/2024) 6.67% HDFC Life Insurance Co Ltd Call(29/07/25)	0.99
MD(29/07/30)	0.84
6.43% Godrej Industries Ltd. NCD MD (26/04/24) (Step Up	0.77
9.39% Power Finance Corporation Ltd NCD (MD 27/08/2024)	0.71
(MD 27/08/2024) 8.25% Indian Railway Fin Corp NCD (MD 28/02/2024)	0.60
9.39% Power Finance Corporation Ltd NCD	0.54
(MD 27/08/2029) 7.99% LIC Housing Finance Ltd.NCD (MD 12/07/2029)	0.54
[Put120721]	0.42
5.65% Bajaj Finance Limited NCD (MD 10/05/2024)	0.19
7.15% Bajaj Finance Limited NCD (MD 02/12/2031)	0.13
7.40% HDFC Ltd NCD (MD 28/02/2030) 5.50% Britannia Bonus NCD (MD 03/06/2024)	0.02
Equity	50.01
Reliance Industries Limited	4.33
HDFC Bank Limited	4.13
Infosys Limited	3.17
Housing Development Finance Corporation	2.70
Tata Consultancy Services Limited	1.98
ITC Limited	1.84
Hindustan Unilever Limited	1.59
Axis Bank Limited	1.41
Larsen And Toubro Limited Kotak Mahindra Bank Limited	1.38 1.30
State Bank Of India	1.28
Bharti Airtel Limited	0.97
Bajaj Finance Limited	0.77
Ultratech Cement Limited	0.73
Sun Pharmaceuticals Industries Limited	0.73
Mahindra And Mahindra Limited HCL Technologies Limited	0.68
Maruti Suzuki India Limited	0.65
Electronics Mart India Limited	0.61
NTPC Limited	0.55
Tata Steel Limited	0.52
Bajaj Finserv Limited	0.51
Hindalco Industries Limited Asian Paints Limited	0.49
Titan Company Limited	0.48
SBI Life Insurance Company Limited	0.43
Nestle India Limited	0.42
Tata Motors Limited	0.41
Cipla Limited FV 2	0.41
Power Grid Corporation Of India Limited IndusInd Bank Limited	0.41
Tech Mahindra Limited	0.35
Indian Oil Corporation Limited	0.34
Dabur India Limited	0.32
Dr Reddy Laboratories	0.32
Tata Consumer Products Ltd	0.32
Trent Ltd	0.31
Dalmia Bharat Limited Eicher Motors Limited	0.30
Bajaj Auto Limited	0.30
Oil And Natural Gas Corporation Limited	0.29
Siemens Limited	0.27
Mahanagar Gas Limited	0.27
Ambuja Cements Limited	0.26
HDFC Standard Life Insurance Company Limited	0.26
Navin Fluorine International Limited Adani Ports And Special Economic Zone Limited	0.25
UPL Limited	0.24
Divis Laboratories Limited	0.24
Apollo Hospitals Enterprise Limited	0.23

Cholamandalam Investment And Finance Company Limited	0.23
Glaxosmithkline Pharmaceuticals Limited	0.22
SBI Cards And Payments Services Limited	0.22
Crompton Greaves Consumer Electricals Limited	0.22
Tata Power Company Limited	0.21
Clean Science Technologies Limited	0.20
Wipro Limited	0.20
Bharat Electronics Limited	0.20
GAIL (India) Limited	0.18
Westlife Foodworld Limited	0.18
Sona Blw Precision Forgings Limited	0.17
Bharat Petroleum Corporation Limited	0.17
NHPC Limited	0.16
ICICI Lombard General Insurance Company Limited	0.15
Zee Entertainment Enterprises Limited	0.15
Ashok Leyland Limited FV 1	0.15
LTIMindtree Limited DLF Limited	0.15
SRF Limited	0.14
Hindustan Aeronautics Ltd	0.13
Bharat Forge Limited FV 2	0.13
MTAR Technologies	0.12
Colgate Palmolive India Limited	0.12
Voltas Limited	0.12
PI Industries Limited	0.11
Bajaj Electricals Limited	0.11
Aarti Industries Limited	0.10
Supriya Lifescience Limited	0.10
Gujarat Gas Company Limited	0.10
Godrej Properties Limited	0.08
Aarti Pharmalabs Limited	0.01
MMI, Deposits, CBLO & Others	2.08
Trep-01 Feb 2023	1.01
Cash & Cash Equivalent	1.07
Magnifier Fund	
Government Securities	
	2.50
	2.50
0% Strips GOI 2061(MD 22/08/2023)	1.32
0% Strips GOI 2061(MD 22/08/2023) 0% Strips GOI 2061(MD 22/02/2030)	1.32 0.55
0% Strips GOI 2061(MD 22/08/2023)	1.32
0% Strips GOI 2061(MD 22/08/2023) 0% Strips GOI 2061(MD 22/02/2030)	1.32 0.55
0% Strips GOI 2061(MD 22/08/2023) 0% Strips GOI 2061(MD 22/02/2030) 0% Strips GOI 2061(MD 22/08/2024)	1.32 0.55 0.41
0% Strips GOI 2061(MD 22/08/2023) 0% Strips GOI 2061(MD 22/02/2030) 0% Strips GOI 2061(MD 22/08/2024) 8.20% GOI 0il SPL Bond 2023 (MD - 10/11/2023) 0% Strips GOI 2061(MD 22/02/2025)	1.32 0.55 0.41 0.21 0.01
0% Strips GOI 2061(MD 22/08/2023) 0% Strips GOI 2061(MD 22/02/2030) 0% Strips GOI 2061(MD 22/08/2024) 8.20% GOI 0il SPL Bond 2023 (MD - 10/11/2023) 0% Strips GOI 2061(MD 22/02/2025) Corporate Debt	1.32 0.55 0.41 0.21 0.01 5.32
0% Strips GOI 2061(MD 22/08/2023) 0% Strips GOI 2061(MD 22/02/2030) 0% Strips GOI 2061(MD 22/08/2024) 8.20% GOI 0il SPL Bond 2023 (MD - 10/11/2023) 0% Strips GOI 2061(MD 22/02/2025) Corporate Debt 7.00% India Infradebt Ltd NCD (MD 12/11/2025)	1.32 0.55 0.41 0.21 0.01 <b>5.32</b> 2.22
0% Strips GOI 2061(MD 22/08/2023) 0% Strips GOI 2061(MD 22/02/2030) 0% Strips GOI 2061(MD 22/08/2024) 8.20% GOI 0il SPL Bond 2023 (MD - 10/11/2023) 0% Strips GOI 2061(MD 22/02/2025) Corporate Debt 7.00% India Infradebt Ltd NCD (MD 12/11/2025) 7.79% LIC Housing Finance Ltd NCD (MD 18/10/2024)	1.32 0.55 0.41 0.21 0.01 <b>5.32</b> 2.22 1.09
0% Strips GOI 2061(MD 22/08/2023) 0% Strips GOI 2061(MD 22/02/2030) 0% Strips GOI 2061(MD 22/08/2024) 8.20% GOI 0il SPL Bond 2023 (MD - 10/11/2023) 0% Strips GOI 2061(MD 22/02/2025) Corporate Debt 7.00% India Infradebt Ltd NCD (MD 12/11/2025) 7.79% LIC Housing Finance Ltd NCD (MD 18/10/2024) 7.45% LIC Housing Finance Ltd NCD (MD 10/02/2023)	1.32 0.55 0.41 0.21 0.01 5.32 2.22 1.09 1.08
0% Strips GOI 2061(MD 22/08/2023) 0% Strips GOI 2061(MD 22/02/2030) 0% Strips GOI 2061(MD 22/08/2024) 8.20% GOI 0il SPL Bond 2023 (MD - 10/11/2023) 0% Strips GOI 2061(MD 22/02/2025) Corporate Debt 7.00% India Infradebt Ltd NCD (MD 12/11/2025) 7.79% LIC Housing Finance Ltd NCD (MD 18/10/2024)	1.32 0.55 0.41 0.21 0.01 <b>5.32</b> 2.22 1.09 1.08 0.44
0% Strips GOI 2061(MD 22/08/2023) 0% Strips GOI 2061(MD 22/02/2030) 0% Strips GOI 2061(MD 22/08/2024) 8.20% GOI 0il SPL Bond 2023 (MD - 10/11/2023) 0% Strips GOI 2061(MD 22/02/2025) Corporate Debt 7.00% India Infradebt Ltd NCD (MD 12/11/2025) 7.79% LIC Housing Finance Ltd NCD (MD 18/10/2024) 7.45% LIC Housing Finance Ltd NCD (MD 10/02/2023) 6.75% India Infradebt Ltd NCD (MD 14/06/2027)	1.32 0.55 0.41 0.21 0.01 <b>5.32</b> 2.22 1.09 1.08 0.44
0% Strips GOI 2061(MD 22/08/2023) 0% Strips GOI 2061(MD 22/02/2030) 0% Strips GOI 2061(MD 22/02/2030) 8.20% GOI 0il SPL Bond 2023 (MD - 10/11/2023) 0% Strips GOI 2061(MD 22/02/2025) Corporate Debt 7.00% India Infradebt Ltd NCD (MD 12/11/2025) 7.79% LIC Housing Finance Ltd NCD (MD 18/10/2024) 7.45% LIC Housing Finance Ltd NCD (MD 18/10/2024) 5.32% LIC Housing Finance Ltd NCD (MD 13/01/2023) 5.69% RCL Limited NCD (MD 30/01/2023) 8.82% Rural Electrification Corpn. Ltd. NCD	1.32           0.55           0.41           0.21           0.01           5.32           2.22           1.09           1.08           0.44           0.27           0.18
0% Strips GOI 2061(MD 22/08/2023) 0% Strips GOI 2061(MD 22/02/2030) 0% Strips GOI 2061(MD 22/08/2024) 8.20% GOI 0il SPL Bond 2023 (MD - 10/11/2023) 0% Strips GOI 2061(MD 22/02/2025) Corporate Debt 7.00% India Infradebt Ltd NCD (MD 12/11/2025) 7.79% LIC Housing Finance Ltd NCD (MD 18/10/2024) 7.45% LIC Housing Finance Ltd NCD (MD 18/10/2024) 6.75% India Infradebt Ltd NCD (MD 14/06/2027) 5.32% LIC Housing Finance Ltd NCD (MD 30/11/2023) 5.69% REC Limited NCD (MD 30/09/2023)	1.32 0.55 0.41 0.21 0.01 <b>5.32</b> 2.22 1.09 1.08 0.44 0.27
0% Strips GOI 2061(MD 22/08/2023) 0% Strips GOI 2061(MD 22/02/2030) 0% Strips GOI 2061(MD 22/08/2024) 8.20% GOI 0il SPL Bond 2023 (MD - 10/11/2023) 0% Strips GOI 2061(MD 22/02/2025) Corporate Debt 7.00% India Infradebt Ltd NCD (MD 12/11/2025) 7.79% LIC Housing Finance Ltd NCD (MD 18/10/2024) 7.45% LIC Housing Finance Ltd NCD (MD 18/10/2024) 7.45% LIC Housing Finance Ltd NCD (MD 13/01/2023) 5.32% LIC Housing Finance Ltd NCD (MD 30/11/2023) 5.69% REC Limited NCD (MD 30/9/2023) 8.82% Rural Electrification Corpn. Ltd. NCD	1.32           0.55           0.41           0.21           0.01           5.32           2.22           1.09           1.08           0.44           0.27           0.18
0% Strips GOI 2061 (MD 22/08/2023) 0% Strips GOI 2061 (MD 22/02/2030) 0% Strips GOI 2061 (MD 22/08/2024) 8.20% GOI 0il SPL Bond 2023 (MD - 10/11/2023) 0% Strips GOI 2061 (MD 22/02/2025) Corporate Debt 7.00% India Infradebt Ltd NCD (MD 12/11/2025) 7.79% LIC Housing Finance Ltd NCD (MD 18/10/2024) 7.45% LIC Housing Finance Ltd NCD (MD 18/10/2024) 5.32% LIC Housing Finance Ltd NCD (MD 130/11/2023) 5.32% LIC Housing Finance Ltd NCD (MD 30/11/2023) 5.69% REC Limited NCD (MD 30/09/2023) 8.82% Rural Electrification Corpn. Ltd. NCD (MD 12/04/2023)	1.32 0.55 0.41 0.21 0.01 <b>5.32</b> 2.22 1.09 1.08 0.44 0.27 0.18 0.05
0% Strips GOI 2061 (MD 22/08/2023) 0% Strips GOI 2061 (MD 22/02/2030) 0% Strips GOI 2061 (MD 22/08/2024) 8.20% GOI 0il SPL Bond 2023 (MD - 10/11/2023) 0% Strips GOI 2061 (MD 22/02/2025) Corporate Debt 7.00% India Infradebt Ltd NCD (MD 12/11/2025) 7.79% LIC Housing Finance Ltd NCD (MD 18/10/2024) 7.45% LIC Housing Finance Ltd NCD (MD 18/10/2024) 7.55% India Infradebt Ltd NCD (MD 14/06/2027) 5.32% LIC Housing Finance Ltd NCD (MD 30/11/2023) 5.69% REC Limited NCD (MD 30/09/2023) 8.82% Rural Electrification Corpn. Ltd. NCD (MD 12/04/2023) Equity	1.32           0.55           0.41           0.21           0.01           5.32           2.22           1.09           1.08           0.44           0.27           0.18           0.05           88.96
0% Strips GOI 2061(MD 22/08/2023) 0% Strips GOI 2061(MD 22/02/2030) 0% Strips GOI 2061(MD 22/08/2024) 8.20% GOI 0il SPL Bond 2023 (MD - 10/11/2023) 0% Strips GOI 2061(MD 22/02/2025) Corporate Debt 7.00% India Infradebt Ltd NCD (MD 12/11/2025) 7.79% LIC Housing Finance Ltd NCD (MD 18/10/2024) 7.45% LIC Housing Finance Ltd NCD (MD 18/10/2024) 7.45% LIC Housing Finance Ltd NCD (MD 18/10/2024) 5.32% LIC Housing Finance Ltd NCD (MD 13/01/2023) 5.69% REC Limited NCD (MD 13/09/2023) 8.82% Rural Electrification Corpn. Ltd. NCD (MD 12/04/2023) Equity Reliance Industries Limited	1.32 0.55 0.41 0.21 0.01 5.32 2.22 1.09 1.08 0.44 0.27 0.18 0.05 <b>88.96</b> 8.42
0% Strips GOI 2061 (MD 22/08/2023) 0% Strips GOI 2061 (MD 22/02/2030) 0% Strips GOI 2061 (MD 22/02/2024) 8.20% GOI 0il SPL Bond 2023 (MD - 10/11/2023) 0% Strips GOI 2061 (MD 22/02/2025) <b>Corporate Debt</b> 7.00% India Infradebt Ltd NCD (MD 12/11/2025) 7.79% LIC Housing Finance Ltd NCD (MD 18/10/2024) 7.45% LIC Housing Finance Ltd NCD (MD 10/02/2023) 6.75% India Infradebt Ltd NCD (MD 10/02/2023) 5.32% LIC Housing Finance Ltd NCD (MD 30/11/2023) 5.69% REC Limited NCD (MD 30/09/2023) 8.82% Rural Electrification Corpn. Ltd. NCD (MD 12/04/2023) <b>Equity</b> Reliance Industries Limited HDFC Bank Limited	1.32 0.55 0.41 0.21 0.01 5.32 2.22 1.09 1.08 0.44 0.27 0.18 0.05 88.96 8.842 6.92
0% Strips GOI 2061(MD 22/08/2023) 0% Strips GOI 2061(MD 22/02/2030) 0% Strips GOI 2061(MD 22/02/2024) 8.20% GOI 0il SPL Bond 2023 (MD - 10/11/2023) 0% Strips GOI 2061(MD 22/02/2025) <b>Corporate Debt</b> 7.00% India Infradebt Ltd NCD (MD 12/11/2025) 7.79% LIC Housing Finance Ltd NCD (MD 18/10/2024) 7.45% LIC Housing Finance Ltd NCD (MD 10/02/2023) 6.75% India Infradebt Ltd NCD (MD 11/06/2027) 5.32% LIC Housing Finance Ltd NCD (MD 10/02/2023) 8.82% Rural Electrification Corpn. Ltd. NCD (MD 12/04/2023) <b>Equity</b> Reliance Industries Limited HDFC Bank Limited	1.32 0.55 0.41 0.21 0.01 5.32 2.22 1.09 1.08 0.44 0.27 0.18 0.05 88.96 8.42 6.92 6.22
0% Strips GOI 2061 (MD 22/08/2023) 0% Strips GOI 2061 (MD 22/02/2030) 0% Strips GOI 2061 (MD 22/08/2024) 8.20% GOI 0il SPL Bond 2023 (MD - 10/11/2023) 0% Strips GOI 2061 (MD 22/02/2025) Corporate Debt 7.00% India Infradebt Ltd NCD (MD 12/11/2025) 7.79% LIC Housing Finance Ltd NCD (MD 18/10/2024) 7.45% LIC Housing Finance Ltd NCD (MD 18/10/2024) 7.45% LIC Housing Finance Ltd NCD (MD 10/02/2023) 6.75% India Infradebt Ltd NCD (MD 14/06/2027) 5.32% LIC Housing Finance Ltd NCD (MD 30/11/2023) 5.69% REC Limited NCD (MD 30/09/2023) 8.82% Rural Electrification Corpn. Ltd. NCD (MD 12/04/2023) Equity Reliance Industries Limited HDFC Bank Limited Infosys Limited Housing Development Finance Corporation Tata Consultancy Services Limited	1.32 0.55 0.41 0.21 0.01 <b>5.32</b> 2.22 1.09 1.08 0.44 0.27 0.18 0.05 <b>88.96</b> 8.42 6.92 6.22 5.91 4.26 3.42
0% Strips GOI 2061 (MD 22/08/2023) 0% Strips GOI 2061 (MD 22/02/2030) 0% Strips GOI 2061 (MD 22/08/2024) 8.20% GOI 0il SPL Bond 2023 (MD - 10/11/2023) 0% Strips GOI 2061 (MD 22/02/2025) Corporate Debt 7.00% India Infradebt Ltd NCD (MD 12/11/2025) 7.79% LIC Housing Finance Ltd NCD (MD 18/10/2024) 7.45% LIC Housing Finance Ltd NCD (MD 18/10/2024) 7.45% LIC Housing Finance Ltd NCD (MD 18/10/2023) 6.75% India Infradebt Ltd NCD (MD 14/106/2027) 5.32% LIC Housing Finance Ltd NCD (MD 30/11/2023) 5.69% REC Limited NCD (MD 30/09/2023) 8.82% Rural Electrification Corpn. Ltd. NCD (MD 12/04/2023) Equity Reliance Industries Limited HDFC Bank Limited Infosys Limited Housing Development Finance Corporation Tata Consultancy Services Limited ITC Limited	1.32 0.55 0.41 0.21 0.01 <b>5.32</b> 2.22 1.09 1.08 0.44 0.27 0.18 0.05 <b>88.96</b> 8.42 6.92 6.22 5.91 4.26 3.42 2.85
0% Strips GOI 2061(MD 22/08/2023) 0% Strips GOI 2061(MD 22/02/2030) 0% Strips GOI 2061(MD 22/02/2030) 8.20% GOI 0il SPL Bond 2023 (MD - 10/11/2023) 0% Strips GOI 2061(MD 22/02/2025) Corporate Debt 7.00% India Infradebt Ltd NCD (MD 12/11/2025) 7.79% LIC Housing Finance Ltd NCD (MD 18/10/2024) 7.45% LIC Housing Finance Ltd NCD (MD 18/10/2024) 7.45% LIC Housing Finance Ltd NCD (MD 18/10/2024) 5.32% LIC Housing Finance Ltd NCD (MD 10/10/2023) 5.32% LIC Housing Finance Ltd NCD (MD 10/1/2023) 5.69% REC Limited NCD (MD 30/9/2023) 8.82% Rural Electrification Corpn. Ltd. NCD (MD 12/04/2023) Equity Reliance Industries Limited HDFC Bank Limited Infosys Limited Infosys Limited Housing Development Finance Corporation Tata Consultancy Services Limited ITC Limited Kotak Mahindra Bank Limited	1.32           0.55           0.41           0.21           0.01           5.32           2.22           1.09           1.08           0.44           0.27           0.18           0.05           88.96           8.42           6.92           5.91           4.26           3.42           2.85           2.64
0% Strips GOI 2061(MD 22/08/2023) 0% Strips GOI 2061(MD 22/02/2030) 0% Strips GOI 2061(MD 22/02/2030) 8.20% GOI 2061(MD 22/02/2024) 8.20% GOI 2061(MD 22/02/2025) Corporate Debt 7.00% India Infradebt Ltd NCD (MD 12/11/2025) 7.79% LIC Housing Finance Ltd NCD (MD 18/10/2024) 7.45% LIC Housing Finance Ltd NCD (MD 18/10/2024) 7.45% LIC Housing Finance Ltd NCD (MD 18/10/2024) 7.45% LIC Housing Finance Ltd NCD (MD 18/10/2024) 5.32% LIC Housing Finance Ltd NCD (MD 13/01/2023) 5.32% LIC Housing Finance Ltd NCD (MD 13/01/2023) 5.69% Ret C Limited NCD (MD 13/09/2023) 8.82% Rural Electrification Corpn. Ltd. NCD (MD 12/04/2023) Equity Reliance Industries Limited HDFC Bank Limited IDFC Bank Limited Infosys Limited Infosy	1.32           0.55           0.41           0.21           0.01           5.32           2.22           1.09           1.08           0.44           0.27           0.18           0.05           88.96           8.42           6.92           5.91           4.26           3.42           2.85           2.64           2.45
0% Strips GOI 2061 (MD 22/08/2023) 0% Strips GOI 2061 (MD 22/02/2030) 0% Strips GOI 2061 (MD 22/08/2024) 8.20% GOI 0il SPL Bond 2023 (MD - 10/11/2023) 0% Strips GOI 2061 (MD 22/02/2025) Corporate Debt 7.00% India Infradebt Ltd NCD (MD 12/11/2025) 7.79% LIC Housing Finance Ltd NCD (MD 18/10/2024) 7.45% LIC Housing Finance Ltd NCD (MD 10/02/2023) 6.75% India Infradebt Ltd NCD (MD 10/02/2023) 5.69% REC Limited NCD (MD 30/09/2023) 8.82% Rural Electrification Corpn. Ltd. NCD (MD 12/04/2023) Equity Reliance Industries Limited HDFC Bank Limited Infosys Limited Housing Development Finance Corporation Tata Consultancy Services Limited ITC Limited Kotak Mahindra Bank Limited Larsen And Toubro Limited	1.32           0.55           0.41           0.21           0.01           5.32           2.22           1.09           1.08           0.44           0.27           0.18           0.05           88.96           8.42           6.92           6.22           5.91           4.26           3.42           2.85           2.64           2.45           2.39
0% Strips GOI 2061 (MD 22/08/2023) 0% Strips GOI 2061 (MD 22/02/2030) 0% Strips GOI 2061 (MD 22/08/2024) 8.20% GOI 0il SPL Bond 2023 (MD - 10/11/2023) 0% Strips GOI 2061 (MD 22/02/2025) Corporate Debt 7.00% India Infradebt Ltd NCD (MD 12/11/2025) 7.79% LIC Housing Finance Ltd NCD (MD 18/10/2024) 7.45% LIC Housing Finance Ltd NCD (MD 10/02/2023) 6.75% India Infradebt Ltd NCD (MD 10/02/2023) 5.69% REC Limited NCD (MD 30/09/2023) 8.82% Rural Electrification Corpn. Ltd. NCD (MD 12/04/2023) Equity Reliance Industries Limited HDFC Bank Limited IDCC Bank Limited IDCI Bank Limited ICCI Bank Limited Housing Development Finance Corporation Tata Consultancy Services Limited Housing Development Finance Corporation Tata Consultancy Services Limited Housing Development Finance Corporation Tata Consultancy Services Limited Hindustan Unilever Limited Hindustan Unilever Limited Hindustan Unilever Limited	1.32           0.55           0.41           0.21           0.01           5.32           2.22           1.09           1.08           0.44           0.27           0.18           0.05           88.96           8.42           6.92           5.91           4.26           3.42           2.64           2.45           2.39           2.26
0% Strips GOI 2061(MD 22/08/2023) 0% Strips GOI 2061(MD 22/02/2030) 0% Strips GOI 2061(MD 22/08/2024) 8.20% GOI 0il SPL Bond 2023 (MD - 10/11/2023) 0% Strips GOI 2061(MD 22/02/2025) Corporate Debt 7.00% India Infradebt Ltd NCD (MD 12/11/2025) 7.79% LIC Housing Finance Ltd NCD (MD 18/10/2024) 7.45% LIC Housing Finance Ltd NCD (MD 18/10/2024) 7.45% LIC Housing Finance Ltd NCD (MD 10/02/2023) 6.75% India Infradebt Ltd NCD (MD 14/06/2027) 5.32% LIC Housing Finance Ltd NCD (MD 30/11/2023) 5.69% REC Limited NCD (MD 30/09/2023) 8.82% Rural Electrification Corpn. Ltd. NCD (MD 12/04/2023) Equity Reliance Industries Limited HDFC Bank Limited ICICI Bank Limited ICICI Bank Limited Housing Development Finance Corporation Tata Consultancy Services Limited Housing Development Finance MC Kotak Mahindra Bank Limited Larsen And Toubro Limited Hindustan Unilever Limited Axis Bank Limited State Bank Of India	1.32           0.55           0.41           0.21           0.01           5.32           2.22           1.09           1.08           0.44           0.27           0.18           0.05           88.96           8.42           6.92           5.91           4.26           3.42           2.64           2.45           2.39           2.26           2.19
0% Strips GOI 2061(MD 22/08/2023) 0% Strips GOI 2061(MD 22/02/2030) 0% Strips GOI 2061(MD 22/02/2030) 8.20% GOI 0il SPL Bond 2023 (MD - 10/11/2023) 0% Strips GOI 2061(MD 22/02/2025) Corporate Debt 7.00% India Infradebt Ltd NCD (MD 12/11/2025) 7.79% LIC Housing Finance Ltd NCD (MD 18/10/2024) 7.45% LIC Housing Finance Ltd NCD (MD 18/10/2024) 7.45% LIC Housing Finance Ltd NCD (MD 10/10/2023) 6.75% India Infradebt Ltd NCD (MD 10/10/2023) 5.32% LIC Housing Finance Ltd NCD (MD 30/11/2023) 5.32% LIC Housing Finance Ltd NCD (MD 30/11/2023) 5.69% REC Limited NCD (MD 30/09/2023) 8.82% Rural Electrification Corpn. Ltd. NCD (MD 12/04/2023) Equity Reliance Industries Limited HDFC Bank Limited Infosys Limited Housing Development Finance Corporation Tata Consultancy Services Limited Housing Development Finance Corporation Tata Consultancy Services Limited Housing Development Finance Corporation Tata Consultancy Services Limited Housing Lowelopment Finance Corporation Tata Consultancy Services Limited Hindustan Unilever Limited Kotak Mahindra Bank Limited Larsen And Toubro Limited Hindustan Unilever Limited State Bank Limited Bharti Airtel Limited	1.32           0.55           0.41           0.21           0.01           5.32           2.22           1.09           1.08           0.44           0.27           0.18           0.05           88.96           8.42           6.92           5.91           4.26           3.42           2.85           2.64           2.45           2.39           2.26           2.19           2.16
0% Strips GOI 2061(MD 22/08/2023) 0% Strips GOI 2061(MD 22/02/2030) 0% Strips GOI 2061(MD 22/02/2030) 0% Strips GOI 2061(MD 22/02/2024) 8.20% GOI 0il SPL Bond 2023 (MD - 10/11/2023) 0% Strips GOI 2061(MD 22/02/2025) Corporate Debt 7.00% India Infradebt Ltd NCD (MD 12/11/2025) 7.79% LIC Housing Finance Ltd NCD (MD 18/10/2024) 7.45% LIC Housing Finance Ltd NCD (MD 18/10/2024) 7.45% LIC Housing Finance Ltd NCD (MD 18/10/2023) 6.75% India Infradebt Ltd NCD (MD 14/106/2027) 5.32% LIC Housing Finance Ltd NCD (MD 30/11/2023) 5.69% REC Limited NCD (MD 30/09/2023) 8.82% Rural Electrification Corpn. Ltd. NCD (MD 12/04/2023) Equity Reliance Industries Limited HDFC Bank Limited ICICI Bank Limited Infosys Limited Housing Development Finance Corporation Tata Consultancy Services Limited ITC Limited Kotak Mahindra Bank Limited Larsen And Toubro Limited Hindustan Unilever Limited Hindustan Unilever Limited State Bank Limited Bajaj Finance Limited	1.32           0.55           0.41           0.21           0.01           5.32           2.22           1.09           1.08           0.44           0.27           0.18           0.05           88.96           8.42           6.92           5.91           4.26           3.42           2.85           2.64           2.45           2.39           2.16           1.40
0% Strips GOI 2061(MD 22/08/2023) 0% Strips GOI 2061(MD 22/02/2030) 0% Strips GOI 2061(MD 22/02/2030) 8.20% GOI 0il SPL Bond 2023 (MD - 10/11/2023) 0% Strips GOI 2061(MD 22/02/2025) Corporate Debt 7.00% India Infradebt Ltd NCD (MD 12/11/2025) 7.79% LIC Housing Finance Ltd NCD (MD 18/10/2024) 7.45% LIC Housing Finance Ltd NCD (MD 18/10/2024) 7.45% LIC Housing Finance Ltd NCD (MD 18/10/2024) 5.32% LIC Housing Finance Ltd NCD (MD 13/01/2023) 5.32% LIC Housing Finance Ltd NCD (MD 13/01/2023) 5.32% LIC Housing Finance Ltd NCD (MD 13/01/2023) 5.32% LIC Housing Finance Ltd NCD (MD 13/01/2023) 8.82% Rural Electrification Corpn. Ltd. NCD (MD 12/04/2023) Equity Reliance Industries Limited HDFC Bank Limited IICCI Bank Limited IICCI Bank Limited IICCI Bank Limited IICCI Bank Limited IICCI Bank Limited IICC Limited Kotak Mahindra Bank Limited Larsen And Toubro Limited Hindustan Unilever Limited Axis Bank Limited State Bank Of India Bajaj Finance Limited Maruti Suzuki India Limited	1.32           0.55           0.41           0.21           0.01           5.32           2.22           1.09           1.08           0.44           0.27           0.18           0.05           88.96           8.42           6.92           6.22           5.91           3.42           2.85           2.64           2.45           2.19           2.16           1.40           1.28
0% Strips GOI 2061(MD 22/08/2023) 0% Strips GOI 2061(MD 22/02/2030) 0% Strips GOI 2061(MD 22/08/2024) 8.20% GOI 0il SPL Bond 2023 (MD - 10/11/2023) 0% Strips GOI 2061(MD 22/02/2025) Corporate Debt 7.00% India Infradebt Ltd NCD (MD 12/11/2025) 7.79% LIC Housing Finance Ltd NCD (MD 18/10/2024) 7.45% LIC Housing Finance Ltd NCD (MD 10/02/2023) 6.75% India Infradebt Ltd NCD (MD 10/02/2023) 5.69% REC Limited NCD (MD 30/09/2023) 8.82% Rural Electrification Corpn. Ltd. NCD (MD 12/04/2023) Equity Reliance Industries Limited HDFC Bank Limited IICICI Bank Limited IICICI Bank Limited Infosys Limited HDFC Bank Limited IICICI Bank Limited IICI Bank Limited IICI Bank Limited IICI Bank Limited IICI Bank Limited Bharti Airtel Limited State Bank Of India Bharti Airtel Limited Maruti Suzuki India Limited Maruti Suzuki India Limited Maindra And Mahindra Limited	1.32           0.55           0.41           0.21           0.01           5.32           2.22           1.09           1.08           0.44           0.27           0.18           0.05           88.96           8.42           6.92           6.22           5.91           4.26           3.42           2.85           2.64           2.45           2.39           2.16           1.40           1.28           1.21
0% Strips GOI 2061(MD 22/08/2023) 0% Strips GOI 2061(MD 22/02/2030) 0% Strips GOI 2061(MD 22/08/2024) 8.20% GOI 0il SPL Bond 2023 (MD - 10/11/2023) 0% Strips GOI 2061(MD 22/02/2025) Corporate Debt 7.00% India Infradebt Ltd NCD (MD 12/11/2025) 7.79% LIC Housing Finance Ltd NCD (MD 18/10/2024) 7.45% LIC Housing Finance Ltd NCD (MD 10/02/2023) 6.75% India Infradebt Ltd NCD (MD 11/06/2027) 5.32% LIC Housing Finance Ltd NCD (MD 30/11/2023) 5.69% REC Limited NCD (MD 30/09/2023) 8.82% Rural Electrification Corpn. Ltd. NCD (MD 12/04/2023) Equity Reliance Industries Limited HDFC Bank Limited IICC Bank Limited IICC Bank Limited IICC Bank Limited IICC Bank Limited Housing Development Finance Corporation Tata Consultancy Services Limited Hausing Development Finance Corporation Tata Consultancy Services Limited Hindustan Unilever Limited Hindustan Unilever Limited Hindustan Unilever Limited Hindustan Unilever Limited Handustan Unilever Limited Handustan Unilever Limited Maruti Suzuki India Limited Maruti Suzuki India Limited Mahindra And Mahindra Limited HALDA And Mahindra Limited HALDA And Mahindra Limited Holt Technologies Limited	1.32           0.55           0.41           0.21           0.01           5.32           2.22           1.09           1.08           0.44           0.27           0.18           0.05           88.96           8.42           6.92           5.91           4.26           3.42           2.85           2.64           2.45           2.39           2.26           2.19           2.16           1.40           1.28           1.21           1.19
0% Strips GOI 2061(MD 22/08/2023) 0% Strips GOI 2061(MD 22/02/2030) 0% Strips GOI 2061(MD 22/08/2024) 8.20% GOI 0il SPL Bond 2023 (MD - 10/11/2023) 0% Strips GOI 2061(MD 22/02/2025) Corporate Debt 7.00% India Infradebt Ltd NCD (MD 12/11/2025) 7.79% LIC Housing Finance Ltd NCD (MD 18/10/2024) 7.45% LIC Housing Finance Ltd NCD (MD 10/02/2023) 6.75% India Infradebt Ltd NCD (MD 10/02/2023) 5.69% REC Limited NCD (MD 30/09/2023) 8.82% Rural Electrification Corpn. Ltd. NCD (MD 12/04/2023) Equity Reliance Industries Limited HDFC Bank Limited IICICI Bank Limited IICICI Bank Limited Infosys Limited HDFC Bank Limited IICICI Bank Limited IICI Bank Limited IICI Bank Limited IICI Bank Limited IICI Bank Limited Bharti Airtel Limited State Bank Of India Bharti Airtel Limited Maruti Suzuki India Limited Maruti Suzuki India Limited Maindra And Mahindra Limited	1.32           0.55           0.41           0.21           0.01           5.32           2.22           1.09           1.08           0.44           0.27           0.18           0.05           88.96           8.42           6.92           6.22           5.91           4.26           3.42           2.85           2.64           2.45           2.39           2.16           1.40           1.28           1.21

## Figures in percentage (%)

	1.00
Dalmia Bharat Limited	0.94
Ultratech Cement Limited	0.93
Honeywell Automation India Ltd Tata Motors Limited	0.92
Titan Company Limited	0.90
Power Grid Corporation Of India Limited	0.87
Hindalco Industries Limited	0.74
Archean Chemicals Limited	0.73
Eicher Motors Limited	0.63
Bajaj Finserv Limited	0.62
HDFC Standard Life Insurance Company Limited	0.61
Ambuja Cements Limited	0.61
Tech Mahindra Limited Nestle India Limited	0.60
Cipla Limited FV 2	0.60
UPL Limited	0.55
SBI Life Insurance Company Limited	0.54
NHPC Limited	0.54
Indusind Bank Limited	0.52
Wipro Limited	0.51
Bajaj Auto Limited	0.50
Sona Blw Precision Forgings Limited	0.50
Dr Reddy Laboratories Glaxosmithkline Pharmaceuticals Limited	0.48
Uniparts India Limited	0.47
Shoppers Stop Limited	0.47
Apollo Hospitals Enterprise Limited	0.46
Trent Ltd	0.46
Adani Ports And Special Economic Zone Limited	0.46
Ashok Leyland Limited FV 1	0.45
Blue Dart Express Ltd	0.42
Dabur India Limited	0.41
Bharat Electronics Limited	0.41
Apollo Tyres Limited Tata Power Company Limited	0.40
Sula Vineyards Limited	0.40
Max Financial Services Limited	0.35
Zee Entertainment Enterprises Limited	0.33
zee Entertainment Enterprises Limited	0.55
Westlife Foodworld Limited	0.33
Westlife Foodworld Limited Divis Laboratories Limited	0.33 0.33
Westlife Foodworld Limited Divis Laboratories Limited Supriya Lifescience Limited	0.33 0.33 0.33
Westlife Foodworld Limited Divis Laboratories Limited Supriya Lifescience Limited GE Power India Limited	0.33 0.33 0.33 0.32
Westlife Foodworld Limited Divis Laboratories Limited Supriya Lifescience Limited GE Power India Limited Coal India Limited	0.33 0.33 0.33 0.32 0.32
Westlife Foodworld Limited Divis Laboratories Limited Supriya Lifescience Limited GE Power India Limited Coal India Limited Oil And Natural Gas Corporation Limited	0.33 0.33 0.33 0.32 0.32 0.32 0.32
Westlife Foodworld Limited Divis Laboratories Limited Supriya Lifescience Limited GE Power India Limited Coal India Limited Oil And Natural Gas Corporation Limited Tata Consumer Products Ltd	0.33 0.33 0.33 0.32 0.32
Westlife Foodworld Limited Divis Laboratories Limited Supriya Lifescience Limited GE Power India Limited Coal India Limited Oil And Natural Gas Corporation Limited	0.33 0.33 0.32 0.32 0.32 0.32 0.32 0.32
Westlife Foodworld Limited Divis Laboratories Limited Supriya Lifescience Limited GE Power India Limited Coal India Limited Oil And Natural Gas Corporation Limited Tata Consumer Products Ltd Bajaj Electricals Limited	0.33 0.33 0.32 0.32 0.32 0.32 0.32 0.32
Westlife Foodworld Limited Divis Laboratories Limited Supriya Lifescience Limited GE Power India Limited Coal India Limited Oil And Natural Gas Corporation Limited Oil And Natural Gas Corporation Limited Tata Consumer Products Ltd Bajaj Electricals Limited Hindustan Aeronautics Ltd Crompton Greaves Consumer Electricals Limited MTAR Technologies	0.33 0.33 0.32 0.32 0.32 0.32 0.32 0.29 0.29 0.29 0.29
Westlife Foodworld Limited Divis Laboratories Limited Supriya Lifescience Limited GE Power India Limited Coal India Limited Oil And Natural Gas Corporation Limited Oil And Natural Gas Corporation Limited Tata Consumer Products Ltd Bajaj Electricals Limited Hindustan Aeronautics Ltd Crompton Greaves Consumer Electricals Limited MTAR Technologies Indian Oil Corporation Limited	0.33 0.33 0.32 0.32 0.32 0.32 0.32 0.29 0.29 0.29 0.29 0.29 0.29 0.29
Westlife Foodworld Limited Divis Laboratories Limited Supriya Lifescience Limited GE Power India Limited Coal India Limited Oil And Natural Gas Corporation Limited Tata Consumer Products Ltd Bajaj Electricals Limited Hindustan Aeronautics Ltd Crompton Greaves Consumer Electricals Limited MTAR Technologies Indian Oil Corporation Limited Nazara Technologies Ltd	0.33 0.33 0.32 0.32 0.32 0.32 0.32 0.29 0.29 0.29 0.29 0.29 0.29 0.28 0.27
Westlife Foodworld Limited Divis Laboratories Limited Supriya Lifescience Limited GE Power India Limited Coal India Limited Oil And Natural Gas Corporation Limited Tata Consumer Products Ltd Bajaj Electricals Limited Hindustan Aeronautics Ltd Crompton Greaves Consumer Electricals Limited MTAR Technologies Indian Oil Corporation Limited Nazara Technologies Ltd Barbeque Nation Hospitality Ltd	0.33 0.33 0.32 0.32 0.32 0.32 0.29 0.29 0.29 0.29 0.29 0.29 0.28 0.27
Westlife Foodworld Limited Divis Laboratories Limited Supriya Lifescience Limited GE Power India Limited Coal India Limited Oil And Natural Gas Corporation Limited Tata Consumer Products Ltd Bajaj Electricals Limited Hindustan Aeronautics Ltd Crompton Greaves Consumer Electricals Limited MTAR Technologies Indian Oil Corporation Limited Nazara Technologies Ltd Barbeque Nation Hospitality Ltd Syrma Sgs Technology Limited	0.33 0.33 0.32 0.32 0.32 0.32 0.29 0.29 0.29 0.29 0.29 0.29 0.28 0.27 0.27
Westlife Foodworld Limited Divis Laboratories Limited Supriya Lifescience Limited GE Power India Limited Coal India Limited Oil And Natural Gas Corporation Limited Tata Consumer Products Ltd Bajaj Electricals Limited Hindustan Aeronautics Ltd Crompton Greaves Consumer Electricals Limited MTAR Technologies Indian Oil Corporation Limited Nazara Technologies Ltd Barbeque Nation Hospitality Ltd	0.33 0.33 0.32 0.32 0.32 0.32 0.29 0.29 0.29 0.29 0.29 0.29 0.28 0.27
Westlife Foodworld Limited Divis Laboratories Limited Supriya Lifescience Limited GE Power India Limited Coal India Limited Oil And Natural Gas Corporation Limited Tata Consumer Products Ltd Bajaj Electricals Limited Hindustan Aeronautics Ltd Crompton Greaves Consumer Electricals Limited MTAR Technologies Indian Oil Corporation Limited Nazara Technologies Ltd Barbeque Nation Hospitality Ltd Syrma Sgs Technology Limited Cholamandalam Investment And Finance Company Ltd	0.33 0.33 0.32 0.32 0.32 0.29 0.29 0.29 0.29 0.29 0.29 0.29 0.2
Westlife Foodworld Limited Divis Laboratories Limited Supriya Lifescience Limited GE Power India Limited Coal India Limited Oil And Natural Gas Corporation Limited Tata Consumer Products Ltd Bajaj Electricals Limited Hindustan Aeronautics Ltd Crompton Greaves Consumer Electricals Limited MTAR Technologies Indian Oil Corporation Limited Nazara Technologies Ltd Barbeque Nation Hospitality Ltd Syrma Sgs Technology Limited Cholamandalam Investment And Finance Company Ltd DLF Limited	0.33 0.33 0.32 0.32 0.32 0.29 0.29 0.29 0.29 0.29 0.29 0.29 0.2
Westlife Foodworld Limited Divis Laboratories Limited Supriya Lifescience Limited GE Power India Limited Coal India Limited Oil And Natural Gas Corporation Limited Tata Consumer Products Ltd Bajaj Electricals Limited Hindustan Aeronautics Ltd Crompton Greaves Consumer Electricals Limited MTAR Technologies Indian Oil Corporation Limited Nazara Technologies Ltd Barbeque Nation Hospitality Ltd Syrma Sgs Technology Limited Cholamandalam Investment And Finance Company Ltd DLF Limited GAIL (India) Limited Mahindra Logistics Limited	0.33 0.33 0.32 0.32 0.32 0.32 0.29 0.29 0.29 0.29 0.29 0.29 0.29 0.2
Westlife Foodworld Limited         Divis Laboratories Limited         Supriya Lifescience Limited         GE Power India Limited         Coal India Limited         Oil And Natural Gas Corporation Limited         Tata Consumer Products Ltd         Bajaj Electricals Limited         Hindustan Aeronautics Ltd         Compton Greaves Consumer Electricals Limited         MTAR Technologies         Indian Oil Corporation Limited         Nazara Technologies Ltd         Barbeque Nation Hospitality Ltd         Syrma Sgs Technology Limited         Cholamandalam Investment And Finance Company Ltd         DLF Limited         GAIL (India) Limited	0.33 0.33 0.32 0.32 0.32 0.32 0.29 0.29 0.29 0.29 0.29 0.29 0.29 0.2
Westlife Foodworld Limited Divis Laboratories Limited Supriya Lifescience Limited GE Power India Limited Coal India Limited Oil And Natural Gas Corporation Limited Tata Consumer Products Ltd Bajaj Electricals Limited Hindustan Aeronautics Ltd Crompton Greaves Consumer Electricals Limited MTAR Technologies Indian Oil Corporation Limited Nazara Technologies Ltd Barbeque Nation Hospitality Ltd Syrma Sgs Technology Limited Cholamandalam Investment And Finance Company Ltd DLF Limited GAIL (India) Limited Mahindra Logistics Limited	0.33 0.33 0.32 0.32 0.32 0.32 0.29 0.29 0.29 0.29 0.29 0.29 0.29 0.2
Westlife Foodworld Limited         Divis Laboratories Limited         Supriya Lifescience Limited         GE Power India Limited         Coal India Limited         Oil And Natural Gas Corporation Limited         Tata Consumer Products Ltd         Bajaj Electricals Limited         Hindustan Aeronautics Ltd         Crompton Greaves Consumer Electricals Limited         MTAR Technologies         Indian Oil Corporation Limited         Nazara Technologies Ltd         Barbeque Nation Hospitality Ltd         Syrma Sgs Technology Limited         Chalmandalam Investment And Finance Company Ltd         DLF Limited         GAIL (India) Limited         Mahindra Logistics Limited         Indian Hotels Co. Limited         Bharat Forge Limited FV 2         MMI, Deposits, CBL0 & Others         Trep-01 Feb 2023	0.33 0.33 0.32 0.32 0.32 0.32 0.29 0.29 0.29 0.29 0.29 0.29 0.29 0.2
Westlife Foodworld Limited Divis Laboratories Limited Supriya Lifescience Limited GE Power India Limited Coal India Limited Oil And Natural Gas Corporation Limited Tata Consumer Products Ltd Bajaj Electricals Limited Hindustan Aeronautics Ltd Crompton Greaves Consumer Electricals Limited MTAR Technologies Indian Oil Corporation Limited Nazara Technologies Ltd Barbeque Nation Hospitality Ltd Syrma Sgs Technology Limited Cholamandalam Investment And Finance Company Ltd DLF Limited Mahindra Logistics Limited Indian Hotels Co. Limited Natura Forge Limited MAIN Poposits, CBLO & Others Trep-01 Feb 2023 Aditya Birla Sun Life Banking ETF	0.33 0.33 0.32 0.32 0.32 0.29 0.29 0.29 0.29 0.29 0.29 0.29 0.29 0.29 0.29 0.29 0.27 0.27 0.27 0.27 0.27 0.27 0.27 0.27 0.27 0.27 0.27 0.25 0.24 0.20 0.19 0.17 0.17 0.17 0.17 0.25 0.24 0.20 0.19 0.25 0.24 0.25 0.24 0.25 0.24 0.27 0.25 0.24 0.24 0.24 0.25 0.24 0.24 0.25 0.24 0.25 0.24 0.27 0.25 0.24 0.19 0.17 0.25 0.24 0.19 0.17 0.27 0.25 0.24 0.19 0.17 0.25 0.24 0.19 0.17 0.27 0.25 0.24 0.17 0.17 0.27
Westlife Foodworld Limited         Divis Laboratories Limited         Supriya Lifescience Limited         GE Power India Limited         Coal India Limited         Oil And Natural Gas Corporation Limited         Tata Consumer Products Ltd         Bajaj Electricals Limited         Hindustan Aeronautics Ltd         Crompton Greaves Consumer Electricals Limited         MTAR Technologies         Indian Oil Corporation Limited         Nazara Technologies Ltd         Barbeque Nation Hospitality Ltd         Syrma Sgs Technology Limited         Cholamandalam Investment And Finance Company Ltd         DLF Limited         GAIL (India) Limited Nahindra Logistics Limited         Mahindra Logistics Limited         Indian Hotels Co. Limited         Bharat Forge Limited FV 2         MMI, Deposits, CBLO & Others         Trep-01 Feb 2023         Aditya Birla Sun Life Banking ETF         NABARD CD (MD 17/02/2023)	0.33 0.33 0.32 0.32 0.32 0.29 0.27 0.27 0.27 0.27 0.27 0.27 0.27 0.27 0.25 0.24 0.20 0.19 0.19 0.24 0.29 0.29 0.29 0.27 0.27 0.27 0.25 0.24 0.29 0.19 0.19 0.25 0.24 0.29 0.19 0.19 0.25 0.24 0.29 0.19 0.17 0.25 0.24 0.25 0.19 0.17 0.17 0.25 0.24 0.27 0.25 0.24 0.29 0.19 0.17 0.17 0.25 0.24 0.25 0.24 0.25 0.24 0.25 0.24 0.25 0.24 0.25 0.25 0.25 0.24 0.25 0.45 0.45 0.45 0.45 0.45 0.45 0.45 0.45 0.55 0.55 0.55 0.55 0.55 0.55 0.55 0.55 0.55 0.55 0.45 0.55
Westlife Foodworld Limited Divis Laboratories Limited Supriya Lifescience Limited GE Power India Limited Coal India Limited Oil And Natural Gas Corporation Limited Tata Consumer Products Ltd Bajaj Electricals Limited Hindustan Aeronautics Ltd Crompton Greaves Consumer Electricals Limited MTAR Technologies Indian Oil Corporation Limited Nazara Technologies Ltd Barbeque Nation Hospitality Ltd Syrma Sgs Technology Limited Cholamandalam Investment And Finance Company Ltd DLF Limited Mahindra Logistics Limited Indian Hotels Co. Limited Natura Forge Limited MAIN Poposits, CBLO & Others Trep-01 Feb 2023 Aditya Birla Sun Life Banking ETF	0.33 0.33 0.32 0.32 0.32 0.29 0.29 0.29 0.29 0.29 0.29 0.29 0.29 0.29 0.29 0.29 0.27 0.27 0.27 0.27 0.27 0.27 0.27 0.27 0.27 0.27 0.27 0.25 0.24 0.20 0.19 0.17 0.17 0.17 0.17 0.25 0.24 0.20 0.19 0.25 0.24 0.25 0.24 0.25 0.24 0.27 0.25 0.24 0.24 0.24 0.25 0.24 0.24 0.25 0.24 0.25 0.24 0.27 0.25 0.24 0.19 0.17 0.25 0.24 0.19 0.17 0.27 0.25 0.24 0.19 0.17 0.25 0.24 0.19 0.17 0.27 0.25 0.24 0.17 0.17 0.27
Westlife Foodworld Limited         Divis Laboratories Limited         Supriya Lifescience Limited         GE Power India Limited         Coal India Limited         Oil And Natural Gas Corporation Limited         Tata Consumer Products Ltd         Bajaj Electricals Limited         Hindustan Aeronautics Ltd         Crompton Greaves Consumer Electricals Limited         MTAR Technologies         Indian Oil Corporation Limited         Nazara Technologies Ltd         Barbeque Nation Hospitality Ltd         Syrma Sgs Technology Limited         Cholamandalam Investment And Finance Company Ltd         DLF Limited         GAIL (India) Limited Nahindra Logistics Limited         Mahindra Logistics Limited         Indian Hotels Co. Limited         Bharat Forge Limited FV 2         MMI, Deposits, CBLO & Others         Trep-01 Feb 2023         Aditya Birla Sun Life Banking ETF         NABARD CD (MD 17/02/2023)	0.33 0.33 0.32 0.32 0.32 0.29 0.27 0.27 0.27 0.27 0.27 0.27 0.27 0.27 0.25 0.24 0.20 0.19 0.19 0.29 0.29 0.29 0.29 0.27 0.27 0.27 0.27 0.25 0.24 0.29 0.19 0.19 0.25 0.24 0.29 0.19 0.19 0.25 0.24 0.29 0.19 0.17 0.25 0.24 0.25 0.19 0.17 0.17 0.25 0.24 0.27 0.25 0.24 0.29 0.19 0.17 0.17 0.25 0.24 0.25 0.24 0.25 0.24 0.25 0.24 0.25 0.25 0.24 0.25 0.25 0.24 0.25 0.45 0.45 0.45 0.45 0.45 0.45 0.45 0.45 0.55 0.55 0.55 0.55 0.55 0.55 0.55 0.55 0.55 0.55 0.45 0.55
Westlife Foodworld Limited Divis Laboratories Limited Supriya Lifescience Limited GE Power India Limited Coal India Limited Oil And Natural Gas Corporation Limited Tata Consumer Products Ltd Bajaj Electricals Limited Hindustan Aeronautics Ltd Crompton Greaves Consumer Electricals Limited MTAR Technologies Indian Oil Corporation Limited Nazara Technologies Ltd Barbeque Nation Hospitality Ltd Syrma Sgs Technology Limited Cholamandalam Investment And Finance Company Ltd DLF Limited GAIL (India) Limited Nabindra Logistics Limited Indian Hotels Co. Limited Bharat Forge Limited FV 2 MMI, Deposits, CBL0 & Others Trep-01 Feb 2023 Aditya Birla Sun Life Banking ETF NABARD CD (MD 17/02/2023) Cash & Cash Equivalent	0.33 0.33 0.32 0.32 0.32 0.29 0.27 0.27 0.27 0.27 0.27 0.27 0.27 0.27 0.25 0.24 0.20 0.19 0.19 0.29 0.29 0.29 0.29 0.27 0.27 0.27 0.27 0.25 0.24 0.29 0.19 0.19 0.25 0.24 0.29 0.19 0.19 0.25 0.24 0.29 0.19 0.17 0.25 0.24 0.25 0.19 0.17 0.17 0.25 0.24 0.27 0.25 0.24 0.29 0.19 0.17 0.17 0.25 0.24 0.25 0.24 0.25 0.24 0.25 0.24 0.25 0.25 0.24 0.25 0.25 0.24 0.25 0.45 0.45 0.45 0.45 0.45 0.45 0.45 0.45 0.55 0.55 0.55 0.55 0.55 0.55 0.55 0.55 0.55 0.55 0.45 0.55
Westlife Foodworld Limited         Divis Laboratories Limited         Supriya Lifescience Limited         GE Power India Limited         Coal India Limited         Oil And Natural Gas Corporation Limited         Tata Consumer Products Ltd         Bajaj Electricals Limited         Hindustan Aeronautics Ltd         Crompton Greaves Consumer Electricals Limited         MTAR Technologies         Indian Oil Corporation Limited         Nazara Technologies Ltd         Barbeque Nation Hospitality Ltd         Syrma Sgs Technology Limited         Cholamandalam Investment And Finance Company Ltd         DLF Limited         GAIL (India) Limited Hotels Co. Limited         Mahindra Logistics Limited         Indian Hotels Co. Limited         Bharat Forge Limited FV 2         MMI, Deposits, CBLO & Others         Trep-01 Feb 2023         Aditya Birla Sun Life Banking ETF         NABARD CD (MD 17/02/2023)         Cash & Cash Equivalent	0.33 0.33 0.32 0.32 0.32 0.29 0.27 0.27 0.27 0.27 0.27 0.27 0.27 0.27 0.27 0.27 0.27 0.27 0.27 0.27 0.25 0.24 0.20 0.17 0.25 0.24 0.17 0.55 0.44 0.53 0.45 0.45 0.78 0.78 0.78 0.78 0.78 0.78 0.77 0.78 0
Westlife Foodworld Limited         Divis Laboratories Limited         Supriya Lifescience Limited         GE Power India Limited         Coal India Limited         Oil And Natural Gas Corporation Limited         Tata Consumer Products Ltd         Bajaj Electricals Limited         Hindustan Aeronautics Ltd         Crompton Greaves Consumer Electricals Limited         MTAR Technologies         India Oil Corporation Limited         Nazara Technologies Ltd         Barbeque Nation Hospitality Ltd         Syrma Sgs Technology Limited         Cholamandalam Investment And Finance Company Ltd         DLF Limited         GALL (India) Limited         Mahindra Logistics Limited         Indian Hotels Co. Limited         Bharat Forge Limited FV 2         MMI, Deposits, CBLO & Others         Trep-O1 Feb 2023         Aditya Birla Sun Life Banking ETF         NABARD CD (MD 17/02/2023)         Cash & Cash Equivalent         Bataware Fund         HDFC Bank Limited	0.33 0.33 0.32 0.32 0.32 0.29 0.27 0.27 0.27 0.27 0.27 0.27 0.27 0.27 0.27 0.27 0.27 0.25 0.24 0.20 0.19 0.19 0.27 0.27 0.27 0.25 0.24 0.20 0.19 0.19 0.27 0.27 0.25 0.24 0.20 0.17 0.25 0.24 0.20 0.17 0.25 0.24 0.27 0.25 0.24 0.27 0.25 0.24 0.27 0.25 0.24 0.27 0.25 0.24 0.27 0.25 0.24 0.27 0.25 0.24 0.27 0.25 0.24 0.27 0.25 0.24 0.27 0.25 0.24 0.27 0.25 0.24 0.27 0.25 0.24 0.27 0.25 0.24 0.27 0.25 0.24 0.27 0.25 0.24 0.27 0.25 0.24 0.27 0.25 0.24 0.27 0.25 0.24 0.25 0.24 0.45 0.45 0.78 0
Westlife Foodworld Limited         Divis Laboratories Limited         Supriya Lifescience Limited         GE Power India Limited         Coal India Limited         Oil And Natural Gas Corporation Limited         Tata Consumer Products Ltd         Bajaj Electricals Limited         Hindustan Aeronautics Ltd         Crompton Greaves Consumer Electricals Limited         MTAR Technologies         Indian Oil Corporation Limited         Nazara Technologies Ltd         Barbeque Nation Hospitality Ltd         Syrma Sgs Technology Limited         Cholamandalam Investment And Finance Company Ltd         DLF Limited         GALL (India) Limited FV 2         MAIndra Logistics Limited         Indian Hotels Co. Limited         Bharat Forge Limited FV 2         MMI, Deposits, CBL0 & Others         Trep-01 Feb 2023         Aditya Birla Sun Life Banking ETF         NABARD CD (MD 17/02/2023)         Cash & Cash Equivalent         Buster Fund         MEQUIN         PCB Bank Limited         HDFC Bank Limited	0.33 0.33 0.33 0.32 0.32 0.29 0.27 0.27 0.27 0.27 0.27 0.27 0.25 0.24 0.20 0.19 0.17 0.53 0.45 0.78 0.78 0.78 0.78 0.45 0.78 0.78 0.78 0.79 0.90 0.91 0.77 0.53 0.45 0.78 0
Westlife Foodworld Limited         Divis Laboratories Limited         Supriya Lifescience Limited         GE Power India Limited         Coal India Limited         Oil And Natural Gas Corporation Limited         Tata Consumer Products Ltd         Bajaj Electricals Limited         Hindustan Aeronautics Ltd         Crompton Greaves Consumer Electricals Limited         MTAR Technologies         Indian Oil Corporation Limited         Nazara Technologies Ltd         Barbeque Nation Hospitality Ltd         Syrma Sgs Technology Limited         Cholamandalam Investment And Finance Company Ltd         DLF Limited         GAIL (India) Limited FV 2         MMI, Deposits, CBLO & Others         Trep-01 Feb 2023         Aditya Birla Sun Life Banking ETF         NABARD CD (MD 17/02/2023)         Cash & Cash Equivalent         HDFC Bank Limited         HDFC Bank Limited         Infosys Limited         Infosys Limited	0.33 0.33 0.33 0.32 0.32 0.29 0.27 0.27 0.27 0.27 0.27 0.27 0.27 0.25 0.24 0.20 0.19 0.17 0.53 0.45 0.78 0.45 0.78 0.45 0.78 0.45 0.78 0.78 0.78 0.78 0.45 0.78 0.78 0.78 0.78 0.77 0.53 0.45 0.78 0
Westlife Foodworld Limited         Divis Laboratories Limited         Supriya Lifescience Limited         GE Power India Limited         Coal India Limited         Oil And Natural Gas Corporation Limited         Tata Consumer Products Ltd         Bajaj Electricals Limited         Hindustan Aeronautics Ltd         Crompton Greaves Consumer Electricals Limited         MTAR Technologies         Indian Oil Corporation Limited         Nazara Technologies Ltd         Barbeque Nation Hospitality Ltd         Syrma Sgs Technology Limited         Cholamandalam Investment And Finance Company Ltd         DLF Limited         GAIL (India) Limited FV 2         MMI, Deposits, CBLO & Others         Trep-01 Feb 2023         Aditya Birla Sun Life Banking ETF         NABARD CD (MD 17/02/2023)         Cash & Cash Equivalent         Buster Fund         HDFC Bank Limited         HDFC Bank Limited         HDFC Bank Limited         Infosys Limited         ICICI Bank Limited         Housing Development Finance Corporation	0.33 0.33 0.33 0.32 0.32 0.32 0.29 0.27 0.27 0.27 0.27 0.27 0.27 0.27 0.27 0.25 0.24 0.29 0.19 0.17 0.53 0.45 0.78 0.45 0.78 0.78 0.78 0.78 0.78 0.78 0.78 0.77 0.53 0.45 0.78 0.78 0.78 0.78 0.78 0.77 0.77 0.53 0.45 0.78 0.78 0.78 0.78 0.77 0.75 0.78 0.77 0.77 0.77 0.77 0.75 0.77 0.77 0.75 0.77 0.77 0.75 0.77 0.77 0.75 0.77 0.77 0.77 0.75 0.77 0.77 0.77 0.75 0.77
Westlife Foodworld Limited         Divis Laboratories Limited         Supriya Lifescience Limited         GE Power India Limited         Coal India Limited         Oil And Natural Gas Corporation Limited         Tata Consumer Products Ltd         Bajaj Electricals Limited         Hindustan Aeronautics Ltd         Crompton Greaves Consumer Electricals Limited         MTAR Technologies         Indian Oil Corporation Limited         Nazara Technologies Ltd         Barbeque Nation Hospitality Ltd         Syrma Sgs Technology Limited         Cholamandalam Investment And Finance Company Ltd         DLF Limited         GAIL (India) Limited FV 2         MMI, Deposits, CBLO & Others         Trep-01 Feb 2023         Aditya Birla Sun Life Banking ETF         NABARD CD (MD 17/02/2023)         Cash & Cash Equivalent         HDFC Bank Limited         HDFC Bank Limited         Infosys Limited         Infosys Limited	0.33 0.33 0.33 0.32 0.32 0.29 0.27 0.27 0.27 0.27 0.27 0.27 0.27 0.25 0.24 0.20 0.19 0.17 0.53 0.45 0.78 0.45 0.78 0.45 0.78 0.45 0.78 0.78 0.78 0.78 0.45 0.78 0.78 0.78 0.78 0.77 0.53 0.45 0.78 0

Hindustan Unilever Limited	
Bharti Airtel Limited	2.74
Axis Bank Limited	2.23
State Bank Of India	1.99
Kotak Mahindra Bank Limited	1.95
Ultratech Cement Limited	1.92
Bajaj Finance Limited	1.74
Mahindra And Mahindra Limited	1.46
HCL Technologies Limited	1.34
Sun Pharmaceuticals Industries Limited	1.34
Maruti Suzuki India Limited	1.32
NTPC Limited	1.08
Tata Steel Limited	1.06
Asian Paints Limited	1.03
Tata Motors Limited	1.02
Titan Company Limited	0.95
Ambuja Cements Limited	0.88
Nestle India Limited Power Grid Corporation Of India Limited	0.88
Dr Reddy Laboratories	0.05
Hindalco Industries Limited	0.76
Cipla Limited FV 2	0.74
Tech Mahindra Limited	0.71
Archean Chemicals Limited	0.66
Indusind Bank Limited	0.63
SBI Life Insurance Company Limited	0.63
Wipro Limited	0.62
Indian Oil Corporation Limited	0.56
HDFC Standard Life Insurance Company Limited	0.55
Bajaj Finserv Limited	0.54
Bharat Electronics Limited	0.54
Eicher Motors Limited	0.52
Oil And Natural Gas Corporation Limited	0.52
Dabur India Limited	0.51
Uniparts India Limited	0.51
Sula Vineyards Limited	0.50
NHPC Limited	0.50
Bank Of Baroda	0.49
Tata Consumer Products Ltd	0.49
Divis Laboratories Limited	0.47
Engineers India Limited Glaxosmithkline Pharmaceuticals Limited	0.46
UPL Limited	0.40
Bajaj Auto Limited	0.44
Siemens Limited	0.44
Hindustan Aeronautics Ltd	0.41
Cholamandalam Investment And Finance Company	0./1
Limited	0.41
Ashok Leyland Limited FV 1	0.41
Indraprastha Gas Limited	0.41
Tata Power Company Limited	0.40
Kaynes Technology Limited	0.40
Honeywell Automation India Ltd	0.40
LTIMindtree Limited	0.38
Sona Blw Precision Forgings Limited	0.35
Shoppers Stop Limited Indian Hotels Co. Limited	0.33
	0.33
MTAR Technologies Supriya Lifescience Limited	0.33
Mahindra Logistics Limited	0.32
Trent Ltd	0.32
GAIL (India) Limited	0.30
Westlife Foodworld Limited	0.30
	0.29
Krsnaa Diagnostics	0.29
Krsnaa Diagnostics Bajaj Electricals Limited	
	0.29
Bajaj Electricals Limited	
Bajaj Electricals Limited Bharat Forge Limited FV 2	0.29
Bajaj Electricals Limited Bharat Forge Limited FV 2 DLF Limited Godrej Properties Limited Zee Entertainment Enterprises Limited	0.29 0.27 0.26 0.26
Bajaj Electricals Limited Bharat Forge Limited FV 2 DLF Limited Godrej Properties Limited Zee Entertainment Enterprises Limited GE Power India Limited	0.29 0.27 0.26 0.26 0.25
Bajaj Electricals Limited Bharat Forge Limited FV 2 DLF Limited Godrej Properties Limited Zee Entertainment Enterprises Limited GE Power India Limited EPL Limited	0.29 0.27 0.26 0.26 0.25 0.23
Bajaj Electricals Limited Bharat Forge Limited FV 2 DLF Limited Godrej Properties Limited Zee Entertainment Enterprises Limited GE Power India Limited	0.29 0.27 0.26 0.26 0.25
Bajaj Electricals Limited Bharat Forge Limited FV 2 DLF Limited Godrej Properties Limited Zee Entertainment Enterprises Limited GE Power India Limited EPL Limited Barbeque Nation Hospitality Ltd	0.29 0.27 0.26 0.26 0.25 0.23 0.21
Bajaj Electricals Limited Bharat Forge Limited FV 2 DLF Limited Godrej Properties Limited Zee Entertainment Enterprises Limited GE Power India Limited EPL Limited	0.29 0.27 0.26 0.26 0.25 0.23
Bajaj Electricals Limited Bharat Forge Limited FV 2 DLF Limited Godrej Properties Limited Zee Entertainment Enterprises Limited GE Power India Limited EPL Limited Barbeque Nation Hospitality Ltd MMI, Deposits, CBLO & Others	0.29 0.27 0.26 0.26 0.25 0.23 0.21 6.06
Bajaj Electricals Limited Bharat Forge Limited FV 2 DLF Limited Godrej Properties Limited Zee Entertainment Enterprises Limited GE Power India Limited EPL Limited Barbeque Nation Hospitality Ltd MMI, Deposits, CBLO & Others SBI-ETF Nifty Bank ICICI Prudential Bank ETF Kotak Nifty Bank ETF	0.29 0.27 0.26 0.25 0.23 0.21 <b>6.06</b> 1.86 1.70 1.42
Bajaj Electricals Limited Bharat Forge Limited FV 2 DLF Limited Godrej Properties Limited Zee Entertainment Enterprises Limited GE Power India Limited EPL Limited Barbeque Nation Hospitality Ltd MMI, Deposits, CBLO & Others SBI-ETF Nifty Bank ICICL Prudential Bank ETF Kotak Nifty Bank ETF Nippon India ETF Bank Bees	0.29 0.27 0.26 0.25 0.23 0.21 <b>6.06</b> 1.86 1.70 1.42 0.50
Bajaj Electricals Limited Bharat Forge Limited FV 2 DLF Limited Godrej Properties Limited Zee Entertainment Enterprises Limited GE Power India Limited EPL Limited Barbeque Nation Hospitality Ltd MMI, Deposits, CBL0 & Others SBI-ETF Nifty Bank ICICI Prudential Bank ETF Kotak Nifty Bank ETF	0.29 0.27 0.26 0.25 0.23 0.21 <b>6.06</b> 1.86 1.70 1.42

Equity	93.65
Reliance Industries Limited	9.21
HDFC Bank Limited	7.01
Infosys Limited	6.22
ICICI Bank Limited Housing Development Finance Corporation	6.01 5.32
Tata Consultancy Services Limited	3.79
Larsen And Toubro Limited	3.20
ITC Limited	3.07
Hindustan Unilever Limited Bharti Airtel Limited	2.68
Axis Bank Limited	2.20
State Bank Of India	2.07
Bajaj Finance Limited	2.03
Kotak Mahindra Bank Limited	1.96
Ultratech Cement Limited HCL Technologies Limited	1.89 1.57
Mahindra And Mahindra Limited	1.43
Maruti Suzuki India Limited	1.40
Sun Pharmaceuticals Industries Limited	1.36
Tata Steel Limited	1.22
NTPC Limited Tata Motors Limited	1.06
Asian Paints Limited	1.02
Nestle India Limited	1.00
Titan Company Limited	0.93
Sula Vineyards Limited	0.91
Ambuja Cements Limited Hindalco Industries Limited	0.88
Power Grid Corporation Of India Limited	0.00
SBI Life Insurance Company Limited	0.75
Dr Reddy Laboratories	0.75
Bharat Electronics Limited	0.75
Tech Mahindra Limited Cipla Limited FV 2	0.72
Oil And Natural Gas Corporation Limited	0.66
Eicher Motors Limited	0.62
Indusind Bank Limited	0.62
Wipro Limited	0.61
HDFC Standard Life Insurance Company Limited UPL Limited	0.58 0.57
Indian Oil Corporation Limited	0.55
NHPC Limited	0.54
Dabur India Limited	0.50
Indraprastha Gas Limited Glaxosmithkline Pharmaceuticals Limited	0.50
Divis Laboratories Limited	0.43
Tata Consumer Products Ltd	0.48
Honeywell Automation India Ltd	0.47
Bajaj Auto Limited	0.45
Cholamandalam Investment And Finance Company Limited	0.45
Tata Power Company Limited	0.44
ABB India Limited	0.44
Hindustan Aeronautics Ltd	0.43
Bharat Petroleum Corporation Limited Coal India Limited	0.42
Ashok Leyland Limited FV 1	0.42
LTIMindtree Limited	0.36
Shoppers Stop Limited	0.33
Indian Hotels Co. Limited	0.32
Trent Ltd MTAR Technologies	0.31
GAIL (India) Limited	0.30
GE Power India Limited	0.29
Westlife Foodworld Limited	0.29
Bajaj Electricals Limited	0.29
Bharat Forge Limited FV 2 SBI Cards And Payments Services Limited	0.28
Clean Science Technologies Limited	0.26
Zee Entertainment Enterprises Limited	0.25
Sona Blw Precision Forgings Limited	0.24
Godrej Properties Limited	0.22
Barbeque Nation Hospitality Ltd	0.22
MMI, Deposits, CBLO & Others	6.35
Nippon India ETF Bank Bees	5.30
Trep-01 Feb 2023 ICICI Prudential Bank ETF	0.71
Cash & Cash Equivalent	0.24
40	5.55

## Figures in percentage (%)

Super 20 Fund	
Equity	89.94
Reliance Industries Limited	9.62
Infosys Limited	9.31
HDFC Bank Limited ICICI Bank Limited	9.30
Tata Consultancy Services Limited	8.35 5.59
Housing Development Finance Corporation	5.42
Larsen And Toubro Limited	5.10
Hindustan Unilever Limited	4.91
ITC Limited	4.51
Bharti Airtel Limited	3.95
Kotak Mahindra Bank Limited	3.06
NTPC Limited State Bank Of India	2.89
Ultratech Cement Limited	2.74
Maruti Suzuki India Limited	2.46
Nestle India Limited	2.39
Mahindra And Mahindra Limited	2.23
Sun Pharmaceuticals Industries Limited	2.23
Dabur India Limited	1.98
Dr Reddy Laboratories	1.20
MMI, Deposits, CBLO & Others	10.06
Nippon India ETF Bank Bees	2.96
SBI-ETF Nifty Bank	2.07
Kotak Nifty Bank ETF	1.42
ICICI Prudential Bank ETF	1.26
ICICI Peudential ETF IT	0.94
Trep-01 Feb 2023	0.83
Aditya Birla Sun Life Banking ETF	0.48
Cash & Cash Equivalent	0.10
	0.10
Multiplier Fund	
Government Securities	
	0.13
	0.13
0% Strips GOI 2051(MD 15/12/2024)	0.08
0% Strips GOI 2051 (MD 15/12/2024) 0% Strips GOI 2051 (MD 15/06/2024)	
0% Strips GOI 2051(MD 15/12/2024)	0.08
0% Strips GOI 2051(MD 15/12/2024) 0% Strips GOI 2051(MD 15/06/2024) Corporate Debt	0.08
0% Strips GOI 2051(MD 15/12/2024) 0% Strips GOI 2051(MD 15/06/2024) Corporate Debt	0.08 0.05 0.49 0.49
0% Strips GOI 2051(MD 15/12/2024) 0% Strips GOI 2051(MD 15/06/2024) Corporate Debt 7.77% HDFC Ltd. NCD AA-008 MD (28/06/2027) Equity	0.08 0.05 0.49 0.49
0% Strips GOI 2051 (MD 15/12/2024) 0% Strips GOI 2051 (MD 15/06/2024) Corporate Debt 7.77% HDFC Ltd. NCD AA-008 MD (28/06/2027) Equity Rural Electrification Corporation Limited Trent Ltd	0.08 0.05 0.49 0.49 97.16
0% Strips GOI 2051 (MD 15/12/2024) 0% Strips GOI 2051 (MD 15/06/2024) Corporate Debt 7.77% HDFC Ltd. NCD AA-008 MD (28/06/2027) Equity Rural Electrification Corporation Limited Trent Ltd Fedral Bank Limited	0.08 0.05 0.49 0.49 97.16 2.56 2.34 2.29
0% Strips GOI 2051 (MD 15/12/2024) 0% Strips GOI 2051 (MD 15/06/2024) Corporate Debt 7.77% HDFC Ltd. NCD AA-008 MD (28/06/2027) Equity Rural Electrification Corporation Limited Trent Ltd Fedral Bank Limited Shriram Transport Finance Company Limited	0.08 0.05 0.49 0.49 97.16 2.56 2.34 2.29 2.09
0% Strips GOI 2051 (MD 15/12/2024) 0% Strips GOI 2051 (MD 15/06/2024) Corporate Debt 7.77% HDFC Ltd. NCD AA-008 MD (28/06/2027) Equity Rural Electrification Corporation Limited Trent Ltd Fedral Bank Limited Shriram Transport Finance Company Limited Eicher Motors Limited	0.08 0.05 0.49 0.49 97.16 2.56 2.34 2.29 2.09 2.03
0% Strips GOI 2051 (MD 15/12/2024) 0% Strips GOI 2051 (MD 15/06/2024) Corporate Debt 7.77% HDFC Ltd. NCD AA-008 MD (28/06/2027) Equity Rural Electrification Corporation Limited Trent Ltd Fedral Bank Limited Shriram Transport Finance Company Limited Eicher Motors Limited Ashok Leyland Limited FV 1	0.08 0.05 0.49 0.49 97.16 2.56 2.34 2.29 2.09 2.03 1.97
0% Strips GOI 2051 (MD 15/12/2024) 0% Strips GOI 2051 (MD 15/06/2024) Corporate Debt 7.77% HDFC Ltd. NCD AA-008 MD (28/06/2027) Equity Rural Electrification Corporation Limited Trent Ltd Fedral Bank Limited Shriram Transport Finance Company Limited Eicher Motors Limited Ashok Leyland Limited FV 1 Dalmia Bharat Limited	0.08 0.49 0.49 97.16 2.56 2.34 2.09 2.03 1.97 1.97
0% Strips GOI 2051 (MD 15/12/2024) 0% Strips GOI 2051 (MD 15/06/2024) Corporate Debt 7.77% HDFC Ltd. NCD AA-008 MD (28/06/2027) Equity Rural Electrification Corporation Limited Trent Ltd Fedral Bank Limited Shriram Transport Finance Company Limited Eicher Motors Limited Ashok Leyland Limited FV 1 Dalmia Bharat Limited Varun Beverages Limited	0.08 0.05 0.49 0.49 97.16 2.56 2.34 2.29 2.09 2.03 1.97
0% Strips GOI 2051 (MD 15/12/2024) 0% Strips GOI 2051 (MD 15/06/2024) Corporate Debt 7.77% HDFC Ltd. NCD AA-008 MD (28/06/2027) Equity Rural Electrification Corporation Limited Trent Ltd Fedral Bank Limited Shriram Transport Finance Company Limited Eicher Motors Limited Ashok Leyland Limited FV 1 Dalmia Bharat Limited Varun Beverages Limited Alkem Laboratories Ltd	0.08 0.49 0.49 97.16 2.56 2.34 2.09 2.03 1.97 1.97 1.91
0% Strips GOI 2051 (MD 15/12/2024) 0% Strips GOI 2051 (MD 15/06/2024) Corporate Debt 7.77% HDFC Ltd. NCD AA-008 MD (28/06/2027) Equity Rural Electrification Corporation Limited Trent Ltd Fedral Bank Limited Shriram Transport Finance Company Limited Eicher Motors Limited Shriram Transport Finance Company Limited Eicher Motors Limited Ashok Leyland Limited FV 1 Dalmia Bharat Limited Varun Beverages Limited Alkem Laboratories Ltd Zee Entertainment Enterprises Limited LIC Housing Finance Limited	0.08 0.05 0.49 0.49 2.56 2.34 2.29 2.09 2.03 1.97 1.97 1.97 1.91 1.86 1.85 1.79
0% Strips GOI 2051 (MD 15/12/2024) 0% Strips GOI 2051 (MD 15/06/2024) Corporate Debt 7.77% HDFC Ltd. NCD AA-008 MD (28/06/2027) Equity Rural Electrification Corporation Limited Trent Ltd Fedral Bank Limited Shriram Transport Finance Company Limited Eicher Motors Limited Ashok Leyland Limited FV 1 Dalmia Bharat Limited Varun Beverages Limited Alkem Laboratories Ltd Zee Entertainment Enterprises Limited LIC Housing Finance Limited Max Financial Services Limited	0.08 0.05 0.49 0.49 2.56 2.34 2.29 2.09 2.03 1.97 1.97 1.97 1.91 1.86 1.85 1.79 1.77
0% Strips GOI 2051 (MD 15/12/2024) 0% Strips GOI 2051 (MD 15/06/2024) Corporate Debt 7.77% HDFC Ltd. NCD AA-008 MD (28/06/2027) Equity Rural Electrification Corporation Limited Trent Ltd Fedral Bank Limited Shriram Transport Finance Company Limited Eicher Motors Limited A Shriram Transport Finance Company Limited Eicher Motors Limited FV 1 Dalmia Bharat Limited FV 1 Dalmia Bharat Limited Varun Beverages Limited Alkem Laboratories Ltd Zee Entertainment Enterprises Limited LIC Housing Finance Limited Max Financial Services Limited NTPC Limited	0.08 0.49 0.49 97.16 2.56 2.34 2.09 2.03 1.97 1.97 1.91 1.86 1.85 1.79 1.77
0% Strips GOI 2051 (MD 15/12/2024) 0% Strips GOI 2051 (MD 15/06/2024) Corporate Debt 7.77% HDFC Ltd. NCD AA-008 MD (28/06/2027) Equity Rural Electrification Corporation Limited Trent Ltd Fedral Bank Limited Shriram Transport Finance Company Limited Eicher Motors Limited Ashok Leyland Limited FV 1 Dalmia Bharat Limited Varun Beverages Limited Alkem Laboratories Ltd Zee Entertainment Enterprises Limited LIC Housing Finance Limited Max Financial Services Limited NTPC Limited Tata Steel Limited	0.08 0.49 0.49 97.16 2.56 2.34 2.09 2.03 1.97 1.97 1.91 1.86 1.85 1.79 1.77 1.73
0% Strips GOI 2051 (MD 15/12/2024) 0% Strips GOI 2051 (MD 15/06/2024) Corporate Debt 7.77% HDFC Ltd. NCD AA-008 MD (28/06/2027) Equity Rural Electrification Corporation Limited Trent Ltd Fedral Bank Limited Shriram Transport Finance Company Limited Eicher Motors Limited Ashok Leyland Limited FV 1 Dalmia Bharat Limited Varun Beverages Limited Alkem Laboratories Ltd Zee Entertainment Enterprises Limited LIC Housing Finance Limited Max Financial Services Limited Max Financial Services Limited Tata Steel Limited Indian Hotels Co. Limited	0.08 0.05 0.49 0.49 2.56 2.34 2.29 2.03 1.97 1.97 1.97 1.91 1.86 1.85 1.79 1.77 1.73 1.61
0% Strips GOI 2051 (MD 15/12/2024) 0% Strips GOI 2051 (MD 15/06/2024) Corporate Debt 7.77% HDFC Ltd. NCD AA-008 MD (28/06/2027) Equity Rural Electrification Corporation Limited Trent Ltd Fedral Bank Limited Shriram Transport Finance Company Limited Eicher Motors Limited FV 1 Dalmia Bharat Limited FV 1 Dalmia Bharat Limited FV 1 Dalmia Bharat Limited Alkem Laboratories Ltd Zee Entertainment Enterprises Limited LIC Housing Finance Limited Max Financial Services Limited Mar Financial Services Limited NTPC Limited Tata Steel Limited Indian Hotels Co. Limited AU Small Finance Bank Limited	0.08 0.49 0.49 97.16 2.56 2.34 2.09 2.03 1.97 1.97 1.91 1.86 1.85 1.79 1.77 1.73
0% Strips GOI 2051 (MD 15/12/2024) 0% Strips GOI 2051 (MD 15/06/2024) Corporate Debt 7.77% HDFC Ltd. NCD AA-008 MD (28/06/2027) Equity Rural Electrification Corporation Limited Trent Ltd Fedral Bank Limited Shriram Transport Finance Company Limited Eicher Motors Limited Ashok Leyland Limited FV 1 Dalmia Bharat Limited FV 1 Dalmia Bharat Limited Aklem Laboratories Ltd Zee Entertainment Enterprises Limited LIC Housing Finance Limited Max Financial Services Limited AU Small Finance Bank Limited Sula Vineyards Limited	0.08 0.05 0.49 0.49 0.49 2.56 2.34 2.29 2.09 2.03 1.97 1.97 1.97 1.91 1.86 1.85 1.79 1.77 1.73 1.61 1.59
0% Strips GOI 2051 (MD 15/12/2024) 0% Strips GOI 2051 (MD 15/06/2024) Corporate Debt 7.77% HDFC Ltd. NCD AA-008 MD (28/06/2027) Equity Rural Electrification Corporation Limited Trent Ltd Fedral Bank Limited Shriram Transport Finance Company Limited Eicher Motors Limited Ashok Leyland Limited FV 1 Dalmia Bharat Limited Varun Beverages Limited Alkem Laboratories Ltd Zee Entertainment Enterprises Limited LIC Housing Finance Limited Max Financial Services Limited Max Financial Services Limited ILC Housing Finance Limited Max Financial Services Limited Max Financial Services Limited Max Finance Bank Limited AU Small Finance Bank Limited Sula Vineyards Limited Honeywell Automation India Ltd	0.08 0.05 0.49 0.49 2.56 2.34 2.29 2.09 2.03 1.97 1.91 1.86 1.85 1.79 1.77 1.73 1.61 1.59 1.57
0% Strips GOI 2051 (MD 15/12/2024) 0% Strips GOI 2051 (MD 15/06/2024) Corporate Debt 7.77% HDFC Ltd. NCD AA-008 MD (28/06/2027) Equity Rural Electrification Corporation Limited Trent Ltd Fedral Bank Limited Shriram Transport Finance Company Limited Eicher Motors Limited Ashok Leyland Limited FV 1 Dalmia Bharat Limited Varun Beverages Limited Alkem Laboratories Ltd Zee Entertainment Enterprises Limited LIC Housing Finance Limited Max Financial Services Limited Max Financial Services Limited Indian Hotels Co. Limited Al Small Finance Bank Limited Sula Vineyards Limited Honeywell Automation India Ltd Blue Dart Express Ltd Glaxosmithkline Pharmaceuticals Limited	0.08 0.05 0.49 0.49 2.56 2.34 2.29 2.03 2.03 1.97 1.97 1.97 1.91 1.86 1.85 1.79 1.77 1.73 1.61 1.59 1.57 1.49 1.49 1.48 1.45
0% Strips GOI 2051 (MD 15/12/2024) 0% Strips GOI 2051 (MD 15/06/2024) Corporate Debt 7.77% HDFC Ltd. NCD AA-008 MD (28/06/2027) Equity Rural Electrification Corporation Limited Trent Ltd Fedral Bank Limited Shriram Transport Finance Company Limited Eicher Motors Limited Ashok Leyland Limited FV 1 Dalmia Bharat Limited Varun Beverages Limited Alkem Laboratories Ltd Zee Entertainment Enterprises Limited LIC Housing Finance Limited Max Financial Services Limited Max Financial Services Limited Indian Hotels Co. Limited Al Small Finance Bank Limited Sula Vineyards Limited Honeywell Automation India Ltd Blue Dat Express Ltd Gaxosmithkline Pharmaceuticals Limited Bharat Electronics Limited	0.08 0.05 0.49 0.49 97.16 2.56 2.34 2.29 2.03 1.97 1.97 1.97 1.97 1.97 1.97 1.97 1.97
0% Strips GOI 2051 (MD 15/12/2024) 0% Strips GOI 2051 (MD 15/06/2024) Corporate Debt 7.77% HDFC Ltd. NCD AA-008 MD (28/06/2027) Equity Rural Electrification Corporation Limited Trent Ltd Fedral Bank Limited Shriram Transport Finance Company Limited Eicher Motors Limited Company Limited Eicher Motors Limited FV 1 Dalmia Bharat Limited Varun Beverages Limited Alkem Laboratories Ltd Zee Entertainment Enterprises Limited LIC Housing Finance Limited Max Financial Services Limited Max Financial Services Limited Indian Hotels Co. Limited AU Small Finance Bank Limited Sula Vineyards Limited Honeywell Automation India Ltd Blue Dart Express Ltd Glaxosmithkline Pharmaceuticals Limited Bharat Electronics Limited	0.08 0.05 0.49 0.49 2.56 2.34 2.29 2.09 2.03 1.97 1.97 1.97 1.97 1.73 1.61 1.59 1.57 1.49 1.49 1.49 1.49 1.48
0% Strips GOI 2051 (MD 15/12/2024) 0% Strips GOI 2051 (MD 15/06/2024) Corporate Debt 7.77% HDFC Ltd. NCD AA-008 MD (28/06/2027) Equity Rural Electrification Corporation Limited Trent Ltd Fedral Bank Limited Shriram Transport Finance Company Limited Eicher Motors Limited A Ashok Leyland Limited FV 1 Dalmia Bharat Limited Ashok Leyland Limited FV 1 Dalmia Bharat Limited Ashok Leyland Limited FV 1 Dalmia Bharat Limited Ather Laboratories Ltd Zee Entertainment Enterprises Limited LIC Housing Finance Limited Max Financial Services Limited ILC Housing Finance Limited Max Financial Services Limited Max Financial Services Limited Max Finance Bank Limited Max Sinance Bank Limited Bue Dart Express Ltd Glaxosmithkline Pharmaceuticals Limited Bharat Electronics Limited Persistent Systems Limited NHPC Limited	0.08 0.49 0.49 97.16 2.56 2.34 2.29 2.03 1.97 1.97 1.97 1.91 1.86 1.85 1.79 1.77 1.73 1.61 1.59 1.57 1.49 1.49 1.49 1.48 1.45 1.42 1.38
0% Strips GOI 2051 (MD 15/12/2024) 0% Strips GOI 2051 (MD 15/06/2024) <b>Corporate Debt</b> 7.77% HDFC Ltd. NCD AA-008 MD (28/06/2027) <b>Equity</b> Rural Electrification Corporation Limited Trent Ltd Fedral Bank Limited Shriram Transport Finance Company Limited Eicher Motors Limited A Shok Leyland Limited FV 1 Dalmia Bharat Limited Varun Beverages Limited Alkem Laboratories Ltd Zee Entertainment Enterprises Limited LIC Housing Finance Limited Max Financial Services Limited Indian Hotels Co. Limited Alus Steel Limited Honeywell Automation India Ltd Blue Dart Express Ltd Glaxosmithkline Pharmaceuticals Limited Bharat Electronics Limited Persistent Systems Limited NHPC Limited	0.08 0.49 0.49 97.16 2.56 2.34 2.29 2.03 1.97 1.97 1.91 1.86 1.85 1.79 1.77 1.73 1.61 1.59 1.57 1.49 1.49 1.49 1.48 1.42 1.38 1.37
0% Strips GOI 2051 (MD 15/12/2024) 0% Strips GOI 2051 (MD 15/06/2024) <b>Corporate Debt</b> 7.77% HDFC Ltd. NCD AA-008 MD (28/06/2027) <b>Equity</b> Rural Electrification Corporation Limited Trent Ltd Fedral Bank Limited Shriarm Transport Finance Company Limited Eicher Motors Limited FV 1 Dalmia Bharat Limited Ashok Leyland Limited FV 1 Dalmia Bharat Limited Varun Beverages Limited Alkem Laboratories Ltd Zee Entertainment Enterprises Limited LIC Housing Finance Limited Max Financial Services Limited Max Financial Services Limited Max Sinancial Services Limited Musa Sinancial Services Limited Holey Mutomation India Ltd Blue Dart Express Ltd Glaxosmithkline Pharmaceuticals Limited Bharat Electronics Limited NHPC Limited Apollo Tyres Limited Tata Elexi Ltd	0.08 0.05 0.49 0.49 97.16 2.56 2.34 2.29 2.03 2.03 1.97 1.97 1.97 1.97 1.97 1.77 1.73 1.61 1.59 1.57 1.49 1.49 1.48 1.48 1.48 1.48 1.48 1.49 1.57 1.37
0% Strips GOI 2051 (MD 15/12/2024) 0% Strips GOI 2051 (MD 15/06/2024) Corporate Debt 7.77% HDFC Ltd. NCD AA-008 MD (28/06/2027) Equity Rural Electrification Corporation Limited Trent Ltd Fedral Bank Limited Shriram Transport Finance Company Limited Eicher Motors Limited FV 1 Dalmia Bharat Limited Varun Beverages Limited Alkem Laboratories Ltd Zee Entertainment Enterprises Limited LIC Housing Finance Limited Max Financial Services Limited Indian Hotels Co. Limited Al Small Finance Bank Limited Mas Sual Finance Bank Limited Bual Finance Bank Limited Honeywell Automation India Ltd Bue Dart Express Ltd Glaxosmithkline Pharmaceuticals Limited Bharat Electronics Limited NHPC Limited Tata Elset Limited Tata Elset Systems Limited NHPC Limited Tata Elset Limited Tata Elset Limited Compton Greaves Consumer Electricals Limited	0.08 0.49 0.49 97.16 2.56 2.34 2.29 2.03 1.97 1.97 1.91 1.86 1.85 1.79 1.77 1.73 1.61 1.59 1.57 1.49 1.49 1.49 1.48 1.42 1.38 1.37
0% Strips GOI 2051 (MD 15/12/2024) 0% Strips GOI 2051 (MD 15/06/2024) Corporate Debt 7.77% HDFC Ltd. NCD AA-008 MD (28/06/2027) Equity Rural Electrification Corporation Limited Trent Ltd Fedral Bank Limited Shriarm Transport Finance Company Limited Eicher Motors Limited FV 1 Dalmia Bharat Limited FV 1 Dalmia Bharat Limited Varun Beverages Limited Alkem Laboratories Ltd Zee Entertainment Enterprises Limited LIC Housing Finance Limited Max Financial Services Limited Max Financial Services Limited Max Financial Services Limited Mat Steel Limited Indian Hotels Co. Limited AU Small Finance Bank Limited Bue Dart Express Ltd Glaxosmithkline Pharmaceuticals Limited Bharat Electronics Limited NHPC Limited Tata Exsten Systems Limited NHPC Limited Tata Exsi Ltd Crompton Greaves Consumer Electricals Limited Sona Blw Precision Forgings Limited	0.08 0.05 0.49 0.49 2.56 2.34 2.29 2.03 2.03 1.97 1.97 1.97 1.97 1.97 1.97 1.97 1.97
0% Strips GOI 2051 (MD 15/12/2024) 0% Strips GOI 2051 (MD 15/06/2024) <b>Corporate Debt</b> 7.77% HDFC Ltd. NCD AA-008 MD (28/06/2027) <b>Equity</b> Rural Electrification Corporation Limited Trent Ltd Fedral Bank Limited Shriram Transport Finance Company Limited Eicher Motors Limited Ashok Leyland Limited FV 1 Dalmia Bharat Limited Varun Beverages Limited Alkem Laboratories Ltd Zee Entertainment Enterprises Limited LIC Housing Finance Limited Max Financial Services Limited Mthe Laboratories Ltd Zate Steel Limited Mu Small Finance Bank Limited Mu Small Finance Bank Limited Sula Vineyards Limited Honeywell Automation India Ltd Blue Dart Express Ltd Glaxosmithkline Pharmaceuticals Limited Bharat Electronics Limited Apollo Tyres Limited Tata Eksi Ltd Crompton Greaves Consumer Electricals Limited Sona Blw Precision Forgings Limited Yes Bank Limited	0.08 0.05 0.49 0.49 97.16 2.56 2.34 2.29 2.03 1.97 1.97 1.97 1.97 1.97 1.97 1.97 1.73 1.61 1.59 1.57 1.49 1.49 1.49 1.49 1.48 1.45 1.42 1.38 1.37 1.33 1.33 1.33
0% Strips GOI 2051 (MD 15/12/2024) 0% Strips GOI 2051 (MD 15/06/2024) <b>Corporate Debt</b> 7.77% HDFC Ltd. NCD AA-008 MD (28/06/2027) <b>Equity</b> Rural Electrification Corporation Limited Trent Ltd Fedral Bank Limited Shriram Transport Finance Company Limited Eicher Motors Limited AC Shriram Transport Finance Company Limited Eicher Motors Limited V 1 Dalmia Bharat Limited FV 1 Dalmia Bharat Limited V 1 Dalmia Bharat Limited V 1 Dalmia Bharat Limited Zae Entertainment Enterprises Limited LIC Housing Finance Limited Max Financial Services Limited ILC Housing Finance Limited Max Financial Services Limited Burgards Limited Honeywell Automation India Ltd Blue Dart Express Ltd Glaxosmithkline Pharmaceuticals Limited Bharat Electronics Limited Persistent Systems Limited NHPC Limited Tata Elexi Ltd Crompton Greaves Consumer Electricals Limited Sona Blw Precision Forgings Limited Yes Bank Limited ICICI Bank Limited	0.08 0.05 0.49 0.49 97.16 2.56 2.34 2.09 2.03 1.97 1.97 1.97 1.97 1.97 1.97 1.97 1.97
0% Strips GOI 2051 (MD 15/12/2024) 0% Strips GOI 2051 (MD 15/06/2024) <b>Corporate Debt</b> 7.77% HDFC Ltd. NCD AA-008 MD (28/06/2027) <b>Equity</b> Rural Electrification Corporation Limited Trent Ltd Fedral Bank Limited Shriarm Transport Finance Company Limited Eicher Motors Limited FV 1 Dalmia Bharat Limited Ashok Leyland Limited FV 1 Dalmia Bharat Limited Varun Beverages Limited Alkem Laboratories Ltd Zee Entertainment Enterprises Limited LIC Housing Finance Limited Max Financial Services Limited Indian Hotels Co. Limited Alus Sual Finance Bank Limited Sual Vineyards Limited Honeywell Automation India Ltd Blue Dart Express Ltd Glaxosmithkline Pharmaceuticals Limited Bharat Electronics Limited Apollo Tyres Limited Apollo Tyres Limited Tata Elexi Ltd Crompton Greaves Consumer Electricals Limited Sona Blw Precision Forgings Limited Nazara Technologies Ltd Archean Chemicals Limited	0.08 0.05 0.49 0.49 97.16 2.56 2.34 2.29 2.03 1.97 1.97 1.97 1.97 1.91 1.86 1.85 1.79 1.77 1.73 1.61 1.59 1.57 1.49 1.49 1.49 1.48 1.48 1.45 1.42 1.38 1.37 1.37 1.33 1.33 1.33 1.31 1.27 1.27 1.26
0% Strips GOI 2051 (MD 15/12/2024) 0% Strips GOI 2051 (MD 15/06/2024) <b>Corporate Debt</b> 7.77% HDFC Ltd. NCD AA-008 MD (28/06/2027) <b>Equity</b> Rural Electrification Corporation Limited Trent Ltd Fedral Bank Limited Shriarm Transport Finance Company Limited Eicher Motors Limited FV 1 Dalmia Bharat Limited Varun Beverages Limited Alkem Laboratories Ltd Zee Entertainment Enterprises Limited LIC Housing Finance Limited Max Financial Services Limited Indian Hotels Co. Limited Alusmal Finance Bank Limited Sual Vineyards Limited Honeywell Automation India Ltd Bue Dart Express Ltd Glaxosmithkline Pharmaceuticals Limited Bharat Electronics Limited NHPC Limited Tata Elset Limited Forsystems Limited NHPC Limited Tata Elset Limited NHPC Limited Tata Elset Limited NHPC Limited Tata Elset Limited NHPC Limited Tata Elset Limited NHPC Limited Crompton Greaves Consumer Electricals Limited Sona Blw Precision Forgings Limited Yes Bank Limited ICIC Bank Limited Apollo Tyres Limited Archean Chemicals Limited Apollo Hospitals Enterprise Limited	0.08 0.05 0.49 0.49 2.56 2.34 2.29 2.03 1.97 1.97 1.97 1.97 1.97 1.97 1.97 1.97
0% Strips GOI 2051 (MD 15/12/2024) 0% Strips GOI 2051 (MD 15/06/2024) <b>Corporate Debt</b> 7.77% HDFC Ltd. NCD AA-008 MD (28/06/2027) <b>Equity</b> Rural Electrification Corporation Limited Trent Ltd Fedral Bank Limited Shriarm Transport Finance Company Limited Eicher Motors Limited FV 1 Dalmia Bharat Limited Ashok Leyland Limited FV 1 Dalmia Bharat Limited Varun Beverages Limited Alkem Laboratories Ltd Zee Entertainment Enterprises Limited LIC Housing Finance Limited Max Financial Services Limited Indian Hotels Co. Limited Alus Sual Finance Bank Limited Sual Vineyards Limited Honeywell Automation India Ltd Blue Dart Express Ltd Glaxosmithkline Pharmaceuticals Limited Bharat Electronics Limited Apollo Tyres Limited Apollo Tyres Limited Tata Elexi Ltd Crompton Greaves Consumer Electricals Limited Sona Blw Precision Forgings Limited Nazara Technologies Ltd Archean Chemicals Limited	0.08 0.05 0.49 0.49 97.16 2.56 2.34 2.29 2.03 1.97 1.97 1.97 1.97 1.97 1.77 1.73 1.61 1.59 1.57 1.49 1.57 1.49 1.49 1.48 1.48 1.45 1.49 1.48 1.43 1.37 1.37 1.33 1.33 1.33 1.31 1.27 1.27 1.26 1.22

Maximiser Guaranteed Fund

Mahindra N Mahindra Financial Services Limited	1.09
Bharat Forge Limited FV 2	1.08
Voltas Limited	1.07
IDFC Bank Limited	1.06
Uniparts India Limited	1.06
UPL Limited	1.04
State Bank Of India	1.02
Natco Pharma Limited	1.00
Tvs Motor Company Limited	0.98
Tata Power Company Limited	0.98
Jubilant Foodworks Limited	0.97
Jindal Steel And Power Limited	0.97
Astral Ltd	0.96
J.K. Lakshmi Cement Limited	0.95
Laurus Labs Limited	0.94
Cummins India Limited FV 2	0.93
SJS Enterprises	0.92
Navin Fluorine International Limited	0.91
IPCA Laboratories Limited	0.91
DLF Limited	0.87
Godrej Properties Limited	0.86
Tata Communications Limited	0.86
Mahindra Logistics Limited	0.84
Tata Chemicals Limited	0.81
Minda Corporation Limited	0.78
Gujarat State Petronet Limited ABB India Limited	0.78
Kalpataru Power Transmission Limited	0.72
Emami Limited	0.72
Abbott India Ltd	0.72
Indraprastha Gas Limited	0.71
Indian Oil Corporation Limited	0.71
Container Corporation Of India Limited	0.68
Petronet Lng Limited	0.68
Dixon Technologies (India) Ltd	0.67
Craftsman Automation Limited	0.66
India Glycols Limited	0.60
Krsnaa Diagnostics	0.60
Barbeque Nation Hospitality Ltd	0.59
Hindustan Aeronautics Ltd	0.59
Bajaj Electricals Limited	0.59
Hindalco Industries Limited	0.59
Shoppers Stop Limited	0.58
Bata India Limited	0.58
Bharat Heavy Electricals Limited	0.55
Infosys Limited	0.55
Supriya Lifescience Limited Westlife Foodworld Limited	0.52
MTAR Technologies	0.51
L&T Technology Services Limited	0.30
Gujarat Gas Company Limited	0.43
GE Power India Limited	0.30
MMI, Deposits, CBL0 & Others	2.22
Nippon India ETF PSU Bank Bee	1.73
Trep-01 Feb 2023	0.02
Cash & Cash Equivalent	0.47
Pure Equity Fund	
Corporate Debt	0.01
	0.01
5.50% Britannia Bonus NCD (MD 03/06/2024)	
Equity	97.51
	97.51 6.14 4.82

Indraprastha Gas Limited

MTAR Technologies

EPL Limited

NTPC Limited

Hindustan Unilever Limited

Larsen And Toubro Limited

Maruti Suzuki India Limited

Ultratech Cement Limited

Gmm Pfaudler Limited

Engineers India Limited

Honeywell Automation India Ltd

Tata Consultancy Services Limited

Glaxosmithkline Pharmaceuticals Limited

4.64

4.29

3.81

3.36

3.34

3.28

3.22

3.21

3.21

3.15

3.13

2.84

2.84

Ambuja Cements Limited	2.26
Ircon International Ltd	2.20
Sona Blw Precision Forgings Limited	2.10
Nestle India Limited	2.03
Dabur India Limited	2.00
Sun Pharmaceuticals Industries Limited	1.99
Bharat Electronics Limited	1.98
Krsnaa Diagnostics	1.84
Barbeque Nation Hospitality Ltd	1.81
Shoppers Stop Limited Dr Reddy Laboratories	1.67
Trent Ltd	1.53
Bajaj Electricals Limited	1.47
Supriya Lifescience Limited	1.40
GAIL (India) Limited	1.12
Uniparts India Limited	1.00
Reliance Industries Limited	0.98
Cipla Limited FV 2	0.87
Glenmark Pharmaceuticals Limited	0.75
Electronics Mart India Limited	0.70
SJS Enterprises	0.68
Kaynes Technology Limited	0.52
MMI, Deposits, CBLO & Others	2.48
Trep-01 Feb 2023	1.21
Cash & Cash Equivalent	1.27
Value & Momentum Fund	
Corporate Debt	0.01
5.50% Britannia Bonus NCD (MD 03/06/2024)	0.01
Equity	97.93
ICICI Bank Limited	7.10
Infosys Limited	6.90
HDFC Bank Limited	5.60
Ujjivan Small Finance Bank Ltd	4.69
Tata Consultancy Services Limited	3.80
Glaxosmithkline Pharmaceuticals Limited	3.60
Housing Development Finance Corporation	3.46
State Bank Of India	3.15
ITC Limited Larsen And Toubro Limited	3.14 2.82
Hindustan Unilever Limited	2.55
India Glycols Limited	2.04
Supriya Lifescience Limited	1.86
Supriya Lifescience Limited NTPC Limited	1.86
NTPC Limited NHPC Limited	
NTPC Limited NHPC Limited Eicher Motors Limited	1.86 1.84 1.83
NTPC Limited NHPC Limited Eicher Motors Limited Bajaj Electricals Limited	1.86 1.84 1.83 1.78
NTPC Limited NHPC Limited Eicher Motors Limited Bajaj Electricals Limited Natco Pharma Limited	1.86 1.84 1.83 1.78 1.63
NTPC Limited NHPC Limited Eicher Motors Limited Bajaj Electricals Limited Natco Pharma Limited Barbeque Nation Hospitality Ltd	1.86 1.84 1.83 1.78 1.63 1.62
NTPC Limited NHPC Limited Eicher Motors Limited Bajaj Electricals Limited Natco Pharma Limited Barbeque Nation Hospitality Ltd Power Grid Corporation Of India Limited	1.86 1.84 1.83 1.78 1.63 1.62 1.60
NTPC Limited NHPC Limited Eicher Motors Limited Baja Electricals Limited Natco Pharma Limited Barbeque Nation Hospitality Ltd Power Grid Corporation Of India Limited HCL Technologies Limited	1.86 1.84 1.83 1.78 1.63 1.62 1.60 1.51
NTPC Limited NHPC Limited Eicher Motors Limited Bajaj Electricals Limited Natco Pharma Limited Barbeque Nation Hospitality Ltd Power Grid Corporation Of India Limited	1.86 1.84 1.83 1.78 1.63 1.62 1.60
NTPC Limited NHPC Limited Eicher Motors Limited Bajaj Electricals Limited Natco Pharma Limited Barbeque Nation Hospitality Ltd Power Grid Corporation Of India Limited HCL Technologies Limited Bharat Electronics Limited	1.86 1.84 1.83 1.78 1.63 1.62 1.60 1.51 1.47
NTPC Limited NHPC Limited Eicher Motors Limited Bajaj Electricals Limited Natco Pharma Limited Barbeque Nation Hospitality Ltd Power Grid Corporation Of India Limited HCL Technologies Limited Bharat Electronics Limited Rural Electrification Corporation Limited	1.86 1.84 1.83 1.78 1.63 1.62 1.60 1.51 1.47 1.44
NTPC Limited NHPC Limited Eicher Motors Limited Bajaj Electricals Limited Natco Pharma Limited Barbeque Nation Hospitality Ltd Power Grid Corporation Of India Limited HCL Technologies Limited Bharat Electronics Limited Rural Electrification Corporation Limited Ashok Leyland Limited FV 1 Nazara Technologies Ltd LIC Housing Finance Limited	1.86 1.84 1.83 1.78 1.63 1.62 1.60 1.51 1.47 1.44 1.43
NTPC Limited NHPC Limited Eicher Motors Limited Bajaj Electricals Limited Natco Pharma Limited Barbeque Nation Hospitality Ltd Power Grid Corporation Of India Limited HCL Technologies Limited Bharat Electrofication Corporation Limited Ashok Leyland Limited FV 1 Nazara Technologies Ltd LIC Housing Finance Limited J.K. Lakshmi Cement Limited	1.86 1.84 1.83 1.78 1.63 1.62 1.60 1.51 1.47 1.44 1.43 1.36 1.36
NTPC Limited NHPC Limited Eicher Motors Limited Bajaj Electricals Limited Natco Pharma Limited Barbeque Nation Hospitality Ltd Power Grid Corporation Of India Limited HCL Technologies Limited Bharat Electronics Limited Rural Electrification Corporation Limited Ashok Leyland Limited FV 1 Nazara Technologies Ltd LIC Housing Finance Limited J.K. Lakshmi Cement Limited SJS Enterprises	1.86 1.84 1.83 1.78 1.62 1.60 1.51 1.47 1.44 1.43 1.36 1.36 1.30 1.29
NTPC Limited NHPC Limited Eicher Motors Limited Bajaj Electricals Limited Natco Pharma Limited Barbeque Nation Hospitality Ltd Power Grid Corporation Of India Limited HCL Technologies Limited Bharat Electronics Limited Rural Electrification Corporation Limited Ashok Leyland Limited FV 1 Nazara Technologies Ltd LIC Housing Finance Limited J.K. Lakshmi Cement Limited SJS Enterprises Kotak Mahindra Bank Limited	1.86 1.84 1.83 1.78 1.62 1.60 1.51 1.47 1.44 1.43 1.36 1.36 1.30 1.29 1.29
NTPC Limited NHPC Limited Eicher Motors Limited Bajaj Electricals Limited Natco Pharma Limited Power Grid Corporation Of India Limited HCL Technologies Limited Bharat Electronics Limited Rural Electrification Corporation Limited Ashok Leyland Limited FV 1 Nazara Technologies Ltd LIC Housing Finance Limited J.K. Lakshmi Cement Limited SJS Enterprises Kotak Mahindra Bank Limited Mahindra Logistics Limited	1.86 1.84 1.83 1.78 1.63 1.62 1.60 1.51 1.47 1.44 1.43 1.36 1.30 1.20 1.29 1.29
NTPC Limited NHPC Limited Eicher Motors Limited Bajaj Electricals Limited Natco Pharma Limited Barbeque Nation Hospitality Ltd Power Grid Corporation Of India Limited HCL Technologies Limited Bharat Electronics Limited Ashok Leyland Limited FV 1 Nazara Technologies Ltd LIC Housing Finance Limited J.K. Lakshmi Cement Limited SJS Enterprises Kotak Mahindra Bank Limited Mahindra Logistics Limited	1.86 1.84 1.83 1.63 1.62 1.60 1.51 1.47 1.44 1.43 1.36 1.36 1.30 1.29 1.29 1.13
NTPC Limited NHPC Limited Eicher Motors Limited Bajaj Electricals Limited Natco Pharma Limited Barbeque Nation Hospitality Ltd Power Grid Corporation Of India Limited HCL Technologies Limited Bharat Electronics Limited Ashok Leyland Limited FV 1 Nazara Technologies Ltd LIC Housing Finance Limited J.K. Lakshmi Cement Limited SJS Enterprises Kotak Mahindra Bank Limited Bajaj Auto Limited Apollo Tyres Limited	1.86 1.84 1.83 1.62 1.60 1.51 1.47 1.44 1.43 1.36 1.36 1.30 1.29 1.29 1.13 1.12
NTPC Limited NHPC Limited Eicher Motors Limited Baja [lectricals Limited Natco Pharma Limited Barbeque Nation Hospitality Ltd Power Grid Corporation Of India Limited HCL Technologies Limited Bharat Electronics Limited Rural Electrification Corporation Limited Ashok Leyland Limited FV 1 Nazara Technologies Ltd LIC Housing Finance Limited J.K. Lakshmi Cement Limited SJS Enterprises Kotak Mahindra Bank Limited Bajaj Auto Limited Gujarat State Petronet Limited	1.86 1.84 1.83 1.62 1.60 1.51 1.47 1.44 1.43 1.36 1.36 1.30 1.29 1.29 1.13 1.12
NTPC Limited NHPC Limited Eicher Motors Limited Bajaj Electricals Limited Natco Pharma Limited Barbeque Nation Hospitality Ltd Power Grid Corporation Of India Limited HCL Technologies Limited Bharat Electronics Limited Ashok Leyland Limited FV 1 Nazara Technologies Ltd LIC Housing Finance Limited J.K. Lakshmi Cement Limited SJS Enterprises Kotak Mahindra Bank Limited Bajaj Auto Limited Apollo Tyres Limited	1.86 1.84 1.83 1.62 1.60 1.51 1.47 1.44 1.43 1.36 1.36 1.30 1.29 1.29 1.13 1.12
NTPC Limited NHPC Limited Eicher Motors Limited Baja Electricals Limited Natco Pharma Limited Barbeque Nation Hospitality Ltd Power Grid Corporation Of India Limited HCL Technologies Limited Bharat Electronics Limited Rural Electrification Corporation Limited Ashok Leyland Limited FV 1 Nazara Technologies Ltd LIC Housing Finance Limited J.K. Lakshmi Cement Limited SJS Enterprises Kotak Mahindra Bank Limited Mahindra Logistics Limited Bajaj Auto Limited Gujarat State Petronet Limited Tata Steel Limited	1.86 1.84 1.83 1.78 1.62 1.60 1.51 1.47 1.44 1.43 1.36 1.36 1.30 1.29 1.29 1.13 1.12 1.11 1.10
NTPC Limited NHPC Limited Eicher Motors Limited Bajaj Electricals Limited Natco Pharma Limited Barbeque Nation Hospitality Ltd Power Grid Corporation Of India Limited HCL Technologies Limited Bharat Electronics Limited Rural Electrification Corporation Limited Ashok Leyland Limited FV 1 Nazara Technologies Ltd LIC Housing Finance Limited J.K. Lakshmi Cement Limited SJS Enterprises Kotak Mahindra Bank Limited Mahindra Logistics Limited Bajaj Auto Limited Gujarat State Petronet Limited Tata Steel Limited	1.86 1.84 1.83 1.78 1.62 1.60 1.51 1.47 1.44 1.43 1.36 1.36 1.30 1.29 1.29 1.13 1.12 1.11 1.10 1.05
NTPC Limited NHPC Limited Eicher Motors Limited Bajaj Electricals Limited Barbeque Nation Hospitality Ltd Power Grid Corporation Of India Limited HCL Technologies Limited Bharat Electronics Limited Rural Electrification Corporation Limited Ashok Leyland Limited FV 1 Nazara Technologies Ltd LIC Housing Finance Limited J.K. Lakshmi Cement Limited Mahindra Bank Limited Mahindra Bank Limited Bajaj Auto Limited Gujarat State Petronet Limited Crisil Limited Blue Dart Express Ltd	1.86 1.84 1.83 1.63 1.62 1.60 1.51 1.47 1.44 1.43 1.36 1.30 1.29 1.13 1.12 1.11 1.11 1.10 1.05 1.02
NTPC Limited NHPC Limited Eicher Motors Limited Baja Electricals Limited Baja Electricals Limited Natco Pharma Limited Barbeque Nation Hospitality Ltd Power Grid Corporation Of India Limited HCL Technologies Limited Bharat Electrofics Limited Rural Electrification Corporation Limited Ashok Leyland Limited FV 1 Nazara Technologies Ltd LIC Housing Finance Limited J.K. Lakshmi Cement Limited SJS Enterprises Kotak Mahindra Bank Limited Mahindra Logistics Limited Bajaj Auto Limited Gujarat State Petronet Limited Tata Steel Limited Blue Dart Express Ltd Ambuja Cements Limited UPL Limited Hindalco Industries Limited	1.86 1.84 1.83 1.62 1.60 1.51 1.47 1.44 1.43 1.36 1.36 1.30 1.29 1.29 1.13 1.12 1.11 1.10 1.05 1.02 1.01
NTPC Limited NHPC Limited Eicher Motors Limited Bajaj Electricals Limited Natco Pharma Limited Barbeque Nation Hospitality Ltd Power Grid Corporation Of India Limited HCL Technologies Limited Bharat Electronics Limited Rural Electrification Corporation Limited Ashok Leyland Limited FV 1 Nazara Technologies Ltd LIC Housing Finance Limited J.K. Lakshmi Cement Limited SJS Enterprises Kotak Mahindra Bank Limited Mahindra Logistics Limited Bajaj Auto Limited Gujarat State Petronet Limited Tata Steel Limited Blue Dart Express Ltd Ambuja Cements Limited UPL Limited Hindalco Industries Limited Zee Entertainment Enterprises Limited	1.86 1.84 1.83 1.62 1.60 1.51 1.47 1.44 1.43 1.36 1.36 1.30 1.29 1.29 1.13 1.12 1.11 1.10 1.05 1.02 1.01 0.98 0.87
NTPC Limited NHPC Limited Eicher Motors Limited Bajaj Electricals Limited Babeque Nation Hospitality Ltd Power Grid Corporation Of India Limited HCL Technologies Limited Bharat Electronics Limited Rural Electrification Corporation Limited Ashok Leyland Limited FV 1 Nazara Technologies Ltd LIC Housing Finance Limited J.K. Lakshmi Cement Limited SJS Enterprises Kotak Mahindra Bank Limited Mahindra Logistics Limited Bajaj Auto Limited Gujarat State Petronet Limited Tata Steel Limited Crisil Limited Blue Dart Express Ltd Ambuja Cements Limited UPL Limited Hindalco Industries Limited	1.86 1.84 1.83 1.62 1.60 1.51 1.47 1.44 1.43 1.36 1.30 1.29 1.29 1.12 1.11 1.10 1.05 1.02 1.01 0.98 0.88 0.87

Clean Science Technologies Limited Mahindra Logistics Limited

Westlife Foodworld Limited

Bharti Airtel Limited Ambuja Cements Limited

## Figures in percentage (%)

2.79

2.45

2.34 2.34

2.26

Uniparts India Limited0.79Archean Chemicals Limited0.74Indian OII Corporation Limited0.72Ermami Limited0.72Syrma Sgs Technology Limited0.70Kranaa Diagnostics0.64Petronet Lng Limited0.62Engineers India Limited0.63Coal India Limited0.56Hindustan Zinc Limited0.51Abbtt India Ltd0.44ACC Limited0.33GAL (India) Limited0.21NBOC Steel Limited0.21NBOC Steel Limited0.21NBOC Steel Limited0.21NBOC Steel Limited0.21NBOC Steel Limited0.21NBOC Steel Limited0.73Trep-01 Feb 20230.63Cash A Cash Equivalent0.71Capped Nifty Index Fund7.19PDF Bank Limited5.70ITC Limited7.10Housing Development Finance Corporation4.58Tata Consultancy Services Limited4.27Larsen And Toubro Limited2.30Mahindra And Mahindra Limited2.30Mandra Bank Limited2.30Mathard And Mahindra Limited2.31Sus Bank Limited1.33Power Grid Corporation Of India Limited1.35Tata Sete Limited1.35Mathard And Mahindra Limited1.35Sun Pharmaceuticals Industries Limited1.35The Chronologies Limited1.35NPC Limited1.33Power Grid Corporation Of India Limited1.35Tata S		
Sanofi India Limited0.74India Oli Corporation Limited0.72Syrma Sgs Technology Limited0.70Krsnaa Diagnostics0.64Petronet Lug Limited0.62Engineers India Limited0.61Tech Mahindra Limited0.56Hindustan Zinc Limited0.51Abbott India Ltd0.44ACC Limited0.33GAL (India) Limited0.21NMDC Steel Limited0.21NMDC Steel Limited0.21NMDC Steel Limited0.21MDC Steel Limited0.21NMDC Steel Limited0.21MDC Steel Limited0.21MDC Steel Limited0.21MDC Steel Limited0.21MDC Steel Limited0.21MDD Steel Limited0.21Inforsy Limited0.21MDC Steel Limited0.21MDC Steel Limited0.21MUD Steel Limited0.21Inforsy Limited0.21Inforsy Limited0.21Inforsy Limited0.21Musing Development Finance Corporation4.58Hindustan Unilever Limited3.09Bhart Airel Limited3.09Bhart Airel Limited0.21Kata Mahindra Bank Limited2.04Asian Paints Limited1.51Hindustan Unilever Limited1.51Kata Mahindra Limited2.04Asian Paints Limited1.51Sun Pharmaceuticals Industries Limited1.64Tata Consult India Limited1.51Hindustan Unileve Limited		
Indian Dil Corporation Limited0.72Ernami Limited0.72Ernami Limited0.70Krsnaa Diagnostics0.64Petronet Lng Limited0.61Tech Mahindra Limited0.56Coal India Limited0.56Hindustan Zinc Limited0.56Hindustan Zinc Limited0.44ACC Limited0.43ACC Limited0.27Kaynes Technology Limited0.21NMDC Steel Limited0.23Call (India) Limited0.21NMDC Steel Limited0.73Terp-01 Feb 20230.63Cash & Cash Equivalent0.71Capped Nifty Index FundRelance Industries LimitedInfosys Limited7.73Trep-01 Feb 20230.63Cash & Cash Equivalent0.71Capped Nifty Index FundHIPC Bank Limited10fosys Limited7.79HDFC Bank Limited5.70Tit Limited5.73Tata Consultancy Services Limited4.27Larsen And Toubro Limited2.30Mahindra Bank Limited2.30Mahindra And Mahindra Limited2.30Mahindra And Mahindra Limited1.35Sure Pharmaceuticals Industries Limited1.35Sure Dharmaceuticals Industries Limited1.35Titan Company Limited1.35Titan Company Limited1.35Maruti Suzuki India Limited1.35Tata Atoros Limited1.35Tata Motos Limited1.35 <td< td=""><td></td><td></td></td<>		
Ernami Limited0.72Syrma Sgs Technology Limited0.72Frenae Diagnostics0.64Petronet Lng Limited0.61Tech Mahindra Limited0.55Coal India Limited0.55Coal India Limited0.55Hindustan Zinc Limited0.51Abbott India Lid0.44AC Limited0.27Kaynes Technology Limited0.21NMC Steel Limited0.23Aditya Birla Sun Life Banking ETF0.73Tep-01 Feb 20230.63Cash & Cash Equivalent0.71 <b>Equity98.70</b> Reliance Industries LimitedASAInfosys Limited100Aditya Birla Sun Life Banking ETF0.73Tep-01 Feb 2023Colspan="2">Colspan="2"Colspan="2"		

MMI, Deposits, CBLO & Others	1.30
Trep-01 Feb 2023 Cash & Cash Equivalent	0.11
Asset Allocation Fund	
Government Securities	15.21
7.36% GOI 2052 (MD 12/09/2052) 0% Strips GOI 2040(MD 02/01/2028)	2.73
0% Strips GOI 2061 (MD 22/08/2029)	1.60
0% Strips GOI 2040(MD 02/07/2028)	1.55
0% Strips GOI 2040(MD 02/01/2029)	1.49
0% Strips GOI 2061 (MD 22/02/2030)	1.29
7.54% GOI 2036 (MD 23/05/2036)	1.15
0% Strips GOI 2033(MD 10/05/2029) 0% Strips GOI 2061(MD 22/08/2027)	1.07
0% Strips GOI 2033(MD 10/11/2029)	1.07
7.26% GOI 2032 (MD 22/08/2032)	0.42
7.88% GOI 2030 (MD 19/03/2030)	0.09
8.28% GOI (MD 15/02/2032)	0.02
Corporate Debt	3.30
Tata Ind Ltd. Zero Coupon (6.69% XIRR) NCD	1.41
(MD 16/01/2026) 8.40% Power Grid Corporation NCD (MD 27/05/2030) [L]	
8.40% Power Grid Corporation NLD (MD 27/05/2030) [L] 8.40% Nuclear Power Corp Of India Ltd (B)	0.53
(MD 28/11/2026) SE	0.44
8.45% HDFC Ltd. NCD MD (18/05/2026) (Series P - 012)	0.43
8.49% NTPC Ltd Bonus NCD Part Redemption MD (25/03/2025) (FV)	0.27
8.32% Power Grid Corporation Of India Ltd NCD	0.22
(MD 23/12/2030)	0.22
Equity	78.2
HDFC Bank Limited	6.97
Reliance Industries Limited	6.76
ICICI Bank Limited Infosys Limited	6.13 5.06
Housing Development Finance Corporation	4.28
Larsen And Toubro Limited	3.54
ITC Limited	2.77
Tata Consultancy Services Limited	2.71
Hindustan Unilever Limited	2.61
Axis Bank Limited State Bank Of India	1.95 1.88
NTPC Limited	1.84
Kotak Mahindra Bank Limited	1.83
Bharti Airtel Limited	1.67
Ultratech Cement Limited Mahindra And Mahindra Limited	1.67
Sun Pharmaceuticals Industries Limited	1.52
Bajaj Finance Limited	1.30
Dr Reddy Laboratories	1.20
HCL Technologies Limited	1.19
Maruti Suzuki India Limited	1.17
Bharat Electronics Limited Asian Paints Limited	1.00
Cipla Limited FV 2	0.90
Power Grid Corporation Of India Limited	0.79
Westlife Foodworld Limited	0.78
Tata Steel Limited	0.76
Mahindra Logistics Limited Tata Motors Limited	0.76
Tata Motors Limited Dabur India Limited	0.74
Tata Power Company Limited	0.75
SBI Life Insurance Company Limited	0.67
Honeywell Automation India Ltd	0.67
Tata Chemicals Limited	0.64
Tech Mahindra Limited Wipro Limited	0.61
Ashok Leyland Limited FV 1	0.59
Indian Oil Corporation Limited	0.49
Sona BLW Precision Forgings Limited	0.47
HDFC Standard Life Insurance Company Limited	0.46
Oil And Natural Gas Corporation Limited	0.45
Bata India Limited	0.44
Shree Cement Limited UPL Limited	0.42
Cholamandalam Investment And Finance Company	0.40
Limited	
Britannia Industries Limited	0.39

Divis Laboratories Limited	0.38
Tata Consumer Products Ltd Bajaj Auto Limited	0.37
SBI Cards And Payments Services Limited	0.33
ACC Limited	0.28
Bharat Forge Limited FV 2	0.28
PI Industries Limited	0.24
Crompton Greaves Consumer Electricals Limited	0.22
Page Industries Limited	0.19
Zee Entertainment Enterprises Limited	0.18
MMI, Deposits, CBL0 & Others	3.23
Trep-01 Feb 2023	2.08
Nippon India ETF Bank Bees	0.87
Cash & Cash Equivalent	0.27
MNC Fund	
Government Securities	0.49
0% Strips GOI 2051(MD 15/12/2026)	0.38
0% Strips GOI 2061(MD 22/02/2027)	0.07
0% Strips GOI 2061(MD 22/02/2028)	0.03
Corporate Debt	0.01
5.50% Britannia Bonus NCD (MD 03/06/2024)	0.01
Equity	99.35
Nestle India Limited	8.05
Maruti Suzuki India Limited	7.08
Hindustan Unilever Limited Glaxosmithkline Pharmaceuticals Limited	6.79 6.70
Oracle Financial Services Software Limited	5.83
Abbott India Ltd	5.14
Mphasis Limited	4.94
Honeywell Automation India Ltd	4.72
EPL Limited	4.53
Gmm Pfaudler Limited	4.10
Siemens Limited	3.10
ABB India Limited GE Power India Limited	3.06 2.75
3M India Ltd	2.75
Whirlpool Of India Limited	2.33
United Spirits Limited	2.25
Bosch Limited	2.24
Cummins India Limited FV 2	2.00
Timken India Limited	1.99
Crisil Limited Bata India Limited	1.98 1.94
Colgate Palmolive India Limited	1.89
ACC Limited	1.83
Wabco India Limited	1.68
Grindwell Norton Limited	1.68
Bayer Cropscience Limited	1.67
Basf India Limited	1.66
Kansai Nerolac Paints Limited	1.55
SKF India Limited Heidelbergcement India Limited	1.41 1.19
Goodyear India Limited	0.66
MMI, Deposits, CBLO & Others	0.15
Trep-01 Feb 2023	0.14
Cash & Cash Equivalent	0.01
Platinum Premier Fund	
MMI, Deposits, CBL0 & Others	100.00
Trep-01 Feb 2023	82.61
Cash & Cash Equivalent	17.39
Platinum Advantage Fund	
-	70.36
Government Securities	<b>70.36</b> 50.69
-	<b>70.36</b> 50.69 12.70
Government Securities 364 Days TBill (MD 20/04/2023)	50.69
Government Securities 364 Days TBill (MD 20/04/2023) 0% Strips GOI 2051(MD 15/06/2023) 364 Days TBill (MD 16/02/2023)	50.69 12.70 6.97
Government Securities           364 Days TBill (MD 20/04/2023)           0% Strips GOI 2051(MD 15/06/2023)           364 Days TBill (MD 16/02/2023)           Corporate Debt	50.69 12.70 6.97 2.04
Government Securities 364 Days TBill (MD 20/04/2023) 0% Strips GOI 2051(MD 15/06/2023) 364 Days TBill (MD 16/02/2023)	50.69 12.70 6.97
Government Securities           364 Days TBill (MD 20/04/2023)           0% Strips GOI 2051 (MD 15/06/2023)           364 Days TBill (MD 16/02/2023)           Corporate Debt           8.49% NTPC Ltd Bonus NCD Part Redemption MD (25/03/2025) (FV)	50.69 12.70 6.97 2.04 2.04
Government Securities 364 Days TBill (MD 20/04/2023) 0% Strips GOI 2051 (MD 15/06/2023) 364 Days TBill (MD 16/02/2023) Corporate Debt 8.49% NTPC Ltd Bonus NCD Part Redemption MD (25/03/2025) (FV) MMI, Deposits, CBL0 & Others	50.69 12.70 6.97 2.04 2.04 27.60
Government Securities           364 Days TBill (MD 20/04/2023)           0% Strips GOI 2051 (MD 15/06/2023)           364 Days TBill (MD 16/02/2023)           Corporate Debt           8.49% NTPC Ltd Bonus NCD Part Redemption MD (25/03/2025) (FV)           MMI, Deposits, CBL0 & Others           Trep-01 Feb 2023	50.69 12.70 6.97 2.04 2.04 27.60 27.44
Government Securities           364 Days TBill (MD 20/04/2023)           0% Strips GOI 2051 (MD 15/06/2023)           364 Days TBill (MD 16/02/2023)           Corporate Debt           8.49% NTPC Ltd Bonus NCD Part Redemption MD           (25/03/2025) (FV)           MMI, Deposits, CBL0 & Others           Trep-01 Feb 2023           Cash & Cash Equivalent	50.69 12.70 6.97 2.04 2.04 27.60
Government Securities           364 Days TBill (MD 20/04/2023)           0% Strips GOI 2051 (MD 15/06/2023)           364 Days TBill (MD 16/02/2023)           Corporate Debt           8.49% NTPC Ltd Bonus NCD Part Redemption MD (25/03/2025) (FV)           MMI, Deposits, CBL0 & Others           Trep-01 Feb 2023	50.69 12.70 6.97 2.04 2.04 27.60 27.44

## Figures in percentage (%)

MMI, Deposits, CBL0 & Others	100.00
Cash & Cash Equivalent	100.00
Foresight Fund - SP	
Government Securities	96.39
364 Days TBill (MD 16/02/2023)	96.39
MMI, Deposits, CBLO & Others Trep-01 Feb 2023	3.61 3.38
Cash & Cash Equivalent	0.23
Foresight Fund - FP	
Ŭ	15 12
Government Securities 364 Days TBill (MD 16/03/2023)	45.13
0% Strips GOI 2051(MD 15/12/2025)	4.64
364 Days TBill (MD 27/04/2023)	4.19
0% Strips GOI 2051(MD 15/06/2026)	2.92
0% Strips GOI 2033(MD 10/05/2023)	2.86
0% Strips GOI 2033(MD 10/11/2023)	2.76
0% Strips GOI 2036(MD 07/06/2023)	2.59
0% Strips GOI 2036(MD 07/12/2023)	2.50 2.41
0% Strips GOI 2036(MD 07/06/2024) 364 Days TBill (MD 16/02/2023)	2.41
0% Strips GOI 2051(MD 15/12/2023)	1.86
0% Strips GOI 2040(MD 02/07/2023)	1.85
0% Strips GOI 2061(MD 22/02/2023)	1.78
0% Strips GOI 2051(MD 15/06/2025)	1.67
0% Strips GOI 2040(MD 02/07/2025)	1.61
0% Strips GOI 2041 (MD 12/06/2023)	1.52
0% Strips GOI 2041 (MD 12/12/2023)	1.47
0% Strips GOI 2041 (MD 12/06/2024)	1.42
0% Strips GOI 2040(MD 02/01/2024)	0.13
8.83% GOI 2023 (MD 25/11/2023) 7.16% GOI 2023 (MD 20/05/2023)	0.05
Corporate Debt	22.76
9.30% L And T Infra Debt Fund NCD 0pt:2 (MD 26/06/2024)	3.60
6.95% Reliance Industries NCD (MD 15/03/2023)	3.53
5.45% NTPC Ltd NCD (MD 15/10/2025) 7.38% Cholamandalam Invt And Fin Co Ltd NCD	2.68
(MD 31/07/2024)	2.63
9.24% LIC Housing Finance Ltd NCD (MD 30/09/2024)	2.17
4.96% LIC Housing Finance Ltd NCD (MD 14/09/2023)	1.56
9.18% Nuclear Power Corporation Of India Limited (A) (MD 23/	1.46
8.40% Power Grid Corporation NCD (MD 27/05/2023) [E]	0.85
Tata Ind Ltd. Zero Coupon (6.69% Xirr) NCD	0.78
(MD 16/01/2026) 7.6351% Kotak Mahindra Prime Ltd NCD	0.70
(MD 23/02/2023)	0.71
7.00% India Infradebt Ltd NCD (MD 12/11/2025)	0.66
9.37% Power Finance Corporation Ltd NCD (MD 19/08/2024)	0.51
7.45% LIC Housing Finance Ltd NCD (MD 10/02/2023)	0.35
7.33% LIC Housing Finance Ltd NCD (MD 12/02/2025)	0.35
5.72% LIC Housing Finance Ltd NCD (MD 22/02/2024)	0.35
8.49% NTPC Ltd Bonus NCD Part Redemption MD (25/03/2025) (FV)	0.31
8.49% L And T Infra Debt Fund Ltd NCD (MD 28/01/2025)	0.27
MMI, Deposits, CBLO & Others	32.11
Trep-01 Feb 2023	20.42
5.50% Karur Vysya Bank FD QTR Comp (MD 31/03/2023)	3.53
HDFC Bank Limited CD (MD 12/09/2023)	2.71
HDFC Ltd CP (MD 03/03/2023)	2.46
NABARD CD (MD 08/02/2023)	1.94
Cash & Cash Equivalent	1.05
Pension Nourish Fund	
Government Securities	38.58
F 200/ COL 2022 (MID 22/00/2022)	

Government Securities	38.58
7.26% GOI 2032 (MD 22/08/2032)	11.76
6.99% GOI 2051 (MD 15/12/2051)	9.98
6.54% GOI 2032 (MD 17/01/2032)	8.71
7.54% GOI 2036 (MD 23/05/2036)	3.98
8.30% GOI 2040 (MD 02/07/2040)	2.85
7.40% GOI 2062 (MD 19/09/2062)	1.31

Corporate Debt	44.60
5.75% Sundaram Finance Ltd. NCD (MD 07/05/2024)	9.00
7.13% LIC Housing Finance Ltd NCD (MD 28/11/2031)	8.90
8.00% Reliance Jio Infocomm Limited NCD (MD 16/04/2023)	6.58
8.22% NABARD GOI NCD Pmayg-Pb-2 (MD 13/12/2028)	4.08
8.30% IRFC NCD (MD 25/03/2029)	4.07
8.70% Power Finance Corporation Ltd. NCD	4.03
(MD 14/05/2025)	
10.70% IRFC NCD (MD 11/09/2023) 7.68% Power Finance Corporation Ltd (MD 15/07/2030)	2.68
Sr 201	2.64
7.44% Power Finance Corpn. Ltd. NCD (MD 11/06/2027)	2.61
8.49% NTPC Ltd Bonus NCD Part Redemption	0.01
MD (25/03/2025) (FV)	0.57
Equity	9.54
Reliance Industries Limited HDFC Bank Limited	0.91
Infosys Limited	0.69
ICICI Bank Limited	0.66
Housing Development Finance Corporation	0.47
Tata Consultancy Services Limited	0.36
ITC Limited	0.31
Kotak Mahindra Bank Limited	0.27
Larsen And Toubro Limited	0.27
Hindustan Unilever Limited	0.24
State Bank Of India Bharti Airtel Limited	0.22
Axis Bank Limited	0.22
Electronics Mart India Limited	0.18
Archean Chemicals Limited	0.16
Bajaj Finance Limited	0.15
Maruti Suzuki India Limited	0.14
Asian Paints Limited	0.13
Mahindra And Mahindra Limited	0.13
Sun Pharmaceuticals Industries Limited	0.12
Tata Steel Limited	0.12
Power Grid Corporation Of India Limited NTPC Limited	0.11
HCL Technologies Limited	0.10
Ultratech Cement Limited	0.10
Titan Company Limited	0.09
Ambuja Cements Limited	0.08
Tata Motors Limited	0.08
Nestle India Limited	0.08
Hindalco Industries Limited	0.07
Adani Ports And Special Economic Zone Limited Indusind Bank Limited	0.07
Bajaj Finserv Limited	0.07
Dalmia Bharat Limited	0.07
Tech Mahindra Limited	0.07
Bajaj Auto Limited	0.07
SBI Life Insurance Company Limited	0.06
HDFC Standard Life Insurance Company Limited	0.06
UPL Limited	0.06
JSW Steels Limited	0.06
Apollo Hospitals Enterprise Limited Eicher Motors Limited	0.06
Cipla Limited FV 2	0.05
Wipro Limited	0.05
DLF Limited	0.05
Oil And Natural Gas Corporation Limited	0.05
Dr Reddy Laboratories	0.05
Ashok Leyland Limited FV 1	0.05
Glaxosmithkline Pharmaceuticals Limited	0.05
Indian Oil Corporation Limited	0.05
Tata Consumer Products Ltd Bharat Electronics Limited	0.05
Coal India Limited	0.05
Divis Laboratories Limited	0.04
Bajaj Electricals Limited	0.04
Tata Power Company Limited	0.04
Bharat Petroleum Corporation Limited	0.04
PI Industries Limited	0.04
Dabur India Limited	0.04
Godrej Consumer Products Limited	0.04
Britannia Industries Limited	0.03
Shriram Transport Finance Company Limited Zee Entertainment Enterprises Limited	0.03
Trent Ltd	0.03

Cholamandalam Investment And Finance Company	0.03
Limited Bharat Forge Limited FV 2	0.02
Max Financial Services Limited	0.02
Voltas Limited	0.02
Colgate Palmolive India Limited	0.02
MMI, Deposits, CBLO & Others	7.28
Trep-01 Feb 2023	4.74
Aditya Birla Sun Life Banking ETF	0.21
Cash & Cash Equivalent	2.33
Pension Growth Fund	
	40.00
Government Securities 7.18% State Developement Loan-Maharashtra2022	43.98
(MD 28/06/2029)	11.62
7.59% GOI 2029 (MD 20/03/2029)	8.38
7.54% GOI 2036 (MD 23/05/2036)	6.67
6.99% GOI 2051 (MD 15/12/2051)	6.28
7.26% GOI 2032 (MD 22/08/2032) 7.40% GOI 2062 (MD 19/09/2062)	4.70 2.35
6.54% GOI 2032 (MD 17/01/2032)	1.79
8.17% GOI 2044 (MD 01/12/2044)	1.27
6.01% GOI 2028 (MD 25/03/2028)	0.92
Corporate Debt	33.21
8.00% HDFC Ltd. NCD Aa-009 MD (27/07/2032)	8.70
8.375% Exim Bank MD 24/07/2025 (SR. S 02-2025)	8.16
5.27% NABARD NCD Sr 22B (MD 23/07/2024)	4.58
7.52% NHPC Ltd NCD SR-V2 STRRP A (MD 06/06/2023) 8.23% Rural Electrification Corpn. Ltd. NCD	4.26
(MD 23/01/2025)	2.87
8.70% Power Finance Corporation Ltd. NCD	1.93
(MD 14/05/2025) 9 5106 NARADD NCD (MD 10/12/2022) Series Ltif 2C	
8.51% NABARD NCD (MD 19/12/2033) Series Ltif 3C 9.70% L And T Infra Debt Fund Ltd NCD (MD 10/06/2024)	1.51
Option	1.21
Equity	19.20
Reliance Industries Limited	1.88
HDFC Bank Limited	1.60
Infosys Limited	1.25
ICICI Bank Limited	1.23
•	
ICICI Bank Limited Housing Development Finance Corporation Tata Consultancy Services Limited ITC Limited	1.23 0.98 0.71 0.63
ICICI Bank Limited Housing Development Finance Corporation Tata Consultancy Services Limited ITC Limited Kotak Mahindra Bank Limited	1.23 0.98 0.71 0.63 0.54
ICICI Bank Limited Housing Development Finance Corporation Tata Consultancy Services Limited ITC Limited	1.23 0.98 0.71 0.63 0.54 0.54
ICICI Bank Limited Housing Development Finance Corporation Tata Consultancy Services Limited ITC Limited Kotak Mahindra Bank Limited Hindustan Unilever Limited	1.23 0.98 0.71 0.63 0.54
ICICI Bank Limited Housing Development Finance Corporation Tata Consultancy Services Limited ITC Limited Kotak Mahindra Bank Limited Hindustan Unilever Limited Larsen And Toubro Limited Axis Bank Limited Bharti Airtel Limited	1.23 0.98 0.71 0.63 0.54 0.54 0.51 0.47 0.47
ICICI Bank Limited Housing Development Finance Corporation Tata Consultancy Services Limited ITC Limited Kotak Mahindra Bank Limited Hindustan Unilever Limited Larsen And Toubro Limited Axis Bank Limited Bharti Airtel Limited State Bank Of India	1.23 0.98 0.71 0.63 0.54 0.54 0.51 0.47 0.47 0.47
ICICI Bank Limited Housing Development Finance Corporation Tata Consultancy Services Limited ITC Limited Kotak Mahindra Bank Limited Hindustan Unilever Limited Larsen And Toubro Limited Axis Bank Limited Bharti Airtel Limited State Bank Of India Electronics Mart India Limited	1.23 0.98 0.71 0.63 0.54 0.54 0.51 0.47 0.47 0.46 0.36
ICICI Bank Limited Housing Development Finance Corporation Tata Consultancy Services Limited ITC Limited Kotak Mahindra Bank Limited Hindustan Unilever Limited Larsen And Toubro Limited Axis Bank Limited Bharti Airtel Limited State Bank Of India	1.23 0.98 0.71 0.63 0.54 0.54 0.51 0.47 0.47 0.47
ICICI Bank Limited Housing Development Finance Corporation Tata Consultancy Services Limited ITC Limited Kotak Mahindra Bank Limited Hindustan Unilever Limited Larsen And Toubro Limited Axis Bank Limited Bharti Airtel Limited State Bank Of India Electronics Mart India Limited Bajaj Finance Limited Archean Chemicals Limited Mahindra And Mahindra Limited	1.23 0.98 0.71 0.63 0.54 0.51 0.47 0.47 0.46 0.36 0.32 0.32 0.28
ICICI Bank Limited Housing Development Finance Corporation Tata Consultancy Services Limited ITC Limited Kotak Mahindra Bank Limited Hindustan Unilever Limited Larsen And Toubro Limited Axis Bank Limited Bharti Airtel Limited State Bank Of India Electronics Mart India Limited Bajaj Finance Limited Archean Chemicals Limited Mahindra And Mahindra Limited Asian Paints Limited	1.23 0.98 0.71 0.63 0.54 0.54 0.51 0.47 0.47 0.46 0.36 0.32 0.32 0.28 0.27
ICICI Bank Limited Housing Development Finance Corporation Tata Consultancy Services Limited ITC Limited Kotak Mahindra Bank Limited Hindustan Unilever Limited Larsen And Toubro Limited Axis Bank Limited Bharti Airtel Limited State Bank Of India Electronics Mart India Limited Bajaj Finance Limited Archean Chemicals Limited Mahindra And Mahindra Limited Asian Paints Limited Maruti Suzuki India Limited	1.23 0.98 0.71 0.63 0.54 0.54 0.51 0.47 0.47 0.46 0.36 0.32 0.32 0.28 0.27
ICICI Bank Limited Housing Development Finance Corporation Tata Consultancy Services Limited ITC Limited Kotak Mahindra Bank Limited Hindustan Unilever Limited Larsen And Toubro Limited Axis Bank Limited Bharti Airtel Limited State Bank Of India Electronics Mart India Limited Bajaj Finance Limited Archean Chemicals Limited Mahindra And Mahindra Limited Asian Paints Limited	1.23 0.98 0.71 0.63 0.54 0.54 0.51 0.47 0.47 0.46 0.36 0.32 0.32 0.28 0.27
ICICI Bank Limited Housing Development Finance Corporation Tata Consultancy Services Limited ITC Limited Kotak Mahindra Bank Limited Hindustan Unilever Limited Larsen And Toubro Limited Axis Bank Limited Bharti Airtel Limited State Bank Of India Electronics Mart India Limited Bajaj Finance Limited Archean Chemicals Limited Asian Paints Limited Mahindra And Mahindra Limited Maruti Suzuki India Limited Tata Steel Limited HCL Technologies Limited	1.23 0.98 0.71 0.63 0.54 0.51 0.47 0.47 0.46 0.36 0.32 0.32 0.32 0.28 0.27 0.27 0.26 0.24
ICICI Bank Limited Housing Development Finance Corporation Tata Consultancy Services Limited ITC Limited Kotak Mahindra Bank Limited Hindustan Unilever Limited Larsen And Toubro Limited Axis Bank Limited Bharti Airtel Limited State Bank Of India Electronics Mart India Limited Bajaj Finance Limited Archean Chemicals Limited Asian Paints Limited Mahindra And Mahindra Limited Asian Paints Limited Maruti Suzuki India Limited Tata Steel Limited HCL Technologies Limited NTPC Limited	1.23 0.98 0.71 0.63 0.54 0.54 0.51 0.47 0.46 0.36 0.32 0.32 0.32 0.28 0.27 0.27 0.27 0.26 0.24 0.24
ICICI Bank Limited Housing Development Finance Corporation Tata Consultancy Services Limited ITC Limited Kotak Mahindra Bank Limited Hindustan Unilever Limited Larsen And Toubro Limited Axis Bank Limited Bharti Airtel Limited State Bank Of India Electronics Mart India Limited Bajaj Finance Limited Archean Chemicals Limited Mahindra And Mahindra Limited Asian Paints Limited Maruti Suzuki India Limited Tata Steel Limited HCL Technologies Limited NTPC Limited NTPC Limited Power Grid Corporation Of India Limited	1.23 0.98 0.71 0.63 0.54 0.54 0.51 0.47 0.47 0.46 0.36 0.32 0.32 0.28 0.27 0.27 0.27 0.27 0.26 0.24 0.22 0.22
ICICI Bank Limited Housing Development Finance Corporation Tata Consultancy Services Limited ITC Limited Kotak Mahindra Bank Limited Hindustan Unilever Limited Larsen And Toubro Limited Axis Bank Limited Bharti Airtel Limited State Bank Of India Electronics Mart India Limited Bajaj Finance Limited Archean Chemicals Limited Asian Paints Limited Mahindra And Mahindra Limited Asian Paints Limited Maruti Suzuki India Limited Tata Steel Limited HCL Technologies Limited NTPC Limited	1.23 0.98 0.71 0.63 0.54 0.54 0.51 0.47 0.46 0.36 0.32 0.32 0.32 0.28 0.27 0.27 0.27 0.26 0.24 0.24
ICICI Bank Limited Housing Development Finance Corporation Tata Consultancy Services Limited ITC Limited Kotak Mahindra Bank Limited Hindustan Unilever Limited Larsen And Toubro Limited Axis Bank Limited Bharti Airtel Limited Bharti Airtel Limited Bajaj Finance Limited Archean Chemicals Limited Asian Paints Limited Mahindra And Mahindra Limited Asian Paints Limited Matuf Suzuki India Limited Tata Steel Limited HCL Technologies Limited Sun Pharmaceuticals Industries Limited NTPC Limited Power Grid Corporation Of India Limited Tata Motors Limited Ultratech Cement Limited	1.23 0.98 0.71 0.63 0.54 0.51 0.47 0.47 0.47 0.47 0.47 0.47 0.36 0.32 0.32 0.32 0.28 0.27 0.27 0.26 0.24 0.24 0.22 0.22 0.22 0.17 0.17
ICICI Bank Limited         Housing Development Finance Corporation         Tata Consultancy Services Limited         ITC Limited         Kotak Mahindra Bank Limited         Hindustan Unilever Limited         Larsen And Toubro Limited         Axis Bank Limited         Bharti Airtel Limited         State Bank Of India         Electronics Mart India Limited         Bajaj Finance Limited         Mahindra And Mahindra Limited         Asian Paints Limited         Maruti Suzuki India Limited         Tata Steel Limited         Maruti Suzuki India Limited         Maruti Suzuki India Limited         Tata Steel Limited         NTPC Limited         Power Grid Corporation Of India Limited         Tata Motors Limited         Ultratech Cement Limited         Dalmia Bharat Limited	1.23 0.98 0.71 0.63 0.54 0.54 0.51 0.47 0.47 0.46 0.36 0.32 0.32 0.32 0.28 0.27 0.27 0.26 0.24 0.24 0.22 0.22 0.19 0.17
ICICI Bank Limited         Housing Development Finance Corporation         Tata Consultancy Services Limited         ITC Limited         Kotak Mahindra Bank Limited         Hindustan Unilever Limited         Larsen And Toubro Limited         Axis Bank Limited         Bharti Airtel Limited         State Bank Of India         Electronics Mart India Limited         Bajaj Finance Limited         Asian Paints Limited         Mahindra Alimited         Maruti Suzuki India Limited         Tata Steel Limited         Sun Pharmaceuticals Industries Limited         NTPC Limited         Power Grid Corporation Of India Limited         Tata Motors Limited         Ultratech Cement Limited         Dalmia Bharat Limited         Tata Motors Limited         Antor Sumited         Antor Sumited         Antro Suppay Limited         Tata Motors Limited         Dalmia Bharat Limited	1.23 0.98 0.71 0.63 0.54 0.54 0.54 0.47 0.47 0.47 0.46 0.36 0.32 0.32 0.28 0.27 0.27 0.27 0.27 0.27 0.26 0.24 0.24 0.22 0.22 0.22 0.19 0.17 0.17
ICICI Bank Limited         Housing Development Finance Corporation         Tata Consultancy Services Limited         ITC Limited         Kotak Mahindra Bank Limited         Hindustan Unilever Limited         Larsen And Toubro Limited         Axis Bank Limited         Bharti Airtel Limited         State Bank Of India         Electronics Mart India Limited         Bajaj Finance Limited         Mahindra And Mahindra Limited         Asian Paints Limited         Maruti Suzuki India Limited         Tata Steel Limited         Maruti Suzuki India Limited         Maruti Suzuki India Limited         Tata Steel Limited         NTPC Limited         Power Grid Corporation Of India Limited         Tata Motors Limited         Ultratech Cement Limited         Dalmia Bharat Limited	1.23 0.98 0.71 0.63 0.54 0.54 0.51 0.47 0.47 0.46 0.36 0.32 0.32 0.32 0.28 0.27 0.27 0.26 0.24 0.24 0.22 0.22 0.19 0.17
ICICI Bank Limited         Housing Development Finance Corporation         Tata Consultancy Services Limited         ITC Limited         Kotak Mahindra Bank Limited         Hindustan Unilever Limited         Larsen And Toubro Limited         Axis Bank Limited         Bharti Airtel Limited         State Bank Of India         Electronics Mart India Limited         Bajaj Finance Limited         Archean Chemicals Limited         Mahindra And Mahindra Limited         Asian Paints Limited         Maruti Suzuki India Limited         Tata Steel Limited         HCL Technologies Limited         NTPC Limited         Power Grid Corporation Of India Limited         Titan Company Limited         Ultratech Cernent Limited         Dalmia Bharat Limited         Hindalco Industries Limited	1.23 0.98 0.71 0.63 0.54 0.54 0.54 0.47 0.46 0.36 0.32 0.32 0.32 0.28 0.27 0.27 0.27 0.26 0.24 0.24 0.22 0.22 0.17 0.17 0.17 0.17 0.17 0.14 0.14
ICICI Bank Limited         Housing Development Finance Corporation         Tata Consultancy Services Limited         ITC Limited         Kotak Mahindra Bank Limited         Hindustan Unilever Limited         Larsen And Toubro Limited         Axis Bank Limited         Bharti Airtel Limited         State Bank Of India         Electronics Mart India Limited         Bajaj Finance Limited         Mahindra And Mahindra Limited         Asian Paints Limited         Maruti Suzuki India Limited         Tata Steel Limited         Maruti Suzuki India Limited         Tata Steel Limited         MCP Limited         NTPC Limited         Power Grid Corporation Of India Limited         Tata Motors Limited         Ultratech Cement Limited         Dalmia Bharat Limited         Arabuja Cements Limited         Hindalco Industries Limited         Hindalco Industries Limited         Ambuja Gements Limited         Hindalco Industries Limited         Ambuja Gements Limited         Anbuja Gants Limited         Hindalco Industries Limited         Anbuja Ganta Limited	1.23 0.98 0.71 0.63 0.54 0.54 0.54 0.47 0.47 0.46 0.36 0.32 0.32 0.32 0.28 0.27 0.27 0.26 0.24 0.24 0.24 0.22 0.22 0.19 0.17 0.17 0.17 0.15 0.14 0.14
ICICI Bank Limited         Housing Development Finance Corporation         Tata Consultancy Services Limited         ITC Limited         Kotak Mahindra Bank Limited         Hindustan Unilever Limited         Larsen And Toubro Limited         Axis Bank Limited         Bharti Airtel Limited         State Bank Of India         Electronics Mart India Limited         Bajaj Finance Limited         Asian Paints Limited         Mahindra Almidra Limited         Asian Paints Limited         Maruti Suzuki India Limited         Tata Steel Limited         MTPC Limited         Sun Pharmaceuticals Industries Limited         NTPC Limited         Power Grid Corporation Of India Limited         Tata Motors Limited         Ultratech Cement Limited         Dalmia Bharat Limited         Ambuja Cements Limited         Ambuja Cements Limited         Ambuja Cements Limited         Andhulaco Industries Limited         Ambuja Cements Limited         Anduloga Limited         Anbuja Cements Limited         Anbuja Cements Limited         Anbuja Cements Limited         Hindalco Industries Limited         Industind Bank Limited	1.23 0.98 0.71 0.63 0.54 0.54 0.54 0.47 0.47 0.47 0.46 0.36 0.32 0.32 0.28 0.27 0.27 0.27 0.27 0.27 0.27 0.27 0.22 0.22
ICICI Bank Limited         Housing Development Finance Corporation         Tata Consultancy Services Limited         ITC Limited         Kotak Mahindra Bank Limited         Hindustan Unilever Limited         Larsen And Toubro Limited         Axis Bank Limited         Bharti Airtel Limited         State Bank Of India         Electronics Mart India Limited         Bajaj Finance Limited         Mahindra And Mahindra Limited         Asian Paints Limited         Maruti Suzuki India Limited         Tata Steel Limited         Maruti Suzuki India Limited         Tata Steel Limited         MCP Limited         NTPC Limited         Power Grid Corporation Of India Limited         Tata Motors Limited         Ultratech Cement Limited         Dalmia Bharat Limited         Arabuja Cements Limited         Hindalco Industries Limited         Hindalco Industries Limited         Ambuja Gements Limited         Hindalco Industries Limited         Ambuja Gements Limited         Anbuja Gants Limited         Hindalco Industries Limited         Anbuja Ganta Limited	1.23 0.98 0.71 0.63 0.54 0.54 0.54 0.47 0.47 0.46 0.36 0.32 0.32 0.32 0.28 0.27 0.27 0.26 0.24 0.24 0.22 0.22 0.22 0.19 0.17 0.17 0.17 0.15 0.14 0.14
ICICI Bank Limited         Housing Development Finance Corporation         Tata Consultancy Services Limited         ITC Limited         Kotak Mahindra Bank Limited         Hindustan Unilever Limited         Larsen And Toubro Limited         Axis Bank Limited         Bharti Airtel Limited         State Bank Of India         Electronics Mart India Limited         Bajaj Finance Limited         Archean Chemicals Limited         Mahindra And Mahindra Limited         Asian Paints Limited         Maruti Suzuki India Limited         Tata Steel Limited         MCL Technologies Limited         NTPC Limited         Power Grid Corporation Of India Limited         Titan Company Limited         Ultratech Cement Limited         Dalmia Bharat Limited         Hindalco Industries Limited         Housind Bank Limited         Anbuiga Cements Limited         Hindalco Industries Limited         IndusInd Bank Limited <t< td=""><td>1.23 0.98 0.71 0.63 0.54 0.54 0.54 0.47 0.46 0.36 0.32 0.32 0.28 0.27 0.27 0.27 0.26 0.24 0.24 0.22 0.22 0.17 0.17 0.17 0.17 0.17 0.17 0.17 0.14 0.14 0.14 0.13 0.13 0.13</td></t<>	1.23 0.98 0.71 0.63 0.54 0.54 0.54 0.47 0.46 0.36 0.32 0.32 0.28 0.27 0.27 0.27 0.26 0.24 0.24 0.22 0.22 0.17 0.17 0.17 0.17 0.17 0.17 0.17 0.14 0.14 0.14 0.13 0.13 0.13
ICICI Bank Limited         Housing Development Finance Corporation         Tata Consultancy Services Limited         ITC Limited         Kotak Mahindra Bank Limited         Hindustan Unilever Limited         Larsen And Toubro Limited         Axis Bank Limited         Bharti Airtel Limited         State Bank Of India         Electronics Mart India Limited         Bajaj Finance Limited         Mahindra And Mahindra Limited         Asian Paints Limited         Maruti Suzuki India Limited         Tata Steel Limited         Maruti Suzuki India Limited         Tata Steel Limited         Maruti Suzuki India Limited         Tata Steel Limited         MCL Technologies Limited         NTPC Limited         Power Grid Corporation Of India Limited         Titan Company Limited         Tata Motors Limited         Ultratech Cement Limited         Dalmia Bharat Limited         Anbuja Cements Limited         Hindalco Industries Limited         Hindalco Industries Limited         IndusInd Bank Limited         Adani Ports And Special Economic Zone Limited         UPL Limited         Nestle India Limited         Hords Limited	1.23 0.98 0.71 0.63 0.54 0.54 0.54 0.47 0.47 0.47 0.46 0.36 0.32 0.32 0.32 0.28 0.27 0.27 0.26 0.24 0.24 0.22 0.22 0.22 0.22 0.22 0.22
ICICI Bank Limited         Housing Development Finance Corporation         Tata Consultancy Services Limited         ITC Limited         Kotak Mahindra Bank Limited         Hindustan Unilever Limited         Larsen And Toubro Limited         Axis Bank Limited         Bharti Airtel Limited         State Bank Of India         Electronics Mart India Limited         Bajaj Finance Limited         Asian Paints Limited         Mahindra Almidra Limited         Asian Paints Limited         Maruti Suzuki India Limited         Asian Paints Limited         Maruti Suzuki India Limited         Tata Steel Limited         MC Corporation Of India Limited         Tata Motors Limited         Power Grid Corporation Of India Limited         Tata Motors Limited         Ultratech Cement Limited         Dalmia Bharat Limited         Ambuja Cements Limited         Ambuja Cements Limited         Induslon Bharat Limited         Adani Ports And Special Economic Zone Limited         UPL Limited         Nestle India Limited         Adani Ports And Special Economic Zone Limited         UPL Limited         Nestle India Limited         Adani Port	1.23 0.98 0.71 0.63 0.54 0.54 0.54 0.47 0.47 0.47 0.46 0.36 0.32 0.32 0.32 0.28 0.27 0.27 0.27 0.27 0.27 0.27 0.27 0.22 0.22
ICICI Bank Limited         Housing Development Finance Corporation         Tata Consultancy Services Limited         ITC Limited         Kotak Mahindra Bank Limited         Hindustan Unilever Limited         Larsen And Toubro Limited         Axis Bank Limited         Bharti Airtel Limited         State Bank Of India         Electronics Mart India Limited         Bajaj Finance Limited         Mahindra And Mahindra Limited         Asian Paints Limited         Maruti Suzuki India Limited         Asian Paints Limited         Maruti Suzuki India Limited         Tata Steel Limited         Maruti Suzuki India Limited         Tata Steel Limited         MCL Technologies Limited         NTPC Limited         Power Grid Corporation Of India Limited         Titan Company Limited         Tata Motors Limited         Ultratech Cement Limited         Dalmia Bharat Limited         Anbuja Cements Limited         Hinduslo Bank Limited         IndusInd Bank Limited         Adani Ports And Special Economic Zone Limited         UPL Limited         Hords Limited         Hindal Limited         Hadani Ports And Special Economic Zone Limite	1.23 0.98 0.71 0.63 0.54 0.54 0.54 0.47 0.47 0.47 0.46 0.36 0.32 0.32 0.32 0.28 0.27 0.27 0.26 0.24 0.24 0.22 0.22 0.22 0.22 0.22 0.22
ICICI Bank Limited         Housing Development Finance Corporation         Tata Consultancy Services Limited         ITC Limited         Kotak Mahindra Bank Limited         Hindustan Unilever Limited         Larsen And Toubro Limited         Axis Bank Limited         Bharti Airtel Limited         State Bank Of India         Electronics Mart India Limited         Asian Paints Limited         Asian Paints Limited         Mahindra Ald Mahindra Limited         Asian Paints Limited         Maruti Suzuki India Limited         Tata Steel Limited         HCL Technologies Limited         NTPC Limited         Power Grid Corporation Of India Limited         Tata Motors Limited         Power Grid Corporation Of India Limited         Titan Company Limited         Tata Motors Limited         Dalmia Bharat Limited         Ambuja Cements Limited         Hindalco Industries Limited         Hors Limited         Hindalco Industries Limited         Hindalco Industries Limited         Hors Lim	1.23 0.98 0.71 0.63 0.54 0.54 0.54 0.47 0.47 0.47 0.46 0.36 0.32 0.32 0.23 0.27 0.27 0.27 0.27 0.27 0.26 0.24 0.24 0.24 0.22 0.22 0.22 0.19 0.17 0.17 0.17 0.17 0.17 0.17 0.15 0.14 0.14 0.14 0.13 0.13 0.13 0.12 0.12 0.12
ICICI Bank Limited         Housing Development Finance Corporation         Tata Consultancy Services Limited         ITC Limited         Kotak Mahindra Bank Limited         Hindustan Unilever Limited         Larsen And Toubro Limited         Axis Bank Limited         Bharti Airtel Limited         State Bank Of India         Electronics Mart India Limited         Bajaj Finance Limited         Asian Paints Limited         Mahindra And Mahindra Limited         Asian Paints Limited         Marufi Suzuki India Limited         Tata Steel Limited         HCL Technologies Limited         NTPC Limited         Power Grid Corporation Of India Limited         Tata Motors Limited         VITYC Limited         Dalmia Bharat Limited         Ambuja Cements Limited         Hindalco Industries Limited         Hindalco Industries Limited         Hindalco Industries Limited         Hindalco Industries Limited         Adani Ports And Special Economic Zone Limited         UPL Limited         Nestle India Limited         Bajaj Finserv Limited         SBI Life Insurance Company Limited         SBI Life Insurance Company Limited         C	1.23 0.98 0.71 0.63 0.54 0.54 0.54 0.47 0.47 0.47 0.46 0.36 0.32 0.32 0.23 0.27 0.27 0.27 0.27 0.27 0.26 0.24 0.24 0.24 0.22 0.22 0.22 0.19 0.17 0.17 0.17 0.17 0.17 0.17 0.15 0.14 0.14 0.14 0.13 0.13 0.13 0.12 0.12 0.12
ICICI Bank Limited         Housing Development Finance Corporation         Tata Consultancy Services Limited         ITC Limited         Kotak Mahindra Bank Limited         Hindustan Unilever Limited         Larsen And Toubro Limited         Axis Bank Limited         Bharti Airtel Limited         State Bank Of India         Electronics Mart India Limited         Bajaj Finance Limited         Asian Paints Limited         Mahindra And Mahindra Limited         Asian Paints Limited         Marufi Suzuki India Limited         Tata Steel Limited         HCL Technologies Limited         NTPC Limited         Power Grid Corporation Of India Limited         Tata Motors Limited         VITYC Limited         Dalmia Bharat Limited         Ambuja Cements Limited         Hindalco Industries Limited         Hindalco Industries Limited         Hindalco Industries Limited         Hindalco Industries Limited         Adani Ports And Special Economic Zone Limited         UPL Limited         Nestle India Limited         Bajaj Finserv Limited         SBI Life Insurance Company Limited         SBI Life Insurance Company Limited         C	1.23 0.98 0.71 0.63 0.54 0.54 0.54 0.47 0.47 0.47 0.46 0.36 0.32 0.32 0.28 0.27 0.27 0.27 0.27 0.27 0.27 0.27 0.22 0.22

## Figures in percentage (%)

0.03

0.03

0.03 0.03

Crompton Greaves Consumer Electricals Limited

GAIL (India) Limited Cholamandalam Investment And Finance Company

Apollo Tyres Limited

_		
	Daiai Auto Lizzitand	0.11
_	Bajaj Auto Limited Wipro Limited	0.11
-	DLF Limited	
-		0.11
-	Oil And Natural Gas Corporation Limited Ashok Leyland Limited FV 1	0.11
_	Dr Reddy Laboratories	0.10
_	Britannia Industries Limited	0.10
	Apollo Hospitals Enterprise Limited	0.10
	Indian Oil Corporation Limited	0.10
_	Bharat Electronics Limited	0.10
_	Tata Consumer Products Ltd	0.09
_	Glaxosmithkline Pharmaceuticals Limited	0.09
-	Coal India Limited	0.09
	Tata Power Company Limited	0.03
	Bharat Petroleum Corporation Limited	0.08
-	Divis Laboratories Limited	0.08
_	Godrej Consumer Products Limited	0.08
	Bajaj Electricals Limited Dabur India Limited	0.08
_		
_	Zee Entertainment Enterprises Limited	0.07
	Trent Ltd	0.07
_	Apollo Tyres Limited	0.06
	Cholamandalam Investment And Finance Company	0.06
_	Limited	0.00
_	GAIL (India) Limited PI Industries Limited	0.06
_	Colgate Palmolive India Limited	0.05
_	*	
	Shriram Transport Finance Company Limited	0.05
_	Bharat Forge Limited FV 2	0.05
_	Max Financial Services Limited	0.05
_	Crompton Greaves Consumer Electricals Limited Voltas Limited	0.05
	Voltas Limited	0.05
	MMI, Deposits, CBLO & Others	3.61
	Trep-01 Feb 2023	0.95
_	Aditya Birla Sun Life Banking ETF	0.48
_	Cash & Cash Equivalent	2.18
	cush a cush Equivalent	2.10
	Pension Enrich Fund	
	Government Securities	34.98
_	7.26% GOI 2032 (MD 22/08/2032)	9.52
	7.54% GOI 2036 (MD 23/05/2036)	
		5.98
	6.54% GOI 2032 (MD 17/01/2032)	5.62
_	7.40% GOI 2062 (MD 19/09/2062)	5.62 4.22
	7.40% GOI 2062 (MD 19/09/2062) 8.28% GOI 2027 (MD 21/09/2027)	5.62 4.22 3.52
	7.40% GOI 2062 (MD 19/09/2062) 8.28% GOI 2027 (MD 21/09/2027) 6.99% GOI 2051 (MD 15/12/2051)	5.62 4.22
	7.40% GOI 2062 (MD 19/09/2062) 8.28% GOI 2027 (MD 21/09/2027)	5.62 4.22 3.52
	7.40% GOI 2062 (MD 19/09/2062) 8.28% GOI 2027 (MD 21/09/2027) 6.99% GOI 2051 (MD 15/12/2051)	5.62 4.22 3.52 2.57
	7.40% 60I 2062 (MD 19/09/2062) 8.28% 60I 2027 (MD 21/09/2027) 6.99% 60I 2051 (MD 15/12/2051) 8.60% 60I 2028 (MD 02/06/2028) 9.15% 60I 2024 (MD 14/11/2024)	5.62 4.22 3.52 2.57 1.80 1.75
	7.40% 601 2062 (MD 19/09/2062) 8.28% 601 2027 (MD 21/09/2027) 6.99% 601 2051 (MD 15/12/2051) 8.60% 601 2028 (MD 02/06/2028) 9.15% 601 2024 (MD 14/11/2024) Corporate Debt	5.62 4.22 3.52 2.57 1.80 1.75 <b>27.80</b>
	7.40% 601 2062 (MD 19/09/2062) 8.28% 601 2027 (MD 21/09/2027) 6.99% 601 2051 (MD 15/12/2051) 8.60% 601 2028 (MD 02/06/2028) 9.15% 601 2024 (MD 14/11/2024) Corporate Debt 9.25% Power Grid Corporation Ltd NCD (MD 09/03/2027)	5.62 4.22 3.52 2.57 1.80 1.75 <b>27.80</b> 8.94
	7.40% GOI 2062 (MD 19/09/2062) 8.28% GOI 2027 (MD 21/09/2027) 6.99% GOI 2051 (MD 15/12/2051) 8.60% GOI 2028 (MD 02/06/2028) 9.15% GOI 2024 (MD 14/11/2024) Corporate Debt 9.25% Power Grid Corporation Ltd NCD (MD 09/03/2027) 5.27% NABARD NCD Sr 22B (MD 23/07/2024)	5.62 4.22 3.52 2.57 1.80 1.75 <b>27.80</b>
	7.40% GOI 2062 (MD 19/09/2062) 8.28% GOI 2027 (MD 21/09/2027) 6.99% GOI 2051 (MD 15/12/2051) 8.60% GOI 2028 (MD 02/06/2028) 9.15% GOI 2024 (MD 14/11/2024) Corporate Debt 9.25% Power Grid Corporation Ltd NCD (MD 09/03/2027) 5.27% NABARD NCD Sr 22B (MD 23/07/2024) 8.12% Export Import Bank Of India NCD (MD 25/04/2031)	5.62 4.22 3.52 2.57 1.80 1.75 <b>27.80</b> 8.94
	7.40% 601 2062 (MD 19/09/2062) 8.28% 601 2027 (MD 21/09/2027) 6.99% 601 2051 (MD 15/12/2051) 8.60% 601 2028 (MD 02/06/2028) 9.15% 601 2024 (MD 14/11/2024) Corporate Debt 9.25% Power Grid Corporation Ltd NCD (MD 09/03/2027) 5.27% NABARD NCD Sr 22B (MD 23/07/2024) 8.12% Export Import Bank 0f India NCD (MD 25/04/2031) SR-T02	5.62 4.22 3.52 2.57 1.80 1.75 <b>27.80</b> 8.94 5.75 4.19
	7.40% 601 2062 (MD 19/09/2062) 8.28% 601 2027 (MD 21/09/2027) 6.99% 601 2051 (MD 15/12/2051) 8.60% 601 2028 (MD 02/06/2028) 9.15% 601 2024 (MD 14/11/2024) Corporate Debt 9.25% Power Grid Corporation Ltd NCD (MD 09/03/2027) 5.27% NABARD NCD Sr 22B (MD 23/07/2024) 8.12% Export Import Bank 0f India NCD (MD 25/04/2031) 8.7102 8.7102 8.51% NABARD NCD (MD 19/12/2033) Series Ltif 3C	5.62 4.22 3.52 2.57 1.80 1.75 <b>27.80</b> 8.94 5.75 4.19 1.80
	7.40% 601 2062 (MD 19/09/2062) 8.28% 601 2027 (MD 21/09/2027) 6.99% 601 2051 (MD 15/12/2051) 8.60% 601 2028 (MD 02/06/2028) 9.15% 601 2024 (MD 14/11/2024) Corporate Debt 9.25% Power Grid Corporation Ltd NCD (MD 09/03/2027) 5.27% NABARD NCD Sr 22B (MD 23/07/2024) 8.12% Export Import Bank Of India NCD (MD 25/04/2031) SR-T02 8.51% NABARD NCD (MD 19/12/2033) Series Ltif 3C 9.37% Power Finance Corporation Ltd NCD	5.62 4.22 3.52 2.57 1.80 1.75 <b>27.80</b> 8.94 5.75 4.19
	7.40% 601 2062 (MD 19/09/2062) 8.28% 601 2027 (MD 21/09/2027) 6.99% 601 2051 (MD 15/12/2051) 8.60% 601 2028 (MD 02/06/2028) 9.15% 601 2024 (MD 14/11/2024) Corporate Debt 9.25% Power Grid Corporation Ltd NCD (MD 09/03/2027) 5.27% NABARD NCD Sr 228 (MD 23/07/2024) 8.12% Export Import Bank 0f India NCD (MD 25/04/2031) SR-T02 8.51% NABARD NCD (MD 19/12/2033) Series Ltif 3C 9.37% Power Finance Corporation Ltd NCD (MD 19/08/2024)	5.62 4.22 3.52 2.57 1.80 1.75 <b>27.80</b> 8.94 5.75 4.19 1.80 1.74
	7.40% 601 2062 (MD 19/09/2062) 8.28% 601 2027 (MD 21/09/2027) 6.99% 601 2051 (MD 15/12/2051) 8.60% 601 2028 (MD 02/06/2028) 9.15% 601 2024 (MD 14/11/2024) Corporate Debt 9.25% Power Grid Corporation Ltd NCD (MD 09/03/2027) 5.27% NABARD NCD Sr 228 (MD 23/07/2024) 8.12% Export Import Bank Of India NCD (MD 25/04/2031) SR-T02 8.51% NABARD NCD (MD 19/12/2033) Series Ltif 3C 9.37% Power Finance Corporation Ltd NCD (MD 19/08/2024) 8.05% NTPC Ltd NCD (MD 05/05/2026)-Series 60	5.62 4.22 3.52 2.57 1.80 1.75 <b>27.80</b> 8.94 5.75 4.19 1.80 1.74 1.71
	7.40% 601 2062 (MD 19/09/2062) 8.28% 601 2027 (MD 21/09/2027) 6.99% 601 2051 (MD 15/12/2051) 8.60% 601 2028 (MD 02/06/2028) 9.15% 601 2024 (MD 14/11/2024) Corporate Debt 9.25% Power Grid Corporation Ltd NCD (MD 09/03/2027) 5.27% NABARD NCD Sr 228 (MD 23/07/2024) 8.12% Export Import Bank 0f India NCD (MD 25/04/2031) SR-T02 8.51% NABARD NCD (MD 19/12/2033) Series Ltif 3C 9.37% Power Finance Corporation Ltd NCD (MD 19/08/2024)	5.62 4.22 3.52 2.57 1.80 1.75 <b>27.80</b> 8.94 5.75 4.19 1.80 1.74
	7.40% GOI 2062 (MD 19/09/2062) 8.28% GOI 2027 (MD 21/09/2027) 6.99% GOI 2051 (MD 15/12/2051) 8.60% GOI 2028 (MD 02/06/2028) 9.15% GOI 2024 (MD 14/11/2024) Corporate Debt 9.25% Power Grid Corporation Ltd NCD (MD 09/03/2027) 5.27% NABARD NCD Sr 22B (MD 23/07/2024) 8.12% Export Import Bank Of India NCD (MD 25/04/2031) SR-T02 8.51% NABARD NCD (MD 19/12/2033) Series Ltif 3C 9.37% Power Finance Corporation Ltd NCD (MD 19/08/2024) 8.05% NTPC Ltd NCD (MD 05/05/2026)-Series 60 8.55% HDFC Ltd NCD (MD 27/03/2029)	5.62 4.22 3.52 2.57 1.80 1.75 <b>27.80</b> 8.94 5.75 4.19 1.80 1.74 1.71
	7.40% 601 2062 (MD 19/09/2062) 8.28% 601 2027 (MD 21/09/2027) 6.99% 601 2051 (MD 15/12/2051) 8.60% 601 2028 (MD 02/06/2028) 9.15% 601 2024 (MD 14/11/2024) Corporate Debt 9.25% Power Grid Corporation Ltd NCD (MD 09/03/2027) 5.27% NABARD NCD Sr 228 (MD 23/07/2024) 8.12% Export Import Bank Of India NCD (MD 25/04/2031) SR-T02 8.51% NABARD NCD (MD 19/12/2033) Series Ltif 3C 9.37% Power Finance Corporation Ltd NCD (MD 19/08/2024) 8.05% NTPC Ltd NCD (MD 05/05/2026)-Series 60 8.55% HDFC Ltd NCD (MD 27/03/2029) 8.49% L And T Infra Debt Fund Ltd NCD (MD 28/01/2025)	5.62 4.22 3.52 2.57 1.80 1.75 <b>27.80</b> 8.94 5.75 4.19 1.80 1.74 1.71 0.89 0.86
	7.40% 601 2062 (MD 19/09/2062) 8.28% 601 2027 (MD 19/109/2027) 6.99% 601 2051 (MD 15/12/2051) 8.60% 601 2028 (MD 02/06/2028) 9.15% 601 2024 (MD 14/11/2024) <b>Corporate Debt</b> 9.25% Power Grid Corporation Ltd NCD (MD 09/03/2027) 5.27% NABARD NCD Sr 22B (MD 23/07/2024) 8.12% Export Import Bank 0f India NCD (MD 25/04/2031) SR-T02 8.51% NABARD NCD (MD 19/12/2033) Series Ltif 3C 9.37% Power Finance Corporation Ltd NCD (MD 19/08/2024) 8.05% NTPC Ltd NCD (MD 05/05/2026)-Series 60 8.55% HDFC Ltd NCD (MD 27/03/2029) 8.49% L And T Infra Debt Fund Ltd NCD (MD 28/01/2025) 8.02% BPCL Ltd NCD (MD 11/03/2024)	5.62 4.22 3.52 2.57 1.80 1.75 <b>27.80</b> 8.94 5.75 4.19 1.80 1.74 1.71 0.89 0.86 0.85
	7.40% 601 2062 (MD 19/09/2062) 8.28% 601 2027 (MD 15/12/2051) 8.60% 601 2028 (MD 02/06/2028) 9.15% 601 2024 (MD 14/11/2024) Corporate Debt 9.25% Power Grid Corporation Ltd NCD (MD 09/03/2027) 5.27% NABARD NCD Sr 22B (MD 23/07/2024) 8.12% Export Import Bank 0f India NCD (MD 25/04/2031) SR-T02 8.51% NABARD NCD (MD 19/12/2033) Series Ltif 3C 9.37% Power Finance Corporation Ltd NCD (MD 19/08/2024) 8.05% NTPC Ltd NCD (MD 05/05/2026)-Series 60 8.55% HDPC Ltd NCD (MD 27/03/2029) 8.49% L And T Infra Debt Fund Ltd NCD (MD 18/1/2025) 8.02% BPCL Ltd NCD (MD 11/03/2024) 9.70% L And T Infra Debt Fund Ltd NCD (MD 10/06/2024)	5.62 4.22 3.52 2.57 1.80 1.75 <b>27.80</b> 8.94 5.75 4.19 1.80 1.74 1.71 0.89 0.86
	7.40% 601 2062 (MD 19/09/2062) 8.28% 601 2027 (MD 21/09/2027) 6.99% 601 2051 (MD 15/12/2051) 8.60% 601 2028 (MD 02/06/2028) 9.15% 601 2024 (MD 14/11/2024) Corporate Debt 9.25% Power Grid Corporation Ltd NCD (MD 09/03/2027) 5.27% NABARD NCD Sr 22B (MD 23/07/2024) 8.12% Export Import Bank 0f India NCD (MD 25/04/2031) SR-T02 8.51% NABARD NCD (MD 19/12/2033) Series Ltif 3C 9.37% Power Finance Corporation Ltd NCD (MD 19/08/2024) 8.05% NTPC Ltd NCD (MD 05/05/2026)-Series 60 8.55% HDFC Ltd NCD (MD 27/03/2029) 8.49% L And T Infra Debt Fund Ltd NCD (MD 28/01/2025) 8.02% BPCL Ltd NCD (MD 11/03/2024)	5.62 4.22 3.52 2.57 1.80 1.75 <b>27.80</b> 8.94 5.75 4.19 1.80 1.74 1.71 0.89 0.86 0.85
	7.40% 601 2062 (MD 19/09/2062) 8.28% 601 2027 (MD 15/12/2051) 8.60% 601 2028 (MD 02/06/2028) 9.15% 601 2024 (MD 14/11/2024) Corporate Debt 9.25% Power Grid Corporation Ltd NCD (MD 09/03/2027) 5.27% NABARD NCD Sr 228 (MD 23/07/2024) 8.12% Export Import Bank 0f India NCD (MD 25/04/2031) SR-T02 8.51% NABARD NCD (MD 19/12/2033) Series Ltif 3C 9.37% Power Finance Corporation Ltd NCD (MD 19/08/2024) 8.05% NTPC Ltd NCD (MD 05/05/2026)-Series 60 8.55% HDFC Ltd NCD (MD 17/03/2029) 8.49% L And T Infra Debt Fund Ltd NCD (MD 18/01/2025) 8.02% BPCL Ltd NCD (MD 11/03/2024) 9.70% L And T Infra Debt Fund Ltd NCD (MD 10/06/2024) 0ption 8.25% Indian Railway Fin Corp NCD (MD 28/02/2024)	5.62 4.22 3.52 2.57 1.80 1.75 27.80 8.94 5.75 4.19 1.80 1.74 1.71 0.89 0.86 0.85 0.65 0.65
	7.40% 601 2062 (MD 19/09/2062) 8.28% 601 2027 (MD 19/109/2027) 6.99% 601 2051 (MD 15/12/2051) 8.60% 601 2028 (MD 02/06/2028) 9.15% 601 2024 (MD 14/11/2024) Corporate Debt 9.25% Power Grid Corporation Ltd NCD (MD 09/03/2027) 5.27% NABARD NCD Sr 22B (MD 23/07/2024) 8.12% Export Import Bank Of India NCD (MD 25/04/2031) SR-T02 8.51% NABARD NCD (MD 19/12/2033) Series Ltif 3C 9.37% Power Finance Corporation Ltd NCD (MD 19/08/2024) 8.05% NTPC Ltd NCD (MD 05/05/2026)-Series 60 8.55% HDFC Ltd NCD (MD 17/03/2029) 8.49% L And T Infra Debt Fund Ltd NCD (MD 28/01/2025) 8.02% BPCL Ltd NCD (MD 11/03/2024) 9.70% L And T Infra Debt Fund Ltd NCD (MD 10/06/2024) 0.70% L And T Infra Debt Fund Ltd NCD (MD 10/06/2024) 0.70% L And T Infra Debt Fund Ltd NCD (MD 28/02/2024) 8.25% Indian Railway Fin Corp NCD (MD 28/02/2024) Equity	5.62           4.22           3.52           2.57           1.80           1.75           27.80           8.94           5.75           4.19           1.80           1.74           1.71           0.89           0.86           0.85           0.65           0.43           33.83
	7.40% 601 2062 (MD 19/09/2062) 8.28% 601 2027 (MD 21/09/2027) 6.99% 601 2051 (MD 15/12/2051) 8.60% 601 2028 (MD 02/06/2028) 9.15% 601 2024 (MD 14/11/2024) Corporate Debt 9.25% Power Grid Corporation Ltd NCD (MD 09/03/2027) 5.27% NABARD NCD Sr 22B (MD 23/07/2024) 8.12% Export Import Bank 0f India NCD (MD 25/04/2031) SR-T02 8.51% NABARD NCD (MD 19/12/2033) Series Ltif 3C 9.37% Power Finance Corporation Ltd NCD (MD 19/08/2024) 8.05% NTPC Ltd NCD (MD 05/05/2026)-Series 60 8.55% HDFC Ltd NCD (MD 05/05/2029) 8.49% L And T Infra Debt Fund Ltd NCD (MD 28/01/2025) 8.02% BPCL Ltd NCD (MD 11/03/2024) 9.70% L And T Infra Debt Fund Ltd NCD (MD 10/06/2024) 0ption 8.25% Indian Railway Fin Corp NCD (MD 28/02/2024) Equity Reliance Industries Limited	5.62           4.22           3.52           2.57           1.80           1.75           27.80           8.94           5.75           4.19           1.80           1.74           1.71           0.89           0.86           0.85           0.65           0.43           33.83           3.40
	7.40% 601 2062 (MD 19/09/2062) 8.28% 601 2027 (MD 21/09/2027) 6.99% 601 2051 (MD 15/12/2051) 8.60% 601 2028 (MD 02/06/2028) 9.15% 601 2024 (MD 14/11/2024) Corporate Debt 9.25% Power Grid Corporation Ltd NCD (MD 09/03/2027) 5.27% NABARD NCD Sr 22B (MD 23/07/2024) 8.12% Export Import Bank 0f India NCD (MD 25/04/2031) 8.702 8.51% NABARD NCD (MD 19/12/2033) Series Ltif 3C 9.37% Power Finance Corporation Ltd NCD (MD 19/08/2024) 8.05% NTPC Ltd NCD (MD 05/05/2026)-Series 60 8.55% HDFC Ltd NCD (MD 27/03/2029) 8.49% L And T Infra Debt Fund Ltd NCD (MD 10/06/2024) 9.70% L And T Infra Debt Fund Ltd NCD (MD 10/06/2024) 9.70% L And T Infra Debt Fund Ltd NCD (MD 10/06/2024) 0.0tion 8.25% Indian Railway Fin Corp NCD (MD 28/02/2024) Equity Reliance Industries Limited HDFC Bank Limited	5.62 4.22 3.52 2.57 1.80 1.75 <b>27.80</b> 8.94 5.75 4.19 1.80 1.74 1.71 0.89 0.86 0.85 0.65 0.43 <b>33.83</b> 3.40 2.94
	7.40% 601 2062 (MD 19/09/2062) 8.28% 601 2027 (MD 15/12/207) 6.99% 601 2031 (MD 15/12/201) 8.60% 601 2028 (MD 02/06/2028) 9.15% 601 2024 (MD 14/11/2024) <b>Corporate Debt</b> 9.25% Power Grid Corporation Ltd NCD (MD 09/03/2027) 5.27% NABARD NCD Sr 228 (MD 23/07/2024) 8.12% Export Import Bank Of India NCD (MD 25/04/2031) SR-T02 8.51% NABARD NCD (MD 19/12/2033) Series Ltif 3C 9.37% Power Finance Corporation Ltd NCD (MD 19/08/2024) 8.05% NTPC Ltd NCD (MD 05/05/2026)-Series 60 8.55% HDFC Ltd NCD (MD 27/03/2029) 8.49% L And T Infra Debt Fund Ltd NCD (MD 28/01/2025) 8.02% BPCL Ltd NCD (MD 11/03/2024) 9.70% L And T Infra Debt Fund Ltd NCD (MD 10/06/2024) 0ption 8.25% Indian Railway Fin Corp NCD (MD 28/02/2024) <b>Equity</b> Reliance Industries Limited HDFC Bank Limited	5.62 4.22 3.52 2.57 1.80 1.75 27.80 8.94 5.75 4.19 1.80 1.74 1.71 0.89 0.86 0.85 0.65 0.43 33.83 3.40 2.94 2.32
	7.40% 601 2062 (MD 19/09/2062) 8.28% 601 2027 (MD 19/109/2027) 6.99% 601 2051 (MD 15/12/2051) 8.60% 601 2028 (MD 02/06/2028) 9.15% 601 2024 (MD 14/11/2024) Corporate Debt 9.25% Power Grid Corporation Ltd NCD (MD 09/03/2027) 5.27% NABARD NCD 5r 228 (MD 23/07/2024) 8.12% Export Import Bank 0f India NCD (MD 25/04/2031) SR-T02 8.51% NABARD NCD (MD 19/12/2033) Series Ltif 3C 9.37% Power Finance Corporation Ltd NCD (MD 19/08/2024) 8.05% NTPC Ltd NCD (MD 05/05/2026)-Series 60 8.55% HDFC Ltd NCD (MD 27/03/2029) 8.49% L And T Infra Debt Fund Ltd NCD (MD 18/01/2025) 8.02% BPCL Ltd NCD (MD 11/03/2024) 9.70% L And T Infra Debt Fund Ltd NCD (MD 10/06/2024) 0ption 8.25% Indian Railway Fin Corp NCD (MD 28/02/2024) Equity Reliance Industries Limited HDFC Bank Limited Infosys Limited ICICI Bank Limited	5.62 4.22 3.52 2.57 1.80 1.75 27.80 8.94 5.75 4.19 1.80 1.74 1.71 0.89 0.86 0.85 0.65 0.43 33.83 3.40 2.94 2.32 2.26
	7.40% 601 2062 (MD 19/09/2062) 8.28% 601 2027 (MD 15/12/207) 6.99% 601 2031 (MD 15/12/201) 8.60% 601 2028 (MD 02/06/2028) 9.15% 601 2024 (MD 14/11/2024) <b>Corporate Debt</b> 9.25% Power Grid Corporation Ltd NCD (MD 09/03/2027) 5.27% NABARD NCD Sr 228 (MD 23/07/2024) 8.12% Export Import Bank Of India NCD (MD 25/04/2031) SR-T02 8.51% NABARD NCD (MD 19/12/2033) Series Ltif 3C 9.37% Power Finance Corporation Ltd NCD (MD 19/08/2024) 8.05% NTPC Ltd NCD (MD 05/05/2026)-Series 60 8.55% HDFC Ltd NCD (MD 27/03/2029) 8.49% L And T Infra Debt Fund Ltd NCD (MD 28/01/2025) 8.02% BPCL Ltd NCD (MD 11/03/2024) 9.70% L And T Infra Debt Fund Ltd NCD (MD 10/06/2024) 0ption 8.25% Indian Railway Fin Corp NCD (MD 28/02/2024) <b>Equity</b> Reliance Industries Limited HDFC Bank Limited	5.62 4.22 3.52 2.57 1.80 1.75 27.80 8.94 5.75 4.19 1.80 1.74 1.71 0.89 0.86 0.85 0.65 0.43 33.83 3.40 2.94 2.32
	7.40% 601 2062 (MD 19/09/2062) 8.28% 601 2027 (MD 19/109/2027) 6.99% 601 2051 (MD 15/12/2051) 8.60% 601 2028 (MD 02/06/2028) 9.15% 601 2024 (MD 14/11/2024) Corporate Debt 9.25% Power Grid Corporation Ltd NCD (MD 09/03/2027) 5.27% NABARD NCD 5r 228 (MD 23/07/2024) 8.12% Export Import Bank 0f India NCD (MD 25/04/2031) SR-T02 8.51% NABARD NCD (MD 19/12/2033) Series Ltif 3C 9.37% Power Finance Corporation Ltd NCD (MD 19/08/2024) 8.05% NTPC Ltd NCD (MD 05/05/2026)-Series 60 8.55% HDFC Ltd NCD (MD 27/03/2029) 8.49% L And T Infra Debt Fund Ltd NCD (MD 18/01/2025) 8.02% BPCL Ltd NCD (MD 11/03/2024) 9.70% L And T Infra Debt Fund Ltd NCD (MD 10/06/2024) 0ption 8.25% Indian Railway Fin Corp NCD (MD 28/02/2024) Equity Reliance Industries Limited HDFC Bank Limited Infosys Limited ICICI Bank Limited	5.62 4.22 3.52 2.57 1.80 1.75 27.80 8.94 5.75 4.19 1.80 1.74 1.71 0.89 0.86 0.85 0.65 0.43 33.83 3.40 2.94 2.32 2.26
	7.40% 601 2062 (MD 19/09/2062)         8.28% 601 2027 (MD 21/09/2027)         6.99% 601 2051 (MD 15/12/2051)         8.60% 601 2028 (MD 02/06/2028)         9.15% 601 2024 (MD 14/11/2024)         Corporate Debt         9.25% Power Grid Corporation Ltd NCD (MD 09/03/2027)         5.27% NABARD NCD Sr 228 (MD 23/07/2024)         8.12% Export Import Bank 0f India NCD (MD 25/04/2031)         Sr-T02         8.51% NABARD NCD (MD 19/12/2033) Series Ltif 3C         9.37% Power Finance Corporation Ltd NCD (MD 19/08/2024)         8.05% NTPC Ltd NCD (MD 05/05/2026)-Series 60         8.55% HDFC Ltd NCD (MD 17/03/2029)         8.49% L And T Infra Debt Fund Ltd NCD (MD 28/01/2025)         8.02% BPCL Ltd NCD (MD 11/03/2024)         9.70% L And T Infra Debt Fund Ltd NCD (MD 10/06/2024)         9.70% L And T Infra Debt Fund Ltd NCD (MD 10/06/2024)         9.25% Indian Railway Fin Corp NCD (MD 28/02/2024)         Equity         Reliance Industries Limited         HDFC Bank Limited         Infosys Limited         ID(20 Bank Limited         Infosys Limited         ID(20 Bank Limited         Infosys Limited         ID(20 Bank Limited	5.62 4.22 3.52 2.57 1.80 8.94 5.75 4.19 1.80 1.74 1.71 0.89 0.86 0.85 0.65 0.43 3.3.83 3.40 2.94 2.32 2.26 1.76
	7.40% 601 2062 (MD 19/09/2062)         8.28% 601 2027 (MD 21/09/2027)         6.99% 601 2051 (MD 15/12/2051)         8.60% 601 2028 (MD 02/06/2028)         9.15% 601 2024 (MD 14/11/2024)         Corporate Debt         9.25% Power Grid Corporation Ltd NCD (MD 09/03/2027)         5.27% NABARD NCD Sr 228 (MD 23/07/2024)         8.12% Export Import Bank 0F India NCD (MD 25/04/2031)         Sr-T02         8.51% NABARD NCD (MD 19/12/2033) Series Ltif 3C         9.37% Power Finance Corporation Ltd NCD         (MD 19/08/2024)         8.05% NTPC Ltd NCD (MD 27/03/2029)         8.49% L And T Infra Debt Fund Ltd NCD (MD 28/01/2025)         8.02% BPCL Ltd NCD (MD 11/03/2024)         9.70% L And T Infra Debt Fund Ltd NCD (MD 28/02/2024)         8.25% Indian Railway Fin Corp NCD (MD 28/02/2024)         Beliance Industries Limited         HDFC Bank Limited         Infosys Limited         Infosys Limited         ILCIL Bank Limited         Housing Development Finance Corporation         Tata Consultancy Services Limited	5.62 4.22 3.52 2.57 1.80 8.94 5.75 4.19 1.80 1.74 1.71 0.89 0.86 0.85 0.65 0.65 0.43 33.83 3.40 2.94 2.32 6 1.76 1.35
	7.40% 601 2062 (MD 19/09/2062) 8.28% 601 2027 (MD 21/09/2027) 6.99% 601 2051 (MD 15/12/2051) 8.60% 601 2028 (MD 02/06/2028) 9.15% 601 2024 (MD 14/11/2024) Corporate Debt 9.25% Power Grid Corporation Ltd NCD (MD 09/03/2027) 5.27% NABARD NCD Sr 22B (MD 23/07/2024) 8.12% Export Import Bank 0f India NCD (MD 25/04/2031) SR-T02 8.51% NABARD NCD (MD 19/12/2033) Series Ltif 3C 9.37% Power Finance Corporation Ltd NCD (MD 19/08/2024) 8.05% NTPC Ltd NCD (MD 05/05/2026)-Series 60 8.55% HDFC Ltd NCD (MD 05/05/2026)-Series 60 8.55% HDFC Ltd NCD (MD 10/103/2024) 9.70% L And T Infra Debt Fund Ltd NCD (MD 28/01/2025) 8.49% L And T Infra Debt Fund Ltd NCD (MD 10/06/2024) 0.27% Indian Railway Fin Corp NCD (MD 28/02/2024) 8.25% Indian Railway Fin Corp NCD (MD 28/02/2024) Equity Reliance Industries Limited HDFC Bank Limited Infosys Limited Infosys Limited Infosys Limited HOSI Development Finance Corporation Tata Consultancy Services Limited ITC Limited	5.62 4.22 3.52 2.57 1.80 1.75 27.80 8.94 5.75 4.19 1.80 1.74 1.71 0.89 0.86 0.85 0.65 0.43 3.40 2.94 2.32 2.26 1.76 1.35 1.19
	7.40% 601 2062 (MD 19/09/2062)         8.28% 601 2027 (MD 21/09/2027)         6.99% 601 2051 (MD 15/12/2051)         8.60% 601 2028 (MD 02/06/2028)         9.15% 601 2024 (MD 14/11/2024)         Corporate Debt         S.25% Power Grid Corporation Ltd NCD (MD 09/03/2027)         5.27% NABARD NCD Sr 228 (MD 23/07/2024)         8.12% Export Import Bank 0f India NCD (MD 25/04/2031)         SR-T02         8.51% NABARD NCD (MD 19/12/2033) Series Ltif 3C         9.37% Power Finance Corporation Ltd NCD         (MD 19/08/2024)         8.05% NTPC Ltd NCD (MD 05/05/2026)-Series 60         8.55% HDFC Ltd NCD (MD 27/03/2029)         8.49% L And T Infra Debt Fund Ltd NCD (MD 28/01/2025)         8.25% BPCL Ltd NCD (MD 11/03/2024)         9.70% L And T Infra Debt Fund Ltd NCD (MD 28/02/2024)         Option         8.25% Indian Railway Fin Corp NCD (MD 28/02/2024)         Quiton         8.25% Indian Railway Fin Corp NCD (MD 28/02/2024)         Option         8.25% Limited         HDFC Bank Limited         HDFC Bank Limited         HDGusing Development Finance Corporation         Tata Consultancy Services Limited         HOusing Development Finance Corporation         Tata Consultancy Services Limited	5.62           4.22           3.52           2.57           1.80           1.75           4.19           1.80           1.74           1.71           0.89           0.86           0.85           0.65           0.43           33.83           3.40           2.26           1.76           1.35           1.97           0.97           0.92
	7.40% 601 2062 (MD 19/09/2062)         8.28% 601 2027 (MD 15/12/027)         6.99% 601 2051 (MD 15/12/051)         8.60% 601 2028 (MD 02/06/2028)         9.15% 601 2024 (MD 14/11/2024)         Corporate Debt         9.15% 601 2024 (MD 14/11/2024)         Corporate Debt         9.25% Power Grid Corporation Ltd NCD (MD 09/03/2027)         5.27% NABARD NCD Sr 22B (MD 23/07/2024)         8.51% MABARD NCD (MD 19/12/2033) Series Ltif 3C         9.37% Power Finance Corporation Ltd NCD (MD 19/02/2024)         8.05% NTPC Ltd NCD (MD 05/05/2026)-Series 60         8.55% HDFC Ltd NCD (MD 27/03/2029)         8.49% L And T Infra Debt Fund Ltd NCD (MD 28/01/2025)         8.02% BPCL Ltd NCD (MD 11/03/2024)         9.70% L And T Infra Debt Fund Ltd NCD (MD 10/06/2024)         0ption         Reliance Industries Limited         HDFC Bank Limited         HDFC Bank Limited         HDFC Bank Limited         HOSing Development Finance Corporation         Tata Consultancy Services Limited         Housing Development Finance Corporation         Tata Consultancy Services Limited         Hindustan Unilever Limited         Hindustan Unilever Limited         Hindustan Unilever Limited	5.62 4.22 3.52 2.57 1.80 1.75 27.80 8.94 5.75 4.19 1.80 1.74 1.71 0.89 0.86 0.85 0.65 0.43 33.83 3.40 2.94 2.32 2.26 1.76 1.35 1.19 0.97 0.92 0.91
	7.40% 601 2062 (MD 19/09/2062)         8.28% 601 2027 (MD 21/09/2027)         6.99% 601 2051 (MD 15/12/2051)         8.60% 601 2028 (MD 02/06/2028)         9.15% 601 2024 (MD 14/11/2024)         Corporate Debt         9.25% Power Grid Corporation Ltd NCD (MD 09/03/2027)         5.27% NABARD NCD Sr 228 (MD 23/07/2024)         8.12% Export Import Bank 0f India NCD (MD 25/04/2031)         Sr-T02         8.51% NABARD NCD (MD 19/12/2033) Series Ltif 3C         9.37% Power Finance Corporation Ltd NCD         (MD 19/08/2024)         8.05% NTPC Ltd NCD (MD 27/03/2029)         8.49% L And T Infra Debt Fund Ltd NCD (MD 28/01/2025)         8.05% HDFC Ltd NCD (MD 11/03/2024)         9.70% L And T Infra Debt Fund Ltd NCD (MD 10/06/2024)         9.70% L And T Infra Debt Fund Ltd NCD (MD 10/06/2024)         9.70% L And T Infra Debt Fund Ltd NCD (MD 28/02/2024)         8.25% Indian Railway Fin Corp NCD (MD 28/02/2024)         0ption         8.25% Indian Railway Fin Corp NCD (MD 28/02/2024)         ICICI Bank Limited         Infosys Limited         ICICI Bank Limited         Hubrcg Survices Limited         ICUCI Bank Limited         Huosing Development Finance Corporation         Tata Consultancy Services Limited         ICICI Bank Limited	5.62 4.22 3.52 2.57 1.80 8.94 5.75 4.19 1.80 1.74 1.71 0.89 0.86 0.85 0.65 0.43 3.40 2.94 3.40 2.94 2.26 1.76 1.35 1.19 0.92 0.91 0.88
	7.40% 601 2062 (MD 19/09/2062)         8.28% 601 2027 (MD 21/09/2027)         6.99% 601 2051 (MD 15/12/2051)         8.60% 601 2028 (MD 02/06/2028)         9.15% 601 2024 (MD 14/11/2024)         Corporate Debt         9.25% Power Grid Corporation Ltd NCD (MD 09/03/2027)         5.27% NABARD NCD Sr 228 (MD 23/07/2024)         8.12% Export Import Bank 0F India NCD (MD 25/04/2031)         Sr-T02         8.51% NABARD NCD (MD 19/12/2033) Series Ltif 3C         9.37% Power Finance Corporation Ltd NCD         (MD 19/08/2024)         8.05% NTPC Ltd NCD (MD 27/03/2029)         8.49% L And T Infra Debt Fund Ltd NCD (MD 28/01/2025)         8.02% BPCL Ltd NCD (MD 11/03/2024)         9.70% L And T Infra Debt Fund Ltd NCD (MD 10/06/2024)         0ption         8.25% Indian Railway Fin Corp NCD (MD 28/02/2024)         Equity         Reliance Industries Limited         HDFC Bank Limited         Infosys Limited         ICICI Bank Limited         Housing Development Finance Corporation         Tata Consultancy Services Limited         Huosing Development Finance Corporation         Tata Consultancy Services Limited         Housing Development Finance Corporation         Tata Consultancy Services Limited         Housing De	5.62 4.22 3.52 2.57 1.80 8.94 5.75 4.19 1.80 1.74 1.71 0.89 0.86 0.85 0.65 0.65 0.43 3.40 2.94 2.32 6 1.76 1.35 1.19 0.97 0.92 0.91 0.88 0.80
	7.40% 601 2062 (MD 19/09/2062) 8.28% 601 2027 (MD 15/12/2051) 8.60% 601 2028 (MD 02/06/2028) 9.15% 601 2024 (MD 14/11/2024) Corporate Debt 9.25% Power Grid Corporation Ltd NCD (MD 09/03/2027) 5.27% NABARD NCD Sr 22B (MD 23/07/2024) 8.12% Export Import Bank 0f India NCD (MD 25/04/2031) SR-T02 8.51% NABARD NCD (MD 19/12/2033) Series Ltif 3C 9.37% Power Finance Corporation Ltd NCD (MD 19/08/2024) 8.05% MDFC Ltd NCD (MD 05/05/2026)-Series 60 8.55% HDFC Ltd NCD (MD 27/03/2029) 8.49% L And T Infra Debt Fund Ltd NCD (MD 28/01/2025) 8.02% BPCL Ltd NCD (MD 11/03/2024) 9.70% L And T Infra Debt Fund Ltd NCD (MD 10/06/2024) 0ption 8.25% Indian Railway Fin Corp NCD (MD 28/02/2024) Equity Reliance Industries Limited HDFC Bank Limited HDFC Bank Limited Infosys Limited IfCII Bank Limited HDG gevelopment Finance Corporation Tata Consultancy Services Limited ITC Limited Kotak Mahindra Bank Limited Hindustan Unilever Limited Larsen And Toubro Limited Axis Bank Limited Bharti Airtel Limited	5.62 4.22 3.52 2.57 1.80 1.75 27.80 8.94 5.75 4.19 1.80 1.74 1.71 0.89 0.86 0.85 0.65 0.43 3.40 2.94 2.32 2.26 1.76 1.35 1.19 0.97 0.92 0.91 0.880 0.79
	7.40% 601 2062 (MD 19/09/2062) 8.28% 601 2027 (MD 15/12/207) 6.99% 601 2021 (MD 15/12/2051) 8.60% 601 2028 (MD 02/06/2028) 9.15% 601 2024 (MD 14/11/2024) <b>Corporate Debt</b> 9.25% Power Grid Corporation Ltd NCD (MD 09/03/2027) 8.25% NABARD NCD Sr 228 (MD 23/07/2024) 8.12% Export Import Bank Of India NCD (MD 25/04/2031) SR-T02 8.51% NABARD NCD (MD 19/12/2033) Series Ltif 3C 9.37% Power Finance Corporation Ltd NCD (MD 19/08/2024) 8.05% NTPC Ltd NCD (MD 05/05/2026)-Series 60 8.55% HDFC Ltd NCD (MD 27/03/2029) 8.49% L And T Infra Debt Fund Ltd NCD (MD 28/01/2025) 8.02% BPCL Ltd NCD (MD 11/03/2024) 9.70% L And T Infra Debt Fund Ltd NCD (MD 10/06/2024) 0ption 8.25% Indian Railway Fin Corp NCD (MD 28/02/2024) 0ption 8.25% Indian Railway Fin Corp ortion Tata Consultancy Services Limited HDFC Bank Limited HDCS Limited ICICI Bank Limited Housing Development Finance Corporation Tata Consultancy Services Limited ITC Limited Kotak Mahindra Bank Limited Hindustan Unilever Limited Larsen And Toubro Limited Axis Bank Limited Harti Airtel Limited Sharti Airtel Limited Sharti Airtel Limited Electronics Mart India Limited	5.62 4.22 3.52 2.57 1.80 8.94 5.75 4.19 1.80 1.74 1.71 0.89 0.86 0.85 0.65 0.43 33.83 3.40 2.94 2.32 2.26 1.76 1.35 1.19 0.97 0.92 0.91 0.88 0.80 0.79 0.64
	7.40% 601 2062 (MD 19/09/2062) 8.28% 601 2027 (MD 15/12/2051) 8.60% 601 2028 (MD 02/06/2028) 9.15% 601 2024 (MD 14/11/2024) Corporate Debt 9.25% Power Grid Corporation Ltd NCD (MD 09/03/2027) 5.27% NABARD NCD Sr 22B (MD 23/07/2024) 8.12% Export Import Bank 0f India NCD (MD 25/04/2031) SR-T02 8.51% NABARD NCD (MD 19/12/2033) Series Ltif 3C 9.37% Power Finance Corporation Ltd NCD (MD 19/08/2024) 8.05% MDFC Ltd NCD (MD 05/05/2026)-Series 60 8.55% HDFC Ltd NCD (MD 27/03/2029) 8.49% L And T Infra Debt Fund Ltd NCD (MD 28/01/2025) 8.02% BPCL Ltd NCD (MD 11/03/2024) 9.70% L And T Infra Debt Fund Ltd NCD (MD 10/06/2024) 0ption 8.25% Indian Railway Fin Corp NCD (MD 28/02/2024) Equity Reliance Industries Limited HDFC Bank Limited HDFC Bank Limited Infosys Limited IfCII Bank Limited HDG gevelopment Finance Corporation Tata Consultancy Services Limited ITC Limited Kotak Mahindra Bank Limited Hindustan Unilever Limited Larsen And Toubro Limited Axis Bank Limited Bharti Airtel Limited	5.62 4.22 3.52 2.57 1.80 1.75 27.80 8.94 5.75 4.19 1.80 1.74 1.71 0.89 0.86 0.85 0.65 0.43 3.40 2.94 2.32 2.26 1.76 1.35 1.19 0.97 0.92 0.91 0.880 0.79

Tata Steel Limited	0.46
Asian Paints Limited	0.45
Maruti Suzuki India Limited	0.45
HCL Technologies Limited	0.44
Sun Pharmaceuticals Industries Limited	0.42
NTPC Limited	0.38
Power Grid Corporation Of India Limited	0.38
Titan Company Limited	0.35
Ultratech Cement Limited	0.32
Dalmia Bharat Limited	0.31
Tata Motors Limited	0.30
Ambuja Cements Limited	0.29
Hindalco Industries Limited	0.28
Nestle India Limited	0.26
Tech Mahindra Limited	0.25
Adani Ports And Special Economic Zone Limited	0.23
UPL Limited	0.23
Indusind Bank Limited	0.23
HDFC Standard Life Insurance Company Limited	0.22
Bajaj Finserv Limited	0.22
Eicher Motors Limited	0.21
Dr Reddy Laboratories	0.21
JSW Steels Limited	0.21
SBI Life Insurance Company Limited	0.21
Cipla Limited FV 2	0.21
Bajaj Auto Limited	0.20
Wipro Limited	0.19
Coal India Limited	0.19
DLF Limited	0.18
Ashok Leyland Limited FV 1	0.18
Oil And Natural Gas Corporation Limited	0.18
Apollo Hospitals Enterprise Limited	0.18
Bharat Electronics Limited	
Indian Oil Corporation Limited	0.17
Britannia Industries Limited Glaxosmithkline Pharmaceuticals Limited	0.16
Divis Laboratories Limited	0.15
Tata Consumer Products Ltd	
	0.15
Godrej Consumer Products Limited	0.15
Godrej Consumer Products Limited Bharat Petroleum Corporation Limited	0.15 0.14
Godrej Consumer Products Limited Bharat Petroleum Corporation Limited Tata Power Company Limited	0.15 0.14 0.14
Godrej Consumer Products Limited Bharat Petroleum Corporation Limited Tata Power Company Limited Bajaj Electricals Limited	0.15 0.14 0.14 0.13
Godrej Consumer Products Limited Bharat Petroleum Corporation Limited Tata Power Company Limited Bajaj Electricals Limited Dabur India Limited	0.15 0.14 0.14 0.13 0.13
Godrej Consumer Products Limited Bharat Petroleum Corporation Limited Tata Power Company Limited Bajaj Electricals Limited Dabur India Limited Trent Ltd	0.15 0.14 0.14 0.13 0.13 0.12
Godrej Consumer Products Limited Bharat Petroleum Corporation Limited Tata Power Company Limited Bajaj Electricals Limited Dabur India Limited Trent Ltd Apollo Tyres Limited	0.15 0.14 0.13 0.13 0.12 0.11
Godrej Consumer Products Limited Bharat Petroleum Corporation Limited Tata Power Company Limited Bajaj Electricals Limited Dabur India Limited Trent Ltd	0.15 0.14 0.14 0.13 0.13 0.12
Godrej Consumer Products Limited Bharat Petroleum Corporation Limited Tata Power Company Limited Bajaj Electricals Limited Dabur India Limited Trent Ltd Apollo Tyres Limited Cholamandalam Investment And Finance Company	0.15 0.14 0.13 0.13 0.12 0.11
Godrej Consumer Products Limited Bharat Petroleum Corporation Limited Tata Power Company Limited Bajaj Electricals Limited Dabur India Limited Trent Ltd Apollo Tyres Limited Cholarmandalam Investment And Finance Company Limited	0.15 0.14 0.13 0.13 0.12 0.11 0.10
Godrej Consumer Products Limited Bharat Petroleum Corporation Limited Tata Power Company Limited Bajaj Electricals Limited Dabur India Limited Trent Ltd Apollo Tyres Limited Cholamandalam Investment And Finance Company Limited PI Industries Limited	0.15 0.14 0.13 0.13 0.12 0.11 0.10 0.10
Godrej Consumer Products Limited Bharat Petroleum Corporation Limited Tata Power Company Limited Bajaj Electricals Limited Dabur India Limited Trent Ltd Apollo Tyres Limited Cholamandalam Investment And Finance Company Limited PI Industries Limited Zee Entertainment Enterprises Limited	0.15 0.14 0.13 0.13 0.12 0.11 0.10 0.10 0.10
Godrej Consumer Products Limited Bharat Petroleum Corporation Limited Tata Power Company Limited Bajaj Electricals Limited Dabur India Limited Trent Ltd Apollo Tyres Limited Cholamandalam Investment And Finance Company Limited PI Industries Limited Zee Entertainment Enterprises Limited GAIL (India) Limited	0.15 0.14 0.13 0.13 0.12 0.11 0.10 0.10 0.10 0.10
Godrej Consumer Products Limited Bharat Petroleum Corporation Limited Tata Power Company Limited Bajaj Electricals Limited Dabur India Limited Trent Ltd Apollo Tyres Limited Cholamandalam Investment And Finance Company Limited PI Industries Limited Zee Entertainment Enterprises Limited GAIL (India) Limited Colgate Palmolive India Limited Bharat Forge Limited FV 2 Max Financial Services Limited	0.15 0.14 0.13 0.13 0.12 0.11 0.10 0.10 0.10 0.10 0.10 0.10
Godrej Consumer Products Limited Bharat Petroleum Corporation Limited Tata Power Company Limited Bajaj Electricals Limited Dabur India Limited Trent Ltd Apollo Tyres Limited Cholamandalam Investment And Finance Company Limited PI Industries Limited Zee Entertainment Enterprises Limited GAIL (India) Limited Colgate Palmolive India Limited Bharat Forge Limited FV 2	0.15 0.14 0.13 0.13 0.12 0.11 0.10 0.10 0.10 0.10 0.10 0.10
Godrej Consumer Products Limited Bharat Petroleum Corporation Limited Tata Power Company Limited Bajaj Electricals Limited Dabur India Limited Trent Ltd Apollo Tyres Limited Cholamandalam Investment And Finance Company Limited PI Industries Limited Zee Entertainment Enterprises Limited GAIL (India) Limited Colgate Palmolive India Limited Bharat Forge Limited FV 2 Max Financial Services Limited	0.15 0.14 0.13 0.13 0.12 0.11 0.10 0.10 0.10 0.10 0.10 0.10
Godrej Consumer Products Limited Bharat Petroleum Corporation Limited Tata Power Company Limited Bajaj Electricals Limited Dabur India Limited Trent Ltd Apollo Tyres Limited Cholarmandalam Investment And Finance Company Limited PI Industries Limited Zee Entertainment Enterprises Limited GAIL (India) Limited Colgate Palmolive India Limited Bharat Forge Limited FV 2 Max Financial Services Limited Shriram Transport Finance Company Limited	0.15 0.14 0.13 0.13 0.12 0.11 0.10 0.10 0.10 0.10 0.10 0.10
Godrej Consumer Products Limited Bharat Petroleum Corporation Limited Tata Power Company Limited Bajaj Electricals Limited Dabur India Limited Trent Ltd Apollo Tyres Limited Cholarnandalam Investment And Finance Company Limited PI Industries Limited Zee Entertainment Enterprises Limited GAIL (India) Limited Colgate Palmolive India Limited Bharat Forge Limited FV 2 Max Financial Services Limited Shriram Transport Finance Company Limited Crompton Greaves Consumer Electricals Limited Voltas Limited	0.15 0.14 0.13 0.13 0.12 0.11 0.10 0.10 0.10 0.10 0.10 0.10
Godrej Consumer Products Limited Bharat Petroleum Corporation Limited Tata Power Company Limited Bajaj Electricals Limited Dabur India Limited Trent Ltd Apollo Tyres Limited Cholamandalam Investment And Finance Company Limited PI Industries Limited Zee Entertainment Enterprises Limited GAIL (India) Limited Colgate Palmolive India Limited Bharat Forge Limited FV 2 Max Financial Services Limited Shriram Transport Finance Company Limited Crompton Greaves Consumer Electricals Limited Voltas Limited	0.15 0.14 0.13 0.13 0.12 0.11 0.10 0.10 0.10 0.10 0.10 0.10
Godrej Consumer Products Limited Bharat Petroleum Corporation Limited Tata Power Company Limited Bajaj Electricals Limited Dabur India Limited Trent Ltd Apollo Tyres Limited Cholamandalam Investment And Finance Company Limited PI Industries Limited Zee Entertainment Enterprises Limited GAIL (India) Limited Colgate Palmolive India Limited Bharat Forge Limited V2 Max Financial Services Limited Shriram Transport Finance Company Limited Crompton Greaves Consumer Electricals Limited Voltas Limited MMI, Deposits, CBLO & Others Aditya Birla Sun Life Banking ETF	0.15 0.14 0.13 0.13 0.12 0.11 0.10 0.10 0.10 0.10 0.10 0.10
Godrej Consumer Products Limited Bharat Petroleum Corporation Limited Tata Power Company Limited Dabur India Limited Trent Ltd Apollo Tyres Limited Cholamandalam Investment And Finance Company Limited PI Industries Limited Zee Entertainment Enterprises Limited GAIL (India) Limited Colgate Palmolive India Limited Bharat Forge Limited Y 2 Max Financial Services Limited Shriram Transport Finance Company Limited Crompton Greaves Consumer Electricals Limited Voltas Limited MMI, Deposits, CBLO & Others Aditya Birla Sun Life Banking ETF Trep-01 Feb 2023	0.15 0.14 0.13 0.13 0.12 0.11 0.10 0.10 0.10 0.10 0.10 0.10
Godrej Consumer Products Limited Bharat Petroleum Corporation Limited Tata Power Company Limited Bajaj Electricals Limited Dabur India Limited Trent Ltd Apollo Tyres Limited Cholamandalam Investment And Finance Company Limited PI Industries Limited Zee Entertainment Enterprises Limited GAIL (India) Limited Colgate Palmolive India Limited Bharat Forge Limited V2 Max Financial Services Limited Shriram Transport Finance Company Limited Crompton Greaves Consumer Electricals Limited Voltas Limited MMI, Deposits, CBLO & Others Aditya Birla Sun Life Banking ETF	0.15 0.14 0.13 0.13 0.12 0.11 0.10 0.10 0.10 0.10 0.10 0.10
Godrej Consumer Products Limited Bharat Petroleum Corporation Limited Tata Power Company Limited Dabur India Limited Trent Ltd Apollo Tyres Limited Cholamandalam Investment And Finance Company Limited PI Industries Limited Zee Entertainment Enterprises Limited GAIL (India) Limited Colgate Palmolive India Limited Bharat Forge Limited Y 2 Max Financial Services Limited Shriram Transport Finance Company Limited Crompton Greaves Consumer Electricals Limited Voltas Limited MMI, Deposits, CBLO & Others Aditya Birla Sun Life Banking ETF Trep-01 Feb 2023	0.15 0.14 0.13 0.13 0.12 0.11 0.10 0.10 0.10 0.10 0.10 0.10
Godrej Consumer Products Limited Bharat Petroleum Corporation Limited Tata Power Company Limited Bajaj Electricals Limited Dabur India Limited Trent Ltd Apollo Tyres Limited Cholamandalam Investment And Finance Company Limited PI Industries Limited Zee Entertainment Enterprises Limited GAIL (India) Limited Colgate Palmolive India Limited Bharat Forge Limited FV 2 Max Financial Services Limited Crompton Greaves Consumer Electricals Limited Voltas Limited MMI, Deposits, CBLO & Others Aditya Birla Sun Life Banking ETF Trep-01 Feb 2023 Cash & Cash Equivalent	0.15 0.14 0.13 0.13 0.12 0.11 0.10 0.10 0.10 0.10 0.10 0.09 0.09
Godrej Consumer Products Limited Bharat Petroleum Corporation Limited Tata Power Company Limited Bajaj Electricals Limited Dabur India Limited Trent Ltd Apollo Tyres Limited Cholamandalam Investment And Finance Company Limited PI Industries Limited Zee Entertainment Enterprises Limited GAIL (India) Limited Colgate Palmolive India Limited Bharat Forge Limited FV 2 Max Financial Services Limited Shriram Transport Finance Company Limited Voltas Limited MII, Deposits, CBLO & Others Aditya Birla Sun Life Banking ETF Trep-01 Feb 2023 Cash & Cash Equivalent ELinked Discontinued Policy Fund Government Securities	0.15 0.14 0.13 0.13 0.12 0.11 0.10 0.10 0.10 0.10 0.10 0.09 0.09
Godrej Consumer Products Limited Bharat Petroleum Corporation Limited Tata Power Company Limited Bajaj Electricals Limited Dabur India Limited Trent Ltd Apollo Tyres Limited Cholamandalam Investment And Finance Company Limited PI Industries Limited Zee Entertainment Enterprises Limited GAIL (India) Limited Colgate Palmolive India Limited Bharat Forge Limited V 2 Max Financial Services Limited Shriram Transport Finance Company Limited Voltas Limited MII, Deposits, CBLO & Others Aditya Birla Sun Life Banking ETF Trep-01 Feb 2023 Cash & Cash Equivalent Linked Discontinued Policy Fund Government Securities 364 Days TBill (MD 18/01/2024)	0.15 0.14 0.13 0.13 0.12 0.11 0.10 0.10 0.10 0.10 0.10 0.09 0.09
Godrej Consumer Products Limited Bharat Petroleum Corporation Limited Tata Power Company Limited Bajaj Electricals Limited Dabur India Limited Trent Ltd Apollo Tyres Limited Cholamandalam Investment And Finance Company Limited PI Industries Limited Colgate Palmolive India Limited Bharat Forge Limited Colgate Palmolive India Limited Shriram Transport Finance Company Limited Shriram Transport Finance Company Limited Voltas Limited MII, Deposits, CBLO & Others Aditya Birla Sun Life Banking ETF Trep-01 Feb 2023 Cash & Cash Equivalent Linked Discontinued Policy Fund Government Securities 364 Days TBill (MD 18/01/2024) 7.37% Gol 2023 (MD 16/04/2023)	0.15 0.14 0.13 0.13 0.12 0.11 0.10 0.10 0.10 0.10 0.10 0.09 0.09
Godrej Consumer Products Limited Bharat Petroleum Corporation Limited Tata Power Company Limited Bajaj Electricals Limited Dabur India Limited Trent Ltd Apollo Tyres Limited Cholamandalam Investment And Finance Company Limited PI Industries Limited Zee Entertainment Enterprises Limited GAIL (India) Limited Colgate Palmolive India Limited Bharat Forge Limited PV 2 Max Financial Services Limited Shriram Transport Finance Company Limited Voltas Limited MMI, Deposits, CBLO & Others Aditya Birla Sun Life Banking ETF Trep-01 Feb 2023 Cash & Cash Equivalent Euterd Source Securities 364 Days TBill (MD 15/06/2023) 364 Days TBill (MD 15/06/2023)	0.15 0.14 0.13 0.13 0.12 0.11 0.10 0.10 0.10 0.10 0.10 0.09 0.09
Godrej Consumer Products Limited Bharat Petroleum Corporation Limited Tata Power Company Limited Bajaj Electricals Limited Dabur India Limited Trent Ltd Apollo Tyres Limited Cholamandalam Investment And Finance Company Limited PI Industries Limited Zee Entertainment Enterprises Limited GAIL (India) Limited Colgate Palmolive India Limited Bharat Forge Limited FV 2 Max Financial Services Limited Crompton Greaves Consumer Electricals Limited Voltas Limited MMI, Deposits, CBLO & Others Aditya Birla Sun Life Banking ETF Trep-01 Feb 2023 Cash & Cash Equivalent Einked Discontinued Policy Fund Government Securities 364 Days TBill (MD 18/01/2024) 7.37% Gov 2023 (MD 16/04/2023) 364 Days TBill (MD 09/11/2023)	0.15 0.14 0.13 0.13 0.12 0.11 0.10 0.10 0.10 0.10 0.10 0.09 0.09
Godrej Consumer Products Limited Bharat Petroleum Corporation Limited Tata Power Company Limited Bajaj Electricals Limited Dabur India Limited Trent Ltd Apollo Tyres Limited Cholamandalam Investment And Finance Company Limited PI Industries Limited Zee Entertainment Enterprises Limited GAIL (India) Limited Colgate Palmolive India Limited Bharat Forge Limited PV 2 Max Financial Services Limited Shriram Transport Finance Company Limited Voltas Limited MMI, Deposits, CBLO & Others Aditya Birla Sun Life Banking ETF Trep-01 Feb 2023 Cash & Cash Equivalent Euterd Source Securities 364 Days TBill (MD 15/06/2023) 364 Days TBill (MD 15/06/2023)	0.15 0.14 0.13 0.13 0.12 0.11 0.10 0.10 0.10 0.10 0.10 0.09 0.09

364 Days TBill (MD 17/08/2023) 364 Days TBill (MD 02/03/2023)

364 Days TBill (MD 06/07/2023)

364 Days TBill (MD 21/12/2023)

364 Days TBill (MD 11/01/2024)

364 Days TBill (MD 16/03/2023)

364 Days TBill (MD 18/05/2023)

364 Days TBill (MD 20/07/2023)

364 Days TBill (MD 20/04/2023)

364 Days TBill (MD 27/04/2023)

364 Days TBill (MD 07/09/2023)	
	1.72
364 Days TBill (MD 05/10/2023)	1.71
364 Days TBill (MD 07/12/2023)	1.69
364 Days TBill (MD 11/05/2023)	1.54
364 Days TBill (MD 29/06/2023)	1.43
6.17% GOI 2023 (MD 12/06/2023)	1.42
364 Days TBill (MD 22/06/2023)	1.39
364 Days TBill (MD 31/08/2023)	1.38
0% Strips GOI 2051(MD 15/06/2023)	1.12
0% Strips GOI 2061 (MD 22/02/2023)	1.08
0% Strips GOI 2051(MD 15/12/2023)	1.08
6.30% GOI 2023 (MD 09/04/2023)	1.07
364 Days TBill (MD 16/02/2023)	1.00
364 Days TBill (MD 10/08/2023)	0.76
364 Days TBill (MD 01/06/2023)	0.70
364 Days TBill (MD 14/09/2023)	0.69
364 Days TBill (MD 04/01/2024)	0.67
364 Days TBill (MD 09/02/2023)	0.36
0% Strips GOI 2061 (MD 22/08/2023)	0.35
MMI, Deposits, CBLO & Others	25.50
Trep-01 Feb 2023	7.41
Sidbi Bank CD (MD 30/05/2023)	2.59
NABARD CD (MD 08/02/2023)	2.46
Axis Bank Ltd CD (MD 03/03/2023)	1.78
Kotak Mahindra Bank CD (MD 06/12/2023)	1.68
ICICI Bank CD (MD 25/07/2023)	1.66
NABARD CD (MD 23/01/2024)	1.66
State Bank Of India CD (MD 12/09/2023)	1.54
Sundaram Finance Ltd CP (MD 23/06/2023)	1.53
Canara Bank CD (MD 18/08/2023)	1.13
HDFC Ltd CP (MD 03/03/2023)	0.92
HDFC Ltd CP (MD 25/07/2023)	0.35
NABARD CD (MD 17/02/2023)	
NABARD CD (MD 17/02/2023)	0.28
Export Import Bank Of India CD (MD 17/08/2023)	0.28 0.14
Export Import Bank Of India CD (MD 17/08/2023) HDFC Bank Limited CD (MD 12/09/2023)	0.28 0.14 0.14
Export Import Bank Of India CD (MD 17/08/2023) HDFC Bank Limited CD (MD 12/09/2023) Cash & Cash Equivalent	0.28 0.14
Export Import Bank Of India CD (MD 17/08/2023) HDFC Bank Limited CD (MD 12/09/2023)	0.28 0.14 0.14
Export Import Bank Of India CD (MD 17/08/2023) HDFC Bank Limited CD (MD 12/09/2023) Cash & Cash Equivalent	0.28 0.14 0.14
Export Import Bank Of India CD (MD 17/08/2023) HDFC Bank Limited CD (MD 12/09/2023) Cash & Cash Equivalent Pension Discontinued Policy Fund	0.28 0.14 0.14 0.23
Export Import Bank Of India CD (MD 17/08/2023) HDFC Bank Limited CD (MD 12/09/2023) Cash & Cash Equivalent Pension Discontinued Policy Fund Government Securities	0.28 0.14 0.14 0.23 78.25
Export Import Bank Of India CD (MD 17/08/2023) HDFC Bank Limited CD (MD 12/09/2023) Cash & Cash Equivalent Pension Discontinued Policy Fund Government Securities 364 Days TBill (MD 07/12/2023)	0.28 0.14 0.14 0.23 78.25 24.17
Export Import Bank 0f India CD (MD 17/08/2023) HDFC Bank Limited CD (MD 12/09/2023) Cash & Cash Equivalent Pension Discontinued Policy Fund Government Securities 364 Days TBill (MD 07/12/2023) 364 Days TBill (MD 18/01/2024)	0.28 0.14 0.23 78.25 24.17 9.59
Export Import Bank 0f India CD (MD 17/08/2023) HDFC Bank Limited CD (MD 12/09/2023) Cash & Cash Equivalent Pension Discontinued Policy Fund Government Securities 364 Days TBill (MD 07/12/2023) 364 Days TBill (MD 18/01/2024) 7.16% 60I 2023 (MD 20/05/2023)	0.28 0.14 0.14 0.23 78.25 24.17 9.59 7.17
Export Import Bank 0f India CD (MD 17/08/2023)           HDFC Bank Limited CD (MD 12/09/2023)           Cash & Cash Equivalent           Pension Discontinued Policy Fund           Government Securities           364 Days TBill (MD 07/12/2023)           364 Days TBill (MD 18/01/2024)           7.16% 60I 2023 (MD 20/05/2023)           364 Days TBill (MD 01/06/2023)	0.28 0.14 0.23 78.25 24.17 9.59 7.17 5.02
Export Import Bank 0f India CD (MD 17/08/2023) HDFC Bank Limited CD (MD 12/09/2023) Cash & Cash Equivalent <b>Pension Discontinued Policy Fund</b> <b>Government Securities</b> 364 Days TBill (MD 07/12/2023) 364 Days TBill (MD 18/01/2024) 7.16% G0I 2023 (MD 20/05/2023) 364 Days TBill (MD 01/06/2023) 364 Days TBill (MD 15/06/2023)	0.28 0.14 0.23 78.25 24.17 9.59 7.17 5.02 5.00
Export Import Bank 0f India CD (MD 17/08/2023) HDFC Bank Limited CD (MD 12/09/2023) Cash & Cash Equivalent <b>Pension Discontinued Policy Fund</b> <b>Government Securities</b> 364 Days TBill (MD 07/12/2023) 364 Days TBill (MD 18/01/2024) 7.16% 60I 2023 (MD 20/05/2023) 364 Days TBill (MD 01/06/2023) 364 Days TBill (MD 05/07/2023)	0.28 0.14 0.23 78.25 24.17 9.59 7.17 5.02 5.00 4.99
Export Import Bank 0f India CD (MD 17/08/2023) HDFC Bank Limited CD (MD 12/09/2023) Cash & Cash Equivalent <b>Pension Discontinued Policy Fund</b> <b>Government Securities</b> 364 Days TBill (MD 07/12/2023) 364 Days TBill (MD 18/01/2024) 7.16% GOI 2023 (MD 20/05/2023) 364 Days TBill (MD 01/06/2023) 364 Days TBill (MD 01/06/2023) 364 Days TBill (MD 06/07/2023) 364 Days TBill (MD 09/11/2023)	0.28 0.14 0.23 78.25 24.17 9.59 7.17 5.02 5.00 4.99 4.86
Export Import Bank 0f India CD (MD 17/08/2023) HDFC Bank Limited CD (MD 12/09/2023) Cash & Cash Equivalent <b>Pension Discontinued Policy Fund</b> <b>Government Securities</b> 364 Days TBill (MD 07/12/2023) 364 Days TBill (MD 18/01/2024) 7.16% 601 2023 (MD 20/05/2023) 364 Days TBill (MD 01/06/2023) 364 Days TBill (MD 05/07/2023) 364 Days TBill (MD 09/07/2023) 364 Days TBill (MD 09/11/2023) 364 Days TBill (MD 21/12/2023)	0.28 0.14 0.14 0.23 78.25 24.17 9.59 7.17 5.02 5.00 5.00 4.99 4.86 4.82
Export Import Bank 0f India CD (MD 17/08/2023) HDFC Bank Limited CD (MD 12/09/2023) Cash & Cash Equivalent <b>Pension Discontinued Policy Fund</b> <b>Government Securities</b> 364 Days TBill (MD 07/12/2023) 364 Days TBill (MD 18/01/2024) 7.16% G0I 2023 (MD 20/05/2023) 364 Days TBill (MD 01/06/2023) 364 Days TBill (MD 06/07/2023) 364 Days TBill (MD 06/07/2023) 364 Days TBill (MD 09/11/2023) 364 Days TBill (MD 09/11/2023) 364 Days TBill (MD 09/11/2023) 364 Days TBill (MD 09/11/2023)	0.28 0.14 0.14 0.23 <b>78.25</b> 24.17 9.59 7.17 5.02 5.00 4.99 4.86 4.82 4.81
Export Import Bank 0f India CD (MD 17/08/2023) HDFC Bank Limited CD (MD 12/09/2023) Cash & Cash Equivalent <b>Pension Discontinued Policy Fund</b> <b>Government Securities</b> 364 Days TBill (MD 07/12/2023) 364 Days TBill (MD 18/01/2024) 7.16% 601 2023 (MD 20/05/2023) 364 Days TBill (MD 01/06/2023) 364 Days TBill (MD 05/07/2023) 364 Days TBill (MD 06/07/2023) 364 Days TBill (MD 09/11/2023) 364 Days TBill (MD 09/11/2023) 364 Days TBill (MD 09/11/2023) 364 Days TBill (MD 01/10/2024) 364 Days TBill (MD 11/01/2024) 364 Days TBill (MD 11/05/2023)	0.28 0.14 0.14 0.23 <b>78.25</b> 24.17 9.59 7.17 5.02 5.00 4.99 4.86 4.82 4.81 4.80 4.80
Export Import Bank 0f India CD (MD 17/08/2023) HDFC Bank Limited CD (MD 12/09/2023) Cash & Cash Equivalent Pension Discontinued Policy Fund Government Securities 364 Days TBill (MD 07/12/2023) 364 Days TBill (MD 18/01/2024) 7.16% G0I 2023 (MD 20/05/2023) 364 Days TBill (MD 01/06/2023) 364 Days TBill (MD 01/06/2023) 364 Days TBill (MD 06/07/2023) 364 Days TBill (MD 09/11/2023) 364 Days TBill (MD 01/12/2023) 364 Days TBill (MD 01/12/2023) 364 Days TBill (MD 01/12/2024) 364 Days TBill (MD 11/01/2024) 364 Days TBill (MD 11/01/2024) 364 Days TBill (MD 11/05/2023) MMI, Deposits, CBL0 & Others	0.28 0.14 0.14 0.23 78.25 24.17 9.59 7.17 5.02 5.00 4.99 4.86 4.82 4.81 4.80 3.02 21.75
Export Import Bank 0f India CD (MD 17/08/2023) HDFC Bank Limited CD (MD 12/09/2023) Cash & Cash Equivalent Pension Discontinued Policy Fund Government Securities 364 Days TBill (MD 07/12/2023) 364 Days TBill (MD 18/01/2024) 7.16% 60I 2023 (MD 20/05/2023) 364 Days TBill (MD 01/06/2023) 364 Days TBill (MD 01/06/2023) 364 Days TBill (MD 06/07/2023) 364 Days TBill (MD 09/11/2023) 364 Days TBill (MD 04/01/2024) 364 Days TBill (MD 04/01/2024) 364 Days TBill (MD 04/01/2024) 364 Days TBill (MD 11/01/2024) 364 Days TBill (MD 11/01/2023)	0.28 0.14 0.14 0.23 <b>78.25</b> 24.17 9.59 7.17 5.02 5.00 4.99 4.86 4.82 4.81 4.80 3.02 <b>21.75</b> 17.10
Export Import Bank 0f India CD (MD 17/08/2023) HDFC Bank Limited CD (MD 12/09/2023) Cash & Cash Equivalent <b>Pension Discontinued Policy Fund</b> <b>Government Securities</b> 364 Days TBill (MD 07/12/2023) 364 Days TBill (MD 18/01/2024) 7.16% 60I 2023 (MD 20/05/2023) 364 Days TBill (MD 01/06/2023) 364 Days TBill (MD 01/06/2023) 364 Days TBill (MD 01/06/2023) 364 Days TBill (MD 09/01/2023) 364 Days TBill (MD 09/01/2023) 364 Days TBill (MD 01/1/2023) 364 Days TBill (MD 01/1/2023) 364 Days TBill (MD 01/1/2024) 364 Days TBill (MD 01/02/2023) <b>364 Days TBill (MD 11/01/2024)</b> 364 Days TBill (MD 11/05/2023) <b>MMI, Deposits, CBLO &amp; Others</b> Trep-01 Feb 2023 NABARD CD (MD 08/02/2023)	0.28 0.14 0.14 0.23 <b>78.25</b> 24.17 9.59 7.17 5.02 5.00 4.99 4.86 4.82 4.81 4.80 3.02 <b>21.75</b> 17.10 3.07
Export Import Bank 0f India CD (MD 17/08/2023) HDFC Bank Limited CD (MD 12/09/2023) Cash & Cash Equivalent Pension Discontinued Policy Fund Government Securities 364 Days TBill (MD 07/12/2023) 364 Days TBill (MD 18/01/2024) 7.16% 60I 2023 (MD 20/05/2023) 364 Days TBill (MD 01/06/2023) 364 Days TBill (MD 01/06/2023) 364 Days TBill (MD 06/07/2023) 364 Days TBill (MD 09/11/2023) 364 Days TBill (MD 04/01/2024) 364 Days TBill (MD 04/01/2024) 364 Days TBill (MD 04/01/2024) 364 Days TBill (MD 11/01/2024) 364 Days TBill (MD 11/01/2023)	0.28 0.14 0.14 0.23 <b>78.25</b> 24.17 9.59 7.17 5.02 5.00 4.99 4.86 4.82 4.81 4.80 3.02 <b>21.75</b> 17.10

44

3.10

2.81

2.78

2.69

2.35

2.16

2.10

2.08

1.98

1.83

For any service related queries, please contact us:

്ര 1800 270 7000

care.lifeinsurance@adityabirlacapital.com

adityabirlasunlifeinsurance.com

Aditya Birla Sun Life Insurance Company Limited (Formerly known as Birla Sun Life Insurance Company Limited) Write to us at: Customer Service, Aditya Birla Sun Life Insurance Company Limited, G Corp Tech Park, 6th Floor, Kasar Wadavali, Ghodbunder Road, Thane - 400601. Registered office: Aditya Birla Sun Life Insurance Company Limited, One Indiabulls Centre, Tower 1, 16th Floor, Jupiter Mill Compound, 841, Senapati Bapat Marg, Elphinstone Road, Mumbai - 400 013 Tel. No. +91 22 6723 9100 | CIN: U99999MH2000PLC128110 | Reg. No. 109



adityabirlacapital.com

All Rights Reserved. No part of this publication may be reproduced or transmitted in any form or by any means, electronic or mechanical, including photocopy, recording or any information storage and retrieval system, without permission in writing from Aditya Birla Sun Life Insurance Company Limited.