

LIFE INSURANCE





PROTECTING INVESTING FINANCING ADVISING

Index	Page No.
Market Outlook	1
Fund Management Details	3
Investment Performance	4
Liquid Plus	6
Assure Fund	7
Income Advantage Fund	8
Income Advantage Guaranteed Fund	9
Protector Fund	10
Builder Fund	11
Balancer Fund	12
Enhancer Fund	13
Creator Fund	14
Magnifier Fund	15
Maximiser Fund	16
Maximiser Guaranteed Fund	17
Super 20 Fund	18
Multiplier Fund	19
Pure Equity Fund	20
Value & Momentum Fund	21
Capped Nifty Index Fund	22
Asset Allocation Fund	23
MNC Fund	24
Platinum Premier Fund	25
Platinum Advantage Fund	26
Foresight Single Pay Fund	27
Foresight 5 Pay Fund	28
Titanium I Fund	29
Pension Nourish Fund	30
Pension Growth Fund	31
Pension Enrich Fund	32
Linked Discontinued Policy Fund	33
Pension Discountinued Fund	34
Annexure	35

Market Update

Economy Review

The key events in the month were -

Domestic Factors

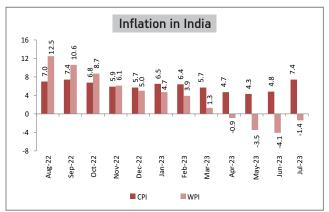
- a) GDP- India's GDP rose by 7.8% in Q1FY24, following 6.1% growth in Q4FY23. India still remains the fastest growing major economy.
- b) GST Collection- India's GST collection in August'23 rose 11% yoy to Rs 1.59 tn, continues to be over Rs 1.50 tn.
- c) Manufacturing PMI- India's Manufacturing PMI for August'23 rose to 58.6 from 57.7 in July'23.
- d) Trade Deficit- India's trade deficit widened to \$20.7 bn in the month of July'23 from \$18.8 bn in June'23. In July'23 imports declined by 17% you and exports declined by 16% you.
- e) RBI Monetary Policy- RBI in its August'23 policy maintained status quo on the reporate and stance. Banks are required to maintain an incremental CRR of 10% on the increase in NDTL (mainly deposit with banks) between 19th May'23 28th Jul'23, to flush out liquidity to the extent of Rs 1.15tn.
- f) Monsoon-South-West monsoon was 11% below than the long term average till 1st September'23. Spatial distribution remains divergent.

Global Factors

- a) FED- Fed Chair Jerome Powell indicated that policymakers will proceed "carefully" when looking at whether to continue to raise interest rates to bring down inflation.
- b) US Manufacturing PMI- US Manufacturing PMI continues to be below 50 indicating contraction since November'22 except one month. August'23 Manufacturing PMI came in at 47.9.
- c) Eurozone Manufacturing PMI Eurozone Manufacturing PMI came in at 43.5 in August'23 still below the 50 mark, indicating contraction.
- d) China- Export from China in July'23 saw a sharp fall of 14.5% as global growth slows down.

Domestic Macro Economic Data

Inflation- India's CPI surged to 7.4% in July'23 from 4.8% last month due to sharp rise in food inflation, mainly on account of vegetable prices due to supply side issues. India's WPI came in at -1.4% in July'23 Vs -4.1% in June'23.



Source: Tradingeconomics.com

Market Update

Outlook for Equities

The Nifty declined 2.5% in the month of August'23 as almost all globally markets corrected on weak macro data from US, Eurozone and China. Mid-cap and Small-cap indices outperformed the large-cap and were up 3.7% and 4.6% respectively. US and Eurozone manufacturing PMI remains weak, below the 50 mark indicating contraction. Weakness in global demand has hampered China's export growth as it fell sharply (down 14.5%) in July'23.

On the domestic front, India's GDP rose by 7.8% in Q1FY24, following 6.1% growth in Q4FY23, thus remaining the fastest growing major economy. Support to growth was provided by private consumption and investment. Government has announced a Rs 200/cylinder (~18%) cut in prices of LPG (cooking gas) for all 330 million consumers. South-West monsoon was 11% lower than the long term average till 1st Sepetmber'23. RBI in its August'23 monetary policy kept the repo rate and stance unchanged. FIIs remained net buyers in the month of August'23 to the tune of \$1.7bn. DIIs also turned buyers in the month of August'23 to the tune of \$3bn.

We expect Nifty corporate earnings to grow at around 14% CAGR from FY23-25. Nifty is currently trading at ~18.5x FY25e P/E, post the run up in over last 5-6 months. We believe that markets will consolidate for some time before the next upmove. Investors can continue to invest in equities from a long-term perspective.



INDEX	31-Aug-23	31-Jul-23	% Change	
Nifty	19253.80	19753.80	-2.53%	
Sensex	64831.41	66527.67	-2.55%	
BSE 100	SE 100 19764.93		-1.91%	
Dow Jones	Dow Jones 34939,44		-1.74%	
Nikkei	32619.34	33172.22	-1.67%	
Hang Seng	18382.06	20078.94	-8.45%	
Nasdaq	14085.77	14346.02	-1.81%	

Outlook for Debt

August month had MPC meeting as the highlight where RBI yet again surprised the market by the move of incremental CRR. Scheduled Commercial Banks to maintain 10% incremental cash reserve ratio (CRR) from 12th August'23 on NDTL (mainly deposit with banks) accrued between 19th May'23-28th July'23 to absorb the surplus liquidity in the banking system. This measure has tightened liquidity conditions by Rs 1.15th, even though the measure is temporary it had impact on short term rates. RBI kept key rates unchanged, with repo rate at 6.50%. MPC also revised it's FY24 CPI inflation target 30 bps higher to 5.40% on recent surge in food inflation, uneven rainfall, higher crude oil prices and their consequent impact. MPC minutes highlighted members concern on inflation, however Governor expressed fleeting nature of first round impacts can be looked through in case of temporary surges in food prices.

Banking system liquidity which was in surplus of Rs 1.5tn – Rs 2.0tn pre MPC drifted into deficit territory post incremental CRR implementation. Short term rates also moved higher as 1 year treasury bill was dealt at 7.07%, higher by 11 bps post the monetary policy announcement. Monsoon remained disappointing in August'23, being 36% below long period average during the month and 11% below normal for the season till now. Expectations are there for a modest revival in September'23, but it might not be enough to cover the overall deficit.

CPI inflation for July'23 surprised very sharply as it came at 7.44%, far higher than any estimates, led by elevated vegetable prices, especially tomatoes. Core CPI inflation however soothed as it printed below 5% mark after a time period of 3 years. June'23 IIP growth also surprised on the downside at 3.7% as manufacturing activity remained weak. July'23 WPI inflation remained in negative zone at -1.4%, as base effect started to fade away and higher food prices showed their impact. Trade deficit numbers for July'23 widened to \$20.7bn against \$18.8bn in June'23, imports fell by 17% while exports fell by 16% on a YoY basis. Real GDP growth in Q1FY24 came at 7.8% backed by high private consumption growth, however this is expected to taper off during next 3 quarters with full year GDP expected to grow at 6.2%.

In the global markets, much awaited FED Chairman's speech at Jackson Hole symposium was balanced, conveying data dependency on future rate actions. Global yields however did not fall much from the 16 year highs of 4.36% on US 10 year treasury. 10 year US treasury ended August'23 at 4.09%. Labour market data though somewhat subdued still gives indications for a soft landing of the US economy. Manufacturing as indicated by PMI data in Europe and UK indicated subdued economic activity in these countries. Crude oil prices remained higher at \$88/bbl.

In the near term, market will await clues from FOMC decision in September'23 and futures pricing on the direction of interest rate trajectory. Domestically, progress of monsoon and CPI inflation data will provide further triggers. RBI's decision on 8th September'23 to continue or withdraw incremental CRR will also be closely tracked by the markets. Higher crude oil prices and whether these sustain or not will be of particular interest to the market as well. 10 year yield ended at 7.17% on 31st August'23 unchanged from July end levels. In the near term 10 year Gsec is likely to be in a range of 7.00%-7.25%. Spread of corporate bond with Gsec is at 30 bps and likely to remain between 30-40 bps.



Key Indices	31-Aug-23	31-Jul-23	% Change	
10 Year G-Sec	7.17	7.18	-0.13%	
5 Year G-Sec	7.16	7.15	0.04%	
91 Day T Bill	6.77	6.71	0.89%	
364 Day T-Bill	7.01	6.88	1.89%	
Call Rates	6.72	6.52	3.07%	

Fund Management Details

Debt Funds	SFIN No	Fund Manager
Liquid Plus	ULIF02807/10/11BSLLIQPLUS109	Ms. Richa Sharma
Assure Fund	ULIF01008/07/05BSLIASSURE109	Ms. Richa Sharma
Income Advantage Fund	ULIF01507/08/08BSLIINCADV109	Ms. Richa Sharma
Income Advantage Guaranteed Fund	ULIF03127/08/13BSLIINADGT109	Ms. Richa Sharma

Balanced Funds	SFIN No	Fund Manager			
Datanceu i unus	SI IIVINO	Equity	Debt		
Protector Fund	ULIF00313/03/01BSLPROTECT109	Mr. Shivraj Gupta	Ms. Richa Sharma		
Builder Fund	ULIF00113/03/01BSLBUILDER109	Mr. Sujit Lodha	Ms. Richa Sharma		
Balancer Fund	ULIF00931/05/05BSLBALANCE109	Mr. Sujit Lodha	Ms. Richa Sharma		
Enhancer Fund	ULIF00213/03/01BSLENHANCE109	Mr. Sameer Mistry	Ms. Richa Sharma		
Creator Fund	ULIF00704/02/04BSLCREATOR109	Mr. Sujit Lodha	Ms. Richa Sharma		

Equity Funds	SFIN No	Fund Manager			
=quity i unas	3	Equity	Debt		
Magnifier Fund	ULIF00826/06/04BSLIIMAGNI109	Mr. Bhaumik Bhatia	Ms. Richa Sharma		
Maximiser Fund	ULIF01101/06/07BSLIINMAXI109	Mr. Sameer Mistry	-		
Maximiser Guaranteed Fund	ULIF03027/08/13BSLIMAXGT109	Mr. Sameer Mistry	-		
Super 20 Fund	ULIF01723/06/09BSLSUPER20109	Mr. Sameer Mistry	-		
Multiplier Fund	ULIF01217/10/07BSLINMULTI109	Mr. Bhaumik Bhatia	-		
Pure Equity Fund	ULIF02707/10/11BSLIPUREEQ109	Mr. Sameer Mistry	-		
		Mr. Shivraj Gupta	-		
		(Co-Fund Manager)	-		
Value & Momentum Fund	ULIF02907/10/11BSLIVALUEM109	Mr. Bhaumik Bhatia	_		
Capped Nifty Index Fund	ULIF03530/10/14BSLICNFIDX109	Mr. Bhaumik Bhatia	-		
MNC Fund	ULIF03722/06/18ABSLIMUMNC109	Mr. Sujit Lodha	Ms. Richa Sharma		

Asset allocation Fund	SFIN No	Fund Manager			
ASSEC ANOCACION I AND	Equity	Debt			
Asset Allocation Fund	ULIF03430/10/14BSLIASTALC109	Mr. Sameer Mistry	Ms. Richa Sharma		

Pension Funds	SFIN No	Fund Manager			
· one.e · ande	3	Equity	Debt		
Pension Nourish Fund	ULIF00604/03/03BSLNOURISH109	Mr. Bhaumik Bhatia	Ms. Richa Sharma		
Pension Growth Fund	ULIF00504/03/03BSLIGROWTH109	Mr. Bhaumik Bhatia	Ms. Richa Sharma		
Pension Enrich Fund	ULIF00404/03/03BSLIENRICH109	Mr. Bhaumik Bhatia	Ms. Richa Sharma		

Guaranteed NAV Funds	SFIN No	Fund Manager			
Contract Con		Equity	Debt		
Platinum Premier Fund	ULIF02203/02/10BSLPLATPR1109	Mr. Sameer Mistry	Ms. Richa Sharma		
Platinum Advantage Fund	ULIF02408/09/10BSLPLATADV109	Mr. Sameer Mistry	Ms. Richa Sharma		
Foresight Single Pay Fund	ULIF02610/02/11BSLFSITSP1109	Mr. Sameer Mistry Ms. Richa Sharm			
Foresight 5 Pay Fund	ULIF02510/02/11BSLFSIT5P1109	Mr. Sameer Mistry	Ms. Richa Sharma		
Titanium I Fund	ULIF01911/12/09BSLITITAN1109	Mr. Sameer Mistry	Ms. Richa Sharma		

Discontinued Policy Funds	SFIN No	Fund Manager
Linked Discontinued Policy Fund	ULIF03205/07/13BSLILDIS109	Ms. Richa Sharma
Pension Discontinued Policy Fund	ULIF03305/07/13BSLIPNDIS109	Ms. Richa Sharma

Fund Manager	No. of Funds Managed								
i uliu ivialiagei	Debt Fund	Balanced Fund	ed Equity Asset allocation Fund Fund		Guaranteed NAV Fund	Pension Fund	Discontinued Policy Fund		
Mr. Sameer Mistry	-	1	4	1	5	-	-		
Mr. Sujit Lodha	-	3	1	-	-	-	-		
Mr. Bhaumik Bhatia	-	-	4	-	-	3	-		
Ms. Richa Sharma	4	5	2	1	5	3	2		
Mr. Shivraj Gupta	-	1	-	-	-	-	-		

Performance at a glance as on 31st August 2023

Individual Funds Figures in percentage (%)

Returns	Period	Liquid Plus	ВМ	Assure	ВМ	Income Advantage	ВМ	Income Advantage Guarantee	вм	Protector	ВМ
	1 month	0.50	0.48	0.42	0.50	0.68	0.50	0.54	0.47	0.30	0.25
Absolute	3 months	1.56	1.44	1.02	1.27	0.51	0.82	0.30	0.73	0.99	1.11
	6 months	3.20	2.99	3.88	3.49	4.14	3.71	3.89	3.52	5.00	4.60
	1 Year	5.99	5.66	5.95	5.52	6.33	5.73	5.78	5.36	6.35	5.93
	2 Years	4.59	4.31	4.09	3.65	4.26	3.55	3.84	3.19	4.16	3.73
04.00	3 Years	4.23	3.70	4.50	4.05	4.60	3.70	4.18	3.33	5.56	5.19
CAGR	4 Years	4.58	3.82	5.60	5.26	5.93	4.88	5.43	4.51	6.18	6.11
	5 Years	5.08	4.31	6.47	5.96	7.67	6.05	7.02	5.68	7.22	6.75
	Since Inception	6.45	5.83	8.11	6.62	8.88	6.80	7.47	6.37	8.11	7.22

Returns	Period	Builder	вм	Balancer	вм	Enhancer	вм	Creator	ВМ	Magnifier	ВМ
	1 month	0.06	0.00	-0.06	-0.15	-0.14	-0.28	-0.63	-0.78	-1.31	-1.67
Absolute	3 months	1.42	1.47	1.67	1.57	2.19	1.75	2.96	2.47	5.41	3.72
	6 months	5.80	5.41	6.15	5.67	6.84	6.07	8.45	7.70	12.68	10.46
	1 Year	6.93	6.12	7.00	5.91	7.27	6.00	8.03	6.33	10.44	6.67
	2 Years	4.73	3.99	4.60	3.82	4.69	3.95	5.59	4.40	7.72	4.98
0400	3 Years	7.21	6.68	8.47	7.12	8.70	7.86	11.56	10.82	18.59	15.86
CAGR	4 Years	7.43	7.17	8.24	7.38	8.22	7.88	10.69	9.78	14.56	12.43
	5 Years	7.82	7.18	8.55	7.08	7.69	7.27	9.18	7.92	10.22	8.36
	Since Inception	9.64	8.04	9.55	7.74	10.32	8.79	11.47	9.14	12.71	11.58

Returns	Period	Maximiser	ВМ	Maximiser Guarantee		вм	Multiplier	ВМ	Pure Equity	Value Momentum	ВМ	Capped Nifty Index	Asset Allocation	MNC
	1 month	-1.56	-1.79	-1.82	-2.23	-2.36	2.80	3.26	0.70	1.36	-1.79	-2.07	-1.35	0.03
Absolute	3 months	6.08	3.85	5.97	4.27	2.96	13.50	13.96	12.04	10.28	3.85	4.82	4.12	8.58
	6 months	14.11	10.92	13.77	9.94	8.48	25.52	26.08	23.66	18.44	10.91	12.56	10.34	17.55
	1 Year	11.52	6.72	11.09	10.20	7.10	21.45	20.63	16.99	16.91	6.72	9.38	8.45	9.45
	2 Years	8.24	5.01	8.44	7.50	4.54	15.13	14.47	10.40	12.00	5.00	7.71	8.37	5.13
0400	3 Years	20.14	16.59	19.22	18.41	15.71	27.38	27.97	22.13	22.74	16.59	20.05	9.01	11.72
CAGR	4 Years	16.35	12.85	15.78	15.63	12.31	21.67	22.01	20.34	17.78	12.85	15.79	10.06	11.40
	5 Years	11.45	8.52	10.89	11.52	8.91	13.31	12.16	13.50	9.23	8.51	10.66	10.14	-
	Since Inception	10.75	8.32	12.54	12.33	9.45	13.07	9.26	16.27	11.88	10.00	11.90	10.72	9.46

			o El N				
Fund Name	Weightage	Index	Weightage	Index	Weightage	Index	SFIN
Liquid Plus	-	-	-	-	100%	Crisil Liquid Fund Index	ULIF02807/10/11BSLLIQPLUS109
Assure	-	-	100%	Crisil Short Term Bond Fund Index	-	-	ULIF01008/07/05BSLIASSURE109
Income Advantage	-	-	80%	Crisil Composite Bond Fund Index	20%	Crisil Liquid Fund Index	ULIF01507/08/08BSLIINCADV109
Income Advantage Guaranteed	-	-	80%	Crisil Composite Bond Fund Index	20%	Crisil Liquid	ULIF03127/08/13BSLIINADGT109
Protector	10%	BSE 100	80%	Crisil Composite Bond Fund Index	10%	Fund Index	ULIF00313/03/01BSLPROTECT109
Builder	20%	BSE 100	70%	Crisil Composite Bond Fund Index	10%	Crisil Liquid Fund Index	ULIF00113/03/01BSLBUILDER109
Balancer	25%	BSE 100	65%	Crisil Composite Bond Fund Index	10%	Crisil Liquid Fund Index	ULIF00931/05/05BSLBALANCE109
Enhancer	30%	BSE 100	60%	Crisil Composite Bond Fund Index	10%	Crisil Liquid Fund Index	ULIF00213/03/01BSLENHANCE109
Creator	50%	BSE 100	40%	Crisil Composite Bond Fund Index	10%	Crisil Liquid Fund Index	ULIF00704/02/04BSLCREATOR109
Magnifier	85%	BSE 100	-	-	15%	Crisil Liquid Fund Index	ULIF00826/06/04BSLIIMAGNI109
Maximiser	90%	BSE 100	-	-	10%	Crisil Liquid Fund Index	ULIF01101/06/07BSLIINMAXI109
Maximiser Guaranteed	-	-	-	-	-	Crisil Liquid Fund Index	ULIF03027/08/13BSLIMAXGT109
Super 20	90%	BSE Sensex	-	_	10%	-	ULIF01723/06/09BSLSUPER20109
Multiplier	90%	Nifty Midcap 100	-	-	10%	Crisil Liquid Fund Index	ULIF01217/10/07BSLINMULTI109
Pure Equity	-	-	-	-	-	Crisil Liquid Fund Index	ULIF02707/10/11BSLIPUREEQ109
Value & Momentum	90%	BSE 100	-	-	10%	-	ULIF02907/10/11BSLIVALUEM109
Asset Allocation	-	-	-	-	-	Crisil Liquid Fund Index	ULIF03430/10/14BSLIASTALC109
MNC	-	-	-	-	-	-	ULIF03722/06/18ABSLIMUMNC109
Capped Nifty Index	-	-	-	-	-	-	ULIF03530/10/14BSLICNFIDX109

Disclaimer:

This document is issued by ABSLI. While all reasonable care has been taken in preparing this document, no responsibility or liability is accepted for errors of fact or for any opinion expressed herein. This document is for information purposes only. It does not constitute any offer, recommendation or solicitation to any person to enter into any transaction or adopt any investment strategy, nor does it constitute any prediction of likely future movements in NAVs. Past performance is not necessarily indicative of future performance. We have reviewed the report, and in so far as it includes current or historical information, it is believed to be reliable though its accuracy or completeness cannot be guaranteed. Neither Aditya Birla Sun Life Insurance Company Limited, nor any person connected with it, accepts any liability arising from the use of this document. You are advised to make your own independent judgment with respect to any matter contained herein. The investment risk in investment portfolio is bome by the policyholder. The name of the funds do not in any way indicate their quality, for returns. The premium paid in unit linked life insurance policies are subject to investment risk associated with capital markets and the unit price of the units may go up or down based on the performance of investment fund and factors influencing the capital market and the policyholder. The repetitions of the units may go up or down based on the performance of investment fund and factors influencing the capital market and the policyholder is responsible for his/her decisions Insurance is the subject matter of solicitation.

BEWARE OF SPURIOUS PHONE CALLS AND FICTITIOUS/FRAUDULENT OFFERS: RDA clarifies to public that IRDA or its officials do not involve inactivities like sale of any kind of insurance or financial products nor invest premiums. IRDA

eiving such phone calls are requested to lodge a police complaint along with details of phone call, number.

Performance at a glance as on 31st August 2023

Guaranteed NAV Funds

Figures in percentage (%)

Returns	Period	Platinum Premier	Platinum Advantage	Foresight - Single Pay	Foresight - 5 Pay	Titanium I
	1 month	0.30	0.41	0.32	0.37	-0.15
Absolute	3 months	0.88	1.19	1.04	1.00	-0.44
	6 months	1.79	2.24	2.21	2.65	-0.89
	1 Year	3.42	4.01	3.70	4.29	-1.76
	2 Years	2.43	3.05	2.84	2.86	-1.75
0400	3 Years	1.96	2.59	2.58	2.68	-1.75
CAGR	4 Years	2.31	2.53	3.64	2.93	-1.01
	5 Years	1.91	2.63	3.83	3.13	-0.86
	Since Inception	6.21	5.73	6.95	5.88	5.46

Pension Funds

Figures in percentage (%)

Returns	Period	Pension - Nourish	вм	Pension - Growth	вм	Pension - Enrich	вм
	1 month	0.36	0.25	0.11	0.00	-0.27	-0.32
Absolute	3 months	1.03	1.11	1.50	1.47	2.13	1.84
	6 months	4.87	4.60	5.87	5.41	7.04	6.16
	1 Year	6.51	5.93	7.33	6.12	7.61	6.03
	2 Years	4.63	3.73	5.10	3.99	5.05	4.02
0.1.05	3 Years	6.08	5.19	7.97	6.68	9.41	8.24
CAGR	4 Years	7.02	6.11	8.34	7.17	9.42	8.10
	5 Years	7.88	6.75	8.63	7.18	8.81	7.24
	Since Inception	8.15	7.17	9.78	8.14	10.86	9.25

Returns	Period	Linked Discontinued Policy Fund	Pension Discontinued Policy Fund
	1 month	0.52	0.52
Absolute	3 months	1.54	1.53
	6 months	3.07	3.07
	1 Year	5.69	5.76
	2 Years	4.43	4.53
0400	3 Years	4.10	4.22
CAGR	4 Years	4.23	4.28
	5 Years	4.64	4.65
	Since Inception	5.40	5.39

Fund Name			CEIN				
Fund Name	Weightage	Index	Weightage	Index	Weightage	Index	SFIN
Platinum Premier	-	-	-	-	-	-	ULIF02203/02/10BSLPLATPR1109
Platinum Advantage	-	-	-	-	-	-	ULIF02408/09/10BSLPLATADV109
Foresight - Single Pay	-	-	-	-	-	-	ULIF02610/02/11BSLFSITSP1109
Foresight - 5 Pay	-	-	-	-	-	-	ULIF02510/02/11BSLFSIT5P1109
Titanium I	-	-	-	-	-	-	ULIF01911/12/09BSLITITAN1109
Pension Nourish	10%	BSE 100	80%	Crisil Composite Bond Fund Index	10%	Crisil Liquid Fund Index	ULIF00604/03/03BSLNOURISH109
Pension Growth	20%	BSE 100	70%	Crisil Composite Bond Fund Index	10%	Crisil Liquid Fund Index	ULIF00504/03/03BSLIGROWTH109
Pension Enrich	35%	BSE 100	55%	Crisil Composite Bond Fund Index	10%	Crisil Liquid Fund Index	ULIF00404/03/03BSLIENRICH109
Linked Discontinued Policy Fund	-	-	-	-	-	-	ULIF03205/07/13BSLILDIS109
Pension Discontinued Policy Fund	-	-	-	-	-	-	ULIF03305/07/13BSLIPNDIS109
						-	

Disclaimer:

This document is issued by ABSLI. While all reasonable care has been taken in preparing this document, no responsibility or liability is accepted for errors of fact or for any opinion expressed herein. This document is for information purposes only. It does not constitute any prefix recommendation or solicitation to any person to enter into any transaction or adopt any investment strategy, nor does it constitute any prediction of likely future movements in NAVs. Past performance is not necessarily indicative of future performance. We have reviewed the report, and in so far as it includes current or historical information, it is believed to be reliable though its accuracy or completeness cannot be guaranteed. Neither Aditya Birla Sun Life Insurance Company Limited, nor any person connected with it, accepts any liability arising from the use of this document. You are advised to make your own independent judgment with respect to any matter contained herein. The investment risk in investment portfolio is borne by the policyholder. The name of the funds do not in any way indicate their quality, future prospects or returns. The premium paid in until linked life insurance policies are subject to investment risk associated with capital markets and the unit price of the units may go up or down based on the performance of investment fund and factors influencing the capital market and the policyholder is responsible for his/her decisions Insurance is the subject matter of solicitation.

BEWARE OF SPURIOUS PHONE CALLS AND FICTITIOUS/FRAUDULENT OFFERS: IRDA clarifies to public that IRDA or its officials do not involve inactivities like sale of any kind of insurance or financial products nor invest premiums. IRDA does not announce any bonus. Public receiving such phone calls are requested to lodge a police complaint along with details of phone call, number.

About The Fund

Date of Inception: 09-Mar-12

OBJECTIVE: To provide superior risk-adjusted returns with low volatility at a high level of safety and liquidity through investments in high quality short term fixed income instruments – upto one year maturity.

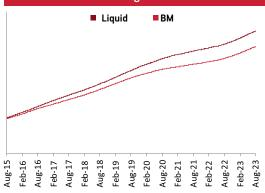
STRATEGY: Fund will invest in high quality short-term fixed income instruments – upto one year maturity. The endeavour will be to optimize returns while providing liquidity and safety with very low risk profile.

NAV as on 31st August 2023: ₹ 20.5104

BENCHMARK: Crisil Liquid Fund Index

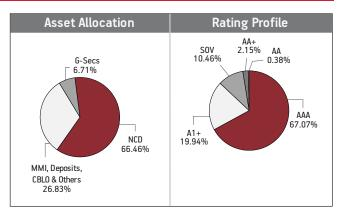
Asset held as on 31st August 2023: ₹ 243.91 Cr

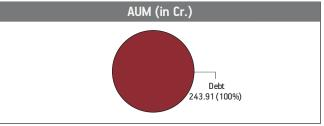




Aug Feb-1 Aug Feb-2 Aug Feb-2 Aug Feb-2 Aug Feb-2 Aug Feb-2 Aug Aug	
SECURITIES	Holding
GOVERNMENT SECURITIES	6.71%
7.70% Tamil Nadu SDL Uday 2024 (MD 22/02/2024)	3.70%
364 Days TBill (MD 07/03/2024)	1.98%
9.11% Madhya Pradesh SDL 2024 (MD 28/05/2024)	1.04%

9.11% Madhya Pradesh SDL 2024 (MD 28/05/2024)	1.04%
CORPORATE DEBT	66.46%
5.27% NABARD NCD (MD 29/04/2024)	8.08%
4.50% ONGC NCD (MD 09/02/2024)	7.70%
7.25% Larsen & Toubro Ltd NCD (MD 06/05/2024)	6.95%
6.8975% LIC Housing Finance Ltd NCD (MD 16/11/2023)	6.14%
5.78% NTPC Ltd NCD (MD 29/04/2024)	6.08%
7.60% Axis Bank Ltd NCD (MD 20/10/2023)	5.94%
7.28% HDFC Bank. NCD Aa-007 MD (01/03/2024)(HDFC)	4.09%
5.69% Rec Limited NCD (MD 30/09/2023)	4.09%
5.74% Rural Electrification Corpn. Ltd. NCD (MD 20/06/2024)	3.23%
5.32% LIC Housing Finance Ltd NCD (MD 30/11/2023)	2.45%
Other Corporate Debt	11.70%
MMI, Deposits, CBLO & Others	26.83%





Maturity (in years)	0.42
Yield to Maturity	7.40%
Modified Duration	0.24
Maturity Profile	•
100.00 %	

Fund Update:

The average maturity of the fund has slightly decreased to 0.42 years from 0.45 years on a M0M basis.

Less than 2 years

Liquid plus fund continues to be predominantly invested in highest rated fixed income instruments.

About The Fund Date of Inception: 12-Sep-05

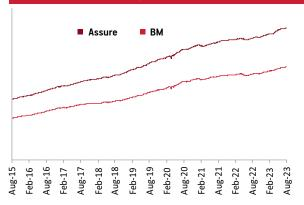
OBJECTIVE: To provide capital conservation at a high level of safety and liquidity through judicious investments in high quality short-term debt.

STRATEGY: To generate better return with low level of risk through investment into fixed interest securities having short-term maturity profile.

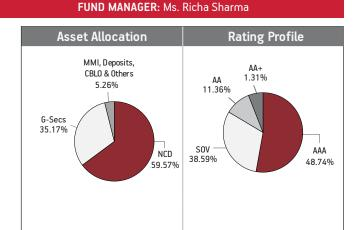
NAV as on 31st August 2023: ₹40.5959


BENCHMARK: Crisil Short Term Bond Fund Index

Asset held as on 31st August 2023: ₹277.05 Cr

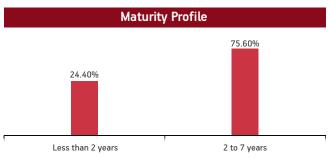


SECURITIES	Holding
GOVERNMENT SECURITIES	35.17%
7.38% GOI 2027 (MD 20/06/2027)	19.99%
5.63% GOI 2026 (MD 12/04/2026)	8.70%
7.06% GOI 2028 (MD 10/04/2028)	5.39%
8.20% Oil Mkt Co GOI Bond 2024 (MD 15/09/2024)	1.09%
CORPORATE DEBT	59.57%
7.70% Axis Finance Limited (MD 08/09/27)	9.03%
8.30% Kotak Infrastructure Debt Fund Ltd NCD	
(MD 19.05.28)	7.83%
7.7201% LIC Housing Finance Ltd NCD (MD 12/02/2026)	7.23%
6.59% Rashtriya Chem. & Fertilizers Ltd. NCD (MD 31/01/2025)	5.66%
6.43% Godrej Industries Ltd. NCD MD (26/04/24) (Step Up	5.36%
7.77% HDFC Bank. NCD Aa-008 MD (28/06/2027)(HDFC)	3.98%
5.70% Kotak Mahindra Prime Ltd NCD (MD 19/07/2024)	3.91%
7.90% Mahindra And Mahindra Fin Serv Ltd NCD	
(MD 30/08/2027)	3.64%
5.70% Bajaj Housing Finance Ltd NCD (MD 10/06/2024)	3.56%
7.92% ABFL NCD (MD 27/12/2027)	3.46%
Other Corporate Debt	5.91%
MMI, Deposits, CBLO & Others	5.26%





Maturity (in years)	3.01
Yield to Maturity	7.53%
Modified Duration	2.50



Fund Update:

The average maturity of the fund has slightly decreased to 3.01 years from 3.05 years on a MOM basis.

Assure fund continues to be predominantly invested in highest rated fixed income instruments.

About The Fund Date of Inception: 22-Aug-08

OBJECTIVE: To provide capital preservation and regular income, at a high level of safety over a medium term horizon by investing in high quality debt instruments

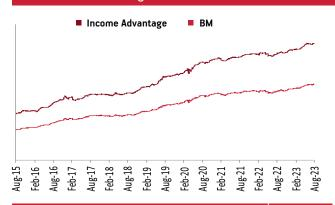
STRATEGY: To actively manage the fund by building a portfolio of fixed income instruments with medium term duration. The fund will invest in government securities, high rated corporate bonds, high quality money market instruments and other fixed income securities. The quality of the assets purchased would aim to minimize the credit risk and liquidity risk of the portfolio. The fund will maintain reasonable level of liquidity.

NAV as on 31st August 2023: ₹35.9410

BENCHMARK: Crisil Composite Bond Fund Index & Crisil Liquid Fund Index

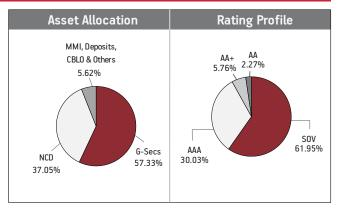
Asset held as on 31st August 2023: ₹819.54 Cr


FUND MANAGER: Ms. Richa Sharma

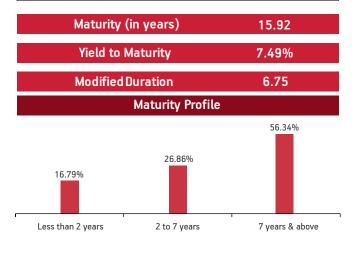


SECURITIES	Holding
GOVERNMENT SECURITIES	57.33%
7.25% GOI 2063 (MD 12/06/2063) 7.54% GOI 2036 (MD 23/05/2036) 7.36% GOI 2052 (MD 12/09/2052) 6.99% GOI 2051 (MD 15/12/2051) 7.38% GOI 2027 (MD 20/06/2027)	15.69% 13.75% 10.41% 7.84% 7.25%
7.40% GOI 2062 (MD 19/09/2062) 8.18% State Developement Loan-Tamilnadu 2028 (MD 19/12/2028) 8.19% Karnataka SDL (23/01/2029) 7.63% GOI 2059 (MD 17/06/2059)	1.85% 0.26% 0.17% 0.12%

CORPORATE DEBT	37.05%
7.39% SBI Cards & Payment Ltd NCD (MD 15/09/2025)	4.38%
7.80% Can Fin Homes Ltd. NCD MD (24/11/2025)	4.26%
7.80% HDFC Bank NCD Aa-010 MD (06/09/2032)(HDFC)	3.09%
5.72% Axis Finance Limited (MD 21/06/24)	3.01%
5.40% Kotak Mahindra Prime Ltd NCD (MD 20/09/2024)	2.99%
6.35% HDB Financial Services Ltd NCD (MD 11/09/2026)	2.95%
7.95% Mindspace-Reit NCD MD (27/07/2027)	2.05%
8.83% ONGC Petro Additions Limited	
NCD (MD 10/03/2025)	1.86%
7.60% Grasim Industries Ltd. NCD (MD 04/06/2024)	1.83%
9.05% Reliance Industries Ltd NCD (MD 17/10/2028)	1.34%
Other Corporate Debt	9.30%
MMI, Deposits, CBLO & Others	5.62%







Fund Update:

Exposure to G-secs has slightly increased to 57.33% from 57.00% and MMI has decreased to 5.62% from 6.00% on a M0M basis.

Income Advantage fund continues to be predominantly invested in highest rated fixed income instruments.

About The Fund Date of Inception: 01-Jan-14

OBJECTIVE: To provide capital preservation and regular income, at a high level of safety over a medium term horizon by investing in high quality debt instruments

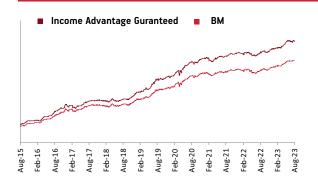
STRATEGY: To actively manage the fund by building a portfolio of fixed income instruments with medium term duration. The fund will invest in government securities, high rated corporate bonds, high quality money market instruments and other fixed income securities. The quality of the assets purchased would aim to minimize the credit risk and liquidity risk of the portfolio. The fund will maintain reasonable level of liquidity.

NAV as on 31st August 2023: ₹20.0750

BENCHMARK: Crisil Composite Bond Fund Index & Crisil Liquid Fund Index

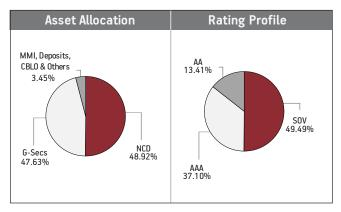
Asset held as on 31st August 2023: ₹76.37 Cr

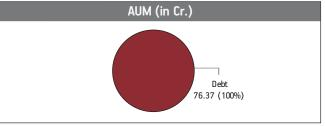
FUND MANAGER: Ms. Richa Sharma



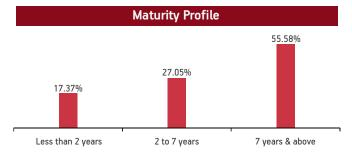
SECURITIES	Holding
GOVERNMENT SECURITIES	47.63%
7.36% GOI 2052 (MD 12/09/2052)	26.28%
7.54% GOI 2036 (MD 23/05/2036)	7.37%
7.25% GOI 2063 (MD 12/06/2063)	6.48%
7.57% GOI (MD 17/06/2033)	3.36%
8.18% State Developement Loan-Tamilnadu 2028	
(MD 19/12/2028)	2.70%
8.30% GOI 2040 (MD 02/07/2040)	1.44%
CORPORATE DEBT	48.92%

(MD 19/12/2028)	2.70%
8.30% GOI 2040 (MD 02/07/2040)	1.44%
CORPORATE DEBT	48.92%
8.51% NABARD NCD (MD 19/12/2033) Series Ltif 3C	6.95%
10.90% AU Small Finance Bank Limited NCD	
(MD 30/05/2025)	6.83%
6.59% Rashtriya Chem. & Fertilizers Ltd. NCD	
(MD 31/01/2025)	6.16%
8.14% Nuclear Power Corpn Of India Ltd	
(MD 25/03/2026) Sr-X	5.31%
6.67% HDFC Life Insurance Co Ltd Call(29/07/25)	
MD(29/07/30)	4.98%
7.68% Power Finance Corporation Ltd	
(MD 15/07/2030) Sr 201	3.68%
8.50% NHPC Ltd NCD Sr-T Strrp L (MD 14/07/2030)	3.43%
9.25% Power Grid Corporation Ltd NCD (MD 09/03/2027)	2.74%
8.14% Nuclear Power Corpn Of India Ltd	
(MD 25/03/2027) Sr-Xx	2.00%
8.70% Power Finance Corporation Ltd.	
NCD (MD 14/05/2025)	2.00%
Other Corporate Debt	4.83%
MMI, Deposits, CBLO & Others	3.45%





Maturity (in years)	14.73
Yield to Maturity	7.59%
Modified Duration	6.84



Fund Update:

Exposure to G-secs has increased to 47.63% from 45.18% and MMI has decreased to 3.45% to 4.13% on a M0M basis.

Income Advantage Guaranteed fund continues to be predominantly invested in highest rated fixed income instruments.

About The Fund Date of Inception: 22-Mar-01

OBJECTIVE: To generate consistent returns through active management of a fixed income portfolio and focus on creating a long-term equity portfolio, which will enhance the yield of the composite portfolio with minimum risk appetite.

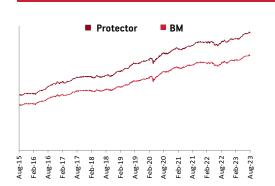
STRATEGY: To invest in fixed income securities with marginal exposure to equity up to 10% at low level of risk. This investment fund is suitable for those who want to preserve their capital and earn steady return on investment through higher exposure to debt securities.


NAV as on 31st August 2023: ₹ 57.6538

BENCHMARK: BSE 100, Crisil Composite Bond Fund Index & Crisil Liquid Fund Index

Asset held as on 31st August 2023: ₹ 298.01 Cr



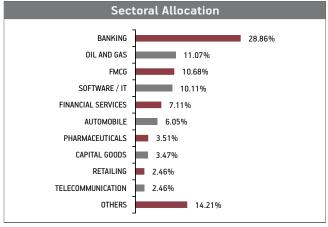




SECURITIES	Holding
GOVERNMENT SECURITIES	50.95%
7.26% GOI 2032 (MD 22/08/2032)	13.49%
7.36% GOI 2052 (MD 12/09/2052)	10.78%
7.54% GOI 2036 (MD 23/05/2036)	6.87%
7.38% GOI 2027 (MD 20/06/2027)	5.41%
7.88% GOI 2030 (MD 19/03/2030)	5.21%
6.99% GOI 2051 (MD 15/12/2051)	3.24%
6.54% GOI 2032 (MD 17/01/2032)	3.12%
7.63% GOI 2059 (MD 17/06/2059)	1.39%
7.30% GOI 2053 (MD 19/06/2053)	0.84%
8.32% GOI (MD 02/08/2032)	0.61%
CORPORATE DEBT	36.17%
7 /40% NHALNED MD (01/08/2020)	0.340%

7.03% GUI 2039 (MD 17/06/2039)	1.39%
7.30% GOI 2053 (MD 19/06/2053)	0.84%
8.32% GOI (MD 02/08/2032)	0.61%
CORPORATE DEBT	36.17%
7.49% NHAI NCD MD (01/08/2029)	8.34%
5.65% Bajaj Finance Limited NCD (MD 10/05/2024)	7.62%
6.48% Sundaram Finance Ltd. NCD (MD 15/05/2026)	5.09%
8.05% HDFC Bank NCD (MD 22/10/2029)-W003 Sr(HDF	FC) 3.42%
5.70% Kotak Mahindra Prime Ltd NCD (MD 19/07/2024	3.14%
8.00% HDFC Bank. NCD Aa-009 MD (27/07/2032)(HDF	C) 2.40%
9.25% Power Grid Corporation Ltd NCD (MD 09/03/202	7) 1.76%
8.03% Aditya Birla Finance Ltd Subdebt	
NCD (MD 24/06/2033)	1.41%
7.58% Godrej Industries Ltd. NCD MD (28/09/28) (Step	Up 0.98%
7.20% Power Finance Corpn. Ltd. NCD (MD 10/08/2035	5) 0.81%
Other Corporate Debt	1.20%

Other Corporate Debt	1.20%
EQUITY	9.53%
HDFC Bank Limited	1.23%
Reliance Industries Limited	0.84%
ICICI Bank Limited	0.70%
Infosys Limited	0.47%
ITC Limited	0.43%
Larsen And Toubro Limited	0.31%
Tata Consultancy Services Limited	0.26%
Axis Bank Limited	0.25%
Kotak Mahindra Bank Limited	0.25%
Hindustan Unilever Limited	0.23%
Other Equity	4.54%
MMI, Deposits, CBLO & Others	3.35%



Maturity (in years)	10.43
Yield to Maturity	7.45%
Modified Duration	5.76



Fund Update:

Exposure to G-secs has slightly increased to 50.95% from 50.56% and MMI has slightly decreased to 3.35% from 3.65% on a MOM basis.

Protector fund continues to be predominantly invested in highest rated fixed income instruments.

Refer annexure for complete portfolio details.

About The Fund Date of Inception: 22-Mar-01

OBJECTIVE: To build your capital and generate better returns at moderate level of risk, over a medium or long-term period through a balance of investment in equity and debt.

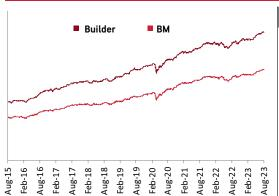
STRATEGY: To generate better return with moderate level of risk through active management of fixed income portfolio and focus on creating long term equity portfolio, which will enhance yield of composite portfolio with low level of risk appetite.

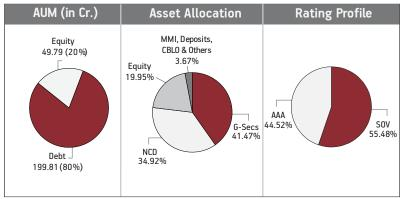
NAV as on 31st August 2023: ₹ 79.0375

BENCHMARK: BSE 100, Crisil Composite Bond Fund Index & Crisil Liquid Fund Index

Asset held as on 31st August 2023: ₹ 249.60 Cr

FUND MANAGER: Mr. Sujit Lodha (Equity), Ms. Richa Sharma (Debt)

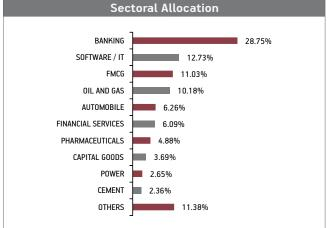




	•
SECURITIES	Holding
GOVERNMENT SECURITIES	41.47%
7.36% GOI 2052 (MD 12/09/2052) 7.54% GOI 2036 (MD 23/05/2036) 7.26% GOI 2032 (MD 22/08/2032) 6.54% GOI 2032 (MD 17/01/2032) 7.88% GOI 2030 (MD 19/03/2030) 8.30% GOI 2040 (MD 02/07/2040) 7.38% GOI 2027 (MD 20/06/2027) 7.30% GOI 2053 (MD 19/06/2053)	13.27% 9.03% 8.05% 4.23% 4.15% 1.54% 0.61% 0.60%
CORPORATE DEBT	34.92%
5.70% Kotak Mahindra Prime Ltd NCD (MD 19/07/2024) 7.10% NABARD GOI Fully Serviced NCD (MD 08/02/2030) 6.00% HDFC Bank. NCD Z-001 MD (29/05/2026)(HDFC) 9.25% Power Grid Corporation Ltd NCD (MD 09/03/2027) 8.12% Export Import Bank Of India NCD	7.89% 5.90% 5.77% 3.36%
(MD 25/04/2031) Sr-T02 8.85% Axis Bank NCD (MD 05/12/2024) 8.29% MTNL NCD (MD 28/11/2024) Series Iv-D 2014	2.06% 2.03% 2.02%
8 45% HUFL BANK NUU MU (18/U5/ZUZb)	
8.45% HDFC Bank. NCD MD (18/05/2026) (Series P - 012)(HDFC) 9.39% Power Finance Corporation Ltd NCD	1.63%

.03% .05% .23% .15% .54% .61%	
2%	
.89% .90% .77% .36%	
.06% .03% .02%	
.63%	
.08% .97% .20%	
95%	
.37% .65%	

FOULTY	40.000
EQUITY	19.95%
HDFC Bank Limited	2.37%
Reliance Industries Limited	1.65%
ICICI Bank Limited	1.46%
Infosys Limited	1.07%
ITC Limited	0.83%
Tata Consultancy Services Limited	0.72%
Larsen And Toubro Limited	0.66%
Axis Bank Limited	0.62%
Hindustan Unilever Limited	0.55%
State Bank Of India	0.54%
Other Equity	9.48%
MMI, Deposits, CBLO & Others	3.67%



Maturity (in years)	10.18
Yield to Maturity	7.45%
Modified Duration	5.60



Fund Update:

Exposure to NCD has decreased to 34.92% from 36.79% and MMI has increased to 3.67% from 2.40% on a MOM basis.

Builder fund continues to be predominantly invested in highest rated fixed income instruments.

Refer annexure for complete portfolio details.

Other Cornorate Debt

About The Fund Date of Inception: 18-Jul-05

OBJECTIVE: The objective of this investment fund is to achieve value creation of the policyholder at an average risk level over medium to long-term period.

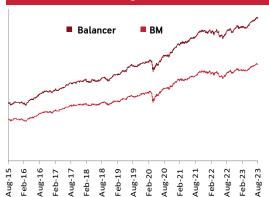
STRATEGY: The strategy is to invest predominantly in debt securities with an additional exposure to equity, maintaining medium term duration profile of the portfolio.

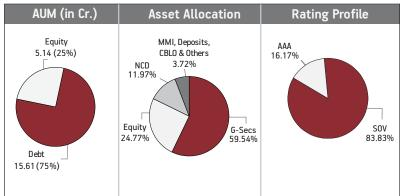
NAV as on 31st August 2023: ₹ 52.2881

BENCHMARK: BSE 100, Crisil Composite Bond Fund Index & Crisil Liquid Fund Index

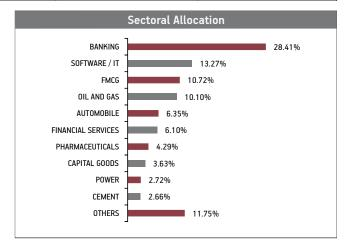
Asset held as on 31st August 2023: ₹ 20.75 Cr

FUND MANAGER: Mr. Sujit Lodha (Equity), Ms. Richa Sharma (Debt)

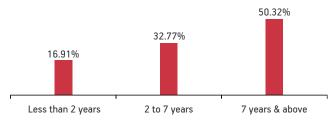




SECURI	TIES	Holding
GOVERNMENT S	SECURITIES	59.54%
7.38% GOI 2027 (MD 20/06/20 7.54% GOI 2036 (MD 23/05/20 7.26% GOI 2032 (MD 22/08/20 7.36% GOI 2052 (MD 12/09/20 7.30% GOI 2053 (MD 19/06/20 6.54% GOI 2032 (MD 17/01/20 8.28% GOI (MD 15/02/2032)	036) 032) 052) 053)	24.26% 12.34% 9.69% 7.25% 2.40% 2.31% 1.28%
CORPORAT	E DEBT	11.97%
5.75% Sundaram Finance Ltd. 1 5.65% Bajaj Finance Limited NI 8.03% Aditya Birla Finance Ltd	CD (MD 10/05/2024)	5.24% 4.76%
(MD 24/06/2033)		1.98%
EQUIT	Υ	24.77%
HDFC Bank Limited Reliance Industries Limited ICICI Bank Limited Infosys Limited ITC Limited Tata Consultancy Services Limited Axis Bank Limited Hindustan Unilever Limited Kotak Mahindra Bank Limited Other Equity	ted	2.96% 1.98% 1.75% 1.45% 1.01% 0.89% 0.80% 0.68% 0.65% 11.79%



Maturity (in years)	9.12	
Yield to Maturity	7.35%	
Modified Duration	5.30	
Maturity Profile		



Fund Update:

Exposure to equities has decreased to 24.77% from 25.11% and MMI has slightly decreased to 3.72% from 3.80% on a MOM basis.

Balancer fund continues to be predominantly invested in highest rated fixed income instruments.

Refer annexure for complete portfolio details.

MMI, Deposits, CBLO & Others

3.72%

About The Fund

Date of Inception: 22-Mar-01


OBJECTIVE: To grow capital through enhanced returns over a medium to long-term period through investments in equity and debt instruments, thereby providing a good balance between risk and return. This investment fund is suitable for those who want to earn higher return on investment through balanced exposure to equity and debt securities.

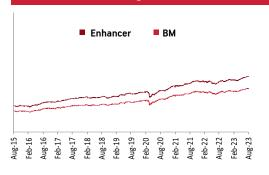
STRATEGY: To earn capital appreciation by maintaining a diversified equity portfolio and seek to earn regular returns on the fixed income portfolio by active management resulting in wealth creation for policy owners.


NAV as on 31st August 2023: ₹ 90.7044

BENCHMARK: BSE 100, Crisil Composite Bond Fund Index & Crisil Liquid Fund Index

Asset held as on 31st August 2023: ₹ 6033.36 Cr





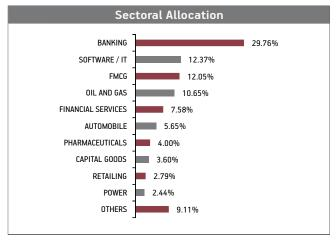


SECURITIES	Holding
GOVERNMENT SECURITIES	33.23%
7.26% GOI 2032 (MD 22/08/2032)	5.66%
7.36% GOI 2052 (MD 12/09/2052)	3.75%
7.54% GOI 2036 (MD 23/05/2036)	3.03%
8.60% GOI 2028 (MD 02/06/2028)	2.45%
7.25% GOI 2063 (MD 12/06/2063)	1.89%
7.88% GOI 2030 (MD 19/03/2030)	1.46%
8.33% GOI 2036 (07/06/2036)	1.29%
6.99% GOI 2051 (MD 15/12/2051)	1.27%
7.17% GOI 2028 (MD 08/01/2028)	1.16%
7.59% GOI 2026 (MD 11/01/2026)	0.69%
Other Government Securities	10.58%
CORPORATE DERT	30 35%

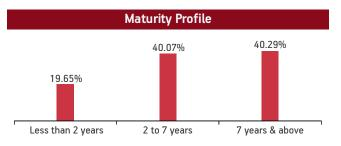
CORPORATE DEBT	30.35%
7.44% NTPC Ltd NCD (MD 25/08/2032)	1.64%
6.69% NTPC Ltd NCD (MD 13/09/2031)	1.57%
7.30% Power Grid Corporation NCD (MD 19/06/2027)	1.23%
8.90% SBI 10 Year Basel 3 Compliant Tier 2 Sr 1	
(02/11/28)	0.87%
5.23% NABARD NCD Sr 22C (MD 31/01/2025)	0.80%
8.30% Rec Limited NCD 2029 (MD 25/06/2029)	0.68%
8.30% Rural Electrification Crp Ltd NCD GOI S-VIII	
MD 25/03/202	0.64%
7.00% India Infradebt Ltd NCD (MD 12/11/2025)	0.60%
9.05% Reliance Industries Ltd NCD (MD 17/10/2028)	0.59%
7.50% Apollo Tyres Limited Maturity 20Th Oct 2023	0.50%
Other Corporate Debt	21.22%
FOLITY	30 12%

EQUITY	30.12%
HDFC Bank Limited	3.61%
Reliance Industries Limited	2.49%
ICICI Bank Limited	2.14%
Infosys Limited	1.57%
ITC Limited	1.18%
Tata Consultancy Services Limited	1.04%
Larsen And Toubro Limited	0.97%
Hindustan Unilever Limited	0.94%
Axis Bank Limited	0.80%
Kotak Mahindra Bank Limited	0.76%
Other Equity	14.61%
MMI, Deposits, CBLO & Others	6.31%

Refer annexure for complete portfolio details.



Maturity (in years)	8.40
Yield to Maturity	7.46%
Modified Duration	4.84



Fund Update:

Exposure to equities has slightly decreased to 30.12% from 30.43% and MMI has decreased to 6.31% from 7.06% on a M0M basis.

 $\label{lem:entropy} Enhancer fund continues to be predominantly invested in highest rated fixed income instruments.$

About The Fund

Date of Inception: 23-Feb-04

OBJECTIVE: To achieve optimum balance between growth and stability to provide long-term capital appreciation with balanced level of risk by investing in fixed income securities and high quality equity security. This fund option is for those who are willing to take average to high level of risk to earn attractive returns over a long period of time.

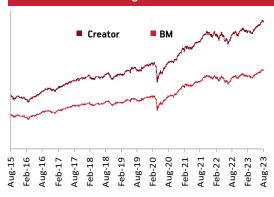
STRATEGY: To invest into fixed income securities & maintaining diversified equity portfolio along with active fund management of the policyholder's wealth in long run.

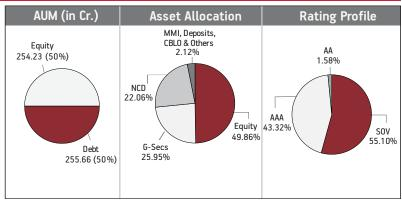
NAV as on 31st August 2023: ₹ 83.4361

BENCHMARK: BSE 100, Crisil Composite Bond Fund Index & Crisil Liquid Fund Index

Asset held as on 31st August 2023: ₹ 509.89 Cr







SECURITIES	Holding
GOVERNMENT SECURITIES	25.95%
6.99% GOI 2051 (MD 15/12/2051) 7.26% GOI 2032 (MD 22/08/2032) 7.54% GOI 2036 (MD 23/05/2036) 7.30% GOI 2053 (MD 19/06/2053) 7.38% GOI 2027 (MD 20/06/2027) 7.69% GOI 2043 (MD 17/06/2043) 7.36% GOI 2052 (MD 12/09/2052) 0% Strips GOI 2051 (MD 15/06/2029) 7.88% GOI 2030 (MD 19/03/2030) 0% Strips GOI 2040(MD 02/07/2029) 0ther Government Securities	5.30% 3.94% 3.01% 2.91% 2.67% 2.15% 1.38% 1.37% 1.02% 0.70% 1.52%
CORPORATE DEBT	22.06%
8.05% NTPC Ltd NCD (MD 05/05/2026)-Series 60 8.00% HDFC Bank. NCD Aa-009 MD (27/07/2032)(HDFC) 7.85% LIC Housing Finance Ltd NCD (MD 18/08/2032) 8.51% NABARD NCD (MD 19/12/2033) Series Ltif 3C 5.75% Sundaram Finance Ltd. NCD (MD 07/05/2024) 6.90% Rural Electrification Corpn.Ltd.NCD (MD 31/01/2031)204A 7.34% Power Finance Corpn. Ltd. NCD (MD 29/09/2035)	4.16% 2.01% 1.99% 1.67% 1.57% 1.51%
7.79% Power Finance Corpn. Ltd. NCD (MD 22/07/2030)	1.19%

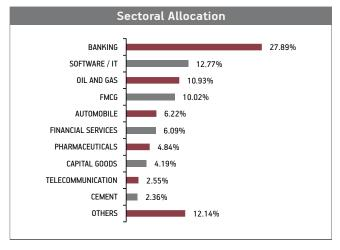
Other Government Securities	1.52%
CORPORATE DEBT	22.06%
8.05% NTPC Ltd NCD (MD 05/05/2026)-Series 60	4.16%
8.00% HDFC Bank. NCD Aa-009 MD (27/07/2032)(HDFC)	2.01%
7.85% LIC Housing Finance Ltd NCD (MD 18/08/2032)	1.99%
8.51% NABARD NCD (MD 19/12/2033) Series Ltif 3C	1.67%
5.75% Sundaram Finance Ltd. NCD (MD 07/05/2024)	1.57%
6.90% Rural Electrification Corpn.Ltd.NCD	
(MD 31/01/2031)204A	1.51%
7.34% Power Finance Corpn. Ltd. NCD (MD 29/09/2035)	1.34%
7.79% Power Finance Corpn. Ltd. NCD (MD 22/07/2030)	1.19%
5.70% Kotak Mahindra Prime Ltd NCD (MD 19/07/2024)	1.06%
	0.000/
8.29% MTNL NCD (MD 28/11/2024) Series Iv-D 2014	0.99%
8.29% MTNL NCD (MD 28/11/2024) Series Iv-D 2014 Other Corporate Debt	0.99% 4.58%
Other Corporate Debt	4.58%
Other Corporate Debt EQUITY HDFC Bank Limited Reliance Industries Limited	4.58% 49.86% 5.88% 4.30%
Other Corporate Debt EQUITY HDFC Bank Limited Reliance Industries Limited ICICI Bank Limited	4.58% 49.86% 5.88% 4.30% 3.64%
Other Corporate Debt EQUITY HDFC Bank Limited Reliance Industries Limited ICICI Bank Limited Infosys Limited	4.58% 49.86% 5.88% 4.30% 3.64% 2.83%
Other Corporate Debt EQUITY HDFC Bank Limited Reliance Industries Limited ICICI Bank Limited Infosys Limited ITC Limited	4.58% 49.86% 5.88% 4.30% 3.64% 2.83% 1.84%
Other Corporate Debt EQUITY HDFC Bank Limited Reliance Industries Limited ICICI Bank Limited Infosys Limited ITC Limited Tata Consultancy Services Limited	4.58% 49.86% 5.88% 4.30% 3.64% 2.83% 1.84% 1.76%
Other Corporate Debt EQUITY HDFC Bank Limited Reliance Industries Limited ICICI Bank Limited Infosys Limited ITC Limited Tata Consultancy Services Limited Axis Bank Limited	4.58% 49.86% 5.88% 4.30% 3.64% 2.83% 1.84% 1.76% 1.65%
Other Corporate Debt EQUITY HDFC Bank Limited Reliance Industries Limited ICICI Bank Limited Infosys Limited ITC Limited Tata Consultancy Services Limited	4.58% 49.86% 5.88% 4.30% 3.64% 2.83% 1.84% 1.76%

Refer annexure for complete portfolio details.

MMI, Deposits, CBLO & Others

Kotak Mahindra Bank Limited

Other Equity



Maturity (in years)	11.24
Yield to Maturity	7.46%
Modified Duration	6.11



Fund Update:

Exposure to equities has slightly decreased to 49.86% from 49.93% and MMI has slightly decreased to 2.12% from 2.33% on a MOM basis. Creator fund continues to be predominantly invested in large cap stocks and maintains a well diversified portfolio with investments made across various sectors.

1.24%

23.76%

2.12%

About The Fund Date of Inception: 12-Aug-04

OBJECTIVE: To maximize wealth by actively managing a diversified equity portfolio.

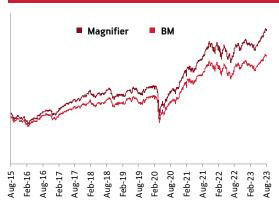
STRATEGY: To invest in high quality equity security to provide long-term capital appreciation with high level of risk. This fund is suitable for those who want to have wealth maximization over long-term period with equity market dynamics.

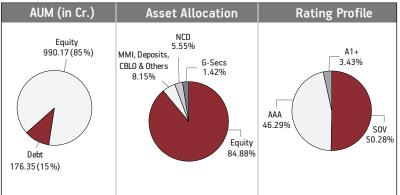
NAV as on 31st August 2023: ₹ 97.8967

BENCHMARK: BSE 100 & Crisil Liquid Fund Index

Asset held as on 31st August 2023: ₹ 1166.52 Cr

FUND MANAGER: Mr. Bhaumik Bhatia (Equity), Ms. Richa Sharma (Debt)

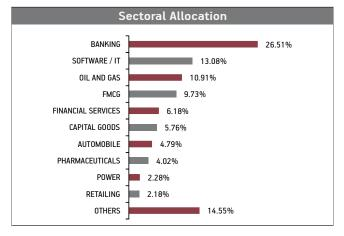




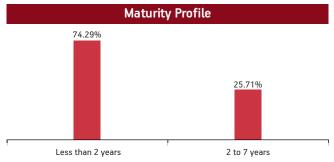
SECURITIES	Holding
GOVERNMENT SECURITIES	1.42%
0% Strips GOI 2061 (MD 22/02/2030) 0% Strips GOI 2061 (MD 22/08/2024) 9.52% State Developement-Andhra Pradesh (MD 18/12/2023) 8.20% GOI Oil Spl Bond 2023 (MD - 10/11/2023) 0% Strips GOI 2061 (MD 22/02/2025)	0.55% 0.41% 0.26% 0.19% 0.01%
CORPORATE DEBT	5.55%
7.00% India Infradebt Ltd NCD (MD 12/11/2025) 5.32% LIC Housing Finance Ltd NCD (MD 30/11/2023) 7.79% LIC Housing Finance Ltd NCD (MD 18/10/2024) 5.78% NTPC Ltd NCD (MD 29/04/2024) 6.75% India Infradebt Ltd NCD (MD 14/06/2027) 9.30% L And T Infra Debt Fund NCD	2.12% 0.94% 0.86% 0.42% 0.42%
Opt:2 (MD 26/06/2024)	0.35%

CURPURATE DEDT	3.55%
7.00% India Infradebt Ltd NCD (MD 12/11/2025)	2.12%
5.32% LIC Housing Finance Ltd NCD (MD 30/11/2023)	0.94%
7.79% LIC Housing Finance Ltd NCD (MD 18/10/2024)	0.86%
5.78% NTPC Ltd NCD (MD 29/04/2024)	0.42%
6.75% India Infradebt Ltd NCD (MD 14/06/2027)	0.42%
9.30% L And T Infra Debt Fund NCD	
Opt:2 (MD 26/06/2024)	0.35%
5.69% Rec Limited NCD (MD 30/09/2023)	0.17%
5.74% Rural Electrification Corpn. Ltd.	
NCD (MD 20/06/2024)	0.17%
7.25% Larsen & Toubro Ltd NCD (MD 06/05/2024)	0.09%
8.49% NTPC Ltd Bonus NCD Part Redemption	
MD (25/03/2025) (FV)	0.03%
EQUITY	84.88%

EQUITY	84.88%
HDFC Bank Limited	9.39%
Reliance Industries Limited	7.57%
ICICI Bank Limited	6.37%
Infosys Limited	5.27%
Tata Consultancy Services Limited	3.24%
ITC Limited	3.19%
Hindustan Unilever Limited	2.70%
Larsen And Toubro Limited	2.65%
Axis Bank Limited	2.43%
Kotak Mahindra Bank Limited	2.06%
Other Equity	40.01%
MMI, Deposits, CBLO & Others	8.15%



Maturity (in years)	1.05
Yield to Maturity	7.11%
Modified Duration	0.88



Fund Update:

Exposure to equities has slightly increased to 84.88% from 84.63% and MMI has increased to 8.15% from 7.52% on a MOM basis.

Magnifier fund continues to be predominantly invested in large cap stocks and maintains a well diversified portfolio with investments made across various sectors.

Modified Duration of the Fund is 0.88.

Refer annexure for complete portfolio details.

About The Fund Date of Inception: 12-Jun-07

OBJECTIVE: To provide long term capital appreciation by actively managing a well-diversified equity portfolio of fundamentally strong blue chip companies. Further, the fund seeks to provide a cushion against the sudden volatility in the equities through some investments in short term money market instruments.

STRATEGY: To build and actively manage a well-diversified equity portfolio of value and growth driven stocks by following a research focused investment approach. While appreciating the high risk associated with equities, the fund would attempt to maximize the risk-return pay off for the long-term advantage of the policyholders. The fund will also explore the option of having exposure to quality mid cap stocks. The non-equity portion of the fund will be invested in good rated (P1/A1 & above) money market instruments and fixed deposits. The fund will also maintain a reasonable level of liquidity.

NAV as on 31st August 2023: ₹ 52.4265

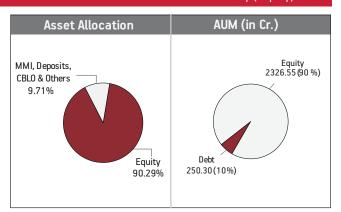
BENCHMARK: BSE 100 & Crisil Liquid Fund Index

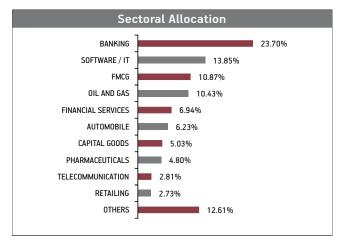
Asset held as on 31st August 2023: ₹ 2576.85 Cr

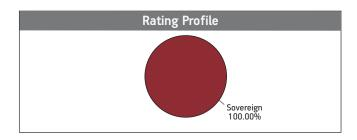


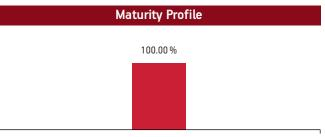


SECURITIES	Holding
EQUITY	90.29%
HDFC Bank Limited	9.34%
Reliance Industries Limited	8.34%
ICICI Bank Limited	5.89%
Infosys Limited	5.50%
Tata Consultancy Services Limited	3.52%
Larsen And Toubro Limited	3.33%
ITC Limited	3.30%
Hindustan Unilever Limited	2.97%
Bharti Airtel Limited	2.15%
Kotak Mahindra Bank Limited	2.05%
Other Equity	43.91%
MMI, Deposits, CBLO & Others	9.71%









Less than 2 years

Fund Update:

Exposure to equities has increased to 90.29% from 89.80% and MMI has decreased to 9.71% from 10.20% on a M0M basis.

Maximiser fund is predominantly invested in large cap stocks and maintains a well diversified portfolio with investments made across various sectors.

Refer annexure for complete portfolio details.

About The Fund Date of Inception: 01-Jan-14

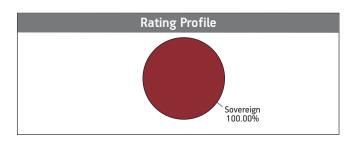
OBJECTIVE: To provide long term capital appreciation by actively managing a well-diversified equity portfolio of fundamentally strong bluechip companies. Further, the fund seeks to provide a cushion against the sudden volatility in the equities through some investments in short-term money market instruments.

STRATEGY: To build and actively manage a well-diversified equity portfolio of value and growth driven stocks by following a research focused investment approach. While appreciating the high risk associated with equities, the fund would attempt to maximise the risk-return pay off for the long-term advantage of the policyholders. The fund will also explore the option of having exposure to quality mid-cap stocks. The non-equity portion of the fund will be invested in good rated (P1/A1 & above) money market instruments and fixed deposits. The fund will also maintain a reasonable level of liquidity.

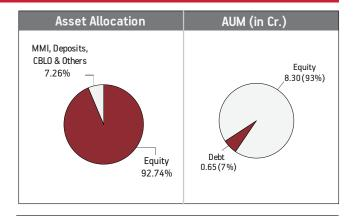
NAV as on 31st August 2023: ₹ 31.3372

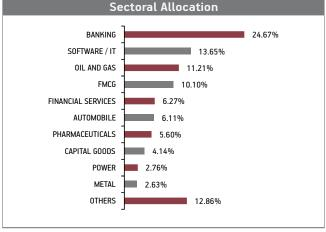
Asset held as on 31st August 2023: ₹ 8.95 Cr

SECURITIES	Holding
EQUITY	92.74%
HDFC Bank Limited	9.49%
Reliance Industries Limited	8.58%
ICICI Bank Limited	6.52%
Infosys Limited	5.63%
Tata Consultancy Services Limited	3.71%
ITC Limited	3.43%
Larsen And Toubro Limited	3.40%
Hindustan Unilever Limited	3.01%
Bharti Airtel Limited	2.31%
Axis Bank Limited	2.17%
Other Equity	44.51%
MMI, Deposits, CBLO & Others	7.26%



FUND MANAGER: Mr. Sameer Mistry (Equity)







Fund Update:

Exposure to equities has slightly increased to 92.74% from 92.41% and MMI has slightly decreased to 7.26% from 7.59% on a MOM basis.

Maximiser Guaranteed fund is predominantly invested in large cap stocks and maintains a well diversified portfolio with investments made across various sectors.

About The Fund Date of Inception: 06-Jul-09

OBJECTIVE: To generate long-term capital appreciation for policy holders by making investments in fundamentally strong and liquid large cap companies.

STRATEGY: To build and actively manage an equity portfolio of 20 fundamentally strong large cap stocks in terms of market capitalization by following an in-depth research-focused investment approach. The fund will attempt to adequately diversify across sectors. The fund will invest in companies having financial strength, robust, efficient & visionary management, enjoying competitive advantage along with good growth prospects & adequate market liquidity. The fund will adopt a disciplined yet flexible long-term approach towards investing with a focus on generating long-term capital appreciation. The non-equity portion of the fund will be invested in high rated money market instruments and fixed deposits. The fund will also maintain reasonable level of liquidity.

NAV as on 31st August 2023: ₹ 51.8998

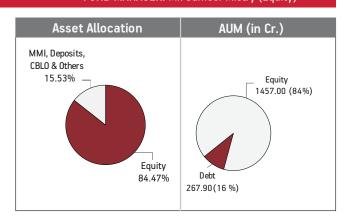
BENCHMARK: BSE Sensex & Crisil Liquid Fund Index

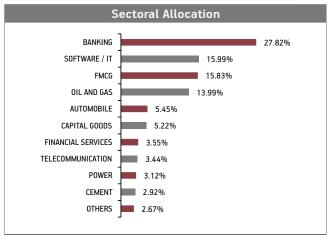
Asset held as on 31st August 2023: ₹ 1724.90 Cr

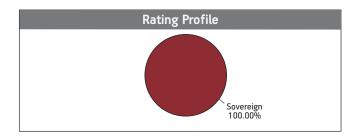
FUND MANAGER: Mr. Sameer Mistry (Equity)



SECURITIES	Holding
EQUITY	84.47%
HDFC Bank Limited	9.39%
Reliance Industries Limited	9.34%
Infosys Limited	8.57%
ICICI Bank Limited	7.02%
Hindustan Unilever Limited	5.75%
Tata Consultancy Services Limited	4.94%
ITC Limited	4.65%
Larsen And Toubro Limited	4.41%
SBI Life Insurance Company Limited	3.00%
Nestle India Limited	2.96%
Other Equity	24.43%
MMI, Deposits, CBLO & Others	15.53%









Fund Update:

Exposure to equities has slightly increased to 84.47% from 84.20% and MMI has slightly decreased to 15.53% from 15.80% on a MOM basis.

Super 20 fund is predominantly invested in large cap stocks and maintains a concentrated portfolio.

About The Fund Date of Inception: 30-Oct-07

OBJECTIVE: To provide long-term wealth maximization by actively managing a well-diversified equity portfolio, predominantly comprising of companies whose market capitalisation is close to Rs. 1000 crores and above.

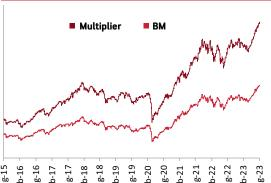
STRATEGY: To build and actively manage a well-diversified equity portfolio of value and growth driven stocks by following a research driven investment approach. The investments would be predominantly made in mid-cap stocks, with an option to invest 30% in large-cap stocks as well. While appreciating the high risk associated with equities, the fund would attempt to maximize the risk-return pay-off for the long-term advantage of the policyholders. The fund will also maintain reasonable level of liquidity.

NAV as on 31st August 2023: ₹ 70.0777

BENCHMARK: Nifty Midcap 100 & Crisil Liquid Fund Index

FUND MANAGER: Mr. Bhaumik Bhatia (Equity)

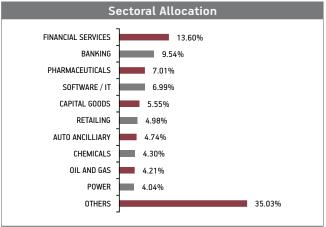
Asset held as on 31st August 2023: ₹ 3524.53 Cr

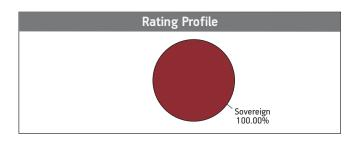


				•	Mu	ltip	lier		- E	ВМ	Au	للجميم	₩₩	W^	ሳ _ሚ	/
V	~^\q_*	م سر	م ممها	مهمیم درس	~ ~	M	~~	M.	7	بهم سر	1 1 1 1 1 1 1 1 1 1 1 1 1 1 1 1 1 1 1	للمسو	wy	hy/*	·/rw/	1
Aug-15	Feb-16 -	Aug-16	Feb-17 -	Aug-17	Feb-18	Aug-18 -	Feb-19 -	Aug-19	Feb-20	Aug-20	Feb-21 -	Aug-21 -	Feb-22 -	Aug-22	Feb-23	Aug-23

Asset Allocation	AUM (in Cr.)
MMI, Deposits, CBL0 & Others 3.45% Equity 96.55%	Equity 3403.03 (97%) Debt 121.51 (3%)

SECURITIES	Holding
EQUITY	96.55%
Rural Electrification Corporation Limited	3.15%
Shriram Transport Finance Company Limited	2.71%
Trent Ltd	2.67%
Hindustan Unilever Limited	2.30%
HDFC Bank Limited	2.20%
Pvr Limited	2.03%
Max Healthcare Institute Limited	2.02%
Blue Dart Express Ltd	1.93%
Nazara Technologies Ltd	1.89%
Fedral Bank Limited	1.82%
Other Equity	73.82%
MMI, Deposits, CBLO & Others	3.45%







Fund Update:

Exposure to equities has increased to 96.55% from 94.33% and MMI has decreased to 3.45% from 5.37% on MOM basis.

Multiplier fund is predominantly invested in high quality mid cap stocks and maintains a well diversified portfolio with investments made across various sectors.

Refer annexure for complete portfolio details.

About The Fund Date of Inception: 09-Mar-12

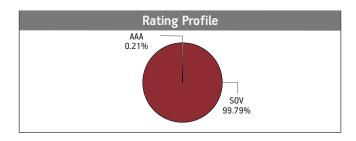
OBJECTIVE: To provide long-term wealth creation by actively managing portfolio through investment in selective businesses. Fund will not invest in businesses that provide goods or services in gambling, lottery /contests, animal produce, liquor, tobacco, entertainment like films or hotels, banks and financial institutions.

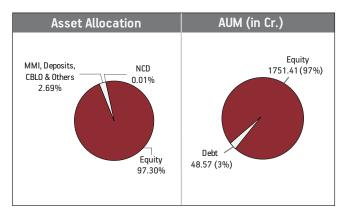
STRATEGY: To build and actively manage a well-diversified equity portfolio of value and growth driven fundamentally strong companies by following a research-focused investment approach. Equity investments in companies will be made in strict compliance with the objective of the fund. The fund will not invest in banks and financial institutions and companies whose interest income exceeds 3% of total revenues. Investment in leveraged-firms is restrained on the provision that heavily indebted companies ought to serve a considerable amount of their revenue in interest payments.

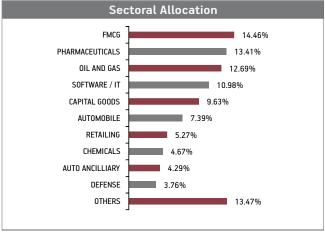
NAV as on 31st August 2023: ₹ 56.4668

Asset held as on 31st August 2023: ₹ 1799.99 Cr FUND MANAGER: Mr. Sameer Mistry (Equity), Mr. Shivraj Gupta (Co-Fund Manager)

SECURITIES	Holding
Corporate Debt	0.01%
5.50% Britannia Bonus NCD (MD 03/06/2024)	0.01%
EQUITY	97.30%
Reliance Industries Limited Hindustan Unilever Limited Infosys Limited Nestle India Limited Gail (India) Limited Sun Pharmaceuticals Industries Limited Maruti Suzuki India Limited Ultratech Cement Limited Biocon Limited Larsen And Toubro Limited Other Equity	8.15% 7.64% 7.59% 6.42% 4.20% 4.07% 3.63% 3.61% 3.59% 44.81%
MMI, Deposits, CBLO & Others	2.69%









Fund Update:

Exposure to equities has increased to 97.30% from 94.61% and MMI has decreased to 2.69% from 5.38% on a MOM basis.

Pure Equity fund maintains a diversified portfolio across various sectors excluding Media, Financial and Liquor sector.

About The Fund Date of Inception: 09-Mar-12

OBJECTIVE: To provide long-term wealth maximization by managing a well-diversified equity portfolio predominantly comprising of deep value stocks with strong price and earnings momentum.

STRATEGY: To build and manage a well-diversified equity portfolio of value and momentum driven stocks by following a prudent mix of qualitative and quantitative investment factors. This strategy has outperformed the broader market indices over long-term. The fund would seek to identify companies, which have attractive business fundamentals, competent management and prospects of robust future growth and are yet available at a discount to their intrinsic value and display good momentum. The fund will also maintain reasonable levels of liquidity.

NAV as on 31st August 2023: ₹ 36.3147

BENCHMARK: BSE 100 & Crisil Liquid Fund Index

Asset held as on 31st August 2023: ₹ 622.31 Cr

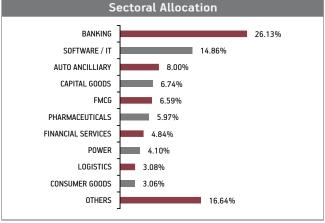


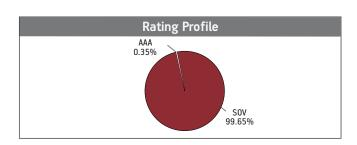


				Val	ue 8	k Mo	mei	ntun	1 =	ВМ						
کرکر	***		V/	more de la company	~~ ~~	\	**	~~	المحم	pr	A PARTIE		***	₩,	^~ _~	
Aug-15	Feb-16 -	Aug-16	Feb-17 -	Aug-17 -	Feb-18	Aug-18 -	Feb-19 -	Aug-19 -	Feb-20 -	Aug-20 -	Feb-21 -	Aug-21 -	Feb-22 -	Aug-22 -	Feb-23 -	Aug-23

Asset Allocation	AUM (in Cr.)
MMI, Deposits, CBL0 & Others 2.07% NCD 0.01% Equity 97.93%	Equity 609.40 (98%) Debt 12.91 (2%)

SECURITIES	Holding
Corporate Debt	0.01%
5.50% Britannia Bonus NCD (MD 03/06/2024)	0.01%
EQUITY	97.93%
HDFC Bank Limited ICICI Bank Limited Infosys Limited ITC Limited Tata Consultancy Services Limited Bank Of Maharashtra Supriya Lifescience Limited Bajaj Electricals Limited	9.14% 7.91% 6.20% 3.57% 3.43% 3.27% 3.09% 2.99%
State Bank Of India Hindustan Unilever Limited Other Equity	2.91% 2.88% 52.53%
MMI Denosite CRI O & Others	2 070/







Fund Update:

Exposure to equities has slightly increased to 97.93% from 97.65% and MMI has slightly decreased to 2.07% from 2.35% on a MOM basis.

Value & Momentum fund is predominantly invested in quality midcap stocks complying with value criteria.

About The Fund Date of Inception: 24-Sep-15

OBJECTIVE: To provide capital appreciation by investing in a portfolio of equity shares that form part of a capped nifty Index.

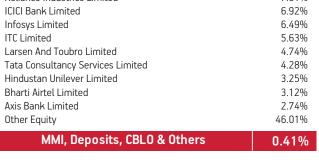
STRATEGY: To invest in all the equity shares that form part of the Capped Nifty in the same proportion as the Capped Nifty. The Capped Nifty Index will have all 50 companies that form part of Nifty index and will be rebalanced on a quarterly basis. The index composition will change with every change in the price of Nifty constituents. Rebalancing to meet the capping requirements will be done on a quarterly basis.

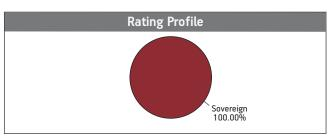
NAV as on 31st August 2023: ₹ 24.4220

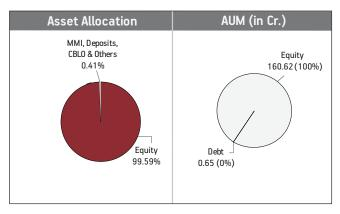
Asset held as on 31st August 2023: ₹ 161.27 Cr

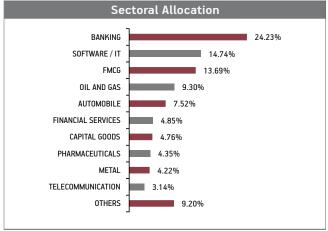
FUN	D MAN	AGER: N	vir. Bha	iumik E	3hatia (Equity)

SECURITIES	Holding
EQUITY	99.59%
HDFC Bank Limited	8.60%
Reliance Industries Limited	7.81%
ICICI Bank Limited	6.92%
Infosys Limited	6.49%
ITC Limited	5.63%
Larsen And Toubro Limited	4.74%
Tata Consultancy Services Limited	4.28%
Hindustan Unilever Limited	3.25%
Bharti Airtel Limited	3.12%
Axis Bank Limited	2.74%
Other Equity	46.01%
MMI, Deposits, CBLO & Others	0.41%









Fund Update:

Exposure to equities has slightly increased to 99.59% from 99.43% and MMI has slightly decreased to 0.41% from 0.57% on a MOM basis.

Capped Nifty Index fund continues to be invested in all equity shares forming part of the nifty index.

About The Fund _____ Date of Inception: 24-Sep-15

OBJECTIVE: To provide capital appreciation by investing in a suitable mix of cash, debt and equities. The investment strategy will involve a flexible policy for allocating assets among equities, bonds and cash.

STRATEGY: To appropriately allocate money between equity, debt and money market instruments, to take advantage of the movement of asset prices resulting from changing financial and economic conditions.

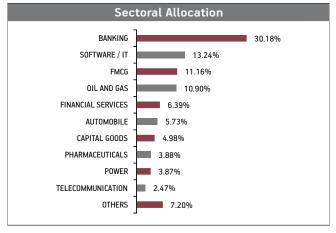
NAV as on 31st August 2023: ₹ 22.4492

Asset held as on 31st August 2023: ₹ 247.22 Cr

FUND MANAGER: Mr. Sameer Mistry (Equity), Ms. Richa Sharma (Debt)

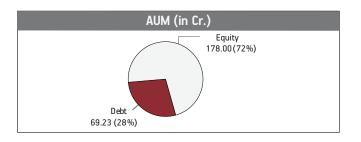
SECURITIES	Holding
GOVERNMENT SECURITIES	24.44%
7.18% GOI 2037 (MD 24/07/2037)	6.04%
7.30% GOI 2053 (MD 19/06/2053)	3.22%
6.99% GOI 2051 (MD 15/12/2051)	3.12%
0% Strips GOI 2061(MD 22/08/2029)	1.61%
0% Strips GOI 2040(MD 02/01/2028)	1.61%
0% Strips GOI 2040(MD 02/07/2028)	1.55%
0% Strips GOI 2040(MD 02/01/2029)	1.50%
0% Strips GOI 2061(MD 22/02/2030)	1.30%
7.54% GOI 2036 (MD 23/05/2036)	1.12%
0% Strips GOI 2033(MD 10/05/2029)	1.12%
Other Government Securities	2.25%
CORPORATE DEBT	2.74%
Tata Ind Ltd. Zero Coupon (6.69% Xirr) NCD	
(MD 16/01/2026)	1.41%
8.40% Power Grid Corporation NCD (MD 27/05/2030) [L] 8.40% Nuclear Power Corp Of India Ltd (B)	0.50%
(MD 28/11/2026) Se	0.41%
8.32% Power Grid Corporation Of India Ltd	
NCD (MD 23/12/2030	0.21%
8.49% NTPC Ltd Bonus NCD Part Redemption MD (25/03/2025) (FV)	0.21%
EQUITY	72.00%
HDFC Bank Limited	8.73%
Reliance Industries Limited	6.82%
ICICI Bank Limited	6.75%
Infosys Limited	4.52%
ITC Limited	3.10%
Larsen And Toubro Limited	2.93%

Asset Allocation	Rating Profile
MMI, Deposits, NCD CBL0 & Others 2.74% 0.82% G-Secs 24.44% Equity 72.00%	AAA 9.92% SOV 90.08%



Maturity (in years)	12.69
Yield to Maturity	7.37%
Modified Duration	7.15

Maturity Profile



2.52% Less than 2 years 2 to 7 years 7 years & above

Fund Update:

Exposure to equities has slightly increased to 72.00% from 71.97% and MMI has decreased to 0.82% from 1.58% on a MOM basis.

Asset Allocation fund continues to be predominantly invested in large cap stocks and highest rated fixed income instruments.

Refer annexure for complete portfolio details.

Tata Consultancy Services Limited

MMI, Deposits, CBLO & Others

Hindustan Unilever Limited Kotak Mahindra Bank Limited

Axis Bank Limited

Other Equity

2.58% 2.42%

2.35%

2.08% 29.71%

0.82%

About The Fund Date of Inception: 15-Feb-19

OBJECTIVE: To provide capital appreciation by investing in equity and equity related instruments of multi-national companies.

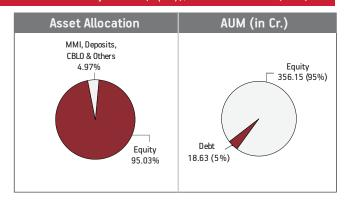
STRATEGY: The fund will predominantly invest in companies where FII / FDI and MNC parent combined holding is more than 50%. This theme has outperformed the broader market indices over long-term. The companies chosen are likely to have above average growth, enjoy distinct competitive advantages, and have superior financial strengths. The fund will also invest in high quality money market instruments and maintain adequate liquidity.

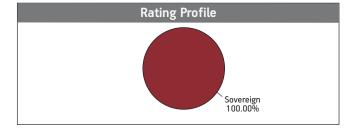
NAV as on 31st August 2023: ₹ 15.0744

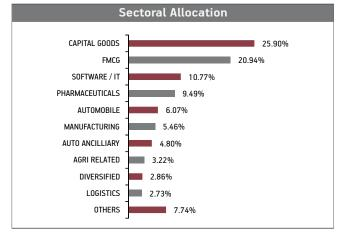
Asset held as on 31st August 2023: ₹ 374.77 Cr

FUND MANAGER: Mr. Sujit Lodha (Equity), Ms. Richa Sharma (Debt)

SECURITIES	Holding
EQUITY	95.03%
Nestle India Limited	8.37%
Hindustan Unilever Limited	7.74%
Maruti Suzuki India Limited	5.77%
Oracle Financial Services Software Limited	5.68%
Gmm Pfaudler Limited	4.72%
Mphasis Limited	4.55%
Glaxosmithkline Pharmaceuticals Limited	4.53%
Abbott India Ltd	4.49%
Honeywell Automation India Ltd	4.48%
Epl Limited	3.69%
Other Equity	41.01%
MMI, Deposits, CBLO & Others	4.97%









Fund Update:

Exposure to equities has slightly decreased to 95.03% from 95.44% and MMI has slightly increased to 4.97% from 4.56% on a MOM basis.


MNC Fund predominantly invests in companies where FII/FDI and MNC parent combined holding is above 50%.


About The Fund Date of Inception: 15-Feb-10

OBJECTIVE: To optimise the participation in an actively managed well-diversified equity portfolio of fundamentally strong blue chip companies while using debt instruments and derivatives to lock-in capital appreciations. The use of derivatives will be for hedging purposes only and as approved by the IRDA.

STRATEGY: To dynamically manage the allocation between equities and fixed income instruments, while using derivatives when necessary and for hedging purposes only. The equity investment strategy will revolve around building and actively managing a well-diversified equity portfolio of value & growth driven fundamentally strong blue chip companies by following a research-focused investment approach. On the fixed income side, investments will be made in government securities, high rated corporate bonds and money market instruments.

NAV as on 31st August 2023: ₹ 22.6204 Asset held as on 31st August 2023: ₹ 0.03 Cr FUND SECURITIES Holding MMI, Deposits, CBL0 & Others 100.00%







Fund Update:

Exposure to MMI has remains constant to 100.00% on a M0M basis.

Platinum Premier fund continues to be predominantly invested in large cap stocks and highest rated fixed income instruments.

About The Fund

Date of Inception: 20-Sep-10

OBJECTIVE: To optimize the participation in an actively managed well-diversified equity portfolio of fundamentally strong blue chip companies while using debt instruments and derivatives to lock-in capital appreciations. The use of derivatives will be for hedgingpurposes only and as approved by the IRDA.

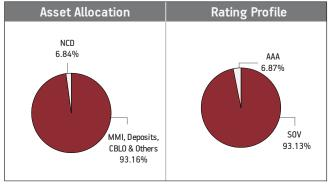
STRATEGY: To dynamically manage the allocation between equities and fixed income instruments, while using derivatives when necessary and for hedging purposes only. The equity investment strategy will revolve around building and actively managing awell-diversified equity portfolio of value & growth driven fundamentally strong blue-chipcompanies by following a research-focused investment approach. On the fixed income side, investments will be made in government securities, high rated corporate bonds and money market instruments.

93.16%

NAV as on 31st August 2023: ₹ 20.5824


Asset held as on 31st August 2023: ₹ 5.79 Cr	FUND M
SECURITIES	Holding
CORPORATE DEBT	6.84%
8.49% NTPC Ltd Bonus NCD Part Redemption MD (25/03/2025) (FV)	6.84%

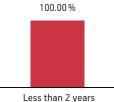
MMI, Deposits, CBLO & Others



MANAGER: Mr. Sameer Mistry (Equity), Ms. Richa Sharma (Debt)

Maturity (in years)	0.11
Yield to Maturity	6.71%
Modified Duration	0.09
Maturity Profile	





Fund Update:

Exposure to NCD has increased to 6.84% from 4.22%, MMI has decreased to 93.16% from 95.78% on a MOM basis.

Platinum advantage fund continues to be predominantly invested in large cap stocks and highest rated fixed income instruments.

About The Fund Date of Inception: 22-Feb-11

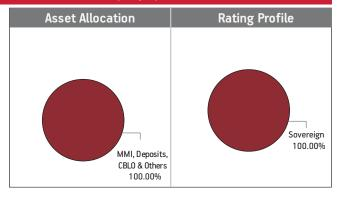
OBJECTIVE: To optimise the participation in an actively managed well-diversified equity portfolio of fundamentally strong blue chip companies while using debt instruments and derivatives to lock-in capital appreciations. The use of derivatives will be for hedging purposes only and as approved by the IPDA

STRATEGY: To dynamically manage the allocation between equities and fixed income instruments, while using derivatives when necessary and for hedging purposes only. The equity investment strategy will revolve around building and actively managing a well-diversified equity portfolio of value & growth driven fundamentally strong blue-chip companies by following a research-focused investment approach. On the fixed income side, investments will be made in government securities, high rated corporate bonds and money market instruments.


NAV as on 31st August 2023: ₹ 23.2096

Asset held as on 31st August 2023: ₹ 0.06 Cr FUND MANAGER: Mr. Sameer Mistry (Equity), Ms. Richa Sharma (Debt)

SECURITIES	Holding
MMI, Deposits, CBLO & Others	100.00%



Yield to Maturity 6.63%





Fund Update:

Exposure to MMI has remains constant to 100.00% on a MOM basis.

For esight single pay fund continues to be predominantly invested in large cap stocks and highest rated fixed income instruments.

About The Fund

Date of Inception: 22-Feb-11

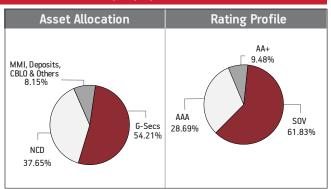
OBJECTIVE: To optimise the participation in an actively managed well-diversified equity portfolio of fundamentally strong blue chip companies while using debt instruments and derivatives to lock-in capital appreciations. The use of derivatives will be for hedging purposes only and as approved by the

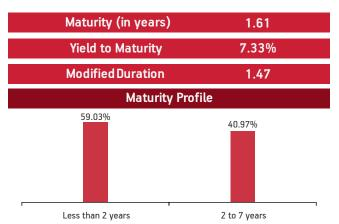
STRATEGY: To dynamically manage the allocation between equities and fixed income instruments, while using derivatives when necessary and for hedging purposes only. The equity investment strategy will revolve around building and actively managing a well-diversified equity portfolio of value & growth driven fundamentally strong blue-chip companies by following a research-focused investment approach. On the fixed income side, investments will be made in government securities, high rated corporate bonds and money market instruments.

NAV as on 31st August 2023: ₹ 20.4503

MANAGER: Mr. Sameer Mistry (Equity), Ms. Richa Sharma (Debt)

Asset held as on 31st August 2023: ₹ 79.87 Cr	FUND N
SECURITIES	Holding
GOVERNMENT SECURITIES	54.21%
0% Strips GOI 2051(MD 15/12/2025)	17.15%
0% Strips GOI 2051(MD 15/06/2026)	10.79%
0% Strips GOI 2036(MD 07/06/2024)	8.90%
0% Strips GOI 2051(MD 15/06/2025)	6.18%
0% Strips GOI 2040(MD 02/07/2025)	5.94%
0% Strips GOI 2041 (MD 12/06/2024)	5.24%
CORPORATE DEBT	37.65%
7.38% Cholamandalam Invt And Fin Co Ltd NCD	
(MD 31/07/2024)	9.35%
9.24% LIC Housing Finance Ltd NCD (MD 30/09/2024)	7.64%
5.45% NTPC Ltd NCD (MD 15/10/2025)	7.21%
9.18% Nuclear Power Corporation Of India Limited (A)	
(MD 23)	5.12%
Tata Ind Ltd. Zero Coupon (6.69% Xirr) NCD	
(MD 16/01/2026)	2.91%
7.00% India Infradebt Ltd NCD (MD 12/11/2025)	2.35%
7.33% LIC Housing Finance Ltd NCD (MD 12/02/2025)	1.25%
8.49% L And T Infra Debt Fund Ltd NCD (MD 28/01/2025)	0.95%
8.49% NTPC Ltd Bonus NCD Part Redemption	
MD (25/03/2025) (FV)	0.88%
MMI, Deposits, CBLO & Others	8.15%

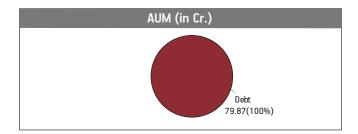




Fund Update:

Exposure to G-secs has increased to 54.21% from 52.37% and MMI has slightly decreased to 8.15% from 8.88% on a MOM basis.

Foresight 5 pay fund continues to be predominantly invested in large cap stocks and highest rated fixed income instruments.



About The Fund Date of Inception: 16-Dec-09


OBJECTIVE: To optimize the participation in an actively managed well-diversified equity portfolio of fundamentally strong blue chip companies which using debt instruments and derivatives to ensure capital protection after five years. The use of derivatives will be for hedging purposes only and as approved by the IRDA.

STRATEGY: To dynamically manage the allocation between equities and fixed income instruments, while using derivatives when necessary and for hedging purposes only. The equity investment strategy will revolve around building and actively managing a well-diversified equity portfolio of value & growth driven fundamentally strong blue-chip companies by following a research-focused investment approach. On the fixed income side, investments will be made in government securities, high rated corporate bonds and money market instruments.

NAV as on 31st August 2023: ₹ 20.7342

Asset held as on 31st August 2023: ₹ 0.00 Cr	FUND MANAGER: Mr. Sameer Mistry (Equity), Ms. Richa Sharma (Debt)

SECURITIES	Holding
MMI, Deposits, CBLO & Others	100.00%



Fund Update:

Exposure to MMI has remains constant to 100.00% on a M0M basis. Titanium I fund continues to be predominantly invested in large cap stocks and highest rated fixed income instruments.

About The Fund Date of Inception: 12-Mar-03

OBJECTIVE: The objective of this Investment Fund Option is to generate consistent returns through active management of fixed income portfolio and focus on creating long-term equity portfolio, which will enhance yield of composite portfolio with minimum risk.

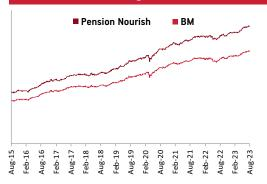
STRATEGY: To invest in fixed income securities with marginal exposure to equity up to 10% at low level of risk. This product is suitable for those who want to preserve their capital and earn steady return on investment through higher exposure to debt securities.

NAV as on 31st August 2023: ₹ 49.7726

BENCHMARK: BSE 100, Crisil Composite Bond Fund Index & Crisil Liquid Fund Index

Asset held as on 31st August 2023: ₹ 7.04 Cr

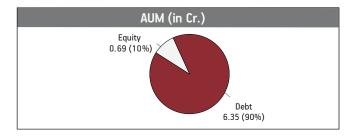
FUND MANAGER: Mr. Bhaumik Bhatia (Equity), Ms. Richa Sharma (Debt)

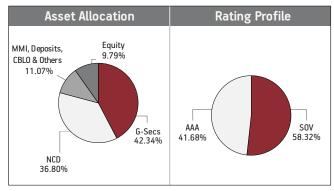


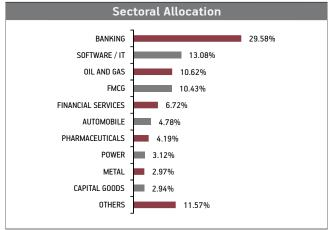
SECURITIES	Holding
GOVERNMENT SECURITIES	42.34%
7.26% GOI 2032 (MD 22/08/2032) 6.99% GOI 2051 (MD 15/12/2051) 6.54% GOI 2032 (MD 17/01/2032) 7.54% GOI 2036 (MD 23/05/2036) 8.30% GOI 2040 (MD 02/07/2040) 7.40% GOI 2062 (MD 19/09/2062) 7.30% GOI 2053 (MD 19/06/2053)	12.85% 10.97% 8.18% 4.37% 3.13% 1.44% 1.41%

CORPORATE DEBT	36.80%
5.75% Sundaram Finance Ltd. NCD (MD 07/05/2024)	9.82%
7.13% LIC Housing Finance Ltd NCD (MD 28/11/2031)	9.67%
8.22% NABARD GOI NCD Pmayg-Pb-2 (MD 13/12/2028)	4.40%
8.30% IRFC NCD (MD 25/03/2029)	4.39%
7.68% Power Finance Corporation Ltd	
(MD 15/07/2030) Sr 201	2.85%
10.70% IRFC NCD (MD 11/09/2023)	2.84%
7.44% Power Finance Corpn. Ltd. NCD (MD 11/06/2027)	2.82%
8.49% NTPC Ltd Bonus NCD Part Redemption	
MD (25/03/2025) (FV)	0.01%

EQUITY	9.79%
HDFC Bank Limited	1.25%
Reliance Industries Limited	0.87%
ICICI Bank Limited	0.79%
Infosys Limited	0.63%
Tata Consultancy Services Limited	0.39%
ITC Limited	0.37%
Axis Bank Limited	0.29%
Larsen And Toubro Limited	0.29%
Kotak Mahindra Bank Limited	0.25%
Hindustan Unilever Limited	0.22%
Other Equity	4.43%
MMI. Deposits. CBLO & Others	11 07%







Maturity (in years)	9.80
Yield to Maturity	7.39%
Modified Duration	5.47



Fund Update:

Exposure to equities has slightly decreased to 9.79% from 9.96% and MMI has increased to 11.07% from 6.71% on a M0M basis.

Pension nourish fund continues to be predominantly invested in highest rated fixed income instruments.

About The Fund Date of Inception: 18-Mar-03

OBJECTIVE: This Investment Fund Option helps you grow your capital through enhanced returns over a medium to long term period through investments in equity and debt instruments, thereby providing a good balance between risk and return. This Investment Fund Option is suitable for those who want to earn a higher return on investment through balanced exposure to equity and debt securities.

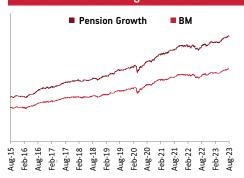
STRATEGY: To earn capital appreciation by maintaining diversified equity portfolio and seek to earn regular return on the fixed income portfolio by active management resulting in wealth creation for policyholders.

NAV as on 31st August 2023: ₹ 67.5467

BENCHMARK: BSE 100, Crisil Composite Bond Fund Index & Crisil Liquid Fund Index

Asset held as on 31st August 2023: ₹ 20.49 Cr

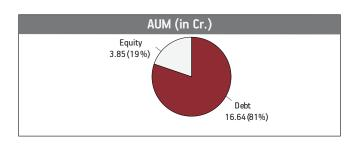
FUND MANAGER: Mr. Bhaumik Bhatia (Equity), Ms. Richa Sharma (Debt)

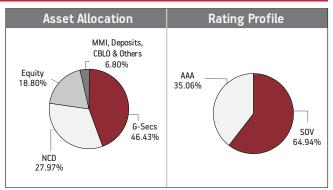


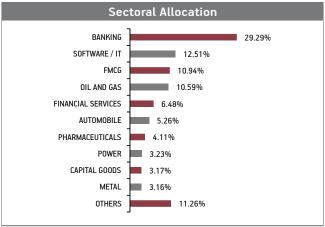
SECURITIES	Holding
GOVERNMENT SECURITIES	46.43%
7.18% State Developement Loan-Maharashtra2022 (MD 28/06/2029) 7.59% GOI 2029 (MD 20/03/2029) 7.54% GOI 2036 (MD 23/05/2036) 6.99% GOI 2051 (MD 15/12/2051) 7.26% GOI 2032 (MD 22/08/2032) 7.40% GOI 2032 (MD 19/09/2062) 7.30% GOI 2053 (MD 19/06/2053) 8.17% GOI 2044 (MD 01/12/2044) 6.01% GOI 2028 (MD 25/03/2028)	12.07% 8.69% 7.00% 6.59% 4.90% 2.46% 2.43% 1.33% 0.96%

CORPORATE DEBT	27.97%
8.375% Exim Bank MD 24/07/2025 (Sr. S 02-2025)	8.40%
8.025% LIC Housing Finance Ltd NCD (MD 23/03/2033)	6.01%
5.27% NABARD NCD Sr 22B (MD 23/07/2024)	4.79%
8.00% HDFC Bank. NCD Aa-009 MD (27/07/2032)(HDFC)	4.00%
8.70% Power Finance Corporation Ltd.	
NCD (MD 14/05/2025)	1.98%
8.51% NABARD NCD (MD 19/12/2033) Series Ltif 3C	1.55%
9.70% L And T Infra Debt Fund Ltd NCD	
(MD 10/06/2024) Option	1.24%

EQUITY	18.80%
HDFC Bank Limited	2.44%
Reliance Industries Limited	1.66%
ICICI Bank Limited	1.40%
Infosys Limited	1.07%
Tata Consultancy Services Limited	0.73%
ITC Limited	0.73%
Axis Bank Limited	0.60%
Larsen And Toubro Limited	0.60%
Hindustan Unilever Limited	0.50%
Kotak Mahindra Bank Limited	0.50%
Other Equity	8.57%
MMI. Deposits. CBLO & Others	6.80%







Maturity (in years)	9.70
Yield to Maturity	7.42%
Modified Duration	5.38



Fund Update:

Exposure to equities has decreased to 18.80% from 19.02% and MMI has decreased to 6.80% from 7.00% on a MOM basis.

Pension growth fund continues to be predominantly invested in highest rated fixed income instruments.

Refer annexure for complete portfolio details.

About The Fund Date of Inception: 12-Mar-03

OBJECTIVE: This Investment Fund Option helps build your capital and generate better returns at moderate level of risk, over a medium or long-term period through a proper balance of investment in equity and debt.

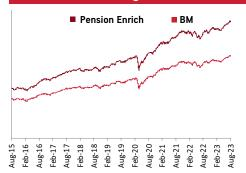
STRATEGY: To generate better return with moderate level of risk through active management of fixed income portfolio and focus on creating a long-term equity portfolio, which will enhance yield of the composite portfolio with low level of risk.

NAV as on 31st August 2023: ₹ 82.6861

BENCHMARK: BSE 100, Crisil Composite Bond Fund Index & Crisil Liquid Fund Index

Asset held as on 31st August 2023: ₹ 113.96 Cr

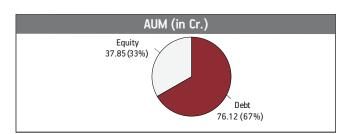
FUND MANAGER: Mr. Bhaumik Bhatia (Equity), Ms. Richa Sharma (Debt)



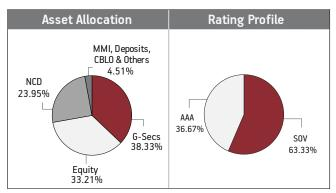
SECURITIES	Holding
GOVERNMENT SECURITIES	38.33%
7.26% GOI 2032 (MD 22/08/2032)	9.96%
7.54% GOI 2036 (MD 23/05/2036)	6.29%
6.54% GOI 2032 (MD 17/01/2032)	5.90%
7.40% GOI 2062 (MD 19/09/2062)	4.43%
8.28% GOI 2027 (MD 21/09/2027)	3.64%
6.99% GOI 2051 (MD 15/12/2051)	2.71%
8.60% GOI 2028 (MD 02/06/2028)	1.85%
9.15% GOI 2024 (MD 14/11/2024)	1.79%
7.30% GOI 2053 (MD 19/06/2053)	1.75%

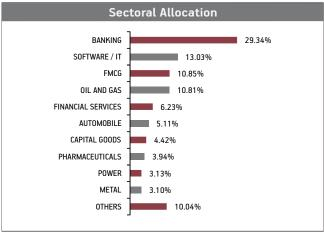
CORPORATE DEBT	23.95%
9.25% Power Grid Corporation Ltd NCD (MD 09/03/2027) 8.12% Export Import Bank Of India NCD (MD 25/04/2031)	9.19%
Sr-T02	4.33%
5.27% NABARD NCD Sr 22B (MD 23/07/2024)	3.44%
8.51% NABARD NCD (MD 19/12/2033) Series Ltif 3C	1.86%
8.05% NTPC Ltd NCD (MD 05/05/2026)-Series 60	1.77%
8.55% HDFC Bank NCD (MD 27/03/2029)(HDFC)	0.91%
8.49% L And T Infra Debt Fund Ltd NCD (MD 28/01/2025)	0.89%
8.02% BPCL Ltd NCD (MD 11/03/2024)	0.88%
9.70% L And T Infra Debt Fund Ltd NCD (MD 10/06/2024) Opt	ion 0.67%

EQUITY	33.21%
HDFC Bank Limited	4.20%
Reliance Industries Limited	3.03%
ICICI Bank Limited	2.58%
Infosys Limited	2.00%
Tata Consultancy Services Limited	1.36%
ITC Limited	1.30%
Axis Bank Limited	1.10%
Larsen And Toubro Limited	1.04%
Kotak Mahindra Bank Limited	0.89%
Hindustan Unilever Limited	0.86%
Other Equity	14.85%
MMI Denosits CBI 0 & Others	4 51%



Refer annexure for complete portfolio details.





Maturity (in years)	9.90
Yield to Maturity	7.41%
Modified Duration	5.42



Fund Update:

Exposure to equities has slightly decreased to 33.21% from 33.37% and MMI has decreased to 4.51% from 5.25% on a MOM basis.

Pension enrich fund continues to be predominantly invested in large cap stocks and highest rated fixed income instruments.

Linked Discontinued Policy Fund SFIN No.ULIF03205/07/13BSLILDIS109

About The Fund Date of Inception: 01-Jan-14

OBJECTIVE: The objective of the fund is to invest in a portfolio of money market instruments and Government Securities in order to generate superior returns within the prudent guidelines prescribed by IRDA from time to time.

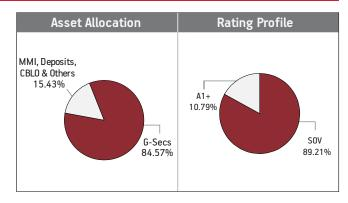
STRATEGY: To keep the returns less volatile, the fund will invest in shorter tenor instruments with minimal credit and interest rate risk. The fund will invest in high quality money market instruments and Government securities.

NAV as on 31st August 2023: ₹ 16.6226

Asset held as on 31st August 2023: ₹ 1432.52 Cr


SECURITIES	Holding
GOVERNMENT SECURITIES	84.57%
364 Days TBill (MD 18/01/2024)	8.51%
364 Days TBill (MD 02/05/2024)	5.68%
364 Days TBill (MD 13/06/2024)	5.63%
364 Days TBill (MD 09/11/2023)	4.14%
364 Days TBill (MD 20/06/2024)	3.64%
364 Days TBill (MD 25/04/2024)	3.34%
364 Days TBill (MD 25/07/2024)	3.29%
8.40% GOI 2024 (MD 28/07/2024)	3.18%
364 Days TBill (MD 21/12/2023)	3.08%
364 Days TBill (MD 07/03/2024)	3.03%
Other Government Securities	41.07%
MMI, Deposits, CBLO & Others	15.43%

FUND MANAGER: Ms. Richa Sharma



Maturity (in years)	0.53	
Yield to Maturity	6.77%	
Modified Duration	0.03	
Maturity Profile		





Pension Discontinued Policy Fund SFIN No.ULIF03305/07/13BSLIPNDIS109

About The Fund Date of Inception: 01-Jan-14

OBJECTIVE: The objective of the fund is to invest in a portfolio of money market instruments and Government Securities in order to generate superior returns within the prudent guidelines prescribed by IRDA from time to time.

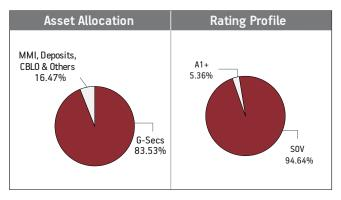
STRATEGY: To keep the returns less volatile, the fund will invest in shorter tenor instruments with minimal credit and interest rate risk. The fund will invest in high quality money market instruments and Government securities.

NAV as on 31st August 2023: ₹ 16.6069

Asset held as on 31st August 2023: ₹ 116.09 Cr

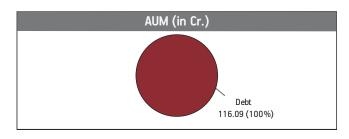
SECURITIES	Holding
GOVERNMENT SECURITIES	83.53%
364 Days TBill (MD 07/12/2023)	21.16%
364 Days TBill (MD 21/12/2023)	8.44%
364 Days TBill (MD 18/01/2024)	8.40%
364 Days TBill (MD 20/06/2024)	8.17%
364 Days TBill (MD 09/11/2023)	4.25%
364 Days TBill (MD 04/01/2024)	4.21%
364 Days TBill (MD 11/01/2024)	4.21%
364 Days TBill (MD 08/02/2024)	4.18%
364 Days TBill (MD 04/04/2024)	4.14%
364 Days TBill (MD 02/05/2024)	4.12%
Other Government Securities	12.26%
MMI, Deposits, CBLO & Others	16.47%

FUND MANAGER: Ms. Richa Sharma



Maturity (in years)	0.42
Yield to Maturity	6.73%
Modified Duration	0.00





7.70% Tamil Nadu SDL Uday 2024 (MD 22/02/2024) 3.364 Days TBill (MD 07/03/2024) 9.11% Madhya Pradesh SDL 2024 (MD 28/05/2024) 1.19.11% Madhya Pradesh SDL 2024 (MD 28/05/2024) 1.29.12% MABARD NCD (MD 29/04/2024) 1.25% NABARD NCD (MD 09/02/2024) 1.25% LIC Housing Finance Ltd NCD (MD 06/05/2024) 1.25% LIC Housing Finance Ltd NCD (MD 16/11/2023) 1.26% HDFC Bank. NCD Aa-007 MD (01/03/2024)(HDFC) 1.26% HDFC Bank. NCD Aa-007 MD (01/03/2024)(HDFC) 1.26% HDFC Bank. NCD Aa-007 MD (01/03/2024)(HDFC) 1.25% LIC Housing Finance Ltd NCD (MD 30/11/2023) 1.25% LIC Housing Finance Ltd NCD (MD 30/11/2023) 1.26% Decl Lic Housing Finance Ltd NCD (MD 30/11/2023) 1.27% Cholamandalam Invt And Fin Co Ltd NCD 1.28/11/2023) 1.28% Larsen & Toubro Ltd NCD (MD 09/09/2024) 1.29.20% Cholamandalam Invt And Fin Co Ltd NCD 1.26% HDF Finance Ltd NCD (MD 19/04/2024) 1.26% Bpcl Ltd NCD (MD 11/03/2024) 1.27.335% Larsen & Toubro Ltd NCD (MD 09/09/2024) 1.28/11/2023) 1.29% HDF Finance Ltd NCD (MD 19/04/2024) 1.20% Bpcl Ltd NCD (MD 11/09/2023) 1.20% Bpcl NCD (MD 20/06/2027) 1.20% Bpcl NCD (MD 11/09/2028) 1.20% Bpcl NCD (MD 11/09/2028) 1.20% Bpcl NCD (MD 11/09/2028) 1.20% Bpcl NCD (MD 11/09	Liquid Plus Fund	
7.70% Tamil Nadu SDL Uday 2024 (MD 22/02/2024) 3.364 Days TBill (MD 07/03/2024) 9.11% Madhya Pradesh SDL 2024 (MD 28/05/2024) 1.9 9.11% Madhya Pradesh SDL 2024 (MD 28/05/2024) 1.9 6.527% NABARD NCD (MD 29/04/2024) 4.50% ONGC NCD (MD 09/02/2024) 7.25% Larsen & Toubro Ltd NCD (MD 06/05/2024) 6.8975% LIC Housing Finance Ltd NCD (MD 16/11/2023) 5.78% NTPC Ltd NCD (MD 29/04/2024) 6.10% Axis Bank Ltd NCD (MD 29/04/2024) 6.10% Axis Bank Ltd NCD (MD 20/10/2023) 7.28% HDFC Bank, NCD Aa-007 MD (01/03/2024)(HDFC) 6.69% REC Limited NCD (MD 30/09/2023) 6.74% Rural Electrification Corpn. Ltd. NCD (MD 20/06/2024) 6.32% LIC Housing Finance Ltd NCD (MD 30/11/2023) 9.20% Cholamandalam Invt And Fin Co Ltd NCD (MD 09/11/2023) 8.02% Bpcl Ltd NCD (MD 11/03/2024) 2.10% Bpcl Ltd NCD (MD 11/03/2024) 2.25.84% Indian Oil Corpn. Ltd. NCD (MD 09/09/2024) 2.35% Larsen & Toubro Ltd NCD (MD 19/04/2024) 2.68% Indian Oil Corpn. Ltd. NCD (MD 19/04/2024) 2.7.335% Larsen & Toubro Ltd NCD (MD 19/04/2024) 2.8.0% Bpcl Ltd NCD (MD 11/09/2023) 9.37% Power Finance Corporation Ltd NCD (MD 28/11/2023)Sr-160 10.70% IRFC NCD (MD 11/09/2023) 9.37% Power Finance Ltd NCD (MD 22/02/2024) 6.43% Godrej Industries Ltd. NCD MD (26/04/24) (Step Up 0.643% Godrej Industries Ltd. NCD MD (26/04/24) (Step Up 0.572% LIC Housing Finance Ltd NCD (MD 21/11/2023) 7.26edral Bank Ltd Cd (MD 13/11/2023) 7.378 Federal Bank Ltd Cd (MD 13/11/2023) 7.38% Gol 2023 8.12% Ujijvan Small Finance Bank FD QTR Comp (MD 27/10/2023) Axis Bank Ltd CD (MD 20/06/2024) 1.9.404 Sasure Fund Government Securities 3.5.738% GOI 2027 (MD 20/06/2027) 1.9.563% GOI 2028 (MD 10/04/2026) 3.5.66% GOI 2028 (MD 10/04/2026)	Government Securities	6.7
Corporate Debt 66.	7.70% Tamil Nadu SDL Uday 2024 (MD 22/02/2024)	3.7
Corporate Debt 5.27% NABARD NCD (MD 29/04/2024) 8.1		1.9
5.27% NABARD NCD (MD 29/04/2024) 4.50% ONGC NCD (MD 09/02/2024) 7.25% Larsen & Toubro Ltd NCD (MD 06/05/2024) 6.8875% LIC Housing Finance Ltd NCD (MD 16/11/2023) 5.78% NTPC Ltd NCD (MD 29/04/2024) 6.1 7.60% Axis Bank Ltd NCD (MD 29/04/2024) 6.1 7.60% Axis Bank Ltd NCD (MD 20/10/2023) 7.28% HDFC Bank, NCD Aa-007 MD (01/03/2024)(HDFC) 5.69% REC Limited NCD (MD 30/09/2023) 4.1 5.74% Rural Electrification Corpn. Ltd. NCD (MD 20/06/2024) 5.32% LIC Housing Finance Ltd NCD (MD 30/11/2023) 2.0% Cholamandalam Invt And Fin Co Ltd NCD (MD 09/11/2023) 8.02% Bpcl Ltd NCD (MD 11/03/2024) 7.335% Larsen & Toubro Ltd NCD (MD 09/09/2024) 5.68% HDB Financial Services Ltd NCD (MD 28/11/2023)Sr-160 10.70% IRFC NCD (MD 11/09/2023) 9.37% Power Finance Corporation Ltd NCD (MD 19/08/2024) 5.72% LIC Housing Finance Ltd NCD (MD 22/02/2024) 6.43% Godrej Industries Ltd. NCD MD (26/04/24) (Step Up MMI, Deposits, CBLO & Others Kotak Mahindra Investments Ltd Cp (MD 21/11/2023) 7.276cral Bank Ltd Cd (MD 13/11/2023) 7.376cral Bank Ltd Cd (MD 20/06/2024) 1.9.406cral Bank Ltd CD (MD 20/06/2024) 1.9.506cral Bank Ltd CD (MD 20/06/2027) 1.9.506cral Bank Ltd CD (MD 20/06/2027) 1.9.506cral Bank Ltd L	9.11% Madhya Pradesh SDL 2024 (MD 28/05/2024)	1.0
4.50% ONGC NCD (MD 09/02/2024) 7.25% Larsen & Toubro Ltd NCD (MD 06/05/2024) 6.8975% LIC Housing Finance Ltd NCD (MD 16/11/2023) 5.78% NTPC Ltd NCD (MD 29/04/2024) 6.17.60% Axis Bank Ltd NCD (MD 20/10/2023) 7.28% HDPC Bank, NCD Aa-007 MD (01/03/2024)(HDPC) 5.69% REC Limited NCD (MD 30/09/2023) 5.74% Rural Electrification Corpn. Ltd. NCD (MD 20/06/2024) 5.32% LIC Housing Finance Ltd NCD (MD 30/11/2023) 9.20% Cholamandalam Invt And Fin Co Ltd NCD (MD 09/11/2023) 8.02% Bpcl Ltd NCD (MD 11/03/2024) 2.035% Larsen & Toubro Ltd NCD (MD 09/09/2024) 2.135% Larsen & Toubro Ltd NCD (MD 19/04/2024) 5.08% HDB Financial Services Ltd NCD (MD 28/11/2023)Sr-160 10.70% IRFC NCD (MD 11/09/2023) 9.37% Power Finance Corporation Ltd NCD (MD 19/08/2024) 5.72% LIC Housing Finance Ltd NCD MD 22/02/2024) 6.43% Godrej Industries Ltd. NCD MD (26/04/24) (Step Up MMI, Deposits, CBLO & Others Kotak Mahindra Investments Ltd Cp (MD 21/11/2023) 7.276 Ederal Bank Ltd Cd (MD 13/11/2023) 7.376 Federal Bank Ltd Cd (MD 13/11/2023) 7.38% Golf 2023 8.12% Ujjiwan Small Finance Bank FD QTR Comp (MD 27/10/2023) 8.12% Ujjiwan Small Finance Bank FD QTR Comp (MD 27/10/2023) 8.12% Ujjiwan Small Finance Bank FD QTR Comp (MD 27/10/2023) 8.12% Ujjiwan Small Finance Bank FD QTR Comp (MD 27/10/2023) 8.12% Ujjiwan Small Finance Bank FD QTR Comp (MD 27/10/2023) 8.12% Ujjiwan Small Finance Bank FD QTR Comp (MD 27/10/2023) 8.12% Ujjiwan Small Finance Bank FD QTR Comp (MD 27/10/2023) 8.12% Ujjiwan Small Finance Bank FD QTR Comp (MD 27/10/2023) 8.12% Ujjiwan Small Finance Bank FD QTR Comp (MD 27/10/2023) 8.12% Ujjiwan Small Finance Bank FD QTR Comp (MD 27/10/2023) 8.12% Ujjiwan Small Finance Bank FD QTR Comp (MD 27/10/2023) 8.12% Ujjiwan Small Finance Bank FD QTR Comp (MD 27/10/2023) 8.12% Ujjiwan Small Finance Bank FD QTR Comp (MD 27/10/2023) 8.12% Ujjiwan Sma	Corporate Debt	66.
7.25% Larsen & Toubro Ltd NCD (MD 06/05/2024) 6.8975% LIC Housing Finance Ltd NCD (MD 16/11/2023) 6.5.78% NTPC Ltd NCD (MD 29/04/2024) 6.17.60% Axis Bank Ltd NCD (MD 29/04/2024) 5.5.8% NTPC Ltd NCD (MD 29/04/2023) 5.8 5.8 5.8 5.8 5.8 5.8 5.8 5.8 5.8 5.8	5.27% NABARD NCD (MD 29/04/2024)	8.0
6.8975% LIC Housing Finance Ltd NCD (MD 16/11/2023) 6.578% NTPC Ltd NCD (MD 29/04/2024) 6.17.60% Axis Bank Ltd NCD (MD 29/04/2024) 5.98% HDFC Bank. NCD Aa-007 MD (01/03/2024)(HDFC) 5.69% REC Limited NCD (MD 30/09/2023) 6.74% Rural Electrification Corpn. Ltd. NCD (MD 20/06/2024) 6.32% LIC Housing Finance Ltd NCD (MD 30/11/2023) 8.02% Bpcl Ltd NCD (MD 11/03/2024) 8.02% Bpcl Ltd NCD (MD 11/09/2023) 8.02% Bpcl Ltd NCD (MD 11/09/2023) 8.02% Bpcl Ltd NCD (MD 11/09/2023) 9.37% Power Finance Corporation Ltd NCD (MD 19/08/2024) 6.72% LIC Housing Finance Ltd NCD (MD 22/02/2024) 6.43% Godrej Industries Ltd. NCD MD (26/04/24) (Step Up MMI, Deposits, CBLO & Others Kotak Mahindra Investments Ltd Cp (MD 21/11/2023) 7.2Federal Bank Ltd Cd (MD 13/11/2023) 7.3Federal Bank Ltd Cd (MD 13/11/2023) 7.3Federal Bank Ltd Cd (MD 13/11/2023) 7.3Federal Bank Ltd Cd (MD 20/06/2024) 8.12% Ujiyan Small Finance Bank FD QTR Comp (MD 27/10/2023) 8.12% Ujiyan Small Finance Bank FD QTR Comp (MD 27/10/2023) Axis Bank Ltd CD (MD 20/06/2024) 8.58wre Fund Government Securities 7.38% GOI 2027 (MD 20/06/2027) 19.563% GOI 2028 (MD 10/04/2026) 8.57.06% GOI 2028 (MD 10/04/2026)	4.50% ONGC NCD (MD 09/02/2024)	7.3
5.78% NTPC Ltd NCD (MD 29/04/2024) 5.60% Axis Bank Ltd NCD (MD 20/10/2023) 5.57.28% HDPC Bank, NCD Aa-007 MD (01/03/2024)(HDPC) 4.15.69% REC Limited NCD (MD 30/09/2023) 5.74% Rural Electrification Corpn. Ltd. NCD (MD 20/06/2024) 5.32% LIC Housing Finance Ltd NCD (MD 30/11/2023) 9.20% Cholamandalam Invt And Fin Co Ltd NCD (MD 09/11/2023) 8.02% Bpcl Ltd NCD (MD 11/03/2024) 7.335% Larsen & Toubro Ltd NCD (MD 09/09/2024) 5.84% Indian Oil Corpn. Ltd. NCD (MD 19/04/2024) 5.84% Indian Oil Corpn. Ltd. NCD (MD 19/04/2024) 9.37% Power Finance Corporation Ltd NCD (MD 28/11/2023)Sr-160 10.70% IRFC NCD (MD 11/09/2023) 9.37% Power Finance Corporation Ltd NCD (MD 19/08/2024) 5.72% LIC Housing Finance Ltd NCD (MD 22/02/2024) 6.43% Godrej Industries Ltd. NCD MD (26/04/24) (Step Up 6.43% Godrej Industries Ltd. NCD MD (26/04/24) (Step Up 7.27/10/2023) Federal Bank Ltd Cd (MD 13/11/2023) 7.26 Ederal Bank Ltd Cd (MD 13/11/2023) 7.27 Federal Bank Ltd CD (MD 20/06/2024) 8.12% Ujijvan Small Finance Bank FD QTR Comp (MD 27/10/2023) Axis Bank Ltd CD (MD 20/06/2024) 1.9 Covernment Securities 7.38% GOI 2027 (MD 20/06/2027) 19.5 63% GOI 2026 (MD 12/04/2026) 8.5 7.06% GOI 2028 (MD 10/04/2028) 5.5 7.06% GOI 2028 (MD 10/04/2028) 5.5 7.06% GOI 2028 (MD 10/04/2028) 5.5 7.06% GOI 2028 (MD 10/04/2028)		6.9
7.60% Axis Bank Ltd NCD (MD 20/10/2023) 7.28% HDFC Bank. NCD Aa-007 MD (01/03/2024)(HDFC) 4.6.569% REC Limited NCD (MD 30/09/2023) 4.1.5.69% REC Limited NCD (MD 30/09/2023) 4.1.5.74% Rural Electrification Corpn. Ltd. NCD (MD 20/06/2024) 5.32% LIC Housing Finance Ltd NCD (MD 30/11/2023) 9.20% Cholamandalam Invt And Fin Co Ltd NCD (MD 09/11/2023) 8.02% Bpcl Ltd NCD (MD 11/03/2024) 2.1.5.84% Indian Oil Corpn. Ltd. NCD (MD 09/09/2024) 5.84% Indian Oil Corpn. Ltd. NCD (MD 19/04/2024) 5.86% HDB Financial Services Ltd NCD (MD 28/11/2023)Sr-160 10.70% IRFC NCD (MD 11/09/2023) 9.37% Power Finance Corporation Ltd NCD (MD 19/08/2024) 5.72% LIC Housing Finance Ltd NCD (MD 22/02/2024) 6.43% Godrej Industries Ltd. NCD MD (26/04/24) (Step Up MMI, Deposits, CBLO & Others Kotak Mahindra Investments Ltd Cp (MD 21/11/2023) 7.3 Federal Bank Ltd Cd (MD 13/11/2023) 7.4 Federal Bank Ltd Cd (MD 13/11/2023) 7.5 Federal Bank Ltd Cd (MD 13/11/2023) 7.6 Federal Bank Ltd Cd (MD 20/06/2024) 1.9 Corporation Small Finance Bank FD QTR Comp (MD 27/12/2023) 7.1 Fep-01 Sep 2023 8.12% Ujjiyan Small Finance Bank FD QTR Comp (MD 27/10/2023) Axis Bank Ltd CD (MD 20/06/2024) 1.9 Covernment Securities 7.38% GOI 2027 (MD 20/06/2027) 1.9 5.63% GOI 2026 (MD 12/04/2026) 8.5 7.06% GOI 2028 (MD 10/04/2028) 5.5 5.6 5.6 60I 2028 (MD 10/04/2028) 5.5 5.6 5.6 60I 2028 (MD 10/04/2028) 5.5 5.6 5.6 60I 2028 (MD 10/04/2028) 5.6 5.6 5.6 60I 2028 (MD 10/04/2028) 5.6 5.6 5.6 60I 2028 (MD 10/04/2028) 5.7 5.6 60I 2028 (MD 10/04/2028)	<u> </u>	6.1
7.28% HDFC Bank. NCD Aa-007 MD (01/03/2024)(HDFC) 5.69% REC Limited NCD (MD 30/09/2023) 4.1 5.74% Rural Electrification Corpn. Ltd. NCD (MD 20/06/2024) 5.32% LIC Housing Finance Ltd NCD (MD 30/11/2023) 9.20% Cholamandalam Invt And Fin Co Ltd NCD (MD 09/11/2023) 8.02% Bpcl Ltd NCD (MD 11/03/2024) 2.1 5.84% Indian 0il Corpn. Ltd. NCD (MD 09/09/2024) 5.88% Indian 0il Corpn. Ltd. NCD (MD 19/04/2024) 5.88% Indian 0il Corpn. Ltd. NCD (MD 19/04/2024) 5.08% HDB Financial Services Ltd NCD (MD 28/11/2023)Sr-160 10.70% IRFC NCD (MD 11/09/2023) 9.37% Power Finance Corporation Ltd NCD (MD 19/08/2024) 5.72% LIC Housing Finance Ltd NCD (MD 22/02/2024) 6.43% Godrej Industries Ltd. NCD MD (26/04/24) (Step Up MMI, Deposits, CBLO & Others Kotak Mahindra Investments Ltd Cp (MD 21/11/2023) 7.26 Federal Bank Ltd Cd (MD 13/11/2023) 7.37 Federal Bank Ltd Cd (MD 13/11/2023) 7.38% God Ujivan Small Finance Bank FD QTR Comp (MD 27/10/2023) 8.12% Ujivan Small Finance Bank FD QTR Comp (MD 27/10/2023) Axis Bank Ltd CD (MD 20/06/2024) 1.5 Cash & Cash Equivalent Assure Fund Government Securities 7.38% GOI 2027 (MD 20/06/2027) 19. 5.63% GOI 2026 (MD 12/04/2026) 5.5		6.0
5.69% REC Limited NCD (MD 30/09/2023) 4.1 5.74% Rural Electrification Corpn. Ltd. NCD (MD 20/06/2024) 3. (MD 20/06/2024) 2.4 9.20% Cholamandalam Invt And Fin Co Ltd NCD (MD 09/11/2023) 2.4 9.20% Cholamandalam Invt And Fin Co Ltd NCD (MD 09/11/2023) 2.6 8.02% Bpcl Ltd NCD (MD 11/03/2024) 2.6 7.335% Larsen & Toubro Ltd NCD (MD 09/09/2024) 2.1 5.84% Indian Oil Corpn. Ltd. NCD (MD 19/04/2024) 2.6 5.84% Indian Oil Corpn. Ltd. NCD (MD 19/04/2024) 2.6 5.08% HDB Financial Services Ltd NCD (MD 28/11/2023)Sr-160 1.6 10.70% IRFC NCD (MD 11/09/2023) 0.6 9.37% Power Finance Corporation Ltd NCD (MD 19/08/2024) 0.6 6.43% Godrej Industries Ltd. NCD MD (26/04/24) (Step Up 0.6 4.3% Godrej Industries Ltd. NCD MD (26/04/24) (Step Up 0.6 4.3% Godrej Industries Ltd. NCD MD (21/11/2023) 7.2 Federal Bank Ltd Cd (MD 13/11/2023) 5.6 Federal Bank Ltd Cd (MD 13/11/2023) 5.7 Federal Bank Ltd Cd (MD 13/11/2023) 5.1 Frep-01 Sep 2023 3.6 8.12% Ujjiwan Small Finance Bank FD QTR Comp (MD 27/10/2023) Axis Bank Ltd CD (MD 20/06/2024) 1.9 Cash & Cash Equivalent 2.4 Assure Fund Government Securities 3.5 7.38% GOI 2027 (MD 20/06/2027) 19. 5.63% GOI 2026 (MD 12/04/2026) 5.5		
5.74% Rural Electrification Corpn. Ltd. NCD (MD 20/06/2024) 3.2 (MD 20/06/2024) 3.2 (MD 09/06/2024) 3.2 (MD 09/11/2023) 3.2 (MD 09/11/2024) 3.3 (MD 09/11/2023) 3.3 (MD 09/11/2024) 3.3 (M		
(MD 20/06/2024) 5.32% LIC Housing Finance Ltd NCD (MD 30/11/2023) 2.920% Cholamandalam Invt And Fin Co Ltd NCD (MD 09/11/2023) 8.02% Bpcl Ltd NCD (MD 11/03/2024) 2.1. 5.84% Indian Oil Corpn. Ltd. NCD (MD 19/04/2024) 2.2. 5.84% Indian Oil Corpn. Ltd. NCD (MD 19/04/2024) 2.3. 5.84% Indian Oil Corpn. Ltd. NCD (MD 19/04/2024) 2.4. 5.84% Indian Oil Corpn. Ltd. NCD (MD 19/04/2024) 3.37% POWER Finance Lot Services Ltd NCD (MD 28/11/2023)Sr-160 10.70% IRFC NCD (MD 11/09/2023) 9.37% Power Finance Corporation Ltd NCD (MD 19/08/2024) 5.72% LIC Housing Finance Ltd NCD (MD 22/02/2024) 6.43% Godrej Industries Ltd. NCD MD (26/04/24) (Step Up 0.3. MMI, Deposits, CBLO & Others Kotak Mahindra Investments Ltd Cp (MD 21/11/2023) 7.2. Federal Bank Ltd Cd (MD 13/11/2023) 7.3. Federal Bank Ltd Cd (MD 13/11/2023) 7.3. Federal Bank Ltd Cd (MD 13/11/2023) 3.3. Filani Investment & Industries Corp Ltd CP (MD 21/12/2023) 7.17ep-01 Sep 2023 8.12% Ujijvan Small Finance Bank FD QTR Comp (MD 27/10/2023) Axis Bank Ltd CD (MD 20/06/2024) 1.9. Cash & Cash Equivalent Assure Fund Government Securities 7.38% GOI 2027 (MD 20/06/2027) 19. 5.63% GOI 2026 (MD 12/04/2026) 5.5.		4.0
5.32% LIC Housing Finance Ltd NCD (MD 30/11/2023) 9.20% Cholamandalam Invt And Fin Co Ltd NCD (MD 09/11/2023) 8.02% Bpcl Ltd NCD (MD 11/03/2024) 2.1. 7.335% Larsen & Toubro Ltd NCD (MD 09/09/2024) 2.1. 5.84% Indian Oil Corpn. Ltd. NCD (MD 19/04/2024) 2.1. 5.08% HDB Financial Services Ltd NCD (MD 28/11/2023)Sr-160 10.70% IRFC NCD (MD 11/09/2023) 9.37% Power Finance Corporation Ltd NCD (MD 19/08/2024) 5.72% LIC Housing Finance Ltd NCD (MD 22/02/2024) 6.43% Godrej Industries Ltd. NCD MD (26/04/24) (Step Up 0.4 MMI, Deposits, CBLO & Others Kotak Mahindra Investments Ltd Cp (MD 21/11/2023) 7. Kotak Mahindra Investments Ltd Cp (MD 21/11/2023) 7. Federal Bank Ltd Cd (MD 13/11/2023) 9.1 Sep 2023 8.12% Ujiyan Small Finance Bank FD QTR Comp (MD 27/10/2023) Axis Bank Ltd CD (MD 20/06/2024) 1.9 Cash & Cash Equivalent Government Securities 7.38% GOI 2027 (MD 20/06/2027) 19. 5.63% GOI 2026 (MD 12/04/2026) 5.5.	·	3.2
9.20% Cholamandalam Invt And Fin Co Ltd NCD (MD 09/11/2023) 2.0 8.02% Bpcl Ltd NCD (MD 11/03/2024) 2.1 7.335% Larsen & Toubro Ltd NCD (MD 09/09/2024) 2.8 8.4% Indian 0il Corpn. Ltd. NCD (MD 19/04/2024) 2.9 5.88% Indian 0il Corpn. Ltd. NCD (MD 19/04/2024) 2.9 5.08% HDB Financial Services Ltd NCD (MD 28/11/2023)Sr-160 10.70% IRFC NCD (MD 11/09/2023) 9.37% Power Finance Corporation Ltd NCD (MD 19/08/2024) 5.72% LIC Housing Finance Ltd NCD (MD 22/02/2024) 6.43% Godrej Industries Ltd. NCD MD (26/04/24) (Step Up MMI, Deposits, CBLO & Others Kotak Mahindra Investments Ltd Cp (MD 21/11/2023) 7.3 Federal Bank Ltd Cd (MD 13/11/2023) 7.3 Federal Bank Ltd Cd (MD 13/11/2023) 7.3 Federal Bank Ltd Cd (MD 13/11/2023) 7.3 Frep-01 Sep 2023 8.12% Ujjivan Small Finance Bank FD QTR Comp (MD 27/10/2023) Axis Bank Ltd CD (MD 20/06/2024) 1.5 Cash & Cash Equivalent Government Securities 7.38% 60I 2027 (MD 20/06/2027) 19. 5.63% 60I 2026 (MD 12/04/2026) 5.5		- 2 /
(MD 09/11/2023) 8.02% Bpcl Ltd NCD (MD 11/03/2024) 7.335% Larsen & Toubro Ltd NCD (MD 09/09/2024) 2.17.335% Larsen & Toubro Ltd NCD (MD 09/09/2024) 5.84% Indian Oil Corpn. Ltd. NCD (MD 19/04/2024) 5.88% HDB Financial Services Ltd NCD (MD 28/11/2023)Sr-160 1.0.70% IRFC NCD (MD 11/09/2023) 9.37% Power Finance Corporation Ltd NCD (MD 19/08/2024) 5.72% LIC Housing Finance Ltd NCD (MD 22/02/2024) 6.43% Godrej Industries Ltd. NCD MD (26/04/24) (Step Up MMI, Deposits, CBLO & Others Kotak Mahindra Investments Ltd Cp (MD 21/11/2023) Federal Bank Ltd Cd (MD 13/11/2023) Fliani Investment & Industries Corp Ltd CP (MD 21/12/2023) Trep-01 Sep 2023 3.12% Ujijvan Small Finance Bank FD QTR Comp (MD 27/10/2023) Axis Bank Ltd CD (MD 20/06/2024) 1.9 Cash & Cash Equivalent Government Securities 7.38% GOI 2027 (MD 20/06/2027) 19. 5.63% GOI 2026 (MD 12/04/2026) 5.5.		
8.02% Bpcl Ltd NCD (MD 11/03/2024) 2.1 7.335% Larsen & Toubro Ltd NCD (MD 09/09/2024) 2.5.84% Indian Oil Corpn. Ltd. NCD (MD 19/04/2024) 2.6.508% HDB Financial Services Ltd NCD (MD 28/11/2023)Sr-160 10.70% IRFC NCD (MD 11/09/2023) 9.37% Power Finance Corporation Ltd NCD (MD 19/08/2024) 5.72% LIC Housing Finance Ltd NCD (MD 22/02/2024) 6.43% Godrej Industries Ltd. NCD MD (26/04/24) (Step Up 0.3 MMI, Deposits, CBLO & Others Kotak Mahindra Investments Ltd Cp (MD 21/11/2023) 7.2 Federal Bank Ltd Cd (MD 13/11/2023) 5.6 Pilani Investment & Industries Corp Ltd CP (MD 21/12/2023) 7.1 Frep-01 Sep 2023 8.12% Ujijvan Small Finance Bank FD QTR Comp (MD 27/10/2023) Axis Bank Ltd CD (MD 20/06/2024) 1.9 Cash & Cash Equivalent Assure Fund Government Securities 7.38% GOI 2027 (MD 20/06/2027) 19. 5.63% GOI 2026 (MD 12/04/2026) 5.5		2.0
7.335% Larsen & Toubro Ltd NCD (MD 09/09/2024) 2.6 5.84% Indian Oil Corpn. Ltd. NCD (MD 19/04/2024) 2.6 5.86% Indian Oil Corpn. Ltd. NCD (MD 19/04/2024) 2.6 5.86% HDB Financial Services Ltd NCD (MD 28/11/2023)Sr-160 10.70% IRFC NCD (MD 11/09/2023) 9.37% Power Finance Corporation Ltd NCD (MD 19/08/2024) 5.72% LIC Housing Finance Ltd NCD (MD 22/02/2024) 6.43% Godrej Industries Ltd. NCD MD (26/04/24) (Step Up MMI, Deposits, CBLO & Others Kotak Mahindra Investments Ltd Cp (MD 21/11/2023) 7.3 Federal Bank Ltd Cd (MD 13/11/2023) 5.1 Pilani Investment & Industries Corp Ltd CP (MD 21/12/2023) 7.3 Frep-01 Sep 2023 8.12% Ujijvan Small Finance Bank FD QTR Comp (MD 27/10/2023) Axis Bank Ltd CD (MD 20/06/2024) 1.9 Cash & Cash Equivalent Assure Fund Government Securities 7.38% GOI 2027 (MD 20/06/2027) 19. 5.63% GOI 2026 (MD 12/04/2026) 5.5	•	2.0
5.84% Indian Oil Corpn. Ltd. NCD (MD 19/04/2024) 5.08% HDB Financial Services Ltd NCD (MD 28/11/2023)Sr-160 1.9.07% IRFC NCD (MD 11/09/2023) 9.37% Power Finance Corporation Ltd NCD (MD 19/08/2024) 5.72% LIC Housing Finance Ltd NCD (MD 22/02/2024) 6.43% Godrej Industries Ltd. NCD MD (26/04/24) (Step Up MMI, Deposits, CBLO & Others Kotak Mahindra Investments Ltd Cp (MD 21/11/2023) 7.3 Federal Bank Ltd Cd (MD 13/11/2023) 5.1 Pilani Investment & Industries Corp Ltd CP (MD 21/12/2023) 7.2 Federal Bank Ltd CD (MD 20/06/2024) 8.12% Ujjivan Small Finance Bank FD QTR Comp (MD 27/10/2023) Axis Bank Ltd CD (MD 20/06/2024) 1.5 Cash & Cash Equivalent Assure Fund Government Securities 7.38% GOI 2027 (MD 20/06/2027) 19.563% GOI 2026 (MD 12/04/2026) 8.57.06% GOI 2028 (MD 10/04/2028) 5.5		2.0
(MD 28/11/2023)Sr-160 10.70% IRFC NCD (MD 11/09/2023) 9.37% Power Finance Corporation Ltd NCD (MD 19/08/2024) 5.72% LIC Housing Finance Ltd NCD (MD 22/02/2024) 6.43% Godrej Industries Ltd. NCD MD (26/04/24) (Step Up MMI, Deposits, CBLO & Others Kotak Mahindra Investments Ltd Cp (MD 21/11/2023) Federal Bank Ltd Cd (MD 13/11/2023) Flilani Investment & Industries Corp Ltd CP (MD 21/12/2023) Trep-01 Sep 2023 3.12% Ujjivan Small Finance Bank FD QTR Comp (MD 27/10/2023) Axis Bank Ltd CD (MD 20/06/2024) 1.9 Cash & Cash Equivalent Government Securities 7.38% GOI 2027 (MD 20/06/2027) 19. 5.63% GOI 2026 (MD 12/04/2026) 5.5.		2.0
(MD 28/11/2023)5-160 9.37% Power Finance Corporation Ltd NCD (MD 19/08/2024) 5.72% LIC Housing Finance Ltd NCD (MD 22/02/2024) 6.43% Godrej Industries Ltd. NCD MD (26/04/24) (Step Up MMI, Deposits, CBLO & Others Kotak Mahindra Investments Ltd Cp (MD 21/11/2023) 7.26 Federal Bank Ltd Cd (MD 13/11/2023) 7.37 Federal Bank Ltd Cd (MD 13/11/2023) 7.38	5.08% HDB Financial Services Ltd NCD	1.0
9.37% Power Finance Corporation Ltd NCD (MD 19/08/2024) 5.72% LIC Housing Finance Ltd NCD (MD 22/02/2024) 6.43% Godrej Industries Ltd. NCD MD (26/04/24) (Step Up 0.3 MMI, Deposits, CBLO & Others 26. Charles 1. Charles 1. Charles 26. Kotak Mahindra Investments Ltd Cp (MD 21/11/2023) 7.2 Federal Bank Ltd Cd (MD 13/11/2023) 7.3 Federal Bank Ltd CD (MD 20/06/2024) 7.3 Federal Bank Ltd CD (MD 20/06/2027) 7.3 Federal Bank Ltd CD (MD 20/06/2026) 7.3 Federal Bank Ltd CD (MD 20/06/2026) 7.3 Federal Bank Ltd CD (MD 20/06/2026) 7.6 Federal Bank Ltd CD (MD 20/06/2028) 7.6		1.5
(MD 19/08/2024) 5.72% LIC Housing Finance Ltd NCD (MD 22/02/2024) 6.43% Godrej Industries Ltd. NCD MD (26/04/24) (Step Up MMI, Deposits, CBLO & Others Kotak Mahindra Investments Ltd Cp (MD 21/11/2023) 7.2 Federal Bank Ltd Cd (MD 13/11/2023) 5.6 Pilani Investment & Industries Corp Ltd CP (MD 21/12/2023) 7.2 Federal Bank Ltd Cd (MD 13/11/2023) 7.3 Federal Bank Ltd CD (MD 20/06/2024) 7.0 Robert Sep 2023 8.12% Ujjivan Small Finance Bank FD QTR Comp (MD 27/10/2023) Axis Bank Ltd CD (MD 20/06/2024) 1.5 Cash & Cash Equivalent Cash & Cash Equivalent Sovernment Securities 7.38% GOI 2027 (MD 20/06/2027) 19. 5.63% GOI 2026 (MD 12/04/2026) 8.7 7.06% GOI 2028 (MD 10/04/2028) 5.5		0.6
5.72% LIC Housing Finance Ltd NCD (MD 22/02/2024) 0.4 6.43% Godrej Industries Ltd. NCD MD (26/04/24) (Step Up 0.3 MMII, Deposits, CBLO & Others 26. Kotak Mahindra Investments Ltd Cp (MD 21/11/2023) Federal Bank Ltd Cd (MD 13/11/2023) Pilani Investment & Industries Corp Ltd CP (MD 21/12/2023) (MD 21/12/2023) Trep-01 Sep 2023 8.12% Ujjivan Small Finance Bank FD QTR Comp (MD 27/10/2023) Axis Bank Ltd CD (MD 20/06/2024) Ls. Assure Fund Government Securities 35. 7.38% GOI 2027 (MD 20/06/2027) 19. 5.63% GOI 2026 (MD 12/04/2026) 8.3 7.06% GOI 2028 (MD 10/04/2028)	·	0.5
6.43% Godrej Industries Ltd. NCD MD (26/04/24) (Step Up 0.: MMI, Deposits, CBLO & Others 26.		- 0.7
MMI, Deposits, CBLO & Others 26.		_
Kotak Mahindra Investments Ltd Cp (MD 21/11/2023) 7.2 Federal Bank Ltd Cd (MD 13/11/2023) 5.1 Filani Investment & Industries Corp Ltd CP (MD 21/12/2023) 7.2 Federal Sank Ltd CD (MD 20/06/2024) 3.2 Cash & Cash Equivalent 2.4 Assure Fund	<u>, </u>	
Federal Bank Ltd Cd (MD 13/11/2023) Filani Investment & Industries Corp Ltd CP (MD 21/12/2023) Trep-01 Sep 2023 8.12% Ujjiwan Small Finance Bank FD QTR Comp (MD 27/10/2023) Axis Bank Ltd CD (MD 20/06/2024) 1.9 Cash & Cash Equivalent Government Securities 7.38% GOI 2027 (MD 20/06/2027) 19.563% GOI 2026 (MD 12/04/2026) 8.7.06% GOI 2028 (MD 10/04/2028) 5.63	•	
Pilani Investment & Industries Corp. Ltd CP 4.8 (MD 21/12/2023) 3. Trep-01 Sep 2023 3. 8.12% Ujijivan Small Finance Bank FD QTR Comp (MD 27/10/2023) 2. Axis Bank Ltd CD (MD 20/06/2024) 1.9 Cash & Cash Equivalent 2.4 Assure Fund Government Securities 35. 7.38% G0I 2027 (MD 20/06/2027) 19. 5.63% G0I 2026 (MD 12/04/2026) 8. 7.06% G0I 2028 (MD 10/04/2028) 5.		
(MD 21/12/2023) 4.8 Trep-01 Sep 2023 3.3 8.12% Ujjivan Small Finance Bank FD QTR Comp (MD 27/10/2023) 2.1 Axis Bank Ltd CD (MD 20/06/2024) 1.5 Cash & Cash Equivalent 2.4 Assure Fund Government Securities 35. 7.38% 60I 2027 (MD 20/06/2027) 19. 5.63% 60I 2026 (MD 12/04/2026) 8. 7.06% 60I 2028 (MD 10/04/2028) 5.		
Trep-01 Sep 2023 3.3 8.12% Ujjivan Small Finance Bank FD QTR Comp (MD 27/10/2023) 2.0 Axis Bank Ltd CD (MD 20/06/2024) 1.5 Cash & Cash Equivalent 2.6 Assure Fund Government Securities 35 7.38% 60I 2027 (MD 20/06/2027) 19 5.63% 60I 2026 (MD 12/04/2026) 8.7 7.06% 60I 2028 (MD 10/04/2028) 5.5	·	4.8
27/10/2023) Axis Bank Ltd CD (MD 20/06/2024) 1.9 Cash & Cash Equivalent 2.4 Assure Fund Government Securities 7.38% GOI 2027 (MD 20/06/2027) 19. 5.63% GOI 2026 (MD 12/04/2026) 8.7 7.06% GOI 2028 (MD 10/04/2028) 5.9		3.2
Axis Bank Ltd CD (MD 20/06/2024) 1.5 Cash & Cash Equivalent 2.4 Assure Fund Government Securities 35. 7.38% 60I 2027 (MD 20/06/2027) 19. 5.63% 60I 2026 (MD 12/04/2026) 8.7 7.06% 60I 2028 (MD 10/04/2028) 5.5		2.0
Assure Fund Government Securities 35. 7.38% 60I 2027 (MD 20/06/2027) 19. 5.63% 60I 2026 (MD 12/04/2026) 8.7 7.06% 60I 2028 (MD 10/04/2028) 5.3		1 (
Government Securities 35. 7.38% 60I 2027 (MD 20/06/2027) 19. 5.63% 60I 2026 (MD 12/04/2026) 8.3 7.06% 60I 2028 (MD 10/04/2028) 5.3		2.4
Government Securities 35. 7.38% 60I 2027 (MD 20/06/2027) 19. 5.63% 60I 2026 (MD 12/04/2026) 8.3 7.06% 60I 2028 (MD 10/04/2028) 5.3	Assure Fund	
7.38% 60I 2027 (MD 20/06/2027) 19 5.63% 60I 2026 (MD 12/04/2026) 8. 7.06% 60I 2028 (MD 10/04/2028) 5.		25
5.63% GOI 2026 (MD 12/04/2026) 8.7 7.06% GOI 2028 (MD 10/04/2028) 5.8		
7.06% GOI 2028 (MD 10/04/2028) 5.3		
	5.63% GOI 2026 (MD 12/04/2026)	8.7
8.20% Oil Mkt Co GOI Bond 2024 (MD 15/09/2024) 1.0	7.06% GOI 2028 (MD 10/04/2028)	5.3
	8.20% Oil Mkt Co GOI Bond 2024 (MD 15/09/2024)	1.0
Corporate Debt 59.	7.70% Axis Finance Limited (MD 08/09/27)	9.0

7.38% GOI 2027 (MD 20/06/2027)	19.99
5.63% GOI 2026 (MD 12/04/2026)	8.70
7.06% GOI 2028 (MD 10/04/2028)	5.39
8.20% Oil Mkt Co GOI Bond 2024 (MD 15/09/2024)	1.09
Corporate Debt	59.57
7.70% Axis Finance Limited (MD 08/09/27)	9.03
8.30% Kotak Infrastructure Debt Fund Ltd NCD (MD 19.05.28)	7.83
7.7201% LIC Housing Finance Ltd NCD (MD 12/02/2026)	7.23
6.59% Rashtriya Chem. & Fertilizers Ltd. NCD (MD 31/01/2025)	5.66
6.43% Godrej Industries Ltd. NCD MD (26/04/24) (Step Up	5.36
7.77% HDFC Bank. NCD Aa-008 MD (28/06/2027)(HDFC)	3.98
5.70% Kotak Mahindra Prime Ltd NCD (MD 19/07/2024)	3.91
7.90% Mahindra And Mahindra Fin Serv Ltd NCD (MD 30/08/2027)	3.64
5.70% Bajaj Housing Finance Ltd NCD (MD 10/06/2024)	3.56
7.92% ABFL NCD (MD 27/12/2027)	3.46
7.86 % Nexus Select Trust (MD 16.06.2026)	2.81
8.85% Axis Bank NCD (MD 05/12/2024)	1.83
8.08% Can Fin Homes Ltd. NCD MD (23/03/2026)	0.91
8.50% Cholamandalam Invt And Fin Co Ltd NCD (MD 27/03/2026)	0.37
MMI, Deposits, CBLO & Others	5.26
Trep-01 Sep 2023	2.26
Cash & Cash Equivalent	3.00
Income Advantage Fund	

Government Securities

15.69

13.75

10.41

7.84

7.25% GOI 2063 (MD 12/06/2063)

7.54% GOI 2036 (MD 23/05/2036)

7.36% GOI 2052 (MD 12/09/2052)

6.99% GOI 2051 (MD 15/12/2051)

7.38% GOI 2027 (MD 20/06/2027)	7.25
7.40% GOI 2062 (MD 19/09/2062)	1.85
8.18% State Developement Loan-Tamilnadu 2028 (MD	0.26
19/12/2028)	0.20
8.19% Karnataka SDL (23/01/2029)	0.17
7.63% GOI 2059 (MD 17/06/2059)	0.12
Corporate Debt	37.05
7.39% SBI Cards & Payment Ltd NCD (MD 15/09/2025)	4.38
7.80% Can Fin Homes Ltd. NCD MD (24/11/2025)	4.26
7.80% HDFC Bank NCD AA-010 MD (06/09/2032)(HDFC)	3.09
5.72% Axis Finance Limited (MD 21/06/24)	3.01
5.40% Kotak Mahindra Prime Ltd NCD (MD 20/09/2024)	2.99
6.35% HDB Financial Services Ltd NCD (MD 11/09/2026)	2.95
7.95% Mindspace-Reit NCD MD (27/07/2027)	2.05
8.83% ONGC Petro Additions Limited NCD	
(MD 10/03/2025)	1.86
7.60% Grasim Industries Ltd. NCD (MD 04/06/2024)	1.83
9.05% Reliance Industries Ltd NCD (MD 17/10/2028)	1.34
7.38% Cholamandalam Invt And Fin Co Ltd NCD	1.22
(MD 31/07/2024)	1.22
7.58% Godrej Industries Ltd. NCD MD (28/09/28) (Step Up	1.19
10.90% AU Small Finance Bank Limited NCD	1.02
(MD 30/05/2025)	
8.00% HDFC Bank. NCD Aa-009 MD (27/07/2032)(HDFC)	1.00
7.85% LIC Housing Finance Ltd NCD (MD 18/08/2032)	0.99
8.44% HDFC Bank. NCD MD (01/06/2026)(HDFC)	0.62
8.55% LIC Housing Finance Ltd. NCD (MD 14/08/2025)	0.62
6.48% Sundaram Finance Ltd. NCD (MD 15/05/2026)	0.59
7.05% Power Finance Corpn. Ltd. NCD (MD 09/08/2030)	0.59
Sr-205 A 6.52% India Grid Trust NCD (MD 07/04/2025)	0.27
9.37% Power Finance Corporation Ltd NCD	0.34
(MD 19/08/2024)	0.25
8.85% Axis Bank NCD (MD 05/12/2024)	0.25
8.05% NTPC Ltd NCD (MD 05/05/2026)-Series 60	0.25
8.55% HDFC Bank NCD (MD 27/03/2029)(HDFC)	0.13
8.25%Rural Electrification Co.Ltd GOI Serviced	
(MD 26/03/2030	0.13
8.40% IDFC First Bank Tier 2(Call 27/06/28)	0.40
(MD 27/06/2033)	0.13
MAIL Banasita CDI 0 8 Others	E C 2
MMI, Deposits, CBLO & Others	5.62
Trep-01 Sep 2023	2.98
Cash & Cash Equivalent	2.64

Income Advantage Guaranteed	
Government Securities	47.63
7.36% GOI 2052 (MD 12/09/2052)	26.28
7.54% GOI 2036 (MD 23/05/2036)	7.37
7.25% GOI 2063 (MD 12/06/2063)	6.48
7.57% GOI (MD 17/06/2033)	3.36
8.18% State Developement Loan-Tamilnadu 2028	2.70
(MD 19/12/2028)	
8.30% GOI 2040 (MD 02/07/2040)	1.44
Corporate Debt	48.92
8.51% NABARD NCD (MD 19/12/2033) Series Ltif 3C	6.95
10.90% AU Small Finance Bank Limited NCD	6.83
(MD 30/05/2025)	0.05
6.59% Rashtriya Chem. & Fertilizers Ltd. NCD	6.16
(MD 31/01/2025) 8.14% Nuclear Power Corpn Of India Ltd	
(MD 25/03/2026) Sr-X	5.31
6.67% HDFC Life Insurance Co Ltd Call(29/07/25)	
MD(29/07/30)	4.98
7.68% Power Finance Corporation Ltd (MD 15/07/2030)	
Sr 201	3.68
8.50% NHPC Ltd NCD Sr-T Strrp L (MD 14/07/2030)	3.43
9.25% Power Grid Corporation Ltd NCD (MD 09/03/2027)	2.74
8.14% Nuclear Power Corpn Of India Ltd (MD 25/03/2027)	2.00
Sr-Xx 8.70% Power Finance Corporation Ltd. NCD	
(MD 14/05/2025)	2.00
5.27% NABARD NCD Sr 22B (MD 23/07/2024)	1.54
7.34% Power Finance Corpn. Ltd. NCD (MD 29/09/2035)	1.28
8.30% Rural Electrification CrpltdNCD GOI S-VIII	0.68
MD 25/03/202	0.00
8.03% Aditya Birla Finance Ltd Subdebt NCD	0.67
(MD 24/06/2033) 7.93% Power Grid Corporation NCD (MD 20/05/2028) [L]	0.66
7.93% Fower ond corporation NCD (MD 20/05/2028) [L]	U.00
MMI, Deposits, CBLO & Others	3.45
Trep-01 Sep 2023	0.29
7.5	

rigules in percentage	***/
Cook O Cook Emphysical	2.10
Cash & Cash Equivalent	3.16
Protector Fund	
Government Securities	50.95
7.26% GOI 2032 (MD 22/08/2032)	13.49
7.36% GOI 2052 (MD 12/09/2052)	10.78
7.54% GOI 2036 (MD 23/05/2036)	6.87
7.38% GOI 2027 (MD 20/06/2027)	5.41
7.88% GOI 2030 (MD 19/03/2030)	5.21
6.99% GOI 2051 (MD 15/12/2051)	3.24
6.54% GOI 2032 (MD 17/01/2032)	3.12
7.63% GOI 2059 (MD 17/06/2059) 7.30% GOI 2053 (MD 19/06/2053)	1.39 0.84
8.32% GOI (MD 02/08/2032)	0.61
·	
Corporate Debt	36.17
7.49% NHAI NCD MD (01/08/2029)	8.34
5.65% Bajaj Finance Limited NCD (MD 10/05/2024)	7.62
6.48% Sundaram Finance Ltd. NCD (MD 15/05/2026)	5.09
8.05% HDFC Bank NCD (MD 22/10/2029)-W003 Sr(HDFC)	3.42
5.70% Kotak Mahindra Prime Ltd NCD (MD 19/07/2024)	3.14
8.00% HDFC Bank. NCD Aa-009 MD (27/07/2032)(HDFC)	2.40
9.25% Power Grid Corporation Ltd NCD (MD 09/03/2027)	1.76
8.03% Aditya Birla Finance Ltd Subdebt NCD	1.41
(MD 24/06/2033)	1.71
7.58% Godrej Industries Ltd. NCD MD (28/09/28) (Step	0.98
Up 7.20% Power Finance Corpn. Ltd. NCD (MD 10/08/2035)	0.81
	0.61
8.70% Power Finance Corporation Ltd. NCD (MD 14/05/2025)	0.34
7.60% Grasim Industries Ltd. NCD (MD 04/06/2024)	0.34
8.40% Power Grid Corporation NCD (MD 27/05/2030) [L]	0.28
8.95% Power Finance Corpn.Ltd.NCD 64.III(A&B)	
(MD 30/03/2025)	0.24
	0.53
Equity	9.53
HDFC Bank Limited	1.23
Reliance Industries Limited ICICI Bank Limited	0.84
Infosys Limited	0.47
ITC Limited	0.43
Larsen And Toubro Limited	0.31
Tata Consultancy Services Limited	0.26
Axis Bank Limited	0.25
Kotak Mahindra Bank Limited	0.25
Hindustan Unilever Limited	0.23
Bharti Airtel Limited	0.23
State Bank Of India	0.19
Sun Pharmaceuticals Industries Limited	0.17
Bajaj Finance Limited	0.17
Maruti Suzuki India Limited	0.16
Ultratech Cement Limited	0.14
Mahindra And Mahindra Limited	0.14
Tata Steel Limited	0.13
Asian Paints Limited	0.13
NTPC Limited PI Industries Limited	0.12
Titan Company Limited	0.12
Tata Motors Limited	0.12
SBI Life Insurance Company Limited	0.12
HCL Technologies Limited	0.09
Bajaj Finserv Limited	0.09
Trent Ltd	0.08
Cipla Limited FV 2	0.08
Hindalco Industries Limited	0.08
Power Grid Corporation Of India Limited	0.08
Crompton Greaves Consumer Electricals Limited	0.07
SRF Limited	0.07
IndusInd Bank Limited	0.06
Godrej Consumer Products Limited	0.06
GAIL (India) Limited	0.06
Bajaj Auto Limited Dr. Roddy Laboratorios	0.06
Dr Reddy Laboratories	0.06
Apollo Hospitals Enterprise Limited	0.06
Piramal Enterprises Limited Voltas Limited	0.06
Oil And Natural Gas Corporation Limited	0.06
Nestle India Limited	0.05
Bharat Petroleum Corporation Limited	0.05
UPL Limited	0.05
Muthoot Finance Limited	0.05
Nippon Life India Assets Management Ltd	0.05
The second secon	3.00

Cash & Cash Equivalent	1.71
MMI, Deposits, CBLO & Others Trep-01 Sep 2023	1.64
· , ,	
HDFC Standard Life Insurance Company Limited	0.01
Bank Of Baroda	0.02
Ashok Leyland Limited FV 1	0.02
Bharat Forge Limited FV 2 Siemens Limited	0.02
Tata Power Company Limited	0.02
Marico Limited	0.02
Dabur India Limited	0.02
Zee Entertainment Enterprises Limited	0.02
Ambuja Cements Limited	0.02
Divis Laboratories Limited	0.03
SBI Cards And Payments Services Limited	0.03
Aavas Financiers Limited Tata Consumer Products Ltd	0.03
Hero Motocorp Limited	0.03
Navin Fluorine International Limited	0.03
LTIMindtree Limited	0.03
Havells India Limited	0.03
Wipro Limited	0.03
ACC Limited	0.03
Iubilant Foodworks Limited	0.0
Adani Ports And Special Economic Zone Limited	0.02
Cera Sanitaryware Limited	0.04
Eicher Motors Limited	0.04
Interglobe Aviation Limited	0.04
Tech Mahindra Limited	0.04
UTI Asset Management Company Limited	0.04
Info Edge (India) Ltd Uniparts India Limited	0.04
Equitas Small Finance Bank Ltd	0.04
Britannia Industries Limited	0.04
DLF Limited	0.04
Bharat Electronics Limited	0.0
Indian Oil Corporation Limited	0.0
Limited	0.05

Builder Fund	
Government Securities	41.47
7.36% GOI 2052 (MD 12/09/2052)	13.27
7.54% GOI 2036 (MD 23/05/2036)	9.03
7.26% GOI 2032 (MD 22/08/2032)	8.05
6.54% GOI 2032 (MD 17/01/2032)	4.23
7.88% GOI 2030 (MD 19/03/2030)	4.15
8.30% GOI 2040 (MD 02/07/2040)	1.54
7.38% GOI 2027 (MD 20/06/2027)	0.61
7.30% GOI 2053 (MD 19/06/2053)	0.60

Corporate Debt	34.92
5.70% Kotak Mahindra Prime Ltd NCD (MD 19/07/2024)	7.89
7.10% NABARD GOI Fully Serviced NCD (MD 08/02/2030)	5.90
6.00% HDFC Bank. NCD Z-001 MD (29/05/2026)(HDFC)	5.77
9.25% Power Grid Corporation Ltd NCD (MD 09/03/2027)	3.36
8.12% Export Import Bank Of India NCD (MD 25/04/2031) Sr-T02	2.06
8.85% Axis Bank NCD (MD 05/12/2024)	2.03
8.29% MTNL NCD (MD 28/11/2024) Series Iv-D 2014	2.02
8.45% HDFC Bank. NCD MD (18/05/2026) (Series P - 012) (HDFC)	1.63
9.39% Power Finance Corporation Ltd NCD (MD 27/08/2029)	1.08
7.79% REC Limited NCD 2030 (MD 21/05/2030)	0.97
9.45% Power Finance Corpn NCD (01/09/2026) Series 77 B	0.76
9.39% Power Finance Corporation Ltd NCD (MD 27/08/2024)	0.61
9.05% Reliance Industries Ltd NCD (MD 17/10/2028)	0.42
8.49% L And T Infra Debt Fund Ltd NCD (MD 28/01/2025)	0.40
Equity	19.95

2.37

1.65

1.46

1.07

0.83

0.72

0.66

0.62

HDFC Bank Limited

ICICI Bank Limited

Axis Bank Limited

Infosys Limited

ITC Limited

Reliance Industries Limited

Larsen And Toubro Limited

Tata Consultancy Services Limited

Himdunatan Hailanna Lincita d	0.55
Hindustan Unilever Limited State Bank Of India	
	0.54
Kotak Mahindra Bank Limited	0.51
Bajaj Finance Limited	0.41
Bharti Airtel Limited	0.39
Sun Pharmaceuticals Industries Limited	0.30
Ultratech Cement Limited	0.29
Mahindra And Mahindra Limited	0.29
Titan Company Limited	0.29
HCL Technologies Limited	0.26
Tata Motors Limited	0.25
Tata Steel Limited	0.25
Maruti Suzuki India Limited	0.25
Asian Paints Limited	0.23
Tech Mahindra Limited	0.23
Power Grid Corporation Of India Limited	0.22
NTPC Limited	0.21
Archean Chemicals Limited	0.19
IndusInd Bank Limited	0.13
Bajaj Finserv Limited	0.18
SBI Life Insurance Company Limited	0.17
Nestle India Limited	0.17
Hindalco Industries Limited	0.17
Jio Financial Services Ltd	0.16
Bajaj Auto Limited	0.14
Bharat Electronics Limited	0.14
Cipla Limited FV 2	0.14
Trent Ltd	0.14
Ambuja Cements Limited	0.12
Dr Reddy Laboratories	0.11
Britannia Industries Limited	0.11
GAIL (India) Limited	0.11
Ajanta Pharma Ltd	0.11
Cholamandalam Investment And Finance Company Ltd	0.11
Tata Consumer Products Ltd	0.11
Oil And Natural Gas Corporation Limited	0.11
Adani Ports And Special Economic Zone Limited	0.11
Glaxosmithkline Pharmaceuticals Limited	0.10
Divis Laboratories Limited	0.10
Bharat Petroleum Corporation Limited	0.10
Wipro Limited	0.10
Biocon Limited	0.10
Uniparts India Limited	0.09
Tata Power Company Limited	0.09
Eicher Motors Limited	0.09
Marico Limited	0.08
Bharat Forge Limited FV 2	0.08
SRF Limited	0.08
Info Edge (India) Ltd	0.08
Hero Motocorp Limited	0.08
LTIMindtree Limited	0.07
Circums Limited	
Siemens Limited	0.07
HDFC Standard Life Insurance Company Limited	0.07
HDFC Standard Life Insurance Company Limited Interglobe Aviation Limited	0.07 0.07
HDFC Standard Life Insurance Company Limited Interglobe Aviation Limited UPL Limited	0.07 0.07 0.07
HDFC Standard Life Insurance Company Limited Interglobe Aviation Limited UPL Limited Dabur India Limited	0.07 0.07
HDFC Standard Life Insurance Company Limited Interglobe Aviation Limited UPL Limited Dabur India Limited Ashok Leyland Limited FV 1	0.07 0.07 0.07
HDFC Standard Life Insurance Company Limited Interglobe Aviation Limited UPL Limited Dabur India Limited	0.07 0.07 0.07 0.07
HDFC Standard Life Insurance Company Limited Interglobe Aviation Limited UPL Limited Dabur India Limited Ashok Leyland Limited FV 1	0.07 0.07 0.07 0.07 0.06
HDFC Standard Life Insurance Company Limited Interglobe Aviation Limited UPL Limited Dabur India Limited Ashok Leyland Limited FV 1 Indian Oil Corporation Limited	0.07 0.07 0.07 0.07 0.06 0.06
HDFC Standard Life Insurance Company Limited Interglobe Aviation Limited UPL Limited Dabur India Limited Ashok Leyland Limited FV 1 Indian Oil Corporation Limited ACC Limited	0.07 0.07 0.07 0.07 0.06 0.06
HDFC Standard Life Insurance Company Limited Interglobe Aviation Limited UPL Limited Dabur India Limited Ashok Leyland Limited FV 1 Indian Oil Corporation Limited ACC Limited Havells India Limited PI Industries Limited	0.07 0.07 0.07 0.07 0.06 0.06 0.06
HDFC Standard Life Insurance Company Limited Interglobe Aviation Limited UPL Limited Dabur India Limited Ashok Leyland Limited FV 1 Indian Oil Corporation Limited ACC Limited Havells India Limited	0.07 0.07 0.07 0.07 0.06 0.06 0.06 0.06
HDFC Standard Life Insurance Company Limited Interglobe Aviation Limited UPL Limited Dabur India Limited Ashok Leyland Limited FV 1 Indian Oil Corporation Limited ACC Limited Havells India Limited PI Industries Limited SBI Cards And Payments Services Limited Bank Of Baroda	0.07 0.07 0.07 0.07 0.06 0.06 0.06 0.06 0.06 0.05
HDFC Standard Life Insurance Company Limited Interglobe Aviation Limited UPL Limited Dabur India Limited Ashok Leyland Limited FV 1 Indian Oil Corporation Limited ACC Limited Havells India Limited PI Industries Limited SBI Cards And Payments Services Limited Bank Of Baroda ICICI Lombard General Insurance Company Limited	0.07 0.07 0.07 0.07 0.06 0.06 0.06 0.06
HDFC Standard Life Insurance Company Limited Interglobe Aviation Limited UPL Limited Dabur India Limited Ashok Leyland Limited FV 1 Indian Oil Corporation Limited ACC Limited Havells India Limited PI Industries Limited SBI Cards And Payments Services Limited Bank Of Baroda ICICI Lombard General Insurance Company Limited Apollo Hospitals Enterprise Limited	0.07 0.07 0.07 0.07 0.06 0.06 0.06 0.06
HDFC Standard Life Insurance Company Limited Interglobe Aviation Limited UPL Limited Dabur India Limited Ashok Leyland Limited FV 1 Indian Oil Corporation Limited ACC Limited Havells India Limited PI Industries Limited SBI Cards And Payments Services Limited Bank Of Baroda ICICI Lombard General Insurance Company Limited Apollo Hospitals Enterprise Limited Godrej Consumer Products Limited	0.07 0.07 0.07 0.07 0.06 0.06 0.06 0.06
HDFC Standard Life Insurance Company Limited Interglobe Aviation Limited UPL Limited Dabur India Limited Ashok Leyland Limited FV 1 Indian Oil Corporation Limited ACC Limited Havells India Limited PI Industries Limited SBI Cards And Payments Services Limited Bank Of Baroda ICICI Lombard General Insurance Company Limited Apollo Hospitals Enterprise Limited Godrej Consumer Products Limited Page Industries Limited	0.07 0.07 0.07 0.07 0.06 0.06 0.06 0.06
HDFC Standard Life Insurance Company Limited Interglobe Aviation Limited UPL Limited Dabur India Limited Ashok Leyland Limited FV 1 Indian Oil Corporation Limited ACC Limited Havells India Limited PI Industries Limited SBI Cards And Payments Services Limited Bank Of Baroda ICICI Lombard General Insurance Company Limited Apollo Hospitals Enterprise Limited Godrej Consumer Products Limited Page Industries Limited Crompton Greaves Consumer Electricals Limited	0.07 0.07 0.07 0.07 0.06 0.06 0.06 0.06
HDFC Standard Life Insurance Company Limited Interglobe Aviation Limited UPL Limited Dabur India Limited Ashok Leyland Limited FV 1 Indian Oil Corporation Limited ACC Limited Havells India Limited PI Industries Limited SBI Cards And Payments Services Limited Bank Of Baroda ICICI Lombard General Insurance Company Limited Apollo Hospitals Enterprise Limited Godrej Consumer Products Limited Page Industries Limited	0.07 0.07 0.07 0.07 0.06 0.06 0.06 0.06
HDFC Standard Life Insurance Company Limited Interglobe Aviation Limited UPL Limited Dabur India Limited Ashok Leyland Limited FV 1 Indian Oil Corporation Limited ACC Limited Havells India Limited PI Industries Limited SBI Cards And Payments Services Limited Bank Of Baroda ICICI Lombard General Insurance Company Limited Apollo Hospitals Enterprise Limited Godrej Consumer Products Limited Page Industries Limited Crompton Greaves Consumer Electricals Limited Zee Entertainment Enterprises Limited	0.07 0.07 0.07 0.07 0.06 0.06 0.06 0.05 0.05 0.05 0.05 0.05
HDFC Standard Life Insurance Company Limited Interglobe Aviation Limited UPL Limited Dabur India Limited Ashok Leyland Limited FV 1 Indian Oil Corporation Limited ACC Limited Havells India Limited PI Industries Limited SBI Cards And Payments Services Limited Bank Of Baroda ICICI Lombard General Insurance Company Limited Apollo Hospitals Enterprise Limited Godrej Consumer Products Limited Page Industries Limited Crompton Greaves Consumer Electricals Limited Zee Entertainment Enterprises Limited MMI, Deposits, CBLO & Others	0.07 0.07 0.07 0.07 0.06 0.06 0.06 0.05 0.05 0.05 0.05 0.05
HDFC Standard Life Insurance Company Limited Interglobe Aviation Limited UPL Limited Dabur India Limited Ashok Leyland Limited FV 1 Indian Oil Corporation Limited ACC Limited Havells India Limited PI Industries Limited SBI Cards And Payments Services Limited Bank Of Baroda ICICI Lombard General Insurance Company Limited Apollo Hospitals Enterprise Limited Godrej Consumer Products Limited Page Industries Limited Crompton Greaves Consumer Electricals Limited Zee Entertainment Enterprises Limited	0.07 0.07 0.07 0.07 0.06 0.06 0.06 0.05 0.05 0.05 0.05 0.05

Datancei Funu	
Government Securities	59.54
7.38% GOI 2027 (MD 20/06/2027)	24.26
7.54% GOI 2036 (MD 23/05/2036)	12.34
7.26% GOI 2032 (MD 22/08/2032)	9.69
7.36% GOI 2052 (MD 12/09/2052)	7.25
36	

3	, ,
7.30% GOI 2053 (MD 19/06/2053)	2.40
6.54% GOI 2032 (MD 17/01/2032)	2.31
8.28% GOI (MD 15/02/2032)	1.28
Corporate Debt	11.97
5.75% Sundaram Finance Ltd. NCD (MD 07/05/2024)	5.24
5.65% Bajaj Finance Limited NCD (MD 10/05/2024)	4.76
8.03% Aditya Birla Finance Ltd Subdebt NCD (MD 24/06/2033)	1.98
Equity	24.77
HDFC Bank Limited Reliance Industries Limited	2.96 1.98
ICICI Bank Limited	1.75
Infosys Limited	1.45
ITC Limited	1.01
Tata Consultancy Services Limited	0.89
Larsen And Toubro Limited	0.80
Axis Bank Limited Hindustan Unilever Limited	0.80
Kotak Mahindra Bank Limited	0.65
State Bank Of India	0.58
Bajaj Finance Limited	0.52
Bharti Airtel Limited	0.48
Ultratech Cement Limited	0.44
Mahindra And Mahindra Limited	0.38
Titan Company Limited Sun Pharmaceuticals Industries Limited	0.37
HCL Technologies Limited	0.34
NTPC Limited	0.33
Tata Motors Limited	0.32
Tata Steel Limited	0.29
Maruti Suzuki India Limited	0.29
Archean Chemicals Limited Tech Mahindra Limited	0.28
Asian Paints Limited	0.27
Bajaj Finserv Limited	0.25
Nestle India Limited	0.24
Power Grid Corporation Of India Limited	0.22
IndusInd Bank Limited	0.22
SBI Life Insurance Company Limited Hindalco Industries Limited	0.22
Bajaj Auto Limited	0.20
Jio Financial Services Ltd	0.20
Cipla Limited FV 2	0.16
Dr Reddy Laboratories Adani Ports And Special Economic Zone Limited	0.16
Trent Ltd	0.16
Ambuja Cements Limited	0.15
Wipro Limited	0.15
Bharat Petroleum Corporation Limited	0.14
Ajanta Pharma Ltd	0.14
Apollo Hospitals Enterprise Limited GAIL (India) Limited	0.14
Tata Consumer Products Ltd	0.14
Oil And Natural Gas Corporation Limited	0.13
Bharat Electronics Limited	0.13
Britannia Industries Limited	0.13
Tata Power Company Limited	0.13
Cholamandalam Investment And Finance Company Limited	0.12
Divis Laboratories Limited	0.12
Biocon Limited	0.12
Eicher Motors Limited	0.11
Uniparts India Limited	0.11
Indian Oil Corporation Limited LTIMindtree Limited	0.10
Hero Motocorp Limited	0.10
DLF Limited	0.10
Siemens Limited	0.09
SRF Limited	0.09
HDFC Standard Life Insurance Company Limited	0.09
Dabur India Limited Ashak Leyland Limited EV 1	0.09
Ashok Leyland Limited FV 1 UPL Limited	0.09
Info Edge (India) Ltd	0.03
Bharat Forge Limited FV 2	0.08
The state of the s	

Interglobe Aviation Limited

Bank Of Baroda

0.08

0.07

ACC Limited	0.07
Havells India Limited	0.07
ICICI Lombard General Insurance Company Limited	0.06
Godrej Consumer Products Limited	0.06
Page Industries Limited	0.06
Zee Entertainment Enterprises Limited	0.06
SBI Cards And Payments Services Limited	0.05
Marico Limited	0.04
PI Industries Limited	0.03
MMI, Deposits, CBLO & Others	3.72
Trep-01 Sep 2023	2.53
Cash & Cash Equivalent	1.19

MMI, Deposits, CBLO & Others	3.72
Trep-01 Sep 2023 Cash & Cash Equivalent	2.53
Enhancer Fund	1.19
	22.22
Government Securities 7.26% GOI 2032 (MD 22/08/2032)	33.23 5.66
7.36% GOI 2052 (MD 12/09/2052)	3.75
7.54% GOI 2036 (MD 23/05/2036)	3.03
8.60% GOI 2028 (MD 02/06/2028)	2.45
7.25% GOI 2063 (MD 12/06/2063)	1.89
7.88% G0I 2030 (MD 19/03/2030)	1.46
8.33% GOI 2036 (07/06/2036)	1.29
6.99% GOI 2051 (MD 15/12/2051)	1.27
7.17% GOI 2028 (MD 08/01/2028)	1.16
7.59% GOI 2026 (MD 11/01/2026)	0.69
5.79% GOI 2029 (MD 26/12/2029)	0.65
6.22% GOI 2035 (MD 16/03/2035)	0.63
7.50% GOI 2034 (10.08.2034)	0.63
7.57% GOI (MD 17/06/2033)	0.59
7.38% GOI 2027 (MD 20/06/2027)	0.57
7.73% GOI 2034 (MD 19/12/2034)	0.48
8.22% State Developement -Punjab Spl 2026	
(MD 30/03/2026)	0.42
7.27% GOI (MD 08/04/2026)	0.42
7.10% GOI SGRB 2028 (MD27/01/2028)	0.34
7.69% GOI 2043 (MD 17/06/2043)	0.34
3.28% GOI 2027 (MD 21/09/2027)	0.32
5.54% GOI 2032 (MD 17/01/2032)	0.32
3.32% GOI (MD 02/08/2032)	0.32
5.19% GOI 2034 (MD 16/09/2034)	0.23
3.30% GOI 2042 (MD 31/12/2042)	0.22
3.97% GOI 2030 (MD 05/12/2030)	0.18
3.35% State Developement -Gujrat 2029 (MD 06/03/2029)	0.17
8.43% State Developement Loan-Tn2028 (MD 07/03/2028)	0.17
6.18% GOI (MD 04/11/2024)	0.16
7.40% GOI 2062 (MD 19/09/2062)	0.16
0% STRIPS GOI 2051(MD 15/06/2025)	0.15
0% STRIPS GOI 2051(MD 15/12/2026)	0.14
8.20% GOI Oil SPL Bond 2023 (MD - 10/11/2023)	0.13
8.24% GOI 2033 (MD 10/11/2033)	0.12
8.17% GOI 2044 (MD 01/12/2044)	0.12
0% STRIPS GOI 2033(MD 10/11/2025)	0.12
6.95% GOI 2061 (MD 16/12/2061)	0.11
0% STRIPS GOI 2041 (MD 12/06/2029)	0.11
7.32% Telangana SGS 2048 (MD 17/05/2048)	0.11
0% STRIPS GOI 2033(MD 10/11/2026)	0.11
0% STRIPS GOI 2041 (MD 12/12/2029)	0.11
0% STRIPS GOI 2041 (MD 12/06/2030)	0.10
0% STRIPS GOI 2041 (MD 12/12/2030)	0.10
0% STRIPS GOI 2041 (MD 12/06/2031)	0.10
0% STRIPS GOI 2036(MD 07/06/2027)	0.10
0% STRIPS GOI 2041(MD 12/12/2031)	0.09
5,5 5 5 001 20 + 1 (mb 12/12/2051)	0.03

0% STRIPS GOI 2041 (MD 12/06/2032)

0% STRIPS GOI 2036(MD 07/06/2028)	0.09
0% STRIPS GOI 2041(MD 12/12/2032)	0.09
0% STRIPS GOI 2061(MD 22/08/2025)	0.07
8.24% GOI (MD 15/02/2027)	0.07
0% STRIPS GOI 2040(MD 02/07/2027)	0.07
8.83% GOI 2023 (MD 25/11/2023)	0.07
10.18% GOI 2026 (M/D. 11.09.2026)	0.06
8.30% Fertilizer Co GOI (MD 07/12/2023)	0.05
0% STRIPS GOI 2061(MD 22/02/2030)	0.05
0% STRIPS GOI 2033(MD 10/05/2027)	0.05
0% STRIPS GOI 2033(MD 10/11/2027)	0.05
0% STRIPS GOI 2033(MD 10/05/2028)	0.05
0% STRIPS GOI 2033(MD 10/05/2025)	0.05
6.97% GOI 2026 (MD 06/09/2026)	0.04
6.13% GOI 2028 (MD 04.06.2028)	0.04
0% STRIPS GOI 2036(MD 07/06/2025)	0.04
8.33% GOI 2026 (MD 09/07/2026)	0.03
8.20% GOI 2025 (MD 24/09/2025)	0.03
7.41% GOI 2036 (MD 19/12/2036)	0.03
8.03% FCI Spl Bonds (MD 15/12/2024)	0.03
7.32% GOI 2024 (MD 28/01/2024)	0.03
8.83% GOI 2041 (MD 12/12/2041)	0.03
0% STRIPS GOI 2040(MD 02/01/2027)	0.03
7.06% GOI 2028 (MD 10/04/2028)	0.02
7.06% GOI 2046 (MD 10/10/2046)	0.02
0% STRIPS GOI 2061(MD 22/08/2027)	0.02
7.40% GOI 2035 (MD 09/09/2035)	0.02
7.18% State Developement Loan-Maharashtra2022	0.02
(MD 28/06/2029) 8.26% GOI 2027 (MD - 02/08/2027)	0.02
7.62% GOI 2039 (MD 15/09/2039)	0.01
8.20% GOI Oil (MD 12/02/2024)	0.01
8.40% Oil Mkt Co GOI Bond 2026 (MD 29/03/2026)	0.01
7.63% GOI 2059 (MD 17/06/2059)	0.01
7.59% GOI 2029 (MD 20/03/2029)	0.01
0% STRIPS GOI 2061(MD 22/02/2027)	0.004
0% STRIPS GOI 2061(MD 22/02/2028)	0.003
7.95% GOI Fertilizers Co Spl Bonds (MD 18/02/2026)	0.003
8.23% FCI GOI Bond 2027 (MD 12/02/2027)	0.002
9.23% GOI 2043 (MD 23/12/2043)	0.001
8.00% Oil Mkt Co GOI Bond 2026	0.001
6.90% Oil Mkt Co GOI Bond 2026 (MD 04/02/2026)	0.001
Corporate Debt	30.35
7.44% NTPC Ltd NCD (MD 25/08/2032)	1.64
6.69% NTPC Ltd NCD (MD 13/09/2031)	1.57
7.30% Power Grid Corporation NCD (MD 19/06/2027) 8.90% SBI 10 Year Basel 3 Compliant Tier 2 SR	1.23
1(02/11/28)	0.87
5.23% NABARD NCD Sr 22C (MD 31/01/2025)	0.80
8.30% REC Limited NCD 2029 (MD 25/06/2029) 8.30% Rural Electrification CrpltdNCD GOI S-VIII	0.68
MD 25/03/202	0.64
7.00% India Infradebt Ltd NCD (MD 12/11/2025) 9.05% Reliance Industries Ltd NCD (MD 17/10/2028)	0.60
7.50% Apollo Tyres Limited Maturity 20Th Oct 2023	0.59
9.39% Power Finance Corporation Ltd NCD (MD	0.46
27/08/2029) 9.05 HDFC Bank. NCD Series U-001 (MD 16/10/2028)	0.44
(HDFC) 8.45% IRFC NCD (MD 04/12/2028)	0.44
7.93% Power Finance Corpn. Ltd. NCD (MD 31/12/2029)	0.43
8.27% Rural Electrification Corpn. Ltd. NCD	0.42
(MD 06/02/2025) 8.03% Power Finance Corporation Ltd NCD	
(MD 06/02/2025)	0.42

6.45% Cholamandalam Invt And Fin Co Ltd NCD	
(MD 22/02/2027)	0.41
(MD 23/02/2024) 5.65% Bajaj Finance Limited NCD (MD 10/05/2024)	0.41
5.67% Balkrishna Industries Limited (MD 27/04/2025)	0.40
6.92% IRFC NCD (MD 31/08/2031)	0.40
6.44% HDFC Bank Ltd. Infra Bond NCD (MD 27/09/2028)	0.39
6.80% SBI 15 Year Basel 3 Tier 2 [Call 21/8/30]	0.39
(21/08/2035) 8.08% Can Fin Homes Ltd. NCD MD (23/03/2026)	0.37
8.30% Cholamandalam Invt And Fin Co Ltd NCD	
(MD 12/12/2025)	0.37
8.63% L And T Infra Debt Fund Ltd NCD	0.34
(MD 07/01/2026) Series 8.57% Rural Electrification Corpn. Ltd. NCD	0.27
(MD 21/12/2024) 7.75% LIC Housing Finance Ltd NCD (MD 23/11/2027)	0.34
Tr 353	0.33
10.70% IRFC NCD (MD 11/09/2023)	0.30
7.33% LIC Housing Finance Ltd NCD (MD 12/02/2025) 8.00% Hindustan Petroleum Corp Ltd NCD	0.26
(MD 25/04/2024)	0.25
7.80% Can Fin Homes Ltd. NCD MD (24/11/2025)	0.25
7.38% Cholamandalam Invt And Fin Co Ltd NCD	0.25
(MD 31/07/2024)	0.23
5.08% HDB Financial Services Ltd NCD (MD 28/11/2023) Sr-160	0.25
7.05% Embassy-Reit NCD MD (18/10/2026)	0.25
[Call-18/04/26] 6.70% Can Fin Homes Ltd. NCD MD (25/02/2025)	0.24
7.15% Bajaj Finance Limited NCD (MD 02/12/2031)	0.24
8.25%Rural Electrification Co.Ltd GOI Serviced	
(MD 26/03/2030) 6.90% The Ramco Cements Ltd NCD Series H	0.24
(MD 24/03/2027)	0.24
8.40% IDFC First Bank Tier 2(Call 27/06/28) (MD 27/06/2033)	0.24
8.50% Cholamandalam Invt And Fin Co Ltd NCD	0.23
(MD 27/03/2026) 8.85% Axis Bank NCD (MD 05/12/2024)	0.22
7.78% (Step Up) HDFC Bank NCD (MD 27/03/2027)	
(HDFC) 10.90% AU Small Finance Bank Limited NCD	0.22
(MD 30/05/2025)	0.21
8.93% Power Grid Corporation Of India Ltd NCD (MD 20/10/2025	0.20
7.58% Godrej Industries Ltd. NCD MD (28/09/28)	0.19
(Step Up 8.23% Rural Electrification Corpn. Ltd. NCD	
(MD 23/01/2025)	0.18
× 1.2% Export Import Rank Of India NCD (MD 25/04/2031)	
8.12% Export Import Bank Of India NCD (MD 25/04/2031) Sr-T02	0.17
Sr-T02 8.80% LIC Housing Finance Ltd NCD (MD 25/01/2029)	0.17
Sr-T02 8.80% LIC Housing Finance Ltd NCD (MD 25/01/2029) HDB Financial Services Ltd. Zcb(5.85%XIRR)NCD	
Sr-T02 8.80% LIC Housing Finance Ltd NCD (MD 25/01/2029)	0.17
Sr-T02 8.80% LIC Housing Finance Ltd NCD (MD 25/01/2029) HDB Financial Services Ltd. Zcb(5.85%XIRR)NCD (MD 26/04/2024) 8.70% Power Grid Corporation NCD (MD 15/07/2028) [C]	0.17
Sr-T02 8.80% LIC Housing Finance Ltd NCD (MD 25/01/2029) HDB Financial Services Ltd. Zcb(5.85%XIRR)NCD (MD 26/04/2024)	0.17 0.17 0.17
Sr-T02 8.80% LIC Housing Finance Ltd NCD (MD 25/01/2029) HDB Financial Services Ltd. Zcb(5.85%XIRR)NCD (MD 26/04/2024) 8.70% Power Grid Corporation NCD (MD 15/07/2028) [C] 8.50% NHPC Ltd NCD Sr-T Strrp K (MD 14/07/2029)	0.17 0.17 0.17 0.17
Sr-T02 8.80% LIC Housing Finance Ltd NCD (MD 25/01/2029) HDB Financial Services Ltd. Zcb(5.85%XIRR)NCD (MD 26/04/2024) 8.70% Power Grid Corporation NCD (MD 15/07/2028) [C] 8.50% NHPC Ltd NCD Sr-T Strrp K (MD 14/07/2029) 8.50% NHPC Ltd NCD Sr-T Strrp J (MD 14/07/2028) 8.51% NABARD NCD (MD 19/12/2033) Series Ltif 3C 8.14% Nuclear Power Corpn 0f India Ltd	0.17 0.17 0.17 0.17 0.17
Sr-T02 8.80% LIC Housing Finance Ltd NCD (MD 25/01/2029) HDB Financial Services Ltd. Zcb(5.85%XIRR)NCD (MD 26/04/2024) 8.70% Power Grid Corporation NCD (MD 15/07/2028) [C] 8.50% NHPC Ltd NCD Sr-T Strrp K (MD 14/07/2029) 8.50% NHPC Ltd NCD Sr-T Strrp J (MD 14/07/2028) 8.51% NABARD NCD (MD 19/12/2033) Series Ltif 3C	0.17 0.17 0.17 0.17 0.17 0.17 0.17
Sr-T02 8.80% LIC Housing Finance Ltd NCD (MD 25/01/2029) HDB Financial Services Ltd. Zcb(5.85%XIRR)NCD (MD 26/04/2024) 8.70% Power Grid Corporation NCD (MD 15/07/2028) [C] 8.50% NHPC Ltd NCD Sr-T Strrp K (MD 14/07/2029) 8.50% NHPC Ltd NCD Sr-T Strrp J (MD 14/07/2028) 8.51% NABARD NCD (MD 19/12/2033) Series Ltif 3C 8.14% Nuclear Power Corpn 0f India Ltd (MD 25/03/2026) SR-X 8.32% Power Grid Corporation 0f India Ltd NCD (MD 23/12/2025)	0.17 0.17 0.17 0.17 0.17 0.17 0.17 0.17
Sr-T02 8.80% LIC Housing Finance Ltd NCD (MD 25/01/2029) HDB Financial Services Ltd. Zcb(5.85%XIRR)NCD (MD 26/04/2024) 8.70% Power Grid Corporation NCD (MD 15/07/2028) [C] 8.50% NHPC Ltd NCD Sr-T Strrp K (MD 14/07/2029) 8.50% NHPC Ltd NCD Sr-T Strrp J (MD 14/07/2028) 8.51% NABARD NCD (MD 19/12/2033) Series Ltif 3C 8.14% Nuclear Power Corpn Of India Ltd (MD 25/03/2026) SR-X 8.32% Power Grid Corporation Of India Ltd NCD (MD 23/12/2025) 7.86% LIC Housing Finance Ltd. NCD (MD 17/05/2027)	0.17 0.17 0.17 0.17 0.17 0.17 0.17 0.17 0.17
Sr-T02 8.80% LIC Housing Finance Ltd NCD (MD 25/01/2029) HDB Financial Services Ltd. Zcb(5.85%XIRR)NCD (MD 26/04/2024) 8.70% Power Grid Corporation NCD (MD 15/07/2028) [C] 8.50% NHPC Ltd NCD Sr-T Strrp K (MD 14/07/2029) 8.50% NHPC Ltd NCD Sr-T Strrp J (MD 14/07/2028) 8.51% NABARD NCD (MD 19/12/2033) Series Ltif 3C 8.14% Nuclear Power Corpn Of India Ltd (MD 25/03/2026) SR-X 8.32% Power Grid Corporation Of India Ltd NCD (MD 23/12/2025) 7.86% LIC Housing Finance Ltd. NCD (MD 16/11/2023)	0.17 0.17 0.17 0.17 0.17 0.17 0.17 0.17 0.17
Sr-T02 8.80% LIC Housing Finance Ltd NCD (MD 25/01/2029) HDB Financial Services Ltd. Zcb(5.85%XIRR)NCD (MD 26/04/2024) 8.70% Power Grid Corporation NCD (MD 15/07/2028) [C] 8.50% NHPC Ltd NCD Sr-T Strrp K (MD 14/07/2029) 8.50% NHPC Ltd NCD Sr-T Strrp J (MD 14/07/2028) 8.51% NABARD NCD (MD 19/12/2033) Series Ltif 3C 8.14% Nuclear Power Corpn 0f India Ltd (MD 25/03/2026) SR-X 8.32% Power Grid Corporation 0f India Ltd NCD (MD 23/12/2025) 7.86% LIC Housing Finance Ltd. NCD (MD 17/05/2027) 6.8975% LIC Housing Finance Ltd NCD (MD 16/11/2023) 7.20% Power Grid Corporation NCD (MD 09/08/2027)	0.17 0.17 0.17 0.17 0.17 0.17 0.17 0.17 0.17
Sr-T02 8.80% LIC Housing Finance Ltd NCD (MD 25/01/2029) HDB Financial Services Ltd. Zcb(5.85%XIRR)NCD (MD 26/04/2024) 8.70% Power Grid Corporation NCD (MD 15/07/2028) [C] 8.50% NHPC Ltd NCD Sr-T Strrp K (MD 14/07/2029) 8.50% NHPC Ltd NCD Sr-T Strrp J (MD 14/07/2028) 8.51% NABARD NCD (MD 19/12/2033) Series Ltif 3C 8.14% Nuclear Power Corpn Of India Ltd (MD 25/03/2026) SR-X 8.32% Power Grid Corporation Of India Ltd NCD (MD 23/12/2025) 7.86% LIC Housing Finance Ltd. NCD (MD 16/11/2023)	0.17 0.17 0.17 0.17 0.17 0.17 0.17 0.17 0.17
Sr-T02 8.80% LIC Housing Finance Ltd NCD (MD 25/01/2029) HDB Financial Services Ltd. Zcb(5.85%XIRR)NCD (MD 26/04/2024) 8.70% Power Grid Corporation NCD (MD 15/07/2028) [C] 8.50% NHPC Ltd NCD Sr-T Strrp K (MD 14/07/2029) 8.50% NHPC Ltd NCD Sr-T Strrp J (MD 14/07/2028) 8.51% NABARD NCD (MD 19/12/2033) Series Ltif 3C 8.14% Nuclear Power Corpn Of India Ltd (MD 25/03/2026) SR-X 8.32% Power Grid Corporation Of India Ltd NCD (MD 23/12/2025) 7.86% LIC Housing Finance Ltd. NCD (MD 17/05/2027) 6.8975% LIC Housing Finance Ltd NCD (MD 16/11/2023) 7.20% Power Grid Corporation NCD (MD 09/08/2027) 6.80% Embassy-Reit NCD MD (07/09/2026)	0.17 0.17 0.17 0.17 0.17 0.17 0.17 0.17 0.17 0.17 0.16
Sr-T02 8.80% LIC Housing Finance Ltd NCD (MD 25/01/2029) HDB Financial Services Ltd. Zcb(5.85%XIRR)NCD (MD 26/04/2024) 8.70% Power Grid Corporation NCD (MD 15/07/2028) [C] 8.50% NHPC Ltd NCD Sr-T Strrp K (MD 14/07/2029) 8.50% NHPC Ltd NCD Sr-T Strrp J (MD 14/07/2028) 8.51% NABARD NCD (MD 19/12/2033) Series Ltif 3C 8.14% Nuclear Power Corpn 0f India Ltd (MD 25/03/2026) SR-X 8.32% Power Grid Corporation 0f India Ltd NCD (MD 23/12/2025) 7.86% LIC Housing Finance Ltd. NCD (MD 16/11/2023) 7.20% Power Grid Corporation NCD (MD 09/08/2027) 6.80% Embassy-Reit NCD MD (07/09/2026) [Call-07/03/26] 7.44% Power Finance Corpn. Ltd. NCD (MD 11/06/2027) 7.79% Power Finance Corpn. Ltd. NCD (MD 12/07/2030)	0.17 0.17 0.17 0.17 0.17 0.17 0.17 0.17 0.17 0.17 0.16
Sr-T02 8.80% LIC Housing Finance Ltd NCD (MD 25/01/2029) HDB Financial Services Ltd. Zcb(5.85%XIRR)NCD (MD 26/04/2024) 8.70% Power Grid Corporation NCD (MD 15/07/2028) [C] 8.50% NHPC Ltd NCD Sr-T Strrp K (MD 14/07/2029) 8.50% NHPC Ltd NCD Sr-T Strrp J (MD 14/07/2028) 8.51% NABARD NCD (MD 19/12/2033) Series Ltif 3C 8.14% Nuclear Power Corpn Of India Ltd (MD 25/03/2026) SR-X 8.32% Power Grid Corporation Of India Ltd NCD (MD 23/12/2025) 7.86% LIC Housing Finance Ltd. NCD (MD 17/05/2027) 6.8975% LIC Housing Finance Ltd NCD (MD 16/11/2023) 7.20% Power Grid Corporation NCD (MD 09/08/2027) 6.80% Embassy-Reit NCD MD (07/09/2026) [Call-07/03/26] 7.44% Power Finance Corpn. Ltd. NCD (MD 11/06/2027) 7.79% Power Finance Corpn. Ltd. NCD (MD 22/07/2030) 8.30% Rural Electrification Corpn. Ltd. NCD	0.17 0.17 0.17 0.17 0.17 0.17 0.17 0.17 0.17 0.17 0.16 0.16
Sr-T02 8.80% LIC Housing Finance Ltd NCD (MD 25/01/2029) HDB Financial Services Ltd. Zcb(5.85%XIRR)NCD (MD 26/04/2024) 8.70% Power Grid Corporation NCD (MD 15/07/2028) [C] 8.50% NHPC Ltd NCD Sr-T Strrp K (MD 14/07/2029) 8.50% NHPC Ltd NCD Sr-T Strrp J (MD 14/07/2028) 8.51% NABARD NCD (MD 19/12/2033) Series Ltif 3C 8.14% Nuclear Power Corpn 0f India Ltd (MD 25/03/2026) SR-X 8.32% Power Grid Corporation 0f India Ltd NCD (MD 23/12/2025) 7.86% LIC Housing Finance Ltd. NCD (MD 16/11/2023) 7.20% Power Grid Corporation NCD (MD 09/08/2027) 6.80% Embassy-Reit NCD MD (07/09/2026) [Call-07/03/26] 7.44% Power Finance Corpn. Ltd. NCD (MD 11/06/2027) 7.79% Power Finance Corpn. Ltd. NCD (MD 12/07/2030)	0.17 0.17 0.17 0.17 0.17 0.17 0.17 0.17 0.17 0.17 0.16 0.16 0.16
Sr-T02 8.80% LIC Housing Finance Ltd NCD (MD 25/01/2029) HDB Financial Services Ltd. Zcb(5.85%XIRR)NCD (MD 26/04/2024) 8.70% Power Grid Corporation NCD (MD 15/07/2028) [C] 8.50% NHPC Ltd NCD Sr-T Strrp K (MD 14/07/2029) 8.50% NHPC Ltd NCD Sr-T Strrp J (MD 14/07/2028) 8.51% NABARD NCD (MD 19/12/2033) Series Ltif 3C 8.14% Nuclear Power Corpo of India Ltd (MD 25/03/2026) SR-X 8.32% Power Grid Corporation Of India Ltd NCD (MD 23/12/2025) 7.86% LIC Housing Finance Ltd. NCD (MD 17/05/2027) 6.8975% LIC Housing Finance Ltd NCD (MD 16/11/2023) 7.20% Power Grid Corporation NCD (MD 09/08/2027) 6.80% Embassy-Reit NCD MD (07/09/2026) [Call-07/03/26] 7.44% Power Finance Corpn. Ltd. NCD (MD 11/06/2027) 7.79% Power Finance Corpn. Ltd. NCD (MD 22/07/2030) 8.30% Rural Electrification Corpn. Ltd. NCD (MD 10/04/2025) 7.95% HDFC Bank NCD (MD 27/07/2027) (HDFC)	0.17 0.17 0.17 0.17 0.17 0.17 0.17 0.17 0.17 0.16 0.16 0.16 0.15 0.14
Sr-T02 8.80% LIC Housing Finance Ltd NCD (MD 25/01/2029) HDB Financial Services Ltd. Zcb(5.85%XIRR)NCD (MD 26/04/2024) 8.70% Power Grid Corporation NCD (MD 15/07/2028) [C] 8.50% NHPC Ltd NCD Sr-T Strrp K (MD 14/07/2029) 8.50% NHPC Ltd NCD Sr-T Strrp J (MD 14/07/2028) 8.51% NABARD NCD (MD 19/12/2033) Series Ltif 3C 8.14% Nuclear Power Corpn 0f India Ltd (MD 25/03/2026) SR-X 8.32% Power Grid Corporation Of India Ltd NCD (MD 23/12/2025) 7.86% LIC Housing Finance Ltd. NCD (MD 16/11/2023) 7.20% Power Grid Corporation NCD (MD 09/08/2027) 6.8975% LIC Housing Finance Ltd NCD (MD 16/11/2023) 7.20% Power Grid Corporation NCD (MD 09/08/2027) 6.80% Embassy-Reit NCD MD (07/09/2026) [Call-07/03/26] 7.44% Power Finance Corpn. Ltd. NCD (MD 11/06/2027) 7.79% Power Finance Corpn. Ltd. NCD (MD 22/07/2030) 8.30% Rural Electrification Corpn. Ltd. NCD (MD 10/04/2025) 7.95% Mindspace-Reit NCD MD (27/07/2027) 8.55% HDFC Bank NCD (MD 27/03/2029)(HDFC) 8.14% Nuclear Power Corpn 0f India Ltd	0.17 0.17 0.17 0.17 0.17 0.17 0.17 0.17 0.17 0.16 0.16 0.16 0.15 0.14
Sr-T02 8.80% LIC Housing Finance Ltd NCD (MD 25/01/2029) HDB Financial Services Ltd. Zcb(5.85%XIRR)NCD (MD 26/04/2024) 8.70% Power Grid Corporation NCD (MD 15/07/2028) [C] 8.50% NHPC Ltd NCD Sr-T Strrp K (MD 14/07/2029) 8.50% NHPC Ltd NCD Sr-T Strrp J (MD 14/07/2028) 8.51% NABARD NCD (MD 19/12/2033) Series Ltif 3C 8.14% Nuclear Power Corpo fol India Ltd (MD 25/03/2026) SR-X 8.32% Power Grid Corporation Of India Ltd NCD (MD 23/12/2025) 7.86% LIC Housing Finance Ltd. NCD (MD 17/05/2027) 6.8975% LIC Housing Finance Ltd NCD (MD 16/11/2023) 7.20% Power Grid Corporation NCD (MD 09/08/2027) 6.80% Embassy-Reit NCD MD (07/09/2026) [Call-07/03/26] 7.44% Power Finance Corpn. Ltd. NCD (MD 11/06/2027) 7.79% Power Finance Corpn. Ltd. NCD (MD 12/07/2030) 8.30% Rural Electrification Corpn. Ltd. NCD (MD 10/04/2025) 7.95% Mindspace-Reit NCD MD (27/07/2027)	0.17 0.17 0.17 0.17 0.17 0.17 0.17 0.17 0.17 0.16 0.16 0.16 0.15 0.14 0.14
Sr-T02 8.80% LIC Housing Finance Ltd NCD (MD 25/01/2029) HDB Financial Services Ltd. Zcb(5.85%XIRR)NCD (MD 26/04/2024) 8.70% Power Grid Corporation NCD (MD 15/07/2028) [C] 8.50% NHPC Ltd NCD Sr-T Strrp K (MD 14/07/2029) 8.50% NHPC Ltd NCD Sr-T Strrp J (MD 14/07/2028) 8.51% NABARD NCD (MD 19/12/2033) Series Ltif 3C 8.14% Nuclear Power Corpn 0f India Ltd (MD 25/03/2026) SR-X 8.32% Power Grid Corporation 0f India Ltd NCD (MD 23/12/2025) 7.86% LIC Housing Finance Ltd. NCD (MD 17/05/2027) 6.8975% LIC Housing Finance Ltd NCD (MD 16/11/2023) 7.20% Power Grid Corporation NCD (MD 09/08/2027) 6.80% Embassy-Reit NCD MD (07/09/2026) [Call-07/03/26] 7.44% Power Finance Corpn. Ltd. NCD (MD 11/06/2027) 7.79% Power Finance Corpn. Ltd. NCD (MD 12/07/2030) 8.30% Rural Electrification Corpn. Ltd. NCD (MD 10/04/2025) 7.95% Mindspace-Reit NCD MD (27/07/2027) 8.55% HDFC Bank NCD (MD 27/03/2029)(HDFC) 8.14% Nuclear Power Corpn 0f India Ltd (MD 25/03/2027) SR-XX	0.17 0.17 0.17 0.17 0.17 0.17 0.17 0.17 0.17 0.16 0.16 0.16 0.15 0.14 0.13
Sr-T02 8.80% LIC Housing Finance Ltd NCD (MD 25/01/2029) HDB Financial Services Ltd. Zcb(5.85%XIRR)NCD (MD 26/04/2024) 8.70% Power Grid Corporation NCD (MD 15/07/2028) [C] 8.50% NHPC Ltd NCD Sr-T Strrp K (MD 14/07/2029) 8.50% NHPC Ltd NCD Sr-T Strrp J (MD 14/07/2028) 8.51% NABARD NCD (MD 19/12/2033) Series Ltif 3C 8.14% Nuclear Power Corpn Of India Ltd (MD 25/03/2026) SR-X 8.32% Power Grid Corporation Of India Ltd NCD (MD 23/12/2025) 7.86% LIC Housing Finance Ltd. NCD (MD 17/05/2027) 6.8975% LIC Housing Finance Ltd NCD (MD 16/11/2023) 7.20% Power Grid Corporation NCD (MD 09/08/2027) 6.80% Embassy-Reit NCD MD (07/09/2026) [Call-07/03/26] 7.44% Power Finance Corpn. Ltd. NCD (MD 11/06/2027) 7.79% Power Finance Corpn. Ltd. NCD (MD 22/07/2030) 8.30% Rural Electrification Corpn. Ltd. NCD (MD 10/04/2025) 7.95% Mindspace-Reit NCD MD (27/07/2027) 8.55% HDFC Bank NCD (MD 27/03/2029)(HDFC) 8.14% Nuclear Power Corpn Of India Ltd (MD 25/03/2027) SR-XX 8.13% Power Grid Corporation NCD (MD 25/04/2026) [G]	0.17 0.17 0.17 0.17 0.17 0.17 0.17 0.17 0.17 0.16 0.16 0.16 0.16 0.14 0.14 0.13 0.13
Sr-T02 8.80% LIC Housing Finance Ltd NCD (MD 25/01/2029) HDB Financial Services Ltd. Zcb(5.85%XIRR)NCD (MD 26/04/2024) 8.70% Power Grid Corporation NCD (MD 15/07/2028) [C] 8.50% NHPC Ltd NCD Sr-T Strrp K (MD 14/07/2029) 8.50% NHPC Ltd NCD Sr-T Strrp J (MD 14/07/2028) 8.51% NABARD NCD (MD 19/12/2033) Series Ltif 3C 8.14% Nuclear Power Corpo for India Ltd (MD 25/03/2026) SR-X 8.32% Power Grid Corporation Of India Ltd NCD (MD 23/12/2025) 7.86% LIC Housing Finance Ltd. NCD (MD 17/05/2027) 6.8975% LIC Housing Finance Ltd NCD (MD 16/11/2023) 7.20% Power Grid Corporation NCD (MD 09/08/2027) 6.80% Embassy-Reit NCD MD (07/09/2026) [Call-07/03/26] 7.44% Power Finance Corpn. Ltd. NCD (MD 11/06/2027) 7.79% Power Finance Corpn. Ltd. NCD (MD 22/07/2030) 8.30% Rural Electrification Corpn. Ltd. NCD (MD 10/04/2025) 7.95% Mindspace-Reit NCD MD (27/07/2027) 8.55% HDFC Bank NCD (MD 27/03/2029)(HDFC) 8.14% Nuclear Power Corpn of India Ltd (MD 25/03/2027) SR-XX 8.13% Power Grid Corporation NCD (MD 25/04/2026) [G] 8.13% Power Grid Corporation NCD (MD 25/04/2026) [F]	0.17 0.17 0.17 0.17 0.17 0.17 0.17 0.17 0.17 0.16 0.16 0.16 0.15 0.14 0.13 0.13
Sr-T02 8.80% LIC Housing Finance Ltd NCD (MD 25/01/2029) HDB Financial Services Ltd. Zcb(5.85%XIRR)NCD (MD 26/04/2024) 8.70% Power Grid Corporation NCD (MD 15/07/2028) [C] 8.50% NHPC Ltd NCD Sr-T Strrp K (MD 14/07/2029) 8.50% NHPC Ltd NCD Sr-T Strrp J (MD 14/07/2028) 8.51% NABARD NCD (MD 19/12/2033) Series Ltif 3C 8.14% Nuclear Power Corpn Of India Ltd (MD 25/03/2026) SR-X 8.32% Power Grid Corporation Of India Ltd NCD (MD 23/12/2025) 7.86% LIC Housing Finance Ltd. NCD (MD 17/05/2027) 6.8975% LIC Housing Finance Ltd NCD (MD 16/11/2023) 7.20% Power Grid Corporation NCD (MD 09/08/2027) 6.80% Embassy-Reit NCD MD (07/09/2026) [Call-07/03/26] 7.44% Power Finance Corpn. Ltd. NCD (MD 11/06/2027) 7.79% Power Finance Corpn. Ltd. NCD (MD 12/07/2030) 8.30% Rural Electrification Corpn. Ltd. NCD (MD 10/04/2025) 7.95% Mindspace-Reit NCD MD (27/07/2027) 8.55% HDFC Bank NCD (MD 27/03/2029)(HDFC) 8.14% Nuclear Power Corpn Of India Ltd (MD 25/03/2027) SR-XX 8.13% Power Grid Corporation NCD (MD 25/04/2026) [G] 8.13% Power Grid Corporation NCD (MD 25/04/2026) [F] 8.13% Power Grid Corporation NCD (MD 25/04/2026) [F] 8.13% Power Grid Corporation NCD (MD 25/04/2026) [F] 8.13% Power Grid Torporation NCD (MD 25/04/2026) [F] 8.49% LAnd T Infra Debt Fund Ltd NCD (MD 18/08/2032)	0.17 0.17 0.17 0.17 0.17 0.17 0.17 0.17 0.17 0.16 0.16 0.16 0.15 0.14 0.13 0.13 0.13
Sr-T02 8.80% LIC Housing Finance Ltd NCD (MD 25/01/2029) HDB Financial Services Ltd. Zcb(5.85%XIRR)NCD (MD 26/04/2024) 8.70% Power Grid Corporation NCD (MD 15/07/2028) [C] 8.50% NHPC Ltd NCD Sr-T Strrp K (MD 14/07/2029) 8.50% NHPC Ltd NCD Sr-T Strrp J (MD 14/07/2028) 8.51% NABARD NCD (MD 19/12/2033) Series Ltif 3C 8.14% Nuclear Power Corpn 0f India Ltd (MD 25/03/2026) SR-X 8.32% Power Grid Corporation Of India Ltd NCD (MD 23/12/2025) 7.86% LIC Housing Finance Ltd. NCD (MD 17/05/2027) 6.8975% LIC Housing Finance Ltd. NCD (MD 16/11/2023) 7.20% Power Grid Corporation NCD (MD 09/08/2027) 6.80% Embassy-Reit NCD MD (07/09/2026) [Call-07/03/26] 7.44% Power Finance Corpn. Ltd. NCD (MD 11/06/2027) 7.79% Power Finance Corpn. Ltd. NCD (MD 11/06/2027) 7.79% Power Finance Corpn. Ltd. NCD (MD 22/07/2030) 8.30% Rural Electrification Corpn. Ltd. NCD (MD 10/04/2025) 7.95% Mindspace-Reit NCD MD (27/07/2027) 8.55% HDFC Bank NCD (MD 27/03/2029)(HDFC) 8.14% Nuclear Power Corpn 0f India Ltd (MD 25/03/2027) SR-XX 8.13% Power Grid Corporation NCD (MD 25/04/2026) [G] 8.13% Power Grid Corporation NCD (MD 25/04/2026) [F] 8.13% Power Grid Corporation NCD (MD 25/04/2026) [F] 8.13% Power Grid Corporation NCD (MD 25/04/2026) [F] 8.49% L And T Infra Debt Fund Ltd NCD (MD 18/08/2032) 6.90% Rural Electrification Corpn.Ltd.NCD	0.17 0.17 0.17 0.17 0.17 0.17 0.17 0.17 0.17 0.16 0.16 0.16 0.15 0.14 0.13 0.13 0.13 0.12 0.12
Sr-T02 8.80% LIC Housing Finance Ltd NCD (MD 25/01/2029) HDB Financial Services Ltd. Zcb(5.85%XIRR)NCD (MD 26/04/2024) 8.70% Power Grid Corporation NCD (MD 15/07/2028) [C] 8.50% NHPC Ltd NCD Sr-T Strrp K (MD 14/07/2029) 8.50% NHPC Ltd NCD Sr-T Strrp J (MD 14/07/2028) 8.51% NABARD NCD (MD 19/12/2033) Series Ltif 3C 8.14% Nuclear Power Corpn 0f India Ltd (MD 25/03/2026) SR-X 8.32% Power Grid Corporation Of India Ltd NCD (MD 23/12/2025) 7.86% LIC Housing Finance Ltd. NCD (MD 17/05/2027) 6.8975% LIC Housing Finance Ltd NCD (MD 16/11/2023) 7.20% Power Grid Corporation NCD (MD 09/08/2027) 6.80% Embassy-Reit NCD MD (07/09/2026) [Call-07/03/26] 7.44% Power Finance Corpn. Ltd. NCD (MD 11/06/2027) 7.79% Power Finance Corpn. Ltd. NCD (MD 22/07/2030) 8.30% Rural Electrification Corpn. Ltd. NCD (MD 10/04/2025) 7.95% Mindspace-Reit NCD MD (27/07/2027) 8.55% HDFC Bank NCD (MD 27/03/2029)(HDFC) 8.14% Nuclear Power Corpn 0f India Ltd (MD 25/03/2027) SR-XX 8.13% Power Grid Corporation NCD (MD 25/04/2026) [G] 8.13% Power Grid Corporation NCD (MD 25/04/2026) [F] 8.13% Power Grid Corporation NCD (MD 25/04/2026) [F] 8.13% Power Grid Corporation NCD (MD 25/04/2026) [F] 8.49% L And T Infra Debt Fund Ltd NCD (MD 18/08/2032)	0.17 0.17 0.17 0.17 0.17 0.17 0.17 0.17 0.16 0.16 0.16 0.15 0.14 0.13 0.13 0.13 0.12 0.12
Sr-T02 8.80% LIC Housing Finance Ltd NCD (MD 25/01/2029) HDB Financial Services Ltd. Zcb(5.85%XIRR)NCD (MD 26/04/2024) 8.70% Power Grid Corporation NCD (MD 15/07/2028) [C] 8.50% NHPC Ltd NCD Sr-T Strrp K (MD 14/07/2029) 8.50% NHPC Ltd NCD Sr-T Strrp J (MD 14/07/2028) 8.51% NABARD NCD (MD 19/12/2033) Series Ltif 3C 8.14% Nuclear Power Corpn 0f India Ltd (MD 25/03/2026) SR-X 8.32% Power Grid Corporation 0f India Ltd NCD (MD 23/12/2025) 7.86% LIC Housing Finance Ltd. NCD (MD 17/05/2027) 6.8975% LIC Housing Finance Ltd. NCD (MD 16/11/2023) 7.20% Power Grid Corporation NCD (MD 09/08/2027) 6.80% Embassy-Reit NCD MD (07/09/2026) [Call-07/03/26] 7.44% Power Finance Corpn. Ltd. NCD (MD 11/06/2027) 7.79% Power Finance Corpn. Ltd. NCD (MD 12/07/2030) 8.30% Rural Electrification Corpn. Ltd. NCD (MD 10/04/2025) 7.95% Mindspace-Reit NCD MD (27/07/2027) 8.15% HDFC Bank NCD (MD 27/03/2029)(HDFC) 8.14% Nuclear Power Corpn 0f India Ltd (MD 25/03/2027) SR-XX 8.13% Power Grid Corporation NCD (MD 25/04/2026) [G] 8.13% Power Grid Corporation NCD (MD 25/04/2026) [F] 8.13% Power Grid Corporation NCD (MD 25/04/2024) [E] 8.49% L And T Infra Debt Fund Ltd NCD (MD 18/08/2022) 6.80% Rural Electrification Corpn. Ltd. NCD (MD 28/01/2025) 7.85% LIC Housing Finance Ltd NCD (MD 18/08/2022) 6.90% Rural Electrification Corpn.Ltd.NCD	0.17 0.17 0.17 0.17 0.17 0.17 0.17 0.17 0.17 0.16 0.16 0.16 0.15 0.14 0.13 0.13 0.13 0.12 0.12 0.12

0.09

8.45% HDFC Bank. NCD MD (18/05/2026)	0.10
(Series P - 012)(HDFC) 7.92% ABFL NCD (MD 27/12/2027)	0.09
8.02% Bpcl Ltd NCD (MD 11/03/2024)	0.09
9.75% Cholamandalam Invt And Fin Co Ltd NCD	0.09
(MD 23/08/2028)	
8.85% Power Finance Corpn. Ltd. NCD (MD 25/05/2029) 9.50% Gruh Finance Ltd NCD (MD 30/10/28) F 016	0.09
8.67% Power Finance Corporation Ltd NCD Bs-	
179(MD18/11/2028)	0.09
9.25% Power Grid Corporation Ltd NCD (MD 09/03/2027) 8.54% NHPC Ltd NCD (MD 26/11/2029) (SR S2)	0.09
8.37% Rural Electrification Corpn. Ltd. NCD	0.09
(MD 07/12/2028)	0.09
8.54% NHPC Ltd NCD (MD 26/11/2028) (SR S2)	0.09
8.55% Rural Electrification Corpn.Ltd.NCD (MD 09/08/2028)	0.09
8.40% IRFC NCD (MD 08/01/2029)	0.09
8.35% IRFC NCD (MD 13/03/2029)	0.09
8.54% NHPC Ltd NCD (MD 26/11/2027) (SR S2)	0.09
8.65% India Infradebt Ltd NCD (MD 21/03/2026) Series Ii	0.09
8.15% Power Grid Corporation NCD (MD 09/03/2030). 8.40% Nuclear Power Corp Of India Ltd (B)	0.09
(MD 28/11/2026) Se	0.08
8.54% NHPC Ltd NCD (MD 26/11/2026) (SR S2)	0.08
8.50% NHPC Ltd NCD Sr-T Strrp H (MD 14/07/2026)	0.08
8.54% NHPC Ltd NCD (MD 26/11/2025) (SR S2)	0.08
9.39% Power Finance Corporation Ltd NCD (MD 27/08/2024)	0.08
9.34% HDFC Bank. NCD MD (28/08/2024)(HDFC)	0.08
9.70% HDB Fin.Ser.Ltd NCD T-Ii S-2014I/1/7Sub	0.08
(MD 20/06/2024) 9.30% India Infradebt Ltd NCD (MD 19/06/2024) Series I	0.08
8.54% NHPC Ltd NCD (MD 26/11/2024) (SR S2)	0.08
8.49% NHPC Ltd NCD (MD 26/11/2024) (SR S1)	0.08
8.60% Power Finance Corporation Ltd NCD	0.08
(MD 07/08/2024)	
7.93% Power Grid Corporation NCD (MD 20/05/2027) [K] 8.15% Power Grid Corporation NCD (MD 09/03/2025)	0.08
7.93% Power Grid Corporation NCD (MD 20/05/2026) [J]	0.08
7.93% Power Grid Corporation NCD (MD 20/05/2025) [I]	0.08
7.68% Power Finance Corporation Ltd (MD 15/07/2030)	0.08
Sr 201 8.54% NHPC Ltd NCD (MD 26/11/2023) (SR S2)	0.08
8.49% NHPC Ltd NCD (MD 26/11/2023) (Sr S1)	0.08
7.93% Power Grid Corporation NCD (MD 20/05/2024) [H]	0.08
7.60% Axis Bank Ltd NCD (MD 20/10/2023)	0.08
7.25% Nuclear Power Corpn Of India Ltd	
(MD 15/12/2028) SR-X	0.08
7.25% Nuclear Power Corpn Of India Ltd (MD 15/12/2027) SR-X	0.08
7.41% Power Finance Corpn. Ltd. NCD (MD 25/02/2030)	0.08
7.25% Nuclear Power Corpn Of India Ltd	0.08
(MD 15/12/2030) SR-X 7.25% Nuclear Power Corpn Of India Ltd	0.00
(MD 15/12/2029) SR-X	0.08
7.25% Nuclear Power Corpn Of India Ltd	0.08
(MD 15/12/2031) SR-X	
7.25% HDFC Bank NCD (MD 17/06/2030)(HDFC) 7.40% HDFC Bank NCD (MD 28/02/2030)(HDFC)	0.08
8.32% Power Grid Corporation Of India Ltd NCD	
(MD 23/12/2030	0.08
7.93% Power Grid Corporation NCD (MD 20/05/2028) [L] 8.50% LIC Housing Finance Ltd. NCD (MD 24/02/2025)	0.08
Put Optio	0.07
6.48% Sundaram Finance Ltd. NCD (MD 15/05/2026)	0.07
6.59% Rashtriya Chem. & Fertilizers Ltd. NCD (MD	0.07
31/01/2025) 7.77% HDFC Bank. NCD Aa-008 MD (28/06/2027)(HDFC)	0.07
7.60% Grasim Industries Ltd. NCD (MD 04/06/2024)	0.07
7.53% Ultratech Cement Ltd NCD (MD 21/08/2026)	0.07
5.70% Kotak Mahindra Prime Ltd NCD (MD 19/07/2024)	0.07
5.27% NABARD NCD Sr 22B (MD 23/07/2024)	0.06
8.94% Power Finance Corporation Ltd (MD 25/03/2028) 8.45% Bajaj Finance Limited Sub Tier II NCD	0.06
(MD 29/09/2026)	0.05
9.37% Power Finance Corporation Ltd NCD	0.05
(MD 19/08/2024) 7.75% Power Finance Corpn. Ltd. NCD (MD 11/06/2030)	0.05
(MU 19/08/2024) 7.75% Power Finance Corpn. Ltd. NCD (MD 11/06/2030) 7.99% LIC Housing Finance Ltd.NCD (MD 12/07/2029) [Put120721]	0.05

8.40% Nuclear Power Corp Of India Ltd (E)	0.05
(MD 28/11/2029) Se 8.50% NHPC Ltd NCD SR-T STRRP L (MD 14/07/2030)	0.04
8.13% Power Grid Corporation NCD (MD 25/04/2031) [L]	0.04
8.13% Power Grid Corporation NCD (MD 25/04/2030) [K]	0.04
8.13% Power Grid Corporation NCD (MD 25/04/2029) [J]	0.04
8.13% Power Grid Corporation NCD (MD 25/04/2028) [I]	0.04
8.98% Power Finance Corpn Ltd NCD (MD 08/10/24) Put	0.04
(08/10/1	
8.13% Power Grid Corporation NCD (MD 25/04/2027) [H] 9.00 HDFC Bank NCD (MD 29/11/2028) Series U-	0.04
005(HDFC)	0.04
7.52% NHPC Ltd NCD SR-V2 STRRP E (MD 06/06/2027)	0.04
8.55% LIC Housing Finance Ltd. NCD (MD 14/08/2025)	0.03
7.85% Power Finance Corpn. Ltd. NCDpfc-Bs-177	0.03
(MD 03/04/2028)	
7.34% Power Finance Corpn. Ltd. NCD (MD 29/09/2035) 5.45% NTPC Ltd NCD (MD 15/10/2025)	0.03
8.93% Power Grid Corporation Of India Ltd NCD	
(MD 20/10/2029	0.03
8.93% Power Grid Corporation Of India Ltd NCD	0.03
(MD 20/10/2028) 9.45% Power Finance Corpn NCD (01/09/2026) Series	
77 B	0.03
8.93% Power Grid Corporation Of India Ltd NCD	0.00
(MD 20/10/2027)	0.03
8.93% Power Grid Corporation Of India Ltd NCD	0.03
(MD 20/10/2026) 8.93% Power Grid Corporation Of India Ltd NCD	
(MD 20/10/2024)	0.03
8.93% Power Grid Corporation Of India Ltd NCD	0.02
(MD 20/10/2023)	
8.00% HDFC Bank. NCD Aa-009 MD (27/07/2032)(HDFC)	0.02
9.24% LIC Housing Finance Ltd NCD (MD 30/09/2024)	0.02
7.86 % Nexus Select Trust (MD 16.06.2026)	0.02
7.79% REC Limited NCD 2030 (MD 21/05/2030)	0.02
7.20% Power Finance Corpn. Ltd. NCD (MD 10/08/2035)	0.02
7.13% LIC Housing Finance Ltd NCD (MD 28/11/2031)	0.01
	0.01
8.70% Power Finance Corporation Ltd. NCD	0.01
8.70% Power Finance Corporation Ltd. NCD (MD 14/05/2025)	0.01
8.70% Power Finance Corporation Ltd. NCD	0.01
8.70% Power Finance Corporation Ltd. NCD (MD 14/05/2025) 5.50% Britannia Bonus NCD (MD 03/06/2024) 8.49% NTPC Ltd Bonus NCD Part Redemption MD (25/03/2025) (FV)	0.01
8.70% Power Finance Corporation Ltd. NCD (MD 14/05/2025) 5.50% Britannia Bonus NCD (MD 03/06/2024) 8.49% NTPC Ltd Bonus NCD Part Redemption MD (25/03/2025) (FV) 6.43% Godrej Industries Ltd. NCD MD (26/04/24) (Step	0.01
8.70% Power Finance Corporation Ltd. NCD (MD 14/05/2025) 5.50% Britannia Bonus NCD (MD 03/06/2024) 8.49% NTPC Ltd Bonus NCD Part Redemption MD (25/03/2025) (FV) 6.43% Godrej Industries Ltd. NCD MD (26/04/24) (Step	0.01 0.002 0.002 0.002
8.70% Power Finance Corporation Ltd. NCD (MD 14/05/2025) 5.50% Britannia Bonus NCD (MD 03/06/2024) 8.49% NTPC Ltd Bonus NCD Part Redemption MD (25/03/2025) (FV) 6.43% Godrej Industries Ltd. NCD MD (26/04/24) (Step Up 5.75% Sundaram Finance Ltd. NCD (MD 07/05/2024)	0.01 0.002 0.002 0.002 0.002
8.70% Power Finance Corporation Ltd. NCD (MD 14/05/2025) 5.50% Britannia Bonus NCD (MD 03/06/2024) 8.49% NTPC Ltd Bonus NCD Part Redemption MD (25/03/2025) (FV) 6.43% Godrej Industries Ltd. NCD MD (26/04/24) (Step Up 5.75% Sundaram Finance Ltd. NCD (MD 07/05/2024)	0.01 0.002 0.002 0.002 0.002 30.12
8.70% Power Finance Corporation Ltd. NCD (MD 14/05/2025) 5.50% Britannia Bonus NCD (MD 03/06/2024) 8.49% NTPC Ltd Bonus NCD Part Redemption MD (25/03/2025) (FV) 6.43% Godrej Industries Ltd. NCD MD (26/04/24) (Step Up 5.75% Sundaram Finance Ltd. NCD (MD 07/05/2024) Equity HDFC Bank Limited	0.01 0.002 0.002 0.002 0.002 30.12
8.70% Power Finance Corporation Ltd. NCD (MD 14/05/2025) 5.50% Britannia Bonus NCD (MD 03/06/2024) 8.49% NTPC Ltd Bonus NCD Part Redemption MD (25/03/2025) (FV) 6.43% Godrej Industries Ltd. NCD MD (26/04/24) (Step Up 5.75% Sundaram Finance Ltd. NCD (MD 07/05/2024) Equity HDFC Bank Limited Reliance Industries Limited	0.01 0.002 0.002 0.002 0.002 30.12 3.61 2.49
8.70% Power Finance Corporation Ltd. NCD (MD 14/05/2025) 5.50% Britannia Bonus NCD (MD 03/06/2024) 8.49% NTPC Ltd Bonus NCD Part Redemption MD (25/03/2025) (FV) 6.43% Godrej Industries Ltd. NCD MD (26/04/24) (Step Up 5.75% Sundaram Finance Ltd. NCD (MD 07/05/2024) Equity HDFC Bank Limited Reliance Industries Limited ICICI Bank Limited	0.01 0.002 0.002 0.002 0.002 3.61 2.49 2.14
8.70% Power Finance Corporation Ltd. NCD (MD 14/05/2025) 5.50% Britannia Bonus NCD (MD 03/06/2024) 8.49% NTPC Ltd Bonus NCD Part Redemption MD (25/03/2025) (FV) 6.43% Godrej Industries Ltd. NCD MD (26/04/24) (Step Up 5.75% Sundaram Finance Ltd. NCD (MD 07/05/2024) Equity HDFC Bank Limited Reliance Industries Limited ICICI Bank Limited Infosys Limited	0.01 0.002 0.002 0.002 0.002 30.12 3.61 2.49 2.14 1.57
8.70% Power Finance Corporation Ltd. NCD (MD 14/05/2025) 5.50% Britannia Bonus NCD (MD 03/06/2024) 8.49% NTPC Ltd Bonus NCD Part Redemption MD (25/03/2025) (FV) 6.43% Godrej Industries Ltd. NCD MD (26/04/24) (Step Up 5.75% Sundaram Finance Ltd. NCD (MD 07/05/2024) Equity HDFC Bank Limited Reliance Industries Limited ICICI Bank Limited Infosys Limited ITC Limited	0.01 0.002 0.002 0.002 0.002 30.12 3.61 2.49 2.14 1.57 1.18
8.70% Power Finance Corporation Ltd. NCD (MD 14/05/2025) 5.50% Britannia Bonus NCD (MD 03/06/2024) 8.49% NTPC Ltd Bonus NCD Part Redemption MD (25/03/2025) (FV) 6.43% Godrej Industries Ltd. NCD MD (26/04/24) (Step Up 5.75% Sundaram Finance Ltd. NCD (MD 07/05/2024) Equity HDFC Bank Limited Reliance Industries Limited ICICI Bank Limited Infosys Limited ITC Limited Tata Consultancy Services Limited	0.01 0.002 0.002 0.002 0.002 30.12 3.61 2.49 2.14 1.57 1.18 1.04
8.70% Power Finance Corporation Ltd. NCD (MD 14/05/2025) 5.50% Britannia Bonus NCD (MD 03/06/2024) 8.49% NTPC Ltd Bonus NCD Part Redemption MD (25/03/2025) (FV) 6.43% Godrej Industries Ltd. NCD MD (26/04/24) (Step Up 5.75% Sundaram Finance Ltd. NCD (MD 07/05/2024) Equity HDFC Bank Limited Reliance Industries Limited [ICICI Bank Limited Infosys Limited ITC Limited Tata Consultancy Services Limited Larsen And Toubro Limited	0.01 0.002 0.002 0.002 0.002 30.12 3.61 2.49 2.14 1.57 1.18 1.04 0.97
8.70% Power Finance Corporation Ltd. NCD (MD 14/05/2025) 5.50% Britannia Bonus NCD (MD 03/06/2024) 8.49% NTPC Ltd Bonus NCD Part Redemption MD (25/03/2025) (FV) 6.43% Godrej Industries Ltd. NCD MD (26/04/24) (Step Up 5.75% Sundaram Finance Ltd. NCD (MD 07/05/2024) Equity HDFC Bank Limited Reliance Industries Limited ICICI Bank Limited Infosys Limited Infosys Limited ITC Limited Tata Consultancy Services Limited	0.01 0.002 0.002 0.002 0.002 30.12 3.61 2.49 2.14 1.57 1.18 1.04 0.97 0.94
8.70% Power Finance Corporation Ltd. NCD (MD 14/05/2025) 5.50% Britannia Bonus NCD (MD 03/06/2024) 8.49% NTPC Ltd Bonus NCD Part Redemption MD (25/03/2025) (FV) 6.43% Godrej Industries Ltd. NCD MD (26/04/24) (Step Up 5.75% Sundaram Finance Ltd. NCD (MD 07/05/2024) Equity HDFC Bank Limited Reliance Industries Limited [ICICI Bank Limited Infosys Limited ITC Limited Tata Consultancy Services Limited Larsen And Toubro Limited Hindustan Unilever Limited	0.01 0.002 0.002 0.002 0.002 30.12 3.61 2.49 2.14 1.57 1.18 1.04 0.97
8.70% Power Finance Corporation Ltd. NCD (MD 14/05/2025) 5.50% Britannia Bonus NCD (MD 03/06/2024) 8.49% NTPC Ltd Bonus NCD Part Redemption MD (25/03/2025) (FV) 6.43% Godrej Industries Ltd. NCD MD (26/04/24) (Step Up 5.75% Sundaram Finance Ltd. NCD (MD 07/05/2024) Equity HDFC Bank Limited Reliance Industries Limited ICICI Bank Limited Infosys Limited ITC Limited Tata Consultancy Services Limited Larsen And Toubro Limited Hindustan Unilever Limited Axis Bank Limited Axis Bank Limited	0.01 0.002 0.002 0.002 0.002 3.61 2.49 2.14 1.57 1.18 1.04 0.97 0.94 0.80
8.70% Power Finance Corporation Ltd. NCD (MD 14/05/2025) 5.50% Britannia Bonus NCD (MD 03/06/2024) 8.49% NTPC Ltd Bonus NCD Part Redemption MD (25/03/2025) (FV) 6.43% Godrej Industries Ltd. NCD MD (26/04/24) (Step Up 5.75% Sundaram Finance Ltd. NCD (MD 07/05/2024) Equity HDFC Bank Limited Reliance Industries Limited ICICI Bank Limited Infosys Limited ITC Limited Tata Consultancy Services Limited Larsen And Toubro Limited Hindustan Unilever Limited Axis Bank Limited Kotak Mahindra Bank Limited	0.01 0.002 0.002 0.002 0.002 30.12 3.61 2.49 2.14 1.57 1.18 1.04 0.97 0.94 0.80 0.76
8.70% Power Finance Corporation Ltd. NCD (MD 14/05/2025) 5.50% Britannia Bonus NCD (MD 03/06/2024) 8.49% NTPC Ltd Bonus NCD Part Redemption MD (25/03/2025) (FV) 6.43% Godrej Industries Ltd. NCD MD (26/04/24) (Step Up 5.75% Sundaram Finance Ltd. NCD (MD 07/05/2024) Equity HDFC Bank Limited Reliance Industries Limited ICICI Bank Limited ICICI Bank Limited ITC Limited Tata Consultancy Services Limited Larsen And Toubro Limited Hindustan Unilever Limited Axis Bank Limited Kotak Mahindra Bank Limited Kotak Mahindra Bank Limited	0.01 0.002 0.002 0.002 0.002 30.12 3.61 2.49 2.14 1.57 1.18 1.04 0.97 0.94 0.80 0.76 0.64
8.70% Power Finance Corporation Ltd. NCD (MD 14/05/2025) 5.50% Britannia Bonus NCD (MD 03/06/2024) 8.49% NTPC Ltd Bonus NCD Part Redemption MD (25/03/2025) (FV) 6.43% Godrej Industries Ltd. NCD MD (26/04/24) (Step Up 5.75% Sundaram Finance Ltd. NCD (MD 07/05/2024) Equity HDFC Bank Limited Reliance Industries Limited ICICI Bank Limited Infosys Limited ITC Limited Tata Consultancy Services Limited Larsen And Toubro Limited Hindustan Unilever Limited Kotak Mahindra Bank Limited Bharti Airtel Limited Bharti Airtel Limited Bharti Airtel Limited Bank Of Maharashtra	0.01 0.002 0.002 0.002 0.002 30.12 3.61 2.49 1.57 1.18 1.04 0.97 0.94 0.80 0.76 0.64 0.64
8.70% Power Finance Corporation Ltd. NCD (MD 14/05/2025) 5.50% Britannia Bonus NCD (MD 03/06/2024) 8.49% NTPC Ltd Bonus NCD Part Redemption MD (25/03/2025) (FV) 6.43% Godrej Industries Ltd. NCD MD (26/04/24) (Step Up 5.75% Sundaram Finance Ltd. NCD (MD 07/05/2024) Equity HDFC Bank Limited Reliance Industries Limited [CICI Bank Limited ITC Limited ITC Limited Tata Consultancy Services Limited Larsen And Toubro Limited Hindustan Unilever Limited Kotak Mahindra Bank Limited Bank Jirtel Limited Bank Of India Bajaj Finance Limited Bajaj Finance Limited Mahindra And Mahindra Limited	0.01 0.002 0.002 0.002 0.002 3.61 2.49 2.14 1.57 1.18 1.04 0.97 0.94 0.80 0.76 0.64 0.63 0.58 0.44
8.70% Power Finance Corporation Ltd. NCD (MD 14/05/2025) 5.50% Britannia Bonus NCD (MD 03/06/2024) 8.49% NTPC Ltd Bonus NCD Part Redemption MD (25/03/2025) (FV) 6.43% Godrej Industries Ltd. NCD MD (26/04/24) (Step Up 5.75% Sundaram Finance Ltd. NCD (MD 07/05/2024) Equity HDFC Bank Limited Reliance Industries Limited ICICI Bank Limited Infosys Limited ITC Limited Tata Consultancy Services Limited Larsen And Toubro Limited Hindustan Unilever Limited Kotak Mahindra Bank Limited Bank I Airtel Limited Bank Of India Bajaj Finance Limited Mahindra And Mahindra Limited	0.01 0.002 0.002 0.002 0.002 3.61 2.49 2.14 1.57 1.18 1.04 0.97 0.94 0.80 0.76 0.64 0.63 0.58 0.44 0.42
8.70% Power Finance Corporation Ltd. NCD (MD 14/05/2025) 5.50% Britannia Bonus NCD (MD 03/06/2024) 8.49% NTPC Ltd Bonus NCD Part Redemption MD (25/03/2025) (FV) 6.43% Godrej Industries Ltd. NCD MD (26/04/24) (Step Up 5.75% Sundaram Finance Ltd. NCD (MD 07/05/2024) Equity HDFC Bank Limited Reliance Industries Limited ICICI Bank Limited ITC Limited ITC Limited ITC Limited ITC Limited Larsen And Toubro Limited Hindustan Unilever Limited Kotak Mahindra Bank Limited Bank Of Maharashtra State Bank Of India Bajaj Finance Limited Mahindra And Mahindra Limited Sun Pharmaceuticals Industries Limited Maruti Suzuki India Limited Maruti Suzuki India Limited	0.01 0.002 0.002 0.002 0.002 3.61 2.49 2.14 1.57 1.18 1.04 0.97 0.94 0.80 0.76 0.64 0.63 0.58 0.44 0.42 0.40
8.70% Power Finance Corporation Ltd. NCD (MD 14/05/2025) 5.50% Britannia Bonus NCD (MD 03/06/2024) 8.49% NTPC Ltd Bonus NCD Part Redemption MD (25/03/2025) (FV) 6.43% Godrej Industries Ltd. NCD MD (26/04/24) (Step Up 5.75% Sundaram Finance Ltd. NCD (MD 07/05/2024) Equity HDFC Bank Limited Reliance Industries Limited ICICI Bank Limited Infosys Limited ITC Limited Tata Consultancy Services Limited Larsen And Toubro Limited Hindustan Unilever Limited Kotak Mahindra Bank Limited Bank Of Maharashtra State Bank Of India Bajaj Finance Limited Mahindra And Mahindra Limited Sun Pharmaceuticals Industries Limited Maruti Suzuki India Limited Maruti Suzuki India Limited Maruti Suzuki India Limited Titan Company Limited	0.01 0.002 0.002 0.002 0.002 3.0.12 3.61 2.49 2.14 1.57 1.18 1.04 0.97 0.94 0.60 0.64 0.63 0.58 0.44 0.42 0.40
8.70% Power Finance Corporation Ltd. NCD (MD 14/05/2025) 5.50% Britannia Bonus NCD (MD 03/06/2024) 8.49% NTPC Ltd Bonus NCD Part Redemption MD (25/03/2025) (FV) 6.43% Godrej Industries Ltd. NCD MD (26/04/24) (Step Up 5.75% Sundaram Finance Ltd. NCD (MD 07/05/2024) Equity HDFC Bank Limited Reliance Industries Limited ICICI Bank Limited ITC Limited Tata Consultancy Services Limited Larsen And Toubro Limited Hindustan Unitere Limited Axis Bank Limited Stata Mahindra Bank Limited Bharti Airtel Limited Bharti Airtel Limited Bank Of Maharashtra State Bank Of India Bajaj Finance Limited Mahindra And Mahindra Limited Mahindra And Mahindra Limited Maruti Suzuki India Limited Maruti Suzuki India Limited Ittan Company Limited Ittan Company Limited Ittan Company Limited	0.01 0.002 0.002 0.002 30.12 3.61 2.49 1.157 1.18 1.04 0.97 0.94 0.80 0.76 0.64 0.63 0.58 0.44 0.42 0.40 0.39
8.70% Power Finance Corporation Ltd. NCD (MD 14/05/2025) 5.50% Britannia Bonus NCD (MD 03/06/2024) 8.49% NTPC Ltd Bonus NCD Part Redemption MD (25/03/2025) (FV) 6.43% Godrej Industries Ltd. NCD MD (26/04/24) (Step Up 5.75% Sundaram Finance Ltd. NCD (MD 07/05/2024) Equity HDFC Bank Limited Reliance Industries Limited ICICI Bank Limited ITC Limited Tata Consultancy Services Limited ITC Limited Tata Consultancy Services Limited Hindustan Unilever Limited Axis Bank Limited Bharti Airitel Limited Bharti Airitel Limited Bank Of Maharashtra State Bank Of India Bajaj Finance Limited Mahindra And Mahindra Limited Sun Pharmaceuticals Industries Limited Maruti Suzuki India Limited Titan Company Limited HCL Technologies Limited HCL Technologies Limited Asian Paints Limited	0.01 0.002 0.002 0.002 3.61 2.49 2.14 1.57 1.18 1.04 0.97 0.94 0.80 0.76 0.64 0.63 0.58 0.44 0.42 0.40 0.39 0.39
8.70% Power Finance Corporation Ltd. NCD (MD 14/05/2025) 5.50% Britannia Bonus NCD (MD 03/06/2024) 8.49% NTPC Ltd Bonus NCD Part Redemption MD (25/03/2025) (FV) 6.43% Godrej Industries Ltd. NCD MD (26/04/24) (Step Up 5.75% Sundaram Finance Ltd. NCD (MD 07/05/2024) Equity HDFC Bank Limited Reliance Industries Limited ICICI Bank Limited ITC Limited ITC Limited Tata Consultancy Services Limited Larsen And Toubro Limited Hindustan Unilever Limited Axis Bank Limited Bharti Airtel Limited Bank Of Maharashtra State Bank Of India Bajaj Finance Limited Mahindra And Mahindra Limited Maruti Suzuki India Limited Maruti Suzuki India Limited ITCampany Limited Hital Company Limited Malara Pharmaceuticals Industries Limited Maruti Suzuki India Limited HCL Technologies Limited Asian Paints Limited Ultratech Cement Limited	0.01 0.002 0.002 0.002 3.61 2.49 2.14 1.57 1.18 1.04 0.97 0.94 0.80 0.76 0.64 0.63 0.58 0.44 0.42 0.40 0.39 0.39 0.34
8.70% Power Finance Corporation Ltd. NCD (MD 14/05/2025) 5.50% Britannia Bonus NCD (MD 03/06/2024) 8.49% NTPC Ltd Bonus NCD Part Redemption MD (25/03/2025) (FV) 6.43% Godrej Industries Ltd. NCD MD (26/04/24) (Step Up 5.75% Sundaram Finance Ltd. NCD (MD 07/05/2024) Equity HDFC Bank Limited Reliance Industries Limited ICICI Bank Limited ICICI Bank Limited ITC Limited Tata Consultancy Services Limited Larsen And Toubro Limited Hindustan Unilever Limited Kotak Mahindra Bank Limited Bank Of Maharashtra State Bank Of India Bajaj Finance Limited Mahindra And Mahindra Limited Sun Pharmaceuticals Industries Limited Maruti Suzuki India Limited Titan Company Limited HICL Technologies Limited Ultratech Cement Limited UNTPC Limited	0.01 0.002 0.002 0.002 3.61 2.49 2.14 1.57 1.18 1.04 0.97 0.94 0.80 0.76 0.64 0.63 0.58 0.44 0.42 0.40 0.40 0.39 0.39 0.34 0.33
8.70% Power Finance Corporation Ltd. NCD (MD 14/05/2025) 5.50% Britannia Bonus NCD (MD 03/06/2024) 8.49% NTPC Ltd Bonus NCD Part Redemption MD (25/03/2025) (FV) 6.43% Godrej Industries Ltd. NCD MD (26/04/24) (Step Up 5.75% Sundaram Finance Ltd. NCD (MD 07/05/2024) Equity HDFC Bank Limited Reliance Industries Limited ICICI Bank Limited ITC Limited ITC Limited ITC Limited ITC Limited ITC Limited Axis Bank Climited Hindustan Unilever Limited Kotak Mahindra Bank Limited Bharti Airtel Limited Bank Of Maharashtra State Bank Of India Bajaj Finance Limited Mahindra And Mahindra Limited Mahindra And Mahindra Limited Maruti Suzuki India Limited ITC Lenchnologies Limited HCL Technologies Limited HCL Technologies Limited VITC Limited HCL Technologies Limited Ultratech Cement Limited NTPC Limited NTPC Limited NESTE MAN SCAN SCAN SCAN SCAN SCAN SCAN SCAN SC	0.01 0.002 0.002 0.002 3.61 2.49 2.14 1.57 1.18 1.04 0.97 0.94 0.80 0.76 0.64 0.63 0.58 0.44 0.42 0.40 0.40 0.39 0.39 0.34 0.33 0.33
8.70% Power Finance Corporation Ltd. NCD (MD 14/05/2025) 5.50% Britannia Bonus NCD (MD 03/06/2024) 8.49% NTPC Ltd Bonus NCD Part Redemption MD (25/03/2025) (FV) 6.43% Godrej Industries Ltd. NCD MD (26/04/24) (Step Up 5.75% Sundaram Finance Ltd. NCD (MD 07/05/2024) Equity HDFC Bank Limited Reliance Industries Limited ICICI Bank Limited Infosys Limited ITC Limited Tata Consultancy Services Limited Larsen And Toubro Limited Hindustan Unilever Limited Kotak Mahindra Bank Limited Bank Of Maharashtra State Bank Of India Bajaj Finance Limited Mahindra And Mahindra Limited Sun Pharmaceuticals Industries Limited Maruti Suzuki India Limited HCL Technologies Limited HCL Technologies Limited HCL Technologies Limited NSTE Limited	0.01 0.002 0.002 0.002 0.002 3.0.12 3.61 2.49 2.14 1.57 1.18 1.04 0.97 0.94 0.64 0.64 0.63 0.58 0.44 0.42 0.40 0.40 0.39 0.39 0.34 0.33 0.33 0.33
8.70% Power Finance Corporation Ltd. NCD (MD 14/05/2025) 5.50% Britannia Bonus NCD (MD 03/06/2024) 8.49% NTPC Ltd Bonus NCD Part Redemption MD (25/03/2025) (FV) 6.43% Godrej Industries Ltd. NCD MD (26/04/24) (Step Up 5.75% Sundaram Finance Ltd. NCD (MD 07/05/2024) Equity HDFC Bank Limited Reliance Industries Limited ICICI Bank Limited Infosys Limited ITC Limited Tata Consultancy Services Limited Larsen And Toubro Limited Hindustan Unilever Limited Kotak Mahindra Bank Limited Bharti Airtel Limited Bank Of Maharashtra State Bank Of India Bajaj Finance Limited Mahindra And Mahindra Limited Sun Pharmaceuticals Industries Limited Maruti Suzuki India Limited ITCL Technologies Limited HCL Technologies Limited Ultratech Cement Limited NPPC Limited Nestle India Limited Nestle India Limited Tata Motors Limited Nestle India Limited Tata Motors Limited Tata Motors Limited Tata Motors Limited	0.01 0.002 0.002 0.002 0.002 3.0.12 3.61 2.49 1.57 1.18 1.04 0.97 0.94 0.80 0.76 0.64 0.63 0.58 0.44 0.40 0.39 0.39 0.34 0.33 0.33 0.32 0.32
8.70% Power Finance Corporation Ltd. NCD (MD 14/05/2025) 5.50% Britannia Bonus NCD (MD 03/06/2024) 8.49% NTPC Ltd Bonus NCD Part Redemption MD (25/03/2025) (FV) 6.43% Godrej Industries Ltd. NCD MD (26/04/24) (Step Up 5.75% Sundaram Finance Ltd. NCD (MD 07/05/2024) Equity HDFC Bank Limited Reliance Industries Limited ICICI Bank Limited ICICI Bank Limited ITC Limited Tata Consultancy Services Limited Larsen And Toubro Limited Hindustan Unilever Limited Axis Bank Limited Bharti Airtel Limited Bharti Airtel Limited Bank Of Maharashtra State Bank Of India Bajaj Finance Limited Mahindra And Mahindra Limited Mahindra And Mahindra Limited Itan Company Limited HCL Technologies Limited HCL Technologies Limited Ultratech Cement Limited NTPC Limited NTPC Limited NESTE India Limited Tata Motors Limited NTPC Limited NESTE India Limited Tata Motors Limited Tata Motors Limited Tata Motors Limited	0.01 0.002 0.002 0.002 3.61 2.49 2.14 1.57 1.18 1.04 0.97 0.94 0.80 0.76 0.64 0.63 0.58 0.44 0.42 0.40 0.39 0.39 0.34 0.33 0.32 0.32 0.29
8.70% Power Finance Corporation Ltd. NCD (MD 14/05/2025) 5.50% Britannia Bonus NCD (MD 03/06/2024) 8.49% NTPC Ltd Bonus NCD Part Redemption MD (25/03/2025) (FV) 6.43% Godrej Industries Ltd. NCD MD (26/04/24) (Step Up 5.75% Sundaram Finance Ltd. NCD (MD 07/05/2024) Equity HDFC Bank Limited Reliance Industries Limited ICICI Bank Limited ITC Limited Tata Consultancy Services Limited ITC Limited Tata Consultancy Services Limited Hindustan Unilever Limited Axis Bank Limited Bharti Airtel Limited Bharti Airtel Limited Bank Of Maharashtra State Bank Of India Bajaj Finance Limited Mahindra And Mahindra Limited Mahindra And Mahindra Limited Maruti Suzuki India Limited HICL Technologies Limited HCL Technologies Limited Ultratech Cement Limited NFPC Limited NFPC Limited NFPC Limited Nestle India Limited Tata Motors Limited Tata Motors Limited Sand Paints Limited Oltratech Cement Limited Tata Steel Limited Tata Steel Limited Tata Steel Limited Tata Steel Limited GAIL (India) Limited Jio Financial Services Ltd	0.01 0.002 0.002 0.002 0.002 3.0.12 3.61 2.49 1.57 1.18 1.04 0.97 0.94 0.80 0.76 0.64 0.63 0.58 0.44 0.40 0.39 0.39 0.34 0.33 0.33 0.32 0.32
8.70% Power Finance Corporation Ltd. NCD (MD 14/05/2025) 5.50% Britannia Bonus NCD (MD 03/06/2024) 8.49% NTPC Ltd Bonus NCD Part Redemption MD (25/03/2025) (FV) 6.43% Godrej Industries Ltd. NCD MD (26/04/24) (Step Up 5.75% Sundaram Finance Ltd. NCD (MD 07/05/2024) Equity HDFC Bank Limited Reliance Industries Limited ICICI Bank Limited ICICI Bank Limited ITC Limited Tata Consultancy Services Limited Larsen And Toubro Limited Hindustan Unilever Limited Axis Bank Limited Bharti Airtel Limited Bharti Airtel Limited Bank Of Maharashtra State Bank Of India Bajaj Finance Limited Mahindra And Mahindra Limited Mahindra And Mahindra Limited Itan Company Limited HCL Technologies Limited HCL Technologies Limited Ultratech Cement Limited NTPC Limited NTPC Limited NESTE India Limited Tata Motors Limited NTPC Limited NESTE India Limited Tata Motors Limited Tata Motors Limited Tata Motors Limited	0.01 0.002 0.002 0.002 3.61 2.49 2.14 1.57 1.18 1.04 0.97 0.94 0.80 0.76 0.64 0.63 0.58 0.44 0.42 0.40 0.39 0.39 0.34 0.33 0.33 0.33 0.32 0.29 0.28
8.70% Power Finance Corporation Ltd. NCD (MD 14/05/2025) 5.50% Britannia Bonus NCD (MD 03/06/2024) 8.49% NTPC Ltd Bonus NCD Part Redemption MD (25/03/2025) (FV) 6.43% Godrej Industries Ltd. NCD MD (26/04/24) (Step Up 5.75% Sundaram Finance Ltd. NCD (MD 07/05/2024) Equity HDFC Bank Limited Reliance Industries Limited ICICI Bank Limited ITC Limited ITC Limited Tata Consultancy Services Limited Larsen And Toubro Limited Hindustan Unilever Limited Axis Bank Limited Bharti Airtel Limited Bank Of Maharashtra State Bank Of India Bajaj Finance Limited Mahindra And Mahindra Limited Mahindra And Mahindra Limited Maruti Suzuki India Limited HCL Technologies Limited HCL Technologies Limited NTPC Limited NTPC Limited Tata Steel Limited ORL (India) Limited Titan Company Limited HCL Technologies Limited Asian Paints Limited ORL (India) Limited Tata Motors Limited Tata Steel Limited ORL (India) Limited Tata Steel Limited Tata Steel Limited ORL (India) Limited Tata Steel Limited	0.01 0.002 0.002 0.002 3.61 2.49 2.14 1.57 1.18 1.04 0.97 0.94 0.80 0.76 0.64 0.63 0.58 0.44 0.42 0.40 0.39 0.39 0.34 0.33 0.33 0.32 0.29 0.28 0.27
8.70% Power Finance Corporation Ltd. NCD (MD 14/05/2025) 5.50% Britannia Bonus NCD (MD 03/06/2024) 8.49% NTPC Ltd Bonus NCD Part Redemption MD (25/03/2025) (FV) 6.43% Godrej Industries Ltd. NCD MD (26/04/24) (Step Up 5.75% Sundaram Finance Ltd. NCD (MD 07/05/2024) Equity HDFC Bank Limited Reliance Industries Limited ICICI Bank Limited Infosys Limited ITC Limited ITC Limited ITC Limited ITC Limited Axis Bank Limited Hindustan Unilever Limited Kotak Mahindra Bank Limited Bharti Airtel Limited Bank Of Maharashtra State Bank Of India Bajaj Finance Limited Mahindra And Mahindra Limited Sun Pharmaceuticals Industries Limited Maruti Suzuki India Limited ITCL Cenhologies Limited HCL Technologies Limited HCL Technologies Limited NTPC Limited NTPC Limited NTPC Limited Ital State Limited Ital State Limited Ital State Limited NTPC Limited Nestle India Limited Tata Steel Limited Jio Financial Services Ltd Bajaj Finserv Limited Jio Financial Services Ltd Bajaj Finserv Limited Tech Mahindra Limited	0.01 0.002 0.002 0.002 0.002 3.61 2.49 2.14 1.57 1.18 1.04 0.97 0.94 0.80 0.76 0.64 0.63 0.58 0.44 0.42 0.40 0.40 0.40 0.39 0.39 0.34 0.33 0.33 0.32 0.32 0.32 0.29 0.28 0.27 0.27
8.70% Power Finance Corporation Ltd. NCD (MD 14/05/2025) 5.50% Britannia Bonus NCD (MD 03/06/2024) 8.49% NTPC Ltd Bonus NCD Part Redemption MD (25/03/2025) (FV) 6.43% Godrej Industries Ltd. NCD MD (26/04/24) (Step Up 5.75% Sundaram Finance Ltd. NCD (MD 07/05/2024) Equity HDFC Bank Limited Reliance Industries Limited ICICI Bank Limited Infosys Limited ITC Limited Tata Consultancy Services Limited Larsen And Toubro Limited Hindustan Unilever Limited Kotak Mahindra Bank Limited Bank Of Maharashtra State Bank Of India Bajaj Finance Limited Maruti Suzuki India Limited Maruti Suzuki India Limited HCL Technologies Limited HCL Technologies Limited MSIan Paints Limited NTEN Company Limited HCL Technologies Limited NTEN Company Limited NTPC Limited NTPC Limited NSTE LIMITER NSTE LIM	0.01 0.002 0.002 0.002 0.002 3.0.12 3.61 2.49 2.14 1.57 1.18 1.04 0.97 0.94 0.64 0.63 0.58 0.44 0.42 0.40 0.40 0.39 0.39 0.34 0.33 0.32 0.22 0.29 0.28 0.27 0.27

Biocon Limited	0.23
Dr Reddy Laboratories	0.23
Oil And Natural Gas Corporation Limited	0.22
SBI Life Insurance Company Limited	0.21
HDFC Standard Life Insurance Company Limited	0.20
Aditya Birla Capital Limited	0.19
Wipro Limited	0.18
Bajaj Auto Limited	0.18
Britannia Industries Limited	0.16
Bharat Electronics Limited	0.16
Trent Ltd	0.16
Tata Consumer Products Ltd	0.16
Eicher Motors Limited	0.16
LTIMindtree Limited	0.15
Dabur India Limited	0.14
Cholamandalam Investment And Finance Company	0.14
Limited	
Tata Power Company Limited	0.14
Apollo Hospitals Enterprise Limited	0.14
Godrej Consumer Products Limited	0.13
Shriram Transport Finance Company Limited	0.12
Coal India Limited	0.12
Info Edge (India) Ltd	0.12
Avenue Supermarts Limited	0.12
Karur Vysya Bank Limited	0.12
Ambuja Cements Limited	0.12
ICICI Lombard General Insurance Company Limited	0.11
Siemens Limited	0.11
Indian Oil Corporation Limited	0.11
Marico Limited	0.11
Lupin Limited	0.10
Bharat Forge Limited FV 2	0.10
Ashok Leyland Limited FV 1	0.10
Colgate Palmolive India Limited	0.10
Page Industries Limited	0.10
PI Industries Limited	0.09
UPL Limited	0.09
Bharat Petroleum Corporation Limited	0.09
Zee Entertainment Enterprises Limited	0.09
ICICI Prudential Life Insurance Company Limited	0.09
DLF Limited	0.09
ACC Limited	0.08
SBI Cards And Payments Services Limited	0.08
Shree Cement Limited	0.08
Voltas Limited	0.08
Jubilant Foodworks Limited	0.07
Crompton Greaves Consumer Electricals Limited	0.06
MMI, Deposits, CBLO & Others	6.31
Trop 01 Cap 2022	2 15

MMI, Deposits, CBLO & Others	6.31
Trep-01 Sep 2023	3.15
Pilani Investment & Industries Corp Ltd CP	0.68
(MD 21/12/2023)	0.00
8.25% Karur Vysya Bank FD QTR Comp (MD 24/04/2024)	0.41
8.12% Ujjivan Small Finance Bank FD QTR Comp	0.33
(MD 27/10/2023)	0.33
Cash & Cash Equivalent	1.74

Creator Fund	
Government Securities	25.95
6.99% GOI 2051 (MD 15/12/2051)	5.30
7.26% GOI 2032 (MD 22/08/2032)	3.94
7.54% GOI 2036 (MD 23/05/2036)	3.01
7.30% GOI 2053 (MD 19/06/2053)	2.91
7.38% GOI 2027 (MD 20/06/2027)	2.67
7.69% GOI 2043 (MD 17/06/2043)	2.15
7.36% GOI 2052 (MD 12/09/2052)	1.38
0% STRIPS GOI 2051(MD 15/06/2029)	1.37
7.88% GOI 2030 (MD 19/03/2030)	1.02
0% STRIPS GOI 2040(MD 02/07/2029)	0.70
0% STRIPS GOI 2040(MD 02/01/2027)	0.53
7.57% GOI (MD 17/06/2033)	0.50
8.30% GOI 2040 (MD 02/07/2040)	0.30
6.54% GOI 2032 (MD 17/01/2032)	0.19
Corporate Debt	22.06
8.05% NTPC Ltd NCD (MD 05/05/2026)-Series 60	4.16
8.00% HDFC Bank. NCD Aa-009 MD (27/07/2032)(HDFC)	2.01
7.85% LIC Housing Finance Ltd NCD (MD 18/08/2032)	1.99
0 E10/ NADADD NCD (ND 10/13/2023) C LES 20	4 67

8.51% NABARD NCD (MD 19/12/2033) Series Ltif 3C

38

5.75% Sundaram Finance Ltd. NCD (MD 07/05/2024)	1.5
6.90% Rural Electrification Corpn.Ltd.NCD(MD	
31/01/2031)204A	1.5
7.34% Power Finance Corpn. Ltd. NCD (MD 29/09/2035)	1.3
7.79% Power Finance Corpn. Ltd. NCD (MD 22/07/2030)	1.1
5.70% Kotak Mahindra Prime Ltd NCD (MD 19/07/2024)	1.0
8.29% MTNL NCD (MD 28/11/2024) Series Iv-D 2014	0.9
7.85% Grasim Industries Ltd. NCD (MD 15/04/2024)	0.9
6.67% HDFC Life Insurance Co Ltd Call(29/07/25)	0.8
MD(29/07/30)	
6.43% Godrej Industries Ltd. NCD MD (26/04/24) (Step Up	
8.02% Bpcl Ltd NCD (MD 11/03/2024)	0.6
9.39% Power Finance Corporation Ltd NCD	0.5
(MD 27/08/2029) 7.99% LIC Housing Finance Ltd.NCD (MD 12/07/2029)	
[Put120721]	0.4
5.65% Bajaj Finance Limited NCD (MD 10/05/2024)	0.1
7.15% Bajaj Finance Limited NCD (MD 02/12/2031)	0.1
7.40% HDFC Bank NCD (MD 28/02/2030)(HDFC)	0.0
Equity	49.
HDFC Bank Limited	5.8
Reliance Industries Limited	4.3
ICICI Bank Limited	3.6
Infosys Limited	2.8
ITC Limited	1.8
Tata Consultancy Services Limited	1.7
Axis Bank Limited	1.6
Larsen And Toubro Limited	1.6
Hindustan Unilever Limited	1.3
Kotak Mahindra Bank Limited	1.2
Bajaj Finance Limited	1.0
State Bank Of India	1.0
Bharti Airtel Limited	1.0
Sun Pharmaceuticals Industries Limited	0.7
Mahindra And Mahindra Limited	0.7
HCL Technologies Limited	0.7
Ultratech Cement Limited	0.6
Tata Steel Limited	0.6
Tech Mahindra Limited	0.6
Tata Motors Limited	0.6
Titan Company Limited	0.6
Maruti Suzuki India Limited	0.6
SBI Life Insurance Company Limited	0.5
Jio Financial Services Ltd	0.5
Asian Paints Limited	0.5
NTPC Limited	0.5
Power Grid Corporation Of India Limited	0.4
IndusInd Bank Limited	0.4
Nestle India Limited	0.4
Bajaj Auto Limited	0.3
Hindalco Industries Limited	0.3
Cipla Limited FV 2	0.3
Dr Reddy Laboratories	0.3
Bajaj Finserv Limited	0.3
Trent Ltd	0.3
Nazara Technologies Ltd	0.3
Adani Ports And Special Economic Zone Limited	
•	0.3
Dabur India Limited	0.3
GAIL (India) Limited	0.3
RHI Magnesita India Ltd	0.3
PVR Limited	0.3
Tata Consumer Products Ltd	0.2
Ajanta Pharma Ltd	0.2
Bharat Electronics Limited	0.2
Tata Communications Limited	0.2
Tata communications Emitted	0.2
	- 0.2
Zee Entertainment Enterprises Limited	U 2
Zee Entertainment Enterprises Limited Eicher Motors Limited	0.2 0.2
Zee Entertainment Enterprises Limited Eicher Motors Limited Bharat Petroleum Corporation Limited	0.2
Zee Entertainment Enterprises Limited Eicher Motors Limited Bharat Petroleum Corporation Limited ACC Limited	0.2 0.2
Zee Entertainment Enterprises Limited Eicher Motors Limited Bharat Petroleum Corporation Limited ACC Limited Divis Laboratories Limited	0.2
Zee Entertainment Enterprises Limited Eicher Motors Limited Bharat Petroleum Corporation Limited ACC Limited Divis Laboratories Limited Cholamandalam Investment And Finance Company	0.2 0.2
Zee Entertainment Enterprises Limited Eicher Motors Limited Bharat Petroleum Corporation Limited ACC Limited Divis Laboratories Limited Cholamandalam Investment And Finance Company Limited	0.2 0.2 0.2 0.2
Zee Entertainment Enterprises Limited Eicher Motors Limited Bharat Petroleum Corporation Limited ACC Limited Divis Laboratories Limited Cholamandalam Investment And Finance Company Limited Biocon Limited	0.2 0.2 0.2 0.2
Zee Entertainment Enterprises Limited Eicher Motors Limited Bharat Petroleum Corporation Limited ACC Limited Divis Laboratories Limited Cholamandalam Investment And Finance Company Limited	0.2 0.2 0.2 0.2
Zee Entertainment Enterprises Limited Eicher Motors Limited Bharat Petroleum Corporation Limited ACC Limited Divis Laboratories Limited Cholamandalam Investment And Finance Company Limited Biocon Limited	0.2 0.2 0.2 0.2

Sona Blw Precision Forgings Limited	0.23
Navin Fluorine International Limited	0.22
Uniparts India Limited	0.22
Oil And Natural Gas Corporation Limited	0.21
Clean Science Technologies Limited	0.21
Apollo Hospitals Enterprise Limited	0.21
Glaxosmithkline Pharmaceuticals Limited	0.20
Siemens Limited	0.19
Hero Motocorp Limited	0.19
Ashok Leyland Limited FV 1	0.18
UPL Limited	0.16
Bharat Forge Limited FV 2	0.15
Tata Power Company Limited	0.15
Sula Vineyards Limited SBI Cards And Payments Services Limited	0.15 0.14
Indian Oil Corporation Limited	0.14
LTIMindtree Limited	0.14
ICICI Lombard General Insurance Company Limited	0.12
Interglobe Aviation Limited	0.12
DLF Limited	0.07
MMI, Deposits, CBLO & Others	2.12
Trep-01 Sep 2023	1.12
Cash & Cash Equivalent	1.00
Magnifier Fund	
Government Securities	1.42
0% STRIPS GOI 2061 (MD 22/02/2030)	0.55
0% STRIPS GOI 2061(MD 22/08/2024)	0.41
9.52% State Developement-Andhra Pradesh	0.20
(MD 18/12/2023)	0.26
8.20% GOI Oil SPL Bond 2023 (MD - 10/11/2023)	0.19
0% STRIPS GOI 2061 (MD 22/02/2025)	0.01
Corporate Debt	5.55
7.00% India Infradebt Ltd NCD (MD 12/11/2025)	2.12
5.32% LIC Housing Finance Ltd NCD (MD 30/11/2023) 7.79% LIC Housing Finance Ltd NCD (MD 18/10/2024)	0.94
5.32% LIC Housing Finance Ltd NCD (MD 30/11/2023)	0.94
5.32% LIC Housing Finance Ltd NCD (MD 30/11/2023) 7.79% LIC Housing Finance Ltd NCD (MD 18/10/2024) 5.78% NTPC Ltd NCD (MD 29/04/2024) 6.75% India Infradebt Ltd NCD (MD 14/06/2027)	0.94 0.86
5.32% LIC Housing Finance Ltd NCD (MD 30/11/2023) 7.79% LIC Housing Finance Ltd NCD (MD 18/10/2024) 5.78% NTPC Ltd NCD (MD 29/04/2024) 6.75% India Infradebt Ltd NCD (MD 14/06/2027) 9.30% L&T Infra Debt Fund NCD 0pt:2	0.94 0.86 0.42
5.32% LIC Housing Finance Ltd NCD (MD 30/11/2023) 7.79% LIC Housing Finance Ltd NCD (MD 18/10/2024) 5.78% NTPC Ltd NCD (MD 29/04/2024) 6.75% India Infradebt Ltd NCD (MD 14/06/2027) 9.30% L&T Infra Debt Fund NCD 0pt:2 (MD 26/06/2024)	0.94 0.86 0.42 0.42 0.35
5.32% LIC Housing Finance Ltd NCD (MD 30/11/2023) 7.79% LIC Housing Finance Ltd NCD (MD 18/10/2024) 5.78% NTPC Ltd NCD (MD 29/04/2024) 6.75% India Infradebt Ltd NCD (MD 14/06/2027) 9.30% L&T Infra Debt Fund NCD Opt:2 (MD 26/06/2024) 5.69% REC Limited NCD (MD 30/09/2023)	0.94 0.86 0.42 0.42 0.35
5.32% LIC Housing Finance Ltd NCD (MD 30/11/2023) 7.79% LIC Housing Finance Ltd NCD (MD 18/10/2024) 5.78% NTPC Ltd NCD (MD 29/04/2024) 6.75% India Infradebt Ltd NCD (MD 14/06/2027) 9.30% L&T Infra Debt Fund NCD 0pt:2 (MD 26/06/2024)	0.94 0.86 0.42 0.42 0.35
5.32% LIC Housing Finance Ltd NCD (MD 30/11/2023) 7.79% LIC Housing Finance Ltd NCD (MD 18/10/2024) 5.78% NTPC Ltd NCD (MD 29/04/2024) 6.75% India Infradebt Ltd NCD (MD 14/06/2027) 9.30% L&T Infra Debt Fund NCD Opt:2 (MD 26/06/2024) 5.69% REC Limited NCD (MD 30/09/2023) 5.74% Rural Electrification Corpn. Ltd. NCD (MD 20/06/2024) 7.25% Larsen & Toubro Ltd NCD (MD 06/05/2024)	0.94 0.86 0.42 0.42 0.35
5.32% LIC Housing Finance Ltd NCD (MD 30/11/2023) 7.79% LIC Housing Finance Ltd NCD (MD 18/10/2024) 5.78% NTPC Ltd NCD (MD 29/04/2024) 6.75% India Infradebt Ltd NCD (MD 14/06/2027) 9.30% L&T Infra Debt Fund NCD Opt:2 (MD 26/06/2024) 5.69% REC Limited NCD (MD 30/09/2023) 5.74% Rural Electrification Corpn. Ltd. NCD (MD 20/06/2024) 7.25% Larsen & Toubro Ltd NCD (MD 06/05/2024) 8.49% NTPC Ltd Bonus NCD Part Redemption	0.94 0.86 0.42 0.42 0.35 0.17
5.32% LIC Housing Finance Ltd NCD (MD 30/11/2023) 7.79% LIC Housing Finance Ltd NCD (MD 18/10/2024) 5.78% NTPC Ltd NCD (MD 29/04/2024) 6.75% India Infradebt Ltd NCD (MD 14/06/2027) 9.30% L&T Infra Debt Fund NCD Opt:2 (MD 26/06/2024) 5.69% REC Limited NCD (MD 30/09/2023) 5.74% Rural Electrification Corpn. Ltd. NCD (MD 20/06/2024) 7.25% Larsen & Toubro Ltd NCD (MD 06/05/2024)	0.94 0.86 0.42 0.42 0.35 0.17 0.17
5.32% LIC Housing Finance Ltd NCD (MD 30/11/2023) 7.79% LIC Housing Finance Ltd NCD (MD 18/10/2024) 5.78% NTPC Ltd NCD (MD 29/04/2024) 6.75% India Infradebt Ltd NCD (MD 14/06/2027) 9.30% L&T Infra Debt Fund NCD Opt:2 (MD 26/06/2024) 5.69% REC Limited NCD (MD 30/09/2023) 5.74% Rural Electrification Corpn. Ltd. NCD (MD 20/06/2024) 7.25% Larsen & Toubro Ltd NCD (MD 06/05/2024) 8.49% NTPC Ltd Bonus NCD Part Redemption	0.94 0.86 0.42 0.42 0.35 0.17 0.17
5.32% LIC Housing Finance Ltd NCD (MD 30/11/2023) 7.79% LIC Housing Finance Ltd NCD (MD 18/10/2024) 5.78% NTPC Ltd NCD (MD 29/04/2024) 6.75% India Infradebt Ltd NCD (MD 14/06/2027) 9.30% L&T Infra Debt Fund NCD Opt:2 (MD 26/06/2024) 5.69% REC Limited NCD (MD 30/09/2023) 5.74% Rural Electrification Corpn. Ltd. NCD (MD 20/06/2024) 7.25% Larsen & Toubro Ltd NCD (MD 06/05/2024) 8.49% NTPC Ltd Bonus NCD Part Redemption MD (25/03/2025) (FV) Equity HDFC Bank Limited	0.94 0.86 0.42 0.42 0.35 0.17 0.17 0.09 0.03
5.32% LIC Housing Finance Ltd NCD (MD 30/11/2023) 7.79% LIC Housing Finance Ltd NCD (MD 18/10/2024) 5.78% NTPC Ltd NCD (MD 29/04/2024) 6.75% India Infradebt Ltd NCD (MD 14/06/2027) 9.30% L&T Infra Debt Fund NCD Opt:2 (MD 26/06/2024) 5.69% REC Limited NCD (MD 30/09/2023) 5.74% Rural Electrification Corpn. Ltd. NCD (MD 20/06/2024) 7.25% Larsen & Toubro Ltd NCD (MD 06/05/2024) 8.49% NTPC Ltd Bonus NCD Part Redemption MD (25/03/2025) (FV) Equity HDFC Bank Limited Reliance Industries Limited	0.94 0.86 0.42 0.42 0.35 0.17 0.17 0.09 0.03 84.88 9.39 7.57
5.32% LIC Housing Finance Ltd NCD (MD 30/11/2023) 7.79% LIC Housing Finance Ltd NCD (MD 18/10/2024) 5.78% NTPC Ltd NCD (MD 29/04/2024) 6.75% India Infradebt Ltd NCD (MD 14/06/2027) 9.30% L&T Infra Debt Fund NCD Opt:2 (MD 26/06/2024) 5.69% REC Limited NCD (MD 30/09/2023) 5.74% Rural Electrification Corpn. Ltd. NCD (MD 20/06/2024) 7.25% Larsen & Toubro Ltd NCD (MD 06/05/2024) 8.49% NTPC Ltd Bonus NCD Part Redemption MD (25/03/2025) (FV) Equity HDFC Bank Limited Reliance Industries Limited ICICI Bank Limited	0.94 0.86 0.42 0.42 0.35 0.17 0.17 0.09 0.03 84.88 9.39 7.57 6.37
5.32% LIC Housing Finance Ltd NCD (MD 30/11/2023) 7.79% LIC Housing Finance Ltd NCD (MD 18/10/2024) 5.78% NTPC Ltd NCD (MD 29/04/2024) 6.75% India Infradebt Ltd NCD (MD 14/06/2027) 9.30% L&T Infra Debt Fund NCD Opt.2 (MD 26/06/2024) 5.69% REC Limited NCD (MD 30/09/2023) 5.74% Rural Electrification Corpn. Ltd. NCD (MD 20/06/2024) 7.25% Larsen & Toubro Ltd NCD (MD 06/05/2024) 8.49% NTPC Ltd Bonus NCD Part Redemption MD (25/03/2025) (FV) Equity HDFC Bank Limited Reliance Industries Limited IcICI Bank Limited	0.94 0.86 0.42 0.42 0.35 0.17 0.17 0.09 0.03 84.88 9.39 7.57 6.37 5.27
5.32% LIC Housing Finance Ltd NCD (MD 30/11/2023) 7.79% LIC Housing Finance Ltd NCD (MD 18/10/2024) 5.78% NTPC Ltd NCD (MD 29/04/2024) 6.75% India Infradebt Ltd NCD (MD 14/06/2027) 9.30% L&T Infra Debt Fund NCD Opt:2 (MD 26/06/2024) 5.69% REC Limited NCD (MD 30/09/2023) 5.74% Rural Electrification Corpn. Ltd. NCD (MD 20/06/2024) 7.25% Larsen & Toubro Ltd NCD (MD 06/05/2024) 8.49% NTPC Ltd Bonus NCD Part Redemption MD (25/03/2025) (FV) Equity HDFC Bank Limited Infosys Limited Infosys Limited Infosys Limited Tata Consultancy Services Limited	0.94 0.86 0.42 0.42 0.35 0.17 0.17 0.09 0.03 84.88 9.39 7.57 6.37 5.27 3.24
5.32% LIC Housing Finance Ltd NCD (MD 30/11/2023) 7.79% LIC Housing Finance Ltd NCD (MD 18/10/2024) 5.78% NTPC Ltd NCD (MD 29/04/2024) 6.75% India Infradebt Ltd NCD (MD 14/06/2027) 9.30% L&T Infra Debt Fund NCD Opt:2 (MD 26/06/2024) 5.69% REC Limited NCD (MD 30/09/2023) 5.74% Rural Electrification Corpn. Ltd. NCD (MD 20/06/2024) 7.25% Larsen & Toubro Ltd NCD (MD 06/05/2024) 8.49% NTPC Ltd Bonus NCD Part Redemption MD (25/03/2025) (FV) Equity HDFC Bank Limited Reliance Industries Limited ICICI Bank Limited Infosys Limited Tata Consultancy Services Limited ITC Limited	0.94 0.86 0.42 0.42 0.35 0.17 0.17 0.09 0.03 84.88 9.39 7.57 6.37 5.27 3.24 3.19
5.32% LIC Housing Finance Ltd NCD (MD 30/11/2023) 7.79% LIC Housing Finance Ltd NCD (MD 18/10/2024) 5.78% NTPC Ltd NCD (MD 29/04/2024) 6.75% India Infradebt Ltd NCD (MD 14/06/2027) 9.30% L&T Infra Debt Fund NCD Opt:2 (MD 26/06/2024) 5.69% REC Limited NCD (MD 30/09/2023) 5.74% Rural Electrification Corpn. Ltd. NCD (MD 20/06/2024) 7.25% Larsen & Toubro Ltd NCD (MD 06/05/2024) 8.49% NTPC Ltd Bonus NCD Part Redemption MD (25/03/2025) (FV) Equity HDFC Bank Limited Reliance Industries Limited ICICI Bank Limited ITCLI Imited ITC Limited Hindustan Unilever Limited	0.94 0.86 0.42 0.35 0.17 0.17 0.09 0.03 84.88 9.39 7.57 6.37 5.27 3.24 3.19 2.70
5.32% LIC Housing Finance Ltd NCD (MD 30/11/2023) 7.79% LIC Housing Finance Ltd NCD (MD 18/10/2024) 5.78% NTPC Ltd NCD (MD 29/04/2024) 6.75% India Infradebt Ltd NCD (MD 14/06/2027) 9.30% L&T Infra Debt Fund NCD Opt:2 (MD 26/06/2024) 5.69% REC Limited NCD (MD 30/09/2023) 5.74% Rural Electrification Corpn. Ltd. NCD (MD 20/06/2024) 7.25% Larsen & Toubro Ltd NCD (MD 06/05/2024) 8.49% NTPC Ltd Bonus NCD Part Redemption MD (25/03/2025) (FV) Equity HDFC Bank Limited Reliance Industries Limited ICICI Bank Limited Infosys Limited Infosys Limited ITC Limited Hindustan Unilever Limited Larsen And Toubro Limited	0.94 0.86 0.42 0.35 0.17 0.17 0.09 0.03 84.88 9.39 7.57 6.37 5.27 3.24 3.19 2.70 2.65
5.32% LIC Housing Finance Ltd NCD (MD 30/11/2023) 7.79% LIC Housing Finance Ltd NCD (MD 18/10/2024) 5.78% NTPC Ltd NCD (MD 29/04/2024) 6.75% India Infradebt Ltd NCD (MD 14/06/2027) 9.30% L&T Infra Debt Fund NCD Opt:2 (MD 26/06/2024) 5.69% REC Limited NCD (MD 30/09/2023) 5.74% Rural Electrification Corpn. Ltd. NCD (MD 20/06/2024) 7.25% Larsen & Toubro Ltd NCD (MD 06/05/2024) 8.49% NTPC Ltd Bonus NCD Part Redemption MD (25/03/2025) (FV) Equity HDFC Bank Limited Reliance Industries Limited ICICI Bank Limited Infosys Limited Tata Consultancy Services Limited ITC Limited Hindustan Unilever Limited Larsen And Toubro Limited Axis Bank Limited	0.94 0.86 0.42 0.42 0.35 0.17 0.17 0.09 0.03 84.88 9.39 7.57 6.37 5.27 3.24 3.19 2.70 2.65 2.43
5.32% LIC Housing Finance Ltd NCD (MD 30/11/2023) 7.79% LIC Housing Finance Ltd NCD (MD 18/10/2024) 5.78% NTPC Ltd NCD (MD 29/04/2024) 6.75% India Infradebt Ltd NCD (MD 14/06/2027) 9.30% L&T Infra Debt Fund NCD Opt:2 (MD 26/06/2024) 5.69% REC Limited NCD (MD 30/09/2023) 5.74% Rural Electrification Corpn. Ltd. NCD (MD 20/06/2024) 7.25% Larsen & Toubro Ltd NCD (MD 06/05/2024) 8.49% NTPC Ltd Bonus NCD Part Redemption MD (25/03/2025) (FV) Equity HDFC Bank Limited Reliance Industries Limited ICICI Bank Limited Infosys Limited Tata Consultancy Services Limited ITC Limited Hindustan Unilever Limited Larsen And Toubro Limited Axis Bank Limited Kotak Mahindra Bank Limited	0.94 0.86 0.42 0.42 0.35 0.17 0.17 0.09 0.03 84.88 9.39 7.57 6.37 5.27 3.24 3.19 2.70 2.65 2.43 2.06
5.32% LIC Housing Finance Ltd NCD (MD 30/11/2023) 7.79% LIC Housing Finance Ltd NCD (MD 18/10/2024) 5.78% NTPC Ltd NCD (MD 29/04/2024) 6.75% India Infradebt Ltd NCD (MD 14/06/2027) 9.30% L&T Infra Debt Fund NCD Opt:2 (MD 26/06/2024) 5.69% REC Limited NCD (MD 30/09/2023) 5.74% Rural Electrification Corpn. Ltd. NCD (MD 20/06/2024) 7.25% Larsen & Toubro Ltd NCD (MD 06/05/2024) 8.49% NTPC Ltd Bonus NCD Part Redemption MD (25/03/2025) (FV) Equity HDFC Bank Limited Reliance Industries Limited ICICI Bank Limited Infosys Limited Tata Consultancy Services Limited ITC Limited Hindustan Unilever Limited Larsen And Toubro Limited Axis Bank Limited	0.94 0.86 0.42 0.42 0.35 0.17 0.17 0.09 0.03 84.88 9.39 7.57 6.37 5.27 3.24 3.19 2.70 2.65 2.43
5.32% LIC Housing Finance Ltd NCD (MD 30/11/2023) 7.79% LIC Housing Finance Ltd NCD (MD 18/10/2024) 5.78% NTPC Ltd NCD (MD 29/04/2024) 6.75% India Infradebt Ltd NCD (MD 14/06/2027) 9.30% L&T Infra Debt Fund NCD Opt:2 (MD 26/06/2024) 5.69% REC Limited NCD (MD 30/09/2023) 5.74% Rural Electrification Corpn. Ltd. NCD (MD 20/06/2024) 7.25% Larsen & Toubro Ltd NCD (MD 06/05/2024) 8.49% NTPC Ltd Bonus NCD Part Redemption MD (25/03/2025) (FV) Equity HDFC Bank Limited ICICI Bank Limited ICICI Bank Limited ITC Limited Hindustan Unilever Limited Larsen And Toubro Limited Axis Bank Limited Axis Bank Limited Kotak Mahindra Bank Limited State Bank Of India	0.94 0.86 0.42 0.42 0.35 0.17 0.17 0.09 0.03 84.88 9.39 7.57 6.37 5.27 3.24 3.19 2.70 2.65 2.43 2.06 1.67
5.32% LIC Housing Finance Ltd NCD (MD 30/11/2023) 7.79% LIC Housing Finance Ltd NCD (MD 18/10/2024) 5.78% NTPC Ltd NCD (MD 29/04/2024) 6.75% India Infradebt Ltd NCD (MD 14/06/2027) 9.30% L&T Infra Debt Fund NCD Opt:2 (MD 26/06/2024) 5.69% REC Limited NCD (MD 30/09/2023) 5.74% Rural Electrification Corpn. Ltd. NCD (MD 20/06/2024) 7.25% Larsen & Toubro Ltd NCD (MD 06/05/2024) 8.49% NTPC Ltd Bonus NCD Part Redemption MD (25/03/2025) (FV) Equity HDFC Bank Limited ICICI Bank Limited ICICI Bank Limited ITC Limited Hindustan Unilever Limited Larsen And Toubro Limited Axis Bank Limited Kotak Mahindra Bank Limited State Bank Of India Bharti Airtel Limited	0.94 0.86 0.42 0.42 0.35 0.17 0.17 0.09 0.03 84.88 9.39 7.57 6.37 5.27 3.24 3.19 2.70 2.65 2.43 2.06 1.67 1.59
5.32% LIC Housing Finance Ltd NCD (MD 30/11/2023) 7.79% LIC Housing Finance Ltd NCD (MD 18/10/2024) 5.78% NTPC Ltd NCD (MD 29/04/2024) 6.75% India Infradebt Ltd NCD (MD 14/06/2027) 9.30% L&T Infra Debt Fund NCD Opt:2 (MD 26/06/2024) 5.69% REC Limited NCD (MD 30/09/2023) 5.74% Rural Electrification Corpn. Ltd. NCD (MD 20/06/2024) 7.25% Larsen & Toubro Ltd NCD (MD 06/05/2024) 8.49% NTPC Ltd Bonus NCD Part Redemption MD (25/03/2025) (FV) Equity HDFC Bank Limited Reliance Industries Limited ICICI Bank Limited Infosys Limited Tata Consultancy Services Limited ITC Limited Hindustan Unilever Limited Larsen And Toubro Limited Axis Bank Limited Kotak Mahindra Bank Limited State Bank Of India Bharti Airtel Limited Bajaj Finance Limited	0.94 0.86 0.42 0.42 0.35 0.17 0.17 0.09 0.03 84.88 9.39 7.57 6.37 5.27 3.24 3.19 2.70 2.65 2.43 2.06 1.67 1.59 1.41
5.32% LIC Housing Finance Ltd NCD (MD 30/11/2023) 7.79% LIC Housing Finance Ltd NCD (MD 18/10/2024) 5.78% NTPC Ltd NCD (MD 29/04/2024) 6.75% India Infradebt Ltd NCD (MD 14/06/2027) 9.30% L&T Infra Debt Fund NCD Opt:2 (MD 26/06/2024) 5.69% REC Limited NCD (MD 30/09/2023) 5.74% Rural Electrification Corpn. Ltd. NCD (MD 20/06/2024) 7.25% Larsen & Toubro Ltd NCD (MD 06/05/2024) 8.49% NTPC Ltd Bonus NCD Part Redemption MD (25/03/2025) (FV) Equity HDFC Bank Limited Reliance Industries Limited ICICI Bank Limited ICICI Bank Limited ITC Limited Hindustan Unilever Limited Larsen And Toubro Limited Axis Bank Limited Kotak Mahindra Bank Limited State Bank Of India Bharti Airtel Limited Bajaj Finance Limited Sun Pharmaceuticals Industries Limited	0.94 0.86 0.42 0.35 0.17 0.17 0.09 0.03 84.88 9.39 7.57 6.37 5.27 3.24 3.19 2.70 2.65 2.43 2.06 1.67 1.59 1.41 1.40
5.32% LIC Housing Finance Ltd NCD (MD 30/11/2023) 7.79% LIC Housing Finance Ltd NCD (MD 18/10/2024) 5.78% NTPC Ltd NCD (MD 29/04/2024) 6.75% NTPC Ltd NCD (MD 29/04/2024) 9.30% L&T Infra Debt Fund NCD 0pt:2 (MD 26/06/2024) 5.69% REC Limited NCD (MD 30/09/2023) 5.74% Rural Electrification Corpn. Ltd. NCD (MD 20/06/2024) 7.25% Larsen & Toubro Ltd NCD (MD 06/05/2024) 8.49% NTPC Ltd Bonus NCD Part Redemption MD (25/03/2025) (FV) Equity HDFC Bank Limited Reliance Industries Limited ICICI Bank Limited ITC Limited ITC Limited Hindustan Unilever Limited Larsen And Toubro Limited Kotak Mahindra Bank Limited State Bank Of India Bharti Airtel Limited Bajaj Finance Limited Sun Pharmaceuticals Industries Limited Ultratech Cement Limited	0.94 0.86 0.42 0.35 0.17 0.17 0.09 0.03 84.88 9.39 7.57 6.37 5.27 3.24 3.19 2.70 2.65 2.43 2.06 1.59 1.41 1.40 1.30
5.32% LIC Housing Finance Ltd NCD (MD 30/11/2023) 7.79% LIC Housing Finance Ltd NCD (MD 18/10/2024) 5.78% NTPC Ltd NCD (MD 29/04/2024) 6.75% India Infradebt Ltd NCD (MD 14/06/2027) 9.30% L&T Infra Debt Fund NCD 0pt:2 (MD 26/06/2024) 5.69% REC Limited NCD (MD 30/09/2023) 5.74% Rural Electrification Corpn. Ltd. NCD (MD 20/06/2024) 7.25% Larsen & Toubro Ltd NCD (MD 06/05/2024) 8.49% NTPC Ltd Bonus NCD Part Redemption MD (25/03/2025) (FV) Equity HDFC Bank Limited Reliance Industries Limited ICICI Bank Limited Infosys Limited ITC Limited Hindustan Unilever Limited Larsen And Toubro Limited Axis Bank Limited Kotak Mahindra Bank Limited State Bank Of India Bharti Airtel Limited Bajaj Finance Limited Sun Pharmaceuticals Industries Limited Ultratech Cement Limited Maruti Suzuki India Limited Maruti Suzuki India Limited Maruti Suzuki India Limited Maruti Suzuki India Limited	0.94 0.86 0.42 0.42 0.35 0.17 0.17 0.09 0.03 84.88 9.39 7.57 6.37 5.27 3.24 3.19 2.70 2.65 2.43 2.06 1.67 1.59 1.41 1.40 1.30 1.28
5.32% LIC Housing Finance Ltd NCD (MD 30/11/2023) 7.79% LIC Housing Finance Ltd NCD (MD 18/10/2024) 5.78% NTPC Ltd NCD (MD 29/04/2024) 6.75% India Infradebt Ltd NCD (MD 14/06/2027) 9.30% L&T Infra Debt Fund NCD Opt.2 (MD 26/06/2024) 5.69% REC Limited NCD (MD 30/09/2023) 5.74% Rural Electrification Corpn. Ltd. NCD (MD 20/06/2024) 7.25% Larsen & Toubro Ltd NCD (MD 06/05/2024) 8.49% NTPC Ltd Bonus NCD Part Redemption MD (25/03/2025) (FV) Equity HDFC Bank Limited Reliance Industries Limited ICICI Bank Limited Infosys Limited Tata Consultancy Services Limited ITC Limited Hindustan Unilever Limited Larsen And Toubro Limited Axis Bank Limited Kotak Mahindra Bank Limited State Bank Of India Bharti Airtel Limited Bajaj Finance Limited Sun Pharmaceuticals Industries Limited Ultratech Cement Limited Maruti Suzuki India Limited Maruti Suzuki India Limited Asian Paints Limited	0.94 0.86 0.42 0.42 0.35 0.17 0.17 0.09 0.03 84.88 9.39 7.57 6.37 5.27 3.24 3.19 2.70 2.65 2.43 2.06 1.67 1.59 1.41 1.40 1.30 1.28 1.20
5.32% LIC Housing Finance Ltd NCD (MD 30/11/2023) 7.79% LIC Housing Finance Ltd NCD (MD 18/10/2024) 5.78% NTPC Ltd NCD (MD 29/04/2024) 6.75% India Infradebt Ltd NCD (MD 14/06/2027) 9.30% L&T Infra Debt Fund NCD 0pt:2 (MD 26/06/2024) 5.69% REC Limited NCD (MD 30/09/2023) 5.74% Rural Electrification Corpn. Ltd. NCD (MD 20/06/2024) 7.25% Larsen & Toubro Ltd NCD (MD 06/05/2024) 8.49% NTPC Ltd Bonus NCD Part Redemption MD (25/03/2025) (FV) Equity HDFC Bank Limited Reliance Industries Limited ICICI Bank Limited Infosys Limited Tata Consultancy Services Limited ITC Limited Hindustan Unilever Limited Larsen And Toubro Limited Axis Bank Limited State Bank Of India Bharti Airtel Limited State Bank Of India Bharti Airtel Limited Maruti Suzuki India Limited Maruti Suzuki India Limited Maruti Suzuki India Limited Tata State Limited Maruti Suzuki India Limited Asian Paints Limited Mahindra And Mahindra Limited MAHOR AND	0.94 0.86 0.42 0.42 0.35 0.17 0.17 0.09 0.03 84.88 9.39 7.57 6.37 5.27 3.24 3.19 2.70 2.65 2.43 2.06 1.67 1.59 1.41 1.40 1.30 1.28 1.20 1.14 1.10 1.10
5.32% LIC Housing Finance Ltd NCD (MD 30/11/2023) 7.79% LIC Housing Finance Ltd NCD (MD 18/10/2024) 5.78% NTPC Ltd NCD (MD 29/04/2024) 6.75% India Infradebt Ltd NCD (MD 14/06/2027) 9.30% L&T Infra Debt Fund NCD 0pt:2 (MD 26/06/2024) 5.69% REC Limited NCD (MD 30/09/2023) 5.74% Rural Electrification Corpn. Ltd. NCD (MD 20/06/2024) 7.25% Larsen & Toubro Ltd NCD (MD 06/05/2024) 8.49% NTPC Ltd Bonus NCD Part Redemption MD (25/03/2025) (FV) Equity HDFC Bank Limited Reliance Industries Limited ICICI Bank Limited ITC Limited Hindustan Unilever Limited Larsen And Toubro Limited Axis Bank Limited Kotak Mahindra Bank Limited State Bank Of India Bharti Airtel Limited Bajaj Finance Limited Sun Pharmaceuticals Industries Limited Ultratech Cement Limited Maruti Suzuki India Limited Asian Paints Limited Mahindra And Mahindra Limited Mahindra And Mahindra Limited MTPC Limited HALIPITED HA	0.94 0.86 0.42 0.42 0.35 0.17 0.17 0.09 0.03 84.88 9.39 7.57 6.37 5.27 3.24 3.19 2.70 2.65 2.43 2.06 1.67 1.59 1.41 1.40 1.30 1.28 1.20 1.14 1.10 1.08
5.32% LIC Housing Finance Ltd NCD (MD 30/11/2023) 7.79% LIC Housing Finance Ltd NCD (MD 18/10/2024) 5.78% NTPC Ltd NCD (MD 29/04/2024) 6.75% India Infradebt Ltd NCD (MD 14/06/2027) 9.30% L&T Infra Debt Fund NCD 0pt:2 (MD 26/06/2024) 5.69% REC Limited NCD (MD 30/09/2023) 5.74% Rural Electrification Corpn. Ltd. NCD (MD 20/06/2024) 7.25% Larsen & Toubro Ltd NCD (MD 06/05/2024) 8.49% NTPC Ltd Bonus NCD Part Redemption MD (25/03/2025) (FV) Equity HDFC Bank Limited Reliance Industries Limited ICICI Bank Limited ICICI Bank Limited ITC Limited Hindustan Unilever Limited Larsen And Toubro Limited Axis Bank Limited Kotak Mahindra Bank Limited State Bank Of India Bharti Airtel Limited Bajaj Finance Limited Sun Pharmaceuticals Industries Limited Ultratech Cement Limited Asian Paints Limited Maruti Suzuki India Limited Asian Paints Limited Mahindra And Mahindra Limited MAID AND AND AND AND AND AND AND AND AND AN	0.94 0.86 0.42 0.42 0.35 0.17 0.17 0.09 0.03 84.88 9.39 7.57 6.37 5.27 3.24 3.19 2.70 2.65 2.43 2.06 1.67 1.59 1.41 1.40 1.30 1.28 1.20 1.14 1.10 1.08 1.06
5.32% LIC Housing Finance Ltd NCD (MD 30/11/2023) 7.79% LIC Housing Finance Ltd NCD (MD 18/10/2024) 5.78% NTPC Ltd NCD (MD 29/04/2024) 6.75% India Infradebt Ltd NCD (MD 14/06/2027) 9.30% L&T Infra Debt Fund NCD 0pt:2 (MD 26/06/2024) 5.69% REC Limited NCD (MD 30/09/2023) 5.74% Rural Electrification Corpn. Ltd. NCD (MD 20/06/2024) 7.25% Larsen & Toubro Ltd NCD (MD 06/05/2024) 8.49% NTPC Ltd Bonus NCD Part Redemption MD (25/03/2025) (FV) Equity HDFC Bank Limited Reliance Industries Limited ICICI Bank Limited ITC Limited Hindustan Unilever Limited Larsen And Toubro Limited Axis Bank Limited Kotak Mahindra Bank Limited State Bank Of India Bharti Airtel Limited Bajaj Finance Limited Sun Pharmaceuticals Industries Limited Ultratech Cement Limited Maruti Suzuki India Limited Asian Paints Limited Mahindra And Mahindra Limited Mahindra And Mahindra Limited MTPC Limited HALIPITED HA	0.94 0.86 0.42 0.42 0.35 0.17 0.17 0.09 0.03 84.88 9.39 7.57 6.37 5.27 3.24 3.19 2.70 2.65 2.43 2.06 1.67 1.59 1.41 1.40 1.30 1.28 1.20 1.14 1.10 1.08

Bharat Electronics Limited	0.68
Biocon Limited	0.67
Interglobe Aviation Limited	0.62
Hindalco Industries Limited	0.60
IndusInd Bank Limited	0.59
Tech Mahindra Limited	0.58
Archean Chemicals Limited	0.56
Can Fin Homes Ltd	0.54
PVR Limited	0.53
Uniparts India Limited	0.50
SJS Enterprises	0.49
Apollo Hospitals Enterprise Limited	0.49
Dr Reddy Laboratories	0.49
Blue Dart Express Ltd	0.49
Shoppers Stop Limited	0.48
Sona Blw Precision Forgings Limited	0.48
Wipro Limited	0.47
Bajaj Finserv Limited	0.46
Nazara Technologies Ltd	0.46
Zee Entertainment Enterprises Limited	0.44
Gujarat Gas Company Limited	0.44
Cipla Limited FV 2	0.43
Kalpataru Power Transmission Limited	0.43
Glaxosmithkline Pharmaceuticals Limited	0.42
Eicher Motors Limited	0.42
Bharat Heavy Electricals Limited	0.40
Trent Ltd	0.39
Oil And Natural Gas Corporation Limited	0.36
Shriram Transport Finance Company Limited	0.35
Kirloskar Oil Engines Limited	0.34
DLF Limited	0.34
Gujarat State Petronet Limited	0.33
Clean Science Technologies Limited	0.33
HDFC Standard Life Insurance Company Limited	0.32
Divgi Torqtransfer Systems Limited	0.31
Cholamandalam Investment And Finance Company Ltd Siemens Limited	0.31
Dabur India Limited	0.30
Adani Ports And Special Economic Zone Limited	0.30
Sula Vineyards Limited	0.29
Indian Oil Corporation Limited	0.29
GAIL (India) Limited	0.26
Indian Hotels Co. Limited	0.26
Voltas Limited	0.24
Bajaj Electricals Limited	0.21
Ashok Leyland Limited FV 1	0.21
Crompton Greaves Consumer Electricals Limited	0.17
·	
MMI, Deposits, CBLO & Others	8.15
Trep-01 Sep 2023	4.62
Aditya Birla Sun Life Banking ETF	1.92
NABARD CD (MD 28/03/2024)	0.41
Cash & Cash Equivalent	1.20
Maximiser Fund	
Equity	90.29
HDFC Bank Limited	9.34
Reliance Industries Limited	8.34
ICICI Bank Limited	5.89
Infosys Limited	5.50
Tata Consultancy Services Limited	3.52
Larsen And Toubro Limited	3.33
ITC Limited	3.30
Hindustan Unilever Limited	2.97
Bharti Airtel Limited	2.15
Kotak Mahindra Bank Limited	2.05
Axis Bank Limited	1.95
Baiai Finance Limited	1.95

Bajaj Finance Limited

State Bank Of India

Nestle India Limited

Tata Motors Limited

HCL Technologies Limited

Tata Steel Limited

Asian Paints Limited

0.89

0.87

0.84

0.77

Ultratech Cement Limited

Maruti Suzuki India Limited Mahindra And Mahindra Limited

Sun Pharmaceuticals Industries Limited

1.95

1.76

1.66 1.54

1.53

1.49 1.44

1.35

1.35

1.28

1.18

SBI Life Insurance Company Limited

Power Grid Corporation Of India Limited

Honeywell Automation India Ltd

Nestle India Limited

Titan Company Limited	1.14
NTPC Limited	1.11
Jio Financial Services Ltd	1.10
SBI Life Insurance Company Limited	1.00
Power Grid Corporation Of India Limited	0.86
Biocon Limited	0.83
Tech Mahindra Limited	0.76
Cipla Limited FV 2	0.74
GAIL (India) Limited	0.73
Dr Reddy Laboratories	0.73
Glaxosmithkline Pharmaceuticals Limited	0.69
Hindalco Industries Limited	0.67
Bharat Electronics Limited	0.63
Wipro Limited	0.56
HDFC Standard Life Insurance Company Limited	0.56
LTIMindtree Limited	0.52
PVR Limited	0.51
EPL Limited	0.50
IndusInd Bank Limited	0.50
Archean Chemicals Limited	0.49
Zee Entertainment Enterprises Limited	0.49
Westlife Foodworld Limited	0.49
	0.48
Mahindra Logistics Limited	
Bajaj Auto Limited Cholamandalam Investment And Finance Company	0.47
Limited	0.47
Honeywell Automation India Ltd	0.46
Tata Consumer Products Ltd	0.46
Trent Ltd	0.45
	0.43
Tata Power Company Limited	0.43
Shriram Transport Finance Company Limited	
Dabur India Limited	0.42
Ashok Leyland Limited FV 1	0.41
Shoppers Stop Limited	0.40
ICICI Lombard General Insurance Company Limited	0.40
Tata Communications Limited	0.39
Siemens Limited	0.38
Uniparts India Limited	0.37
Piramal Enterprises Limited	0.37
Nazara Technologies Ltd	0.37
Kalpataru Power Transmission Limited	0.36
Indian Hotels Co. Limited	0.36
Indian Oil Corporation Limited	0.36
Clean Science Technologies Limited	0.36
Sona Blw Precision Forgings Limited	0.36
Sula Vineyards Limited	0.33
Bharat Forge Limited FV 2	0.32
UPL Limited	0.24
100 P 1: 0010 0 0:1	0.54
MMI, Deposits, CBLO & Others	9.71
SBI-ETF Nifty Bank	1.85
Kotak Nifty Bank ETF	1.41
UTI Nifty Bank ETF	1.32
Aditya Birla Sun Life Banking ETF	1.18
ICICI Prudential Bank ETF	0.96
Trep-01 Sep 2023	0.95
Cash & Cash Equivalent	
Nippon India ETF Bank Bees	0.73 1.29

Maximiser Guaranteed Fund	
Equity	92.74
HDFC Bank Limited	9.49
Reliance Industries Limited	8.58
ICICI Bank Limited	6.52
Infosys Limited	5.63
Tata Consultancy Services Limited	3.71
ITC Limited	3.43
Larsen And Toubro Limited	3.40
Hindustan Unilever Limited	3.01
Bharti Airtel Limited	2.31
Axis Bank Limited	2.17
Ultratech Cement Limited	2.08
Bajaj Finance Limited	2.00
State Bank Of India	1.97
Kotak Mahindra Bank Limited	1.87
Tata Steel Limited	1.63
Mahindra And Mahindra Limited	1.54
HCL Technologies Limited	1.54
Sun Pharmaceuticals Industries Limited	1.48
Maruti Suzuki India Limited	1.48
Tata Motors Limited	1.40

NTPC Limited	1.28
Asian Paints Limited	1.24
Titan Company Limited	1.14
Jio Financial Services Ltd	1.11
SBI Life Insurance Company Limited	1.03
Biocon Limited	1.02
Bharat Electronics Limited	0.98
GAIL (India) Limited	0.97
IndusInd Bank Limited	0.86
Tech Mahindra Limited	0.82
Hindalco Industries Limited	0.81
Power Grid Corporation Of India Limited	0.80
Dr Reddy Laboratories	0.79
Mahindra Logistics Limited	0.78
Cipla Limited FV 2	0.77
Nestle India Limited	0.71
Cholamandalam Investment And Finance	0.66
Company Limited	
HDFC Standard Life Insurance Company Limited	0.61
Syngene International Limited	0.60
Sula Vineyards Limited	0.56
Wipro Limited	0.56
Glaxosmithkline Pharmaceuticals Limited	0.53
Tata Consumer Products Ltd	0.51
PVR Limited	0.50
EPL Limited	0.50
Zee Entertainment Enterprises Limited	0.49
Tata Power Company Limited	0.47
Dabur India Limited	0.47
Bajaj Auto Limited	0.46
Ashok Leyland Limited FV 1	0.46
Trent Ltd	0.46
Indian Oil Corporation Limited	0.46
Westlife Foodworld Limited	0.45
Honeywell Automation India Ltd	0.44
Indian Hotels Co. Limited	0.42
ICICI Lombard General Insurance Company Limited	0.41
LTIMindtree Limited	0.41
Bharat Petroleum Corporation Limited	0.39
Sona Blw Precision Forgings Limited	0.36
Shoppers Stop Limited	0.34
Bharat Forge Limited FV 2	0.32
Clean Science Technologies Limited	0.25
UPL Limited	0.24
Tata Communications Limited	0.06
MMI, Deposits, CBLO & Others	7.26
Nippon India ETF Bank Bees	5.42
Aditya Birla Sun Life Banking ETF	0.50
Trop. 01 Cop. 2022	0.17

Super 20 Fund	
Equity	84.47
HDFC Bank Limited	9.39
Reliance Industries Limited	9.34
Infosys Limited	8.57
ICICI Bank Limited	7.02
Hindustan Unilever Limited	5.75
Tata Consultancy Services Limited	4.94
ITC Limited	4.65
Larsen And Toubro Limited	4.41
SBI Life Insurance Company Limited	3.00
Nestle India Limited	2.96
Bharti Airtel Limited	2.90
Kotak Mahindra Bank Limited	2.64
Power Grid Corporation Of India Limited	2.63
Axis Bank Limited	2.52
GAIL (India) Limited	2.47
Ultratech Cement Limited	2.47
Maruti Suzuki India Limited	2.39
Sun Pharmaceuticals Industries Limited	2.26
Tata Motors Limited	2.21
State Bank Of India	1.93
MMI, Deposits, CBLO & Others	15.53
ICICI Prudential Bank ETF	3.32
Kotak Nifty Bank ETF	2.87
UTI Nifty Bank ETF	2.57
SBI-ETF Nifty Bank	2.44
40	

0.17

1.18

Trep-01 Sep 2023

Cash & Cash Equivalent

Trep-01 Sep 2023	1.58
Aditya Birla Sun Life Banking ETF	1.47
Nippon India ETF Bank Bees	1.10
Cash & Cash Equivalent	N 18

Cash & Cash Equivalent	0.18
Multiplier Fund	
Equity	96.55
Rural Electrification Corporation Limited	3.15
Shriram Transport Finance Company Limited	2.71
Trent Ltd Hindustan Unilever Limited	2.67
HDFC Bank Limited	2.20
PVR Limited	2.03
Max Healthcare Institute Limited	2.02
Blue Dart Express Ltd	1.93
Nazara Technologies Ltd Fedral Bank Limited	1.89
Zee Entertainment Enterprises Limited	1.79
SBI Life Insurance Company Limited	1.67
Can Fin Homes Ltd	1.66
Indian Hotels Co. Limited	1.61
Sun Pharmaceuticals Industries Limited AU Small Finance Bank Limited	1.48
NTPC Limited	1.37
Honeywell Automation India Ltd	1.32
Ashok Leyland Limited FV 1	1.29
Sona Blw Precision Forgings Limited	1.27
Tube Investments Of India Ltd SJS Enterprises	1.27 1.27
Tata Communications Limited	1.24
Max Financial Services Limited	1.24
ICICI Bank Limited	1.22
Archean Chemicals Limited	1.20
Biocon Limited Voltas Limited	1.18
Gujarat Gas Company Limited	1.14
Coforge Limited	1.13
Bharat Electronics Limited	1.10
Persistent Systems Limited	1.09
TVS Motor Company Limited Tata Elxsi Ltd	1.09
NHPC Limited	1.09
Apollo Hospitals Enterprise Limited	1.05
Infosys Limited	1.01
Uniparts India Limited	1.00
Nestle India Limited Mahindra N Mahindra Financial Services Limited	0.99
Godrej Properties Limited	0.97
Interglobe Aviation Limited	0.96
J.K. Lakshmi Cement Limited	0.92
DLF Limited	0.91
Kalpataru Power Transmission Limited Petronet LNG Limited	0.91
Bharat Heavy Electricals Limited	0.90
Vishnu Chemicals Limited	0.90
Laurus Labs Limited	0.88
Astral Ltd Yes Bank Limited	0.88
Gujarat State Petronet Limited	0.87
SJVN Limited	0.87
Crompton Greaves Consumer Electricals Limited	0.86
Axis Bank Limited	0.85
State Bank 0f India Bharat Forge Limited FV 2	0.85
V-Mart Retail Limited	0.82
Cummins India Limited FV 2	0.82
Tata Steel Limited	0.82
Dalmia Bharat Limited Alkem Laboratories Ltd	0.77
Sula Vineyards Limited	0.75
Hindustan Petroleum Corporation Limited Fv10	0.74
Navin Fluorine International Limited	0.74
Tata Chemicals Limited	0.72
Krsnaa Diagnostics	0.71
Apollo Tyres Limited Coromandel International Limited	0.71
Kirloskar Oil Engines Limited	0.64
Glaxosmithkline Pharmaceuticals Limited	0.64
LIC Housing Finance Limited	0.60

	2023
Container Corporation Of India Limited	0.60
Clean Science Technologies Limited	0.59
JSW Energy Limited	0.58
Piramal Enterprises Limited	0.57
Bajaj Electricals Limited	0.56
Jubilant Foodworks Limited	0.56
Abbott India Ltd	0.56
Dixon Technologies (India) Ltd	0.55
Supriya Lifescience Limited	0.55
Jio Financial Services Ltd	0.53
L&T Technology Services Limited	0.52
Rishabh Instruments Limited Steel Authority Of India Limited	0.49
Tata Motors Limited	0.43
Shoppers Stop Limited	0.45
Indraprastha Gas Limited	0.4
Concord Biotech Limited	0.40
Mankind Pharma Ltd	0.33
Steel STRIPS Wheels Limited	0.32
Westlife Foodworld Limited	0.30
GE Power India Limited	0.25
Mahindra Logistics Limited	0.20
MMI, Deposits, CBLO & Others	3.4
Nippon India ETF Psu Bank Bee	1.11
Trep-01 Sep 2023	1.04
Cash & Cash Equivalent	1.30
Pure Equity Fund	
Corporate Debt	0.0
5.50% Britannia Bonus NCD (MD 03/06/2024)	0.01
Equity	97.3
Reliance Industries Limited	8.15
Hindustan Unilever Limited	8.15 7.64
Hindustan Unilever Limited Infosys Limited	8.15 7.64 7.59
Hindustan Unilever Limited Infosys Limited Nestle India Limited	7.64 7.59 6.42
Hindustan Unilever Limited Infosys Limited Nestle India Limited GAIL (India) Limited	8.15 7.64 7.59 6.42
Hindustan Unilever Limited Infosys Limited Nestle India Limited GAIL (India) Limited Sun Pharmaceuticals Industries Limited	8.15 7.64 7.59 6.42 4.20
Hindustan Unilever Limited Infosys Limited Nestle India Limited GAIL (India) Limited Sun Pharmaceuticals Industries Limited Maruti Suzuki India Limited	8.15 7.64 7.55 6.42 4.20 4.07 3.63
Hindustan Unilever Limited Infosys Limited Nestle India Limited GAIL (India) Limited Sun Pharmaceuticals Industries Limited Maruti Suzuki India Limited Ultratech Cement Limited	8.15 7.64 7.55 6.42 4.20 4.07 3.63 3.6
Hindustan Unilever Limited Infosys Limited Nestle India Limited GAIL (India) Limited Sun Pharmaceuticals Industries Limited Maruti Suzuki India Limited Ultratech Cement Limited Biocon Limited	8.15 7.64 7.55 6.42 4.20 3.66 3.66
Hindustan Unilever Limited Infosys Limited Nestle India Limited GAIL (India) Limited Saltu (India) Limited Maruti Suzuki India Limited Ultratech Cement Limited Biocon Limited Larsen And Toubro Limited	8.15 7.64 7.55 6.42 4.20 4.07 3.66 3.56 3.55
Hindustan Unilever Limited Infosys Limited Nestle India Limited GAIL (India) Limited Sun Pharmaceuticals Industries Limited Maruti Suzuki India Limited Ultratech Cement Limited Biocon Limited Larsen And Toubro Limited Tata Motors Limited	8.15 7.64 7.55 6.44 4.20 3.63 3.63 3.55 3.55
Hindustan Unilever Limited Infosys Limited Nestle India Limited GAIL (India) Limited Sun Pharmaceuticals Industries Limited Maruti Suzuki India Limited Ultratech Cement Limited Biocon Limited Larsen And Toubro Limited Tata Motors Limited EPL Limited	8.15 7.64 7.55 6.44 4.20 3.63 3.63 3.55 3.55 3.55 3.35
Hindustan Unilever Limited Infosys Limited Nestle India Limited GAIL (India) Limited Sun Pharmaceuticals Industries Limited Maruti Suzuki India Limited Ultratech Cement Limited Biocon Limited Larsen And Toubro Limited Tata Motors Limited EPL Limited Honeywell Automation India Ltd	8.15 7.64 7.55 6.44 4.27 3.66 3.66 3.55 3.55 3.33
Hindustan Unilever Limited Infosys Limited Nestle India Limited GAIL (India) Limited Sun Pharmaceuticals Industries Limited Maruti Suzuki India Limited Ultratech Cement Limited Biocon Limited Larsen And Toubro Limited Tata Motors Limited EPL Limited Honeywell Automation India Ltd Tata Consultancy Services Limited	8.19 7.64 7.59 6.42 4.20 3.66 3.66 3.55 3.55 3.37 3.14
Hindustan Unilever Limited Infosys Limited Nestle India Limited GAIL (India) Limited Sun Pharmaceuticals Industries Limited Maruti Suzuki India Limited Ultratech Cement Limited Biocon Limited Larsen And Toubro Limited Tata Motors Limited EPL Limited Honeywell Automation India Ltd Tata Consultancy Services Limited Glaxosmithkline Pharmaceuticals Limited	8.15 7.64 7.55 6.44 4.22 4.07 3.66 3.55 3.55 3.55 3.37 3.11
Hindustan Unilever Limited Infosys Limited Nestle India Limited GAIL (India) Limited Sun Pharmaceuticals Industries Limited Maruti Suzuki India Limited Ultratech Cement Limited Biocon Limited Larsen And Toubro Limited Tata Motors Limited EPL Limited Honeywell Automation India Ltd Tata Consultancy Services Limited Glaxosmithkline Pharmaceuticals Limited Supriya Lifescience Limited	8.15 7.64 7.55 6.44 4.22 4.07 3.66 3.55 3.55 3.55 3.37 3.11 2.88 2.50
Hindustan Unilever Limited Infosys Limited Nestle India Limited GAIL (India) Limited Sun Pharmaceuticals Industries Limited Maruti Suzuki India Limited Ultratech Cement Limited Biocon Limited Larsen And Toubro Limited Tata Motors Limited EPL Limited Honeywell Automation India Ltd Tata Consultancy Services Limited Glaxosmithkline Pharmaceuticals Limited Supriya Lifescience Limited Mahindra Logistics Limited	8.15 7.64 7.55 6.44 4.22 4.02 3.66 3.55 3.55 3.55 3.51 3.11 2.88 2.56 2.44
Hindustan Unilever Limited Infosys Limited Nestle India Limited GAIL (India) Limited Sun Pharmaceuticals Industries Limited Maruti Suzuki India Limited Ultratech Cement Limited Biocon Limited Larsen And Toubro Limited Tata Motors Limited EPL Limited Honeywell Automation India Ltd Tata Consultancy Services Limited Glaxosmithkline Pharmaceuticals Limited Supriya Lifescience Limited Mahindra Logistics Limited Kalpataru Power Transmission Limited	8.15 7.64 7.55 6.44 4.20 4.00 3.66 3.56 3.55 3.55 3.51 3.11 2.88 2.55 2.44
Hindustan Unilever Limited Infosys Limited Nestle India Limited GAIL (India) Limited Sun Pharmaceuticals Industries Limited Maruti Suzuki India Limited Ultratech Cement Limited Biocon Limited Larsen And Toubro Limited Tata Motors Limited EPL Limited Honeywell Automation India Ltd Tata Consultancy Services Limited Glaxosmithkline Pharmaceuticals Limited Supriya Lifescience Limited Mahindra Logistics Limited Kalpataru Power Transmission Limited Archean Chemicals Limited	8.15 7.64 7.55 6.44 4.22 4.00 3.63 3.55 3.55 3.31 3.14 3.11 2.88 2.55 2.44 2.12
Hindustan Unilever Limited Infosys Limited Nestle India Limited GAIL (India) Limited Sun Pharmaceuticals Industries Limited Maruti Suzuki India Limited Ultratech Cement Limited Biocon Limited Larsen And Toubro Limited Tata Motors Limited EPL Limited Honeywell Automation India Ltd Tata Consultancy Services Limited Glaxosmithkline Pharmaceuticals Limited Supriya Lifescience Limited Mahindra Logistics Limited Kalpataru Power Transmission Limited Archean Chemicals Limited Sona Blw Precision Forgings Limited	8.15 7.64 7.55 6.44 4.20 4.00 3.66 3.55 3.55 3.51 2.81 2.50 2.44 2.12
Hindustan Unilever Limited Infosys Limited Nestle India Limited GAIL (India) Limited Sun Pharmaceuticals Industries Limited Maruti Suzuki India Limited Ultratech Cement Limited Biocon Limited Larsen And Toubro Limited Tata Motors Limited EPL Limited Honeywell Automation India Ltd Tata Consultancy Services Limited Glaxosmithkline Pharmaceuticals Limited Supriya Lifescience Limited Mahindra Logistics Limited Kalpataru Power Transmission Limited Archean Chemicals Limited Sona Blw Precision Forgings Limited Westlife Foodworld Limited	8.15 7.64 4.22 4.07 3.66 3.55 3.55 3.55 3.51 2.88 2.55 2.41 2.11 2.00 2.00
Hindustan Unilever Limited Infosys Limited Nestle India Limited GAIL (India) Limited Sun Pharmaceuticals Industries Limited Maruti Suzuki India Limited Ultratech Cement Limited Biocon Limited Larsen And Toubro Limited Tata Motors Limited EPL Limited Honeywell Automation India Ltd Tata Consultancy Services Limited Glaxosmithkline Pharmaceuticals Limited Supriya Lifescience Limited Mahindra Logistics Limited Kalpataru Power Transmission Limited Archean Chemicals Limited Sona Blw Precision Forgings Limited Westlife Foodworld Limited Westlife Foodworld Limited Bharat Electronics Limited	8.15 7.64 7.55 6.44 4.20 4.07 3.66 3.55 3.55 3.55 3.51 2.88 2.51 2.00 2.00 1.97
Hindustan Unilever Limited Infosys Limited Nestle India Limited GAIL (India) Limited Sun Pharmaceuticals Industries Limited Maruti Suzuki India Limited Ultratech Cement Limited Biocon Limited Larsen And Toubro Limited Tata Motors Limited EPL Limited Honeywell Automation India Ltd Tata Consultancy Services Limited Glaxosmithkline Pharmaceuticals Limited Supriya Lifescience Limited Mahindra Logistics Limited Kalpataru Power Transmission Limited Archean Chemicals Limited Westlife Foodworld Limited Westlife Foodworld Limited Bharat Electronics Limited MTAR Technologies	8.15 7.64 7.55 6.44 4.20 4.00 3.66 3.55 3.55 3.55 2.41 2.10 2.00 2.00 1.99 1.80
Hindustan Unilever Limited Infosys Limited Nestle India Limited GAIL (India) Limited Suzuki India Limited Maruti Suzuki India Limited Ultratech Cement Limited Biocon Limited Larsen And Toubro Limited Larsen And Toubro Limited EPL Limited Honeywell Automation India Ltd Tata Consultancy Services Limited Glaxosmithkline Pharmaceuticals Limited Supriya Lifescience Limited Mahindra Logistics Limited Kalpataru Power Transmission Limited Archean Chemicals Limited Sona Blw Precision Forgings Limited Westlife Foodworld Limited Bharat Electronics Limited MTAR Technologies Clean Science Technologies Limited	8.15 7.64 7.55 6.44 4.20 4.00 3.66 3.55 3.55 3.55 2.44 2.12 2.00 2.00 1.97 1.88
Hindustan Unilever Limited Infosys Limited Nestle India Limited GAIL (India) Limited Sun Pharmaceuticals Industries Limited Maruti Suzuki India Limited Ultratech Cement Limited Biocon Limited Larsen And Toubro Limited Tata Motors Limited EPL Limited Honeywell Automation India Ltd Tata Consultancy Services Limited Glaxosmithkline Pharmaceuticals Limited Supriya Lifescience Limited Mahindra Logistics Limited Kalpataru Power Transmission Limited Archean Chemicals Limited Sona Blw Precision Forgings Limited Westlife Foodworld Limited Bharat Electronics Limited MTAR Technologies Clean Science Technologies Limited Trent Ltd	8.15 7.64 7.55 6.44 4.20 4.00 3.66 3.55 3.55 3.55 3.51 2.88 2.12 2.00 1.97 1.88 1.75 1.76
Hindustan Unilever Limited Infosys Limited Nestle India Limited GAIL (India) Limited Sun Pharmaceuticals Industries Limited Maruti Suzuki India Limited Ultratech Cement Limited Biocon Limited Larsen And Toubro Limited Larsen And Toubro Limited Larsen And Toubro Limited EPL Limited Honeywell Automation India Ltd Tata Consultancy Services Limited Glaxosmithkline Pharmaceuticals Limited Supriya Lifescience Limited Mahindra Logistics Limited Kalpataru Power Transmission Limited Archean Chemicals Limited Sona Blw Precision Forgings Limited Westlife Foodworld Limited Bharat Electronics Limited MTAR Technologies Clean Science Technologies Limited Trent Ltd Tata Communications Limited	8.15 7.64 7.55 6.44 4.20 4.00 3.63 3.55 3.55 3.35 3.14 3.10 2.86 2.12 2.00 2.00 1.93 1.87 1.75 1.66 1.55
Hindustan Unilever Limited Infosys Limited Nestle India Limited GAIL (India) Limited Sun Pharmaceuticals Industries Limited Maruti Suzuki India Limited Ultratech Cement Limited Biocon Limited Larsen And Toubro Limited Tata Motors Limited EPL Limited Honeywell Automation India Ltd Tata Consultancy Services Limited Glaxosmithkline Pharmaceuticals Limited Supriya Lifescience Limited Mahindra Logistics Limited Kalpataru Power Transmission Limited Archean Chemicals Limited Sona Blw Precision Forgings Limited Westlife Foodworld Limited Bharat Electronics Limited MTAR Technologies Clean Science Technologies Limited Trent Ltd	8.1! 7.6i 6.44.21 4.01 3.6i 3.6i 3.5i 3.5i 3.5i 2.8i 2.1i 2.1i 2.00 1.8i 1.7i 1.7i 1.6i

Uniparts India Limited

Avalon Technologies Limited Krsnaa Diagnostics

Vishnu Chemicals Limited

GE Power India Limited

Cash & Cash Equivalent

MMI, Deposits, CBLO & Others

Value & Momentum Fund Corporate Debt 5.50% Britannia Bonus NCD (MD 03/06/2024)

SJS Enterprises

Trep-01 Sep 2023

HDFC Bank Limited

ICICI Bank Limited

Infosys Limited	6.20
ITC Limited	3.57
Tata Consultancy Services Limited	3.43
Bank Of Maharashtra	3.27
Supriya Lifescience Limited	3.09
Bajaj Electricals Limited	2.99
State Bank Of India	2.91
Hindustan Unilever Limited	2.88
Glaxosmithkline Pharmaceuticals Limited	2.75
Uniparts India Limited	2.74
Nazara Technologies Ltd	2.73
SJS Enterprises	2.62
Divgi Torqtransfer Systems Limited	2.47
Rural Electrification Corporation Limited	2.37
Kirloskar Oil Engines Limited	2.33
Larsen And Toubro Limited	2.22
Archean Chemicals Limited	1.84
J.K. Lakshmi Cement Limited	1.75
Blue Dart Express Ltd	1.70
HCL Technologies Limited	1.52
Bharat Electronics Limited	1.51
Zee Entertainment Enterprises Limited	1.47
NTPC Limited	1.44
Shoppers Stop Limited	1.33
Mahindra Logistics Limited	1.32
Bharat Heavy Electricals Limited	1.32
Tata Steel Limited	1.31
Gujarat State Petronet Limited	1.27
Kotak Mahindra Bank Limited	1.26
NHPC Limited	1.26
LIC Housing Finance Limited	1.03
Interglobe Aviation Limited	0.98
Vishnu Chemicals Limited	0.93
Krsnaa Diagnostics	0.91
Tata Communications Limited	0.84
Power Grid Corporation Of India Limited	0.81
Jio Financial Services Ltd	0.81
GE Power India Limited	0.74
Tech Mahindra Limited	0.66
IndusInd Bank Limited	0.61
Shriram Transport Finance Company Limited	0.54
SJVN Limited	0.50
Ambuja Cements Limited	0.50
Ujjivan Small Finance Bank Ltd	0.48
Gujarat Gas Company Limited Coal India Limited	0.47
****	0.46
Indian Oil Corporation Limited	0.41
GAIL (India) Limited	0.31
MMI, Deposits, CBLO & Others	2.07
Trep-01 Sep 2023	1.85
Cash & Cash Equivalent	0.22
Capped Nifty Index Fund	_
Equity	99.59
HDFC Bank Limited	8.60
Reliance Industries Limited	7.81
ICICI Bank Limited	6.92
Infosys Limited	
·	6.49
ITC Limited Larsen And Toubro Limited	5.63 4.74

Cash & Cash Equivalent	0.22	
Capped Nifty Index Fund		
Equity	99.59	
HDFC Bank Limited	8.60	
Reliance Industries Limited	7.81	
ICICI Bank Limited	6.92	
Infosys Limited	6.49	
ITC Limited	5.63	
Larsen And Toubro Limited	4.74	
Tata Consultancy Services Limited	4.28	
Hindustan Unilever Limited	3.25	
Bharti Airtel Limited	3.12	
Axis Bank Limited	2.74	
Kotak Mahindra Bank Limited	2.69	
State Bank Of India	2.26	
Asian Paints Limited	2.13	
Mahindra And Mahindra Limited	2.05	
Bajaj Finance Limited	1.95	
Maruti Suzuki India Limited	1.93	
Titan Company Limited	1.88	
Sun Pharmaceuticals Industries Limited	1.72	
HCL Technologies Limited	1.57	
Tata Motors Limited	1.54	
NTPC Limited	1.52	
Tata Steel Limited	1.44	
Ultratech Cement Limited	1.39	

1.42

1.10

1.00

0.79

0.75

0.52

2.51

0.18

0.01 97.93

9.14

7.91

Power Grid Corporation Of India Limited	1.21
Nestle India Limited	1.14
Adani Enterprises Limited	1.08
Jsw Steels Limited	1.04
Dr Reddy Laboratories	0.99
Oil And Natural Gas Corporation Limited	0.99
Hindalco Industries Limited	0.98
Cipla Limited FV 2	0.96
Tech Mahindra Limited	0.95
Adani Ports And Special Economic Zone Limited	0.94
IndusInd Bank Limited	0.92
Bajaj Finserv Limited	0.82
Wipro Limited	0.78
Britannia Industries Limited	0.77
Bajaj Auto Limited	0.76
Jio Financial Services Ltd	0.76
Coal India Limited	0.74
Tata Consumer Products Ltd	0.72
HDFC Standard Life Insurance Company Limited	0.71
Apollo Hospitals Enterprise Limited	0.70
Divis Laboratories Limited	0.66
Eicher Motors Limited	0.66
LTIMindtree Limited	0.60
SBI Life Insurance Company Limited	0.59
Hero Motocorp Limited	0.55
Bharat Petroleum Corporation Limited	0.47
UPL Limited	0.44
MMI, Deposits, CBLO & Others	0.41
Trep-01 Sep 2023	0.25
Cash & Cash Equivalent	0.15
Asset Allocation Fund	

Nooce Mitocation I and	
Government Securities	24.44
7.18% GOI 2037 (MD 24/07/2037)	6.04
7.30% GOI 2053 (MD 19/06/2053)	3.22
6.99% GOI 2051 (MD 15/12/2051)	3.12
0% STRIPS GOI 2061(MD 22/08/2029)	1.61
0% STRIPS GOI 2040(MD 02/01/2028)	1.61
0% STRIPS GOI 2040(MD 02/07/2028)	1.55
0% STRIPS GOI 2040(MD 02/01/2029)	1.50
0% STRIPS GOI 2061 (MD 22/02/2030)	1.30
7.54% GOI 2036 (MD 23/05/2036)	1.12
0% STRIPS GOI 2033(MD 10/05/2029)	1.12
0% STRIPS GOI 2033(MD 10/11/2029)	1.08
0% STRIPS GOI 2061(MD 22/08/2027)	1.07
7.88% GOI 2030 (MD 19/03/2030)	0.08
8.28% GOI (MD 15/02/2032)	0.02

Corporate Debt	2.74
Tata Ind Ltd. Zero Coupon (6.69% XIRR) NCD	1.41
(MD 16/01/2026)	171
8.40% Power Grid Corporation NCD (MD 27/05/2030) [L]	0.50
8.40% Nuclear Power Corp Of India Ltd (B)	0.41
(MD 28/11/2026) SE	0.41
8.32% Power Grid Corporation Of India Ltd NCD	0.21
(MD 23/12/2030	0.21
8.49% NTPC Ltd Bonus NCD Part Redemption	0.21
MD (25/03/2025) (FV)	0.21
Equity	72.00
HDFC Bank Limited	8.73

HDFC Bank Limited	8.73
Reliance Industries Limited	6.82
ICICI Bank Limited	6.75
Infosys Limited	4.52
ITC Limited	3.10
Larsen And Toubro Limited	2.93
Tata Consultancy Services Limited	2.58
Hindustan Unilever Limited	2.42
Kotak Mahindra Bank Limited	2.35
Axis Bank Limited	2.08
State Bank Of India	1.82
Bharti Airtel Limited	1.78
Bajaj Finance Limited	1.51
Mahindra And Mahindra Limited	1.23
HCL Technologies Limited	1.19
NTPC Limited	1.18
Sun Pharmaceuticals Industries Limited	1.15
Maruti Suzuki India Limited	1.04

Illtratech Coment Limited	1.02
Ultratech Cement Limited Asian Paints Limited	1.03
Power Grid Corporation Of India Limited	0.85
Tata Motors Limited	0.81
Tata Power Company Limited	0.76
Tata Steel Limited	0.75
Tech Mahindra Limited	0.70
Dabur India Limited	0.69
SBI Life Insurance Company Limited	0.68
Cipla Limited FV 2	0.68
Bharat Electronics Limited	0.67
Jio Financial Services Ltd	0.66
Honeywell Automation India Ltd	0.65
Mahindra Logistics Limited	0.60
Dr Reddy Laboratories	0.57
Wipro Limited	0.55
Oil And Natural Gas Corporation Limited	0.52
Indian Oil Corporation Limited	0.51
Westlife Foodworld Limited	0.50
HDFC Standard Life Insurance Company Limited	0.49
Cholamandalam Investment And Finance Company	
Limited	0.47
ICICI Lombard General Insurance Company Limited	0.43
Bajaj Auto Limited	0.41
Tata Consumer Products Ltd	0.40
Divis Laboratories Limited	0.40
Britannia Industries Limited	0.39
SBI Cards And Payments Services Limited	0.39
Bharat Forge Limited FV 2	0.33
Ashok Leyland Limited FV 1	0.30
UPL Limited	0.30
ACC Limited	0.30
PI Industries Limited	0.28
Shree Cement Limited	0.20
Zee Entertainment Enterprises Limited	0.20
Crompton Greaves Consumer Electricals Limited	0.19
	0.19
Page Industries Limited	0.13
	0.13
MMI, Deposits, CBLO & Others	0.82
MMI, Deposits, CBLO & Others Trep-01 Sep 2023	0.82
MMI, Deposits, CBLO & Others Trep-01 Sep 2023 Cash & Cash Equivalent	0.82
MMI, Deposits, CBLO & Others Trep-01 Sep 2023 Cash & Cash Equivalent MNC Fund	0.82 0.49 0.33
MMI, Deposits, CBLO & Others Trep-01 Sep 2023 Cash & Cash Equivalent MNC Fund Equity	0.82 0.49 0.33
MMI, Deposits, CBLO & Others Trep-01 Sep 2023 Cash & Cash Equivalent MNC Fund Equity Nestle India Limited	0.82 0.49 0.33 95.03 8.37
MMI, Deposits, CBLO & Others Trep-01 Sep 2023 Cash & Cash Equivalent MNC Fund Equity Nestle India Limited Hindustan Unilever Limited	0.82 0.49 0.33 95.03 8.37 7.74
MMI, Deposits, CBLO & Others Trep-01 Sep 2023 Cash & Cash Equivalent MNC Fund Equity Nestle India Limited Hindustan Unilever Limited Maruti Suzuki India Limited	0.82 0.49 0.33 95.03 8.37 7.74 5.77
MMI, Deposits, CBLO & Others Trep-01 Sep 2023 Cash & Cash Equivalent MNC Fund Equity Nestle India Limited Hindustan Unilever Limited Maruti Suzuki India Limited Oracle Financial Services Software Limited	0.82 0.49 0.33 95.03 8.37 7.74 5.77 5.68
MMI, Deposits, CBLO & Others Trep-01 Sep 2023 Cash & Cash Equivalent MNC Fund Equity Nestle India Limited Hindustan Unilever Limited Maruti Suzuki India Limited Oracle Financial Services Software Limited Gmm Pfaudler Limited	0.82 0.49 0.33 95.03 8.37 7.74 5.77 5.68 4.72
MMI, Deposits, CBLO & Others Trep-01 Sep 2023 Cash & Cash Equivalent MNC Fund Equity Nestle India Limited Hindustan Unilever Limited Maruti Suzuki India Limited Oracle Financial Services Software Limited Gmm Pfaudler Limited Mphasis Limited	0.82 0.49 0.33 95.03 8.37 7.74 5.77 5.68 4.72 4.55
MMI, Deposits, CBLO & Others Trep-01 Sep 2023 Cash & Cash Equivalent MNC Fund Equity Nestle India Limited Hindustan Unilever Limited Maruti Suzuki India Limited Oracle Financial Services Software Limited Gmm Pfaudler Limited Mphasis Limited Glaxosmithkline Pharmaceuticals Limited	0.82 0.49 0.33 95.03 8.37 7.74 5.77 5.68 4.72 4.55
MMI, Deposits, CBLO & Others Trep-01 Sep 2023 Cash & Cash Equivalent MNC Fund Equity Nestle India Limited Hindustan Unilever Limited Maruti Suzuki India Limited Oracle Financial Services Software Limited Gmm Pfaudler Limited Mphasis Limited Glaxosmithkline Pharmaceuticals Limited Abbott India Ltd	0.82 0.49 0.33 95.03 8.37 7.74 5.68 4.72 4.55 4.53
MMI, Deposits, CBLO & Others Trep-01 Sep 2023 Cash & Cash Equivalent MNC Fund Equity Nestle India Limited Hindustan Unilever Limited Maruti Suzuki India Limited Oracle Financial Services Software Limited Gmm Pfaudler Limited Mphasis Limited Glaxosmithkline Pharmaceuticals Limited Abbott India Ltd Honeywell Automation India Ltd	0.82 0.49 0.33 95.03 8.37 7.74 5.77 5.68 4.72 4.55 4.53 4.49
MMI, Deposits, CBLO & Others Trep-01 Sep 2023 Cash & Cash Equivalent MNC Fund Equity Nestle India Limited Hindustan Unilever Limited Maruti Suzuki India Limited Oracle Financial Services Software Limited Gmm Pfaudler Limited Mphasis Limited Glaxosmithkline Pharmaceuticals Limited Honeywell Automation India Ltd EPL Limited	0.82 0.49 0.33 95.03 8.37 7.74 5.77 5.68 4.72 4.55 4.53 4.49 4.48
MMI, Deposits, CBLO & Others Trep-01 Sep 2023 Cash & Cash Equivalent MNC Fund Equity Nestle India Limited Hindustan Unilever Limited Maruti Suzuki India Limited Oracle Financial Services Software Limited Gmm Pfaudler Limited Mphasis Limited Glaxosmithkline Pharmaceuticals Limited Abbott India Ltd Honeywell Automation India Ltd EPL Limited Whirlpool Of India Limited	0.82 0.49 0.33 95.03 8.37 7.74 5.68 4.72 4.55 4.53 4.49 4.48 3.69
MMI, Deposits, CBLO & Others Trep-01 Sep 2023 Cash & Cash Equivalent MNC Fund Equity Nestle India Limited Maruti Suzuki India Limited Oracle Financial Services Software Limited Gmm Pfaudler Limited Mphasis Limited Glaxosmithkline Pharmaceuticals Limited Abbott India Ltd Honeywell Automation India Ltd EPL Limited Whirlpool Of India Limited Siemens Limited	0.82 0.49 0.33 95.03 8.37 7.74 5.77 5.68 4.72 4.55 4.53 4.49 4.48 3.69 3.44
MMI, Deposits, CBLO & Others Trep-01 Sep 2023 Cash & Cash Equivalent MNC Fund Equity Nestle India Limited Hindustan Unilever Limited Maruti Suzuki India Limited Oracle Financial Services Software Limited Gmm Pfaudler Limited Mphasis Limited Glaxosmithkline Pharmaceuticals Limited Abbott India Ltd Honeywell Automation India Ltd EPL Limited Whirlpool Of India Limited Siemens Limited Siemens Limited 3M India Ltd	0.82 0.49 0.33 95.03 8.37 7.74 5.77 5.68 4.72 4.55 4.53 4.49 4.48 3.69 3.69 3.44
MMI, Deposits, CBLO & Others Trep-01 Sep 2023 Cash & Cash Equivalent MNC Fund Equity Nestle India Limited Hindustan Unilever Limited Maruti Suzuki India Limited Oracle Financial Services Software Limited Gmm Pfaudler Limited Mphasis Limited Glaxosmithkline Pharmaceuticals Limited Abbott India Ltd Honeywell Automation India Ltd EPL Limited Whirlpool Of India Limited Siemens Limited 3M India Ltd Blue Dart Express Ltd	0.82 0.49 0.33 95.03 8.37 7.74 5.77 5.68 4.72 4.53 4.49 4.48 3.69 3.44 3.27 2.72
MMI, Deposits, CBLO & Others Trep-01 Sep 2023 Cash & Cash Equivalent MNC Fund Equity Nestle India Limited Hindustan Unilever Limited Maruti Suzuki India Limited Oracle Financial Services Software Limited Gmm Pfaudler Limited Mphasis Limited Glaxosmithkline Pharmaceuticals Limited Abbott India Ltd Honeywell Automation India Ltd EPL Limited Whirlpool Of India Limited Siemens Limited 3M India Ltd Blue Dart Express Ltd Crisil Limited	0.82 0.49 0.33 8.37 7.74 5.77 5.68 4.72 4.55 4.53 4.49 4.48 3.69 3.44 3.27 2.72 2.26 2.44
MMI, Deposits, CBLO & Others Trep-01 Sep 2023 Cash & Cash Equivalent MNC Fund Equity Nestle India Limited Hindustan Unilever Limited Maruti Suzuki India Limited Oracle Financial Services Software Limited Gmm Pfaudler Limited Mphasis Limited Glaxosmithkline Pharmaceuticals Limited Abbott India Ltd Honeywell Automation India Ltd EPL Limited Whirlpool Of India Limited Siemens Limited Siemens Limited Blue Dart Express Ltd Crisil Limited United Spirits Limited	0.82 0.49 0.33 95.03 8.37 7.74 5.68 4.72 4.55 4.53 4.49 4.48 3.69 3.44 3.27 2.72 2.60 2.44 2.32
MMI, Deposits, CBLO & Others Trep-01 Sep 2023 Cash & Cash Equivalent MNC Fund Equity Nestle India Limited Hindustan Unilever Limited Maruti Suzuki India Limited Oracle Financial Services Software Limited Gmm Pfaudler Limited Mphasis Limited Glaxosmithkline Pharmaceuticals Limited Abbott India Ltd Honeywell Automation India Ltd EPL Limited Whirlpool Of India Limited Siemens Limited 3M India Ltd Blue Dart Express Ltd Crisil Limited United Spirits Limited RHI Magnesita India Ltd	0.82 0.49 0.33 95.03 8.37 7.74 5.68 4.72 4.55 4.53 4.49 3.44 3.27 2.72 2.60 2.44 2.32
MMI, Deposits, CBLO & Others Trep-01 Sep 2023 Cash & Cash Equivalent MNC Fund Equity Nestle India Limited Hindustan Unilever Limited Maruti Suzuki India Limited Oracle Financial Services Software Limited Gmm Pfaudler Limited Mphasis Limited Glaxosmithkline Pharmaceuticals Limited Abbott India Ltd Honeywell Automation India Ltd EPL Limited Whirlpool Of India Limited Siemens Limited 3M India Ltd Blue Dart Express Ltd Crisil Limited United Spirits Limited RHI Magnesita India Ltd Abb India Limited	0.82 0.49 0.33 95.03 8.37 7.74 5.77 5.68 4.72 4.55 4.53 4.49 3.44 3.27 2.72 2.60 2.44 2.32 2.23
MMI, Deposits, CBLO & Others Trep-01 Sep 2023 Cash & Cash Equivalent MNC Fund Equity Nestle India Limited Hindustan Unilever Limited Maruti Suzuki India Limited Oracle Financial Services Software Limited Gmm Pfaudler Limited Mphasis Limited Glaxosmithkline Pharmaceuticals Limited Abbott India Ltd Honeywell Automation India Ltd EPL Limited Whirlpool Of India Limited Siemens Limited 3M India Ltd Blue Dart Express Ltd Crisil Limited United Spirits Limited RHI Magnesita India Ltd	0.82 0.49 0.33 95.03 8.37 7.74 5.68 4.72 4.55 4.53 4.49 3.44 3.27 2.72 2.60 2.44 2.32
MMI, Deposits, CBLO & Others Trep-01 Sep 2023 Cash & Cash Equivalent MNC Fund Equity Nestle India Limited Hindustan Unilever Limited Maruti Suzuki India Limited Oracle Financial Services Software Limited Gmm Pfaudler Limited Mphasis Limited Glaxosmithkline Pharmaceuticals Limited Abbott India Ltd Honeywell Automation India Ltd EPL Limited Whirlpool Of India Limited Siemens Limited 3M India Ltd Blue Dart Express Ltd Crisil Limited United Spirits Limited RHI Magnesita India Ltd Abb India Ltd Abb India Limited	0.82 0.49 0.33 8.37 7.74 5.77 5.68 4.72 4.53 4.49 3.44 3.69 3.44 3.27 2.72 2.60 2.44 2.32 2.23 1.98 1.98
MMI, Deposits, CBLO & Others Trep-01 Sep 2023 Cash & Cash Equivalent MNC Fund Equity Nestle India Limited Hindustan Unilever Limited Maruti Suzuki India Limited Oracle Financial Services Software Limited Gmm Pfaudler Limited Mphasis Limited Glaxosmithkline Pharmaceuticals Limited Abbott India Ltd Honeywell Automation India Ltd EPL Limited Whirlpool Of India Limited Siemens Limited 3M India Ltd Blue Dart Express Ltd Crisil Limited United Spirits Limited RHI Magnesita India Ltd Abb India Ltd Abb India Limited Wabco India Limited Wabco India Limited	0.82 0.49 0.33 95.03 8.37 7.74 5.68 4.72 4.55 4.53 4.49 4.48 3.69 3.44 3.27 2.72 2.60 2.44 2.32 2.23 1.98 1.98 1.98
MMI, Deposits, CBLO & Others Trep-01 Sep 2023 Cash & Cash Equivalent MNC Fund Equity Nestle India Limited Hindustan Unilever Limited Maruti Suzuki India Limited Oracle Financial Services Software Limited Mphasis Limited Mphasis Limited Mphasis Limited Giaxosmithkline Pharmaceuticals Limited Abbott India Ltd Honeywell Automation India Ltd EPL Limited Whirlpool Of India Limited Siemens Limited 3M India Ltd Blue Dart Express Ltd Crisil Limited United Spirits Limited RHI Magnesita India Ltd Abb India Limited Wabco India Limited Wabco India Limited Bayer Cropscience Limited	0.82 0.49 0.33 8.37 7.74 5.77 5.68 4.72 4.53 4.49 3.44 3.69 3.44 3.27 2.72 2.60 2.44 2.32 2.23 1.98 1.98
MMI, Deposits, CBLO & Others Trep-01 Sep 2023 Cash & Cash Equivalent MNC Fund Equity Nestle India Limited Hindustan Unilever Limited Maruti Suzuki India Limited Oracle Financial Services Software Limited Mphasis Limited Mphasis Limited Mphasis Limited Glaxosmithkline Pharmaceuticals Limited Abbott India Ltd Honeywell Automation India Ltd EPL Limited Whirlpool Of India Limited Siemens Limited Siemens Limited Blue Dart Express Ltd Crisil Limited United Spirits Limited RHI Magnesita India Ltd Abb India Ltmited Bayer Cropscience Limited Bayer Cropscience Limited Bayer Cropscience Limited Bayer Cropscience Limited Bosch Limited	0.82 0.49 0.33 8.37 7.74 5.68 4.72 4.55 4.53 4.49 4.48 3.69 3.44 3.27 2.72 2.60 2.44 2.32 2.23 1.98
MMI, Deposits, CBLO & Others Trep-01 Sep 2023 Cash & Cash Equivalent MNC Fund Equity Nestle India Limited Hindustan Unilever Limited Maruti Suzuki India Limited Oracle Financial Services Software Limited Mphasis Limited Slaxosmithkline Pharmaceuticals Limited Abbott India Ltd Honeywell Automation India Ltd EPL Limited Whirlpool Of India Limited Siemens Limited Siemens Limited Blue Dart Express Ltd Crisil Limited United Spirits Limited RHI Magnesita India Ltd Abb India Limited Wabco India Limited Wabco India Limited Bayer Cropscience Limited Bosch Limited Procter And Gamble Hygiene And Health Care Limited	0.82 0.49 0.33 95.03 8.37 7.74 5.68 4.72 4.55 4.53 4.49 4.48 3.69 3.44 3.27 2.72 2.23 1.98 1.93 1.93 1.92 1.57
MMI, Deposits, CBLO & Others Trep-01 Sep 2023 Cash & Cash Equivalent MNC Fund Equity Nestle India Limited Hindustan Unilever Limited Maruti Suzuki India Limited Oracle Financial Services Software Limited Gmm Pfaudler Limited Mphasis Limited Glaxosmithkline Pharmaceuticals Limited Abbott India Ltd Honeywell Automation India Ltd EPL Limited Whirlpool Of India Limited Siemens Limited 3M India Ltd Blue Dart Express Ltd Crisil Limited United Spirits Limited HI Magnesita India Ltd Abb India Limited Wabco India Limited Wabco India Limited Wabco India Limited Bayer Cropscience Limited Bosch Limited Procter And Gamble Hygiene And Health Care Limited Grindwell Norton Limited	0.82 0.49 0.33 95.03 8.37 7.74 5.68 4.72 4.55 4.53 4.49 3.69 3.44 3.27 2.70 2.60 2.44 2.32 2.23 1.98 1.93 1.92 1.57
MMI, Deposits, CBLO & Others Trep-01 Sep 2023 Cash & Cash Equivalent MNC Fund Equity Nestle India Limited Hindustan Unilever Limited Maruti Suzuki India Limited Oracle Financial Services Software Limited Gmm Pfaudler Limited Mphasis Limited Glaxosmithkline Pharmaceuticals Limited Abbott India Ltd Honeywell Automation India Ltd EPL Limited Whirlpool Of India Limited Siemens Limited 3M India Ltd Blue Dart Express Ltd Crisil Limited United Spirits Limited RHI Magnesita India Ltd Abb India Limited Wabco India Limited Bayer Cropscience Limited Bayer Cropscience Limited Bosch Limited FProcter And Gamble Hygiene And Health Care Limited Grindwell Norton Limited Kansai Nerolac Paints Limited	0.82 0.49 0.33 95.03 8.37 7.74 5.68 4.72 4.55 4.53 4.49 4.48 3.69 3.44 2.22 2.32 2.23 1.98 1.98 1.93 1.95 1.57 1.57 1.57 1.57 1.57 1.58 1.59
MMI, Deposits, CBLO & Others Trep-01 Sep 2023 Cash & Cash Equivalent MNC Fund Equity Nestle India Limited Hindustan Unilever Limited Maruti Suzuki India Limited Oracle Financial Services Software Limited Gmm Pfaudler Limited Mphasis Limited Mphasis Limited Mphasis Limited Glaxosmithkline Pharmaceuticals Limited Abbott India Ltd Honeywell Automation India Ltd EPL Limited Whirlpool Of India Limited Siemens Limited 3M India Ltd Blue Dart Express Ltd Crisit Limited United Spirits Limited United Spirits Limited Wabco India Limited Bayer Cropscience Limited Bayer Cropscience Limited Bosch Limited Frocter And Gamble Hygiene And Health Care Limited Grindwell Norton Limited Kansai Nerolac Paints Limited Timken India Limited	0.82 0.49 0.33 8.37 7.74 5.68 4.72 4.55 4.53 4.49 4.48 3.69 3.44 2.32 2.60 2.44 2.32 2.31 1.98 1.98 1.93 1.95 1.57
MMI, Deposits, CBLO & Others Trep-01 Sep 2023 Cash & Cash Equivalent MNC Fund Equity Nestle India Limited Hindustan Unilever Limited Maruti Suzuki India Limited Oracle Financial Services Software Limited Gmm Pfaudler Limited Mphasis Limited Glaxosmithkline Pharmaceuticals Limited Abbott India Ltd Honeywell Automation India Ltd EPL Limited Whirlpool Of India Limited Siemens Limited 3M India Ltd Blue Dart Express Ltd Crisil Limited United Spirits Limited RHI Magnesita India Ltd Abb India Limited Bayer Cropscience Limited Bayer Cropscience Limited Bosch Limited Frocter And Gamble Hygiene And Health Care Limited Grindwell Norton Limited Kansai Nerolac Paints Limited Heidelbergcement India Limited Heidelbergcement India Limited	0.82 0.49 0.33 8.37 7.74 5.68 4.72 4.55 4.53 4.49 4.48 3.69 3.44 2.22 2.60 2.44 2.32 2.23 1.98 1.98 1.93 1.94 1.95 1.94 1.95 1.96
MMI, Deposits, CBLO & Others Trep-01 Sep 2023 Cash & Cash Equivalent MNC Fund Equity Nestle India Limited Hindustan Unilever Limited Maruti Suzuki India Limited Oracle Financial Services Software Limited Gmm Pfaudler Limited Mphasis Limited Glaxosmithkline Pharmaceuticals Limited Abbott India Ltd Honeywell Automation India Ltd EPL Limited Whirlpool Of India Limited Siemens Limited Siemens Limited Blue Dart Express Ltd Crisil Limited United Spirits Limited RHI Magnesita India Ltd Abb India Limited Bayer Cropscience Limited Bayer Cropscience Limited Bayer Cropscience Limited Bosch Limited Procter And Gamble Hygiene And Health Care Limited Grindwell Norton Limited Kansai Nerolac Paints Limited Heidelbergcement India Limited Heidelbergcement India Limited SKF India Limited	0.82 0.49 0.33 95.03 8.37 7.74 5.68 4.72 4.55 4.53 4.49 4.48 3.69 3.44 2.27 2.22 2.23 1.98 1.93 1.92 1.57 1.57 1.50 1.44 1.40 1.39
MMI, Deposits, CBLO & Others Trep-01 Sep 2023 Cash & Cash Equivalent MNC Fund Equity Nestle India Limited Hindustan Unilever Limited Maruti Suzuki India Limited Oracle Financial Services Software Limited Gamp Pfaudler Limited Mphasis Limited Glaxosmithkline Pharmaceuticals Limited Abbott India Ltd Honeywell Automation India Ltd EPL Limited Whirlpool Of India Limited Siemens Limited 3M India Ltd Blue Dart Express Ltd Crisil Limited United Spirits Limited Whirl Magnesita India Ltd Abb India Limited Bayer Cropscience Limited Bayer Cropscience Limited Bosch Limited Procter And Gamble Hygiene And Health Care Limited Grindwell Norton Limited Kansai Nerolac Paints Limited Heidelbergcement India Limited Heidelbergcement India Limited Heidelbergcement India Limited SKF India Limited Cummins India Limited FV 2	0.82 0.49 0.33 95.03 8.37 7.74 5.68 4.72 4.55 4.53 4.49 4.48 3.69 3.44 3.27 2.72 2.23 1.98 1.98 1.93 1.92 1.57 1.50 1.44 1.40 1.32
MMI, Deposits, CBLO & Others Trep-01 Sep 2023 Cash & Cash Equivalent MNC Fund Equity Nestle India Limited Hindustan Unilever Limited Maruti Suzuki India Limited Oracle Financial Services Software Limited Gmm Pfaudler Limited Mphasis Limited Glaxosmithkline Pharmaceuticals Limited Abbott India Ltd Honeywell Automation India Ltd EPL Limited Whirlpool Of India Limited Siemens Limited 3M India Ltd Blue Dart Express Ltd Crisil Limited United Spirits Limited Whirlpool India Ltd ENHI Magnesita India Ltd Abb India Ltmited United Spirits Limited Wabco India Limited Washer Cropscience Limited Bosch Limited Frocter And Gamble Hygiene And Health Care Limited Grindwell Norton Limited Kansai Nerolac Paints Limited Timken India Limited Heidelbergcement India Limited SKF India Limited EASF India Limited BASF India Limited BASF India Limited	0.82 0.49 0.33 8.37 7.74 5.68 4.72 4.55 4.53 4.49 4.48 3.69 3.44 2.32 2.60 2.44 2.32 2.12 1.98 1.98 1.93 1.95 1.57 1.57 1.57 1.58 1.98
MMI, Deposits, CBLO & Others Trep-01 Sep 2023 Cash & Cash Equivalent MNC Fund Equity Nestle India Limited Hindustan Unilever Limited Maruti Suzuki India Limited Oracle Financial Services Software Limited Gmm Pfaudler Limited Mphasis Limited Glaxosmithkline Pharmaceuticals Limited Abbott India Ltd Honeywell Automation India Ltd EPL Limited Whirlpool Of India Limited Siemens Limited 3M India Ltd Blue Dart Express Ltd Crisil Limited United Spirits Limited RHI Magnesita India Ltd Bayer Cropscience Limited Bayer Cropscience Limited Bosch Limited Frocter And Gamble Hygiene And Health Care Limited Grindwell Norton Limited Kansai Nerolac Paints Limited Timken India Limited Heidelbergcement India Limited SKF India Limited Cummins India Limited BASF India Limited BASF India Limited BASF India Limited BASF India Limited Colgate Palmolive India Limited	0.82 0.49 0.33 8.37 7.74 5.68 4.72 4.55 4.53 4.49 4.48 3.69 3.44 2.32 2.60 2.44 2.32 2.31 1.98 1.93 1.92 1.57 1.57 1.50
MMI, Deposits, CBLO & Others Trep-01 Sep 2023 Cash & Cash Equivalent MNC Fund Equity Nestle India Limited Hindustan Unilever Limited Maruti Suzuki India Limited Oracle Financial Services Software Limited Gmm Pfaudler Limited Mphasis Limited Glaxosmithkline Pharmaceuticals Limited Abbott India Ltd Honeywell Automation India Ltd EPL Limited Whirlpool Of India Limited Siemens Limited 3M India Ltd Blue Dart Express Ltd Crisil Limited United Spirits Limited Whirlpool Hidia Ltd Abb India Limited Bayer Cropscience Limited Bayer Cropscience Limited Bayer Cropscience Limited Bayer Cropscience Limited Bosch Limited Frocter And Gamble Hygiene And Health Care Limited Grindwell Norton Limited Heidelbergcement India Limited Heidelbergcement India Limited Heidelbergcement India Limited Cummins India Limited BASF India Limited Colgate Palmolive India Limited Goodyear India Limited Colgate Palmolive India Limited Goodyear India Limited Colgate Palmolive India Limited Goodyear India Limited	0.82 0.49 0.33 8.37 7.74 5.68 4.72 4.55 4.53 4.49 4.48 3.69 3.44 2.22 2.60 2.44 2.32 2.23 1.98 1.93 1.92 1.57 1.57 1.57 1.58 1.98 1.93 1.92 1.57 1.57 1.58 1.59 1.99 1.99 1.90
MMI, Deposits, CBLO & Others Trep-01 Sep 2023 Cash & Cash Equivalent MNC Fund Equity Nestle India Limited Hindustan Unilever Limited Maruti Suzuki India Limited Oracle Financial Services Software Limited Gmm Pfaudler Limited Mphasis Limited Glaxosmithkline Pharmaceuticals Limited Abbott India Ltd Honeywell Automation India Ltd EPL Limited Whirlpool Of India Limited Siemens Limited 3M India Ltd Blue Dart Express Ltd Crisil Limited United Spirits Limited Hill Magnesita India Ltd Abb India Limited Bayer Cropscience Limited Bayer Cropscience Limited Bayer Cropscience Limited Bosch Limited Procter And Gamble Hygiene And Health Care Limited Grindwell Norton Limited Heidelbergcement India Limited Heidelbergcement India Limited Heidelbergcement India Limited Heidelbergcement India Limited BASF India Limited Cummins India Limited Colgate Palmolive India Limited Goodyear India Limited Goodyear India Limited Goodyear India Limited Ge Power India Limited	0.82 0.49 0.33 8.37 7.74 5.68 4.72 4.55 4.53 4.49 4.48 3.69 3.44 2.22 2.60 2.44 2.32 2.13 1.98 1.93 1.92 1.57 1.57 1.57 1.58 1.98 1.93 1.92 1.57 1.57 1.58 1.59 1.99 1.99 1.90
MMI, Deposits, CBLO & Others Trep-01 Sep 2023 Cash & Cash Equivalent MNC Fund Equity Nestle India Limited Hindustan Unilever Limited Maruti Suzuki India Limited Oracle Financial Services Software Limited Gmm Pfaudler Limited Mphasis Limited Glaxosmithkline Pharmaceuticals Limited Abbott India Ltd Honeywell Automation India Ltd EPL Limited Whirlpool Of India Limited Siemens Limited 3M India Ltd Blue Dart Express Ltd Crisil Limited United Spirits Limited Whirlpool Hidia Ltd Abb India Limited Bayer Cropscience Limited Bayer Cropscience Limited Bayer Cropscience Limited Bayer Cropscience Limited Bosch Limited Frocter And Gamble Hygiene And Health Care Limited Grindwell Norton Limited Heidelbergcement India Limited Heidelbergcement India Limited Heidelbergcement India Limited Cummins India Limited BASF India Limited Colgate Palmolive India Limited Goodyear India Limited Colgate Palmolive India Limited Goodyear India Limited Colgate Palmolive India Limited Goodyear India Limited	0.82 0.49 0.33 8.37 7.74 5.68 4.72 4.55 4.53 4.49 4.48 3.69 3.44 2.22 2.60 2.44 2.32 2.13 1.98 1.93 1.92 1.57 1.57 1.57 1.58 1.98 1.93 1.92 1.57 1.57 1.58 1.59 1.99 1.99 1.90

Platinum Premier Fund	
MMI, Deposits, CBLO & Others	100.00
Trep-01 Sep 2023 Cash & Cash Equivalent	80.94 19.06
Platinum Advantage Fund	13.00
·	
Corporate Debt 8.49% NTPC Ltd Bonus NCD Part Redemption MD	6.84
(25/03/2025) (FV)	6.84
MMI, Deposits, CBLO & Others	93.16
Trep-01 Sep 2023	92.77
Cash & Cash Equivalent	0.39
Titanium 1 Fund	
MMI, Deposits, CBLO & Others	100.00
Cash & Cash Equivalent	100.00
Foresight Fund - SP	
MMI, Deposits, CBLO & Others	100.00
Trep-01 Sep 2023	85.77
Cash & Cash Equivalent	14.23
Foresight Fund - FP	
Government Securities	54.21
0% STRIPS GOI 2051(MD 15/12/2025)	17.15
0% STRIPS GOI 2051(MD 15/06/2026)	10.79
0% STRIPS G0I 2036(MD 07/06/2024) 0% STRIPS G0I 2051(MD 15/06/2025)	8.90 6.18
0% STRIPS GOI 2040(MD 02/07/2025)	5.94
0% STRIPS GOI 2041 (MD 12/06/2024)	5.24
Corporate Debt	37.65
7.38% Cholamandalam Invt And Fin Co Ltd NCD	1
(MD 31/07/2024)	9.35
9.24% LIC Housing Finance Ltd NCD (MD 30/09/2024)	7.64
5.45% NTPC Ltd NCD (MD 15/10/2025) 9.18% Nuclear Power Corporation Of India Limited (A)	7.21
(MD 23/	5.12
Tata Ind Ltd. Zero Coupon (6.69% XIRR) NCD (MD 16/01/2026)	2.91
7.00% India Infradebt Ltd NCD (MD 12/11/2025)	2.35
7.33% LIC Housing Finance Ltd NCD (MD 12/02/2025)	1.25
8.49% L And T Infra Debt Fund Ltd NCD (MD 28/01/2025)	0.95
8.49% NTPC Ltd Bonus NCD Part Redemption	0.88
MD (25/03/2025) (FV) MMI, Deposits, CBLO & Others	8.15
Trep-01 Sep 2023	6.77
Cash & Cash Equivalent	1.38
Pension Nourish Fund	
Government Securities	42.34
7.26% GOI 2032 (MD 22/08/2032)	12.85
6.99% GOI 2051 (MD 15/12/2051)	10.97
6.54% GOI 2032 (MD 17/01/2032)	8.18
7.54% GOI 2036 (MD 23/05/2036)	4.37
8.30% GOI 2040 (MD 02/07/2040)	3.13
7.40% GOI 2062 (MD 19/09/2062) 7.30% GOI 2053 (MD 19/06/2053)	1.44 1.41
Corporate Debt 5.75% Sundaram Finance Ltd. NCD (MD 07/05/2024)	36.80 9.82
7.13% LIC Housing Finance Ltd. NCD (MD 28/11/2031)	9.67
8.22% NABARD GOI NCD Pmayg-Pb-2 (MD 13/12/2028)	4.40
8.30% IRFC NCD (MD 25/03/2029)	4.39
7.68% Power Finance Corporation Ltd (MD 15/07/2030) SR 201	2.85
10.70% IRFC NCD (MD 11/09/2023)	2.84
7.44% Power Finance Corpn. Ltd. NCD (MD 11/06/2027) 8.49% NTPC Ltd Bonus NCD Part Redemption MD	2.82
(25/03/2025) (FV)	0.01

Tata Consultancy Services Limited	0.39
ITC Limited	0.37
Axis Bank Limited Larsen And Toubro Limited	0.29
Kotak Mahindra Bank Limited	0.29
Hindustan Unilever Limited	0.23
State Bank Of India	0.22
Bharti Airtel Limited	0.21
Bajaj Finance Limited	0.19
Sun Pharmaceuticals Industries Limited	0.16
Asian Paints Limited	0.15
NTPC Limited	0.15
Maruti Suzuki India Limited	0.14
Titan Company Limited	0.13
Ultratech Cement Limited	0.12
HCL Technologies Limited	0.12
Tata Motors Limited	0.11
Jio Financial Services Ltd	0.11
SBI Life Insurance Company Limited	0.11
Tata Steel Limited	0.11
Power Grid Corporation Of India Limited	0.11
Mahindra And Mahindra Limited	0.10
Archean Chemicals Limited	0.10
IndusInd Bank Limited	0.10
Nestle India Limited	0.09
Tech Mahindra Limited	0.09
Ambuja Cements Limited	0.08
Shriram Transport Finance Company Limited	0.08
Dr Reddy Laboratories	0.07
Cipla Limited FV 2	0.07
Adani Ports And Special Economic Zone Limited	0.07
Oil And Natural Gas Corporation Limited	0.07
Jsw Steels Limited	0.07
Hindalco Industries Limited	0.07
Bajaj Finserv Limited	0.06
Apollo Hospitals Enterprise Limited	0.06
Glaxosmithkline Pharmaceuticals Limited	0.06
Tata Consumer Products Ltd	0.06
Bharat Electronics Limited	0.06
Trent Ltd	0.06
ACC Limited	0.06
Zee Entertainment Enterprises Limited	0.06
Wipro Limited HDFC Standard Life Insurance Company Limited	0.06
Tata Power Company Limited	0.05
Coal India Limited	0.05
Biocon Limited	0.05
Cholamandalam Investment And Finance Company	
Limited	0.05
Eicher Motors Limited	0.05
Godrej Consumer Products Limited	0.04
UPL Limited	0.04
Dabur India Limited	0.04
Britannia Industries Limited	0.04
GAIL (India) Limited	0.04
PI Industries Limited	0.04
DLF Limited	0.04
Ashok Leyland Limited FV 1	0.03
Bharat Petroleum Corporation Limited	0.03
Indian Oil Corporation Limited	0.03
Bharat Forge Limited FV 2	0.03
Crompton Greaves Consumer Electricals Limited	0.03
Voltas Limited	0.01
MMI, Deposits, CBLO & Others	11.07
Trep-01 Sep 2023	9.16
I TOP OT JUP AUAJ	J. 1 U

MMI, Deposits, CBLO & Others	11.07
Trep-01 Sep 2023	9.16
Cash & Cash Equivalent	1.90
Pension Growth Fund	

i cholon croman i ana	
Government Securities	46.43
7.18% State Developement Loan-Maharashtra2022	12.07
(MD 28/06/2029)	12.07
7.59% GOI 2029 (MD 20/03/2029)	8.69
7.54% GOI 2036 (MD 23/05/2036)	7.00
6.99% GOI 2051 (MD 15/12/2051)	6.59
7.26% GOI 2032 (MD 22/08/2032)	4.90
7.40% GOI 2062 (MD 19/09/2062)	2.46
7.30% GOI 2053 (MD 19/06/2053)	2.43
8.17% GOI 2044 (MD 01/12/2044)	1.33
6.01% GOI 2028 (MD 25/03/2028)	0.96

(25/03/2025) (FV)

HDFC Bank Limited

ICICI Bank Limited

Infosys Limited

Reliance Industries Limited

9.79

1.25

0.87

0.79

0.63

Corporate Debt	27.9
8.375% Exim Bank MD 24/07/2025 (Sr. S 02-2025)	8.40
8.025% LIC Housing Finance Ltd NCD (MD 23/03/2033)	6.01
5.27% NABARD NCD Sr 22B (MD 23/07/2024)	4.79
8.00% HDFC Bank. NCD Aa-009 MD (27/07/2032)(HDFC)	4.00
8.70% Power Finance Corporation Ltd. NCD (MD	1.98
14/05/2025)	
8.51% NABARD NCD (MD 19/12/2033) Series Ltif 3C 9.70% L And T Infra Debt Fund Ltd NCD	1.55
9.70% L And 1 mira bebt rund Ltd NCD (MD 10/06/2024) Option	1.24
(MD 10/06/2024) Option	
Equity	18.8
HDFC Bank Limited	2.44
Reliance Industries Limited	1.66
ICICI Bank Limited	1.40
Infosys Limited	1.07
Tata Consultancy Services Limited	0.73
ITC Limited	0.73
Axis Bank Limited	0.60
Larsen And Toubro Limited	0.60
Hindustan Unilever Limited Kotak Mahindra Bank Limited	0.50
State Bank Of India	0.30
Bharti Airtel Limited	0.41
Bajaj Finance Limited	0.41
Sun Pharmaceuticals Industries Limited	0.34
NTPC Limited	0.31
Asian Paints Limited	0.30
Maruti Suzuki India Limited	0.28
HCL Technologies Limited	0.26
Mahindra And Mahindra Limited	0.26
Titan Company Limited	0.26
Tata Steel Limited	0.23
Jio Financial Services Ltd	0.22
Power Grid Corporation Of India Limited	0.21
Tata Motors Limited	0.21
Archean Chemicals Limited	0.21
SBI Life Insurance Company Limited	0.20
Tech Mahindra Limited	0.18
Ultratech Cement Limited	0.16
IndusInd Bank Limited	0.16
Nestle India Limited	0.16
Shriram Transport Finance Company Limited	0.15
Ambuja Cements Limited	0.14
Jsw Steels Limited	0.14
Dr Reddy Laboratories	0.14
Hindalco Industries Limited	0.13
Oil And Natural Gas Corporation Limited Cipla Limited FV 2	0.13
Trent Ltd	0.12
	0.12
HDFC Standard Life Insurance Company Limited ACC Limited	0.12
Bharat Electronics Limited	0.12
Zee Entertainment Enterprises Limited	0.11
Britannia Industries Limited	0.11
Adani Ports And Special Economic Zone Limited	0.11
Wipro Limited	0.11
Tata Consumer Products Ltd	0.11
Glaxosmithkline Pharmaceuticals Limited	0.10
Eicher Motors Limited	0.10
Bajaj Finserv Limited	0.10
Biocon Limited	0.10
Tata Power Company Limited	0.10
Cholamandalam Investment And Finance	0.10
Company Limited	
Apollo Hospitals Enterprise Limited	0.09
UPL Limited	0.09
Coal India Limited	0.09
Godrej Consumer Products Limited	0.09
Dabur India Limited	0.08
DLF Limited	0.07
GAIL (India) Limited	0.07
Ashok Leyland Limited FV 1	0.07
Bharat Forge Limited FV 2	0.07
Indian Oil Corporation Limited	0.07
Bharat Petroleum Corporation Limited	0.06
Pl Industries Limited	0.05
Crompton Greaves Consumer Electricals Limited Voltas Limited	0.04
	0.02
MMI, Deposits, CBLO & Others	6.80
Trep-01 Sep 2023	5.37
Cash & Cash Equivalent	1.44

Pension Enrich Fund	
Government Securities	38.33
7.26% GOI 2032 (MD 22/08/2032)	9.96
7.54% GOI 2036 (MD 23/05/2036) 6.54% GOI 2032 (MD 17/01/2032)	6.29 5.90
7.40% GOI 2062 (MD 19/09/2062)	4.43
8.28% GOI 2027 (MD 21/09/2027)	3.64
6.99% GOI 2051 (MD 15/12/2051)	2.71
8.60% GOI 2028 (MD 02/06/2028)	1.85
9.15% GOI 2024 (MD 14/11/2024) 7.30% GOI 2053 (MD 19/06/2053)	1.79
	23.95
Corporate Debt 9.25% Power Grid Corporation Ltd NCD (MD 09/03/2027)	9.19
8.12% Export Import Bank Of India NCD (MD 25/04/2031)	
Sr-T02	4.33
5.27% NABARD NCD Sr 22B (MD 23/07/2024)	3.44
8.51% NABARD NCD (MD 19/12/2033) Series Ltif 3C 8.05% NTPC Ltd NCD (MD 05/05/2026)-Series 60	1.86
8.55% HDFC Bank NCD (MD 27/03/2029)(HDFC)	0.91
8.49% L And T Infra Debt Fund Ltd NCD (MD 28/01/2025)	0.89
8.02% Bpcl Ltd NCD (MD 11/03/2024)	0.88
9.70% L And T Infra Debt Fund Ltd NCD	0.67
(MD 10/06/2024) Option	0.07
Equity	33.21
HDFC Bank Limited	4.20
Reliance Industries Limited ICICI Bank Limited	3.03
Infosys Limited	2.58
Tata Consultancy Services Limited	1.36
ITC Limited	1.30
Axis Bank Limited	1.10
Larsen And Toubro Limited	1.04
Kotak Mahindra Bank Limited Hindustan Unilever Limited	0.89
State Bank Of India	0.70
Bharti Airtel Limited	0.68
Bajaj Finance Limited	0.60
Sun Pharmaceuticals Industries Limited NTPC Limited	0.54
Asian Paints Limited	0.51
HCL Technologies Limited	0.48
Titan Company Limited	0.47
Maruti Suzuki India Limited	0.47
Mahindra And Mahindra Limited Kirloskar Oil Engines Limited	0.45
Tata Steel Limited	0.43
Jio Financial Services Ltd	0.39
Tata Motors Limited	0.37
Power Grid Corporation Of India Limited	0.37
Ultratech Cement Limited Nestle India Limited	0.35
Tech Mahindra Limited	0.31
SBI Life Insurance Company Limited	0.29
IndusInd Bank Limited	0.27
Ambuja Cements Limited	0.25
Shriram Transport Finance Company Limited Hindalco Industries Limited	0.25
Jsw Steels Limited	0.24
Oil And Natural Gas Corporation Limited	0.22
Trent Ltd	0.22
Cipla Limited FV 2	0.21
HDFC Standard Life Insurance Company Limited ACC Limited	0.20
Dr Reddy Laboratories	0.20
Bharat Electronics Limited	0.19
Wipro Limited	0.19
Adani Ports And Special Economic Zone Limited	0.19
Glaxosmithkline Pharmaceuticals Limited Tata Consumer Products Ltd	0.18
Biocon Limited	0.18
Cholamandalam Investment And	0.17
Finance Company Limited	
Bajaj Finserv Limited Godrej Consumer Products Limited	0.17
Apollo Hospitals Enterprise Limited	0.17
Britannia Industries Limited	0.17
Britannia Industries Limited Zee Entertainment Enterprises Limited Tata Power Company Limited	0.17 0.17 0.16

Eicher Motors Limited	0.16
Coal India Limited	0.14
Dabur India Limited	0.13
UPL Limited	0.13
GAIL (India) Limited	0.12
DLF Limited	0.12
Ashok Leyland Limited FV 1	0.12
Bharat Forge Limited FV 2	0.12
Indian Oil Corporation Limited	0.11
Bharat Petroleum Corporation Limited	0.11
PI Industries Limited	0.09
Crompton Greaves Consumer Electricals Limited	0.07
Voltas Limited	0.04
MMI, Deposits, CBLO & Others	4.51
Trep-01 Sep 2023	3.03
Cash & Cash Equivalent	1.48
Linked Discontinued Policy Fund	
Government Securities	84.57
364 Days TBill (MD 18/01/2024)	8.51

Linked Discontinued Policy Fund	
Government Securities	84.57
364 Days TBill (MD 18/01/2024)	8.51
364 Days TBill (MD 02/05/2024)	5.68
364 Days TBill (MD 13/06/2024)	5.63
364 Days TBill (MD 09/11/2023)	4.14
364 Days TBill (MD 20/06/2024)	3.64
364 Days TBill (MD 25/04/2024)	3.34
364 Days TBill (MD 25/07/2024)	3.29
8.40% GOI 2024 (MD 28/07/2024)	3.18
364 Days TBill (MD 21/12/2023)	3.08
364 Days TBill (MD 07/03/2024)	3.03
364 Days TBill (MD 04/04/2024)	3.02
364 Days TBill (MD 05/10/2023)	2.74
364 Days TBill (MD 04/07/2024)	2.64
364 Days TBill (MD 18/04/2024)	2.47
364 Days TBill (MD 11/01/2024)	2.39
364 Days TBill (MD 08/02/2024)	2.37
364 Days TBill (MD 23/05/2024)	2.33
364 Days TBill (MD 30/05/2024)	1.99
364 Days TBill (MD 07/09/2023)	1.74
364 Days TBill (MD 14/09/2023)	1.74
364 Days TBill (MD 07/12/2023)	1.71
364 Days TBill (MD 29/02/2024)	1.69
364 Days TBill (MD 14/03/2024)	1.68
364 Days TBill (MD 29/03/2024)	1.68
364 Days TBill (MD 18/07/2024)	1.65
364 Days TBill (MD 16/08/2024)	1.64
0% STRIPS GOI 2051(MD 15/12/2023)	1.48
364 Days TBill (MD 09/05/2024)	1.33
364 Days TBill (MD 08/08/2024)	1.31
364 Days TBill (MD 29/08/2024)	1.04
364 Days TBill (MD 04/01/2024)	0.68
0% STRIPS GOI 2033(MD 10/11/2023)	0.57
0% STRIPS GOI 2036(MD 07/12/2023)	0.51
0% STRIPS GOI 2041 (MD 12/12/2023)	0.30
0% STRIPS GOI 2051(MD 15/12/2024)	0.16
0% STRIPS GOI 2051 (MD 15/06/2024)	0.11
8.83% GOI 2023 (MD 25/11/2023)	0.05
0% STRIPS GOI 2040(MD 02/01/2024)	0.03
MMI, Deposits, CBLO & Others	15.43

MMI, Deposits, CBLO & Others	15.43
Trep-01 Sep 2023	4.62
Kotak Mahindra Bank CD (MD 06/12/2023)	1.71
Kotak Mahindra Bank CD (MD 26/07/2024)	1.64
State Bank Of India CD (MD 12/09/2023)	1.57
Kotak Mahindra Bank CD (MD 30/05/2024)	1.32
Kotak Mahindra Bank CD (MD 17/04/2024)	1.23
Indian Bank CD (MD 05/02/2024)	1.01
HDFC Bank Limited Cd (MD 12/09/2023)	0.77
NABARD CD (MD 28/03/2024)	0.67
Axis Bank Ltd CD (MD 20/06/2024)	0.66
Sidbi Bank Cd (MD 06/06/2024)	0.20
Cash & Cash Equivalent	0.03

Pension Discontinued Policy Fund		
Government Securities	83.53	
364 Days TBill (MD 07/12/2023)	21.16	
364 Days TBill (MD 21/12/2023)	8.44	
364 Days TBill (MD 18/01/2024)	8.40	
364 Days TBill (MD 20/06/2024)	8.17	
364 Days TBill (MD 09/11/2023)	4.25	
364 Days TBill (MD 04/01/2024)	4.21	

MMI, Deposits, CBLO & Others	16.47
364 Days TBill (MD 04/07/2024)	4.08
364 Days TBill (MD 13/06/2024)	4.09
364 Days TBill (MD 30/05/2024)	4.10
364 Days TBill (MD 02/05/2024)	4.12
364 Days TBill (MD 04/04/2024)	4.14
364 Days TBill (MD 08/02/2024)	4.18
364 Days TBill (MD 11/01/2024)	4.21

1	MMI, Deposits, CBLO & Others	16.47
	Trep-01 Sep 2023	11.10
	Axis Bank Ltd CD (MD 20/06/2024)	4.07
	State Bank Of India CD (MD 12/09/2023)	1.29
	Cach & Cach Equivalent	0.01

For any service related queries, please contact us:





care.lifeinsurance@adityabirlacapital.com



adityabirlasunlifeinsurance.com

Aditya Birla Sun Life Insurance Company Limited (Formerly known as Birla Sun Life Insurance Company Limited) Write to us at: Customer Service, Aditya Birla Sun Life Insurance Company Limited, G Corp Tech Park, 6th Floor, Kasar Wadavali, Ghodbunder Road, Thane - 400601. Registered office: Aditya Birla Sun Life Insurance Company Limited, One Indiabulls Centre, Tower 1, 16th Floor, Jupiter Mill Compound, 841, Senapati Bapat Marg, Elphinstone Road, Mumbai - 400 013 Tel. No. +91 22 6723 9100 | CIN: U99999MH2000PLC128110 | Reg. No. 109



adityabirlacapital.com

All Rights Reserved. No part of this publication may be reproduced or transmitted in any form or by any means, electronic or mechanical, including photocopy, recording or any information storage and retrieval system, without permission in writing from Aditya Birla Sun Life Insurance Company Limited.