Individual Fund Factsheet May 2023

Life Insurance

Aditya Birla Sun Life Insurance Company Limited



Aditya Birla Sun Life Insurance Company Limited | adityabirlasunlifeinsurance.com

LIFE INSURANCE

Aditya Birla Sun Life Insurance Company Limited



PROTECTING INVESTING FINANCING ADVISING

Index	Page No.
Market Outlook	1
Fund Management Details	3
Investment Performance	4
Liquid Plus	6
Assure Fund	7
Income Advantage Fund	8
Income Advantage Guaranteed Fund	9
Protector Fund	10
Builder Fund	11
Balancer Fund	12
Enhancer Fund	13
Creator Fund	14
Magnifier Fund	15
Maximiser Fund	16
Maximiser Guaranteed Fund	17
Super 20 Fund	18
Multiplier Fund	19
Pure Equity Fund	20
Value & Momentum Fund	21
Capped Nifty Index Fund	22
Asset Allocation Fund	23
MNC Fund	24
Platinum Premier Fund	25
Platinum Advantage Fund	26
Foresight Single Pay Fund	27
Foresight 5 Pay Fund	28
Titanium I Fund	29
Pension Nourish Fund	30
Pension Growth Fund	31
Pension Enrich Fund	32
Linked Discontinued Policy Fund	33
Pension Discountinued Fund	34
Annexure	35

Market Update

Economy Review

The key events in the month were -

Domestic Factors

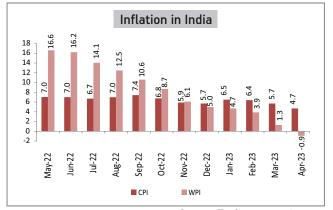
- a) GDP- Q4FY23 real GDP growth improved to 6.1% Vs 4.5% last quarter, led by investment (GFCF) growth at 8.9% and a sharp improvement in net exports. FY23 real GDP growth came in at 7.2% largely supported by GFCF growth of 11.4%.
- b) GST Collection- India's GST collection in May'23 rose 12% yoy to Rs 1.57 tn.
- c) Manufacturing PMI- India's Manufacturing PMI in May'23 surged to 58.7 vs 57.2 last month indicating strongest improvement in the health of sector since October'20.
- d) Trade Deficit- Trade deficit for April'23 narrowed to a two year low of \$15.2bn due to a sharp fall in non-oil imports.
- e) Monsoon- The IMD retained its forecast of a normal south-west monsoon at 96% of the long-period average (LPA). It expects monsoon to hit Kerela on 4th of June.

Global Factors

- a) FED- The Federal Reserve raised interest rates by 25 bps in its May meeting to 5.00%-5.25 hinted at a potential pause in the rate hike cycle.
- b) US Debt- The US Senate passed bipartisan legislation backed by President Joe Biden to raise the national borrowing limit to avert a catastrophic default.
- c) Crude Oil- Brent crude oil prices corrected around 10% during the month on global demand concerns including weaker than expected China's economic data.

Domestic Macro Economic Data

Inflation- CPI further eased to 4.7% in April'23 vs. 5.7% in the last month and 7.8% a year ago. India's WPI fell to a 34-month low in April'23 to -0.9%, led by easing of prices of food, fuel and manufactured items.



Source: Tradingeconomics.com

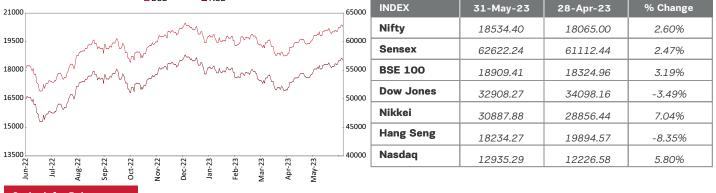
Market Update

Outlook for Equities

Nifty ended on a positive note in May'23, up 2.6% on the back of strong foreign flows. Mid-cap and small-cap indices outperformed large-cap indices and were up 6% and 5%, respectively. The brent crude oil prices corrected by around 10% as markets assessed slowdown in global growth. US lawmakers passed a bill to raise the national borrowing limit to avert a catastrophic default.

On the domestic front, the RBI notified the withdrawal of Rs 2,000 denominated bank notes (introduced in November'16), while they will continue to be legal tender. The Congress party won a landslide victory in the Karnataka assembly elections. Q4FY23 real GDP growth improved to 6.1% higher than estimates, led by investment (GFCF) growth and a sharp improvement in net exports. FY23 real GDP growth came in at 7.2% largely supported by GFCF growth of 11.4%. The IMD retained its forecast of a normal monsoon at 96% of the LPA. FIIs remained net buyers in the month of May'23 to the tune of \$4.9bn while DIIs sold to the tune of \$0.4bn.

Post the recent correction, Nifty is currently trading at ~17x FY25e P/E. We expect Nifty earnings to grow at around 14% CAGR from FY23-25. We remain optimistic on Indian equities post the correction. Investors can continue to invest in equities from a long-term perspective.



Outlook for Debt

India rates trajectory has been tilting towards downside for the current fiscal and May month was no exception. However, RBI kept its vigil on banking system liquidity. Banking system liquidity remained in surplus zone averaging Rs 0.75tn, however surge towards end of month was met by variable rate reverse repo auctions by RBI. Government spending, forex interventions by RBI and maturities of government securities added to system liquidity.

RBI transferred high dividend income to Government of India during the month amounting to Rs 874bn against budgeted Rs 480 bn. Gains from forex operations led to higher income for RBI and they also increased the contingency risk buffer to 6% of balance sheet as compared to 5.5% earlier. The RBI notified the withdrawal of Rs 2,000 denominated bank notes while it will continue to be a legal tender. The RBI has directed the banks to accept bank notes as deposits or exchange (Rs 20,000 limit per exchange) into other denominations until 30th September'23.

Exports in April'23 fell by 13% yoy to \$34.7 bn and imports fell by 14.1% yoy to \$49.9 bn. Trade deficit for April'23 narrowed to \$15.2 bn vs \$18.6bn previous month. WPI inflation in April'23 contracted by 0.9% primarily due to favourable base effect and continued softening in commodity prices, manufactured products inflation contracted. April'23 CPI inflation moderated to 4.7% aided by a favourable base effect. Core inflation moderated sharply to 5.1%. March'23 IIP came in lower than expectations at 1.2% mainly due to an unfavourable base effect. As per the sectoral classification, mining and manufacturing activity grew while electricity production growth contracted.

FY2023 real GDP growth came at 7.2% higher than estimates of 7.0%. This was largely supported by Gross Fixed Capital Formation growth while private consumption growth was subdued. Q4FY23 real GDP growth improved to 6.1% against consensus of 5.1%. Central government gross fiscal deficit to GDP ratio was kept in check at 6.4% in FY23, with taxes and expenditure coming in line with revised estimates.

Global markets had sharp swings as U.S. debt ceiling passage was an elongated process and led to sharp rise in short term yields in US. Additionally, May'23 FOMC minutes explained that the need to shift to pause mode was done to take in to account the lagged effect of monetary tightening that is expected to take hold while the strain in the banking sector was expected to work as a disinflationary force, concerns still remain about inflation. Expectations of a rate hike or pause in June'23 FOMC swung from one end to another in the month. US rates on 10 year touched a high of 3.85% while ending the month at 3.64%.

In the near term, markets will watch progress of monsoon, RBI MPC in June'23 and CPI inflation data. Talks of open market operations and forex intervention by RBI will also be followed. Globally, June FOMC, labour market strength and news on euro zone rate expectations will remain in focus. 10 year Gsec yield closed at 6.99% on 31st May'23 declining by 13 bps during the month. In the near term 10 year yield is likely to be in a range of 6.90%-7.25%. Spread of 10 year corporate bond with Gsec is at 30 bps and likely to remain between 30-40 bps.



Key Indices	31-May-23	28-Apr-23	% Change		
10 Year G-Sec	6.99	7.12	-1.84%		
5 Year G-Sec	5 Year G-Sec 6.91		-1.23%		
91 Day T Bill	6.76	6.78	-0.29%		
364 Day T-Bill	6.88	7.00	-1.71%		
Call Rates	6.33	6.20	2.10%		

Fund Management Details

Debt Funds	SFIN No	Fund Manager
Liquid Plus	ULIF02807/10/11BSLLIQPLUS109	Ms. Richa Sharma
Assure Fund	ULIF01008/07/05BSLIASSURE109	Ms. Richa Sharma
Income Advantage Fund	ULIF01507/08/08BSLIINCADV109	Ms. Richa Sharma
Income Advantage Guaranteed Fund	ULIF03127/08/13BSLIINADGT109	Ms. Richa Sharma

Balanced Funds	SEIN No	Fund Manager			
		Equity	Debt		
Protector Fund	ULIF00313/03/01BSLPROTECT109	Mr. Shivraj Gupta	Ms. Richa Sharma		
Builder Fund	ULIF00113/03/01BSLBUILDER109	Mr. Sujit Lodha	Ms. Richa Sharma		
Balancer Fund	ULIF00931/05/05BSLBALANCE109	Mr. Sujit Lodha	Ms. Richa Sharma		
Enhancer Fund	ULIF00213/03/01BSLENHANCE109	Mr. Sameer Mistry	Ms. Richa Sharma		
Creator Fund	ULIF00704/02/04BSLCREATOR109	Mr. Sujit Lodha	Ms. Richa Sharma		

Equity Funds	SFIN No	Fund Manager			
			Debt		
Magnifier Fund	ULIF00826/06/04BSLIIMAGNI109	Mr. Bhaumik Bhatia	Ms. Richa Sharma		
Maximiser Fund	ULIF01101/06/07BSLIINMAXI109	Mr. Sameer Mistry	-		
Maximiser Guaranteed Fund	ULIF03027/08/13BSLIMAXGT109	Mr. Sameer Mistry	-		
Super 20 Fund	ULIF01723/06/09BSLSUPER20109	Mr. Sameer Mistry	-		
Multiplier Fund	ULIF01217/10/07BSLINMULTI109	Mr. Bhaumik Bhatia	-		
Pure Equity Fund	ULIF02707/10/11BSLIPUREEQ109	Mr. Sameer Mistry	-		
		Mr. Shivraj Gupta	-		
		(Co-Fund Manager)	-		
Value & Momentum Fund	ULIF02907/10/11BSLIVALUEM109	Mr. Bhaumik Bhatia	-		
Capped Nifty Index Fund	ULIF03530/10/14BSLICNFIDX109	Mr. Bhaumik Bhatia	-		
MNC Fund	C Fund ULIF03722/06/18ABSLIMUMNC109		Ms. Richa Sharma		

Asset allocation Fund	SFIN No	Fund Manager			
		Equity	Debt		
Asset Allocation Fund	ULIF03430/10/14BSLIASTALC109	Mr. Sameer Mistry	Ms. Richa Sharma		

Pension Funds	SFIN No	Fund Manager			
		Equity	Debt		
Pension Nourish Fund	ULIF00604/03/03BSLNOURISH109	Mr. Bhaumik Bhatia	Ms. Richa Sharma		
Pension Growth Fund	ULIF00504/03/03BSLIGROWTH109	Mr. Bhaumik Bhatia	Ms. Richa Sharma		
Pension Enrich Fund	ULIF00404/03/03BSLIENRICH109	Mr. Bhaumik Bhatia	Ms. Richa Sharma		

Guaranteed NAV Funds	SFIN No	Fund Manager			
		Equity	Debt		
Platinum Premier Fund	ULIF02203/02/10BSLPLATPR1109	Mr. Sameer Mistry	Ms. Richa Sharma		
Platinum Advantage Fund	ULIF02408/09/10BSLPLATADV109	Mr. Sameer Mistry	Ms. Richa Sharma		
Foresight Single Pay Fund	ULIF02610/02/11BSLFSITSP1109	Mr. Sameer Mistry	Ms. Richa Sharma		
Foresight 5 Pay Fund	ULIF02510/02/11BSLFSIT5P1109	Mr. Sameer Mistry	Ms. Richa Sharma		
Titanium I Fund	ULIF01911/12/09BSLITITAN1109	Mr. Sameer Mistry	Ms. Richa Sharma		

Discontinued Policy Funds	SFIN No	Fund Manager
Linked Discontinued Policy Fund	ULIF03205/07/13BSLILDIS109	Ms. Richa Sharma
Pension Discontinued Policy Fund	ULIF03305/07/13BSLIPNDIS109	Ms. Richa Sharma

Fund Manager	No. of Funds Managed								
	Debt Fund	Balanced Fund			Guaranteed NAV Fund	Pension Fund	Discontinued Policy Fund		
Mr. Sameer Mistry	-	1	4	1	5	-	-		
Mr. Sujit Lodha	-	3	1	-	-	-	-		
Mr. Bhaumik Bhatia	-	-	4	-	-	3	-		
Ms. Richa Sharma	4	5	2	1	5	3	2		
Mr. Shivraj Gupta	-	1	-	-	-	-	-		

Performance at a glance as on 31st May 2023

Individual Funds

Figures in percentage (%)

Returns	Period	Liquid Plus	ВМ	Assure	ВМ	Income Advantage	ВМ	Income Advantage Guarantee	ВМ	Protector	ВМ
	1 month	0.55	0.54	0.65	0.63	1.16	0.95	1.14	0.91	1.32	1.20
Absolute	3 months	1.61	1.53	2.84	2.19	3.61	2.86	3.58	2.77	3.97	3.46
	6 months	3.05	2.88	3.81	3.33	4.40	3.86	4.28	3.68	3.86	3.43
	1 Year	5.51	5.22	6.39	5.80	8.08	7.13	7.69	6.75	8.07	7.76
	2 Years	4.23	3.89	4.40	3.61	4.60	3.57	4.16	3.20	4.81	4.05
04.00	3 Years	4.14	3.47	4.83	4.37	4.80	3.89	4.38	3.53	6.05	5.85
CAGR	4 Years	4.62	3.81	6.08	5.56	6.88	5.47	6.29	5.10	6.57	6.39
	5 Years	5.13	4.35	6.66	6.05	7.86	6.14	7.27	5.77	7.41	6.92
	Since Inception	6.46	5.83	8.16	6.64	9.00	6.86	7.65	6.46	8.16	7.25

Returns	Period	Builder	ВМ	Balancer	ВМ	Enhancer	ВМ	Creator	ВМ	Magnifier	ВМ
	1 month	1.52	1.40	1.52	1.48	1.66	1.58	2.02	1.99	3.27	2.67
Absolute	3 months	4.31	3.89	4.41	4.03	4.54	4.24	5.33	5.10	6.90	6.50
	6 months	3.44	2.88	3.06	2.46	2.72	2.19	1.83	1.08	0.29	-0.98
	1 Year	8.97	8.14	8.62	8.02	8.82	8.20	9.96	8.86	12.39	9.59
	2 Years	5.56	4.56	5.56	4.52	5.56	4.77	7.05	5.72	9.99	7.15
04.00	3 Years	8.09	7.77	9.61	8.42	10.15	9.39	13.49	13.26	22.49	19.96
CAGR	4 Years	7.45	7.05	8.13	7.06	7.54	7.36	9.37	8.44	11.42	9.56
	5 Years	8.08	7.43	8.81	7.37	7.91	7.60	9.55	8.40	10.45	9.12
	Since Inception	9.69	8.07	9.59	7.76	10.33	8.81	11.46	9.13	12.58	11.53

	Returns	Period	Maximiser	BM	Maximiser Guarantee		вм	Multiplier		Pure Equity	Value Momentum	BM	Capped Nifty Index	Asset Allocation	MNC	
ſ		1 month	3.35	2.79	3.07	2.19	2.15	5.96	5.49	5.53	4.20	2.79	2.92	2.37	5.62	
	Absolute	3 months	7.57	6.80	7.36	5.44	5.36	10.59	10.63	10.37	7.40	6.80	7.38	5.97	8.27	
		6 months	0.27	-1.20	-0.02	-0.77	-1.08	3.83	4.43	1.34	0.17	-1.20	-0.89	0.25	2.09	
		1 Year	13.27	9.83	13.10	13.46	10.46	18.92	16.36	14.26	13.74	9.82	12.66	11.46	10.49	
		2 Years	10.79	7.33	10.28	10.42	7.76	14.38	11.89	11.22	12.29	7.33	10.20	7.73	4.75	
	04.00	3 Years	24.81	20.97	23.50	22.77	20.63	31.60	31.06	24.07	26.07	20.96	24.06	10.10	13.50	
	CAGR	4 Years	12.61	9.80	11.88	13.05	9.91	14.65	14.47	14.63	11.10	9.80	12.34	9.43	8.15	
		5 Years	11.77	9.32	11.15	12.99	10.00	10.61	10.27	12.09	6.98	9.31	11.66	9.77	-	
		Since Inception	10.52	8.20	12.20	12.23	9.40	12.38	8.51	15.49	11.19	9.87	11.63	10.51	7.95	

Fund Name	Weightage	Index	Weightage	Index	Weightage	Index	SFIN
Liquid Plus	-	-	-	-	100%	Crisil Liquid Fund Index	ULIF02807/10/11BSLLIQPLUS109
Assure	-	-	100%	Crisil Short Term Bond Fund Index	-	-	ULIF01008/07/05BSLIASSURE109
Income Advantage	-	-	80%	Crisil Composite Bond Fund Index	20%	Crisil Liquid Fund Index	ULIF01507/08/08BSLIINCADV109
Income Advantage Guaranteed	-	-	80%	Crisil Composite Bond Fund Index	20%	Crisil Liquid Fund Index	ULIF03127/08/13BSLIINADGT109
Protector	10%	BSE 100	80%	Crisil Composite Bond Fund Index	10%	Crisil Liquid Fund Index	ULIF00313/03/01BSLPROTECT109
Builder	20%	BSE 100	70%	Crisil Composite Bond Fund Index	10%	Crisil Liquid Fund Index	ULIF00113/03/01BSLBUILDER109
Balancer	25%	BSE 100	65%	Crisil Composite Bond Fund Index	10%	Crisil Liquid Fund Index	ULIF00931/05/05BSLBALANCE109
Enhancer	30%	BSE 100	60%	Crisil Composite Bond Fund Index	10%	Crisil Liquid Fund Index	ULIF00213/03/01BSLENHANCE109
Creator	50%	BSE 100	40%	Crisil Composite Bond Fund Index	10%	Crisil Liquid Fund Index	ULIF00704/02/04BSLCREATOR109
Magnifier	85%	BSE 100	-	-	15%	Crisil Liquid Fund Index	ULIF00826/06/04BSLIIMAGNI109
Maximiser	90%	BSE 100	-	-	10%	Crisil Liquid Fund Index	ULIF01101/06/07BSLIINMAXI109
Maximiser Guaranteed	-	-	-	-	-	-	ULIF03027/08/13BSLIMAXGT109
Super 20	90%	BSE Sensex	-	-	10%	Crisil Liquid Fund Index	ULIF01723/06/09BSLSUPER20109
Multiplier	90%	Nifty Midcap 100	-	-	10%	Crisil Liquid Fund Index	ULIF01217/10/07BSLINMULTI109
Pure Equity	-	-	-	-	-	-	ULIF02707/10/11BSLIPUREEQ109
Value & Momentum	90%	BSE 100	-	-	10%	Crisil Liquid Fund Index	ULIF02907/10/11BSLIVALUEM109
Asset Allocation	-	-	-	-	-	-	ULIF03430/10/14BSLIASTALC109
MNC	-	-	-	-	-	-	ULIF03722/06/18ABSLIMUMNC109
Capped Nifty Index	-	-	-	-	-	-	ULIF03530/10/14BSLICNFIDX109
Disclaimer:							

Disclaimer: This document is issued by ABSLI. While all reasonable care has been taken in preparing this document, no responsibility or liability is accepted for errors of fact or for any opinion expressed herein. This document is for information purposes only. It does not constitute any offer, recommendation or solicitation to any person to enter into any transaction or adopt any investment strategy, nor does it constitute any prediction of likely future movements in NAVs. Past performance is not necessarily indicative of future performance. We have reviewed the report, and in so far as it includes current or historical information, it is believed to be reliable though its accuracy or completeness cannot be guaranteed. Neither Adity abilitad Sun Life Insurance. Company Limited, nor any person connected with it, accepts any liability arising from the use of this document. You are advised to make your own independent judgment with respect to any any tetre contained herein. The investment risk in investment portfolio is bome by the policyholder. The name of the funds do not in any way indicate their quality, future prospects or returns. The premium paid in unit linked life insurance is the subject to investment risk associated with capital markets and the unit price of the units may go up or down based on the performance of investment fund and factors influencing the capital market and the policyholder is responsible for his/her decisions Insurance is the subject matter of solicitation. **BEWARE OF SPURIOUS PHONE CALLS AND FICTITIOUS/FRAUDULENT OFFERS**: IRDA clarifies to public that IRDA or its for index do not in investment along with details of phone call, number.

Performance at a glance as on 31st May 2023

Guaranteed	NAV Funds				Figures i	n percentage (%)
Returns	Period	Platinum Premier	Platinum Advantage	Foresight - Single Pay	Foresight - 5 Pay	Titanium I
	1 month	0.32	0.43	0.42	0.45	-0.16
Absolute	3 months	0.90	1.03	1.16	1.63	-0.45
	6 months	1.74	1.92	1.90	2.44	-0.88
	1 Year	3.10	3.59	3.32	4.07	-1.75
	2 Years	2.10	2.67	2.52	2.66	-1.75
04.05	3 Years	1.78	2.43	2.56	2.62	-1.75
CAGR	4 Years	2.12	2.23	3.58	2.69	-0.71
	5 Years	2.66	3.24	4.54	3.77	0.40
	Since Inception	6.26	5.75	7.01	5.91	5.60

Pension Funds

Figures in percentage (%)

Returns	Period	Pension - Nourish	вм	Pension - Growth	вм	Pension - Enrich	вм
	1 month	1.31	1.20	1.50	1.40	1.77	1.59
Absolute	3 months	3.80	3.46	4.31	3.89	4.81	4.25
	6 months	3.82	3.43	3.61	2.88	2.58	2.06
	1 Year	8.14	7.76	9.36	8.14	9.48	8.16
	2 Years	4.93	4.05	5.69	4.56	6.00	4.86
04.00	3 Years	6.86	5.85	8.97	7.77	11.35	10.02
CAGR	4 Years	7.53	6.39	8.42	7.05	8.80	7.40
	5 Years	8.17	6.92	8.93	7.43	9.01	7.62
	Since Inception	8.20	7.21	9.83	8.17	10.89	9.27

Returns	Period	Linked Discontinued Policy Fund	Pension Discontinued Policy Fund
	1 month	0.54	0.54
Absolute	3 months	1.50	1.51
	6 months	2.85	2.91
	1 Year	5.22	5.30
	2 Years	4.10	4.22
01.05	3 Years	3.89	4.03
CAGR	4 Years	4.21	4.25
	5 Years	4.64	4.64
	Since Inception	5.37	5.36

E and Marrie							
Fund Name	Weightage	Index	Weightage	Index	Weightage	Index	SFIN
Platinum Premier	-	-	-	-	-	-	ULIF02203/02/10BSLPLATPR1109
Platinum Advantage	-	-	-	-	-	-	ULIF02408/09/10BSLPLATADV109
Foresight - Single Pay	-	-	-	-	-	-	ULIF02610/02/11BSLFSITSP1109
Foresight - 5 Pay	-	-	-	-	-	-	ULIF02510/02/11BSLFSIT5P1109
Titanium I	-	-	-	-	-	-	ULIF01911/12/09BSLITITAN1109
Pension Nourish	10%	BSE 100	80%	Crisil Composite Bond Fund Index	10%	Crisil Liquid Fund Index	ULIF00604/03/03BSLNOURISH109
Pension Growth	20%	BSE 100	70%	Crisil Composite Bond Fund Index	10%	Crisil Liquid Fund Index	ULIF00504/03/03BSLIGROWTH109
Pension Enrich	35%	BSE 100	55%	Crisil Composite Bond Fund Index	10%	Crisil Liquid Fund Index	ULIF00404/03/03BSLIENRICH109
Linked Discontinued Policy Fund	-	-	-	-	-	-	ULIF03205/07/13BSLILDIS109
Pension Discontinued Policy Fund	-	-	-	-	-	-	ULIF03305/07/13BSLIPNDIS109
						-	

Disclaimer:

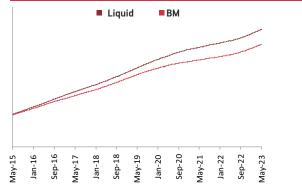
This document is issued by ABSLI. While all reasonable care has been taken in preparing this document, no responsibility or liability is accepted for errors of fact or for any opinion expressed herein. This document is for information purposes only. It does not constitute any offer, recommendation or solicitation to any person to enter into any transaction or adopt any investment strategy, nor does it constitute any prediction of likely future movements in NAVs. Past performance is not necessarily indicative of future performance. We have reviewed the report, and in so far as it includes current or historical information, it is believed to be reliable though its accuracy or completeness cannot be guaranteed. Neither Aditya Birla Sun Life Insurance Company Limited, nor any person connected with it, accepts any liability arising from the use of this document. You are advised to make your own independent judgment with respect to any matter contained herein. The investment risk in investment portfolio is borne by the policyholder. The name of the funds do not in any way indicate their quality, future prospects or returns. The premium paid in unit linked life insurance policies are subject to investment risk associated with capital markets and the unit price of the units may go up or down based on the performance of investment fund and factors influencing the capital market and the policyholder is responsible for his/her decisions Insurance is the subject matter of solicitation. **BEWARE OF SPURIOUS PHONE CALLS AND FICTIFIOUS/FRAUDULENT OFFERS**: IRDA clarifies to public that IRDA or its officials do not involve inactivities like sale of any kind of insurance or financial products nor invest premiums. RDA does not announce any bonus. Public receiving such phone calls are requested to lodge a police complaint along with details of phone call, are requested to lodge a police complaint along with details of phone call, are requested to lodge a police complaint along with details of phone calls are requested to lodge a po

OBJECTIVE: To provide superior risk-adjusted returns with low volatility at a high level of safety and liquidity through investments in high quality short term fixed income instruments – upto one year maturity.

STRATEGY: Fund will invest in high quality short-term fixed income instruments – upto one year maturity. The endeavour will be to optimize returns while providing liquidity and safety with very low risk profile.

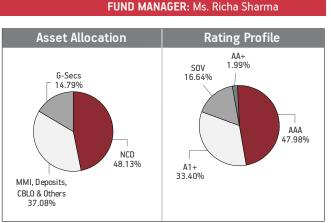
NAV as on 31st May 2023: ₹ 20.1949

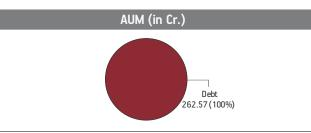




SECURITIES	Holding
GOVERNMENT SECURITIES	14.79%
364 Days TBill (MD 31/08/2023)	3.75%
7.70% Tamil Nadu SDL Uday 2024 (MD 22/02/2024)	3.44%
364 Days TBill (MD 14/09/2023)	2.81%
364 Days TBill (MD 21/12/2023)	1.84%
364 Days TBill (MD 07/03/2024)	1.80%
9.52% State Developement-Andhra Pradesh	1 1 6 9/
(MD 18/12/2023)	1.16%
CORPORATE DEBT	48.13%
7.25% Larsen & Toubro Ltd NCD (MD 06/05/2024)	6.46%
7.05% Reliance Industries NCD (MD 13/09/2023)	6.09%
6.8975% LIC Housing Finance Ltd NCD (MD 16/11/2023)	5.70%
5.69% REC Limited NCD (MD 30/09/2023)	5.68%
7.60% Axis Bank Ltd NCD (MD 20/10/2023)	5.52%
7.28% HDFC Ltd. NCD Aa-007 MD (01/03/2024)	3.80%
5.47% Power Finance Corpn. Ltd. NCD (19/08/2023)	3.79%
5.32% LIC Housing Finance Ltd NCD (MD 30/11/2023)	3.39%
9.20% Cholamandalam Invt And Fin Co Ltd	
NCD (MD 09/11/2023)	1.91%
8.02% BPCL Ltd NCD (MD 11/03/2024)	1.91%
Other Corporate Debt	3.88%
MMI, Deposits, CBL0 & Others	37.08%

BENCHMARK: Crisil Liquid Fund Index









100.00%



Less than 2 years

Fund Update:

The average maturity of the fund has slightly increased to 0.54 years from 0.52 years on a MOM basis.

Liquid plus fund continues to be predominantly invested in highest rated fixed income instruments.

Date of Inception: 09-Mar-12

Date of Inception: 12-Sep-05

OBJECTIVE: To provide capital conservation at a high level of safety and liquidity through judicious investments in high quality short-term debt.

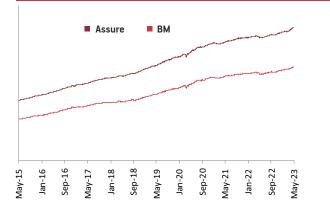
STRATEGY: To generate better return with low level of risk through investment into fixed interest securities having short-term maturity profile.

NAV as on 31st May 2023: ₹ 40.1868

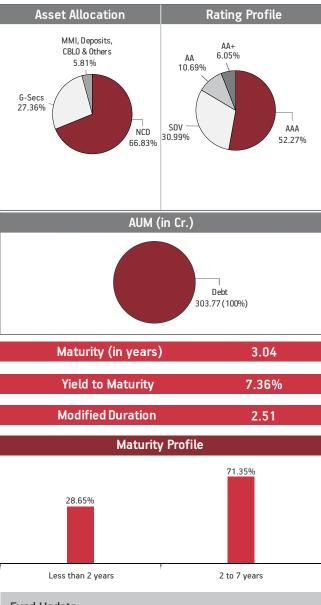
BENCHMARK: Crisil Short Term Bond Fund Index

FUND MANAGER: Ms. Richa Sharma





SECURITIES	Holding
GOVERNMENT SECURITIES	27.36%
7.38% GOI 2027 (MD 20/06/2027)	18.39%
5.63% GOI 2026 (MD 12/04/2026)	7.97%
8.20% Oil Mkt Co GOI Bond 2024 (MD 15/09/2024)	1.00%
CORPORATE DEBT	66.83%
7.70% Axis Finance Limited (MD 08/09/27)	8.30%
8.30% Kotak Infrastructure Debt Fund Ltd	
NCD (MD 19.05.28)	7.22%
7.7201% LIC Housing Finance Ltd NCD (MD 12/02/2026)	6.62%
6.43% Godrej Industries Ltd.	
NCD MD (26/04/24) (Step Up)	5.20%
6.59% Rashtriya Chem. & Fertilizers Ltd.	
NCD (MD 31/01/2025)	5.15%
8.50% Cholamandalam Invt And Fin Co Ltd	
NCD (MD 27/03/2026)	5.03%
7.92% ABFL NCD (MD 27/12/2027)	4.86%
5.70% Kotak Mahindra Prime Ltd NCD (MD 19/07/2024)	3.88%
7.77% HDFC Ltd. NCD Aa-008 MD (28/06/2027)	3.66%
7.90% Mahindra And Mahindra Fin Serv Ltd	
NCD (MD 30/08/2027)	3.34%
Other Corporate Debt	13.57%
MMI, Deposits, CBL0 & Others	5.81%



Fund Update:

The average maturity of the fund has slightly decreased to 3.04 years from 3.17 years on a MOM basis.

Assure fund continues to be predominantly invested in highest rated fixed income instruments.

Date of Inception: 22-Aug-08

OBJECTIVE: To provide capital preservation and regular income, at a high level of safety over a medium term horizon by investing in high quality debt instruments.

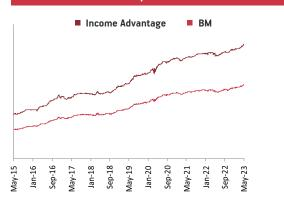
STRATEGY: To actively manage the fund by building a portfolio of fixed income instruments with medium term duration. The fund will invest in government securities, high rated corporate bonds, high quality money market instruments and other fixed income securities. The quality of the assets purchased would aim to minimize the credit risk and liquidity risk of the portfolio. The fund will maintain reasonable level of liquidity.

NAV as on 31st May 2023: ₹ 35.7571

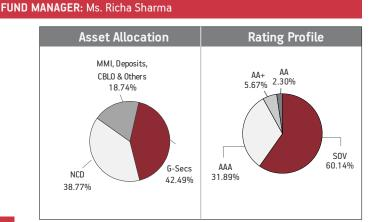
Asset held as on 31st May 2023: ₹ 815.78 Cr


22. ₹ 915 79 Cr

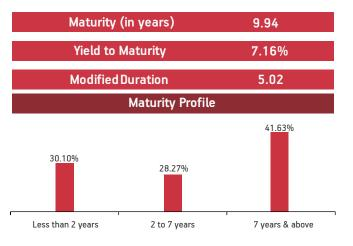




SECURITIES	Holding
GOVERNMENT SECURITIES	42.49%
7.54% GOI 2036 (MD 23/05/2036)	13.99%
7.36% GOI 2052 (MD 12/09/2052)	10.68%
6.99% GOI 2051 (MD 15/12/2051)	8.02% 7.35%
7.38% GOI 2027 (MD 20/06/2027) 7.40% GOI 2062 (MD 19/09/2062)	7.35% 1.90%
8.18% State Developement Loan-Tamilnadu 2028	1.50/0
(MD 19/12/2028)	0.26%
8.19% Karnataka SDL (23/01/2029)	0.18%
7.63% GOI 2059 (MD 17/06/2059)	0.12%
CORPORATE DEBT	38.77%
7.39% SBI Cards & Payment Ltd NCD (MD 15/09/2025)	4.41%
7.80% Can Fin Homes Ltd. NCD MD (24/11/2025)	4.30%
7.80% HDFC Ltd. NCD Aa-010 MD (06/09/2032)	3.15%
5.72% Axis Finance Limited (MD 21/06/24)	3.01%
5.40% Kotak Mahindra Prime Ltd NCD (MD 20/09/2024)	2.99%
6.35% HDB Financial Services Ltd NCD (MD 11/09/2026)	2.97%
7.95% Mindspace-Reit NCD MD (27/07/2027)	2.07%
8.83% ONGC Petro Additions Limited	
NCD (MD 10/03/2025)	1.88%
7.60% Grasim Industries Ltd. NCD (MD 04/06/2024)	1.84%
9.25% Reliance Jio Infocomm Limited	
NCD (MD 16/06/2024)	1.50%
Other Corporate Debt	10.65%
MMI, Deposits, CBL0 & Others	18.74%







Fund Update:

Exposure to G-secs has decreased to 42.49% from 57.15% and MMI has increased to 18.74% from 3.81% on a MOM basis.

Income Advantage fund continues to be predominantly invested in highest rated fixed income instruments.

Income Advantage Guaranteed Fund SFIN No.ULIF03127/08/13BSLIINADGT109

About The Fund

Date of Inception: 01-Jan-14

OBJECTIVE: To provide capital preservation and regular income, at a high level of safety over a medium term horizon by investing in high quality debt instruments.

STRATEGY: To actively manage the fund by building a portfolio of fixed income instruments with medium term duration. The fund will invest in government securities, high rated corporate bonds, high quality money market instruments and other fixed income securities. The quality of the assets purchased would aim to minimize the credit risk and liquidity risk of the portfolio. The fund will maintain reasonable level of liquidity.

NAV as on 31st May 2023: ₹ 20.0157

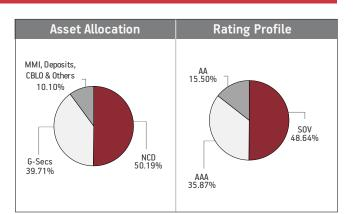
Asset held as on 31st May 2023: ₹ 80.58 Cr

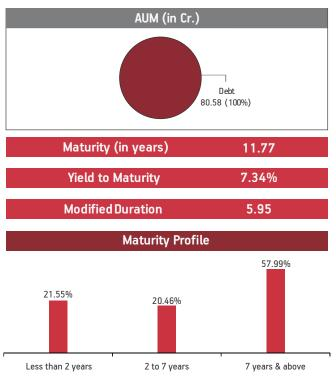
FUND MANAGER: Ms. Richa Sharma

BENCHMARK: Crisil Composite Bond Fund Index & Crisil Liquid Fund Index



SECURITIES	Holding
GOVERNMENT SECURITIES	39.71%
7.36% GOI 2052 (MD 12/09/2052)	25.44%
7.54% GOI 2036 (MD 23/05/2036)	7.08%
7.57% GOI (MD 17/06/2033)	3.22%
8.18% State Developement Loan-Tamilnadu 2028	
(MD 19/12/2028)	2.58%
8.30% GOI 2040 (MD 02/07/2040)	1.39%
CORPORATE DEBT	50.19%
6.59% Rashtriya Chem. & Fertilizers Ltd.	
NCD (MD 31/01/2025)	8.62%
8.51% NABARD NCD (MD 19/12/2033) Series Ltif 3C	6.71%
10.90% AU Small Finance Bank Limited	
NCD (MD 30/05/2025)	6.53%
8.14% Nuclear Power Corpn Of India Ltd	
(MD 25/03/2026) Sr-X	5.07%
6.67% HDFC Life Insurance Co Ltd Call(29/07/25)	(===)
MD(29/07/30)	4.77%
7.68% Power Finance Corporation Ltd	3.53%
(MD 15/07/2030) Sr 201 8.50% NHPC Ltd NCD Sr-T Strrp L (MD 14/07/2030)	3.29%
9.25% Power Grid Corporation Ltd NCD (MD 09/03/2027)	2.62%
8.14% Nuclear Power Corpn Of India Ltd	2.02 /0
(MD 25/03/2027) Sr-Xx	1.91%
8.70% Power Finance Corporation Ltd. NCD	
(MD 14/05/2025)	1.90%
Other Corporate Debt	5.24%
MMI, Deposits, CBL0 & Others	10.10%





Fund Update:

Exposure to G-secs has decreased to 39.71% from 44.89% and MMI has increased to 10.10% to 4.58% on a MOM basis.

Income Advantage Guaranteed fund continues to be predominantly invested in highest rated fixed income instruments.

Date of Inception: 22-Mar-01

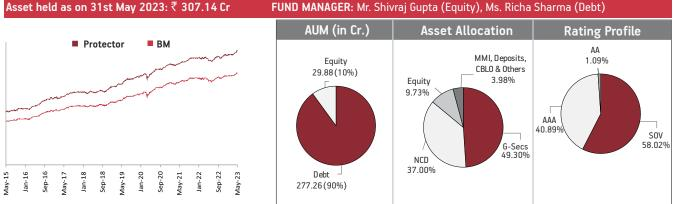
OBJECTIVE: To generate consistent returns through active management of a fixed income portfolio and focus on creating a long-term equity portfolio, which will enhance the yield of the composite portfolio with minimum risk appetite.

STRATEGY: To invest in fixed income securities with marginal exposure to equity up to 10% at low level of risk. This investment fund is suitable for those who want to preserve their capital and earn steady return on investment through higher exposure to debt securities.

NAV as on 31st May 2023: ₹ 57.0879

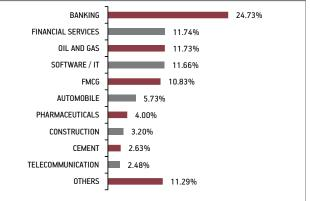
Asset held as on 31st May 2023: ₹ 307.14 Cr

BENCHMARK: BSE 100, Crisil Composite Bond Fund Index & Crisil Liquid Fund Index

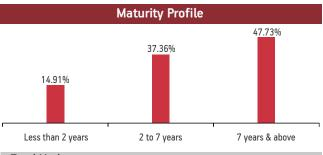


SECURITIES	Holding
GOVERNMENT SECURITIES	49.30%
7.26% GOI 2032 (MD 22/08/2032)	13.22%
7.36% GOI 2052 (MD 12/09/2052)	10.68%
7.54% GOI 2036 (MD 23/05/2036)	6.75%
7.38% GOI 2027 (MD 20/06/2027)	5.29%
7.88% GOI 2030 (MD 19/03/2030)	5.11%
6.99% GOI 2051 (MD 15/12/2051)	3.20%
6.54% GOI 2032 (MD 17/01/2032)	3.06%
7.63% GOI 2059 (MD 17/06/2059)	1.38%
8.32% GOI (MD 02/08/2032)	0.60%
CORPORATE DEBT	37.00%
7.49% NHAI NCD MD (01/08/2029)	8.18%
5.65% Bajaj Finance Limited NCD (MD 10/05/2024)	7.37%
6.48% Sundaram Finance Ltd. NCD (MD 15/05/2026)	6.35%
8.05% HDFC NCD (MD 22/10/2029)-W003 Sr	3.36%
5.70% Kotak Mahindra Prime Ltd NCD (MD 19/07/2024)	3.04%
8.00% HDFC Ltd. NCD Aa-009 MD (27/07/2032)	2.37%
9.25% Power Grid Corporation Ltd NCD (MD 09/03/2027)	1.72%
8.45% HDFC Ltd. NCD MD (18/05/2026) (Series P - 012) 7.58% Godrej Industries Ltd. NCD MD (28/09/28) (Step Up)	1.67% 0.96%
7.20% Power Finance Corpn. Ltd. NCD (MD 10/08/2035)	0.90%
Other Corporate Debt	1.17%
EQUITY	9.73%
Reliance Industries Limited	0.96%
HDFC Bank Limited	0.79%
ICICI Bank Limited	0.72%
Housing Development Finance Corporation	0.54%
Infosys Limited	0.49%
ITC Limited	0.42%
Tata Consultancy Services Limited	0.30%
Hindustan Unilever Limited	0.29%
Axis Bank Limited	0.29%
Larsen And Toubro Limited	0.27%
Other Equity	4.66%
MMI, Deposits, CBL0 & Others	3.98%

Sectoral Allocation



Maturity (in years)	10.27
Yield to Maturity	7.27%
Modified Duration	5.73



Fund Update:

Exposure to G-secs has increased to 49.30% from 48.97% and MMI has decreased to 3.98% from 4.16% on a MOM basis.

Protector fund continues to be predominantly invested in highest rated fixed income instruments.

Date of Inception: 22-Mar-01

OBJECTIVE: To build your capital and generate better returns at moderate level of risk, over a medium or long-term period through a balance of investment in equity and debt.

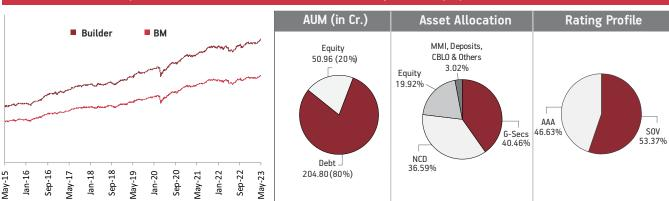
STRATEGY: To generate better return with moderate level of risk through active management of fixed income portfolio and focus on creating long term equity portfolio, which will enhance yield of composite portfolio with low level of risk appetite.

NAV as on 31st May 2023: ₹ 77.9285

Asset held as on 31st May 2023: ₹ 255.76 Cr

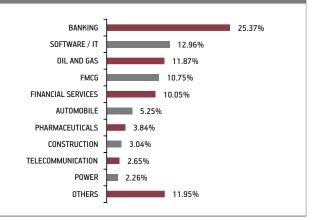
FUND MANAGER: Mr. Sujit Lodha (Equity), Ms. Richa Sharma (Debt)

BENCHMARK: BSE 100, Crisil Composite Bond Fund Index & Crisil Liquid Fund Index



SECURITIES	Holding
GOVERNMENT SECURITIES	40.46%
7.36% GOI 2052 (MD 12/09/2052) 7.54% GOI 2036 (MD 23/05/2036) 7.26% GOI 2032 (MD 22/08/2032) 6.54% GOI 2032 (MD 17/01/2032) 7.88% GOI 2030 (MD 19/03/2030) 8.30% GOI 2040 (MD 02/07/2040) 7.38% GOI 2027 (MD 20/06/2027)	13.23% 8.92% 7.94% 4.16% 4.09% 1.52% 0.60%
CORPORATE DEBT	36.59%
5.70% Kotak Mahindra Prime Ltd NCD (MD 19/07/2024) 7.10% NABARD GOI Fully Serviced NCD (MD 08/02/2030) 6.00% HDFC Ltd. NCD Z-001 MD (29/05/2026) 9.25% Power Grid Corporation Ltd NCD (MD 09/03/2027) 8.12% Export Import Bank Of India NCD (MD 25/04/2031) Sr-T02 8.85% Axis Bank NCD (MD 05/12/2024) 8.29% MTNL NCD (MD 28/11/2024) Series Iv-D 2014 8.45% HDFC Ltd. NCD MD (18/05/2026) (Series P - 012) 5.08% HDB Financial Services Ltd NCD (MD 28/11/2023)Sr-160 9.39% Power Finance Corporation Ltd NCD (MD 27/08/2029) Other Corporate Debt	7.68% 5.82% 5.65% 3.31% 2.04% 1.99% 1.98% 1.60% 1.55% 1.07% 3.90%
EQUITY	19.92%
Reliance Industries Limited HDFC Bank Limited ICICI Bank Limited Infosys Limited Housing Development Finance Corporation ITC Limited Tata Consultancy Services Limited Hindustan Unilever Limited Kotak Mahindra Bank Limited Axis Bank Limited Other Equity	1.99% 1.62% 1.54% 1.05% 1.01% 0.82% 0.72% 0.57% 0.57% 0.57% 9.48%
MMI, Deposits, CBL0 & Others	3.02%

Sectoral Allocation



Maturity (in years)	10.12
Yield to Maturity	7.29%
Modified Duration	5.66

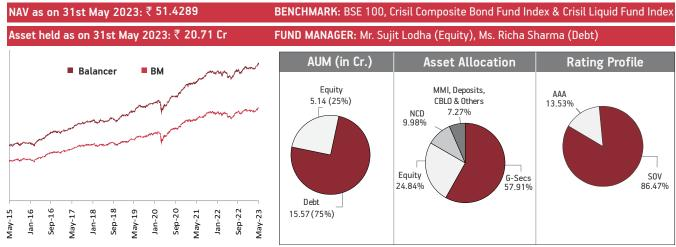


Exposure to NCD has slightly decreased to 36.59% from 36.70% and MMI has increased to 3.02% from 2.97% on a MOM basis.

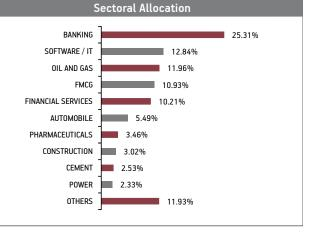
Builder fund continues to be predominantly invested in highest rated fixed income instruments.

OBJECTIVE: The objective of this investment fund is to achieve value creation of the policyholder at an average risk level over medium to long-term period.

STRATEGY: The strategy is to invest predominantly in debt securities with an additional exposure to equity, maintaining medium term duration profile of the portfolio.



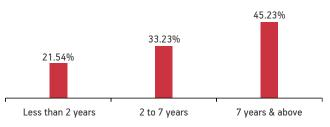
SECURITIES	Holding
GOVERNMENT SECURITIES	57.91%
7.38% GOI 2027 (MD 20/06/2027) 7.54% GOI 2036 (MD 23/05/2036) 7.26% GOI 2032 (MD 22/08/2032) 7.36% GOI 2052 (MD 12/09/2052) 6.54% GOI 2032 (MD 17/01/2032) 8.28% GOI (MD 15/02/2032)	24.52% 12.52% 9.80% 7.42% 2.34% 1.30%
CORPORATE DEBT	9.98%
5.75% Sundaram Finance Ltd. NCD (MD 07/05/2024) 5.65% Bajaj Finance Limited NCD (MD 10/05/2024)	5.23% 4.75%
EQUITY	24.84%
Reliance Industries Limited	
Relance industries Limited HDFC Bank Limited ICICI Bank Limited Infosys Limited Housing Development Finance Corporation ITC Limited Tata Consultancy Services Limited Kotak Mahindra Bank Limited Hindustan Unilever Limited Axis Bank Limited Other Equity	2.41% 2.01% 1.96% 1.33% 1.27% 1.03% 0.94% 0.74% 0.72% 0.69% 11.73%



Date of Inception: 18-Jul-05

Maturity (in years)	8.28
Yield to Maturity	7.10%
Modified Duration	4.99

Maturity Profile



Fund Update:

Exposure to equities has decreased to 24.84% from 25.15% and MMI has increased to 7.27% from 6.80% on a MOM basis.

Balancer fund continues to be predominantly invested in highest rated fixed income instruments.

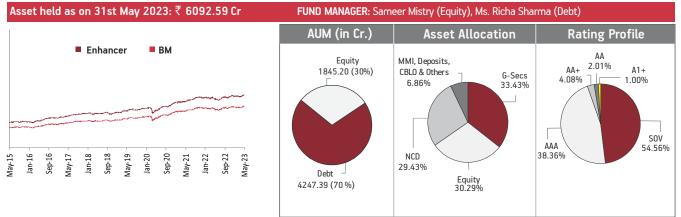
Date of Inception: 22-Mar-01

OBJECTIVE: To grow capital through enhanced returns over a medium to long-term period through investments in equity and debt instruments, thereby providing a good balance between risk and return. This investment fund is suitable for those who want to earn higher return on investment through balanced exposure to equity and debt securities.

STRATEGY: To earn capital appreciation by maintaining a diversified equity portfolio and seek to earn regular returns on the fixed income portfolio by active management resulting in wealth creation for policy owners.

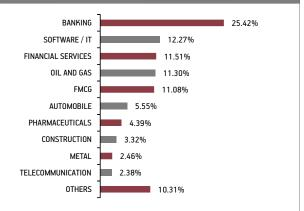
NAV as on 31st May 2023: ₹ 88.7583

BENCHMARK: BSE 100, Crisil Composite Bond Fund Index & Crisil Liquid Fund Index



SECURITIES	Holding
GOVERNMENT SECURITIES	33.43%
7.26% GOI 2032 (MD 22/08/2032)	5.66%
7.36% GOI 2052 (MD 12/09/2052)	3.85%
7.54% GOI 2036 (MD 23/05/2036)	3.04%
8.60% GOI 2028 (MD 02/06/2028)	2.45%
9.23% GOI 2043 (MD 23/12/2043)	1.61%
7.88% GOI 2030 (MD 19/03/2030)	1.46%
8.33% GOI 2036 (07/06/2036)	1.29%
6.99% GOI 2051 (MD 15/12/2051)	1.28%
7.17% GOI 2028 (MD 08/01/2028)	1.16%
7.59% GOI 2026 (MD 11/01/2026)	0.69%
Other Government Securities	10.93%
CORPORATE DEBT	29.43%
7.44% NTPC Ltd NCD (MD 25/08/2032) 6.69% NTPC Ltd NCD (MD 13/09/2031) 7.30% Power Grid Corporation NCD (MD 19/06/2027) 8.90% SBI 10 Year Basel 3 Compliant	1.65% 1.57% 1.23%
Tier 2 Sr 1 (02/11/28) 5.23% NABARD NCD Sr 22C (MD 31/01/2025) 8.30% REC Limited NCD 2029 (MD 25/06/2029) 8.30% Rural Electrification Crp Ltd NCD	0.87% 0.79% 0.69%
GOI S-VIII MD 25/03/202 7.00% India Infradebt Ltd NCD (MD 12/11/2025) 9.05% Reliance Industries Ltd NCD (MD 17/10/2028) 7.50% Apollo Tyres Limited Maturity 20Th Oct 2023 Other Corporate Debt	0.65% 0.59% 0.59% 0.49% 20.30%
EQUITY	30.29%
Reliance Industries Limited	2.89%
HDFC Bank Limited	2.45%
ICICI Bank Limited	2.25%
Infosys Limited	1.55% 1.50%
Housing Development Finance Corporation	1.50%
Tata Consultancy Services Limited	1.23%
Kotak Mahindra Bank Limited	0.89%
Larsen And Toubro Limited	0.85%
Hindustan Unilever Limited	0.84%
Other Equity	14.78%
MMI, Deposits, CBLO & Others	6.86%

Sectoral Allocation



Maturity (in years)	8.17
Yield to Maturity	7.27%
Modified Duration	4.92



Fund Update:

Exposure to equities has slightly decreased to 30.29% from 30.67% and MMI has slightly increased to 6.86% from 6.47% on a MOM basis.

Enhancer fund continues to be predominantly invested in highest rated fixed 13 income instruments.

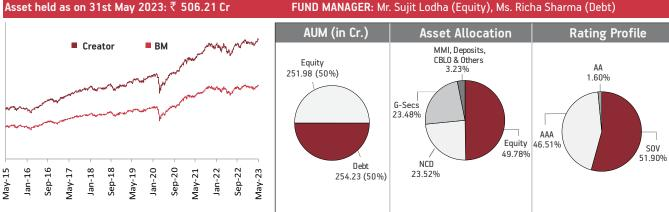
Date of Inception: 23-Feb-04

OBJECTIVE: To achieve optimum balance between growth and stability to provide long-term capital appreciation with balance level of risk by investing in fixed income securities and high quality equity security. This fund option is for those who are willing to take average to high level of risk to earn attractive returns over a long period of time.

STRATEGY: To invest into fixed income securities & maintaining diversified equity portfolio along with active fund management of the policyholder's wealth in long run.

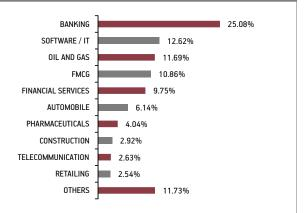
NAV as on 31st May 2023: ₹ 81.0378

BENCHMARK: BSE 100, Crisil Composite Bond Fund Index & Crisil Liquid Fund Index



SECURITIES	Holding
GOVERNMENT SECURITIES	23.48%
6.99% GOI 2051 (MD 15/12/2051) 7.26% GOI 2032 (MD 22/08/2032) 7.54% GOI 2036 (MD 23/05/2036) 7.38% GOI 2027 (MD 20/06/2027) 7.69% GOI 2052 (MD 17/06/2043) 7.36% GOI 2052 (MD 12/09/2052) 0% Strips GOI 2051 (MD 15/06/2029) 7.88% GOI 2030 (MD 19/03/2030) 0% Strips GOI 2040(MD 02/07/2029) 0% Strips GOI 2040(MD 02/01/2027) 0ther Government Securities	5.43% 4.01% 3.07% 2.71% 2.20% 1.42% 1.37% 1.03% 0.70% 0.53% 1.01%
CORPORATE DEBT	23.52%
8.05% NTPC Ltd NCD (MD 05/05/2026)-Series 60 8.00% HDFC Ltd. NCD Aa-009 MD (27/07/2032) 7.85% LIC Housing Finance Ltd NCD (MD 18/08/2032) 8.51% NABARD NCD (MD 19/12/2033) Series Ltif 3C 5.75% Sundaram Finance Ltd. NCD (MD 07/05/2024) 6.90% Rural Electrification Corpn.Ltd. NCD(MD 31/01/2031)204A 7.34% Power Finance Corpn. Ltd. NCD (MD 29/09/2035) 7.79% Power Finance Corpn. Ltd. NCD (MD 29/09/2035) 7.79% Power Finance Corpn. Ltd. NCD (MD 22/07/2030) 8.02% BPCL Ltd NCD (MD 11/03/2024) 5.70% Kotak Mahindra Prime Ltd NCD (MD 19/07/2024) 0ther Corporate Debt	4.21% 2.06% 2.04% 1.71% 1.58% 1.54% 1.38% 1.21% 1.19% 1.07% 5.54%
EQUITY	49.78%
Reliance Industries Limited HDFC Bank Limited ICICI Bank Limited Infosys Limited Housing Development Finance Corporation ITC Limited Tata Consultancy Services Limited Hindustan Unilever Limited Kotak Mahindra Bank Limited Axis Bank Limited Other Equity	4.86% 4.10% 3.83% 2.80% 2.55% 2.07% 1.81% 1.52% 1.43% 1.37% 23.45%
MMI, Deposits, CBLO & Others Refer annexure for complete portfolio details.	3.23%

Sectoral Allocation



Maturity (in years)	9.99
Yield to Maturity	7.26%
Modified Duration	5.68



Fund Update:

Exposure to equities has slightly increased to 49.78% from 49.76% and MMI has slightly increased to 3.23% from 3.13% on a MOM basis. Creator fund continues to be predominantly invested in large cap stocks and maintains a well diversified portfolio with investments made across various sectors.

Date of Inception: 12-Aug-04

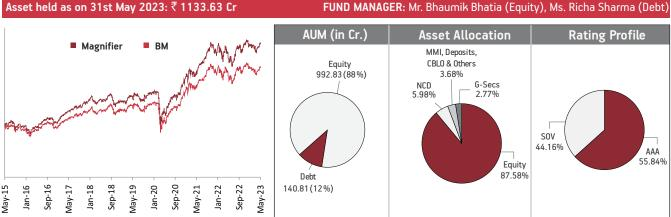
OBJECTIVE: To maximize wealth by actively managing a diversified equity portfolio.

STRATEGY: To invest in high quality equity security to provide long-term capital appreciation with high level of risk. This fund is suitable for those who want to have wealth maximization over long-term period with equity market dynamics.

NAV as on 31st May 2023: ₹ 92.8743

Asset held as on 31st May 2023: ₹ 1133.63 Cr

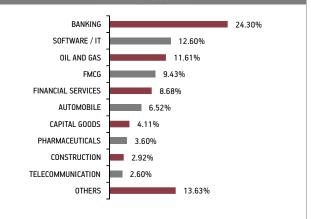
BENCHMARK: BSE 100 & Crisil Liquid Fund Index



SECURITIES	Holding
GOVERNMENT SECURITIES	2.77%
0% Strips GOI 2061(MD 22/08/2023) 0% Strips GOI 2061(MD 22/02/2030) 0% Strips GOI 2061(MD 22/08/2024) 0% Strips GOI 2051(MD 15/06/2023) 8.20% GOI Oil Spl Bond 2023 (MD - 10/11/2023) 0% Strips GOI 2061(MD 22/02/2025)	1.32% 0.56% 0.41% 0.26% 0.20% 0.01%
CORPORATE DEBT	5.98%
 7.00% India Infradebt Ltd NCD (MD 12/11/2025) 5.47% Power Finance Corpn. Ltd. NCD (19/08/2023) 7.79% LIC Housing Finance Ltd NCD (MD 18/10/2024) 5.32% LIC Housing Finance Ltd NCD (MD 30/11/2023) 6.75% India Infradebt Ltd NCD (MD 14/06/2027) 5.69% REC Limited NCD (MD 30/09/2023) 4.96% LIC Housing Finance Ltd NCD (MD 14/09/2023) 7.25% Larsen & Toubro Ltd NCD (MD 06/05/2024) 8.49% NTPC Ltd Bonus NCD Part Redemption MD (25/03/2025) (FV) 	2.18% 1.32% 0.89% 0.70% 0.43% 0.18% 0.17% 0.09%
EQUITY	87.58%
Reliance Industries Limited	8.82%

Egonn	07.3070
Reliance Industries Limited	8.82%
HDFC Bank Limited	6.78%
ICICI Bank Limited	6.67%
Infosys Limited	4.75%
ITC Limited	3.32%
Tata Consultancy Services Limited	3.27%
Housing Development Finance Corporation	3.13%
Axis Bank Limited	2.61%
Kotak Mahindra Bank Limited	2.42%
Hindustan Unilever Limited	2.27%
Other Equity	43.53%
MMI, Deposits, CBL0 & Others	3.68%

Sectoral Allocation





Fund Update:

Exposure to equities has slightly increased to 87.58% from 87.25% and MMI has slightly decreased to 3.68% from 3.71% on a MOM basis.

Magnifier fund continues to be predominantly invested in large cap stocks and maintains a well diversified portfolio with investments made across various sectors.

Modified Duration of the Fund is 1.07.

Date of Inception: 12-Jun-07

OBJECTIVE: To provide long term capital appreciation by actively managing a well-diversified equity portfolio of fundamentally strong blue chip companies. Further, the fund seeks to provide a cushion against the sudden volatility in the equities through some investments in short term money market instruments.

STRATEGY: To build and actively manage a well-diversified equity portfolio of value and growth driven stocks by following a research focused investment approach. While appreciating the high risk associated with equities, the fund would attempt to maximize the risk-return pay off for the long-term advantage of the policyholders. The fund will also explore the option of having exposure to quality mid cap stocks. The non-equity portion of the fund will be invested in good rated (P1/A1 & above) money market instruments and fixed deposits. The fund will also maintain a reasonable level of liquidity.

NAV as on 31st May 2023: ₹ 49.4229

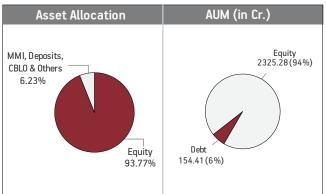
Asset held as on 31st May 2023: ₹ 2479.69 Cr

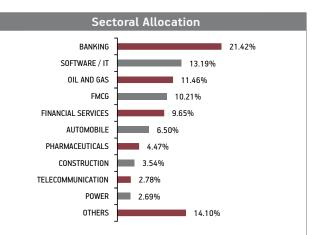


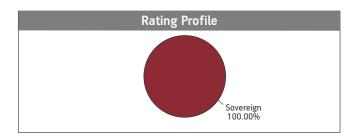
SECURITIES	Holding
EQUITY	93.77%
Reliance Industries Limited	9.44%
HDFC Bank Limited	6.72%
ICICI Bank Limited	6.37%
Infosys Limited	5.30%
Housing Development Finance Corporation	4.65%
ITC Limited	3.47%
Tata Consultancy Services Limited	3.45%
Larsen And Toubro Limited	2.83%
Hindustan Unilever Limited	2.76%
Bharti Airtel Limited	2.21%
Other Equity	46.56%
MMI, Deposits, CBL0 & Others	6.23%

BENCHMARK: BSE 100 & Crisil Liquid Fund Index











Less than 2 years

Fund Update:

Exposure to equities has slightly increased to 93.77% from 93.13% and MMI has slightly decreased to 6.23% from 6.87% on a MOM basis.

Maximiser fund is predominantly invested in large cap stocks and maintains a well diversified portfolio with investments made across various sectors.

Date of Inception: 01-Jan-14

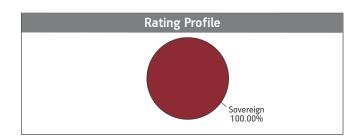
OBJECTIVE: To provide long term capital appreciation by actively managing a well-diversified equity portfolio of fundamentally strong bluechip companies. Further, the fund seeks to provide a cushion against the sudden volatility in the equities through some investments in short-term money market instruments.

STRATEGY: To build and actively manage a well-diversified equity portfolio of value and growth driven stocks by following a research focused investment approach. While appreciating the high risk associated with equities, the fund would attempt to maximise the risk-return pay off for the long-term advantage of the policyholders. The fund will also explore the option of having exposure to quality mid-cap stocks. The non-equity portion of the fund will be invested in good rated (P1/A1 & above) money market instruments and fixed deposits. The fund will also maintain a reasonable level of liquidity.

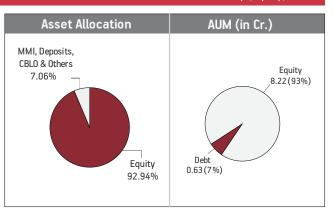
NAV as on 31st May 2023: ₹ 29.5715

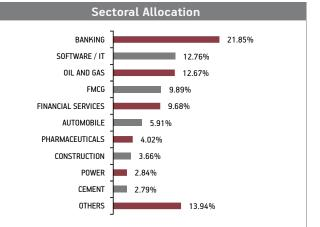
Asset held as on 31st May 2023: ₹ 8.85 Cr


SECURITIES	Holding
EQUITY	92.94%
Reliance Industries Limited	9.68%
HDFC Bank Limited	6.68%
ICICI Bank Limited	6.52%
Infosys Limited	5.08%
Housing Development Finance Corporation	4.73%
Tata Consultancy Services Limited	3.52%
ITC Limited	3.51%
Larsen And Toubro Limited	3.15%
Hindustan Unilever Limited	2.64%
Bharti Airtel Limited	2.31%
Other Equity	45.10%
MMI, Deposits, CBL0 & Others	7.06%



FUND MANAGER: Mr. Sameer Mistry (Equity)







Less than 2 years

Fund Update:

Exposure to equities has slightly increased to 92.94% from 92.73% and MMI has slightly decreased to 7.06% from 7.27% on a MOM basis.

Maximiser Guaranteed fund is predominantly invested in large cap stocks and maintains a well diversified portfolio with investments made across various sectors.

OBJECTIVE: To generate long-term capital appreciation for policy holders by making investments in fundamentally strong and liquid large cap companies.

STRATEGY: To build and actively manage an equity portfolio of 20 fundamentally strong large cap stocks in terms of market capitalization by following an in-depth research-focused investment approach. The fund will attempt to adequately diversify across sectors. The fund will invest in companies having financial strength, robust, efficient & visionary management, enjoying competitive advantage along with good growth prospects & adequate market liquidity. The fund will adopt a disciplined yet flexible long-term approach towards investing with a focus on generating long-term capital appreciation. The non-equity portion of the fund will be invested in high rated money market instruments and fixed deposits. The fund will also maintain reasonable level of liquidity.

NAV as on 31st May 2023: ₹ 49.7744

Asset held as on <u>31st May 2023:</u> ₹ 1666.50 Cr

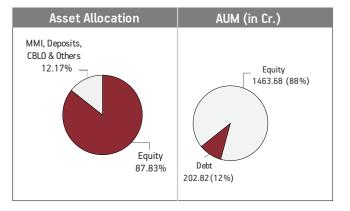
BENCHMARK: BSE Sensex & Crisil Liquid Fund Index

Date of Inception: 06-Jul-09

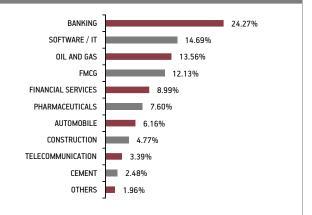
FUND MANAGER: Mr. Sameer Mistry (Equity)

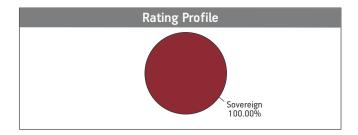


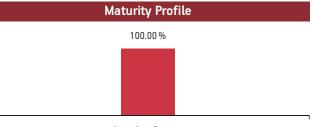
SECURITIES	Holding
EQUITY	87.83%
Reliance Industries Limited	9.68%
HDFC Bank Limited	8.05%
Infosys Limited	7.90%
ICICI Bank Limited	7.72%
Hindustan Unilever Limited	5.53%
Housing Development Finance Corporation	5.17%
ITC Limited	5.12%
Tata Consultancy Services Limited	5.00%
Larsen And Toubro Limited	4.19%
Sun Pharmaceuticals Industries Limited	3.44%
Other Equity	26.01%
MMI, Deposits, CBLO & Others	12.17%











Less than 2 years

Fund Update:

Exposure to equities has decreased to 87.83% from 90.23% and MMI has increased to 12.17% from 9.77% on a MOM basis.

Super 20 fund is predominantly invested in large cap stocks and maintains a concentrated portfolio.

Date of Inception: 30-Oct-07

OBJECTIVE: To provide long-term wealth maximization by actively managing a well-diversified equity portfolio, predominantly comprising of companies whose market capitalisation is close to Rs. 1000 crores and above.

STRATEGY: To build and actively manage a well-diversified equity portfolio of value and growth driven stocks by following a research driven investment approach. The investments would be predominantly made in mid-cap stocks, with an option to invest 30% in large-cap stocks as well. While appreciating the high risk associated with equities, the fund would attempt to maximize the risk-return pay-off for the long-term advantage of the policyholders. The fund will also maintain reasonable level of liquidity.

NAV as on 31st May 2023: ₹ 61.7440

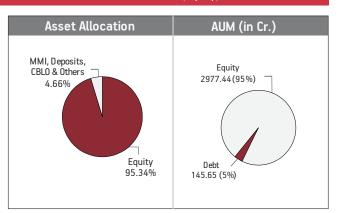
Asset held as on 31st May 2023: ₹ 3123.09 Cr

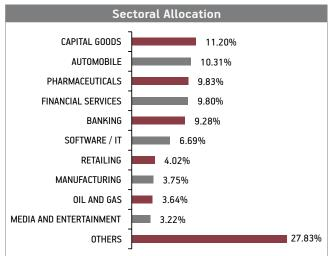


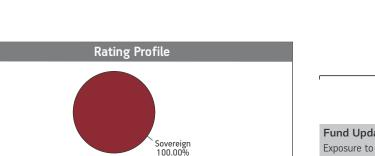
SECURITIES	Holding
EQUITY	95.34%
Rural Electrification Corporation Limited	2.51%
Trent Ltd	2.39%
Max Healthcare Institute Limited	2.31%
Eicher Motors Limited	1.89%
Blue Dart Express Ltd	1.89%
Kirloskar Oil Engines Limited	1.81%
Fedral Bank Limited	1.79%
Zee Entertainment Enterprises Limited	1.79%
Nazara Technologies Ltd	1.77%
Bharat Electronics Limited	1.76%
Other Equity	75.42%
MMI, Deposits, CBLO & Others	4.66%

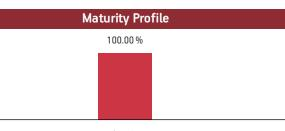


FUND MANAGER: Mr. Bhaumik Bhatia (Equity)









Less than 2 years

Fund Update:

Exposure to equities has decreased to 95.34% from 97.01% and MMI has increased to 4.66% from 2.38% on MOM basis.

Multiplier fund is predominantly invested in high quality mid cap stocks and maintains a well diversified portfolio with investments made across various sectors.

Date of Inception: 09-Mar-12

OBJECTIVE: To provide long-term wealth creation by actively managing portfolio through investment in selective businesses. Fund will not invest in businesses that provide goods or services in gambling, lottery /contests, animal produce, liquor, tobacco, entertainment like films or hotels, banks and financial institutions.

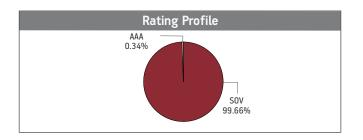
STRATEGY: To build and actively manage a well-diversified equity portfolio of value and growth driven fundamentally strong companies by following a research-focused investment approach. Equity investments in companies will be made in strict compliance with the objective of the fund. The fund will not invest in banks and financial institutions and companies whose interest income exceeds 3% of total revenues. Investment in leveraged-firms is restrained on the provision that heavily indebted companies ought to serve a considerable amount of their revenue in interest payments.

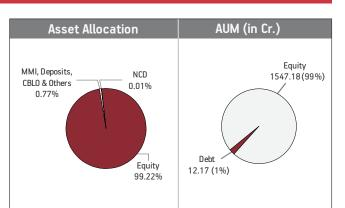
NAV as on 31st May 2023: ₹ 50.4007

Asset held as on 31st May 2023: ₹ 1559.36 Cr

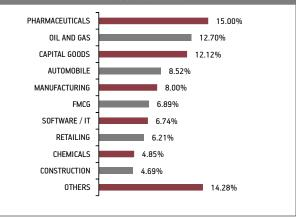
FUND MANAGER: Mr. Sameer Mistry (Equity), Mr. Shivraj Gupta (Co-Fund Manager)

SECURITIES	Holding
Corporate Debt	0.01%
5.50% Britannia Bonus NCD (MD 03/06/2024)	0.01%
EQUITY	99.22%
Reliance Industries Limited	8.96%
Infosys Limited	6.69%
Sun Pharmaceuticals Industries Limited	4.70%
Cipla Limited FV 2	4.45%
Hindustan Unilever Limited	4.38%
Mtar Technologies	4.16%
Maruti Suzuki India Limited	3.65%
Gail (India) Limited	3.64%
Honeywell Automation India Ltd	3.48%
Clean Science Technologies Limited	3.44%
Other Equity MMI. Deposits. CBL0 & Others	51.66%





Sectoral Allocation





Fund Update:

Exposure to equities has slightly decreased to 99.22% from 99.26% and MMI has slightly increased to 0.77% from 0.74% on a MOM basis.

Pure Equity fund maintains a diversified portfolio across various sectors excluding Media, Financial and Liquor sector.

OBJECTIVE: To provide long-term wealth maximization by managing a well-diversified equity portfolio predominantly comprising of deep value stocks with strong price and earnings momentum.

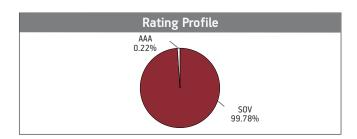
STRATEGY: To build and manage a well-diversified equity portfolio of value and momentum driven stocks by following a prudent mix of qualitative and quantitative investment factors. This strategy has outperformed the broader market indices over long-term. The fund would seek to identify companies, which have attractive business fundamentals, competent management and prospects of robust future growth and are yet available at a discount to their intrinsic value and display good momentum. The fund will also maintain reasonable levels of liquidity.

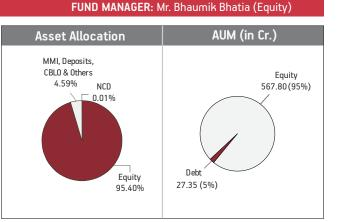
NAV as on 31st May 2023: ₹ 32.9297

Asset held as on 31st May 2023: ₹ 595.15 Cr



SECURITIES	Holding
Corporate Debt	0.01%
5.50% Britannia Bonus NCD (MD 03/06/2024)	0.01%
EQUITY	95.40%
ICICI Bank Limited	8.19%
Infosys Limited	5.70%
HDFC Bank Limited	5.69%
ITC Limited	3.78%
Tata Consultancy Services Limited	3.52%
Glaxosmithkline Pharmaceuticals Limited	3.36%
India Glycols Limited	3.24%
State Bank Of India	3.22%
Supriya Lifescience Limited	2.87%
Bajaj Electricals Limited	2.71%
Other Equity	53.12%
MMI. Deposits. CBLO & Others	4.59%

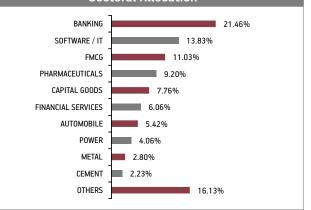




BENCHMARK: BSE 100 & Crisil Liquid Fund Index

Date of Inception: 09-Mar-12

Sectoral Allocation





Fund Update:

Exposure to equities has decreased to 95.40% from 97.15% and MMI has increased to 4.59% from 2.85% on a MOM basis.

Value & Momentum fund is predominantly invested in quality midcap stocks complying with value criteria.

Date of Inception: 24-Sep-15

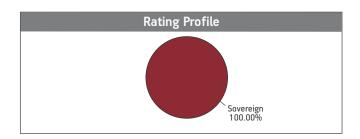
OBJECTIVE: To provide capital appreciation by investing in a portfolio of equity shares that form part of a capped nifty Index.

STRATEGY: To invest in all the equity shares that form part of the Capped Nifty in the same proportion as the Capped Nifty. The Capped Nifty Index will have all 50 companies that form part of Nifty index and will be rebalanced on a quarterly basis. The index composition will change with every change in the price of Nifty constituents. Rebalancing to meet the capping requirements will be done on a quarterly basis.

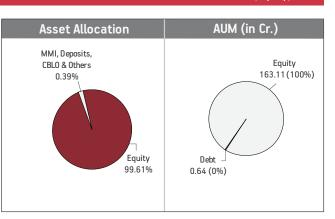
NAV as on 31st May 2023: ₹ 23.2993

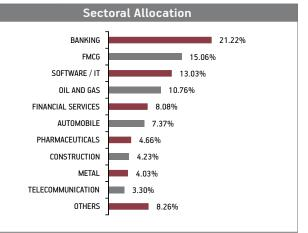
Asset held as on 31st May 2023: ₹ 163.75 Cr

SECURITIES	Holding
EQUITY	99.61%
Reliance Industries Limited	9.26%
HDFC Bank Limited	6.81%
ICICI Bank Limited	6.30%
ITC Limited	6.22%
Infosys Limited	5.80%
Housing Development Finance Corporation	4.57%
Larsen And Toubro Limited	4.21%
Tata Consultancy Services Limited	4.19%
Hindustan Unilever Limited	3.76%
Bharti Airtel Limited	3.28%
Other Equity	45.21%
MMI. Deposits. CBLO & Others	N 39%



FUND MANAGER: Mr. Bhaumik Bhatia (Equity)





Fund Update:

Exposure to equities has increased to 99.61% from 98.88% and MMI has increased to 0.39% from 0.12% on a MOM basis.

Capped Nifty Index fund continues to be invested in all equity shares forming part of the nifty index.

Date of Inception: 24-Sep-15

OBJECTIVE: To provide capital appreciation by investing in a suitable mix of cash, debt and equities. The investment strategy will involve a flexible policy for allocating assets among equities, bonds and cash.

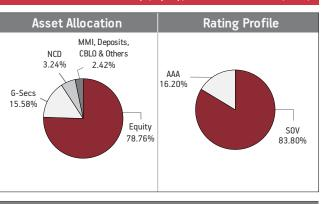
STRATEGY: To appropriately allocate money between equity, debt and money market instruments, to take advantage of the movement of asset prices resulting from changing financial and economic conditions.

NAV as on 31st May 2023: ₹ 21.5601

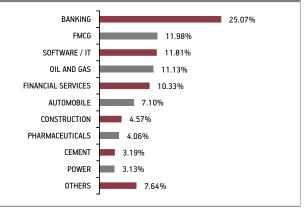
Asset held as on 31st May 2023: ₹ 240.85 Cr

FUND MANAGER: Mr. Sameer Mistry (Equity), Ms. Richa Sharma (Debt)

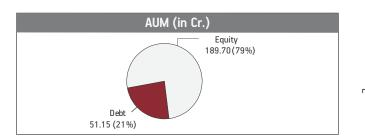
SECURITIES	Holding
GOVERNMENT SECURITIES	15.58%
6.99% GOI 2051 (MD 15/12/2051)	3.26%
0% Strips GOI 2061(MD 22/08/2029)	1.64%
0% Strips GOI 2040(MD 02/01/2028)	1.64%
0% Strips GOI 2040(MD 02/07/2028)	1.58%
0% Strips GOI 2040(MD 02/01/2029)	1.53%
0% Strips GOI 2061(MD 22/02/2030)	1.32%
7.54% GOI 2036 (MD 23/05/2036)	1.16%
0% Strips GOI 2033(MD 10/05/2029)	1.14%
0% Strips GOI 2033(MD 10/11/2029)	1.10%
0% Strips GOI 2061(MD 22/08/2027)	1.09%
Other Government Securities	0.11%
CORPORATE DEBT	3.24%
Tata Ind Ltd. Zero Coupon (6.69% Xirr) NCD	
(MD 16/01/2026)	1.43% 0.53%
8.40% Power Grid Corporation NCD (MD 27/05/2030) [L] 8.40% Nuclear Power Corp Of India Ltd (B)	0.33%
(MD 28/11/2026) Se	0.43%
8.45% HDFC Ltd. NCD MD (18/05/2026) (Series P - 012)	0.43%
8.32% Power Grid Corporation Of India Ltd	0.220/
NCD (MD 23/12/2030 8.49% NTPC Ltd Bonus NCD Part Redemption	0.22%
MD (25/03/2025) (FV)	0.21%
EQUITY	78.76%
Reliance Industries Limited	7.76%
HDFC Bank Limited	6.87%
ICICI Bank Limited	6.85%
Infosys Limited	4.26%
Housing Development Finance Corporation	4.23%
Larsen And Toubro Limited	3.60%
ITC Limited	3.43%
Hindustan Unilever Limited	2.65%
Tata Consultancy Services Limited Kotak Mahindra Bank Limited	2.60% 2.08%
Other Equity	2.08%
MMI, Deposits, CBL0 & Others	2.42%
Mini, Deposits, CDLO & Others	2.42%







Maturity (in years)	9.16
Yield to Maturity	7.13%
Modified Duration	5.80



 Maturity Profile

 69.71%
 23.35%

 6.94%
 23.35%

 Less than 2 years
 2 to 7 years
 7 years & above

Fund Update:

Exposure to equities has slightly decreased to 78.76% from 78.92% and MMI has slightly decreased to 2.42% from 2.69% on a MOM basis.

Asset Allocation fund continues to be predominantly invested in large cap stocks and highest rated fixed income instruments.

Refer annexure for complete portfolio details.

Date of Inception: 15-Feb-19

OBJECTIVE: To provide capital appreciation by investing in equity and equity related instruments of multi-national companies.

STRATEGY: The fund will predominantly invest in companies where FII / FDI and MNC parent combined holding is more than 50%. This theme has outperformed the broader market indices over long-term. The companies chosen are likely to have above average growth, enjoy distinct competitive advantages, and have superior financial strengths. The fund will also invest in high quality money market instruments and maintain adequate liquidity.

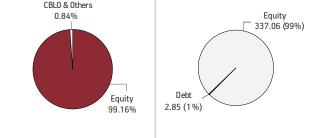
NAV as on 31st May 2023: ₹ 13.8835

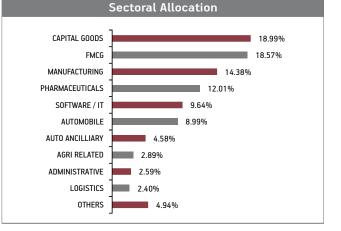
Asset held as on 31st May 2023: ₹ 339.91 Cr

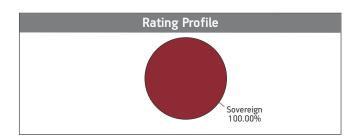
SECURITIES	Holding
EQUITY	99.16%
Hindustan Unilever Limited	7.52%
Nestle India Limited	7.47%
Glaxosmithkline Pharmaceuticals Limited	7.25%
Maruti Suzuki India Limited	7.24%
Oracle Financial Services Software Limited	5.54%
Honeywell Automation India Ltd	4.99%
Gmm Pfaudler Limited	4.85%
Abbott India Ltd	4.66%
EPL Limited	4.61%
Mphasis Limited	4.03%
Other Equity	41.01%
MMI, Deposits, CBL0 & Others	0.84%

Asset Allocation AUM (in Cr.) MMI, Deposits, CBL0 & Others

FUND MANAGER: Mr. Sujit Lodha (Equity), Ms. Richa Sharma (Debt)









Fund Update:

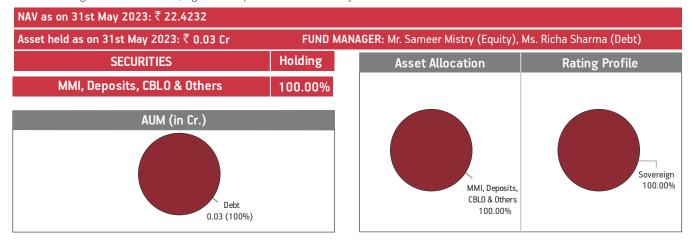
Exposure to equities has slightly decreased to 99.16% from 99.72% and MMI has slightly increased to 0.84% from 0.28% on a MOM basis.

MNC Fund predominantly invests in companies where FII/FDI and MNC parent combined holding is above 50%.

Date of Inception: 15-Feb-10

OBJECTIVE: To optimise the participation in an actively managed well-diversified equity portfolio of fundamentally strong blue chip companies while using debt instruments and derivatives to lock-in capital appreciations. The use of derivatives will be for hedging purposes only and as approved by the IRDA.

STRATEGY: To dynamically manage the allocation between equities and fixed income instruments, while using derivatives when necessary and for hedging purposes only. The equity investment strategy will revolve around building and actively managing a well-diversified equity portfolio of value & growth driven fundamentally strong blue chip companies by following a research-focused investment approach. On the fixed income side, investments will be made in government securities, high rated corporate bonds and money market instruments.





Fund Update:

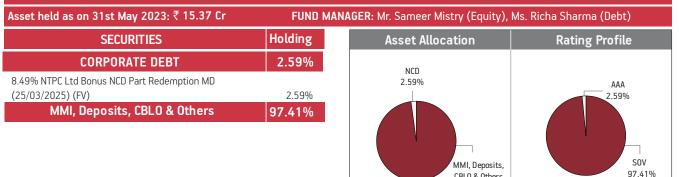
Exposure to MMI has remains constant to 100.00% on a MOM basis. Platinum Premier fund continues to be predominantly invested in large cap stocks and highest rated fixed income instruments.

Date of Inception: 20-Sep-10

OBJECTIVE: To optimize the participation in an actively managed well-diversified equity portfolio of fundamentally strong blue chip companies while using debt instruments and derivatives to lock-in capital appreciations. The use of derivatives will be for hedgingpurposes only and as approved by the IRDA.

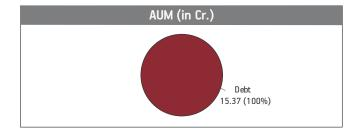
STRATEGY: To dynamically manage the allocation between equities and fixed income instruments, while using derivatives when necessary and for hedging purposes only. The equity investment strategy will revolve around building and actively managing awell-diversified equity portfolio of value & growth driven fundamentally strong blue-chipcompanies by following a research-focused investment approach. On the fixed income side, investments will be made in government securities, high rated corporate bonds and money market instruments.

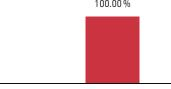
NAV as on 31st May 2023: ₹ 20.3397





100.00%





Less than 2 years

Fund Update:


Exposure to NCD has slightly increased to 2.59% from 2.15%, MMI has slightly decreased to 97.41% from 97.85% on a MOM basis.

Platinum advantage fund continues to be predominantly invested in large cap stocks and highest rated fixed income instruments.

Date of Inception: 22-Feb-11

OBJECTIVE: To optimise the participation in an actively managed well-diversified equity portfolio of fundamentally strong blue chip companies while using debt instruments and derivatives to lock-in capital appreciations. The use of derivatives will be for hedging purposes only and as approved by the IRDA.

STRATEGY: To dynamically manage the allocation between equities and fixed income instruments, while using derivatives when necessary and for hedging purposes only. The equity investment strategy will revolve around building and actively managing a well-diversified equity portfolio of value & growth driven fundamentally strong blue-chip companies by following a research-focused investment approach. On the fixed income side, investments will be made in government securities, high rated corporate bonds and money market instruments.



Yield to Maturity

CBL0 & Others 100.00%

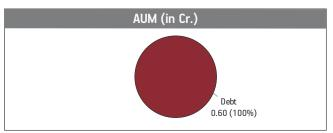
6.20%



Fund Update:

Exposure to MMI has remains constant to 100.00% on a MOM basis.

Foresight single pay fund continues to be predominantly invested in large cap stocks and highest rated fixed income instruments.



OBJECTIVE: To optimise the participation in an actively managed well-diversified equity portfolio of fundamentally strong blue chip companies while using debt instruments and derivatives to lock-in capital appreciations. The use of derivatives will be for hedging purposes only and as approved by the IRDA.


STRATEGY: To dynamically manage the allocation between equities and fixed income instruments, while using derivatives when necessary and for hedging purposes only. The equity investment strategy will revolve around building and actively managing a well-diversified equity portfolio of value & growth driven fundamentally strong blue-chip companies by following a research-focused investment approach. On the fixed income side, investments will be made in government securities, high rated corporate bonds and money market instruments.

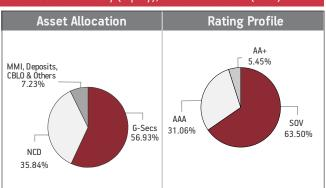
NAV as on 31st May 2023: ₹ 20.2471

Asset held as on 31st May 2023: ₹ 139.68 Cr

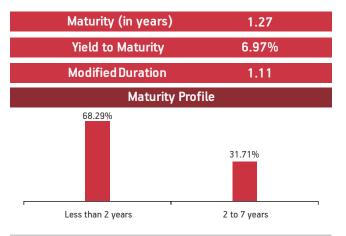
FUND MANAGER: Mr. Sameer Mistry (Equity), Ms. Richa Sharma (Debt)

Asset field as 011 315t May 2023. (135.00 ci	
SECURITIES	Holding
GOVERNMENT SECURITIES	56.93%
0% Strips GOI 2051(MD 15/12/2025)	9.70%
0% Strips GOI 2051(MD 15/06/2026)	6.11%
0% Strips GOI 2033(MD 10/11/2023)	5.72%
0% Strips GOI 2036(MD 07/06/2023) 0% Strips GOI 2036(MD 07/12/2023)	5.36% 5.18%
0% Strips GOI 2036(MD 07/06/2024)	5.01%
0% Strips GOI 2040(MD 02/07/2023)	3.84%
0% Strips GOI 2051 (MD 15/06/2025)	3.49%
0% Strips GOI 2040(MD 02/07/2025)	3.36%
0% Strips GOI 2041 (MD 12/06/2023)	3.15%
Other Government Securities	6.00%
CORPORATE DEBT	35.84%
9.30% L And T Infra Debt Fund NCD 0pt:2	
(MD 26/06/2024)	7.29%
5.45% NTPC Ltd NCD (MD 15/10/2025)	5.48%
7.38% Cholamandalam Invt And Fin Co Ltd	
NCD (MD 31/07/2024)	5.35%
9.24% LIC Housing Finance Ltd NCD (MD 30/09/2024)	4.39%
4.96% LIC Housing Finance Ltd NCD (MD 14/09/2023)	3.90%
9.18% Nuclear Power Corporation Of India Limited	
(A) (MD 23)	2.95%
Tata Ind Ltd. Zero Coupon (6.69% Xirr)	
NCD (MD 16/01/2026)	1.64%
7.00% India Infradebt Ltd NCD (MD 12/11/2025)	1.35%
9.37% Power Finance Corporation Ltd	
NCD (MD 19/08/2024)	1.02%
7.33% LIC Housing Finance Ltd NCD (MD 12/02/2025)	0.71%
Other Corporate Debt	1.76%
MMI, Deposits, CBLO & Others	7.23%





Date of Inception: 22-Feb-11



Fund Update:

Exposure to G-secs has increased to 56.93% from 55.14% and MMI has decreased to 7.23% from 10.79% on a MOM basis.

Foresight 5 pay fund continues to be predominantly invested in large cap stocks and highest rated fixed income instruments.

Date of Inception: 16-Dec-09

Debt 0.005 (100%)

OBJECTIVE: To optimize the participation in an actively managed well-diversified equity portfolio of fundamentally strong blue chip companies which using debt instruments and derivatives to ensure capital protection after five years. The use of derivatives will be for hedging purposes only and as approved by the IRDA.

STRATEGY: To dynamically manage the allocation between equities and fixed income instruments, while using derivatives when necessary and for hedging purposes only. The equity investment strategy will revolve around building and actively managing a well-diversified equity portfolio of value & growth driven fundamentally strong blue-chip companies by following a research-focused investment approach. On the fixed income side, investments will be made in government securities, high rated corporate bonds and money market instruments.

NAV as on 31st May 2023: ₹ 20.8268 Asset held as on 31st May 2023: ₹ 0.00 Cr FUND MANAGER: Mr. Sameer Mistry (Equity), Ms. Richa Sharma (Debt) SECURITIES Holding Asset Allocation AUM (in Cr.) MMI, Deposits, CBL0 & Others 100.00% MMI, Deposits, CBL0 & Others MMI, Deposits, CBL0 & Others



Exposure to MMI has remains constant to 100.00% on a MOM basis. Titanium I fund continues to be predominantly invested in large cap stocks and highest rated fixed income instruments.

100.00%

Date of Inception: 12-Mar-03

OBJECTIVE: The objective of this Investment Fund Option is to generate consistent returns through active management of fixed income portfolio and focus on creating long-term equity portfolio, which will enhance yield of composite portfolio with minimum risk.

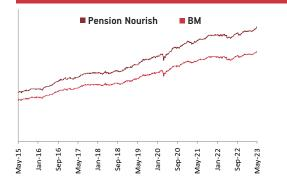
STRATEGY: To invest in fixed income securities with marginal exposure to equity up to 10% at low level of risk. This product is suitable for those who want to preserve their capital and earn steady return on investment through higher exposure to debt securities.

NAV as on 31st May 2023: ₹ 49.2647

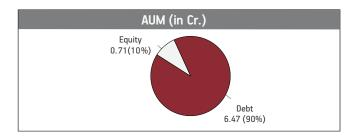
BENCHMARK: BSE 100, Crisil Composite Bond Fund Index & Crisil Liquid Fund Index

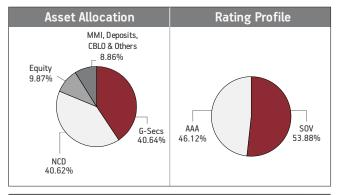
Asset held as on 31st May 2023: ₹ 7.18 Cr

FUND MANAGER: Mr. Bhaumik Bhatia (Equity), Ms. Richa Sharma (Debt)

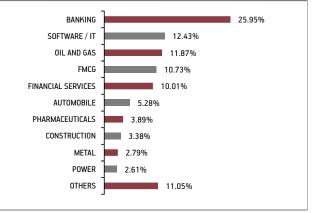


SECURITIES	Holding
GOVERNMENT SECURITIES	40.64%
7.26% G0I 2032 (MD 22/08/2032) 6.99% G0I 2051 (MD 15/12/2051) 6.54% G0I 2032 (MD 17/01/2032) 7.54% G0I 2036 (MD 23/05/2036) 8.30% G0I 2040 (MD 02/07/2040) 7.40% G0I 2062 (MD 19/09/2062)	12.73% 10.95% 8.09% 4.33% 3.11% 1.44%
CORPORATE DEBT	40.62%
5.75% Sundaram Finance Ltd. NCD (MD 07/05/2024) 7.13% LIC Housing Finance Ltd NCD (MD 28/11/2031) 8.22% NABARD GOI NCD Pmayg-Pb-2	9.60% 9.60%
(MD 13/12/2028) 8.30% IRFC NCD (MD 25/03/2029) 8.70% Power Finance Corporation Ltd.	4.36% 4.36%
NCD (MD 14/05/2025) 7.68% Power Finance Corporation Ltd	4.27%
(MD 15/07/2030) Sr 20 10.70% IRFC NCD (MD 11/09/2023)2.81%	12.83%
7.44% Power Finance Corpn. Ltd. NCD (MD 11/06/2027) 8.49% NTPC Ltd Bonus NCD Part Redemption	2.79%
MD (25/03/2025) (FV)	0.01%
EQUITY	9.87%
Reliance Industries Limited HDFC Bank Limited ICICI Bank Limited Infosys Limited	1.01% 0.83% 0.80% 0.61%
Housing Development Finance Corporation ITC Limited	0.44% 0.40%
Tata Consultancy Services Limited Axis Bank Limited	0.38% 0.29%
Kotak Mahindra Bank Limited State Bank Of India Other Equity	0.28% 0.27% 4.57%
MMI, Deposits, CBLO & Others	8.86%

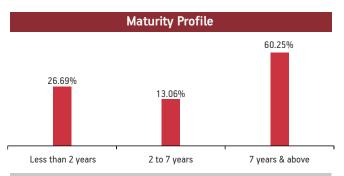




Sectoral Allocation



Maturity (in years)	9.61
Yield to Maturity	7.23%
Modified Duration	5.43



Fund Update:

Exposure to equities has slightly decreased to 9.87% from 9.91% and MMI has decreased to 8.86% from 11.00% on a MOM basis.

Pension nourish fund continues to be predominantly invested in highest rated fixed income instruments.

Refer annexure for complete portfolio details.

Date of Inception: 18-Mar-03

OBJECTIVE: This Investment Fund Option helps you grow your capital through enhanced returns over a medium to long term period through investments in equity and debt instruments, thereby providing a good balance between risk and return. This Investment Fund Option is suitable for those who want to earn a higher return on investment through balanced exposure to equity and debt securities.

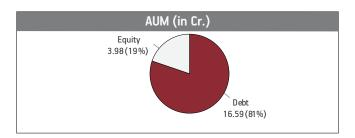
STRATEGY: To earn capital appreciation by maintaining diversified equity portfolio and seek to earn regular return on the fixed income portfolio by active management resulting in wealth creation for policyholders.

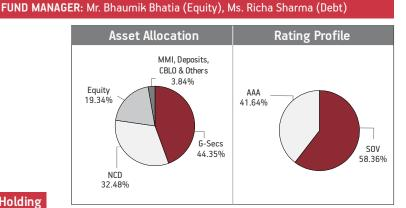
NAV as on 31st May 2023: ₹ 66.5486

BENCHMARK: BSE 100, Crisil Composite Bond Fund Index & Crisil Liquid Fund Index

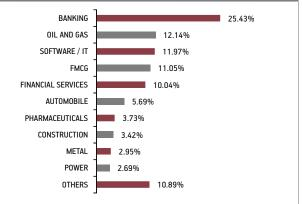


SECURITIES	Holding
GOVERNMENT SECURITIES	44.35%
7.18% State Developement Loan-Maharashtra2022 (MD 28/06/2029) 7.59% GOI 2029 (MD 20/03/2029) 7.54% GOI 2036 (MD 23/05/2036) 6.99% GOI 2051 (MD 15/12/2051) 7.26% GOI 2032 (MD 22/08/2032) 7.40% GOI 2062 (MD 19/09/2062) 8.17% GOI 2044 (MD 01/12/2044) 6.01% GOI 2028 (MD 25/03/2028)	12.10% 8.74% 7.06% 6.69% 4.94% 2.51% 1.36% 0.96%
CORPORATE DEBT	32.48%
8.375% Exim Bank MD 24/07/2025 (Sr. S 02-2025) 8.025% LIC Housing Finance Ltd NCD (MD 23/03/2033) 5.27% NABARD NCD Sr 228 (MD 23/07/2024) 7.52% NHPC Ltd NCD Sr-V2 Strrp A (MD 06/06/2023) 8.00% HDFC Ltd. NCD Aa-009 MD (27/07/2032) 8.70% Power Finance Corporation Ltd. NCD (MD 14/05/2025) 8.51% NABARD NCD (MD 19/12/2033) Series Ltif 3C	8.41% 6.09% 4.75% 4.37% 4.05% 1.99% 1.58%
9.70% L And T Infra Debt Fund Ltd NCD (MD 10/06/2024) Option	1.24%
EQUITY	19.34%
Reliance Industries Limited HDFC Bank Limited ICICI Bank Limited Infosys Limited Housing Development Finance Corporation ITC Limited Tata Consultancy Services Limited Axis Bank Limited Hindustan Unilever Limited Kotak Mahindra Bank Limited Other Equity	2.03% 1.60% 1.44% 0.92% 0.79% 0.72% 0.62% 0.57% 0.57% 9.01%
MMI, Deposits, CBLO & Others	3.84%









Maturity (in years)	9.33
Yield to Maturity	7.28%
Modified Duration	5.32



Fund Update:

Exposure to equities has slightly decreased to 19.34% from 19.95% and MMI has slightly increased to 3.84% from 3.00% on a MOM basis.

Pension growth fund continues to be predominantly invested in highest rated fixed income instruments.

OBJECTIVE: This Investment Fund Option helps build your capital and generate better returns at moderate level of risk, over a medium or long-term period through a proper balance of investment in equity and debt.

STRATEGY: To generate better return with moderate level of risk through active management of fixed income portfolio and focus on creating a long-term equity portfolio, which will enhance yield of the composite portfolio with low level of risk.

NAV as on 31st May 2023: ₹ 80.9651

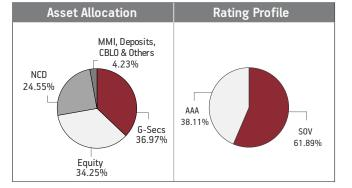
Asset held as on 31st May 2023: ₹ 114.14 Cr

BENCHMARK: BSE 100, Crisil Composite Bond Fund Index & Crisil Liquid Fund Index

FUND MANAGER: Mr. Bhaumik Bhatia (Equity), Ms. Richa Sharma (Debt)

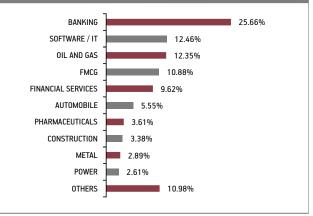
May-15 Jan-16 Sep-16 May-17 May-19 May-21 Jan-20 May-22 Jan-22 May-22 May-22 May-22 May-22 May-22 May-23 May-23 May-24 Ma

SECURITIES	Holding
GOVERNMENT SECURITIES	36.97%
7.26% GOI 2032 (MD 22/08/2032) 7.54% GOI 2036 (MD 23/05/2036) 6.54% GOI 2032 (MD 17/01/2032) 7.40% GOI 2062 (MD 19/09/2062) 8.28% GOI 2027 (MD 21/09/2027) 6.99% GOI 2051 (MD 15/12/2051) 8.60% GOI 2028 (MD 02/06/2028) 9.15% GOI 2024 (MD 14/11/2024)	10.05% 6.36% 5.94% 4.52% 3.68% 2.75% 1.87% 1.81%
CORPORATE DEBT	24.55%
9.25% Power Grid Corporation Ltd NCD (MD 09/03/2027) 8.12% Export Import Bank Of India NCD (MD 25/04/2031) Sr-T02 5.27% NABARD NCD Sr 22B (MD 23/07/2024) 8.51% NABARD NCD (MD 19/12/2033) Series Ltif 3C 8.05% NTPC Ltd NCD (MD 05/05/2026)-Series 60 8.55% HDFC Ltd NCD (MD 07/03/2029) 8.49% L And T Infra Debt Fund Ltd NCD (MD 28/01/2025) 8.02% BPCL Ltd NCD (MD 11/03/2024) 9.70% L And T Infra Debt Fund Ltd NCD (MD 10/06/2024) Option 8.25% Indian Railway Fin Corp NCD (MD 28/02/2024)	9.26% 4.39% 3.42% 1.89% 1.78% 0.92% 0.89% 0.88% 0.67% 0.44%
EQUITY	34.25%



Date of Inception: 12-Mar-03

Sectoral Allocation



Maturity (in years)	9.60
Yield to Maturity	7.22%
Modified Duration	5.42

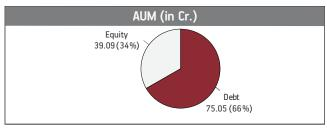


Fund Update:

Exposure to equities has decreased to 34.25% from 35.23% and MMI has increased to 4.23% from 3.15% on a MOM basis.

Pension enrich fund continues to be predominantly invested in large cap stocks and highest rated fixed income instruments.

EQUITY	34.25%
Reliance Industries Limited	3.70%
HDFC Bank Limited	2.78%
ICICI Bank Limited	2.65%
Infosys Limited	2.00%
Housing Development Finance Corporation	1.58%
ITC Limited	1.41%
Tata Consultancy Services Limited	1.33%
Axis Bank Limited	1.13%
Kotak Mahindra Bank Limited	1.02%
Hindustan Unilever Limited	0.98%
Other Equity	15.66%
MMI, Deposits, CBLO & Others	4.23%



Refer annexure for complete portfolio details.

Date of Inception: 01-Jan-14

OBJECTIVE: The objective of the fund is to invest in a portfolio of money market instruments and Government Securities in order to generate superior returns within the prudent guidelines prescribed by IRDA from time to time.

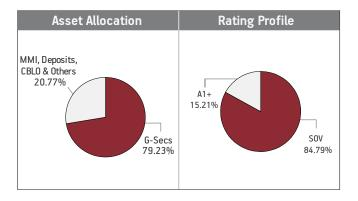
STRATEGY: To keep the returns less volatile, the fund will invest in shorter tenor instruments with minimal credit and interest rate risk. The fund will invest in high quality money market instruments and Government securities.

NAV as on 31st May 2023: ₹16.3701

Asset held as on 31st May 2023: ₹1414.72 Cr

SECURITIES	Holding
GOVERNMENT SECURITIES	79.23%
364 Days TBill (MD 18/01/2024)	8.47%
364 Days TBill (MD 02/05/2024)	5.65%
364 Days TBill (MD 15/06/2023)	5.47%
364 Days TBill (MD 29/06/2023)	4.22%
364 Days TBill (MD 09/11/2023)	4.12%
364 Days TBill (MD 25/04/2024)	3.33%
364 Days TBill (MD 17/08/2023)	3.14%
364 Days TBill (MD 07/03/2024)	3.01%
364 Days TBill (MD 04/04/2024)	3.01%
364 Days TBill (MD 06/07/2023)	2.81%
Other Government Securities	36.00%
MMI, Deposits, CBL0 & Others	20.77%

FUND MANAGER: Ms. Richa Sharma



```
Maturity (in years)
```

Yield to Maturity

Modified Duration

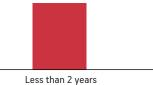
0.45

6.52%

0.01

Maturity Profile

100.00%



AUM (in Cr.)

OBJECTIVE: The objective of the fund is to invest in a portfolio of money market instruments and Government Securities in order to generate superior returns within the prudent guidelines prescribed by IRDA from time to time.

STRATEGY: To keep the returns less volatile, the fund will invest in shorter tenor instruments with minimal credit and interest rate risk. The fund will invest in high quality money market instruments and Government securities.

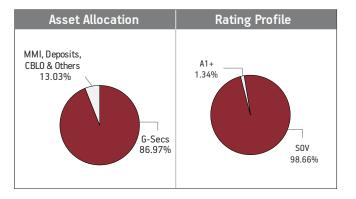
NAV as on 31st May 2023: ₹16.3560

Asset held as on 31st May 2023: ₹ 105.41 Cr

SECURITIES	Holding
GOVERNMENT SECURITIES	86.97%
364 Days TBill (MD 07/12/2023)	22.92%
364 Days TBill (MD 21/12/2023)	9.13%
364 Days TBill (MD 18/01/2024)	9.10%
364 Days TBill (MD 01/06/2023)	4.74%
364 Days TBill (MD 15/06/2023)	4.73%
364 Days TBill (MD 06/07/2023)	4.72%
364 Days TBill (MD 09/11/2023)	4.61%
364 Days TBill (MD 04/01/2024)	4.56%
364 Days TBill (MD 11/01/2024)	4.55%
364 Days TBill (MD 08/02/2024)	4.53%
Other Government Securities	13.39%
MMI, Deposits, CBL0 & Others	13.03%

FUND MANAGER: Ms. Richa Sharma

Date of Inception: 01-Jan-14



Maturity (in years)

Yield to Maturity

Modified Duration

0.00

0.45


6.28%

Maturity Profile

100.00%



Less than 2 years



Liquid Plus Fund	
Government Securities	14.79
364 Days TBill (MD 31/08/2023)	3.75
7.70% Tamil Nadu SDL Uday 2024 (MD 22/02/2024)	3.44
364 Days TBill (MD 14/09/2023)	2.81
364 Days TBill (MD 21/12/2023)	1.84
364 Days TBill (MD 07/03/2024)	1.80
9.52% State Developement-Andhra Pradesh (MD 18/12/2023)	1.16
Corporate Debt	48.13
7.25% Larsen & Toubro Ltd NCD (MD 06/05/2024)	6.46
7.05% Reliance Industries NCD (MD 13/09/2023)	6.09
6.8975% LIC Housing Finance Ltd NCD (MD 16/11/2023)	5.70
5.69% REC Limited NCD (MD 30/09/2023)	5.68
7.60% Axis Bank Ltd NCD (MD 20/10/2023)	5.52
7.28% HDFC Ltd. NCD Aa-007 MD (01/03/2024)	3.80
5.47% Power Finance Corpn. Ltd. NCD (19/08/2023)	3.79
5.32% LIC Housing Finance Ltd NCD (MD 30/11/2023)	3.39
9.20% Cholamandalam Invt And Fin Co Ltd NCD (MD 09/11/2023)	1.91
8.02% BPCL Ltd NCD (MD 11/03/2024)	1.91
5.84% Indian Oil Corpn. Ltd. NCD (MD 19/04/2024)	1.88
5.08% HDB Financial Services Ltd NCD (MD 28/11/2023) SR-160	1.43
10.70% IRFC NCD (MD 11/09/2023)	0.58
MMI, Deposits, CBL0 & Others	37.08
NABARD CD (MD 28/03/2024)	8.98
Kotak Mahindra Investments Ltd CP (MD 21/11/2023)	8.98 6.61
Kotak Mahindra Investments Ltd CP (MD 21/11/2023) Union Bank Of India CD (MD 05/03/2024)	8.98 6.61 6.29
Kotak Mahindra Investments Ltd CP (MD 21/11/2023) Union Bank Of India CD (MD 05/03/2024) Federal Bank Ltd CD (MD 13/11/2023)	8.98 6.61
Kotak Mahindra Investments Ltd CP (MD 21/11/2023) Union Bank Of India CD (MD 05/03/2024) Federal Bank Ltd CD (MD 13/11/2023) Pilani Investment & Industries Corp Ltd CP (MD 21/12/2023)	8.98 6.61 6.29
Kotak Mahindra Investments Ltd CP (MD 21/11/2023) Union Bank Of India CD (MD 05/03/2024) Federal Bank Ltd CD (MD 13/11/2023) Pilani Investment & Industries Corp Ltd CP (MD 21/12/2023) 8.12% Ujjivan Small Finance Bank FD QTR Comp	8.98 6.61 6.29 4.60
Kotak Mahindra Investments Ltd CP (MD 21/11/2023) Union Bank Of India CD (MD 05/03/2024) Federal Bank Ltd CD (MD 13/11/2023) Pilani Investment & Industries Corp Ltd CP (MD 21/12/2023) 8.12% Ujivan Small Finance Bank FD QTR Comp (MD 27/10/2023)	8.98 6.61 6.29 4.60 4.37 1.90
Kotak Mahindra Investments Ltd CP (MD 21/11/2023) Union Bank Of India CD (MD 05/03/2024) Federal Bank Ltd CD (MD 13/11/2023) Pilani Investment & Industries Corp Ltd CP (MD 21/12/2023) 8.12% Ujjivan Small Finance Bank FD QTR Comp (MD 27/10/2023) HDFC Ltd CP (MD 25/07/2023)	8.98 6.61 6.29 4.60 4.37 1.90 1.32
Kotak Mahindra Investments Ltd CP (MD 21/11/2023) Union Bank Of India CD (MD 05/03/2024) Federal Bank Ltd CD (MD 13/11/2023) Pilani Investment & Industries Corp Ltd CP (MD 21/12/2023) 8.12% Ujivan Small Finance Bank FD QTR Comp (MD 27/10/2023)	8.98 6.61 6.29 4.60 4.37 1.90
Kotak Mahindra Investments Ltd CP (MD 21/11/2023) Union Bank Of India CD (MD 05/03/2024) Federal Bank Ltd CD (MD 13/11/2023) Pilani Investment & Industries Corp Ltd CP (MD 21/12/2023) 8.12% Ujjivan Small Finance Bank FD QTR Comp (MD 27/10/2023) HDFC Ltd CP (MD 25/07/2023) Trep-01 Jun 2023	8.98 6.61 6.29 4.60 4.37 1.90 1.32 1.24
Kotak Mahindra Investments Ltd CP (MD 21/11/2023) Union Bank Of India CD (MD 05/03/2024) Federal Bank Ltd CD (MD 13/11/2023) Pilani Investment & Industries Corp Ltd CP (MD 21/12/2023) 8.12% Ujjivan Small Finance Bank FD QTR Comp (MD 27/10/2023) HDFC Ltd CP (MD 25/07/2023) Trep-01 Jun 2023 Cash & Cash Equivalent	8.98 6.61 6.29 4.60 4.37 1.90 1.32 1.24
Kotak Mahindra Investments Ltd CP (MD 21/11/2023) Union Bank Of India CD (MD 05/03/2024) Federal Bank Ltd CD (MD 13/11/2023) Pilani Investment & Industries Corp Ltd CP (MD 21/12/2023) 8.12% Ujjivan Small Finance Bank FD QTR Comp (MD 27/10/2023) HDFC Ltd CP (MD 25/07/2023) Trep-01 Jun 2023 Cash & Cash Equivalent	8.98 6.61 6.29 4.60 4.37 1.90 1.32 1.24 1.77
Kotak Mahindra Investments Ltd CP (MD 21/11/2023) Union Bank Of India CD (MD 05/03/2024) Federal Bank Ltd CD (MD 13/11/2023) Pilani Investment & Industries Corp Ltd CP (MD 21/12/2023) 8.12% Ujivan Small Finance Bank FD QTR Comp (MD 27/10/2023) HDFC Ltd CP (MD 25/07/2023) Trep-01 Jun 2023 Cash & Cash Equivalent	8.98 6.61 6.29 4.60 4.37 1.90 1.32 1.24 1.77 27.36
Kotak Mahindra Investments Ltd CP (MD 21/11/2023) Union Bank Of India CD (MD 05/03/2024) Federal Bank Ltd CD (MD 13/11/2023) Pilani Investment & Industries Corp Ltd CP (MD 21/12/2023) 8.12% Ujjivan Small Finance Bank FD QTR Comp (MD 27/10/2023) HDFC Ltd CP (MD 25/07/2023) Trep-01 Jun 2023 Cash & Cash Equivalent	8.98 6.61 6.29 4.60 4.37 1.90 1.32 1.24 1.77 27.36 18.39 18.39
Kotak Mahindra Investments Ltd CP (MD 21/11/2023) Union Bank Of India CD (MD 05/03/2024) Federal Bank Ltd CD (MD 13/11/2023) Pilani Investment & Industries Corp Ltd CP (MD 21/12/2023) 8.12% Ujjivan Small Finance Bank FD QTR Comp (MD 27/10/2023) HDFC Ltd CP (MD 25/07/2023) Trep-01 Jun 2023 Cash & Cash Equivalent Sovernment Securities 7.38% G0I 2027 (MD 20/06/2027) 5.63% G0I 2026 (MD 12/04/2026) 8.20% 0il Mkt Co GOI Bond 2024 (MD 15/09/2024)	8.98 6.61 6.29 4.60 4.37 1.90 1.32 1.24 1.77 27.36 18.39 7.97
Kotak Mahindra Investments Ltd CP (MD 21/11/2023) Union Bank Of India CD (MD 05/03/2024) Federal Bank Ltd CD (MD 13/11/2023) Pilari Investment & Industries Corp Ltd CP (MD 21/12/2023) 8.12% Ujjivan Small Finance Bank FD QTR Comp (MD 27/10/2023) HDFC Ltd CP (MD 25/07/2023) Trep-01 Jun 2023 Cash & Cash Equivalent Government Securities 7.38% G0I 2027 (MD 20/06/2027) 5.63% G0I 2026 (MD 12/04/2026)	8.98 6.61 6.29 4.60 4.37 1.90 1.32 1.24 1.77 27.36 18.39 7.97 1.00

7.70% AXIS FINANCE LIMITED (MD 08/09/27)	8.30
8.30% Kotak Infrastructure Debt Fund Ltd NCD	7.22
(MD 19.05.28)	
7.7201% LIC Housing Finance Ltd NCD (MD 12/02/2026)	6.62
6.43% Godrej Industries Ltd. NCD MD (26/04/24)	5.20
(Step Up)	0.20
6.59% Rashtriya Chem. & Fertilizers Ltd. NCD	5.15
(MD 31/01/2025)	
8.50% Cholamandalam Invt And Fin Co Ltd NCD	5.03
(MD 27/03/2026)	
7.92% ABFL NCD (MD 27/12/2027)	4.86
5.70% Kotak Mahindra Prime Ltd NCD (MD 19/07/2024)	3.88
7.77% HDFC Ltd. NCD Aa-008 MD (28/06/2027)	3.66
7.90% Mahindra And Mahindra Fin Serv Ltd NCD	3.34
(MD 30/08/2027)	J.J4
5.70% Bajaj Housing Finance Ltd NCD (MD 10/06/2024)	3.24
7.95% Mindspace-Reit NCD MD (27/07/2027)	2.87
8.02% BPCL Ltd NCD (MD 11/03/2024)	1.82
8.85% Axis Bank NCD (MD 05/12/2024)	1.68
8.50% NHPC Ltd NCD SR-T STRRP E (MD 14/07/2023)	1.65
8.25% Indian Railway Fin Corp NCD (MD 28/02/2024)	1.49
8.08% Can Fin Homes Ltd. NCD MD (23/03/2026)	0.83
MMI, Deposits, CBLO & Others	5.81
Trep-01 Jun 2023	2.65
Cash & Cash Equivalent	3.16
Income Advantage Fund	

Government Securities	42.49
7.54% GOI 2036 (MD 23/05/2036)	13.99
7.36% GOI 2052 (MD 12/09/2052)	10.68
6.99% GOI 2051 (MD 15/12/2051)	8.02
7.38% GOI 2027 (MD 20/06/2027)	7.35

7.40% GOI 2062 (MD 19/09/2062)	1.90
8.18% State Developement Loan-Tamilnadu 2028 (MD	0.26
19/12/2028)	0.20
8.19% Karnataka SDL (23/01/2029)	0.18
7.63% GOI 2059 (MD 17/06/2059)	0.12
Corporate Debt	38.77
7.39% SBI Cards & Payment Ltd NCD (MD 15/09/2025)	4.41
7.80% Can Fin Homes Ltd. NCD MD (24/11/2025) 7.80% HDFC Ltd. NCD AA-010 MD (06/09/2032)	4.30
	3.15
5.72% Axis Finance Limited (MD 21/06/24)	3.01
5.40% Kotak Mahindra Prime Ltd NCD (MD 20/09/2024)	2.99
6.35% HDB Financial Services Ltd NCD (MD 11/09/2026)	2.97
7.95% Mindspace-Reit NCD MD (27/07/2027) 8.83% ONGC Petro Additions Limited NCD	2.07
	1.88
(MD 10/03/2025) 7.60% Grasim Industries Ltd. NCD (MD 04/06/2024)	1.84
9.25% Reliance Jio Infocomm Limited NCD	1.04
(MD 16/06/2024)	1.50
9.05% Reliance Industries Ltd NCD (MD 17/10/2028)	1.36
7.38% Cholamandalam Invt And Fin Co Ltd NCD	
(MD 31/07/2024)	1.22
7.58% Godrej Industries Ltd. NCD MD (28/09/28) (Step	1.21
Up)	1.21
10.90% AU Small Finance Bank Limited NCD (MD	1.03
30/05/2025)	
8.00% HDFC Ltd. NCD Aa-009 MD (27/07/2032)	1.02
7.85% LIC Housing Finance Ltd NCD (MD 18/08/2032)	1.01
8.44% HDFC Ltd. NCD MD (01/06/2026)Put 01/12/2017	0.63
SR P - 15	
8.55% LIC Housing Finance Ltd. NCD (MD 14/08/2025)	0.63
7.05% Power Finance Corpn. Ltd. NCD (MD 09/08/2030)	0.60
Sr-205 A 6.48% Sundaram Finance Ltd. NCD (MD 15/05/2026)	0.60
6.52% India Grid Trust NCD (MD 07/04/2025)	0.80
9.37% Power Finance Corporation Ltd NCD	0.34
(MD 19/08/2024)	0.25
8.85% Axis Bank NCD (MD 05/12/2024)	0.25
8.05% NTPC Ltd NCD (MD 05/05/2026)-Series 60	0.25
8.55% HDFC Ltd NCD (MD 27/03/2029)	0.13
8.25%Rural Electrification Co.Ltd GOI Serviced	
(MD 26/03/2030	0.13
MMI, Deposits, CBLO & Others	18.74
Trep-01 Jun 2023	15.99
Cash & Cash Equivalent	2.75

Income Advantage Guaranteed

Government Securities	39.71
7.36% GOI 2052 (MD 12/09/2052)	25.44
7.54% GOI 2036 (MD 23/05/2036)	7.08
7.57% GOI (MD 17/06/2033)	3.22
8.18% State Developement Loan-Tamilnadu 2028 (MD 19/12/2028)	2.58
8.30% GOI 2040 (MD 02/07/2040)	1.39
Corporate Debt	50.19
6.59% Rashtriya Chem. & Fertilizers Ltd. NCD	
(MD 31/01/2025)	8.62
8.51% NABARD NCD (MD 19/12/2033) Series Ltif 3C	6.71
10.90% AU Small Finance Bank Limited NCD	6.53
(MD 30/05/2025)	6.53
8.14% Nuclear Power Corpn Of India Ltd	5.07
(MD 25/03/2026) SR-X	5.07
6.67% HDFC Life Insurance Co Ltd Call(29/07/25)	4.77
MD(29/07/30)	
7.68% Power Finance Corporation Ltd (MD 15/07/2030) Sr 201	3.53
8.50% NHPC Ltd NCD SR-T STRRP L (MD 14/07/2030)	3.29
9.25% Power Grid Corporation Ltd NCD (MD 09/03/2027)	2.62
8.14% Nuclear Power Corpn Of India Ltd (MD 25/03/2027) SR-XX	1.91
8.70% Power Finance Corporation Ltd. NCD	1.90
(MD 14/05/2025)	1.90
5.27% NABARD NCD Sr 22B (MD 23/07/2024)	1.45
8.49% L&T Infra Debt Fund Ltd NCD (MD 28/01/2025)	1.26
7.34% Power Finance Corpn. Ltd. NCD (MD 29/09/2035)	1.24
8.30% Rural Electrification CrpltdNCD GOI S-VIII MD 25/03/202	0.65
7.93% Power Grid Corporation NCD (MD 20/05/2028) [L]	0.63
MMI, Deposits, CBLO & Others	10.10
Trep-01 Jun 2023	7.82
Cash & Cash Equivalent	2.28
76	

Figures in percentage (%)

Protector Fund	
Government Securities	49.30
7.26% GOI 2032 (MD 22/08/2032)	13.22
7.36% GOI 2052 (MD 12/09/2052) 7.54% GOI 2036 (MD 23/05/2036)	10.68 6.75
7.38% GOI 2027 (MD 20/06/2027)	5.29
7.88% GOI 2030 (MD 19/03/2030)	5.11
6.99% GOI 2051 (MD 15/12/2051)	3.20
6.54% GOI 2032 (MD 17/01/2032) 7.63% GOI 2059 (MD 17/06/2059)	1.38
8.32% GOI (MD 02/08/2032)	0.60
Corporate Debt	37.00
7.49% NHAI NCD MD (01/08/2029)	8.18
5.65% Bajaj Finance Limited NCD (MD 10/05/2024)	7.37
6.48% Sundaram Finance Ltd. NCD (MD 15/05/2026) 8.05% HDFC NCD (MD 22/10/2029)-W003 SR	6.35 3.36
5.70% Kotak Mahindra Prime Ltd NCD (MD 19/07/2024)	3.04
8.00% HDFC Ltd. NCD AA-009 MD (27/07/2032)	2.37
9.25% Power Grid Corporation Ltd NCD (MD 09/03/2027)	1.72
8.45% HDFC Ltd. NCD MD (18/05/2026) (Series P - 012) 7.58% Godrej Industries Ltd. NCD MD (28/09/28)	1.67
(Step Up)	0.96
7.20% Power Finance Corpn. Ltd. NCD (MD 10/08/2035)	0.80
8.70% Power Finance Corporation Ltd. NCD (MD 14/05/2025)	0.33
(MD 14/05/2025) 7.60% Grasim Industries Ltd. NCD (MD 04/06/2024)	0.33
8.40% Power Grid Corporation NCD (MD 27/05/2030) [L]	0.27
8.95% Power Finance Corpn.Ltd.NCD 64.III (A&B) (MD 30/03/2025)	0.23
Equity	9.73
Reliance Industries Limited HDFC Bank Limited	0.96
ICICI Bank Limited	0.72
Housing Development Finance Corporation	0.54
Infosys Limited ITC Limited	0.49
Tata Consultancy Services Limited	0.30
Hindustan Unilever Limited	0.29
Axis Bank Limited Larsen And Toubro Limited	0.29
Kotak Mahindra Bank Limited	0.25
Bharti Airtel Limited	0.24
State Bank Of India Bajaj Finance Limited	0.23
Sun Pharmaceuticals Industries Limited	0.16
Ultratech Cement Limited	0.16
Maruti Suzuki India Limited Mahindra And Mahindra Limited	0.15
Tata Motors Limited	0.13
Asian Paints Limited	0.13
HCL Technologies Limited Tata Steel Limited	0.11
SBI Life Insurance Company Limited	0.11
Cipla Limited FV 2	0.11
Titan Company Limited	0.10
Uniparts India Limited Tech Mahindra Limited	0.10
NTPC Limited	0.09
Bajaj Finserv Limited PI Industries Limited	0.08
Jubilant Foodworks Limited	0.08
Power Grid Corporation Of India Limited	0.07
SRF Limited	0.07
Hindalco Industries Limited Trent Ltd	0.07
Equitas Small Finance Bank Ltd	0.06
IndusInd Bank Limited	0.06
Bajaj Auto Limited Can Fin Homes Ltd	0.06
UPL Limited	0.06
Sula Vineyards Limited	0.05
ICICI Prudential Life Insurance Company Limited Wipro Limited	0.05
GAIL (India) Limited	0.05
Apollo Hospitals Enterprise Limited	0.05
ACC Limited Nestle India Limited	0.05
Oil And Natural Gas Corporation Limited	0.05
Bharat Electronics Limited Dr Reddy Laboratories	0.05

7.36% GOI 2052 (MD 12/09/2052)	13.23
Government Securities	40.46
Builder Fund	
Cash & Cash Equivalent	2.14
Trep-01 Jun 2023	1.84
MMI, Deposits, CBLO & Others	3.98
Bank Of Baroda	0.01
Zee Entertainment Enterprises Limited	0.01
Siemens Limited	0.02
Marico Limited	0.02
Dabur India Limited	0.02
Ashok Leyland Limited Fv 1	0.02
Divis Laboratories Limited	0.02
Bharat Forge Limited FV 2	0.02
Tata Consumer Products Ltd	0.02
ICICI Lombard General Insurance Company Limited	0.02
Havells India Limited	0.03
Limited	0.03
Cholamandalam Investment And Finance Company	0.00
SBI Cards And Payments Services Limited	0.03
Adani Ports And Special Economic Zone Limited	0.03
HDFC Standard Life Insurance Company Limited	0.03
Interglobe Aviation Limited	0.04
LTI Mindtree Limited	0.04
Eicher Motors Limited Bharat Petroleum Corporation Limited	0.04
Info Edge (India) Ltd	0.04
Tata Power Company Limited	0.04
DLF Limited	0.04
Ambuja Cements Limited	0.04
Britannia Industries Limited	0.04
Indian Oil Corporation Limited	0.04

7.36% GOI 2052 (MD 12/09/2052)	13.23
7.54% GOI 2036 (MD 23/05/2036)	8.92
7.26% GOI 2032 (MD 22/08/2032)	7.94
6.54% GOI 2032 (MD 17/01/2032)	4.16
7.88% GOI 2030 (MD 19/03/2030)	4.09
8.30% GOI 2040 (MD 02/07/2040)	1.52
7.38% GOI 2027 (MD 20/06/2027)	0.60
Corporate Debt	36.59
5.70% Kotak Mahindra Prime Ltd NCD (MD 19/07/2024)	7.68
7.10% NABARD GOI Fully Serviced NCD (MD 08/02/2030)	5.82
6.00% HDFC Ltd. NCD Z-001 MD (29/05/2026)	5.65
9.25% Power Grid Corporation Ltd NCD (MD 09/03/2027)	3.31
8.12% Export Import Bank Of India NCD (MD 25/04/2031)	2.04
SR-T02	
8.85% Axis Bank NCD (MD 05/12/2024)	1.99
8.29% Mtnl NCD (MD 28/11/2024) Series Iv-D 2014	1.98
8.45% HDFC Ltd. NCD MD (18/05/2026) (Series P - 012)	1.60
5.08% HDB Financial Services Ltd NCD (MD 28/11/2023)Sr-160	1.55
9.39% Power Finance Corporation Ltd NCD	
(MD 27/08/2029)	1.07
7.79% REC Limited NCD 2030 (MD 21/05/2030)	0.96
8.02% BPCL Ltd NCD (MD 11/03/2024)	0.78
9.45% Power Finance Corpn NCD (01/09/2026) Series	0.74
77 B	0.74
9.39% Power Finance Corporation Ltd NCD	0.60
(MD 27/08/2024)	0.42
9.05% Reliance Industries Ltd NCD (MD 17/10/2028)	0.42
8.49% L&T Infra Debt Fund Ltd NCD (MD 28/01/2025)	0.40
Equity	19.92
Reliance Industries Limited	1.99
HDFC Bank Limited	1.62
ICICI Bank Limited	1.54
Infosys Limited	1.05
Housing Development Finance Corporation	1.01
ITC Limited	0.82
Tata Consultancy Services Limited	0.72
Hindustan Unilever Limited	0.57
Kotak Mahindra Bank Limited	0.57
Axis Bank Limited	0.57
State Bank Of India	0.54
Larsen And Toubro Limited	0.53
Bharti Airtel Limited	0.53
Bajaj Finance Limited	0.39
HCL Technologies Limited	0.28
Maruti Suzuki India Limited	0.28
Asian Painte Limited	0.20

Ultratech Cement Limited	0.27
Sun Pharmaceuticals Industries Limited	0.26
Titan Company Limited	0.25
Mahindra And Mahindra Limited	0.24
Tata Motors Limited	0.22
Tech Mahindra Limited	0.21
Tata Steel Limited	0.21
Power Grid Corporation Of India Limited	0.21
· · · · · · · · · · · · · · · · · · ·	
Archean Chemicals Limited	0.17
Bajaj Finserv Limited	0.17
IndusInd Bank Limited	0.17
NTPC Limited	0.16
Nestle India Limited	0.16
SBI Life Insurance Company Limited	0.16
Hindalco Industries Limited	0.14
Cipla Limited FV 2	0.14
Tata Consumer Products Ltd	0.14
Eicher Motors Limited	0.13
Dr Reddy Laboratories	0.13
Trent Ltd	0.12
Britannia Industries Limited	0.12
Bharat Electronics Limited	0.12
Ambuja Cements Limited	0.12
Sula Vineyards Limited	0.11
Bharat Petroleum Corporation Limited	0.11
Cholamandalam Investment And Finance Company Ltd	0.10
Wipro Limited	0.10
GAIL (India) Limited	0.10
Adani Ports And Special Economic Zone Limited	0.10
Divis Laboratories Limited	
	0.10
Glaxosmithkline Pharmaceuticals Limited	0.09
Oil And Natural Gas Corporation Limited	0.09
Syrma SGS Technology Limited	0.09
SRF Limited	0.08
Uniparts India Limited	0.08
Tata Power Company Limited	0.08
Indian Oil Corporation Limited	0.08
DLF Limited	0.08
Marico Limited	0.08
UPL Limited	0.08
Bajaj Auto Limited	0.07
Info Edge (India) Ltd	0.07
the second se	0.07
LTI Mindtree Limited	0.07
Interglobe Aviation Limited	0.07
Interglobe Aviation Limited	0.07
Interglobe Aviation Limited Dabur India Limited	0.07 0.06
Interglobe Aviation Limited Dabur India Limited Siemens Limited HDFC Standard Life Insurance Company Limited	0.07 0.06 0.06
Interglobe Aviation Limited Dabur India Limited Siemens Limited HDFC Standard Life Insurance Company Limited Hindustan Aeronautics Ltd	0.07 0.06 0.06 0.06 0.06
Interglobe Aviation Limited Dabur India Limited Siemens Limited HDFC Standard Life Insurance Company Limited Hindustan Aeronautics Ltd SBI Cards And Payments Services Limited	0.07 0.06 0.06 0.06 0.06 0.06
Interglobe Aviation Limited Dabur India Limited Siemens Limited HDFC Standard Life Insurance Company Limited Hindustan Aeronautics Ltd SBI Cards And Payments Services Limited Bharat Forge Limited FV 2	0.07 0.06 0.06 0.06 0.06 0.06 0.06
Interglobe Aviation Limited Dabur India Limited Siemens Limited HDFC Standard Life Insurance Company Limited Hindustan Aeronautics Ltd SBI Cards And Payments Services Limited Bharat Forge Limited FV 2 PI Industries Limited	0.07 0.06 0.06 0.06 0.06 0.06 0.06 0.06
Interglobe Aviation Limited Dabur India Limited Siemens Limited HDFC Standard Life Insurance Company Limited Hindustan Aeronautics Ltd SBI Cards And Payments Services Limited Bharat Forge Limited FV 2 PI Industries Limited Havells India Limited	0.07 0.06 0.06 0.06 0.06 0.06 0.06 0.05 0.05
Interglobe Aviation Limited Dabur India Limited Siemens Limited HDFC Standard Life Insurance Company Limited Hindustan Aeronautics Ltd SBI Cards And Payments Services Limited Bharat Forge Limited FV 2 PI Industries Limited Havells India Limited Bank Of Baroda	0.07 0.06 0.06 0.06 0.06 0.06 0.06 0.05 0.05
Interglobe Aviation Limited Dabur India Limited Siemens Limited HDFC Standard Life Insurance Company Limited Hindustan Aeronautics Ltd SBI Cards And Payments Services Limited Bharat Forge Limited FV 2 PI Industries Limited Havells India Limited Bank Of Baroda ACC Limited	0.07 0.06 0.06 0.06 0.06 0.06 0.06 0.05 0.05
Interglobe Aviation Limited Dabur India Limited Siemens Limited HDFC Standard Life Insurance Company Limited Hindustan Aeronautics Ltd SBI Cards And Payments Services Limited Bharat Forge Limited FV 2 PI Industries Limited Havells India Limited Bank Of Baroda ACC Limited Ashok Leyland Limited Fv 1	0.07 0.06 0.06 0.06 0.06 0.06 0.05 0.05 0.05
Interglobe Aviation Limited Dabur India Limited Siemens Limited HDFC Standard Life Insurance Company Limited Hindustan Aeronautics Ltd SBI Cards And Payments Services Limited Bharat Forge Limited FV 2 PI Industries Limited Havells India Limited Bank Of Baroda ACC Limited	0.07 0.06 0.06 0.06 0.06 0.06 0.06 0.05 0.05
Interglobe Aviation Limited Dabur India Limited Siemens Limited HDFC Standard Life Insurance Company Limited Hindustan Aeronautics Ltd SBI Cards And Payments Services Limited Bharat Forge Limited FV 2 PI Industries Limited FV 2 PI Industries Limited Havells India Limited Bank Of Baroda ACC Limited Ashok Leyland Limited Fv 1 Apollo Hospitals Enterprise Limited ICICI Lombard General Insurance Company Limited	0.07 0.06 0.06 0.06 0.06 0.06 0.05 0.05 0.05
Interglobe Aviation Limited Dabur India Limited Siemens Limited HDFC Standard Life Insurance Company Limited Hindustan Aeronautics Ltd SBI Cards And Payments Services Limited Bharat Forge Limited FV 2 PI Industries Limited Havells India Limited Bank Of Baroda ACC Limited Ashok Leyland Limited Fv 1 Apollo Hospitals Enterprise Limited	0.07 0.06 0.06 0.06 0.06 0.06 0.05 0.05 0.05
Interglobe Aviation Limited Dabur India Limited Siemens Limited HDFC Standard Life Insurance Company Limited Hindustan Aeronautics Ltd SBI Cards And Payments Services Limited Bharat Forge Limited FV 2 PI Industries Limited FV 2 PI Industries Limited Havells India Limited Bank Of Baroda ACC Limited Ashok Leyland Limited Fv 1 Apollo Hospitals Enterprise Limited ICICI Lombard General Insurance Company Limited	0.07 0.06 0.06 0.06 0.06 0.06 0.05 0.05 0.05
Interglobe Aviation Limited Dabur India Limited Siemens Limited HDFC Standard Life Insurance Company Limited Hindustan Aeronautics Ltd SBI Cards And Payments Services Limited Bharat Forge Limited FV 2 PI Industries Limited Havells India Limited Bank Of Baroda ACC Limited Ashok Leyland Limited Fv 1 Apollo Hospitals Enterprise Limited ICICI Lombard General Insurance Company Limited Page Industries Limited	0.07 0.06 0.06 0.06 0.06 0.06 0.05 0.05 0.05
Interglobe Aviation Limited Dabur India Limited Siemens Limited HDFC Standard Life Insurance Company Limited Hindustan Aeronautics Ltd SBI Cards And Payments Services Limited Bharat Forge Limited FV 2 PI Industries Limited FV 2 PI Industries Limited Havells India Limited FV 1 Ashok Leyland Limited Fv 1 Ashok Leyland Limited Fv 1 Apollo Hospitals Enterprise Limited ICICI Lombard General Insurance Company Limited Page Industries Limited Crompton Greaves Consumer Electricals Limited Zee Entertainment Enterprises Limited	0.07 0.06 0.06 0.06 0.06 0.05 0.05 0.05 0.05
Interglobe Aviation Limited Dabur India Limited Siemens Limited HDFC Standard Life Insurance Company Limited Hindustan Aeronautics Ltd SBI Cards And Payments Services Limited Bharat Forge Limited FV 2 PI Industries Limited Havells India Limited Bank Of Baroda ACC Limited Ashok Leyland Limited Fv 1 Apollo Hospitals Enterprise Limited ICICI Lombard General Insurance Company Limited Page Industries Limited Crompton Greaves Consumer Electricals Limited	0.07 0.06 0.06 0.06 0.06 0.06 0.05 0.05 0.05
Interglobe Aviation Limited Dabur India Limited Siemens Limited HDFC Standard Life Insurance Company Limited Hindustan Aeronautics Ltd SBI Cards And Payments Services Limited Bharat Forge Limited FV 2 PI Industries Limited FV 2 PI Industries Limited Havells India Limited FV 1 Ashok Leyland Limited Fv 1 Ashok Leyland Limited Fv 1 Apollo Hospitals Enterprise Limited ICICI Lombard General Insurance Company Limited Page Industries Limited Crompton Greaves Consumer Electricals Limited Zee Entertainment Enterprises Limited	0.07 0.06 0.06 0.06 0.06 0.05 0.05 0.05 0.05
Interglobe Aviation Limited Dabur India Limited Siemens Limited HDFC Standard Life Insurance Company Limited Hindustan Aeronautics Ltd SBI Cards And Payments Services Limited Bharat Forge Limited FV 2 PI Industries Limited FV 2 PI Industries Limited Havells India Limited FV 1 Ashok Leyland Limited Fv 1 Ashok Leyland Limited Fv 1 Apollo Hospitals Enterprise Limited ICICI Lombard General Insurance Company Limited Page Industries Limited Crompton Greaves Consumer Electricals Limited Zee Entertainment Enterprises Limited MMI, Deposits, CBLO & Others	0.07 0.06 0.06 0.06 0.06 0.05 0.05 0.05 0.05
Interglobe Aviation Limited Dabur India Limited Siemens Limited HDFC Standard Life Insurance Company Limited Hindustan Aeronautics Ltd SBI Cards And Payments Services Limited Bharat Forge Limited FV 2 PI Industries Limited FV 2 PI Industries Limited Havells India Limited FV 1 Ashok Leyland Limited Fv 1 Ashok Leyland Limited Fv 1 Apollo Hospitals Enterprise Limited ICICI Lombard General Insurance Company Limited Page Industries Limited Crompton Greaves Consumer Electricals Limited Zee Entertainment Enterprises Limited MMI, Deposits, CBLO & Others Trep-01 Jun 2023 Cash & Cash Equivalent	0.07 0.06 0.06 0.06 0.06 0.05 0.04 0.03 0.14 0
Interglobe Aviation Limited Dabur India Limited Siemens Limited HDFC Standard Life Insurance Company Limited Hindustan Aeronautics Ltd SBI Cards And Payments Services Limited Bharat Forge Limited FV 2 PI Industries Limited Havells India Limited Bank Of Baroda ACC Limited Ashok Leyland Limited FV 1 Apollo Hospitals Enterprise Limited ICICI Lombard General Insurance Company Limited Page Industries Limited Crompton Greaves Consumer Electricals Limited Zee Entertainment Enterprises Limited MMI, Deposits, CBLO & Others Trep-01 Jun 2023	0.07 0.06 0.06 0.06 0.06 0.05 0.04 0.03 0.14 0
Interglobe Aviation Limited Dabur India Limited Siemens Limited HDFC Standard Life Insurance Company Limited Hindustan Aeronautics Ltd SBI Cards And Payments Services Limited Bharat Forge Limited FV 2 PI Industries Limited Havells India Limited Bank Of Baroda ACC Limited Ashok Leyland Limited FV 1 Apollo Hospitals Enterprise Limited ICICI Lombard General Insurance Company Limited Page Industries Limited Crompton Greaves Consumer Electricals Limited Zee Entertainment Enterprises Limited Interprises Limited Compton Greaves Consumer Electricals Limited Zee Entertainment Enterprises Limited Interprises Limited Enterprises Limited Balancer Fund	0.07 0.06 0.06 0.06 0.06 0.05 0.04 0.142 1.42 1.60
Interglobe Aviation Limited Dabur India Limited Siemens Limited HDFC Standard Life Insurance Company Limited Hindustan Aeronautics Ltd SBI Cards And Payments Services Limited Bharat Forge Limited FV 2 PI Industries Limited FV 2 PI Industries Limited Havells India Limited FV 1 Ashok Leyland Limited Fv 1 Ashok Leyland Limited Fv 1 Apollo Hospitals Enterprise Limited ICICI Lombard General Insurance Company Limited Page Industries Limited Crompton Greaves Consumer Electricals Limited Zee Entertainment Enterprises Limited MMI, Deposits, CBLO & Others Trep-01 Jun 2023 Cash & Cash Equivalent	0.07 0.06 0.06 0.06 0.06 0.05 0.04 0.03 0.14 0
Interglobe Aviation Limited Dabur India Limited Siemens Limited HDFC Standard Life Insurance Company Limited Hindustan Aeronautics Ltd SBI Cards And Payments Services Limited Bharat Forge Limited FV 2 PI Industries Limited Havells India Limited Bank Of Baroda ACC Limited Ashok Leyland Limited FV 1 Apollo Hospitals Enterprise Limited ICICI Lombard General Insurance Company Limited Page Industries Limited Crompton Greaves Consumer Electricals Limited Zee Entertainment Enterprises Limited Interprises Limited Compton Greaves Consumer Electricals Limited Zee Entertainment Enterprises Limited Interprises Limited Enterprises Limited Balancer Fund	0.07 0.06 0.06 0.06 0.06 0.05 0.04 0.142 1.42 1.60
Interglobe Aviation Limited Dabur India Limited Siemens Limited HDFC Standard Life Insurance Company Limited Hindustan Aeronautics Ltd SBI Cards And Payments Services Limited Bharat Forge Limited FV 2 PI Industries Limited Havells India Limited Bank Of Baroda ACC Limited Ashok Leyland Limited Fv 1 Apollo Hospitals Enterprise Limited ICICI Lombard General Insurance Company Limited Page Industries Limited Crompton Greaves Consumer Electricals Limited Zee Entertainment Enterprises Limited Zee Entertainment Enterprises Limited Trep-01 Jun 2023 Cash & Cash Equivalent Balancer Fund Government Securities	0.07 0.06 0.06 0.06 0.06 0.05 0.5 0.
Interglobe Aviation Limited Dabur India Limited Siemens Limited HDFC Standard Life Insurance Company Limited Hindustan Aeronautics Ltd SBI Cards And Payments Services Limited Bharat Forge Limited FV 2 PI Industries Limited Havells India Limited Bank Of Baroda ACC Limited Ashok Leyland Limited Fv 1 Apollo Hospitals Enterprise Limited ICICI Lombard General Insurance Company Limited Page Industries Limited Crompton Greaves Consumer Electricals Limited Zee Entertainment Enterprises Limited ITEP-01 Jun 2023 Cash & Cash Equivalent Balancer Fund Government Securities 7.38% G0I 2027 (MD 20/06/2027)	0.07 0.06 0.06 0.06 0.06 0.05 0.05 0.05 0.05
Interglobe Aviation Limited Dabur India Limited Siemens Limited HDFC Standard Life Insurance Company Limited Hindustan Aeronautics Ltd SBI Cards And Payments Services Limited Bharat Forge Limited FV 2 PI Industries Limited FV 2 PI Industries Limited FV 2 Avells India Limited FV 1 Ashok Leyland Limited FV 1 Ashok Leyland Limited FV 1 Apollo Hospitals Enterprise Limited ICICI Lombard General Insurance Company Limited Page Industries Limited Crompton Greaves Consumer Electricals Limited Zee Entertainment Enterprises Limited MMI, Deposits, CBLO & Others Trep-01 Jun 2023 Cash & Cash Equivalent Balancer Fund Government Securities 7.38% G0I 2027 (MD 20/06/2027) 7.54% G0I 2036 (MD 23/05/2036) 7.26% G0I 2032 (MD 23/05/2032)	0.07 0.06 0.06 0.06 0.05 0.25
Interglobe Aviation Limited Dabur India Limited Siemens Limited HDFC Standard Life Insurance Company Limited Hindustan Aeronautics Ltd SBI Cards And Payments Services Limited Bharat Forge Limited FV 2 PI Industries Limited FV 2 PI Industries Limited FV 2 Avells India Limited FV 1 Ashok Leyland Limited Fv 1 Ashok Leyland Limited Fv 1 Apollo Hospitals Enterprise Limited ICICI Lombard General Insurance Company Limited Page Industries Limited Crompton Greaves Consumer Electricals Limited Zee Entertainment Enterprises Limited Tep-01 Jun 2023 Cash & Cash Equivalent Balancer Fund Government Securities 7.38% G0I 2032 (MD 23/05/2036) 7.54% G0I 2032 (MD 22/08/2032) 7.36% G0I 2052 (MD 12/09/2052)	0.07 0.06 0.06 0.06 0.06 0.05 0.04 0.03 0.02 0.05 0.05 0.05 0.05 0.05 0.05 0.05 0.05 0.04 0.02
Interglobe Aviation Limited Dabur India Limited Siemens Limited HDFC Standard Life Insurance Company Limited Hindustan Aeronautics Ltd SBI Cards And Payments Services Limited Bharat Forge Limited FV 2 PI Industries Limited Havells India Limited FV 1 Apollo Hospitals Enterprise Limited ICICI Lombard General Insurance Company Limited Page Industries Limited Crompton Greaves Consumer Electricals Limited Zee Entertainment Enterprises Limited MMI, Deposits, CBLO & Others Trep-01 Jun 2023 Cash & Cash Equivalent Balancer Fund Government Securities 7.38% GOI 2027 (MD 20/06/2027) 7.54% GOI 2032 (MD 22/08/2032) 7.36% GOI 2032 (MD 12/09/2052) 6.54% GOI 2032 (MD 17/01/2032)	0.07 0.06 0.06 0.06 0.05
Interglobe Aviation Limited Dabur India Limited Siemens Limited HDFC Standard Life Insurance Company Limited Hindustan Aeronautics Ltd SBI Cards And Payments Services Limited Bharat Forge Limited FV 2 PI Industries Limited FV 2 PI Industries Limited FV 2 PI Industries Limited FV 2 Ashok Leyland Limited Fv 1 Ashok Leyland Limited Fv 1 Apollo Hospitals Enterprise Limited ICICI Lombard General Insurance Company Limited Page Industries Limited Crompton Greaves Consumer Electricals Limited Zee Entertainment Enterprises Limited MMI, Deposits, CBLO & Others Trep-01 Jun 2023 Cash & Cash Equivalent Balancer Fund Government Securities 7.38% GOI 2027 (MD 20/06/2027) 7.54% GOI 2036 (MD 23/05/2036) 7.26% GOI 2032 (MD 22/08/2032) 7.36% GOI 2032 (MD 17/01/2032) 8.28% GOI (MD 15/02/2032)	0.07 0.06 0.06 0.06 0.05 0.04 0.03 0.05 0.05 0.05 0.05 0.04 0.03 0.02 0.25
Interglobe Aviation Limited Dabur India Limited Siemens Limited HDFC Standard Life Insurance Company Limited Hindustan Aeronautics Ltd SBI Cards And Payments Services Limited Bharat Forge Limited FV 2 PI Industries Limited Havells India Limited FV 1 Apollo Hospitals Enterprise Limited ICICI Lombard General Insurance Company Limited Page Industries Limited Crompton Greaves Consumer Electricals Limited Zee Entertainment Enterprises Limited MMI, Deposits, CBLO & Others Trep-01 Jun 2023 Cash & Cash Equivalent Balancer Fund Government Securities 7.38% GOI 2027 (MD 20/06/2027) 7.54% GOI 2032 (MD 22/08/2032) 7.36% GOI 2032 (MD 12/09/2052) 6.54% GOI 2032 (MD 17/01/2032)	0.07 0.06 0.06 0.06 0.05
Interglobe Aviation Limited Dabur India Limited Siemens Limited HDFC Standard Life Insurance Company Limited Hindustan Aeronautics Ltd SBI Cards And Payments Services Limited Bharat Forge Limited FV 2 PI Industries Limited FV 2 PI Industries Limited FV 2 PI Industries Limited FV 2 Ashok Leyland Limited Fv 1 Ashok Leyland Limited Fv 1 Apollo Hospitals Enterprise Limited ICICI Lombard General Insurance Company Limited Page Industries Limited Crompton Greaves Consumer Electricals Limited Zee Entertainment Enterprises Limited MMI, Deposits, CBLO & Others Trep-01 Jun 2023 Cash & Cash Equivalent Balancer Fund Government Securities 7.38% GOI 2027 (MD 20/06/2027) 7.54% GOI 2036 (MD 23/05/2036) 7.26% GOI 2032 (MD 22/08/2032) 7.36% GOI 2032 (MD 17/01/2032) 8.28% GOI (MD 15/02/2032)	0.07 0.06 0.06 0.06 0.05 0.04 0.03 0.05 0.05 0.05 0.05 0.04 0.03 0.02 0.25
Interglobe Aviation Limited Dabur India Limited Siemens Limited HIDEC Standard Life Insurance Company Limited Hindustan Aeronautics Ltd SBI Cards And Payments Services Limited Bharat Forge Limited FV 2 PI Industries Limited FV 2 PI Industries Limited FV 2 Avells India Limited FV 1 Ashok Leyland Limited Fv 1 Ashok Leyland Limited Fv 1 Apollo Hospitals Enterprise Limited ICICI Lombard General Insurance Company Limited Page Industries Limited Crompton Greaves Consumer Electricals Limited Zee Entertainment Enterprises Limited Trep-01 Jun 2023 Cash & Cash Equivalent Balancer Fund Government Securities 7.38% G01 2032 (MD 23/05/2036) 7.54% G01 2032 (MD 22/08/2032) 7.36% G01 2032 (MD 12/09/2052) 6.54% G01 2032 (MD 12/09/2052) 8.28% G0I (MD 15/02/2032)	0.07 0.06 0.06 0.06 0.06 0.05 0.04 0.03 0.5 0.5 0.5 0.5 0.5 0.5 0.5 0.5
Interglobe Aviation Limited Dabur India Limited Siemens Limited HDFC Standard Life Insurance Company Limited Hindustan Aeronautics Ltd SBI Cards And Payments Services Limited Bharat Forge Limited FV 2 PI Industries Limited Havells India Limited Bank Of Baroda ACC Limited Ashok Leyland Limited Fv 1 Apollo Hospitals Enterprise Limited ICICI Lombard General Insurance Company Limited Page Industries Limited Crompton Greaves Consumer Electricals Limited Zee Entertainment Enterprises Limited MMI, Deposits, CBLO & Others Trep-01 Jun 2023 Cash & Cash Equivalent Balancer Fund Government Securities 7.38% GOI 2027 (MD 20/06/2027) 7.54% GOI 2032 (MD 12/09/2032) 7.26% GOI 2032 (MD 12/09/2032) 6.54% GOI 2032 (MD 17/01/2032) 8.28% GOI (MD 15/02/2032) 7.55% Sundaram Finance Ltd. NCD (MD 07/05/2024) 5.65% Bajaj Finance Limited NCD (MD 10/05/2024)	0.07 0.06 0.06 0.06 0.06 0.05
Interglobe Aviation Limited Dabur India Limited Siemens Limited HDFC Standard Life Insurance Company Limited Hindustan Aeronautics Ltd SBI Cards And Payments Services Limited Bharat Forge Limited FV 2 PI Industries Limited Havells India Limited Bank Of Baroda ACC Limited Ashok Leyland Limited Fv 1 Apollo Hospitals Enterprise Limited ICICI Lombard General Insurance Company Limited Page Industries Limited Crompton Greaves Consumer Electricals Limited Zee Entertainment Enterprises Limited Cash & Cash Equivalent Balancer Fund Government Securities 7.38% GOI 2027 (MD 20/06/2027) 7.54% GOI 2032 (MD 22/08/2032) 7.26% GOI 2032 (MD 12/09/2052) 6.54% GOI 2032 (MD 12/09/2052) 8.28% GOI 2032 (MD 17/01/2032) 8.28% GOI 2032 (MD 15/02/2032) 7.55% Sundaram Finance Ltd. NCD (MD 07/05/2024) 5.65% Bajaj Finance Limited NCD (MD 10/05/2024) Equity	0.07 0.06 0.06 0.06 0.06 0.05 0.04 0.03 0.02 0.5 0.04 0.03 0.02 0.5 0.04 0.03 0.02 0.04 0.03 0.02 0.5 0.04 0.03 0.02 0.5 0.04 0.03 0.5 0.04 0.5 0.05 0.04 0.5 0.05 0
Interglobe Aviation Limited Dabur India Limited Siemens Limited HDFC Standard Life Insurance Company Limited Hindustan Aeronautics Ltd SBI Cards And Payments Services Limited Bharat Forge Limited FV 2 PI Industries Limited Havells India Limited Bank Of Baroda ACC Limited Ashok Leyland Limited Fv 1 Apollo Hospitals Enterprise Limited ICICI Lombard General Insurance Company Limited Page Industries Limited Crompton Greaves Consumer Electricals Limited Zee Entertainment Enterprises Limited MMI, Deposits, CBLO & Others Trep-01 Jun 2023 Cash & Cash Equivalent Balancer Fund Government Securities 7.38% GOI 2027 (MD 20/06/2027) 7.54% GOI 2032 (MD 12/09/2032) 7.26% GOI 2032 (MD 12/09/2032) 6.54% GOI 2032 (MD 17/01/2032) 8.28% GOI (MD 15/02/2032) 7.55% Sundaram Finance Ltd. NCD (MD 07/05/2024) 5.65% Bajaj Finance Limited NCD (MD 10/05/2024)	0.07 0.06 0.06 0.06 0.06 0.05

Figures in percentage (%)

ICICI Bank Limited	1.96
Infosys Limited Housing Development Finance Corporation	1.33
ITC Limited	1.03
Tata Consultancy Services Limited	0.94
Kotak Mahindra Bank Limited	0.74
Hindustan Unilever Limited	0.72
Axis Bank Limited	0.69
Larsen And Toubro Limited	0.66
State Bank Of India	0.60
Bharti Airtel Limited	0.58
Bajaj Finance Limited	0.51
Ultratech Cement Limited Mahindra And Mahindra Limited	0.42
Titan Company Limited	0.34
HCL Technologies Limited	0.34
Asian Paints Limited	0.32
Maruti Suzuki India Limited	0.32
Sun Pharmaceuticals Industries Limited	0.31
Tata Motors Limited	0.28
Tech Mahindra Limited	0.26
NTPC Limited	0.26
Tata Steel Limited	0.25
Bajaj Finserv Limited	0.25
Nestle India Limited Archean Chemicals Limited	0.24
Archean Chemicals Limited Power Grid Corporation Of India Limited	0.23
SBI Life Insurance Company Limited	0.21
IndusInd Bank Limited	0.21
Hindalco Industries Limited	0.19
Trent Ltd	0.18
Tata Consumer Products Ltd	0.18
Eicher Motors Limited	0.18
Dr Reddy Laboratories	0.17
Indian Oil Corporation Limited	0.17
Bharat Petroleum Corporation Limited	0.15
Wipro Limited	0.15
Adani Ports And Special Economic Zone Limited Ambuja Cements Limited	0.15
Britannia Industries Limited	0.13
Apollo Hospitals Enterprise Limited	0.13
Sula Vineyards Limited	0.13
GAIL (India) Limited	0.13
UPL Limited	0.13
Cipla Limited FV 2	0.12
Oil And Natural Gas Corporation Limited	0.12
Cholamandalam Investment And Finance	0.12
Company Limited Divis Laboratories Limited	0.12
Bharat Electronics Limited	0.11
Tata Power Company Limited	0.11
Bajaj Auto Limited	0.11
Uniparts India Limited	0.10
SRF Limited	0.10
LTI Mindtree Limited	0.10
DLF Limited	0.09
Dabur India Limited	0.09
Siemens Limited	0.09
HDFC Standard Life Insurance Company Limited Interglobe Aviation Limited	0.08
Info Edge (India) Ltd	0.08
Hindustan Aeronautics Ltd	0.08
Ashok Leyland Limited Fv 1	0.07
Bank Of Baroda	0.07
Havells India Limited	0.06
Bharat Forge Limited FV 2	0.06
ACC Limited	0.06
ICICI Lombard General Insurance Company Limited	0.06
Page Industries Limited	0.06
SBI Cards And Payments Services Limited	0.05
Zee Entertainment Enterprises Limited Marico Limited	0.04
PI Industries Limited	0.04
MMI, Deposits, CBLO & Others	7.27
Trep-01 Jun 2023	5.91
Cash & Cash Equivalent	1.35
Enhancer Fund	

Government Securities	33.43
7.26% GOI 2032 (MD 22/08/2032)	5.66
7.36% GOI 2052 (MD 12/09/2052)	3.85
7.54% GOI 2036 (MD 23/05/2036)	3.04
8.60% GOI 2028 (MD 02/06/2028)	2.45
9.23% GOI 2043 (MD 23/12/2043)	1.61
7.88% GOI 2030 (MD 19/03/2030)	1.46
8.33% GOI 2036 (07/06/2036)	1.29
6.99% GOI 2051 (MD 15/12/2051)	1.28
7.17% GOI 2028 (MD 08/01/2028)	1.16
7.59% GOI 2026 (MD 11/01/2026)	0.69
6.79% GOI 2029 (MD 26/12/2029)	0.65
6.22% GOI 2035 (MD 16/03/2035)	0.63
7.50% GOI 2034 (10.08.2034)	0.63
7.57% GOI (MD 17/06/2033)	0.60
7.38% GOI 2027 (MD 20/06/2027)	0.57
7.73% GOI 2034 (MD 19/12/2034)	0.48
8.30% GOI 2042 (MD 31/12/2042)	0.46
8.22% State Developement -Punjab SPL 2026	0.42
(MD 30/03/2026) 7 27% GOL (MD 08/06/2026)	
7.27% GOI (MD 08/04/2026)	0.41
8.28% GOI 2027 (MD 21/09/2027)	0.36
7.10% GOI Sgrb 2028 (MD27/01/2028)	0.34
7.69% GOI 2043 (MD 17/06/2043)	
6.54% GOI 2032 (MD 17/01/2032)	0.32
8.32% GOI (MD 02/08/2032)	
6.19% GOI 2034 (MD 16/09/2034) 8.97% GOI 2030 (MD 05/12/2030)	0.23
8.35% State Developement -Gujrat 2029	
(MD 06/03/2029)	0.17
8.43% State Developement Loan-Tn2028 (MD 07/03/2028)	0.17
6.18% GOI (MD 04/11/2024)	0.16
7.40% GOI 2062 (MD 19/09/2062)	0.16
0% STRIPS GOI 2061 (MD 22/08/2029)	0.15
0% STRIPS GOI 2061 (MD 22/08/2030)	0.15
0% STRIPS GOI 2051(MD 15/06/2025)	0.15
0% STRIPS GOI 2051(MD 15/12/2026)	0.14
8.20% GOI Oil Spl Bond 2023 (MD - 10/11/2023)	0.13
9.63% State Developement -Maharashtra 2024	0.13
(MD 12/02/2024) 8.24% GOI 2033 (MD 10/11/2033)	0.12
8.17% GOI 2044 (MD 01/12/2044)	0.12
6.95% GOI 2061 (MD 16/12/2061)	0.12
0% STRIPS GOI 2033(MD 10/11/2025)	0.11
0% STRIPS GOI 2061 (MD 22/02/2029)	0.11
7.32% Telangana SGS 2048 (MD 17/05/2048)	0.11
0% STRIPS GOI 2033(MD 10/11/2026)	0.11
0% STRIPS GOI 2061 (MD 22/02/2031)	0.10
0% STRIPS GOI 2061 (MD 22/08/2031)	0.09
0% STRIPS GOI 2036(MD 07/06/2027)	0.09
0% STRIPS GOI 2061 (MD 22/02/2032)	0.09
0% STRIPS GOI 2061 (MD 22/08/2032)	0.09
0% STRIPS GOI 2036(MD 07/06/2028)	0.09
0% STRIPS GOI 2061 (MD 22/08/2025)	0.07
8.24% GOI (MD 15/02/2027)	0.07
8.83% GOI 2023 (MD 25/11/2023)	0.07
0% STRIPS GOI 2040(MD 02/07/2027)	0.07
10.18% GOI 2026 (M/D. 11.09.2026)	0.07
	0.05
8.30% Fertilizer Co GOI (MD 07/12/2023)	0.00
8.30% Fertilizer Co GOI (MD 07/12/2023) 0% STRIPS GOI 2061(MD 22/02/2030)	0.05

0% STRIPS GOI 2033(MD 10/05/2028)	0.05
0% STRIPS GOI 2033(MD 10/05/2025)	0.05
6.97% GOI 2026 (MD 06/09/2026)	0.04
6.13% GOI 2028 (MD 04.06.2028)	0.04
0% STRIPS GOI 2036(MD 07/06/2025)	0.04
8.33% GOI 2026 (MD 09/07/2026)	0.03
7.41% GOI 2036 (MD 19/12/2036)	0.03
8.20% GOI 2025 (MD 24/09/2025)	0.03
8.03% FCI Spl Bonds (MD 15/12/2024)	0.03
7.32% GOI 2024 (MD 28/01/2024)	0.03
8.83% GOI 2041 (MD 12/12/2041)	0.03
0% STRIPS GOI 2040(MD 02/01/2027)	0.03
7.06% GOI 2046 (MD 10/10/2046)	0.02
0% STRIPS GOI 2061(MD 22/08/2027)	0.02
7.40% GOI 2035 (MD 09/09/2035)	0.02
7.18% State Developement Loan-Maharashtra	0.02
2022 (MD 28/06/2029) 8.26% GOI 2027 (MD - 02/08/2027)	0.02
7.62% GOI 2039 (MD 15/09/2039)	0.02
8.20% GOI Oil (MD 12/02/2024)	0.01
8.40% Oil Mkt Co GOI Bond 2026 (MD 29/03/2026)	0.01
7.63% GOI 2059 (MD 17/06/2059)	0.01
7.59% GOI 2029 (MD 20/03/2029)	0.01
0% STRIPS GOI 2061 (MD 22/02/2027)	0.004
0% STRIPS GOI 2061(MD 22/02/2028)	0.003
7.95% GOI Fertilizers Co SPL Bonds (MD 18/02/2026)	0.003
8.23% FCI GOI Bond 2027 (MD 12/02/2027)	0.002
8.00% Oil Mkt Co GOI Bond 2026	0.001
6.90% Oil Mkt Co GOI Bond 2026 (MD 04/02/2026)	0.001
6.01% GOI 2028 (MD 25/03/2028)	0.000
Corporate Debt	29.43
7.44% NTPC Ltd NCD (MD 25/08/2032)	1.05
	1.65
6.69% NTPC Ltd NCD (MD 13/09/2031)	1.65
6.69% NTPC Ltd NCD (MD 13/09/2031) 7.30% Power Grid Corporation NCD (MD 19/06/2027)	
6.69% NTPC Ltd NCD (MD 13/09/2031) 7.30% Power Grid Corporation NCD (MD 19/06/2027) 8.90% SBI 10 Year Basel 3 Compliant Tier 2 SR	1.57
6.69% NTPC Ltd NCD (MD 13/09/2031) 7.30% Power Grid Corporation NCD (MD 19/06/2027)	1.57 1.23
6.69% NTPC Ltd NCD (MD 13/09/2031) 7.30% Power Grid Corporation NCD (MD 19/06/2027) 8.90% SBI 10 Year Basel 3 Compliant Tier 2 SR 1(02/11/28) 5.23% NABARD NCD SR 22C (MD 31/01/2025) 8.30% REC Limited NCD 2029 (MD 25/06/2029)	1.57 1.23 0.87
6.69% NTPC Ltd NCD (MD 13/09/2031) 7.30% Power Grid Corporation NCD (MD 19/06/2027) 8.90% SBI 10 Year Basel 3 Compliant Tier 2 SR 1(02/11/28) 5.23% NABARD NCD SR 22C (MD 31/01/2025) 8.30% REC Limited NCD 2029 (MD 25/06/2029) 8.30% Rural Electrification CrpltdNCD GOI S-VIII MD	1.57 1.23 0.87 0.79
6.69% NTPC Ltd NCD (MD 13/09/2031) 7.30% Power Grid Corporation NCD (MD 19/06/2027) 8.90% SBI 10 Year Basel 3 Compliant Tier 2 SR 1(02/11/28) 5.23% NABARD NCD SR 22C (MD 31/01/2025) 8.30% Rural Electrification CrpItdNCD GOI S-VIII MD 25/03/202 7.00% India Infradebt Ltd NCD (MD 12/11/2025)	1.57 1.23 0.87 0.79 0.69
6.69% NTPC Ltd NCD (MD 13/09/2031) 7.30% Power Grid Corporation NCD (MD 19/06/2027) 8.90% SBI 10 Year Basel 3 Compliant Tier 2 SR 1(02/11/28) 5.23% NABARD NCD SR 22C (MD 31/01/2025) 8.30% Rural Electrification CrpItdNCD GOI S-VIII MD 25/03/202 7.00% India Infradebt Ltd NCD (MD 12/11/2025) 9.05% Reliance Industries Ltd NCD (MD 17/10/2028)	1.57 1.23 0.87 0.79 0.69 0.65 0.59 0.59
6.69% NTPC Ltd NCD (MD 13/09/2031) 7.30% Power Grid Corporation NCD (MD 19/06/2027) 8.90% SBI 10 Year Basel 3 Compliant Tier 2 SR 1(02/11/28) 5.23% NABARD NCD SR 22C (MD 31/01/2025) 8.30% REC Limited NCD 2029 (MD 25/06/2029) 8.30% Rural Electrification CrpItdNCD GOI S-VIII MD 25/03/202 7.00% India Infradebt Ltd NCD (MD 12/11/2025) 9.05% Reliance Industries Ltd NCD (MD 17/10/2028) 7.50% Apollo Tyres Limited Maturity 20Th Oct 2023	1.57 1.23 0.87 0.69 0.65 0.59 0.59 0.49
6.69% NTPC Ltd NCD (MD 13/09/2031) 7.30% Power Grid Corporation NCD (MD 19/06/2027) 8.90% SBI 10 Year Basel 3 Compliant Tier 2 SR 1(02/11/28) 5.23% NABARD NCD SR 22C (MD 31/01/2025) 8.30% Rural Electrification CrpItdNCD GOI S-VIII MD 25/03/202 7.00% India Infradebt Ltd NCD (MD 12/11/2025) 9.05% Reliance Industries Ltd NCD (MD 17/10/2028)	1.57 1.23 0.87 0.79 0.69 0.65 0.59 0.59
6.69% NTPC Ltd NCD (MD 13/09/2031) 7.30% Power Grid Corporation NCD (MD 19/06/2027) 8.90% SBI 10 Year Basel 3 Compliant Tier 2 SR 1(02/11/28) 5.23% NABARD NCD SR 22C (MD 31/01/2025) 8.30% REC Limited NCD 2029 (MD 25/06/2029) 8.30% Rural Electrification CrpltdNCD GOI S-VIII MD 25/03/202 7.00% India Infradebt Ltd NCD (MD 12/11/2025) 9.05% Reliance Industries Ltd NCD (MD 17/10/2028) 7.50% Apollo Tyres Limited Maturity 20Th Oct 2023 9.39% Power Finance Corporation Ltd NCD (MD 27/08/2029) 9.05 HDFC Ltd. NCD Series U-001 (MD 16/10/2028)	1.57 1.23 0.87 0.79 0.69 0.65 0.59 0.59 0.49 0.46 0.44
6.69% NTPC Ltd NCD (MD 13/09/2031) 7.30% Power Grid Corporation NCD (MD 19/06/2027) 8.90% SBI 10 Year Basel 3 Compliant Tier 2 SR 1(02/11/28) 5.23% NABARD NCD SR 22C (MD 31/01/2025) 8.30% REC Limited NCD 2029 (MD 25/06/2029) 8.30% Rural Electrification CrpItdNCD GOI S-VIII MD 25/03/202 7.00% India Infradebt Ltd NCD (MD 12/11/2025) 9.05% Reliance Industries Ltd NCD (MD 17/10/2028) 7.50% Apollo Tyres Limited Maturity 20Th Oct 2023 9.39% Power Finance Corporation Ltd NCD (MD 27/08/2029) 9.05 HDFC Ltd. NCD Series U-001 (MD 16/10/2028) 8.45% IRFC NCD (MD 04/12/2028)	1.57 1.23 0.87 0.69 0.65 0.59 0.49 0.46 0.44 0.43
6.69% NTPC Ltd NCD (MD 13/09/2031) 7.30% Power Grid Corporation NCD (MD 19/06/2027) 8.90% SBI 10 Year Basel 3 Compliant Tier 2 SR 1(02/11/28) 5.23% NABARD NCD SR 22C (MD 31/01/2025) 8.30% REC Limited NCD 2029 (MD 25/06/2029) 8.30% Rural Electrification CrpltdNCD GOI S-VIII MD 25/03/202 7.00% India Infradebt Ltd NCD (MD 12/11/2025) 9.05% Reliance Industries Ltd NCD (MD 17/10/2028) 7.50% Apollo Tyres Limited Maturity 20Th Oct 2023 9.39% Power Finance Corporation Ltd NCD (MD 27/08/2029) 9.05 HDFC Ltd. NCD Series U-001 (MD 16/10/2028)	1.57 1.23 0.87 0.79 0.69 0.59 0.59 0.49 0.46 0.44 0.43 0.42
6.69% NTPC Ltd NCD (MD 13/09/2031) 7.30% Power Grid Corporation NCD (MD 19/06/2027) 8.90% SBI 10 Year Basel 3 Compliant Tier 2 SR 1(02/11/28) 5.23% NABARD NCD SR 22C (MD 31/01/2025) 8.30% REC Limited NCD S229 (MD 25/06/2029) 8.30% Rural Electrification CrpltdNCD G0I S-VIII MD 25/03/202 7.00% India Infradebt Ltd NCD (MD 12/11/2025) 9.05% Reliance Industries Ltd NCD (MD 17/10/2028) 7.50% Apollo Tyres Limited Maturity 20Th Oct 2023 9.39% Power Finance Corporation Ltd NCD (MD 27/08/2029) 9.05 HDFC Ltd. NCD Series U-001 (MD 16/10/2028) 8.45% IRFC NCD (MD 04/12/2028) 7.30% Power Finance Corporation Ltd NCD 9.03% Power Finance Corporation Ltd NCD (MD 31/12/2029) 8.03% Power Finance Corporation Ltd NCD (MD 31/12/2029) 8.03% Power Finance Corporation Ltd NCD (MD 31/12/2029)	1.57 1.23 0.87 0.69 0.65 0.59 0.49 0.46 0.44 0.43
6.69% NTPC Ltd NCD (MD 13/09/2031) 7.30% Power Grid Corporation NCD (MD 19/06/2027) 8.90% SBI 10 Year Basel 3 Compliant Tier 2 SR 1(02/11/28) 5.23% NABARD NCD SR 22C (MD 31/01/2025) 8.30% REC Limited NCD 2029 (MD 25/06/2029) 8.30% Rural Electrification CrpltdNCD GOI S-VIII MD 25/03/202 7.00% India Infradebt Ltd NCD (MD 12/11/2025) 9.05% Reliance Industries Ltd NCD (MD 17/10/2028) 7.50% Apollo Tyres Limited Maturity 20Th Oct 2023 9.39% Power Finance Corporation Ltd NCD (MD 27/08/2029) 9.05 HDFC Ltd. NCD Series U-001 (MD 16/10/2028) 8.45% IRFC NCD (MD 04/12/2028) 7.30% Power Finance Corporation Ltd NCD 9.03% Power Finance Corporation Ltd NCD (MD 31/12/2029) 8.03% Power Finance Corporation Ltd NCD 9.03% Power Finance Corporation Ltd NCD (MD 02/05/2026) (Put 8.27% Rural Electrification Corpn. Ltd. NCD	1.57 1.23 0.87 0.79 0.69 0.59 0.59 0.49 0.46 0.44 0.43 0.42
6.69% NTPC Ltd NCD (MD 13/09/2031) 7.30% Power Grid Corporation NCD (MD 19/06/2027) 8.90% SBI 10 Year Basel 3 Compliant Tier 2 SR 1(02/11/28) 5.23% NABARD NCD SR 22C (MD 31/01/2025) 8.30% REC Limited NCD 2029 (MD 25/06/2029) 8.30% Rural Electrification CrpItdNCD GOI S-VIII MD 25/03/202 7.00% India Infradebt Ltd NCD (MD 12/11/2025) 9.05% Reliance Industries Ltd NCD (MD 17/10/2028) 7.50% Apollo Tyres Limited Maturity 20Th Oct 2023 9.39% Power Finance Corporation Ltd NCD (MD 27/08/2029) 9.05% ReF NCD (MD 04/12/2028) 7.93% Power Finance Corporation Ltd NCD (MD 27/08/2029) 8.45% IRFC NCD (MD 04/12/2028) 7.93% Power Finance Corporation Ltd NCD (MD 02/05/2026) (Put 8.03% Power Finance Corporation Ltd NCD (MD 06/02/2025) 8.15% Tata Steel Ltd NCD (MD 01/10/2026)	1.57 1.23 0.87 0.69 0.65 0.59 0.49 0.46 0.44 0.43 0.42 0.42
6.69% NTPC Ltd NCD (MD 13/09/2031) 7.30% Power Grid Corporation NCD (MD 19/06/2027) 8.90% SBI 10 Year Basel 3 Compliant Tier 2 SR 1(02/11/28) 5.23% NABARD NCD SR 22C (MD 31/01/2025) 8.30% REC Limited NCD 2029 (MD 25/06/2029) 8.30% Rural Electrification CrpItdNCD GOI S-VIII MD 25/03/202 7.00% India Infradebt Ltd NCD (MD 12/11/2025) 9.05% Reliance Industries Ltd NCD (MD 17/10/2028) 7.50% Apollo Tyres Limited Maturity 20Th Oct 2023 9.39% Power Finance Corporation Ltd NCD (MD 27/08/2029) 9.05 HDFC Ltd. NCD Series U-001 (MD 16/10/2028) 8.45% IRFC NCD (MD 04/12/2028) 7.93% Power Finance Corporation Ltd NCD (MD 02/05/2026) (Put 8.03% Power Finance Corporation Ltd NCD (MD 02/05/2026) (Put 8.15% Tata Steel Ltd NCD (MD 01/10/2026) 6.45% Cholamandalam Invt And Fin Co Ltd NCD	1.57 1.23 0.87 0.79 0.69 0.59 0.59 0.49 0.46 0.43 0.42
6.69% NTPC Ltd NCD (MD 13/09/2031) 7.30% Power Grid Corporation NCD (MD 19/06/2027) 8.90% SBI 10 Year Basel 3 Compliant Tier 2 SR 1(02/11/28) 5.23% NABARD NCD SR 22C (MD 31/01/2025) 8.30% REC Limited NCD 2029 (MD 25/06/2029) 8.30% Rural Electrification CrpltdNCD GOI S-VIII MD 25/03/202 7.00% India Infradebt Ltd NCD (MD 12/11/2025) 9.05% Reliance Industries Ltd NCD (MD 17/10/2028) 7.50% Apollo Tyres Limited Maturity 20Th Oct 2023 9.39% Power Finance Corporation Ltd NCD (MD 27/08/2029) 9.05 HDFC Ltd. NCD Series U-001 (MD 16/10/2028) 8.45% IRFC NCD (MD 04/12/2028) 7.93% Power Finance Corporation Ltd NCD (MD 02/05/2026) (Put 8.27% Rural Electrification Corpn. Ltd. NCD (MD 06/02/2025) 8.15% Tata Steel Ltd NCD (MD 01/10/2026) 6.45% Cholamandalam Invt And Fin Co Ltd NCD (MD 02/2024)	1.57 1.23 0.87 0.79 0.65 0.59 0.49 0.44 0.43 0.42 0.42 0.42 0.41
6.69% NTPC Ltd NCD (MD 13/09/2031) 7.30% Power Grid Corporation NCD (MD 19/06/2027) 8.90% SBI 10 Year Basel 3 Compliant Tier 2 SR 1(02/11/28) 5.23% NABARD NCD SR 22C (MD 31/01/2025) 8.30% REC Limited NCD 2029 (MD 25/06/2029) 8.30% Rural Electrification CrpItdNCD GOI S-VIII MD 25/03/202 7.00% India Infradebt Ltd NCD (MD 12/11/2025) 9.05% Reliance Industries Ltd NCD (MD 17/10/2028) 7.50% Apollo Tyres Limited Maturity 20Th Oct 2023 9.39% Power Finance Corporation Ltd NCD (MD 27/08/2029) 9.05 HDFC Ltd. NCD Series U-001 (MD 16/10/2028) 8.45% IRFC NCD (MD 04/12/2028) 7.93% Power Finance Corporation Ltd NCD (MD 02/05/2026) (Put 8.03% Power Finance Corporation Ltd NCD (MD 02/05/2026) (Put 8.15% Tata Steel Ltd NCD (MD 01/10/2026) 6.45% Cholamandalam Invt And Fin Co Ltd NCD	1.57 1.23 0.87 0.79 0.69 0.55 0.59 0.49 0.46 0.43 0.42 0.42 0.42
6.69% NTPC Ltd NCD (MD 13/09/2031) 7.30% Power Grid Corporation NCD (MD 19/06/2027) 8.90% SBI 10 Year Basel 3 Compliant Tier 2 SR 1(02/11/28) 5.23% NABARD NCD SR 22C (MD 31/01/2025) 8.30% REC Limited NCD 2029 (MD 25/06/2029) 8.30% Rural Electrification CrpltdNCD GOI S-VIII MD 25/03/202 7.00% India Infradebt Ltd NCD (MD 12/11/2025) 9.05% Reliance Industries Ltd NCD (MD 17/10/2028) 7.50% Apollo Tyres Limited Maturity 20Th Oct 2023 9.39% Power Finance Corporation Ltd NCD (MD 17/10/2028) 8.45% IRFC NCD (MD 04/12/2028) 7.93% Power Finance Corporation Ltd NCD (MD 31/12/2029) 8.03% RPWEr Finance Corporation Ltd NCD (MD 02/05/2026) (Put 8.45% IRFC NCD (MD 04/12/2028) 7.93% Power Finance Corporation Ltd NCD (MD 02/05/2026) (Put 8.27% Rural Electrification Corpn. Ltd. NCD (MD 02/05/2026) (Put 8.15% Tata Steel Ltd NCD (MD 01/10/2026) 6.45% Cholarmandalam Invt And Fin Co Ltd NCD (MD 23/02/2024) 5.65% Bajaj Finance Limited NCD (MD 10/05/2024) 6.92% IRFC NCD (MD 31/08/2031) 5.67% Balkrishna Industries Limited (MD 27/04/2025)	1.57 1.23 0.87 0.79 0.69 0.65 0.59 0.49 0.46 0.44 0.43 0.42 0.42 0.42 0.42 0.42 0.42 0.42 0.42
6.69% NTPC Ltd NCD (MD 13/09/2031) 7.30% Power Grid Corporation NCD (MD 19/06/2027) 8.90% SBI 10 Year Basel 3 Compliant Tier 2 SR 1(02/11/28) 5.23% NABARD NCD SR 22C (MD 31/01/2025) 8.30% REC Limited NCD 2029 (MD 25/06/2029) 8.30% REC Limited NCD 2029 (MD 25/06/2029) 8.30% Rural Electrification CrpltdNCD GOI S-VIII MD 25/03/202 7.00% India Infradebt Ltd NCD (MD 12/11/2025) 9.05% Reliance Industries Ltd NCD (MD 17/10/2028) 7.50% Apollo Tyres Limited Maturity 20Th Oct 2023 9.39% Power Finance Corporation Ltd NCD (MD 27/08/2029) 9.05 HDFC Ltd. NCD Series U-001 (MD 16/10/2028) 8.45% IRFC NCD (MD 04/12/2028) 7.93% Power Finance Corporation Ltd NCD (MD 02/05/2026) (Put 8.03% Power Finance Corporation Ltd NCD (MD 06/02/2025) 8.15% Tata Steel Ltd NCD (MD 01/10/2026) 6.45% Cholamandalam Invt And Fin Co Ltd NCD (MD 23/02/2024) 5.65% Bajaj Finance Limited NCD (MD 10/05/2024) 6.92% IRFC NCD (MD 31/08/2031) 5.67% Bajaj Finance Limited NCD (MD 27/04/2025) 6.44% HDFC Bank Ltd. Infra Bond NCD (MD 27/09/2028)	1.57 1.23 0.87 0.79 0.69 0.65 0.59 0.49 0.46 0.44 0.43 0.42 0.42 0.42 0.42 0.42 0.42 0.42
6.69% NTPC Ltd NCD (MD 13/09/2031) 7.30% Power Grid Corporation NCD (MD 19/06/2027) 8.90% SBI 10 Year Basel 3 Compliant Tier 2 SR 1(02/11/28) 5.23% NABARD NCD SR 22C (MD 31/01/2025) 8.30% REC Limited NCD 2029 (MD 25/06/2029) 8.30% REC Limited NCD 2029 (MD 25/06/2029) 8.30% Rural Electrification CrpItdNCD GOI S-VIII MD 25/03/202 7.00% India Infradebt Ltd NCD (MD 12/11/2025) 9.05% Reliance Industries Ltd NCD (MD 12/11/2028) 7.50% Apollo Tyres Limited Maturity 20Th Oct 2023 9.39% Power Finance Corporation Ltd NCD (MD 27/08/2029) 9.05 HDFC Ltd. NCD Series U-001 (MD 16/10/2028) 8.45% IRFC NCD (MD 04/12/2028) 7.93% Power Finance Corporation Ltd NCD (MD 02/05/2026) (Put 8.03% Power Finance Corpon. Ltd. NCD (MD 31/12/2029) 8.15% Tata Steel Ltd NCD (MD 01/10/2026) 6.45% Cholamandalam Invt And Fin Co Ltd NCD (MD 06/02/2025) 8.15% Tata Steel Ltd NCD (MD 11/10/2026) 6.45% Cholamandalam Invt And Fin Co Ltd NCD (MD 23/02/2024) 5.65% Bajaj Finance Limited NCD (MD 10/05/2024) 6.92% IRFC NCD (MD 31/08/2031) 5.67% Balkrishna Industries Limited (MD 27/04	1.57 1.23 0.87 0.79 0.69 0.65 0.59 0.49 0.46 0.44 0.43 0.42 0.42 0.42 0.42 0.42 0.42 0.42 0.42
6.69% NTPC Ltd NCD (MD 13/09/2031) 7.30% Power Grid Corporation NCD (MD 19/06/2027) 8.90% SBI 10 Year Basel 3 Compliant Tier 2 SR 1(02/11/28) 5.23% NABARD NCD SR 22C (MD 31/01/2025) 8.30% REC Limited NCD 2029 (MD 25/06/2029) 8.30% Rural Electrification CrpltdNCD GOI S-VIII MD 25/03/202 7.00% India Infradebt Ltd NCD (MD 12/11/2025) 9.05% Reliance Industries Ltd NCD (MD 17/10/2028) 7.50% Apollo Tyres Limited Maturity 20Th Oct 2023 9.39% Power Finance Corporation Ltd NCD (MD 17/10/2028) 8.45% IRFC NCD (MD 04/12/2028) 7.93% Power Finance Corporation Ltd NCD (MD 31/12/2029) 8.03% RPWer Finance Corporation Ltd NCD (MD 110/2028) 8.45% IRFC NCD (MD 04/12/2028) 7.93% Power Finance Corporation Ltd NCD (MD 02/05/2026) (Put 8.27% Rural Electrification Corpn. Ltd. NCD (MD 31/12/2029) 8.15% Tata Steel Ltd NCD (MD 01/10/2026) 6.45% Cholarmandalam Invt And Fin Co Ltd NCD (MD 23/02/2024) 5.65% Bajaj Finance Limited NCD (MD 10/05/2024) 6.92% IRFC NCD (MD 31/08/2031) 5.67% Balkrishna Industries Limited (MD 27/04/2025) 6.44% HDFC Bank Ltd. Infra Bond NCD (MD 27/09/2028) 6.80% SB 15 Year Basel 3 Tier 2 [Call 21/8/30] (21/08/2035)	1.57 1.23 0.87 0.79 0.69 0.59 0.59 0.49 0.46 0.43 0.42 0.42 0.41 0.40 0.40
6.69% NTPC Ltd NCD (MD 13/09/2031) 7.30% Power Grid Corporation NCD (MD 19/06/2027) 8.90% SBI 10 Year Basel 3 Compliant Tier 2 SR 1(02/11/28) 5.23% NABARD NCD SR 22C (MD 31/01/2025) 8.30% REC Limited NCD 2029 (MD 25/06/2029) 8.30% Rural Electrification CrpltdNCD GOI S-VIII MD 25/03/202 7.00% India Infradebt Ltd NCD (MD 12/11/2025) 9.05% Reliance Industries Ltd NCD (MD 17/10/2028) 7.50% Apollo Tyres Limited Maturity 20Th Oct 2023 9.39% Power Finance Corporation Ltd NCD (MD 27/08/2029) 9.05 HDFC Ltd. NCD Series U-001 (MD 16/10/2028) 8.45% IRFC NCD (MD 04/12/2028) 7.93% Power Finance Corporation Ltd NCD (MD 02/05/2026) (Put 8.05% RIFC NCD (MD 04/12/2028) 8.45% RIFC NCD (MD 01/10/2026) 6.45% Cholamandalam Invt And Fin Co Ltd NCD (MD 06/02/2024) 5.65% Bajaj Finance Limited NCD (MD 10/05/2024) 6.92% IRFC NCD (MD 31/08/2031) 5.67% Balkrishna Industries Limited (MD 27/04/2025) 6.44% HDFC Bank Ltd. Infra Bond NCD (MD 27/09/2028) 6.80% SBI 15 Year Basel 3 Tier 2 [Call 21/8/30] (21/08/2035) 8.30% Can Fin Homes Ltd. NCD MD (23/03/2026) </td <td>1.57 1.23 0.87 0.79 0.59 0.59 0.49 0.46 0.43 0.42 0.42 0.41 0.41 0.40 0.39</td>	1.57 1.23 0.87 0.79 0.59 0.59 0.49 0.46 0.43 0.42 0.42 0.41 0.41 0.40 0.39
6.69% NTPC Ltd NCD (MD 13/09/2031) 7.30% Power Grid Corporation NCD (MD 19/06/2027) 8.90% SBI 10 Year Basel 3 Compliant Tier 2 SR 1(02/11/28) 5.23% NABARD NCD SR 22C (MD 31/01/2025) 8.30% REC Limited NCD 2029 (MD 25/06/2029) 8.30% Rural Electrification CrpltdNCD GOI S-VIII MD 25/03/202 7.00% India Infradebt Ltd NCD (MD 12/11/2025) 9.05% Reliance Industries Ltd NCD (MD 17/10/2028) 7.50% Apollo Tyres Limited Maturity 20Th Oct 2023 9.39% Power Finance Corporation Ltd NCD (MD 17/10/2028) 8.45% IRFC NCD (MD 04/12/2028) 7.93% Power Finance Corporation Ltd NCD (MD 31/12/2029) 8.03% RPWer Finance Corporation Ltd NCD (MD 110/2028) 8.45% IRFC NCD (MD 04/12/2028) 7.93% Power Finance Corporation Ltd NCD (MD 02/05/2026) (Put 8.27% Rural Electrification Corpn. Ltd. NCD (MD 31/12/2029) 8.15% Tata Steel Ltd NCD (MD 01/10/2026) 6.45% Cholarmandalam Invt And Fin Co Ltd NCD (MD 23/02/2024) 5.65% Bajaj Finance Limited NCD (MD 10/05/2024) 6.92% IRFC NCD (MD 31/08/2031) 5.67% Balkrishna Industries Limited (MD 27/04/2025) 6.44% HDFC Bank Ltd. Infra Bond NCD (MD 27/09/2028) 6.80% SB 15 Year Basel 3 Tier 2 [Call 21/8/30] (21/08/2035)	1.57 1.23 0.87 0.79 0.69 0.59 0.49 0.46 0.43 0.42 0.42 0.42 0.42 0.42 0.42 0.42 0.42 0.43 0.42 0.42 0.43 0.42 0.42 0.43 0.41 0.40 0.39 0.37 0.37
6.69% NTPC Ltd NCD (MD 13/09/2031) 7.30% Power Grid Corporation NCD (MD 19/06/2027) 8.90% SBI 10 Year Basel 3 Compliant Tier 2 SR 1(02/11/28) 5.23% NABARD NCD SR 22C (MD 31/01/2025) 8.30% REC Limited NCD 2029 (MD 25/06/2029) 8.30% Rural Electrification CrpltdNCD GOI S-VIII MD 25/03/202 7.00% India Infradebt Ltd NCD (MD 12/11/2025) 9.05% Reliance Industries Ltd NCD (MD 17/10/2028) 7.50% Apollo Tyres Limited Maturity 20Th Oct 2023 9.39% Power Finance Corporation Ltd NCD (MD 17/10/2028) 8.45% IRFC NCD (MD 04/12/2028) 7.93% Power Finance Corporation Ltd NCD (MD 31/12/2029) 8.03% Rever Finance Corporation Ltd NCD (MD 02/05/2026) (Put 8.45% IRFC NCD (MD 04/12/2028) 7.93% Power Finance Corporation Ltd NCD (MD 02/05/2026) (Put 8.27% Rural Electrification Corpn. Ltd. NCD (MD 01/10/2026) 6.45% Cholamandalam Invt And Fin Co Ltd NCD (MD 23/02/2024) 5.65% Bajaj Finance Limited NCD (MD 10/05/2024) 6.92% IRFC NCD (MD 31/08/2031) 5.67% Balkrishna Industries Limited (MD 27/04/2025) 6.44% HDFC Bank Ltd. Infra Bond NCD (MD 27/09/2028) 6.80% SBI 15 Year Basel 3 Tier 2 [Call 21/8/30] (21/08/2035) 8.08% Can Fin Homes Ltd. NCD MD (23/03/2026) <t< td=""><td>1.57 1.23 0.87 0.79 0.65 0.59 0.49 0.46 0.44 0.43 0.42 0.42 0.42 0.41 0.40 0.43 0.39 0.39</td></t<>	1.57 1.23 0.87 0.79 0.65 0.59 0.49 0.46 0.44 0.43 0.42 0.42 0.42 0.41 0.40 0.43 0.39 0.39
6.69% NTPC Ltd NCD (MD 13/09/2031) 7.30% Power Grid Corporation NCD (MD 19/06/2027) 8.90% SBI 10 Year Basel 3 Compliant Tier 2 SR 1(02/11/28) 5.23% NABARD NCD SR 22C (MD 31/01/2025) 8.30% REC Limited NCD 2029 (MD 25/06/2029) 8.30% Rel Licrification CrpltdNCD GOI S-VIII MD 25/03/202 7.00% India Infradebt Ltd NCD (MD 12/11/2025) 9.05% Reliance Industries Ltd NCD (MD 17/10/2028) 7.50% Apollo Tyres Limited Maturity 20Th Oct 2023 9.39% Power Finance Corporation Ltd NCD (MD 27/08/2029) 9.05 HDFC Ltd. NCD Series U-001 (MD 16/10/2028) 8.45% IRFC NCD (MD 04/12/2028) 7.93% Power Finance Corporation Ltd NCD (MD 02/05/2026) (Put 8.05% RFC NCD (MD 04/12/2028) 8.45% IRFC NCD (MD 04/12/2028) 8.15% Tata Steel Ltd NCD (MD 01/10/2026) 6.45% Cholamandalam Invt And Fin Co Ltd NCD (MD 06/02/2024) 5.65% Bajaj Finance Limited NCD (MD 10/05/2024) 6.92% IRFC NCD (MD 31/08/2031) 5.67% Balkrishna Industries Limited (MD 27/04/2025) 6.44% HDFC Bank Ltd. Infra Bond NCD (MD 27/09/2028) 6.80% SBI 15 Year Basel 3 Tier 2 [Call 21/8/30] (21/08/2035) <	1.57 1.23 0.87 0.79 0.69 0.59 0.49 0.46 0.43 0.42 0.42 0.42 0.42 0.42 0.42 0.42 0.42 0.43 0.42 0.42 0.43 0.42 0.42 0.43 0.41 0.40 0.39 0.37 0.37
6.69% NTPC Ltd NCD (MD 13/09/2031) 7.30% Power Grid Corporation NCD (MD 19/06/2027) 8.90% SBI 10 Year Basel 3 Compliant Tier 2 SR 1(02/11/28) 5.23% NABARD NCD SR 22C (MD 31/01/2025) 8.30% REC Limited NCD 2029 (MD 25/06/2029) 8.30% Rec Limited NCD 2029 (MD 25/06/2029) 8.30% Rural Electrification CrpltdNCD GOI S-VIII MD 25/03/202 7.00% India Infradebt Ltd NCD (MD 12/11/2025) 9.05% Reliance Industries Ltd NCD (MD 17/10/2028) 7.50% Apollo Tyres Limited Maturity 20Th Oct 2023 9.39% Power Finance Corporation Ltd NCD (MD 27/08/2029) 9.05 HDFC Ltd. NCD Series U-001 (MD 16/10/2028) 8.45% IRFC NCD (MD 04/12/2028) 7.93% Power Finance Corporation Ltd NCD (MD 02/05/2026) (Put 8.27% Rural Electrification Corpn. Ltd. NCD (MD 03/12/2029) 8.03% Power Finance Corporation Ltd NCD (MD 02/05/2026) (Put 8.27% Rural Electrification Corpn. Ltd. NCD (MD 02/05/2025) 8.15% Tata Steel Ltd NCD (MD 01/10/2026) 6.45% Cholamandalam Invt And Fin Co Ltd NCD (MD 23/02/2024) 6.56% Bajaj Finance Limited NCD (MD 27/04/2025) 6.44% HDFC Bank Ltd. Infra Bond NCD (MD 27/04/2025) 6.40% SBI 15 Year Basel 3 Tier 2 [Call 21/8/30] (21/08/2035) 8.08% Can Fin Homes Ltd. NCD MD (23/03/2026)	1.57 1.23 0.87 0.79 0.69 0.59 0.49 0.42 0.42 0.42 0.42 0.42 0.42 0.42 0.42 0.42 0.43 0.42 0.42 0.43 0.42 0.42 0.43 0.41 0.40 0.39 0.37 0.34 0.33
6.69% NTPC Ltd NCD (MD 13/09/2031) 7.30% Power Grid Corporation NCD (MD 19/06/2027) 8.90% SBI 10 Year Basel 3 Compliant Tier 2 SR 1(02/11/28) 5.23% NABARD NCD SR 22C (MD 31/01/2025) 8.30% REC Limited NCD 2029 (MD 25/06/2029) 8.30% Rural Electrification CrpltdNCD GOI S-VIII MD 25/03/202 7.00% India Infradebt Ltd NCD (MD 12/11/2025) 9.05% Reliance Industries Ltd NCD (MD 17/10/2028) 7.50% Apollo Tyres Limited Maturity 20Th Oct 2023 9.39% Power Finance Corporation Ltd NCD (MD 27/08/2029) 9.05 HDFC Ltd. NCD Series U-001 (MD 16/10/2028) 8.45% IRFC NCD (MD 04/12/2028) 7.93% Power Finance Corporation Ltd NCD (MD 02/05/2026) (Put 8.27% Rural Electrification Corpn. Ltd. NCD (MD 31/12/2029) 8.15% Tata Steel Ltd NCD (MD 01/10/2026) 6.45% Cholamandalam Invt And Fin Co Ltd NCD (MD 06/02/2024) 5.65% Bajaj Finance Limited NCD (MD 10/05/2024) 6.92% IRFC NCD (MD 31/08/2031) 5.67% Balkrishna Industries Limited (MD 27/04/2025) 6.44% HDFC Bank Ltd. Infra Bond NCD (MD 27/09/2028) 6.80% Sal 15 Year Basel 3 Tier 2 [Call 21/8/30] (21/08/2035) 8.08% Can Fin Hom	1.57 1.23 0.87 0.79 0.69 0.59 0.49 0.46 0.43 0.42 0.42 0.42 0.42 0.42 0.42 0.42 0.42 0.43 0.42 0.42 0.41 0.40 0.39 0.37 0.37 0.34 0.33 0.33
6.69% NTPC Ltd NCD (MD 13/09/2031) 7.30% Power Grid Corporation NCD (MD 19/06/2027) 8.90% SBI 10 Year Basel 3 Compliant Tier 2 SR 1(02/11/28) 5.23% NABARD NCD SR 22C (MD 31/01/2025) 8.30% REC Limited NCD 2029 (MD 25/06/2029) 8.30% Rec Limited NCD 2029 (MD 25/06/2029) 8.30% Rural Electrification CrpltdNCD GOI S-VIII MD 25/03/202 7.00% India Infradebt Ltd NCD (MD 12/11/2025) 9.05% Reliance Industries Ltd NCD (MD 17/10/2028) 7.50% Apollo Tyres Limited Maturity 20Th Oct 2023 9.39% Power Finance Corporation Ltd NCD (MD 27/08/2029) 9.05 HDFC Ltd. NCD Series U-001 (MD 16/10/2028) 8.45% IRFC NCD (MD 04/12/2028) 7.93% Power Finance Corporation Ltd NCD (MD 02/05/2026) (Put 8.27% Rural Electrification Corpn. Ltd. NCD (MD 03/12/2029) 8.03% Power Finance Corporation Ltd NCD (MD 02/05/2026) (Put 8.27% Rural Electrification Corpn. Ltd. NCD (MD 02/05/2025) 8.15% Tata Steel Ltd NCD (MD 01/10/2026) 6.45% Cholamandalam Invt And Fin Co Ltd NCD (MD 23/02/2024) 6.56% Bajaj Finance Limited NCD (MD 27/04/2025) 6.44% HDFC Bank Ltd. Infra Bond NCD (MD 27/04/2025) 6.40% SBI 15 Year Basel 3 Tier 2 [Call 21/8/30] (21/08/2035) 8.08% Can Fin Homes Ltd. NCD MD (23/03/2026)	1.57 1.23 0.87 0.79 0.69 0.59 0.49 0.42 0.42 0.42 0.42 0.42 0.42 0.42 0.42 0.42 0.43 0.42 0.42 0.43 0.42 0.42 0.43 0.41 0.40 0.39 0.37 0.34 0.33
6.69% NTPC Ltd NCD (MD 13/09/2031) 7.30% Power Grid Corporation NCD (MD 19/06/2027) 8.90% SBI 10 Year Basel 3 Compliant Tier 2 SR 1(02/11/28) 5.23% NABARD NCD SR 22C (MD 31/01/2025) 8.30% REC Limited NCD 2029 (MD 25/06/2029) 8.30% Rural Electrification CrpltdNCD GOI S-VIII MD 25/03/202 7.00% India Infradebt Ltd NCD (MD 12/11/2025) 9.05% Reliance Industries Ltd NCD (MD 17/10/2028) 7.50% Apollo Tyres Limited Maturity 20Th Oct 2023 9.39% Power Finance Corporation Ltd NCD (MD 27/08/2029) 9.05 HDFC Ltd. NCD Series U-001 (MD 16/10/2028) 8.45% IRFC NCD (MD 04/12/2028) 7.93% Power Finance Corporation Ltd NCD (MD 02/05/2026) (Put 8.05% RFC NCD (MD 04/12/2028) 8.45% RHEC NCD (MD 04/12/2028) 8.15% Tata Steel Ltd NCD (MD 01/10/2026) 6.45% Cholamandalam Invt And Fin Co Ltd NCD (MD 06/02/2024) 5.65% Bajaj Finance Limited NCD (MD 12/109/2028) 6.44% HDFC Bank Ltd. Infra Bond NCD (MD 27/04/2025) 6.44% HDFC Bank Ltd. Infra Bond NCD (MD 27/09/2028) 6.80% SB I 15 Year Basel 3 Tier 2 [Call 21/8/30] (21/08/2035) 8.05% Lasi Infra Debt Fund Ltd NCD (MD 07/01/	1.57 1.23 0.87 0.79 0.69 0.59 0.49 0.42 0.42 0.42 0.42 0.42 0.42 0.42 0.42 0.42 0.42 0.43 0.41 0.40 0.39 0.37 0.37 0.34 0.33 0.30

Figures in percentage (%)

9.25% Reliance Jio Infocomm Limited NCD	0.07
(MD 16/06/2024)	0.27
7.33% LIC Housing Finance Ltd NCD (MD 12/02/2025) 8.00% Hindustan Petroleum Corp Ltd NCD	0.26
(MD 25/04/2024)	0.25
7.80% Can Fin Homes Ltd. NCD MD (24/11/2025) 7.38% Cholamandalam Invt And Fin Co Ltd NCD	0.25
(MD 31/07/2024)	0.25
7.05% Embassy-Reit NCD MD (18/10/2026) [Call-18/04/26]	0.24
7.15% Bajaj Finance Limited NCD (MD 02/12/2031)	0.24
6.70% Can Fin Homes Ltd. NCD MD (25/02/2025) 8.25%Rural Electrification Co.Ltd GOI Serviced	0.24
(MD 26/03/2030)	0.24
6.90% The Ramco Cements Ltd NCD Series H (MD 24/03/2027)	0.24
8.85% Axis Bank NCD (MD 05/12/2024)	0.22
10.90% AU Small Finance Bank Limited NCD (MD 30/05/2025)	0.21
8.93% Power Grid Corporation Of India Ltd NCD	0.19
(MD 20/10/2025) 7.58% Godrej Industries Ltd. NCD MD (28/09/28)	
(Step Up)	0.19
5.08% HDB Financial Services Ltd NCD (MD 28/11/2023)SR-160	0.18
8.23% Rural Electrification Corpn. Ltd. NCD	0.18
(MD 23/01/2025) 8.12% Export Import Bank Of India NCD	
(MD 25/04/2031) SR-T02	0.17
8.80% LIC Housing Finance Ltd NCD (MD 25/01/2029)	0.17
8.50% NHPC Ltd NCD SR-T STRRP K (MD 14/07/2029) 8.70% Power Grid Corporation NCD (MD 15/07/2028) [C]	0.17
8.51% NABARD NCD (MD 19/12/2033) Series Ltif 3C	0.17
8.50% NHPC Ltd NCD SR-T STRRP J (MD 14/07/2028)	0.17
8.14% Nuclear Power Corpn Of India Ltd	0.17
(MD 25/03/2026) SR-X 8.32% Power Grid Corporation Of India Ltd NCD	0.17
(MD 23/12/2025	0.17
7.86% LIC Housing Finance Ltd. NCD (MD 17/05/2027) 6.8975% LIC Housing Finance Ltd NCD (MD 16/11/2023)	0.17
7.20% Power Grid Corporation NCD (MD 09/08/2027)	0.16
6.80% Embassy-Reit NCD MD (07/09/2026)	
[Call-07/03/26]	0.16
7.44% Power Finance Corpn. Ltd. NCD (MD 11/06/2027)	0.16
7.79% Power Finance Corpn. Ltd. NCD (MD 22/07/2030) 8.30% Rural Electrification Corpn. Ltd. NCD	0.15
(MD 10/04/2025)	0.14
8.55% HDFC Ltd NCD (MD 27/03/2029) 8.14% Nuclear Power Corpn Of India Ltd	0.13
(MD 25/03/2027) SR-XX	0.13
8.13% Power Grid Corporation NCD (MD 25/04/2026) [G]	0.13
8.13% Power Grid Corporation NCD (MD 25/04/2025) [F]	0.12
8.13% Power Grid Corporation NCD (MD 25/04/2024) [E]	0.12
7.85% LIC Housing Finance Ltd NCD (MD 18/08/2032) 6.90% Rural Electrification Corpn.Ltd.NCD	0.12
(MD 31/01/2031)204A	0.11
8.70% LIC Housing Finance NCD (MD 23/03/2029) 8.49% L&T Infra Debt Fund Ltd NCD (MD 28/01/2025)	0.11
8.46% HDFC Ltd. NCD MD (15/06/2026)Put 15/07/2017	0.10
SR P - 16	0.10
8.02% BPCL Ltd NCD (MD 11/03/2024) 9.75% Cholamandalam Invt And Fin Co Ltd NCD	0.09
(MD 23/08/2028)	0.09
8.85% Power Finance Corpn. Ltd. NCD (MD 25/05/2029) 9.50% Gruh Finance Ltd NCD (MD 30/10/28) F 016	0.09
8.67% Power Finance Corporation Ltd NCD Bs-179	
(MD18/11/2028)	0.09
8.54% NHPC Ltd NCD (MD 26/11/2029) (SR S2) 9.25% Power Grid Corporation Ltd NCD (MD 09/03/2027)	0.09
8.37% Rural Electrification Corpn. Ltd. NCD	0.09
(MD 07/12/2028) 8 54% NHPC Ltd NCD (MD 26/11/2028) (SP 52)	
8.54% NHPC Ltd NCD (MD 26/11/2028) (SR S2) 8.55% Rural Electrification Corpn.Ltd.NCD	0.09
(MD 09/08/2028)	0.09
8.40% IRFC NCD (MD 08/01/2029)	0.09
8.35% IRFC NCD (MD 13/03/2029)	0.09
8.54% NHPC Ltd NCD (MD 26/11/2027) (Sr S2) 8.15% Power Grid Corporation NCD (MD 09/03/2030).	0.09
8.65% India Infradebt Ltd NCD (MD 21/03/2026) Series li	0.09
8.40% Nuclear Power Corp Of India Ltd (B)	0.08
(MD 28/11/2026) Se 8 54% NHPC Ltd NCD (MD 26/11/2026) (SP 52)	
8.54% NHPC Ltd NCD (MD 26/11/2026) (SR S2)	0.08
8.50% NHPC Ltd NCD SR-T STRRP H (MD 14/07/2026)	0.08

9.70% HDB Fin.Ser.Ltd NCD 7-II S-2014/1/7Sub 0.08 9.39% Power Finance Corporation Ltd NCD 0.08 9.30% HDFC Ltd. NCD MD (28/08/2024) 0.08 9.30% HDFC Ltd. NCD MD (28/08/2024) 0.08 7.93% Power Finance Corporation NLD (MD 20/05/2027) [K] 0.08 5.49% HHPC Ltd NCD (MD 26/11/2024) (SR 52) 0.08 5.49% HHPC Ltd NCD (MD 26/11/2024) (SR 51) 0.08 5.49% HHPC Ltd NCD (MD 26/11/2024) (SR 51) 0.08 8.49% NHPC Ltd NCD (MD 26/11/2024) (SR 52) 0.08 8.49% NHPC Ltd NCD (MD 26/11/2023) (SR 52) 0.08 8.49% Power Grid Corporation NCD (MD 20/05/2025) [I] 0.08 9.39% Power Grid Corporation NCD (MD 20/05/2024) [H] 0.08 5.49% NHPC Ltd NCD (MD 26/11/2023) (SR 51) 0.08 7.43% Power Finance Corp. Itd. NCD (MD 25/02/2030) 0.08 7.43% Power Forance Corp. Of India Ltd 0.08 7.43% Power Forance Corp. Of India Ltd 0.08 7.25% Nuclear Power Corp. Of India Ltd 0.08 7		
(MD 20/05/2024) 0.08 9.39% Power Finance Corporation Ltd NCD 0.08 9.34% HDPC Ltd. NCD MD (28/08/2024) 0.08 9.39% India Infradebt Ltd NCD (MD 19/05/2024) Series 1 0.08 7.98% Power Finance Corporation Ltd (MD 15/07/2030) 0.08 7.93% Power Grid Corporation NCD (MD 20/05/2027) [K] 0.08 8.49% NHPC Ltd NCD (MD 26/11/2024) (SR S1) 0.08 8.49% NHPC Ltd NCD (MD 26/11/2024) (SR S1) 0.08 8.49% NHPC Ltd NCD (MD 26/05/2025) [J] 0.08 8.15% Power Grid Corporation NCD (MD 20/05/2025) [J] 0.08 9.35% NHPC Ltd NCD (MD 26/11/2023) (SR S2) 0.08 7.93% Power Grid Corporation NCD (MD 25/02/2039) 0.08 7.43% Power Finance Corpo Of India Ltd 0.08 7.43% Power Finance Corpo Of India Ltd 0.08 7.43% Nuclear Power Corpo Of India Ltd 0.08 7.43% Nuclear Power Corpo Of India Ltd 0.08 7.25% Nuclear Power Corpo Of		0.08
(MD 27/08/2024) 0.08 9.34% HDFC Ltd. NCD MD (28/08/2024) 0.08 7.68% Power Finance Corporation Ltd (MD 15/07/2030) 0.08 7.33% Power Grid Corporation NCD (MD 20/05/2027) [K] 0.08 8.49% NHPC Ltd NCD (MD 26/11/2024) (SR S2) 0.08 8.49% NHPC Ltd NCD (MD 26/11/2024) (SR S1) 0.08 7.33% Power Grid Corporation NCD (MD 20/05/2025) [J] 0.08 8.60% Power Finance Corporation Ltd NCD 0.08 8.15% Power Grid Corporation NCD (MD 20/05/2025) [J] 0.08 8.54% NHPC Ltd NCD (MD 26/11/2023) (SR S2) 0.08 7.93% Power Grid Corporation NCD (MD 20/05/2025) [I] 0.08 7.43% NHPC Ltd NCD (MD 26/11/2023) (SR S2) 0.08 7.43% Power Finance Corporation NCD (MD 20/05/2024) [H] 0.08 7.43% Nuclear Power Corp Of India Ltd 0.08 7.43% Nuclear Power Corp Of India Ltd 0.08 7.25% Nuclear Power Corp Of India Ltd NCD 0.07 7.25% Nuc		
9.30% India Infradebt Ltd NCD (MD 19/06/2024) Series I 0.08 7.58% Power Finance Corporation NLD (MD 12/07/2030) 0.08 8.7401 0.08 9.39% Power Grid Corporation NLD (MD 20/05/2027) [K] 0.08 8.49% NHPC Ltd NCD (MD 26/11/2024) (SR S1) 0.08 8.49% NHPC Ltd NCD (MD 26/11/2024) (SR S1) 0.08 8.50% Power Grid Corporation NLD (MD 20/05/2025) [J] 0.08 9.39% Power Grid Corporation NLD (MD 20/05/2025) [I] 0.08 9.39% Power Grid Corporation NLD (MD 20/05/2025) [I] 0.08 9.39% Power Grid Corporation NLD (MD 20/05/2025) [I] 0.08 9.39% Power Finance Corpn. Ltd. NLD (MD 25/02/2030) 0.08 7.41% Power Finance Corpn. Ltd. NLD (MD 25/02/2030) 0.08 7.25% Nuclear Power Corpn Of India Ltd 0.08 7.25% Nuclear Power Corpn Of India Ltd NCD 0.08 7.25% Nuclear Power Corpn Of India Ltd NCD 0.08 7.25% Nuclear Power Corpn Of India Ltd NCD 0.08 7.25% Nuclear Power Corpn Of India Ltd NCD 0.08 <td></td> <td>0.08</td>		0.08
7.6% Power Finance Corporation Ltd (MD 15/07/2030) 0.08 Sr 201	9.34% HDFC Ltd. NCD MD (28/08/2024)	0.08
Sr 201 0.08 7.93% Power Grid Corporation NCD (MD 20/05/2027) [K] 0.08 8.54% NHPC Ltd NCD (MD 26/11/2024) (SR 52) 0.08 8.49% NHPC Ltd NCD (MD 26/11/2024) (SR 51) 0.08 8.15% Power Grid Corporation NCD (MD 20/05/2025) [J] 0.08 8.15% Power Grid Corporation NCD (MD 20/05/2025) [J] 0.08 8.15% Power Grid Corporation NCD (MD 20/05/2025) [J] 0.08 8.54% NHPC Ltd NCD (MD 26/11/2023) (SR 52) 0.08 7.93% Power Grid Corporation NCD (MD 20/05/2025) [J] 0.08 7.41% Power Finance Corpn 10 India Ltd 0.08 7.45% Nuclear Power Corpn 01 India Ltd 0.08 7.25% Nuclear Power Corpn 01 Indi		0.08
7.93% Power Grid Corporation NCD (MD 20/05/2027) [K] 0.08 8.54% NHPC Ltd NCD (MD 26/11/2024) (SR S2) 0.08 8.49% NHPC Ltd NCD (MD 26/11/2024) (SR S1) 0.08 8.60% Power Finance Corporation NCD (MD 20/05/2025) [J] 0.08 8.15% Power Grid Corporation NCD (MD 20/05/2025) [J] 0.08 8.15% Power Grid Corporation NCD (MD 20/05/2025) [J] 0.08 8.54% NHPC Ltd NCD (MD 26/11/2023) (SR S2) 0.08 7.93% Power Grid Corporation NCD (MD 20/05/2024) [H] 0.08 7.45% Nuclear Power Corpn Of India Ltd 0.08 7.45% Nuclear Power Corpn Of India Ltd 0.08 7.25% Nuclear Power Grop Of India Ltd 0.08 7.25% Nuclear Power Grop Of India Ltd NCD 0.08 7.25% Nuclear Power Grop Of India Ltd NCD 0.08		0.08
8.54% NHPC Ltd NCD (MD 26/11/2024) (SR S2) 0.08 8.49% NHPC Ltd NCD (MD 26/11/2024) (SR S1) 0.08 7.93% Power Grid Corporation NCD (MD 20/05/2025) [J] 0.08 8.60% Power Finance Corporation NCD (MD 20/05/2025) [I] 0.08 7.93% Power Grid Corporation NCD (MD 20/05/2025) [I] 0.08 5.49% NHPC Ltd NCD (MD 26/11/2023) (SR S2) 0.08 5.49% NHPC Ltd NCD (MD 26/11/2023) (SR S1) 0.08 7.41% Power Finance Corp. Ltd. NCD (MD 25/02/2030) 0.08 7.25% Nuclear Power Corp Of India Ltd 0.08 7.25% Nuclear Power Corp Of India Ltd NCD 0.08 7.40% PDFC Ltd NCD (MD 28/02/2030) 0.08 8.30% LIC Housing Finance Ltd. NCD (MD 21/08/2026) 0.07 7.53% Ultratech Cement Ltd NCD (MD 21/08/2026) 0.07 <td< td=""><td></td><td>0.08</td></td<>		0.08
7.93% Power Grid Corporation NCD (MD 20/05/2026) [J] 0.08 8.56% Power Finance Corporation NCD (MD 09/03/2025) 0.08 8.15% Power Grid Corporation NCD (MD 20/05/2025) [J] 0.08 7.93% Power Grid Corporation NCD (MD 20/05/2024) [H] 0.08 8.49% NHPC Ltd NCD (MD 26/11/2023) (SR S1) 0.08 8.49% NHPC Ltd NCD (MD 26/11/2023) (SR S1) 0.08 7.25% Nuclear Power Corpn Of India Ltd 0.08 7.25% Nuclear Power Corp Of India Ltd 0.08 7.25% Nuclear Power Corporation NCD (MD 24/02/2028) 0.07 7.25% Nuclear Power Corporation NCD (MD 24/02/2028) 0.06 8.32% Power Grid Corporation NCD (MD 24/02/2028) 0.06 8.32% Power Grid Corporation NCD (MD 24/02/2028)		0.08
7.93% Power Grid Corporation NCD (MD 20/05/2026) [J] 0.08 8.56% Power Finance Corporation NCD (MD 09/03/2025) 0.08 8.15% Power Grid Corporation NCD (MD 20/05/2025) [J] 0.08 7.93% Power Grid Corporation NCD (MD 20/05/2024) [H] 0.08 8.49% NHPC Ltd NCD (MD 26/11/2023) (SR S1) 0.08 8.49% NHPC Ltd NCD (MD 26/11/2023) (SR S1) 0.08 7.25% Nuclear Power Corpn Of India Ltd 0.08 7.25% Nuclear Power Corp Of India Ltd 0.08 7.25% Nuclear Power Corporation NCD (MD 24/02/2028) 0.07 7.25% Nuclear Power Corporation NCD (MD 24/02/2028) 0.06 8.32% Power Grid Corporation NCD (MD 24/02/2028) 0.06 8.32% Power Grid Corporation NCD (MD 24/02/2028)	8.49% NHPC Ltd NCD (MD 26/11/2024) (SR S1)	0.08
8.60% Power Finance Corporation Ltd NCD 0.08 M.D.07/08/2024) 0.08 8.15% Power Grid Corporation NCD (MD 09/03/2025) 0.08 7.93% Power Grid Corporation NCD (MD 20/05/2024) [H] 0.08 8.49% NHPC Ltd NCD (MD 26/11/2023) (SR S1) 0.08 8.49% NHPC Ltd NCD (MD 26/11/2023) (SR S1) 0.08 8.49% NHPC Ltd NCD (MD 25/11/2023) (SR S1) 0.08 7.25% Nuclear Power Corpn Of India Ltd 0.08 7.25% Nuclear Power Corpn Of India Ltd NCD 0.08 7.25% Nuclear Power Corpn Of India Ltd NCD 0.08 7.25% Nuclear Power Corporation NCD (MD 24/02/2028) 0.07 7.25% Nuclear Power Corporation NCD (MD 24/02/2028) 0.07 7.25% Nuclear Power Corporation NCD (MD 24/02/2028) 0.07 7.75% HDFC Ltd NCD A-0		
(MD 07/08/2024) 0.08 8.15% Power Grid Corporation NCD (MD 09/03/2025) 0.08 7.33% Power Grid Corporation NCD (MD 20/05/2025) [J) 0.08 7.33% Power Grid Corporation NCD (MD 20/05/2024) [H] 0.08 7.43% Power Grid Corporation NCD (MD 20/05/2024) [H] 0.08 7.43% Power Finance Corp. Ltd. NCD (MD 25/02/2030) 0.08 7.25% Nuclear Power Corpn Of India Ltd 0.08 7.25% Nuclear Power Corpn Of India Ltd NCD 0.08 7.25% Nuclear Power Corpn Of India Ltd NCD 0.08 7.25% Nuclear Power Corpn Of India Ltd NCD 0.08 7.25% Nuclear Power Corpn Of India Ltd NCD 0.08 7.25% Nuclear Power Corpn Of India Ltd NCD 0.08 7.25% Nuclear Power Corp Of India Ltd NCD 0.07 7.25% Nuclear Power		
7.93% Power Grid Corporation NCD (MD 20/05/2025) [I] 0.08 7.93% Power Grid Corporation NCD (MD 20/05/2024) [H] 0.08 7.93% Power Grid Corporation NCD (MD 20/05/2024) [H] 0.08 8.49% NHPC Ltd NCD (MD 25/11/2023) (SR S1) 0.08 7.41% Power Finance Corpn. Ltd. NCD (MD 25/02/2030) 0.08 7.25% Nuclear Power Corpn Of India Ltd 0.08 7.25% Nuclear Power Corp Of India Ltd NCD 0.08 7.25% Nuclear Power Corp Of India Ltd NCD 0.08 7.25% Nuclear Power Corp Of India Ltd NCD 0.08 7.25% Nuclear Power Corp Of India Ltd NCD 0.08 7.25% Nuclear Power Corp Of India Ltd NCD 0.08 7.25% Nuclear Power Corp Of India Ltd NCD 0.08 7.25% Unclear Power Cord Corporation NCD (MD 24/02/2025) 0.07 </td <td></td> <td>0.08</td>		0.08
8.54% NHPC Ltd NCD (MD 26/11/2023) (SR S2) 0.08 7.33% Power Grid Corporation NCD (MD 20/05/2024) [H] 0.08 7.41% Power Finance Corpn. Ltd. NCD (MD 25/02/2030) 0.08 7.25% Nuclear Power Corpn Of India Ltd 0.08 7.60% Axis Bank Ltd NCD (MD 20/10/2023) 0.08 7.25% Nuclear Power Corpn Of India Ltd 0.08 7.25% Nuclear Power Corpn Of India Ltd 0.08 7.25% Nuclear Power Corp Of India Ltd 0.08 7.25% Nuclear Power Corp Of India Ltd 0.08 7.40% HDFC Ltd NCD (MD 28/02/2030) 0.08 7.40% HDFC Ltd NCD (MD 17/06/2030) 0.08 7.33% Power Grid Corporation NCD (MD 24/02/2025) 0.07 7.75% HDFC Ltd NCD (MD 28/02(2027) 0.07 7.53% Ultratech Cernent Ltd NCD (MD 12/07/2024) 0.06 8.34% Power Finance Corporation NCD (MD 25/03/2028) 0.06 8.34% Power Finance Corporation N		0.08
7.93% Power Grid Corporation NCD (MD 20/05/2024) [H] 0.08 8.49% NHPC Ltd NCD (MD 26/11/2023) (SR S1) 0.08 7.41% Power Finance Corpn Ltd. NCD (MD 25/02/2030) 0.08 7.25% Nuclear Power Corpn Of India Ltd 0.08 7.25% Nuclear Power Corpn Of India Ltd NCD 0.08 7.25% Nuclear Power Corpn Of India Ltd NCD 0.08 7.25% Nuclear Power Corp Of India Ltd NCD 0.08 7.25% NDEC Ltd NCD (MD 28/02/2030) 0.08 8.32% Power Grid Corporation NCD (MD 24/02/2025) 0.07 7.75% HDFC Ltd NCD A0-08 MD (28/06/2027) 0.07 7.75% HDFC Ltd NCD A0-08 MD (28/06/2027) 0.07 7.53% Ultratech Cernent Ltd NCD (MD 25/03/2028) 0.06 8.		
8.49% NHPC Ltd NCD (MD 26/11/2023) (SR S1) 0.08 7.41% Power Finance Corpn. Ltd. NCD (MD 25/02/2030) 0.08 7.25% Nuclear Power Corpn Of India Ltd 0.08 (MD 15/12/2031) SR X 0.08 7.25% Nuclear Power Corpn Of India Ltd 0.08 (MD 15/12/2030) SR X 0.08 7.25% Nuclear Power Corpn Of India Ltd 0.08 (MD 15/12/2029) SR X 0.08 7.25% Nuclear Power Corpn Of India Ltd 0.08 7.25% Nuclear Power Corpn Of India Ltd 0.08 7.25% Nuclear Power Corpn Of India Ltd 0.08 7.25% Nuclear Power Corpn Of India Ltd NCD 0.08 7.25% Nuclear Power Corp Of India Ltd NCD 0.08 7.25% Nuclear Power Corp Of India Ltd NCD 0.08 8.32% Power Fird Corporation Of India Ltd NCD 0.08 8.32% Power Firance Ltd. NCD (MD 24/02/2025) 0.07 7.50% Grasim Industries Ltd. NCD (MD 24/02/2025) 0.07 7.50% Grasim Industries Ltd. NCD (MD 02/06/2024) 0.07 7.25% NUBABAD NCD Sr 22B (MD 23/07/2024) 0.06 8.45% Baja Finance Limited Sub Tire Ii NCD 0.05 0.05% Mats Mahindra Prime Ltd NCD (MD 12/07/2029) 0.05		
7.41% Power Finance Corpn Of India Ltd 0.08 7.25% Nuclear Power Corpn Of India Ltd 0.08 (MD 15/12/2031) SR-X 0.08 7.25% Nuclear Power Corpn Of India Ltd 0.08 (MD 15/12/2029) SR-X 0.08 7.25% Nuclear Power Corpn Of India Ltd 0.08 (MD 15/12/2029) SR-X 0.08 7.25% Nuclear Power Corpn Of India Ltd 0.08 7.25% Nuclear Power Corpn Of India Ltd 0.08 7.25% Nuclear Power Corpn Of India Ltd 0.08 7.25% Nuclear Power Corpn Of India Ltd NCD 0.08 7.25% Nuclear Power Grop Of India Ltd NCD 0.08 7.25% Nuclear Power Grop Of India Ltd NCD 0.08 7.35% Power Grid Corporation Of India Ltd NCD 0.08 7.35% Power Grid Corporation Of India Ltd NCD 0.08 7.35% Diver Grid Corporation NCD (MD 24/02/2025) 0.07 7.75% NABARD NCD Sr 228 (MD 23/07/2024) 0.06 8.45% Bajaj Finance Limited Sub Tier Ii NCD 0.05 9.37% Power Finance Corporation Ltd NCD (MD 11/06/2030) 0.05 7.45% Power Finance Corporation Ltd NCD (MD 12/07/2024) 0.05 8.50% Nuclear Power Corp Of India Ltd (E) 0.05 9.37% Power Finance Corporation NCD (MD		
7.25% Nuclear Power Corpn Of India Ltd 0.08 7.25% Nuclear Power Corpn Of India Ltd NCD 0.08 8.32% Power Grid Corporation Of India Ltd NCD 0.08 8.32% Power Grid Corporation NCD (MD 24/02/2025) 0.07 7.75% HDFC Ltd. NCD AA-008 MD (28/06/2027) 0.07 7.75% HDFC Ltd. NCD AA-008 MD (28/06/2027) 0.07 7.53% Ultratech Cement Ltd NCD (MD 23/07/2024) 0.06 8.45% Baja Finance Ltd. NCD (MD 12/07/2024) 0.06 8.45% Baja Finance Corporation Ltd NCD (MD 11/06/2030) 0.05 7.75% Power Finance Corporation Ltd NCD (MD 11/06/2030) 0.05 7.75% Power Finance Corporation NLD (MD 11/07/2024) 0.05 8.40% Nuclear Power Corp Of India Ltd (E) 0.05 9.37% Power Finance Corporation NLD (MD 19/07/2024) <		
(MD 15/12/2031) SR-X 0.08 7.25% Nuclear Power Corpn Of India Ltd 0.08 (MD 15/12/2029) SR-X 0.08 7.25% Nuclear Power Corpn Of India Ltd 0.08 (MD 15/12/2029) SR-X 0.08 7.25% Nuclear Power Corpn Of India Ltd 0.08 (MD 15/12/2029) SR-X 0.08 7.25% Nuclear Power Corpn Of India Ltd 0.08 (MD 15/12/2027) SR-X 0.08 7.25% Nuclear Power Corpn Of India Ltd NCD 0.08 8.3% Power Grid Corporation Of India Ltd NCD 0.08 8.3% Power Grid Corporation NCD (MD 24/02/2025) 0.07 Put Optio 0.07 7.75% HDFC Ltd. NCD AA-008 MD (28/06/2027) 0.07 7.75% HDFC Ltd. NCD AA-008 MD (28/06/2027) 0.07 7.60% Grasim Industries Ltd. NCD (MD 04/06/2024) 0.07 7.50% Grasim Industries Ltd. NCD (MD 11/06/2030) 0.05 8.45% Bajaj Finance Lid NCD (MD 12/07/2024) 0.05 9.37% Power Finance Corporation Ltd NCD (MD 11/06/2030) 0.05 7.75% Notelar Power Corp Of India Ltd (E) 0.05 9.37% Power Finance Corporation NCD (MD 25/04/2029) 0.05 9.37% Power Finance		
(MD 15/12/2030) SR-X 0.08 7.25% Nuclear Power Corpn Of India Ltd 0.08 7.40% HDFC Ltd NCD (MD 17/06/2030) 0.08 8.32% Power Grid Corporation Of India Ltd NCD 0.08 (MD 23/12/2030) 0.08 S.50% LIC Housing Finance Ltd. NCD (MD 24/02/2025) 0.07 Put Optio 0.07 7.77% HDFC Ltd. NCD AA-008 MD (28/06/2027) 0.07 7.53% Nuclear Power Grid Corporation Ltd NCD (MD 24/02/2024) 0.06 8.45% Baja Finance Lid. NCD (MD 10/06/2024) 0.07 5.27% NABARD NCD Sr 228 (MD 23/07/2024) 0.05 9.37% Power Finance Corporation Ltd (MD 25/03/2028) 0.05 9.37% Power Finance Corp Of India Ltd (E) 0.05 7.55% Notclear Power Corp Of India Ltd (E) 0.05 9.37% Power Finance Corp Of India Ltd (E) 0.05 9.37% Power Finance Corp Of India Ltd (E) 0.05		0.00
7.25% Nuclear Power Corpn Of India Ltd (MD 15/12/2029) SR-X0.087.25% Nuclear Power Corpn Of India Ltd (MD 15/12/2027) SR-X0.087.25% Nuclear Power Corpn Of India Ltd (MD 15/12/2027) SR-X0.087.25% HDFC Ltd NCD (MD 20/10/2023)0.087.25% HDFC Ltd NCD (MD 17/06/2030)0.088.32% Power Grid Corporation Of India Ltd NCD (MD 23/12/2030)0.087.35% Diver Grid Corporation Of India Ltd NCD (MD 23/12/2030)0.088.50% LIC Housing Finance Ltd. NCD (MD 24/02/2025) Put Optio0.077.75% HDFC Ltd. NCD AA-008 MD (28/06/2027)0.077.75% HDFC Ltd. NCD AA-008 MD (28/06/2024)0.077.50% Grasim Industries Ltd. NCD (MD 24/06/2024)0.068.45% Bajaj Finance Limited Sub Tier Ii NCD (MD 29/09/2026)0.059.37% Power Finance Corporation Ltd NCD (MD 29/09/2026)0.059.37% Power Finance Corporation Ltd NCD (MD 19/08/2024)0.057.5% Power Finance Corporation Ltd NCD (MD 19/08/2024)0.057.5% Power Finance Corporation Ltd NCD (MD 28/11/2029) SE0.058.40% Nouclear Power Corp Of India Ltd (E) (MD 28/11/2029) SE0.058.33% Power Grid Corporation NCD (MD 25/04/2031) [L]0.048.13% Power Grid Corporation NCD (MD 25/04/2032) [J]0.048.13% Power Grid Corporation NCD (MD 25/04/2031) [L]0.048.13% Power Grid Corporation NCD (MD 25/04/2032) [J]		0.08
(MU 15/12/2029) SH-X 0.08 7.25% Nuclear Power Corpn Of India Ltd 0.08 7.25% HDFC Ltd NCD (MD 28/02/2030) 0.08 8.32% Power Grid Corporation Of India Ltd NCD 0.08 8.32% Power Grid Corporation NCD (MD 24/02/2025) 0.07 7.75% HDFC Ltd. NCD AA-008 MD (28/06/2027) 0.07 7.75% HDFC Ltd. NCD AA-008 MD (28/06/2027) 0.07 7.75% HDFC Ltd. NCD AA-008 MD (28/06/2024) 0.07 7.75% HDFC Ltd. NCD AA-008 MD (28/06/2024) 0.07 7.5% Wore Finance Corporation Ltd MD 25/03/2028) 0.06 8.45% Bajaj Finance Limited Sub Tier Ii NCD 0.05 MD 28/09/2026) 0.05 9.37% Power Finance Corporation Ltd NCD 0.05 MD 198/2024) 0.05 7.5% Power Finance Corporation NCD (MD 12/07/2029) 0.05 8.40% Nuclear Power Corp Of India Ltd (E) 0.05 MD 28/11/2029) SE 0.05 5.70% Kotak Mahindra Prime Ltd NCD (MD 19/07/2024) 0.05 8.4		0.00
(MD 15/12/2028) SR-X 0.08 7.60% Axis Bank Ltd NCD (MD 20/10/2023) 0.08 7.25% Nuclear Power Corpn Of India Ltd 0.08 7.25% HDFC Ltd NCD (MD 28/02/2030) 0.08 8.32% Power Grid Corporation Of India Ltd NCD 0.08 8.32% Power Grid Corporation Of India Ltd NCD 0.08 7.43% Power Grid Corporation Of India Ltd NCD 0.08 7.73% HDFC Ltd NCD AA-008 MD (28/06/2027) 0.07 7.73% HDFC Ltd. NCD AA-008 MD (28/06/2027) 0.07 7.75% NABARD NCD Sr 22B (MD 23/07/2024) 0.06 8.45% Bajaj Finance Limited Sub Tier Ii NCD 0.05 9.37% Power Finance Corporation Ltd (MD 25/03/2028) 0.06 8.45% Bajaj Finance Corporation Ltd NCD 0.05 7.75% Power Finance Corporation Ltd NCD 0.05 7.75% Power Finance Corporation Ltd NCD 0.05 7.99% LIC Housing Finance Ltd.NCD (MD 12/07/2029) 0.05 7.99% LIC Housing Finance Ltd.NCD (MD 12/07/2029) 0.05 7.99% LIC Housing Finance Ltd.NCD (MD 12/07/2029) 0.05 7.99% LIC Housing Finance Ltd.NCD (MD 25/04/2031) [L] 0.04 8.13% Power Grid Corporation NCD (MD 25/04/2039) [J] 0.04		U.U8
7.60% Axis Bank Ltd NCD (MD 20/10/2023) 0.08 7.25% Nuclear Power Corp. 0f India Ltd 0.08 7.25% HDFC Ltd NCD (MD 17/06/2030) 0.08 7.25% HDFC Ltd NCD (MD 12/06/2030) 0.08 7.33% Power Grid Corporation Of India Ltd NCD 0.08 7.33% Power Grid Corporation NCD (MD 20/05/2028) [L] 0.08 8.50% LIC Housing Finance Ltd. NCD (MD 24/02/2025) 0.07 7.73% HDFC Ltd. NCD AA-008 MD (28/06/2027) 0.07 7.75% HDFC Ltd. NCD AA-008 MD (28/06/2024) 0.06 8.45% Ultratech Cement Ltd NCD (MD 21/08/2026) 0.07 7.75% NABARD NCD Sr 22B (MD 23/07/2024) 0.06 8.45% Bajaj Finance Limited Sub Tier Ii NCD 0.05 9.37% Power Finance Corporation Ltd (MD 25/03/2028) 0.06 8.45% Bajaj Finance Limited Sub Tier Ii NCD 0.05 9.37% Power Finance Corporation Ltd NCD 0.05 7.75% Power Finance Corpor Ltd. NCD (MD 11/06/2030) 0.05 7.75% Power Finance Corp Of India Ltd (E) 0.05 8.40% Nuclear Power Corp Of India Ltd (E) 0.05 8.76% Notak Mahindra Prime Ltd NCD (MD 19/07/2024) 0.05 5.70% Kotak Mahindra Prime Ltd NCD (MD 25/04/2031) [L] 0.04 8.13% Power Grid Corporation NCD (MD 25/0		0.08
7.25% Nuclear Power Corpn Of India Ltd 0.08 (MD 15/12/2027) SR-X 0.08 7.25% HDFC Ltd NCD (MD 17/06/2030) 0.08 8.32% Power Grid Corporation Of India Ltd NCD 0.08 8.32% Power Grid Corporation Of India Ltd NCD 0.08 8.50% LUC Housing Finance Ltd. NCD (MD 24/02/2025) 0.07 7.77% HDFC Ltd. NCD AA-008 MD (28/06/2027) 0.07 7.77% HDFC Ltd. NCD AA-008 MD (28/06/2027) 0.07 7.60% Grasim Industries Ltd. NCD (MD 04/06/2024) 0.07 5.27% NABARD NCD Sr 22B (MD 23/07/2024) 0.06 8.45% Bajaj Finance Limited Sub Tier Ii NCD 0.05 9.37% Power Finance Corporation Ltd NCD (MD 11/06/2030) 0.05 9.37% Power Finance Corporation Ltd NCD (MD 12/07/2029) 0.05 9.75% Power Finance Corpor Of India Ltd (E) 0.05 9.37% Nouclear Power Corp Of India Ltd (E) 0.05 9.05% Kotak Mahindra Prime Ltd NCD (MD 19/07/2024) 0.05 8.13% Power Grid Corporation NCD (MD 25/04/2031) [L] 0.04 8.13% Power Grid Corporation NCD (MD 25/04/2029) [J] 0.04 8.13% Power Grid Corporation NCD (MD 25/04/2028) [I] 0.04 8.13% Power Grid Corporation NCD (MD 25/04/2028) [I] 0.04 8.13% Power Grid		0,08
(MD 15/12/2027) SR-X 7.25% HDFC Ltd NCD (MD 17/06/2030) 0.08 8.32% Power Grid Corporation Of India Ltd NCD 0.08 8.32% Power Grid Corporation NCD (MD 20/05/2028) [L] 0.08 8.50% LIC Housing Finance Ltd. NCD (MD 24/02/2025) 0.07 7.77% HDFC Ltd. NCD AA-008 MD (28/06/2027) 0.07 7.77% HDFC Ltd. NCD AA-008 MD (28/06/2027) 0.07 7.53% Ultratech Cement Ltd NCD (MD 21/08/2026) 0.07 7.60% Grasim Industries Ltd. NCD (MD 04/06/2024) 0.06 8.45% Bajaj Finance Limited Sub Tier Ii NCD 0.05 9.37% Power Finance Corporation Ltd (MD 25/03/2028) 0.06 8.45% Bajaj Finance Loriprotation Ltd NCD 0.05 7.75% Power Finance Corporation Ltd NCD 0.05 7.75% Power Finance Corpor Df India Ltd (E) 0.05 7.99% LIC Housing Finance Ltd.NCD (MD 12/07/2029) 0.05 7.99% LIC Housing Finance Ltd.NCD (MD 19/07/2024) 0.05 7.99% Nuclear Power Corp Of India Ltd (E) 0.05 8.00% Nuclear Power Corp Of India Ltd (E) 0.05 8.13% Power Grid Corporation NCD (MD 25/04/2031) [L] 0.04 8.13% Power Grid Corporation NCD (MD 25/04/2023) [M] 0.04 <t< td=""><td>· · · ·</td><td></td></t<>	· · · ·	
7.40% HDFC Ltd NCD (MD 28/02/2030) 0.08 8.32% Power Grid Corporation Of India Ltd NCD 0.08 (MD 23/12/2030) 0.08 7.33% Power Grid Corporation NCD (MD 20/05/2028) [L] 0.08 8.50% LIC Housing Finance Ltd. NCD (MD 24/02/2025) 0.07 Put Optio 0.07 7.73% HDFC Ltd. NCD AA-008 MD (28/06/2027) 0.07 7.60% Grasim Industries Ltd. NCD (MD 24/06/2024) 0.07 5.27% NABARD NCD Sr 22B (MD 23/07/2024) 0.06 8.45% Bajaj Finance Limited Sub Tier Ii NCD 0.05 9.37% Power Finance Corporation Ltd NCD (MD 12/03/2028) 0.05 9.37% Power Finance Corporation Ltd NCD (MD 11/06/2030) 0.05 7.59% Dower Finance Corporation Ltd NCD (MD 12/07/2029) 0.05 7.59% Power Finance Corporation NCD (MD 12/07/2029) 0.05 9.04 28/11/2029) SE 0.05 5.70% Kotak Mahindra Prime Ltd NCD (MD 19/07/2024) 0.05 8.13% Power Grid Corporation NCD (MD 25/04/2030) [K] 0.04 8.13% Power Grid Corporation NCD (MD 25/04/2030) [K] 0.04 8.13% Power Grid Corporation NCD (MD 25/04/2029) [J] 0.04 8.13% Power Grid Corporation NCD (MD 25/04/2027) [H] 0.04	(MD 15/12/2027) SR-X	
8.32% Power Grid Corporation Of India Ltd NCD 0.08 (MD 23/12/2030) 0.08 7.93% Power Grid Corporation NCD (MD 20/05/2028) [L] 0.08 8.50% LUC Housing Finance Ltd. NCD (MD 24/02/2025) 0.07 7.77% HDFC Ltd. NCD AA-008 MD (28/06/2027) 0.07 7.53% Ultratech Cement Ltd NCD (MD 21/08/2026) 0.07 7.60% Grasim Industries Ltd. NCD (MD 04/06/2024) 0.06 8.45% Bajaj Finance Corporation Ltd (MD 25/03/2028) 0.06 8.45% Bajaj Finance Corporation Ltd NCD 0.05 9.37% Power Finance Corporation Ltd NCD 0.05 7.75% Power Finance Corporation Ltd NCD 0.05 7.99% LIC Housing Finance Ltd.NCD (MD 12/07/2029) 0.05 7.99% LIC Housing Finance Ltd.NCD (MD 12/07/2029) 0.05 7.99% LIC Housing Finance Ltd.NCD (MD 19/07/2024) 0.05 8.40% Nuclear Power Corp Of India Ltd (E) 0.05 8.50% NHPC Ltd NCD SR-T STRRP L (MD 14/07/2030) 0.04 8.13% Power Grid Corporation NCD (MD 25/04/2031) [L] 0.04 8.13% Power Grid Corporation NCD (MD 25/04/2028) [J] 0.04 8.13% Power Grid Corporation NCD (MD 25/04/2029) [J] 0.04 8.13% Power Grid Corporation NCD (MD 25/04/20		
(MD 23/12/2030) U.08 7.93% Power Grid Corporation NCD (MD 20/05/2028) [L] 0.08 8.50% LIC Housing Finance Ltd. NCD (MD 24/02/2025) 0.07 7.77% HDFC Ltd. NCD AA-008 MD (28/06/2027) 0.07 7.75% Ultratech Cement Ltd NCD (MD 21/08/2026) 0.07 7.53% Ultratech Cement Ltd NCD (MD 21/08/2026) 0.07 5.27% NABARD NCD Sr 22B (MD 23/07/2024) 0.06 8.45% Bajaj Finance Limited Sub Tier Ii NCD 0.05 9.37% Power Finance Corporation Ltd NCD 0.05 9.37% Power Finance Corporation Ltd NCD 0.05 7.75% Power Finance Corpor Ltd. NCD (MD 11/06/2030) 0.05 7.75% Power Finance Corpor Of India Ltd (E) 0.05 8.40% Nuclear Power Corp Of India Ltd (E) 0.05 8.00% Nuclear Power Corp Of India Ltd (E) 0.05 8.00% NHC Ltd NCD SR-T STRRP L (MD 14/07/2030) 0.04 8.13% Power Grid Corporation NCD (MD 25/04/2031) [L] 0.04 8.13% Power Grid Corporation NCD (MD 25/04/2028) [I] 0.04 8.13% Power Grid Corporation NCD (MD 25/04/2028) [I] 0.04 8.13% Power Grid Corporation NCD (MD 25/04/2028) [I] 0.04 8.13% Power Grid Corporation NCD (MD 25/04/2027) [H]		0.08
7.93% Power Grid Corporation NCD (MD 20/05/2028) [L] 0.08 8.50% LIC Housing Finance Ltd. NCD (MD 24/02/2025) 0.07 7.77% HDFC Ltd. NCD AA-008 MD (28/06/2027) 0.07 7.53% Ultratech Cement Ltd NCD (MD 21/08/2026) 0.07 7.60% Grasim Industries Ltd. NCD (MD 21/08/2026) 0.07 5.27% NABARD NCD Sr 22B (MD 23/07/2024) 0.06 8.45% Bajaj Finance Corporation Ltd (MD 25/03/2028) 0.06 8.45% Bajaj Finance Corporation Ltd NCD 0.05 9.37% Power Finance Corporation Ltd NCD 0.05 9.37% Power Finance Corporation Ltd NCD (MD 11/06/2030) 0.05 7.75% Power Finance Corp. Ltd. NCD (MD 12/07/2029) 0.05 7.99% LIC Housing Finance Ltd.NCD (MD 19/07/2024) 0.05 8.40% Nuclear Power Corp Of India Ltd (E) 0.05 MD 28/11/2029) SE 0.05 5.70% Kotak Mahindra Prime Ltd NCD (MD 19/07/2024) 0.04 8.13% Power Grid Corporation NCD (MD 25/04/2030) [K] 0.04 8.13% Power Grid Corporation NCD (MD 25/04/2028) [J] 0.04 8.13% Power Grid Corporation NCD (MD 25/04/2027) [H] 0.04 8.13% Power Grid Corporation NCD (MD 25/04/2027) [H] 0.04 8.13% Power Grid Corporation NCD (MD 25/04/2027) [J] 0.04 <t< td=""><td></td><td>0.08</td></t<>		0.08
Put Optio 0.07 7.77% HDFC Ltd. NCD AA-008 MD (28/06/2027) 0.07 7.53% Ultratech Cement Ltd NCD (MD 21/08/2026) 0.07 7.60% Grasim Industries Ltd. NCD (MD 04/06/2024) 0.06 8.94% Power Finance Corporation Ltd (MD 25/03/2028) 0.06 8.45% Bajaj Finance Limited Sub Tier Ii NCD 0.05 9.37% Power Finance Corporation Ltd NCD 0.05 9.37% Power Finance Corporation Ltd NCD 0.05 7.75% Power Finance Corporation Ltd NCD (MD 11/06/2030) 0.05 7.75% Power Finance Corpor Of India Ltd (E) 0.05 8.40% Nuclear Power Corp Of India Ltd (E) 0.05 8.70% Kotak Mahindra Prime Ltd NCD (MD 19/07/2024) 0.05 8.70% NHPC Ltd NCD Sr. TSTRRP L (MD 14/07/2030) 0.04 8.13% Power Grid Corporation NCD (MD 25/04/2031) [L] 0.04 8.13% Power Grid Corporation NCD (MD 25/04/2028) [J] 0.04 8.13% Power Grid Corporation NCD (MD 25/04/2027) [H] 0.04 8.13% Power Grid Corporation NCD (MD 25/04/2027) [H] 0.04 8.13% Power Finance Corpn. Ltd NCD 0.03 8.93% Power Finance Corpn. Ltd. NCD (MD 29/09/2035) 0.03 8.93% Power Finance Corpn. Ltd. NCD (MD 29/09/2035)	7.93% Power Grid Corporation NCD (MD 20/05/2028) [L]	0.08
Put Optio 7.77% HDFC Ltd. NCD AA-008 MD (28/06/2027) 0.07 7.53% Ultratech Cement Ltd NCD (MD 21/08/2026) 0.07 7.53% Ultratech Cement Ltd NCD (MD 21/08/2026) 0.07 5.27% NABARD NCD Sr 22B (MD 23/07/2024) 0.06 8.44% Power Finance Corporation Ltd (MD 25/03/2028) 0.06 8.45% Bajaj Finance Limited Sub Tier Ii NCD 0.05 9.37% Power Finance Corporation Ltd NCD 0.05 9.37% Power Finance Corp. Ltd. NCD (MD 11/06/2030) 0.05 7.75% Power Finance Corp. Ltd. NCD (MD 12/07/2029) 0.05 7.99% LIC Housing Finance Ltd.NCD (MD 19/07/2029) 0.05 5.70% Kotak Mahindra Prime Ltd NCD (MD 19/07/2024) 0.05 8.50% NHPC Ltd NCD SR-T STRRP L (MD 14/07/2030) 0.04 8.13% Power Grid Corporation NCD (MD 25/04/2031) [L] 0.04 8.13% Power Grid Corporation NCD (MD 25/04/2029) [J] 0.04 8.13% Power Grid Corporation NCD (MD 25/04/2027) [H] 0.04 8.13% Power Grid Corporation NCD (MD 25/04/2027) [H] 0.04 8.13% Power Grid Corporation NCD (MD 25/04/2027) [H] 0.04 8.13% Power Grid Corporation NCD (MD 25/04/2027) [H] 0.04 8.13% Power Finance Corpn. Ltd. NCD (MD 29/09/2035) 0		0.07
7.53% Ultratech Cement Ltd NCD (MD 21/08/2026) 0.07 7.60% Grasim Industries Ltd. NCD (MD 04/06/2024) 0.07 5.27% NABARD NCD Sr 22B (MD 23/07/2024) 0.06 8.45% Bajaj Finance Corporation Ltd (MD 25/03/2028) 0.06 8.45% Bajaj Finance Limited Sub Tier Ii NCD 0.05 9.37% Power Finance Corporation Ltd NCD 0.05 7.75% Power Finance Corporation Ltd NCD 0.05 7.75% Power Finance Corpor Ltd. NCD (MD 11/06/2030) 0.05 7.75% Power Finance Corpor I India Ltd (E) 0.05 8.40% Nuclear Power Corp Of India Ltd (E) 0.05 8.70% Kotak Mahindra Prime Ltd NCD (MD 19/07/2024) 0.05 8.70% Notelear Power Corp Of India Ltd (E) 0.04 8.13% Power Grid Corporation NCD (MD 25/04/2031) [L] 0.04 8.13% Power Grid Corporation NCD (MD 25/04/2030) [K] 0.04 8.13% Power Grid Corporation NCD (MD 25/04/2028) [I] 0.04 8.13% Power Grid Corporation NCD (MD 25/04/2028) [I] 0.04 8.13% Power Finance Corpn. Ltd. NCD (MD 25/04/2028) [I] 0.04 8.13% Power Finance Corpn. Ltd. NCD (MD 29/09/2035) 0.03 7.45% Power Finance Corpn. Ltd. NCD (MD 29/09/2035) 0.03 7.35% Neover Finance Corpn. Ltd. NCD (MD 29/09/2035) 0.03 </td <td></td> <td></td>		
7.60% Grasim Industries Ltd. NCD (MD 04/06/2024) 0.07 5.27% NABARD NCD Sr 22B (MD 23/07/2024) 0.06 8.94% Power Finance Corporation Ltd (MD 25/03/2028) 0.06 8.45% Bajaj Finance Limited Sub Tier li NCD 0.05 9.37% Power Finance Corporation Ltd NCD 0.05 9.37% Power Finance Corporation Ltd NCD 0.05 7.75% Power Finance Corpor. Ltd. NCD (MD 11/06/2030) 0.05 7.75% Power Finance Corpor. Ltd. NCD (MD 12/07/2029) 0.05 7.99% LIC Housing Finance Ltd.NCD (MD 19/07/2024) 0.05 8.40% Nuclear Power Corp Of India Ltd (E) 0.05 S.70% Kotak Mahindra Prime Ltd NCD (MD 19/07/2024) 0.05 8.50% NHPC Ltd NCD SR-T STRRP L (MD 14/07/2030) 0.04 8.13% Power Grid Corporation NCD (MD 25/04/2031) [L] 0.04 8.13% Power Grid Corporation NCD (MD 25/04/2028) [J] 0.04 8.13% Power Grid Corporation NCD (MD 25/04/2027) [H] 0.04 8.13% Power Finance Corpn Ltd NCD 0.04 8.13% Power Finance Corpn. Ltd. NCD (MD 29/09/2035) 0.03 8.35% LIC Housing Finance Ltd. NCD (MD 29/09/2035) 0.03 7.35% Power Finance Corpn. Ltd. NCD (MD 14/08/2025) 0.03 7.34% Power Grid Corporation Of India Ltd NCD 0.03 <td></td> <td></td>		
5.27% NABARD NCD Sr 22B (MD 23/07/2024) 0.06 8.44% Power Finance Corporation Ltd (MD 25/03/2028) 0.06 8.45% Baja Finance Limited Sub Tier Ii NCD 0.05 9.37% Power Finance Corporation Ltd NCD 0.05 9.37% Power Finance Corporation Ltd NCD 0.05 7.75% Power Finance Corpn. Ltd. NCD (MD 11/06/2030) 0.05 7.99% LIC Housing Finance Ltd.NCD (MD 12/07/2029) 0.05 8.40% Nuclear Power Corp Of India Ltd (E) 0.05 9.70% Kotak Mahindra Prime Ltd NCD (MD 19/07/2024) 0.05 8.50% NHPC Ltd NCD SR-T STRRP L (MD 14/07/2030) 0.04 8.13% Power Grid Corporation NCD (MD 25/04/2031) [L] 0.04 8.13% Power Grid Corporation NCD (MD 25/04/2029) [J] 0.04 8.13% Power Grid Corporation NCD (MD 25/04/2029) [J] 0.04 8.13% Power Grid Corporation NCD (MD 25/04/2027) [H] 0.04 8.13% Power Grid Corporation NCD (MD 25/04/2027) [H] 0.04 8.13% Power Finance Corpn Ltd NCD 0.03 8.98% Power Finance Corpn Ltd. NCD (MD 29/09/2035) 0.03 8.93% Power Finance Corpn Ltd. NCD (MD 14/08/2025) 0.03 8.93% Power Finance Corpn NLD (MD 14/08/2025) 0.03 8.93% Power Fina		
8.45% Bajaj Finance Limited Sub Tier li NCD 0.05 (MD 29/09/2026) 0.05 9.37% Power Finance Corporation Ltd NCD 0.05 7.75% Power Finance Corporation Ltd NCD 0.05 7.75% Power Finance Corp. Ltd. NCD (MD 11/06/2030) 0.05 7.75% Power Finance Corp. Ltd. NCD (MD 12/07/2029) 0.05 9.40% Nuclear Power Corp 0f India Ltd (E) 0.05 8.40% Nuclear Power Corp 0f India Ltd (E) 0.05 8.50% NHPC Ltd NCD SR-T STRRP L (MD 14/07/2030) 0.04 8.13% Power Grid Corporation NCD (MD 25/04/2031) [L] 0.04 8.13% Power Grid Corporation NCD (MD 25/04/2030) [K] 0.04 8.13% Power Grid Corporation NCD (MD 25/04/2029) [J] 0.04 8.13% Power Grid Corporation NCD (MD 25/04/2029) [J] 0.04 8.13% Power Grid Corporation NCD (MD 25/04/2029) [J] 0.04 8.13% Power Grid Corporation NCD (MD 25/04/2027) [H] 0.04 8.13% Power Finance Corpn. Ltd NCD 0.04 8.13% Power Finance Corpn. Ltd NCD 0.04 8.13% Power Finance Corpn. Ltd NCD (MD 29/09/2035) 0.03 7.55% NHPC Ltd NCD SR-V2 STRRP E (MD 06/06/2027) 0.04 7.85% Power Finance Corpn. Ltd. NCD (MD 14/08/2025)		0.06
(MD 29/99/2026) U.05 9.37% Power Finance Corporation Ltd NCD 0.05 7.75% Power Finance Corporation Ltd NCD 0.05 7.75% Power Finance Corporation Ltd NCD (MD 11/06/2030) 0.05 7.79% Power Finance Corpn. Ltd. NCD (MD 12/07/2029) 0.05 [Put120721] 0.05 8.40% Nuclear Power Corp Of India Ltd (E) 0.05 (MD 28/11/2029) SE 0.05 5.70% Kotak Mahindra Prime Ltd NCD (MD 19/07/2024) 0.05 8.50% NHPC Ltd NCD SR-T STRRP L (MD 14/07/2030) 0.04 8.13% Power Grid Corporation NCD (MD 25/04/2031) [L] 0.04 8.13% Power Grid Corporation NCD (MD 25/04/2029) [J] 0.04 8.13% Power Grid Corporation NCD (MD 25/04/2029) [J] 0.04 8.13% Power Grid Corporation NCD (MD 25/04/2029) [J] 0.04 8.13% Power Grid Corporation NCD (MD 25/04/2027) [H] 0.04 8.13% Power Finance Corpn Ltd NCD 0.04 8.13% Power Finance Corpn Ltd NCD 0.04 8.13% Power Finance Corpn. Ltd. NCD (MD 29/09/2035) 0.03 7.55% Power Finance Corpn. Ltd. NCD (MD 14/08/2025) 0.03 7.55% Nower Grid Corporation Of India Ltd NCD 0.03 8.93		0.06
9.37% Power Finance Corporation Ltd NCD 0.05 (MD 19/08/2024) 0.05 7.75% Power Finance Corpn. Ltd. NCD (MD 11/06/2030) 0.05 7.99% LIC Housing Finance Ltd.NCD (MD 12/07/2029) 0.05 [Put120721] 0.05 8.40% Nuclear Power Corp Of India Ltd (E) 0.05 5.70% Kotak Mahindra Prime Ltd NCD (MD 19/07/2024) 0.05 8.50% NHPC Ltd NCD SR-T STRRP L (MD 14/07/2030) 0.04 8.13% Power Grid Corporation NCD (MD 25/04/2030) [K] 0.04 8.13% Power Grid Corporation NCD (MD 25/04/2029) [J] 0.04 8.13% Power Grid Corporation NCD (MD 25/04/2029) [J] 0.04 8.13% Power Grid Corporation NCD (MD 25/04/2029) [J] 0.04 8.13% Power Grid Corporation NCD (MD 25/04/2028) [I] 0.04 8.13% Power Grid Corporation NCD (MD 25/04/2027) [H] 0.04 8.13% Power Finance Corpn Ltd NCD 0.04 MD 08/10/24) Put (08/10/1) 0.04 7.45% Power Finance Corpn. Ltd. NCD (MD 14/08/2025) 0.03 8.55% LIC Housing Finance Ltd. NCD (MD 14/08/2025) 0.03 8.33% Power Grid Corporation Of India Ltd NCD 0.03 (MD 20/10/2025) 0.03 8.33% Po		0.05
(MD 19/08/2024) 7.75% Power Finance Corpn. Ltd. NCD (MD 11/06/2030) 0.05 7.99% LIC Housing Finance Ltd.NCD (MD 12/07/2029) 0.05 [Put120721] 0.05 8.40% Nuclear Power Corp Of India Ltd (E) 0.05 5.70% Kotak Mahindra Prime Ltd NCD (MD 19/07/2024) 0.05 8.50% NHPC Ltd NCD SR-T STRRP L (MD 14/07/2030) 0.04 8.13% Power Grid Corporation NCD (MD 25/04/2031) [L] 0.04 8.13% Power Grid Corporation NCD (MD 25/04/2030) [K] 0.04 8.13% Power Grid Corporation NCD (MD 25/04/2029) [J] 0.04 8.13% Power Grid Corporation NCD (MD 25/04/2029) [J] 0.04 8.13% Power Grid Corporation NCD (MD 25/04/2029) [J] 0.04 8.13% Power Grid Corporation NCD (MD 25/04/2028) [I] 0.04 8.13% Power Finance Corpn Ltd NCD 0.04 8.13% Power Finance Corpn. Ltd. NCD (MD 25/04/2027) [H] 0.04 7.55% Power Finance Corpn. Ltd. NCD (MD 29/09/2035) 0.03 8.55% LIC Housing Finance Ltd. NCD (MD 14/08/2025) 0.03 7.34% Power Grid Corporation Of India Ltd NCD 0.03 8.93% Power Grid Corporation Of India Ltd NCD 0.03 8.93% Power Grid Corporation Of India Ltd NCD 0.03 </td <td></td> <td></td>		
7.99% LIC Housing Finance Ltd.NCD (MD 12/07/2029) 0.05 [Put120721] 0.05 8.40% Nuclear Power Corp Of India Ltd (E) 0.05 8.40% Nuclear Power Corp Of India Ltd (E) 0.05 5.70% Kotak Mahindra Prime Ltd NCD (MD 19/07/2024) 0.05 8.50% NHPC Ltd NCD SR-T STRRP L (MD 14/07/2030) 0.04 8.13% Power Grid Corporation NCD (MD 25/04/2031) [L] 0.04 8.13% Power Grid Corporation NCD (MD 25/04/2030) [K] 0.04 8.13% Power Grid Corporation NCD (MD 25/04/2029) [J] 0.04 8.13% Power Grid Corporation NCD (MD 25/04/2029) [J] 0.04 8.13% Power Grid Corporation NCD (MD 25/04/2029) [J] 0.04 8.13% Power Grid Corporation NCD (MD 25/04/2027) [H] 0.04 8.13% Power Grid Corporation NCD (MD 25/04/2027) [H] 0.04 8.13% Power Finance Corpn Ltd NCD 0.04 8.13% Power Finance Corpn. Ltd. NCD (MD 29/09/2035) 0.03 7.5% NHPC Ltd NCD SR-V2 STRRP E (MD 06/06/2027) 0.04 7.35% Power Finance Corpn. Ltd. NCD (MD 14/08/2025) 0.03 8.55% LIC Housing Finance Ltd. NCD (MD 14/08/2025) 0.03 6.59% Rashtriya Chem. & Fertilizers Ltd. NCD 0.03 (MD 20/10/2025) 0.03 8.93% Power Grid Corp	(MD 19/08/2024)	0.05
[Put120721] 0.05 8.40% Nuclear Power Corp Of India Ltd (E) 0.05 (MD 28/11/2029) SE 0.05 5.70% Kotak Mahindra Prime Ltd NCD (MD 19/07/2024) 0.05 8.50% NHPC Ltd NCD SR-T STRRP L (MD 14/07/2030) 0.04 8.13% Power Grid Corporation NCD (MD 25/04/2031) [L] 0.04 8.13% Power Grid Corporation NCD (MD 25/04/2030) [K] 0.04 8.13% Power Grid Corporation NCD (MD 25/04/2029) [J] 0.04 8.13% Power Grid Corporation NCD (MD 25/04/2029) [J] 0.04 8.13% Power Grid Corporation NCD (MD 25/04/2028) [I] 0.04 8.13% Power Grid Corporation NCD (MD 25/04/2028) [I] 0.04 8.13% Power Grid Corporation NCD (MD 25/04/2028) [I] 0.04 8.13% Power Finance Corpn Ltd NCD 0.04 9.09 MD/12/4) Put (08/10/1) 0.04 7.85% Power Finance Corpn. Ltd. NCD for-Bs-177 0.03 8.55% LIC Housing Finance Ld. NCD (MD 14/08/2025) 0.03 8.55% LIC Housing Finance Ld. NCD (MD 14/08/2025) 0.03 8.93% Power Grid Corporation Of India Ltd NCD 0.03 8.93% Power Grid Corporation Of India Ltd NCD 0.03 8.93% Power Grid Corporation Of India Ltd NCD 0.03		0.05
8.40% Nuclear Power Corp Of India Ltd (E) 0.05 (MD 28/11/2029) SE 0.05 5.70% Kotak Mahindra Prime Ltd NCD (MD 19/07/2024) 0.05 8.50% NHPC Ltd NCD SR-T STRRP L (MD 14/07/2030) 0.04 8.13% Power Grid Corporation NCD (MD 25/04/2031) [L] 0.04 8.13% Power Grid Corporation NCD (MD 25/04/2030) [K] 0.04 8.13% Power Grid Corporation NCD (MD 25/04/2029) [J] 0.04 8.13% Power Grid Corporation NCD (MD 25/04/2029) [J] 0.04 8.13% Power Grid Corporation NCD (MD 25/04/2029) [J] 0.04 8.13% Power Grid Corporation NCD (MD 25/04/2028) [I] 0.04 8.13% Power Grid Corporation NCD (MD 25/04/2027) [H] 0.04 8.13% Power Finance Corpn Ltd NCD 0.04 8.93% Power Finance Corpn Ltd NCD 0.04 8.93% Power Finance Corpn. Ltd. NCD (MD 25/04/2027) 0.04 7.85% Power Finance Corpn. Ltd. NCD (MD 26/02027) 0.04 7.85% Power Finance Corpn. Ltd. NCD (MD 29/09/2035) 0.03 8.55% LIC Housing Finance Ltd. NCD (MD 14/08/2025) 0.03 8.93% Power Finance Corpn NCD (01/09/2025) 0.03 8.93% Power Grid Corporation Of India Ltd NCD 0.03 (MD 20/10/2028)		0.05
(MD 28/11/2029) SE 0.05 5.70% Kotak Mahindra Prime Ltd NCD (MD 19/07/2024) 0.05 5.70% Kotak Mahindra Prime Ltd NCD (MD 19/07/2030) 0.04 8.13% Power Grid Corporation NCD (MD 25/04/2031) [L] 0.04 8.13% Power Grid Corporation NCD (MD 25/04/2031) [L] 0.04 8.13% Power Grid Corporation NCD (MD 25/04/2030) [K] 0.04 9.00 HDFC Ltd. NCD (MD 29/11/2028) Series U-005 0.04 8.13% Power Grid Corporation NCD (MD 25/04/2028) [J] 0.04 8.13% Power Grid Corporation NCD (MD 25/04/2028) [J] 0.04 8.13% Power Grid Corporation NCD (MD 25/04/2028) [J] 0.04 8.13% Power Grid Corporation NCD (MD 25/04/2028) [J] 0.04 8.13% Power Finance Corpn Ltd NCD 0.04 9.89% Power Finance Corpn. Ltd. NCD (MD 26/06/2027) 0.04 7.52% NHPC Ltd NCD SR-V2 STRRP E (MD 06/06/2027) 0.04 7.85% Power Finance Corpn. Ltd. NCD (MD 29/09/2035) 0.03 8.55% LIC Housing Finance Ltd. NCD (MD 29/09/2035) 0.03 6.59% Rashtriya Chem. & Fertilizers Ltd. NCD 0.03 (MD 20/10/2028) 0.03 8.93% Power Grid Corporation Of India Ltd NCD 0.03 (MD 20/10/2028) 0.0		0.05
8.50% NHPC Ltd NCD SR-T STRRP L (MD 14/07/2030) 0.04 8.13% Power Grid Corporation NCD (MD 25/04/2031) [L] 0.04 8.13% Power Grid Corporation NCD (MD 25/04/2031) [L] 0.04 8.13% Power Grid Corporation NCD (MD 25/04/2030) [K] 0.04 8.13% Power Grid Corporation NCD (MD 25/04/2029) [J] 0.04 8.13% Power Grid Corporation NCD (MD 25/04/2029) [J] 0.04 8.13% Power Grid Corporation NCD (MD 25/04/2029) [I] 0.04 8.13% Power Grid Corporation NCD (MD 25/04/2027) [H] 0.04 8.13% Power Grid Corporation NCD (MD 25/04/2027) [H] 0.04 8.13% Power Finance Corpn Ltd NCD 0.04 7.5% NHPC Ltd NCD SR-V2 STRRP E (MD 06/06/2027) 0.04 7.5% Power Finance Corpn. Ltd. NCD (MD 14/08/2025) 0.03 8.55% LIC Housing Finance Ld. NCD (MD 14/08/2025) 0.03 7.34% Power Grid Corporation 0f India Ltd NCD 0.03 (MD 20/10/2028) 0.03 8.93% Power Grid Corporation 0f India Ltd NCD 0.03 (MD 20/10/2028) 0.03 9.45% Power Finance Corpn NCD (01/09/2026) Series 0.03 77 B 0.03 8.93% Power Grid Corporation 0f India Ltd NCD 0.03		0.05
8.13% Power Grid Corporation NCD (MD 25/04/2031) [L] 0.04 8.13% Power Grid Corporation NCD (MD 25/04/2030) [K] 0.04 8.13% Power Grid Corporation NCD (MD 25/04/2029) [J] 0.04 8.13% Power Grid Corporation NCD (MD 25/04/2029) [J] 0.04 8.13% Power Grid Corporation NCD (MD 25/04/2029) [J] 0.04 8.13% Power Grid Corporation NCD (MD 25/04/2028) [I] 0.04 8.13% Power Grid Corporation NCD (MD 25/04/2028) [I] 0.04 8.13% Power Grid Corporation NCD (MD 25/04/2027) [H] 0.04 8.13% Power Finance Corpn Ltd NCD 0.04 7.85% Power Finance Corpn. Ltd. NCD (MD 25/04/2027) 0.04 7.85% Power Finance Corpn. Ltd. NCD fc-Bs-177 0.03 8.55% LIC Housing Finance Ltd. NCD (MD 14/08/2025) 0.03 8.55% LIC Housing Finance Ltd. NCD (MD 29/09/2035) 0.03 6.59% Rashtriya Chern. & Fertilizers Ltd. NCD 0.03 (MD 20/10/2025) 0.03 8.93% Power Grid Corporation Of India Ltd NCD 0.03 (MD 20/10/2029) 0.03 8.93% Power Grid Corporation Of India Ltd NCD 0.03 9.45% Power Grid Corporation Of India Ltd NCD 0.03 9.33% Power Grid Corporation Of India Ltd NCD </td <td></td> <td>0.05</td>		0.05
8.13% Power Grid Corporation NCD (MD 25/04/2030) [K] 0.04 8.13% Power Grid Corporation NCD (MD 25/04/2029) [J] 0.04 9.00 HDFC Ltd. NCD (MD 29/11/2028) Series U-005 0.04 8.13% Power Grid Corporation NCD (MD 25/04/2028) [I] 0.04 8.13% Power Grid Corporation NCD (MD 25/04/2028) [I] 0.04 8.13% Power Grid Corporation NCD (MD 25/04/2028) [I] 0.04 8.13% Power Grid Corporation NCD (MD 25/04/2027) [H] 0.04 8.93% Power Finance Corpn Ltd NCD 0.04 (MD 08/10/24) Put (08/10/1) 0.04 7.85% Power Finance Corpn. Ltd. NCD pfc-Bs-177 0.03 8.55% LIC Housing Finance Ltd. NCD (MD 14/08/2025) 0.03 7.34% Power Finance Corpn. Ltd. NCD (MD 29/09/2035) 0.03 8.93% Power Grid Corporation Of India Ltd NCD 0.03 (MD 31/01/2025) 8.93% Power Grid Corporation Of India Ltd NCD 0.03 (MD 20/10/2028) 0.03 0.03 9.45% Power Grid Corporation Of India Ltd NCD 0.03 (MD 20/10/2028) 0.03 0.03 9.45% Power Grid Corporation Of India Ltd NCD 0.03 8.93% Power Grid Corporation Of India Ltd NCD 0.03 8.93		
8.13% Power Grid Corporation NCD (MD 25/04/2029) [J] 0.04 9.00 HDFC Ltd. NCD (MD 29/11/2028) Series U-005 0.04 8.13% Power Grid Corporation NCD (MD 25/04/2028) [I] 0.04 8.13% Power Grid Corporation NCD (MD 25/04/2028) [I] 0.04 8.13% Power Grid Corporation NCD (MD 25/04/2028) [I] 0.04 8.93% Power Grid Corporation NCD (MD 25/04/2027) [H] 0.04 8.93% Power Finance Corpn Ltd NCD 0.04 7.52% NHPC Ltd NCD SR-V2 STRRP E (MD 06/06/2027) 0.04 7.85% Power Finance Corpn. Ltd. NCD (MD 14/08/2025) 0.03 8.55% LIC Housing Finance Ltd. NCD (MD 14/08/2025) 0.03 6.59% Rashtriya Chem. & Fertilizers Ltd. NCD 0.03 (MD 31/01/2025) 0.03 8.33% Power Grid Corporation 0f India Ltd NCD 0.03 (MD 20/10/2029) 0.03 8.33% Power Grid Corporation 0f India Ltd NCD 0.03 (MD 20/10/2028) 0.03 9.45% Power Grid Corporation 0f India Ltd NCD 0.03 (MD 20/10/2028) 0.03 8.93% Power Grid Corporation 0f India Ltd NCD 0.03 8.93% Power Grid Corporation 0f India Ltd NCD 0.03 (MD 20/10/2025)	· · · · · · · · · · · · · · · · · · ·	
9.00 HDFC Ltd. NCD (MD 29/11/2028) Series U-005 0.04 8.13% Power Grid Corporation NCD (MD 25/04/2028) [I] 0.04 8.13% Power Grid Corporation NCD (MD 25/04/2028) [I] 0.04 8.13% Power Grid Corporation NCD (MD 25/04/2027) [H] 0.04 8.13% Power Grid Corporation NCD (MD 25/04/2027) [H] 0.04 8.98% Power Finance Corpn Ltd NCD 0.04 7.52% NHPC Ltd NCD SR-V2 STRRP E (MD 06/06/2027) 0.04 7.85% Power Finance Corpn. Ltd. NCD (MD 14/08/2025) 0.03 8.55% LIC Housing Finance Ltd. NCD (MD 29/09/2035) 0.03 6.59% Rashriya Chem. & Fertilizers Ltd. NCD 0.03 (MD 31/01/2025) 0.03 8.33% Power Grid Corporation Of India Ltd NCD 0.03 (MD 20/10/2029) 0.03 8.33% Power Grid Corporation Of India Ltd NCD 0.03 9.45% Power Grid Corporation Of India Ltd NCD 0.03 9.45% Power Grid Corporation Of India Ltd NCD 0.03 8.93% Power Grid Corporation Of India Ltd NCD 0.03 8.93% Power Grid Corporation Of India Ltd NCD 0.03 8.93% Power Grid Corporation Of India Ltd NCD 0.03 8.93% Power Grid Corporation Of India Ltd NCD 0.03		
8.13% Power Grid Corporation NCD (MD 25/04/2028) [I] 0.04 8.13% Power Grid Corporation NCD (MD 25/04/2027) [H] 0.04 8.93% Power Finance Corpn Ltd NCD 0.04 (MD 08/10/24) Put (08/10/1) 0.04 7.52% NHPC Ltd NCD SR-V2 STRRP E (MD 06/06/2027) 0.04 7.55% NHPC Ltd NCD SR-V2 STRRP E (MD 06/06/2027) 0.04 7.55% NHPC Ltd NCD SR-V2 STRRP E (MD 06/06/2027) 0.03 8.55% LIC Housing Finance Ltd. NCD (MD 14/08/2025) 0.03 6.59% Rashtriya Chem. & Fertilizers Ltd. NCD 0.03 6.59% Rashtriya Chem. & Fertilizers Ltd. NCD 0.03 (MD 20/10/2028) 0.03 8.93% Power Grid Corporation 0f India Ltd NCD 0.03 (MD 20/10/2028) 0.03 9.45% Power Finance Corpn NCD (01/09/2026) Series 0.03 77 B 0.03 8.93% Power Grid Corporation 0f India Ltd NCD 0.03 77 B 0.03 8.93% Power Grid Corporation 0f India Ltd NCD 0.03 (MD 20/10/2027) 0.03 8.93% Power Grid Corporation 0f India Ltd NCD 0.03 (MD 20/10/2026) 0.03 8.93% Power Grid Corporation 0f India Ltd		
8.98% Power Finance Corpn Ltd NCD 0.04 (MD 08/10/24) Put (08/10/1) 0.04 7.52% NHPC Ltd NCD SR-V2 STRP E (MD 06/06/2027) 0.04 7.85% Power Finance Corpn. Ltd. NCDpfc-Bs-177 0.03 8.55% LIC Housing Finance Ltd. NCD (MD 14/08/2025) 0.03 7.34% Power Finance Corpn. Ltd. NCD (MD 29/09/2035) 0.03 6.59% Rashtriya Chern. & Fertilizers Ltd. NCD 0.03 8.93% Power Grid Corporation 0f India Ltd NCD 0.03 8.93% Power Grid Corporation 0f India Ltd NCD 0.03 9.45% Power Finance Corpn NCD (01/09/2026) Series 0.03 9.45% Power Grid Corporation 0f India Ltd NCD 0.03 8.93% Power Grid Corporation 0f India Ltd NCD 0.03 8.93% Power Grid Corporation 0f India Ltd NCD 0.03 8.93% Power Grid Corporation 0f India Ltd NCD 0.03 8.93% Power Grid Corporation 0f India Ltd NCD 0.03 8.93% Power Grid Corporation 0f India Ltd NCD 0.03 8.93% Power Grid Corporation 0f India Ltd NCD 0.03 8.93% Power Grid Corporation 0f India Ltd NCD 0.03 8.93% Power Grid Corporation 0f India Ltd NCD 0.03 8.93% Power Grid Corporation 0f India Ltd NCD <		
(MD 08/10/24) Put (08/10/1) 0.04 7.52% NHPC Ltd NCD SR-V2 STRRP E (MD 06/06/2027) 0.04 7.85% Power Finance Corpn. Ltd. NCDpfc-Bs-177 0.03 8.55% LIC Housing Finance Ltd. NCD (MD 14/08/2025) 0.03 8.55% LIC Housing Finance Ltd. NCD (MD 29/09/2035) 0.03 7.34% Power Finance Corpn. Ltd. NCD (MD 29/09/2035) 0.03 8.93% Power Grid Corporation Of India Ltd NCD 0.03 (MD 31/01/2025) 8.93% Power Grid Corporation Of India Ltd NCD 0.03 (MD 20/10/2029) 8.93% Power Grid Corporation Of India Ltd NCD 0.03 (MD 20/10/2028) 0.03 0.03 9.45% Power Finance Corpn NCD (01/09/2026) Series 0.03 77 B 0.03 0.03 8.93% Power Grid Corporation Of India Ltd NCD 0.03 8.93% Power Grid Corporation Of India Ltd NCD 0.03 8.93% Power Grid Corporation Of India Ltd NCD 0.03 8.93% Power Grid Corporation Of India Ltd NCD 0.03 8.93% Power Grid Corporation Of India Ltd NCD 0.03 8.93% Power Grid Corporation Of India Ltd NCD 0.03 8.93% Power Grid Corporation Of India Ltd NCD 0.03 8.9		0.04
(MD 08/10/24) Put (U8/10/1) 7.52% NHPC Ltd NCD SR-V2 STRRP E (MD 06/06/2027) 0.04 7.85% Power Finance Corpn. Ltd. NCDpfc-Bs-177 0.03 8.55% LIC Housing Finance Ltd. NCD (MD 14/08/2025) 0.03 8.55% LIC Housing Finance Corpn. Ltd. NCD (MD 14/08/2025) 0.03 6.59% Rashtriya Chem. & Fertilizers Ltd. NCD 0.03 8.93% Power Grid Corporation 0f India Ltd NCD 0.03 (MD 20/10/2025) 0.03 8.93% Power Grid Corporation 0f India Ltd NCD 0.03 (MD 20/10/2028) 0.03 9.45% Power Finance Corpn NCD (01/09/2026) Series 0.03 77 B 0.03 8.93% Power Grid Corporation 0f India Ltd NCD 0.03 9.45% Power Grid Corporation 0f India Ltd NCD 0.03 9.39% Power Grid Corporation 0f India Ltd NCD 0.03 8.93% Power Grid Corporation 0f India Ltd NCD 0.03 8.93% Power Grid Corporation 0f India Ltd NCD 0.03 8.93% Power Grid Corporation 0f India Ltd NCD 0.03 8.93% Power Grid Corporation 0f India Ltd NCD 0.03 8.93% Power Grid Corporation 0f India Ltd NCD 0.03 8.93% Power Grid Corporation 0f India Ltd NCD <t< td=""><td></td><td>0.04</td></t<>		0.04
7.85% Power Finance Corpn. Ltd. NCDpfc-Bs-177 0.03 (MD 03/04/2028) 0.03 8.55% LIC Housing Finance Ltd. NCD (MD 14/08/2025) 0.03 7.34% Power Finance Corpn. Ltd. NCD (MD 29/09/2035) 0.03 6.59% Rashtriya Chem. & Fertilizers Ltd. NCD 0.03 8.55% More Grid Corporation Of India Ltd NCD 0.03 8.93% Power Grid Corporation Of India Ltd NCD 0.03 9.45% Power Grid Corporation Of India Ltd NCD 0.03 9.45% Power Grid Corporation Of India Ltd NCD 0.03 9.45% Power Grid Corporation Of India Ltd NCD 0.03 8.93% Power Grid Corporation Of India Ltd NCD 0.03 9.45% Power Grid Corporation Of India Ltd NCD 0.03 8.93% Power Grid Corporation Of India Ltd NCD 0.03 8.93% Power Grid Corporation Of India Ltd NCD 0.03 (MD 20/10/2027) 0.03 8.93% Power Grid Corporation Of India Ltd NCD 0.03 8.93% Power Grid Corporation Of India Ltd NCD 0.03 8.93% Power Grid Corporation Of India Ltd NCD 0.03 8.93% Power Grid Corporation Of India Ltd NCD 0.03 8.93% Power Grid Corporation Of India Ltd NCD 0.03		
(MD 03/04/2028) U.03 (MD 03/04/2028) U.03 8.55% LIC Housing Finance Ltd. NCD (MD 14/08/2025) 0.03 7.34% Power Finance Corpn. Ltd. NCD (MD 29/09/2035) 0.03 6.59% Rashtriya Chern. & Fertilizers Ltd. NCD 0.03 8.93% Power Grid Corporation 0f India Ltd NCD 0.03 8.93% Power Grid Corporation 0f India Ltd NCD 0.03 9.45% Power Grid Corporation 0f India Ltd NCD 0.03 9.45% Power Grid Corporation 0f India Ltd NCD 0.03 9.45% Power Grid Corporation 0f India Ltd NCD 0.03 9.45% Power Grid Corporation 0f India Ltd NCD 0.03 8.93% Power Grid Corporation 0f India Ltd NCD 0.03 8.93% Power Grid Corporation 0f India Ltd NCD 0.03 8.93% Power Grid Corporation 0f India Ltd NCD 0.03 8.93% Power Grid Corporation 0f India Ltd NCD 0.03 8.93% Power Grid Corporation 0f India Ltd NCD 0.03 8.93% Power Grid Corporation 0f India Ltd NCD 0.03 8.93% Power Grid Corporation 0f India Ltd NCD 0.03 8.93% Power Grid Corporation 0f India Ltd NCD 0.03 8.93% Power Grid Corporation 0f India Ltd NCD 0.03		
7.34% Power Finance Corpn. Ltd. NCD (MD 29/09/2035) 0.03 6.59% Rashtriya Chem. & Fertilizers Ltd. NCD 0.03 (MD 31/01/2025) 0.03 8.93% Power Grid Corporation 0f India Ltd NCD 0.03 (MD 20/10/2029) 0.03 9.45% Power Grid Corporation 0f India Ltd NCD 0.03 9.45% Power Grid Corporation 0f India Ltd NCD 0.03 9.45% Power Grid Corporation 0f India Ltd NCD 0.03 8.33% Power Grid Corporation 0f India Ltd NCD 0.03 8.93% Power Grid Corporation 0f India Ltd NCD 0.03 8.93% Power Grid Corporation 0f India Ltd NCD 0.03 8.93% Power Grid Corporation 0f India Ltd NCD 0.03 8.93% Power Grid Corporation 0f India Ltd NCD 0.03 8.93% Power Grid Corporation 0f India Ltd NCD 0.03 8.93% Power Grid Corporation 0f India Ltd NCD 0.03 8.93% Power Grid Corporation 0f India Ltd NCD 0.03 8.93% Power Grid Corporation 0f India Ltd NCD 0.03		
6.59% Rashtriya Chem. & Fertilizers Ltd. NCD 0.03 (MD 31/01/2025) 0.03 8.93% Power Grid Corporation Of India Ltd NCD 0.03 (MD 20/10/2029) 0.03 8.93% Power Grid Corporation Of India Ltd NCD 0.03 9.45% Power Grid Corporation Of India Ltd NCD 0.03 9.45% Power Finance Corpn NCD (01/09/2026) Series 0.03 77 B 0.03 8.93% Power Grid Corporation Of India Ltd NCD 0.03 (MD 20/10/2027) 0.03 8.93% Power Grid Corporation Of India Ltd NCD 0.03 (MD 20/10/2026) 0.03 8.93% Power Grid Corporation Of India Ltd NCD 0.03 8.93% Power Grid Corporation Of India Ltd NCD 0.03 8.93% Power Grid Corporation Of India Ltd NCD 0.03 8.93% Power Grid Corporation Of India Ltd NCD 0.03 8.93% Power Grid Corporation Of India Ltd NCD 0.03		
(MD 31/01/2025) 0.03 8.93% Power Grid Corporation Of India Ltd NCD 0.03 (MD 20/10/2029) 0.03 8.93% Power Grid Corporation Of India Ltd NCD 0.03 9.45% Power Grid Corporation Of India Ltd NCD 0.03 9.45% Power Grid Corporation Of India Ltd NCD 0.03 8.93% Power Grid Corporation Of India Ltd NCD 0.03 8.93% Power Grid Corporation Of India Ltd NCD 0.03 8.93% Power Grid Corporation Of India Ltd NCD 0.03 8.93% Power Grid Corporation Of India Ltd NCD 0.03 8.93% Power Grid Corporation Of India Ltd NCD 0.03 8.93% Power Grid Corporation Of India Ltd NCD 0.03 8.93% Power Grid Corporation Of India Ltd NCD 0.03 8.93% Power Grid Corporation Of India Ltd NCD 0.03 8.93% Power Grid Corporation Of India Ltd NCD 0.02		0.03
8.93% Power Grid Corporation Of India Ltd NCD 0.03 (MD 20/10/2029) 0.03 8.93% Power Grid Corporation Of India Ltd NCD 0.03 9.45% Power Grid Corporation Of India Ltd NCD 0.03 9.45% Power Finance Corpn NCD (01/09/2026) Series 0.03 77 B 0.03 8.93% Power Grid Corporation Of India Ltd NCD 0.03 (MD 20/10/2027) 0.03 8.93% Power Grid Corporation Of India Ltd NCD 0.03 (MD 20/10/2026) 0.03 8.93% Power Grid Corporation Of India Ltd NCD 0.03 8.93% Power Grid Corporation Of India Ltd NCD 0.03 8.93% Power Grid Corporation Of India Ltd NCD 0.03 8.93% Power Grid Corporation Of India Ltd NCD 0.03 8.93% Power Grid Corporation Of India Ltd NCD 0.03		0.03
(MD 20/10/2029) 8.93% Power Grid Corporation Of India Ltd NCD 0.03 (MD 20/10/2028) 0.03 9.45% Power Finance Corpn NCD (01/09/2026) Series 0.03 77 B 0.03 8.93% Power Grid Corporation Of India Ltd NCD 0.03 (MD 20/10/2027) 0.03 8.93% Power Grid Corporation Of India Ltd NCD 0.03 (MD 20/10/2027) 0.03 8.93% Power Grid Corporation Of India Ltd NCD 0.03 (MD 20/10/2024) 0.03 8.93% Power Grid Corporation Of India Ltd NCD 0.03 8.93% Power Grid Corporation Of India Ltd NCD 0.03 8.93% Power Grid Corporation Of India Ltd NCD 0.03		0.03
(MD 20/10/2028) 0.03 9.45% Power Finance Corpn NCD (01/09/2026) Series 0.03 77 B 8.93% Power Grid Corporation Of India Ltd NCD 0.03 (MD 20/10/2027) 0.03 0.03 8.93% Power Grid Corporation Of India Ltd NCD 0.03 0.03 (MD 20/10/2026) 0.03 0.03 8.93% Power Grid Corporation Of India Ltd NCD 0.03 0.03 8.93% Power Grid Corporation Of India Ltd NCD 0.03 0.03 8.93% Power Grid Corporation Of India Ltd NCD 0.03 0.02		0.00
9.45% Power Finance Corpn NCD (01/09/2026) Series 0.03 77 B 0.03 8.93% Power Grid Corporation Of India Ltd NCD 0.03 8.93% Power Grid Corporation Of India Ltd NCD 0.03 (MD 20/10/2027) 0.03 8.93% Power Grid Corporation Of India Ltd NCD 0.03 (MD 20/10/2026) 0.03 8.93% Power Grid Corporation Of India Ltd NCD 0.03 8.93% Power Grid Corporation Of India Ltd NCD 0.03 8.93% Power Grid Corporation Of India Ltd NCD 0.02		0.03
// 18 8.33% Power Grid Corporation Of India Ltd NCD 0.03 (MD 20/10/2027) 0.03 0.03 8.93% Power Grid Corporation Of India Ltd NCD 0.03 0.03 (MD 20/10/2026) 0.03 0.03 8.93% Power Grid Corporation Of India Ltd NCD 0.03 0.03 (MD 20/10/2024) 0.03 0.03 8.93% Power Grid Corporation Of India Ltd NCD 0.03 0.02		0.02
(MD 20/10/2027) 0.03 8.93% Power Grid Corporation Of India Ltd NCD 0.03 (MD 20/10/2026) 0.03 8.93% Power Grid Corporation Of India Ltd NCD 0.03 (MD 20/10/2024) 0.03 8.93% Power Grid Corporation Of India Ltd NCD 0.03	77 B	U.U3
8.93% Power Grid Corporation Of India Ltd NCD 0.03 (MD 20/10/2026) 0.03 8.93% Power Grid Corporation Of India Ltd NCD 0.03 (MD 20/10/2024) 0.03 8.93% Power Grid Corporation Of India Ltd NCD 0.02		0.03
(MD 20/10/2026) 0.03 8.93% Power Grid Corporation Of India Ltd NCD 0.03 (MD 20/10/2024) 0.03 8.93% Power Grid Corporation Of India Ltd NCD 0.02		0.00
(MD 20/10/2024) U.U3 8.93% Power Grid Corporation Of India Ltd NCD 0.02	(MD 20/10/2026)	U.U3
8.93% Power Grid Corporation Of India Ltd NCD		0.03
		0.00
		U.U2

| 7.5% NHPL Ltd NUD S/V2 S1R67 A (MU bb/02/223) 0.02 7.79% REC Limited NUD 2030 (MD 21/05/2030) 0.02 9.24% LL Housing Finance Ltd NUD (MD 30/09/2024) 0.02 7.20% Power Finance Corp. Ltd. NUD (MD 10/08/2035) 0.02 7.32% ABFL NCD (MD 27/12/2027) 0.01 8.70% Power Finance Corporation Ltd. NCD (MD 10/08/2035) 0.01 8.70% Power Finance Corporation Ltd. NCD (MD 10/07/2023) [B] 0.01 8.70% Power Finance Corporation Ltd. NCD (MD 10/07/2023) [B] 0.01 8.70% Power Finance Corporation Ltd. NCD (MD 10/07/2023) [B] 0.002 MD (25/07/2023) [KV) 0.002 Relance Industries Limited 2.89 MDC 23/07/2023) [KV) 0.002 ND (25/07/2023) [KV) 0.002 MD (25/07/2023) [KV) 0.002 ND (25/07/2023) [KV) 0.002

 | | | | | | | | | | | | | | | | | | | | | | | |
 | | | | | | | | | | | | | | | | | | | |
 | | | | | | | | | | | | | | | | | | | | | | | |
 | | | | | | | | | | | | | | | | | | | | | | | | | | | | | | | | | | | | | | | | | | |

--
--
7.79% REC Limited NCD 2030 (MD 21/05/2030) 0.02 9.24% ILC Housing Finance Ltd NCD (MD 30/09/2024) 0.02 7.13% LIC Housing Finance Ltd NCD (MD 28/11/2031) 0.01 7.92% Power Finance Corporation NCD (MD 15/07/2023) [B] 0.01 8.70% Power Finance Corporation NCD (MD 15/07/2023) [C] 0.01 8.70% Power Finance Corporation NCD (MD 15/07/2023) [C] 0.002 8.49% NTPC Ltd Bonus NCD Part Redemption 0.002 MD (25/03/2025) (C) 0.002 Fequity 30.29 Reliance Industries Limited 2.89 IOFC Bank Limited 2.45 ICIC Bank Limited 1.55 Horsing Development Finance Corporation 1.50 TC Limited 1.07 Kotak Mahindra Bank Limited 0.88 Axis Bank Limited 0.84 Axis Bank Limited 0.46 Axis Bank Limited 0.73 Bhari Arkel Limited 0.73 Bhari Arkel Limited 0.46 Asis Bank Limited 0.46 Asis Bank Limited 0.42 Cl Cansultana Vierkel Limited 0.42 Marut Suzuki India Limited 0.30

 | 7.52% NHPC Ltd NCD SR-V2 STRRP A (MD 06/06/2023) | 0.02 | | | | | | | | | | | | | | | | | | | | | | | | | | | | | | | | | | | | | | | | | | |
 | | | | | | | | | | | | | | | | | | | |
 | | | | | | | | | | | | | | | | | | | | | |
 | | | | | | | | | | | | | | | | | | | | | | | | | | | | | | | | | | | | | | | | | | | | |
| 9.24% LIC Housing Finance Ltd NCD (MD 30/09/2024) 0.02 7.29% Power Finance Corpn. Ltd. NCD (MD 10/08/2035) 0.02 7.39% LIC Housing Finance Ltd NCD (MD 28/11/2031) 0.01 8.70% Power Finance Corporation NCD (MD 15/07/2023) [B] 0.01 8.70% Power Finance Corporation Ltd. NCD 0.002 5.50% Britannia Bonus NCD (MD 03/06/2024) 0.002 5.75% Sundaram Finance Ltd. NCD (MD 07/05/2024) 0.002 5.75% Sundaram Finance Ltd. NCD (MD 07/05/2024) 0.002 5.75% Sundaram Finance Ltd. NCD (MD 07/05/2024) 0.002 Fildeance Industries Limited 2.89 HDFC Bank Limited 2.25 Infosys Limited 1.23 Tata Consultancy Services Limited 1.07 Kotak Mahindra Bank Limited 0.89 Larsen And Toubra Limited 0.84 Axis Bank Limited 0.79 State Bank Of India 0.73 Bhart Airtel Limited 0.46 Bajaj Finance Limited 0.42 Hurd Kath Mahindra Limited 0.42 Sun Phart Airtel Limited 0.42 Sun Pharta Katel Limited 0.42 Marud Suzuki India Limited 0.25

 | | | | | | | | | | | | | | | | | | | | | | | | | | | | | | | | | | | | | | | | | | | | |
 | | | | | | | | | | | | | | | | | | | |
 | | | | | | | | | | | | | | | | | | | | | |
 | | | | | | | | | | | | | | | | | | | | | | | | | | | | | | | | | | | | | | | | | | | | |
| 7.20% Power Finance Lorpn. Ltd. NCD (MD 10/08/2035) 0.02 7.13% LLC Housing Finance Ltd NCD (MD 28/11/2011) 0.01 8.70% Power Gnd Corporation NCD (MD 15/07/2023) [B] 0.01 8.70% Power Finance Corporation Ltd. NCD (MD 14/05/2025) 0.002 8.49% NTPC Ltd Bonus NCD Part Redemption 0.002 MD (25/03/2025) (FV) 0.002 B.75% Sundaram Finance Ltd. NCD (MD 07/05/2024) 0.002 MD (25/03/2025) (FV) 0.002 MD (25/03/2025) (FV) 0.002 B.75% Sundaram Finance Ltd. NCD (MD 07/05/2024) 0.002 MD (25/03/2025) (FV) 0.002 IDC Bank Limited 2.83 HDFC Bank Limited 2.85 IDG Song Sunited 1.05 HOLS Dank Limited 2.85 Industan Unitered Finance Corporation 1.50 ITC Limited 1.07 Kotak Mahindra Bank Limited 0.84 Axis Bank Limited 0.84 Nati Suzuk Lindia Limited 0.85 Hindustan Unilever Limited 0.46 Axis Bank Limited 0.45 Sur Pharmaceutitals Industries Limited 0.45

 | | | | | | | | | | | | | | | | | | | | | | | | | | | | | | | | | | | | | | | | | | | | |
 | | | | | | | | | | | | | | | | | | | |
 | | | | | | | | | | | | | | | | | | | | | |
 | | | | | | | | | | | | | | | | | | | | | | | | | | | | | | | | | | | | | | | | | | | | |
| 7.92% ABFL NCD (MD 27/12/2027) 0.01 8.70% Power Finance Corporation NCD (MD 15/07/2023) [B] 0.01 S.70% Power Finance Corporation Ltd. NCD 0.002 8.49% NTPC Ltd Bonus NCD (MD 03/06/2024) 0.002 8.49% NTPC Ltd Bonus NCD (MD 03/06/2024) 0.002 8.49% NTPC Ltd Bonus NCD (MD 07/05/2024) 0.002 Felaince Industries Limited 2.89 HDFC Bank Limited 2.45 ICICI Bank Limited 2.25 Infosys Limited 1.50 ITG Limited 1.23 Tata Consultancy Services Limited 0.87 Kais Bank Limited 0.84 Axis Bank Limited 0.86 Hindustan Unitever Limited 0.86 Axis Bank Limited 0.46 Asia Bank Limited 0.46 Asia Bank Limited 0.46 Asia Bank Limited 0.46 Asia Bank Limited 0.42 HLC Technologies Limited 0.42 HLC Technologies Limited 0.33 Tata Steel Limited 0.32 Cipla Limited FV 2 0.30 Tata Steel Limited 0.32 Dirak Atuzer Limited <td>5 7 7 7</td> <td></td>

 | 5 7 7 7 | | | | | | | | | | | | | | | | | | | | | | | | | | | | | | | | | | | | | | | | | | | |
 | | | | | | | | | | | | | | | | | | | |
 | | | | | | | | | | | | | | | | | | | | | |
 | | | | | | | | | | | | | | | | | | | | | | | | | | | | | | | | | | | | | | | | | | | | |
| 8.70% Power Grid Corporation NCD (MD 15/07/2023) [8] 0.01 8.70% Power Finance Corporation LtA NCD
(MD 14/05/2025) 0.01 5.50% Britannia Bonus NCD (MD 03/06/2024) 0.002 8.49% NTPC Ltd Bonus NCD Part Redemption 0.002 MD (25/03/2025) (FV) 0.002 Fequity 30.29 Reliance Industries Limited 2.84 IDFC Bank Limited 2.84 IDCI Instruct 2.25 Infosys Limited 1.55 Housing Development Finance Corporation 1.50 ITC Limited 1.23 Tata Consultancy Services Limited 0.89 Larsen And Toubro Limited 0.88 Harsen And Toubro Limited 0.84 Axis Bank Limited 0.73 Bharti Airtel Limited 0.66 Baja Finance Limited 0.41 State Bank OF India 0.73 Bharti Airtel Limited 0.42 HCL Technologies Limited 0.42 HCL Technologies Limited 0.30 Tata Motors Limited 0.32 Tata Motors Limited 0.32 Tata Motors Limited 0.32 Sup Pharmaceuticals Industries Limited 0.32 Sup Alamited Finance Corporation Limited 0.32 Sup Alamited Finance Company Limited 0.30<

 | 7.13% LIC Housing Finance Ltd NCD (MD 28/11/2031) | 0.01 | | | | | | | | | | | | | | | | | | | | | | | | | | | | | | | | | | | | | | | | | | |
 | | | | | | | | | | | | | | | | | | | |
 | | | | | | | | | | | | | | | | | | | | | |
 | | | | | | | | | | | | | | | | | | | | | | | | | | | | | | | | | | | | | | | | | | | | |
| 8.70% Power Finance Corporation Ltd. NCD
(MD 14/05/2025)0.01S.07% Brtannia Bonus NCD (MD 03/05/2024)0.0028.40% NTPC Ltd Bonus NCD Part Redemption
MD (25/03/2025) (FV)0.002Equity30.29Reliance Industries Limited2.89HDFC Bank Limited2.25Infosys Limited2.25Infosys Limited1.55Housing Development Finance Corporation1.50TfC Limited1.73Tata Consultancy Services Limited0.89Larsen And Toubro Limited0.84Axis Bank Limited0.79State Bank Of India0.73Bharti Airtel Limited0.46Bajaj Finance Limited0.42Hull Suzuki India Limited0.42Hull Suzuki India Limited0.42Hull Suzuki India Limited0.42Hull Suzuki India Limited0.30Tata Steel Limited0.31Tata Steel Limited0.32Sun Pharts Limited0.32Sun Pharts Limited0.32Sun Pharts Limited0.32Sun Pharts Limited0.32Sun Pharts Limited0.32Tata Motors Limited0.32Tata Steel Limited0.32Tata Steel Limited0.24Hurd And Mahindra Limited0.25Power Grid Corporation Df India Limited0.26Tech Mahindra Limited0.26Tech Mahindra Limited0.26Tech Mahindra Limited0.26Sun Pharmaceuticals Industries Limited0.26Dia Chall Bank Limited0.1

 | 7.92% ABFL NCD (MD 27/12/2027) | 0.01 | | | | | | | | | | | | | | | | | | | | | | | | | | | | | | | | | | | | | | | | | | |
 | | | | | | | | | | | | | | | | | | | |
 | | | | | | | | | | | | | | | | | | | | | |
 | | | | | | | | | | | | | | | | | | | | | | | | | | | | | | | | | | | | | | | | | | | | |
| (M1 4/05/2025)0.0015.50% Britannia Bonus NCD (MD 03/06/2024)0.0028.49% NTPC Ld Bonus NCD Part Redemption0.0025.75% Sundaram Finance Ltd. NCD (MD 07/05/2024)0.002Peliance Industries Limited2.89HDFC Bank Limited2.25Infosys Limited1.55HOSC Bank Limited1.55HOST Gank Limited0.02Tata Consultancy Services Limited1.07Tata Consultancy Services Limited0.09Larsen And Toubro Limited0.88Hindustan Unilever Limited0.84Axis Bank Limited0.73Bharti Airtel Limited0.66Baja Finance Limited0.43Maruti Suzuki India Limited0.44Axis Bank Limited0.44Maruti Suzuki India Limited0.44Maruti Suzuki India Limited0.42Ultratech Cement Limited0.30Tata Motors Limited0.28Power Grid Corporation Of India Limited0.28Tota Sute Bank Limited0.22NTPC Limited0.20Sita Bank Limited0.22NTPC Limited0.20Sita Bank Limited0.22NTPC Limited0.22NTPC Limited0.22NTPC Limited0.22NTPC Limited0.22NTPC Limited0.24Karur Vysya Bank Limited0.22NTPC Limited0.24Karur Vysya Bank Limited0.18Bajaj Finsery Limited0.18Bajaj Auto Limited0.18Bajaj Auto Limited </td <td></td> <td>0.01</td>

 | | 0.01 | | | | | | | | | | | | | | | | | | | | | | | | | | | | | | | | | | | | | | | | | | |
 | | | | | | | | | | | | | | | | | | | |
 | | | | | | | | | | | | | | | | | | | | | |
 | | | | | | | | | | | | | | | | | | | | | | | | | | | | | | | | | | | | | | | | | | | | |
| 5.50% Britannia Bonus NCD (MD 03/06/2024)0.0028.49% MTPC Ltd Bonus NCD Part Redemption0.002MD (25/03/2025) (FV)0.002Equity30.29Reliance Industries Limited2.89HDFC Bank Limited2.45[CICI Bank Limited2.25Infosys Limited1.55Housing Development Finance Corporation1.50Trata Consultancy Services Limited0.09Larsen And Toubro Limited0.88Larsen And Toubro Limited0.85Hindustan Unilever Limited0.85Barti Airtel Limited0.59State Bank Of India0.73Bharti Airtel Limited0.45Sun Pharmaceuticals Industries Limited0.44Asian Paints Limited0.44Mathora And Mahindra Limited0.44Mathora Mank Manined0.42HUT technologies Limited0.32Cipla Limited FV 20.30Tata Steel Limited0.32Cipla Limited FV 20.30Bajaj Finaerv Limited0.25NPC Limited0.25NPC Limited0.26NPC Limited0.26NPC Climited0.26Sette Hahindra Limited0.26Sette Hakindra Limited0.26Sette Hakindra Limited0.26NPC Limited0.28Itrata Compary Limited0.24Hitratel Limited0.26Sette Hakindra Limited0.26NPC Limited0.26Sette Hakindra Limited0.17Baja Via Limited0.16<

 | | 0.01 | | | | | | | | | | | | | | | | | | | | | | | | | | | | | | | | | | | | | | | | | | |
 | | | | | | | | | | | | | | | | | | | |
 | | | | | | | | | | | | | | | | | | | | | |
 | | | | | | | | | | | | | | | | | | | | | | | | | | | | | | | | | | | | | | | | | | | | |
| 8.49% NTPC Ltd Bonus NCD Part Redemption
MD (25/03/2025) (FV) 0.002 Fequity 30.29 Reliance Industries Limited 2.89 HDEC Bank Limited 2.45 ICICI Bank Limited 2.45 ICICI Bank Limited 2.25 Housing Development Finance Corporation 1.50 ITC Limited 1.23 Tata Consultancy Services Limited 0.89 Hindustan Unitever Limited 0.88 Hindustan Unitever Limited 0.85 Hindustan Unitever Limited 0.46 Axis Bank Limited 0.66 Saue Pharmaceuticals Industries Limited 0.46 Asis Bank Limited 0.46 Asian Phants Limited 0.46 Asian Phants Limited 0.42 Hurdu Suzuki India Limited 0.42 UCI Technologies Limited 0.41 Mahindra And Mahindra Limited 0.33 Tata Motors Limited 0.32 Cipla Limited FV 2 0.30 Tata Steel Limited 0.25 IndusInd Bank Limited 0.25 IndusInd Bank Limited 0.25 Industries Limited 0.24 Hird Corporation Of India Limited 0.25 IndusInd Bank Limited 0.26 IndusInd Bank Limited 0.26 </td <td></td> <td>0.002</td>

 | | 0.002 | | | | | | | | | | | | | | | | | | | | | | | | | | | | | | | | | | | | | | | | | | |
 | | | | | | | | | | | | | | | | | | | |
 | | | | | | | | | | | | | | | | | | | | | |
 | | | | | | | | | | | | | | | | | | | | | | | | | | | | | | | | | | | | | | | | | | | | |
| MD (25/03/2025) (FV) 5.75% Sundaram Finance Ltd. NCD (MD 07/05/2024) 0.002 Equity 30.29 Reliance Industries Limited 2.88 HDFC Bank Limited 2.45 ICICI Bank Limited 2.25 Infosys Limited 1.55 Housing Development Finance Corporation 1.50 Tata Consultancy Services Limited 0.89 Larsen And Toubro Limited 0.88 Hindustan Unilever Limited 0.84 Axis Bank Limited 0.73 State Bank Of India 0.73 State Bank Inited 0.46 Asian Paints Limited 0.46 Asian Paints Limited 0.44 Maruti Suzuki India Limited 0.41 Mahindra And Mahindra Limited 0.33 Tata Motors Limited 0.32 Cipla Limited 0.33 Tata Motors Limited 0.22 Open Finance Company Limited 0.24 Hu Chrohongies Limited 0.22 Durate Chromet Limited 0.22 Diata Mators Limited 0.22 Pow

 | | | | | | | | | | | | | | | | | | | | | | | | | | | | | | | | | | | | | | | | | | | | |
 | | | | | | | | | | | | | | | | | | | |
 | | | | | | | | | | | | | | | | | | | | | |
 | | | | | | | | | | | | | | | | | | | | | | | | | | | | | | | | | | | | | | | | | | | | |
| Equity30.29Reliance Industries Limited2.89HOFC Bank Limited2.25Infosys Limited1.55Housing Development Finance Corporation1.50ITCL Ibank Limited1.23Tata Consultancy Services Limited0.89Larsen And Toubro Limited0.88Hindustan Unilever Limited0.84Axis Bank Limited0.79State Bank Of India0.73State Bank Of India0.73State Bank Of India0.45Marufi Suzuki India Limited0.46Asian Paints Limited0.44Marufi Suzuki India Limited0.44Marufi Suzuki India Limited0.41Marufi Suzuki India Limited0.41Marufi Suzuki India Limited0.33Ittan Company Limited0.33Tata Motors Limited0.32Cipla Limited PV 20.30Baja Finserv Limited0.225Power Grid Corporation Of India Limited0.225Power Grid Corporation Of India Limited0.24Hinduson Ibartied0.226IndusInd Bank Limited0.226IndusInd Bank Limited0.226Oil And Natural Gas Corporation Limited0.13Bajaj Auto Limited0.14MDFC Standard Life Insurance Company Limited0.18Bajaj Auto Limited0.16Coal India Limited0.17Birtannia Industries Limited0.18Bajaj Auto Limited0.16Tata Consumer Products Ltd0.18Bajaj Auto Limited0.11

 | | 0.002 | | | | | | | | | | | | | | | | | | | | | | | | | | | | | | | | | | | | | | | | | | |
 | | | | | | | | | | | | | | | | | | | |
 | | | | | | | | | | | | | | | | | | | | | |
 | | | | | | | | | | | | | | | | | | | | | | | | | | | | | | | | | | | | | | | | | | | | |
| Reliance Industries Limited2.89HDEC Bank Limited2.45ICICI Bank Limited1.55Infosys Limited1.55Housing Development Finance Corporation1.50TTat Consultancy Services Limited0.83Katak Mahindra Bank Limited0.88Hindustan Unilever Limited0.84Axis Bank Limited0.73State Bank of India0.73State Bank of India0.73State Bank Jimited0.46Asian Paints Limited0.46Asian Paints Limited0.45Sun Pharmaceuticals Industries Limited0.41Maruti Suzuki India Limited0.43Sun Pharmaceuticals Industries Limited0.43Utratech Cement Limited0.39Utratech Cement Limited0.30Tata Steel Limited0.23Cipla Limited FV 20.30Tata Steel Limited0.22NTPC Limited0.25Power Grid Corporation of India Limited0.25Newer Grid Corporation of India Limited0.24Harduysya Bank Limited0.22IndusInd Bank Limited0.24Hardy Laboratories0.18Bajaj Kia Capital Economic Zone Limited0.19Wipro Limited0.19Dir Reddy Laboratories Limited0.17Bharta Electronics Limited0.16Caulandalam Investment And Finance Company0.18Bajaj Auto Limited0.16Caula India Limited0.16Dabur India Limited0.16 <trr>Dabur India Limited0.16<</trr>

 | 5.75% Sundaram Finance Ltd. NCD (MD 07/05/2024) | 0.002 | | | | | | | | | | | | | | | | | | | | | | | | | | | | | | | | | | | | | | | | | | |
 | | | | | | | | | | | | | | | | | | | |
 | | | | | | | | | | | | | | | | | | | | | |
 | | | | | | | | | | | | | | | | | | | | | | | | | | | | | | | | | | | | | | | | | | | | |
| HDFC Bank Limited2.45ICICI Bank Limited2.25Infosys Limited1.55Housing Development Finance Corporation1.50ITC Limited1.23Tata Consultancy Services Limited0.89Larsen And Toubro Limited0.88Hindustan Unitever Limited0.84Axis Bank Limited0.79State Bank Of India0.73Bharti Airtel Limited0.46Asian Paints Limited0.46Asian Paints Limited0.46Asian Paints Limited0.42HCL Technologies Limited0.42HCL Technologies Limited0.33Ultratech Cement Limited0.33Ultratech Cement Limited0.33Tata Steel Limited0.22Industried FV 20.30Tata Steel Limited0.25IndusInd Bank Limited0.25IndusInd Bank Limited0.26NTPC Limited0.26NTPC Limited0.226IndusInd Bank Limited0.225IndusInd Bank Limited0.226IndusInd Bank Limited0.225IndusInd Bank Limited0.226Newer Grid Corporation Of India Limited0.226Sell Life Insurance Company Limited0.13OI Reddy Laboratories0.18HDFC Standard Life Insurance Company Limited0.16Adaity Birla Capital Limited0.17Bharta Limited0.14Applita Logital Limited0.16Cad India Limited0.16Tata Consumer Products Lit0.16C

 | Equity | 30.29 | | | | | | | | | | | | | | | | | | | | | | | | | | | | | | | | | | | | | | | | | | |
 | | | | | | | | | | | | | | | | | | | |
 | | | | | | | | | | | | | | | | | | | | | |
 | | | | | | | | | | | | | | | | | | | | | | | | | | | | | | | | | | | | | | | | | | | | |
| ICICI Bank Limited2.25Infosys Limited1.55Housing Development Finance Corporation1.50ITC Limited1.23Tata Consultancy Services Limited1.07Kotak Mahindra Bank Limited0.89Larsen And Toubro Limited0.84Axis Bank Limited0.79State Bank Of India0.73Bharti Airtel Limited0.66Bajaj Finance Limited0.46Asian Paints Limited0.46Asian Paints Limited0.41Maruti Suzuki India Limited0.41Maruti Suzuki India Limited0.41Maruti Suzuki India Limited0.41Titan Company Limited0.32Cipla Limited FV 20.30Tata Motors Limited0.32Cipla Limited FV 20.30Tata Sterel Limited0.25Power Grid Corporation Of India Limited0.24Harur Vysya Bank Limited0.22Indushda Bank Limited0.24Harur Vysya Bank Limited0.20SBI Life Insurance Company Limited0.20SBI Life Insurance Company Limited0.18Bajaj Albarotneis0.18Aditya Birla Capital Limited0.17Eicher Motors Limited0.17Eicher Motors Limited0.16Adam Ports And Special Economic Zone Limited0.16Adam Ports And Special Economic Zone Limited0.16Adam Ports And Special Economic Zone Limited0.14Autra Capital Limited0.14Autra Barconics Limited0.14Apollo Hospit

 | | | | | | | | | | | | | | | | | | | | | | | | | | | | | | | | | | | | | | | | | | | | |
 | | | | | | | | | | | | | | | | | | | |
 | | | | | | | | | | | | | | | | | | | | | |
 | | | | | | | | | | | | | | | | | | | | | | | | | | | | | | | | | | | | | | | | | | | | |
| Infosys Limited1.55Housing Development Finance Corporation1.50ITC Limited1.23Tata Consultancy Services Limited0.89Larsen And Toubro Limited0.88Hindustan Unilever Limited0.84Axis Bank Limited0.73State Bank Of India0.73State Bank Of India0.73State Bank Of India0.66Baja Finance Limited0.46Asian Paints Limited0.46Asian Paints Limited0.45Sun Pharmaceuticals Industries Limited0.41Maruti Suzuki India Limited0.43Titan Company Limited0.39Ultratech Cement Limited0.38Tata Motors Limited0.32Cipla Limited FV 20.30Tata Steel Limited0.25Industries Limited0.25Industries Limited0.228NTPC Limited0.226NTPC Limited0.220SBI Life Insurance Company Limited0.220SBI Life Insurance Company Limited0.120Oil And Natural Gas Corporation Limited0.18Hördy Laboratories0.18Bajaj Auto Limited0.17Birtantel And Special Economic Zone Limited0.16Coll And Natural Gas Corporation Limited0.16Adity Birla Capital Limited0.16Adity Birla Capital Limited0.16Marti Kirled0.17Birde Insurance Company Limited0.16Adity Birla Capital Limited0.16Adity Birla Capital Limited0.16<

 | | | | | | | | | | | | | | | | | | | | | | | | | | | | | | | | | | | | | | | | | | | | |
 | | | | | | | | | | | | | | | | | | | |
 | | | | | | | | | | | | | | | | | | | | | |
 | | | | | | | | | | | | | | | | | | | | | | | | | | | | | | | | | | | | | | | | | | | | |
| Housing Development Finance Corporation1.50ITC Limited1.23Tata Consultancy Services Limited1.07Kotak Mahindra Bank Limited0.89Larsen And Toubro Limited0.84Axis Bank Limited0.73State Bank Of India0.73Bharti Airtel Limited0.66Bajaj Finance Limited0.46Asian Paints Limited0.46Asian Paints Limited0.42HCL Technologies Limited0.41Titan Company Limited0.33Ultratech Cement Limited0.33Tata Motors Limited0.33Tata Motors Limited0.32Cipla Limited FV 20.30Tata Steel Limited0.28Power Grid Corporation Of India Limited0.228Power Grid Corporation Of India Limited0.225Nestle India Limited0.226Power Grid Corporation Of India Limited0.226NTPC Limited0.226NTPC Limited0.226Ntedy Laboratories0.18Hidaclo Industries Limited0.204Hindalco Industries Limited0.206SBI Life Insurance Company Limited0.172Dir And Natural Gas Corporation Limited0.18Holf Standard Limited0.161Tata Consumer Products Ltd0.16Aditya Birla Capital Limited0.161Aditya Birla Capital Limited0.161Tata Consumer Products Ltd0.161Aditya Birla Capital Limited0.161Aditya Birla Capital Limited0.161Aditya Birla

 | | | | | | | | | | | | | | | | | | | | | | | | | | | | | | | | | | | | | | | | | | | | |
 | | | | | | | | | | | | | | | | | | | |
 | | | | | | | | | | | | | | | | | | | | | |
 | | | | | | | | | | | | | | | | | | | | | | | | | | | | | | | | | | | | | | | | | | | | |
| ITC Limited1.23Tata Consultancy Services Limited1.07Kotak Mahindra Bank Limited0.85Larsen And Toubro Limited0.85Hindustan Unilever Limited0.84Axis Bank Limited0.73Bhatti Airtel Limited0.66Bajaj Finance Limited0.59Maruti Suzuki India Limited0.46Asian Paints Limited0.44Atian Paints Limited0.44Maruti Suzuki India Limited0.44Maruti Suzuki India Limited0.41Titan Company Limited0.41Titan Company Limited0.33Tata Motors Limited0.32Tata Motors Limited0.33Tata Motors Limited0.30Bajaj Finserv Limited0.25Power Grid Corporation Of India Limited0.25Indushindra Limited0.22Power Grid Corporation Of India Limited0.24Hindaco Industries Limited0.20SBI Life Insurance Company Limited0.19Wipro Limited0.12Di R eddy Laboratories0.18HDFC Standard Life Insurance Company Limited0.17Briatania Industries Limited0.17Briatania Industries Limited0.16Coal India Limited0.17Briatel Certonics Limited0.18Adity Birla Capital Limited0.16Coal India Limited0.16Coal India Limited0.16Coal India Limited0.13Godrej Consumer Products Limited0.14 <trr>Apollo Hospitals Enterprise Limited<td< td=""><td></td><td></td></td<></trr>

 | | | | | | | | | | | | | | | | | | | | | | | | | | | | | | | | | | | | | | | | | | | | |
 | | | | | | | | | | | | | | | | | | | |
 | | | | | | | | | | | | | | | | | | | | | |
 | | | | | | | | | | | | | | | | | | | | | | | | | | | | | | | | | | | | | | | | | | | | |
| Tata Consultancy Services Limited1.07Kotak Mahindra Bank Limited0.89Larsen And Toubro Limited0.85Hindustan Unilever Limited0.79State Bank Of India0.73Bharti Airtel Limited0.66Bajaj Finance Limited0.46Asian Paints Limited0.46Asian Paints Limited0.41Maruti Suzuki India Limited0.41Maruti Suzuki India Limited0.41Titan Company Limited0.39Ultratech Cement Limited0.32Cipla Limited FV 20.30Tata Steel Limited0.25Inter Corporation Of India Limited0.25Industries Limited0.25Industries Limited0.25Industries Limited0.25Industries Limited0.26Sil Life Insurance Company Limited0.26Sil Life Insurance Company Limited0.26Sil Life Insurance Company Limited0.20Sil Life Insurance Company Limited0.19Wipro Limited0.17Bichard And Social Economic Zone Limited0.17Bichard Captical Limited0.16Coalurited0.15Dabur India Limited0.16Coalurited0.14MDFC Standard Limited0.16Coalurited0.17Bircher Motors Limited0.16Coalurited0.16Dire Addy Laboratories0.18Bajaj Auto Limited0.17Bharat Electronics Limited0.16Coalurited0.16Coalurit

 | | | | | | | | | | | | | | | | | | | | | | | | | | | | | | | | | | | | | | | | | | | | |
 | | | | | | | | | | | | | | | | | | | |
 | | | | | | | | | | | | | | | | | | | | | |
 | | | | | | | | | | | | | | | | | | | | | | | | | | | | | | | | | | | | | | | | | | | | |
| Kotak Mahindra Bank Limited0.89Larsen And Toubro Limited0.85Hindustan Unilever Limited0.73Bharti Airtel Limited0.73Bharti Airtel Limited0.66Bajaj Finance Limited0.46Asian Paints Limited0.44Asian Paints Limited0.44Maruti Suzuki India Limited0.44HCL Technologies Limited0.41Mindra And Mahindra Limited0.43Titan Company Limited0.33Tata Motors Limited0.33Tata Motors Limited0.32Cipla Limited FV 20.30Tata Steel Limited0.29NTPC Limited0.29NTPC Limited0.29NTPC Limited0.22NTPC Limited0.22NTPC Limited0.22NTPC Limited0.24Karur Vysya Bank Limited0.24Hindalco Industries Limited0.22SBI Life Insurance Company Limited0.19Dr Reddy Laboratories0.18HBJF Standard Life Insurance Company Limited0.18Bajaj Siria Capital Limited0.17Britannia Industries Limited0.16Tata Consumer Products Ltd0.16Adani Ports And Special Economic Zone Limited0.14MUFC Standard Life Insurance Company Limited0.16Tata Consumer Products Ltd0.11Bajar Limited0.14MDIC Suboratories Limited0.14MUFD Starate Limited0.14MUFD Starate Limited0.16 <trr>Tata Consumer Products Ltd<</trr>

 | | | | | | | | | | | | | | | | | | | | | | | | | | | | | | | | | | | | | | | | | | | | |
 | | | | | | | | | | | | | | | | | | | |
 | | | | | | | | | | | | | | | | | | | | | |
 | | | | | | | | | | | | | | | | | | | | | | | | | | | | | | | | | | | | | | | | | | | | |
| Hindustan Unilever Limited0.84Axis Bank Limited0.73State Bank Of India0.73Bharti Airtel Limited0.66Bajaj Finance Limited0.59Maruti Suzuki India Limited0.44Asian Paints Limited0.44Asian Paints Limited0.44HCL Technologies Limited0.41Titan Company Limited0.39Ultratech Cement Limited0.32Cipla Limited FV 20.30Gipta Limited FV 20.30Bajaj Finserv Limited0.25Power Grid Corporation Of India Limited0.25NPCL Limited0.25Indush Bank Limited0.25Nestle India Limited0.26Indush Bank Limited0.22Indush Bank Limited0.22Nestle India Limited0.20SBI Life Insurance Company Limited0.19Wipro Limited0.18Bajaj Rinserv Limited0.19Wipro Limited0.19Dr Reddy Laboratories0.18HDFC Standard Life Insurance Company Limited0.18Aditya Birla Capital Limited0.17Eicher Motors Limited0.16Coal India Limited0.16Coal India Limited0.14Urit Reddy Laboratories Limited0.16Coal India Limited0.16<

 | | 0.89 | | | | | | | | | | | | | | | | | | | | | | | | | | | | | | | | | | | | | | | | | | |
 | | | | | | | | | | | | | | | | | | | |
 | | | | | | | | | | | | | | | | | | | | | |
 | | | | | | | | | | | | | | | | | | | | | | | | | | | | | | | | | | | | | | | | | | | | |
| Axis Bank Limited0.79State Bank Of India0.73Bharti Airtel Limited0.66Bajaj Finance Limited0.45Sun Pharmaceuticals Industries Limited0.44HCL Technologies Limited0.41Maruti Suzuki India Limited0.41Maindra And Mahindra Limited0.41Titan Company Limited0.33Ultratech Cement Limited0.33Tata Motors Limited0.32Cipla Limited FV 20.30Bajaj Finserv Limited0.28Tech Mahindra Limited0.28Tech Mahindra Limited0.25Power Grid Corporation Of India Limited0.25Power Grid Corporation Of India Limited0.24Hindalco Industries Limited0.24Hindalco Industries Limited0.24Hindalco Industries Limited0.24Hindalco Industries Limited0.20SBI Life Insurance Company Limited0.19Wipro Limited0.18Bajaj Auto Limited0.18Bajaj Auto Limited0.17Birtannia Industries Limited0.17Birtannia Industries Limited0.16Tata Consumer Products Ltd0.16Adani Ports And Special Economic Zone Limited0.14Avenue Supermarts Limited0.14Apollo Hospitals Enterprise Limited0.13Godrej Consumer Products Ltd0.11Juinited0.12Trent Ltd0.12Trent Ltd0.12Inited0.12Inited0.13Godrej Consumer Produ

 | Larsen And Toubro Limited | 0.85 | | | | | | | | | | | | | | | | | | | | | | | | | | | | | | | | | | | | | | | | | | |
 | | | | | | | | | | | | | | | | | | | |
 | | | | | | | | | | | | | | | | | | | | | |
 | | | | | | | | | | | | | | | | | | | | | | | | | | | | | | | | | | | | | | | | | | | | |
| State Bank Of India0.73Bharti Airtel Limited0.66Bajaj Finance Limited0.45Asian Paints Limited0.44Asian Paints Limited0.44Maruti Suzuki India Limited0.44Maruti Suzuki India Limited0.41Mindra And Mahindra Limited0.41Titan Company Limited0.32Cipla Limited0.32Cipla Limited0.33Tata Motors Limited0.33Tata Motors Limited0.30Bajaj Finserv Limited0.23Power Grid Corporation Of India Limited0.25Power Grid Corporation Of India Limited0.25IndusInd Bank Limited0.24Hindalco Industries Limited0.24Karur Vysya Bank Limited0.24Hindalco Industries Limited0.20SBI Life Insurance Company Limited0.18Bajaj Auto Limited0.19Dr Reddy Laboratories0.18Bajaj Auto Limited0.17Eicher Motors Limited0.17Britannia Industries Limited0.16Adani Ports And Special Economic Zone Limited0.16Adani Ports And Special Economic Zone Limited0.14Aypollo Hospitals Enterprise Limited0.14Limited0.14Appollo Hospitals Enterprise Limited0.13Godrej Consumer Products Ltd0.13Godrej Consumer Products Limited0.14Appollo Hospitals Enterprise Limited0.13GAll (India) Limited0.12Trent Ltd0.12Trent Ltd<

 | Hindustan Unilever Limited | 0.84 | | | | | | | | | | | | | | | | | | | | | | | | | | | | | | | | | | | | | | | | | | |
 | | | | | | | | | | | | | | | | | | | |
 | | | | | | | | | | | | | | | | | | | | | |
 | | | | | | | | | | | | | | | | | | | | | | | | | | | | | | | | | | | | | | | | | | | | |
| Bharti Airtel Limited0.66Bajaj Finance Limited0.45Maruti Suzuki India Limited0.46Asian Paints Limited0.42HCL Technologies Limited0.41Mahindra And Mahindra Limited0.41Ittan Company Limited0.33Uttratech Cement Limited0.33Tata Motors Limited0.32Cipla Limited FV 20.30Tata Steel Limited0.28Power Grid Corporation Of India Limited0.25Power Grid Corporation Of India Limited0.25NTPC Limited0.26Nteste India Limited0.274Karur Vysya Bank Limited0.224Karur Vysya Bank Limited0.20SBI Life Insurance Company Limited0.19Oil And Natural Gas Corporation Limited0.19Dr Reddy Laboratories0.18HDFC Standard Life Insurance Company Limited0.17Britannia Industries Limited0.17Britannia Industries Limited0.17Britannia Industries Limited0.17Britannia Industries Limited0.17Britannia Industries Limited0.16Coal India Limited0.16Coal India Limited0.16Coal India Limited0.14UPL Limited0.13Cholamandalam Investment And Finance Company0.13Cholamandalam Investment And Finance Company0.13Cholamandalam Investment And Finance Company0.13Cholamandalam Investment And Finance Company0.13Cholamandalam Investment And Finance Company0.

 | | | | | | | | | | | | | | | | | | | | | | | | | | | | | | | | | | | | | | | | | | | | |
 | | | | | | | | | | | | | | | | | | | |
 | | | | | | | | | | | | | | | | | | | | | |
 | | | | | | | | | | | | | | | | | | | | | | | | | | | | | | | | | | | | | | | | | | | | |
| Bajaj Finance Limited0.59Maruti Suzuki India Limited0.46Asian Paints Limited0.45Sun Pharmaceuticals Industries Limited0.41HCL Technologies Limited0.41Titan Company Limited0.39Ultratech Cement Limited0.33Tata Motors Limited0.32Cipla Limited FV 20.30Tata Steel Limited0.32Bajaj Finserv Limited0.29NTPC Limited0.28Tech Mahindra Limited0.25Power Grid Corporation Of India Limited0.25IndusInd Bank Limited0.26Nestle India Limited0.26Nestle India Limited0.26SBI Life Insurance Company Limited0.20SBI Life Insurance Company Limited0.19Oil And Natural Gas Corporation Limited0.19Wipro Limited0.18Bajaj Auto Limited0.17Eicher Motors Limited0.17Bharat Electronics Limited0.16Caal India Limited0.16Tata Consumer Products Ltd0.16Tata Consumer Products Ltd0.16Tata Consumer Products Limited0.14UPL Limited0.14Adonia Limited0.13Goldra Limited0.14Dabur India Limited0.14Otors Limited0.16Tata Consumer Products Ltd0.16Tata Consumer Products Limited0.14Outon Limited0.13Goldrei Consumer Products Limited0.13Goldrei Consumer Products Limited <td< td=""><td></td><td></td></td<>

 | | | | | | | | | | | | | | | | | | | | | | | | | | | | | | | | | | | | | | | | | | | | |
 | | | | | | | | | | | | | | | | | | | |
 | | | | | | | | | | | | | | | | | | | | | |
 | | | | | | | | | | | | | | | | | | | | | | | | | | | | | | | | | | | | | | | | | | | | |
| Maruti Suzuki India Limited0.46Asian Paints Limited0.45Sun Pharmaceuticals Industries Limited0.41Mahindra Limited0.41Mahindra Amd Mahindra Limited0.39Ultratech Cement Limited0.33Tata Motors Limited0.32Cipla Limited FV 20.30Tata Steel Limited0.22Power Grid Corporation Of India Limited0.28Tech Mahindra Limited0.25Power Grid Corporation Of India Limited0.25Power Grid Corporation Of India Limited0.26IndusInd Bank Limited0.22SBI Life Insurance Company Limited0.20SBI Life Insurance Company Limited0.20Oil And Natural Gas Corporation Limited0.19Dr Reddy Laboratories0.18Aditya Birla Capital Limited0.17Eicher Motors Limited0.17Biaja Inteise Limited0.17Biarat Electronics Limited0.16Adani Ports And Special Economic Zone Limited0.16Adani Ports And Special Economic Zone Limited0.14Apollo Hospitals Enterprise Limited0.14Apollo Hospitals Enterprise Limited0.13Gold India Limited0.13Gold Corporation Limited0.13Gold Corporation Limited0.14Apollo Hospitals Enterprise Limited0.14Apollo Hospitals Enterprise Limited0.13Gold India Limited0.13Gold India Limited0.13Gold India Limited0.13 <trr>Gold India Limited0.14<!--</td--><td></td><td></td></trr>

 | | | | | | | | | | | | | | | | | | | | | | | | | | | | | | | | | | | | | | | | | | | | |
 | | | | | | | | | | | | | | | | | | | |
 | | | | | | | | | | | | | | | | | | | | | |
 | | | | | | | | | | | | | | | | | | | | | | | | | | | | | | | | | | | | | | | | | | | | |
| Asian Paints Limited0.45Sun Pharmaceuticals Industries Limited0.41Mahindra And Mahindra Limited0.41Titan Company Limited0.33Tata Motors Limited0.33Iata Motors Limited0.32Cipla Limited FV 20.30Tata Steel Limited0.32Dipla Limited V 20.30Tata Steel Limited0.23Tech Mahindra Limited0.28Power Grid Corporation Of India Limited0.25IndusInd Bank Limited0.25IndusInd Bank Limited0.24Karur Vysya Bank Limited0.24Karur Vysya Bank Limited0.20SBI Life Insurance Company Limited0.19Dir Reddy Laboratories0.18HDFC Standard Life Insurance Company Limited0.18Aditya Birla Capital Limited0.17Britannia Industries Limited0.17Britannia Industries Limited0.17Bharat Electronics Limited0.16Adani Ports And Special Economic Zone Limited0.16Coal India Limited0.14Uivis Laboratories Limited0.14Uivis Laboratories Limited0.14Divis Laboratories Limited0.14Coal India Limited0.14Otal And Natural Sas Corporation Limited0.16Adani Ports And Special Economic Zone Limited0.16Coal India Limited0.14Divis Laboratories Limited0.14Divis Laboratories Limited0.14Divis Laboratories Limited0.14Divis Laboratories Limited </td <td></td> <td></td>

 | | | | | | | | | | | | | | | | | | | | | | | | | | | | | | | | | | | | | | | | | | | | |
 | | | | | | | | | | | | | | | | | | | |
 | | | | | | | | | | | | | | | | | | | | | |
 | | | | | | | | | | | | | | | | | | | | | | | | | | | | | | | | | | | | | | | | | | | | |
| Sun Pharmaceuticals Industries Limited0.42HCL Technologies Limited0.41Mahindra And Mahindra Limited0.39Ultratech Cement Limited0.39Ultratech Cement Limited0.32Cipla Limited FV 20.30Tata Motors Limited0.23Tata Steel Limited0.30Bajaj Finserv Limited0.29NTPC Limited0.28Power Grid Corporation Of India Limited0.25Power Grid Corporation Of India Limited0.25IndusInd Bank Limited0.24Karur Vysya Bank Limited0.24Karur Vysya Bank Limited0.20Oil And Natural Gas Corporation Limited0.19Dr Reddy Laboratories0.18HDFC Standard Life Insurance Company Limited0.18Bajaj Auto Limited0.17Eicher Motors Limited0.17Britannia Industries Limited0.17Britannia Industries Limited0.17Britannia Industries Limited0.16Adari Ports And Special Economic Zone Limited0.16Coal India Limited0.14UPL Limited0.14Olis Laboratories Limited0.14Outs Laboratories Limited0.14Aditya Birla Capital Limited0.16Coal India Limited0.16Adari Ports And Special Economic Zone Limited0.16Coal India Limited0.14UPL Limited0.14Otio Hospitals Enterprise Limited0.13Goldrei Consumer Products Limited0.13Goldrei Consumer Products Limited<

 | | | | | | | | | | | | | | | | | | | | | | | | | | | | | | | | | | | | | | | | | | | | |
 | | | | | | | | | | | | | | | | | | | |
 | | | | | | | | | | | | | | | | | | | | | |
 | | | | | | | | | | | | | | | | | | | | | | | | | | | | | | | | | | | | | | | | | | | | |
| HCL Technologies Limited0.41Mahindra And Mahindra Limited0.41Titan Company Limited0.33Ultratech Cement Limited0.33Tata Motors Limited0.32Cipla Limited FV 20.30Bajaj Finserv Limited0.29NTPC Limited0.28Tech Mahindra Limited0.25Power Grid Corporation Of India Limited0.25IndusInd Bank Limited0.24Karur Vysya Bank Limited0.24Hindalco Industries Limited0.20SBI Life Insurance Company Limited0.20Oil And Natural Gas Corporation Limited0.19Wipro Limited0.18Bajaj Auto Limited0.17Eicher Motors Limited0.17Britannia Industries Limited0.17Britannia Industries Limited0.17Britannia Industries Limited0.17Britannia Industries Limited0.16Coal India Limited0.16Coal India Limited0.16Coal India Limited0.16Coal India Limited0.16Coal India Limited0.14UPL Limited0.14Otis Laboratories Limited0.14Otis Laboratories Limited0.14Otis Laboratories Limited0.14Otis Laboratories Limited0.13Galdia Limited0.14Otis Laboratories Limited0.14Otio Limited0.13Godrej Consumer Products Limited0.13Godrej Consumer Products Limited0.13Godrej Consumer Products Limit

 | | | | | | | | | | | | | | | | | | | | | | | | | | | | | | | | | | | | | | | | | | | | |
 | | | | | | | | | | | | | | | | | | | |
 | | | | | | | | | | | | | | | | | | | | | |
 | | | | | | | | | | | | | | | | | | | | | | | | | | | | | | | | | | | | | | | | | | | | |
| Mahindra And Mahindra Limited0.41Titan Company Limited0.39Ultratech Cement Limited0.32Tata Motors Limited0.32Cipla Limited FV 20.30Bajaj Finserv Limited0.32Bajaj Finserv Limited0.29NTPC Limited0.28Tech Mahindra Limited0.25Power Grid Corporation Of India Limited0.25IndusInd Bank Limited0.24Karur Vysya Bank Limited0.24Hindalco Industries Limited0.20SBI Life Insurance Company Limited0.20SBI Life Insurance Company Limited0.19Wipro Limited0.19Dr Reddy Laboratories0.18Bajaj Auto Limited0.17Eicher Motors Limited0.17Bharat Electronics Limited0.17Bharat Electronics Limited0.16Coal India Limited0.16Coal India Limited0.16Coal India Limited0.16Coal India Limited0.16Coal India Limited0.16Tata Consumer Products Ltd0.16Coal India Limited0.14UPL Limited0.14Ohorandalam Investment And Finance Company0.13Godrej Consumer Products Limited0.14Apollo Hospitals Enterprise Limited0.13Godrej Consumer Products Limited0.12Irrent Ltd0.12Irrent Ltd0.12Irrent Ltd0.12Irrent Ltd0.12Info Edge (India) Ltd0.11India Oil Corpo

 | | | | | | | | | | | | | | | | | | | | | | | | | | | | | | | | | | | | | | | | | | | | |
 | | | | | | | | | | | | | | | | | | | |
 | | | | | | | | | | | | | | | | | | | | | |
 | | | | | | | | | | | | | | | | | | | | | | | | | | | | | | | | | | | | | | | | | | | | |
| Ultratech Cement Limited0.38Tata Motors Limited0.32Cipla Limited FV 20.30Tata Steel Limited0.30Bajaj Finserv Limited0.29Tech Mahindra Limited0.25Power Grid Corporation Of India Limited0.25IndusInd Bank Limited0.25IndusInd Bank Limited0.24Karur Vysya Bank Limited0.24Hindalco Industries Limited0.24Hindalco Industries Limited0.20Oil And Natural Gas Corporation Limited0.20Oil And Natural Gas Corporation Limited0.19Wipro Limited0.19Dr Reddy Laboratories0.18HDFC Standard Life Insurance Company Limited0.17Bharat Electronics Limited0.17Bharat Electronics Limited0.17Bharat Electronics Limited0.16Caal India Limited0.16Caal India Limited0.14Divis Laboratories Limited0.14Old Hodspitals Enterprise Limited0.14Outourner Products Ltd0.15Dabur India Limited0.14Obardon Limited0.14Areure Supermarts Limited0.14Otol Hospitals Enterprise Limited0.13Godrej Consumer Products Limited0.13Godrej Consumer Products Limited0.12Irmited0.12Irmited0.12Irmited0.12Irmited0.13Godrej Consumer Products Limited0.12Info Edge (India) Limited0.12Info Edge (

 | | | | | | | | | | | | | | | | | | | | | | | | | | | | | | | | | | | | | | | | | | | | |
 | | | | | | | | | | | | | | | | | | | |
 | | | | | | | | | | | | | | | | | | | | | |
 | | | | | | | | | | | | | | | | | | | | | | | | | | | | | | | | | | | | | | | | | | | | |
| Tata Motors Limited0.32Cipla Limited FV 20.30Tata Steel Limited0.30Bajaj Finserv Limited0.29NTPC Limited0.28Tech Mahindra Limited0.25Power Grid Corporation Of India Limited0.25IndusInd Bank Limited0.24Karur Vysya Bank Limited0.24Karur Vysya Bank Limited0.24Hindalco Industries Limited0.20SBI Life Insurance Company Limited0.20Oil And Natural Gas Corporation Limited0.19Dr Reddy Laboratories0.18HDFC Standard Life Insurance Company Limited0.18Bajaj Auto Limited0.17Britannia Industries Limited0.17Britannia Industries Limited0.17Bharat Electronics Limited0.16Adani Ports And Special Economic Zone Limited0.16Coal India Limited0.14Avenue Supermarts Limited0.14Divis Laboratories Limited0.14Divis Laboratories Limited0.14Avenue Supermarts Limited0.14Dabur India Limited0.14Otholamandalam Investment And Finance Company0.13Goldrei Consumer Products Limited0.13Goldrei Consumer Products Limited0.12Trent Ltd0.12Info Edge (India) Ltd0.11Info Edge (India) Ltd0.11Info Edge (India) Ltd0.11Mindui Curinted0.12Info Edge (India) Ltd0.11Info Edge (India) Ltd0.11Info Edg

 | Titan Company Limited | 0.39 | | | | | | | | | | | | | | | | | | | | | | | | | | | | | | | | | | | | | | | | | | |
 | | | | | | | | | | | | | | | | | | | |
 | | | | | | | | | | | | | | | | | | | | | |
 | | | | | | | | | | | | | | | | | | | | | | | | | | | | | | | | | | | | | | | | | | | | |
| Cipla Limited FV 20.30Tata Steel Limited0.30Bajaj Finserv Limited0.29NTPC Limited0.28Tech Mahindra Limited0.25IndusInd Bank Limited0.25IndusInd Bank Limited0.24Karur Vysya Bank Limited0.24Karur Vysya Bank Limited0.24Karur Vysya Bank Limited0.20SBI Life Insurance Company Limited0.20Oil And Natural Gas Corporation Limited0.19Dr Reddy Laboratories0.18HDFC Standard Life Insurance Company Limited0.18Bajaj Auto Limited0.17Eicher Motors Limited0.17Britannia Industries Limited0.17Britannia Industries Limited0.16Adari Ports And Special Economic Zone Limited0.16Coal India Limited0.14Uivis Laboratories Limited0.14Uivis Laboratories Limited0.14Uivis Laboratories Limited0.14Divis Laboratories Limited0.13Godrej Consumer Products Limited0.13Goldrej Consumer Products Limited0.13Goldrej Consumer Products Limited0.12Irrent Ltd0.12Irrent Ltd0.12Irrent Ltd0.11Inficed (India) Lta <t< td=""><td>Ultratech Cement Limited</td><td>0.38</td></t<>

 | Ultratech Cement Limited | 0.38 | | | | | | | | | | | | | | | | | | | | | | | | | | | | | | | | | | | | | | | | | | |
 | | | | | | | | | | | | | | | | | | | |
 | | | | | | | | | | | | | | | | | | | | | |
 | | | | | | | | | | | | | | | | | | | | | | | | | | | | | | | | | | | | | | | | | | | | |
| Tata Steel Limited0.30Bajaj Finserv Limited0.29NTPC Limited0.28Tech Mahindra Limited0.25Power Grid Corporation Of India Limited0.25IndusInd Bank Limited0.24Karur Vysya Bank Limited0.24Karur Vysya Bank Limited0.20SBI Life Insurance Company Limited0.20Oil Infe Insurance Company Limited0.19Dir Reddy Laboratories0.18HDFC Standard Life Insurance Company Limited0.18Bajaj Auto Limited0.17Eicher Motors Limited0.17Britannia Industries Limited0.17Britannia Industries Limited0.17Britannia Industries Limited0.17Britannia Industries Limited0.16Adani Ports And Special Economic Zone Limited0.16Coal India Limited0.14Divis Laboratories Limited0.14Ours Laboratories Limited0.13Godrej Consumer Products Limited0.13Godrej Consumer Products Limited0.13Golze Consumer Products Limited0.12Irrent Ltd0.12Irrent Ltd0.12Irrent Ltd0.12Info Edge (India) Ltd0.11India Oil Corporation Limited0.11Info Edge

 | | | | | | | | | | | | | | | | | | | | | | | | | | | | | | | | | | | | | | | | | | | | |
 | | | | | | | | | | | | | | | | | | | |
 | | | | | | | | | | | | | | | | | | | | | |
 | | | | | | | | | | | | | | | | | | | | | | | | | | | | | | | | | | | | | | | | | | | | |
| Bajaj Finserv Limited0.29NTPC Limited0.28Tech Mahindra Limited0.25Power Grid Corporation Of India Limited0.25IndusInd Bank Limited0.24Karur Vysya Bank Limited0.24Hindalco Industries Limited0.20SBI Life Insurance Company Limited0.20Di And Natural Gas Corporation Limited0.19Wipro Limited0.19Dr Reddy Laboratories0.18Bajaj Auto Limited0.17Eicher Motors Limited0.17Bharat Electronics Limited0.17Bharat Electronics Limited0.17Bharat Electronics Limited0.16Coal India Limited0.16Coal India Limited0.16Tata Consumer Products Ltd0.15Dabur India Limited0.14UPL Limited0.14Ontal Limited0.14Interd0.14Interd0.14Divis Laboratories Limited0.14Ontal Limited0.14Ontal Limited0.14Divis Laboratories Limited0.14Optic Limited0.14Divis Laboratories Limited0.14Dabur India Limited0.14Divis Laboratories Limited0.13Godrej Consumer Products Limited0.13Godrej Consumer Products Limited0.12Irrent Ltd0.12Irrent Ltd0.12Info Edge (India) Ltd0.11Info Edge (India) Ltd0.11India Oil Corporation Limited0.11 <td< td=""><td></td><td></td></td<>

 | | | | | | | | | | | | | | | | | | | | | | | | | | | | | | | | | | | | | | | | | | | | |
 | | | | | | | | | | | | | | | | | | | |
 | | | | | | | | | | | | | | | | | | | | | |
 | | | | | | | | | | | | | | | | | | | | | | | | | | | | | | | | | | | | | | | | | | | | |
| NTPC Limited0.28Tech Mahindra Limited0.25Power Grid Corporation Of India Limited0.25IndusInd Bank Limited0.25Nestle India Limited0.24Karur Vysa Bank Limited0.24Hindalco Industries Limited0.20SBI Life Insurance Company Limited0.20Oil And Natural Gas Corporation Limited0.19Wipro Limited0.19Dr Reddy Laboratories0.18Bajaj Auto Limited0.17Eicher Motors Limited0.17Birdand Life Insurance Company Limited0.17Britannia Industries Limited0.17Britannia Industries Limited0.17Bharat Electronics Limited0.16Coal India Limited0.16Coal India Limited0.16Tata Consumer Products Ltd0.14Avenue Supermarts Limited0.14UPL Limited0.14Quermarts Limited0.14Onla Horis Laboratories Limited0.14Apollo Hospitals Enterprise Limited0.13Godrej Consumer Products Limited0.13Goll India Limited0.13Goll India Limited0.13Goll India Limited0.13Gold India Limited0.14Apollo Hospitals Enterprise Limited0.13Gold India Limited0.12Irrent Ltd0.12Irrent Ltd0.12Info Edge (India) Ltd0.11Info Edge India Limited0.11Ujiyan Small Finance Bank Ltd0.11Marico Limited

 | | | | | | | | | | | | | | | | | | | | | | | | | | | | | | | | | | | | | | | | | | | | |
 | | | | | | | | | | | | | | | | | | | |
 | | | | | | | | | | | | | | | | | | | | | |
 | | | | | | | | | | | | | | | | | | | | | | | | | | | | | | | | | | | | | | | | | | | | |
| Tech Mahindra Limited0.25Power Grid Corporation Of India Limited0.25IndusInd Bank Limited0.25Nestle India Limited0.24Karur Vysya Bank Limited0.24Hindalco Industries Limited0.20Oil And Natural Gas Corporation Limited0.20Oil And Natural Gas Corporation Limited0.19Wipro Limited0.19Dr Reddy Laboratories0.18HDFC Standard Life Insurance Company Limited0.18Baja Auto Limited0.17Eicher Motors Limited0.17Britannia Industries Limited0.17Bharat Electronics Limited0.16Adani Ports And Special Economic Zone Limited0.16Caal India Limited0.14Divis Laboratories Limited0.14Oubor Lorpice Limited0.14Avenue Supermarts Limited0.14UPL Limited0.14Option Hongitals Enterprise Limited0.14Apello Hospitals Enterprise Limited0.13Godrej Consumer Products Limited0.13Godrej Consumer Products Limited0.13Godrej Consumer Products Limited0.13Godrej Consumer Products Limited0.12Infield0.13Godrej Consumer Products Limited0.12Infield0.12Infield0.12Info Edge (India) Limited0.11Info Edge (India) Limited0.11Infore General Insurance Company Limited0.11Infore General Insurance Company Limited0.10ICICI Lombard Gene

 | | | | | | | | | | | | | | | | | | | | | | | | | | | | | | | | | | | | | | | | | | | | |
 | | | | | | | | | | | | | | | | | | | |
 | | | | | | | | | | | | | | | | | | | | | |
 | | | | | | | | | | | | | | | | | | | | | | | | | | | | | | | | | | | | | | | | | | | | |
| Power Grid Corporation Of India Limited0.25IndusInd Bank Limited0.24Karur Vysya Bank Limited0.24Hindalco Industries Limited0.20SBI Life Insurance Company Limited0.20Oli And Natural Gas Corporation Limited0.19Wipro Limited0.19Dr Reddy Laboratories0.18HDFC Standard Life Insurance Company Limited0.18Bajaj Auto Limited0.17Eicher Motors Limited0.17Britannia Industries Limited0.17Bharat Electronics Limited0.17Bharat Electronics Limited0.16Adain Ports And Special Economic Zone Limited0.16Coal India Limited0.14Outor Limited0.14Outor Limited0.14Outor Limited0.14Coal India Limited0.14Outor Limited0.14Outor Limited0.14Outor Limited0.14Outor Limited0.14Outor Limited0.14Outor Limited0.13Godrej Consumer Products Limited0.13Godrej Consumer Products Limited0.13Godrej Consumer Products Limited0.13Godrej Consumer Products Limited0.12Irnet Ltd0.12Irnet Ltd0.12Info Edge (India) Ltd0.11Info Edge (India) Ltd0.11Mirde Company Limited0.11Inford Corporation Limited0.10ICICI Lombard General Insurance Company Limited0.10 <tr <td="">0.10<tr <="" td=""><td></td><td></td></tr><tr><td>IndusInd Bank Limited0.25Nestle India Limited0.24Karur Vysya Bank Limited0.24Hindalco Industries Limited0.20SBI Life Insurance Company Limited0.20Oil And Natural Gas Corporation Limited0.19Wipro Limited0.19Dr Reddy Laboratories0.18HDFC Standard Life Insurance Company Limited0.18Bajaj Auto Limited0.17Eicher Motors Limited0.17Britannia Industries Limited0.17Bharat Electronics Limited0.16Adain Ports And Special Economic Zone Limited0.16Coal India Limited0.15Dabur India Limited0.14Uiv Laboratories Limited0.14Outor India Limited0.14Godraj Consumer Products Ltd0.14UPL Limited0.14UPL Limited0.13Godrej Consumer Products Limited0.12Trent Ltd0.12Info Edge (India) Ltd0.11Info Edge (India) Ltd0.11Info Edge (India) Ltd0.11Marico Limited0.11Marico Limited0.10ICICI Lombard General Insurance Company Limited0.10ICICI Lombard General Insurance Company Limited0.10</td><td></td><td></td></tr><tr><td>Karur Vysya Bank Limited0.24Hindalco Industries Limited0.20SBI Life Insurance Company Limited0.20Oil And Natural Gas Corporation Limited0.19Wipro Limited0.19Dr Reddy Laboratories0.18HDFC Standard Life Insurance Company Limited0.18Bajaj Auto Limited0.17Eicher Motors Limited0.17Britannia Industries Limited0.17Britannia Industries Limited0.17Bharat Electronics Limited0.16Coal India Limited0.16Coal India Limited0.16Tata Consumer Products Ltd0.15Dabur India Limited0.14UPL Limited0.14Avenue Supermarts Limited0.14UPL Limited0.14ITI Mindtree Limited0.13Godrej Consumer Products Limited0.13Godrej Consumer Products Limited0.13GAIL (India) Limited0.12Irrent Ltd0.12Info Edge (India) Ltd0.11Info Edge (India) Ltd0.11Info Edge (India) Ltd0.11Infore Day Ramet Bank Ltd0.11Marico Limited0.10ICICI Lombard General Insurance Company Limited0.10ICICI Lombard General Insurance Company Limited0.10ICICI Lombard General Insurance Company Limited0.10</td><td></td><td>0.25</td></tr><tr><td>Hindalco Industries Limited0.20SBI Life Insurance Company Limited0.20Oil And Natural Gas Corporation Limited0.19Wipro Limited0.19Dr Reddy Laboratories0.18HDFC Standard Life Insurance Company Limited0.18Bajaj Auto Limited0.17Eicher Motors Limited0.17Biratania Industries Limited0.17Bharat Electronics Limited0.16Coal India Limited0.16Coal India Limited0.16Tata Consumer Products Ltd0.15Dabur India Limited0.14UPL Limited0.14Quermants Limited0.14Oldamandalam Investment And Finance Company0.13Godaler Consumer Products Limited0.14IPL Limited0.14IPL Limited0.12Tent Ltd0.12Info Edge (India) Limited0.12Info Edge (India) Ltd0.11Info Edge (India) Ltd0.11Info Edge (India) Ltd0.11Marico Limited0.11Marico Limited0.11Marico Limited0.11Marico Limited0.11Marico Limited0.11Marico Limited0.11Marico Limited0.11Marico Limited0.11Marico Limited0.11Marico Limited0.10ICICI Lombard General Insurance Company Limited0.10ICICI Lombard General Insurance Company Limited0.10</td><td>Nestle India Limited</td><td>0.24</td></tr><tr><td>SBI Life Insurance Company Limited0.200il And Natural Gas Corporation Limited0.19Wipro Limited0.19Dr Reddy Laboratories0.18HDFC Standard Life Insurance Company Limited0.18Bajaj Auto Limited0.17Bajaj Auto Limited0.17Eicher Motors Limited0.17Britannia Industries Limited0.17Bharat Electronics Limited0.16Coal India Limited0.16Coal India Limited0.16Dabur India Limited0.16Datur India Limited0.16Coal India Limited0.14Divis Laboratories Limited0.14Divis Laboratories Limited0.14Divis Laboratories Limited0.14Divis Laboratories Limited0.14Inited0.13Cholamandalam Investment And Finance Company0.13Godrej Consumer Products Limited0.12Trent Ltd0.12Ambuja Cements Limited0.12Info Edge (India) Ltd0.11Info Edge (India) Ltd0.11Marico Limited0.11Marico Limited0.11Marico Limited0.11Marico Limited0.11Marico Limited0.11Marico Limited0.11Marico Limited0.11Marico Limited0.11Marico Limited0.11Marico Limited0.10ICICI Lombard General Insurance Company Limited0.10ICICI Lombard General Insurance Company Limited0.10</td><td>Karur Vysya Bank Limited</td><td>0.24</td></tr><tr><td>Oil And Natural Gas Corporation Limited0.19Wipro Limited0.19Dr Reddy Laboratories0.18HDFC Standard Life Insurance Company Limited0.18Bajaj Auto Limited0.17Eicher Motors Limited0.17Britannia Industries Limited0.17Britannia Industries Limited0.16Coal India Limited0.16Calani Ports And Special Economic Zone Limited0.16Calani Ports And Special Economic Zone Limited0.16Dabur India Limited0.14Divis Laboratories Limited0.14Uivis Laboratories Limited0.14Limited0.14Dabur India Limited0.14Divis Laboratories Limited0.14Divis Laboratories Limited0.14Jonid Limited0.14Dabur India Limited0.14Divis Laboratories Limited0.14Divis Laboratories Limited0.14Jondamandalam Investment And Finance Company0.13Godrej Consumer Products Limited0.13Golla (India) Limited0.12Trent Ltd0.12Ambuja Cements Limited0.12Info Edge (India) Ltd0.11Info Edge (India) Ltd0.11Ujiyan Small Finance Bank Ltd0.11Marico Limited0.10ICICI Lombard General Insurance Company Limited0.10</td><td></td><td></td></tr><tr><td>Wipro Limited0.19Dr Reddy Laboratories0.18HDFC Standard Life Insurance Company Limited0.18Bajaj Auto Limited0.17Britania Industries Limited0.17Britannia Industries Limited0.17Bharat Electronics Limited0.16Adani Ports And Special Economic Zone Limited0.16Coal India Limited0.15Dabur India Limited0.16Dabur India Limited0.14Divis Laboratories Limited0.14Limited0.14Divis Laboratories Limited0.14Divis Laboratories Limited0.14Divis Laboratories Limited0.14Junited0.14Divis Laboratories Limited0.13Godrej Consumer Products Ltmited0.13Godrej Consumer Products Limited0.13Godrej Consumer Products Limited0.12Trent Ltd0.12Imited0.12Info Edge (India) Ltmited0.11Info Edge (India) Ltd0.111Info Edge (India) Ltd0.111Marico Limited0.110Ujiyan Small Finance Bank Ltd0.110ICICI Lombard General Insurance Company Limited0.10ICICI Lombard General Insurance Company Limited0.10</td><td></td><td></td></tr><tr><td>Dr Reddy Laboratories0.18HDFC Standard Life Insurance Company Limited0.18Bajaj Auto Limited0.18Aditya Birla Capital Limited0.17Eicher Motors Limited0.17Britannia Industries Limited0.17Bharat Electronics Limited0.16Adani Ports And Special Economic Zone Limited0.16Coal India Limited0.15Dabur India Limited0.15Dabur India Limited0.14Avenue Supermarts Limited0.14LITI Mindtree Limited0.14UPL Limited0.14Godrej Consumer Products Limited0.13Godrej Consumer Products Limited0.13Godrej Consumer Products Limited0.13Golla Hospitals Enterprise Limited0.13Golla Hospitals Enterprise Limited0.13GAIL (India) Limited0.12Trent Ltd0.12Info Edge (India) Ltd0.11Info Edge (India) Ltd0.11Ujiyan Small Finance Bank Ltd0.11Marico Limited0.10ICICI Lombard General Insurance Company Limited0.10</td><td></td><td></td></tr><tr><td>HDFC Standard Life Insurance Company Limited0.18Bajaj Auto Limited0.17Bajaj Auto Limited0.17Aditya Birla Capital Limited0.17Eicher Motors Limited0.17Britannia Industries Limited0.17Bharat Electronics Limited0.16Adani Ports And Special Economic Zone Limited0.16Coal India Limited0.16Tata Consumer Products Ltd0.15Dabur India Limited0.14Divis Laboratories Limited0.14Limited0.14UPL Limited0.14UPL Limited0.13Godrej Consumer Products Limited0.13Godrej Consumer Products Limited0.13GAIL (India) Limited0.13GAIL (India) Limited0.13Tata Power Company Limited0.12Trent Ltd0.12Info Edge (India) Ltd0.11Ujiyan Small Finance Bank Ltd0.11Marico Limited0.11Marico Limited0.10ICICI Lombard General Insurance Company Limited0.10</td><td>•</td><td></td></tr><tr><td>Bajaj Auto Limited0.18Aditya Birla Capital Limited0.17Eicher Motors Limited0.17Birtannia Industries Limited0.17Bharat Electronics Limited0.16Adani Ports And Special Economic Zone Limited0.16Coal India Limited0.16Tata Consumer Products Ltd0.15Dabur India Limited0.14Divis Laboratories Limited0.14Limited0.14UPL Limited0.14Optication Limited0.14Godrej Consumer Products Limited0.13Cholamandalam Investment And Finance Company
Limited0.13Godrej Consumer Products Limited0.13GALL (India) Limited0.12Trent Ltd0.12Info Edge (India) Ltd0.11Info Edge (India) Ltd0.11Ujiyan Small Finance Bank Ltd0.11Marico Limited0.10ICICI Lombard General Insurance Company Limited0.10</td><td></td><td></td></tr><tr><td>Aditya Birla Capital Limited0.17Eicher Motors Limited0.17Britannia Industries Limited0.17Bharat Electronics Limited0.16Adani Ports And Special Economic Zone Limited0.16Coal India Limited0.16Coal India Limited0.16Dabur India Limited0.15Dabur India Limited0.14Divis Laboratories Limited0.14Limited0.14Divis Laboratories Limited0.14Limited0.14Limited0.14Onlide Hospitals Enterprise Limited0.13Godrej Consumer Products Limited0.13Godrej Consumer Products Limited0.13GAIL (India) Limited0.12Trent Ltd0.12Ambuja Cements Limited0.12Info Edge (India) Ltd0.11India OI Corporation Limited0.11Ujivan Small Finance Bank Ltd0.11ICICI Lombard General Insurance Company Limited0.10ICICI Lombard General Insurance Company Limited0.10</td><td></td><td></td></tr><tr><td>Britannia Industries Limited 0.17 Bharat Electronics Limited 0.16
 Adani Ports And Special Economic Zone Limited 0.16 Coal India Limited 0.16 Tata Consumer Products Ltd 0.15 Dabur India Limited 0.14 Divis Laboratories Limited 0.14 Divis Laboratories Limited 0.14 LTI Mindtree Limited 0.14 UPL Limited 0.14 UPL Limited 0.14 UPL Limited 0.14 Godrej Consumer Products Limited 0.13 Godrej Consumer Products Limited 0.13 GAIL (India) Limited 0.13 GAIL (India) Limited 0.12 Trent Ltd 0.12 Ambuja Cements Limited 0.11 Info Edge (India) Ltd 0.11 India Nil Cropration Limited 0.11 Ujiyan Small Finance Bank Ltd 0.10 ICICI Lombard General Insurance Company Limited 0.10</td><td></td><td></td></tr><tr><td>Bharat Electronics Limited 0.16 Adani Ports And Special Economic Zone Limited 0.16 Coal India Limited 0.16 Tata Consumer Products Ltd 0.15 Dabur India Limited 0.14 Divis Laboratories Limited 0.14 Avenue Supermarts Limited 0.14 UPL Limited 0.14 UPL Limited 0.14 Ophical Enterprise Limited 0.13 Cholamandalam Investment And Finance Company 0.13 Godrej Consumer Products Limited 0.13 Godrej Consumer Products Limited 0.12 Trent Ltd 0.12 Info Edge (India) Ltd 0.11 Info Edge (India) Ltd 0.11 Ujjivan Small Finance Bank Ltd 0.11 Marico Limited 0.10</td><td>Eicher Motors Limited</td><td>0.17</td></tr><tr><td>Adani Ports And Special Economic Zone Limited 0.16 Coal India Limited 0.16 Tata Consumer Products Ltd 0.15 Dabur India Limited 0.14 Divis Laboratories Limited 0.14 Avenue Supermarts Limited 0.14 LT1 Mindtree Limited 0.14 UPL Limited 0.14 UPL Limited 0.14 Godrej Consumer Products Limited 0.13 Godrej Consumer Products Limited 0.13 GAIL (India) Limited 0.13 Tata Power Company Limited 0.12 Trent Ltd 0.12 Info Edge (India) Ltd 0.11 India Oil Corporation Limited 0.11 Ujiyan Small Finance Bank Ltd 0.11 Marico Limited 0.10</td><td></td><td></td></tr><tr><td>Coal India Limited0.16Tata Consumer Products Ltd0.15Dabur India Limited0.14Divis Laboratories Limited0.14Avenue Supermarts Limited0.14LT1 Mindtree Limited0.14UPL Limited0.14UPL Limited0.14Godrej Consumer Products Limited0.13Godrej Consumer Products Limited0.13GAIL (India) Limited0.13Tata Power Company Limited0.12Trrent Ltd0.12Info Edge (India) Ltd0.11Info Edge (India) Ltd0.11Ujiyan Small Finance Bank Ltd0.11Marico Limited0.10ICICI Lombard General Insurance Company Limited0.10</td><td></td><td></td></tr><tr><td>Tata Consumer Products Ltd 0.15 Dabur India Limited 0.14 Divis Laboratories Limited 0.14 Avenue Supermarts Limited 0.14 LTI Mindtree Limited 0.14 UPL Limited 0.14 Apollo Hospitals Enterprise Limited 0.13 Cholarmandalam Investment And Finance Company
Limited 0.13 Godrej Consumer Products Limited 0.13 GALL (India) Limited 0.12 Trent Ltd 0.12 Info Edge (India) Ltd 0.11 Indian Oil Corporation Limited 0.11 Ujivan Small Finance Bank Ltd 0.11 Marico Limited 0.10</td><td></td><td></td></tr><tr><td>Dabur India Limited 0.14 Divis Laboratories Limited 0.14 Avenue Supermarts Limited 0.14 LTI Mindtree Limited 0.14 UPL Limited 0.14 Apollo Hospitals Enterprise Limited 0.13 Cholarnandalam Investment And Finance Company
Limited 0.13 Godrej Consumer Products Limited 0.13 GAIL (India) Limited 0.12 Trent Ltd 0.12 Ambuja Cements Limited 0.11 Info Edge (India) Ltd 0.11 Indian Oil Corporation Limited 0.11 Ujivan Small Finance Bank Ltd 0.11 Marico Limited 0.10</td><td></td><td></td></tr><tr><td>Divis Laboratories Limited 0.14 Avenue Supermarts Limited 0.14 LTI Mindtree Limited 0.14 LTI Limited 0.14 Apollo Hospitals Enterprise Limited 0.13 Cholamandalam Investment And Finance Company 0.13 Godrej Consumer Products Limited 0.13 GAIL (India) Limited 0.12 Trent Ltd 0.12 Ambuja Cements Limited 0.12 Info Edge (India) Ltd 0.11 Indian Oil Corporation Limited 0.11 Uijivan Small Finance Bank Ltd 0.11 Marico Limited 0.10</td><td></td><td></td></tr><tr><td>Avenue Supermarts Limited 0.14 LTI Mindtree Limited 0.14 UPL Limited 0.14 UPL Limited 0.13 Cholamandalam Investment And Finance Company 0.13 Limited 0.13 Godrej Consumer Products Limited 0.13 GAIL (India) Limited 0.13 Tata Power Company Limited 0.12 Trent Ltd 0.12 Ambuja Cements Limited 0.11 Info Edge (India) Ltd 0.11 Unjivan Small Finance Bank Ltd 0.11 Marico Limited 0.10 ICICI Lombard General Insurance Company Limited 0.10</td><td></td><td></td></tr><tr><td>LTI Mindtree Limited 0.14 UPL Limited 0.14 Apollo Hospitals Enterprise Limited 0.13 Cholamandalam Investment And Finance Company 0.13 Limited 0.13 Godrej Consumer Products Limited 0.13 GAIL (India) Limited 0.13 Tata Power Company Limited 0.12 Trent Ltd 0.12 Ambuja Cements Limited 0.12 Info Edge (India) Ltd 0.11 Indian Oil Corporation Limited 0.11 Ujjivan Small Finance Bank Ltd 0.11 Marico Limited 0.10 ICICI Lombard General Insurance Company Limited 0.10</td><td></td><td></td></tr><tr><td>Apollo Hospitals Enterprise Limited 0.13 Cholamandalam Investment And Finance Company 0.13 Limited 0.13 Godrej Consumer Products Limited 0.13 GAlL (India) Limited 0.13 Tata Power Company Limited 0.12 Trent Ltd 0.12 Info Edge (India) Ltd 0.11 Indian Oil Corporation Limited 0.11 Ujjivan Small Finance Bank Ltd 0.11 Marico Limited 0.10 ICICI Lombard General Insurance Company Limited 0.10</td><td></td><td></td></tr><tr><td>Cholamandalam Investment And Finance Company 0.13 Limited 0.13 Godrej Consumer Products Limited 0.13 GAIL (India) Limited 0.13 Tata Power Company Limited 0.12 Arnbuja Cements Limited 0.12 Info Edge (India) Ltd 0.11 Indian Oil Corporation Limited 0.11 Ujjivan Small Finance Bank Ltd 0.11 Marico Limited 0.10 ICICI Lombard General Insurance Company Limited 0.10</td><td></td><td>0.14</td></tr><tr><td>Limited 0.13 Godrej Consumer Products Limited 0.13 GAL (India) Limited 0.13 Tata Power Company Limited 0.12 Trent Ltd 0.12 Info Edge (India) Ltd 0.11 Indian Oil Corporation Limited 0.11 Ujjivan Small Finance Bank Ltd 0.11 Marico Limited 0.10 ICICI Lombard General Insurance Company Limited 0.10</td><td></td><td>0.13</td></tr><tr><td>Godrej Consumer Products Limited 0.13 GAIL (India) Limited 0.13 Tata Power Company Limited 0.12 Trent Ltd 0.12 Ambuja Cements Limited 0.12 Info Edge (India) Ltd 0.11 Indian Oil Corporation Limited 0.11 Ujjivan Small Finance Bank Ltd 0.11 Marico Limited 0.10 ICICI Lombard General Insurance Company Limited 0.10</td><td></td><td>0.13</td></tr><tr><td>GAIL (India) Limited 0.13 Tata Power Company Limited 0.12 Trent Ltd 0.12 Ambuja Cements Limited 0.12 Info Edge (India) Ltd 0.11 Indian Oil Corporation Limited 0.11 Ujjivan Small Finance Bank Ltd 0.11 Marico Limited 0.10 ICICI Lombard General Insurance Company Limited 0.10</td><td></td><td>0.13</td></tr><tr><td>Tata Power Company Limited 0.12 Trent Ltd 0.12 Ambuja Cements Limited 0.12 Info Edge (India) Ltd 0.11 Indian Oil Corporation Limited 0.11 Ujivan Small Finance Bank Ltd 0.11 Marico Limited 0.10 ICICI Lombard General Insurance Company Limited 0.10</td><td>-</td><td></td></tr><tr><td>Trent Ltd 0.12 Ambuja Cements Limited 0.12 Info Edge (India) Ltd 0.11 Indian Oil Corporation Limited 0.11 Ujjivan Small Finance Bank Ltd 0.11 Marico Limited 0.10 ICICI Lombard General Insurance Company Limited 0.10</td><td></td><td></td></tr><tr><td>Info Edge (India) Ltd 0.11 Indian Oil Corporation Limited 0.11 Ujjivan Small Finance Bank Ltd 0.11 Marico Limited 0.10 ICICI Lombard General Insurance Company Limited 0.10</td><td></td><td></td></tr><tr><td>Indian Oil Corporation Limited 0.11 Ujjivan Small Finance Bank Ltd 0.11 Marico Limited 0.10 ICICI Lombard General Insurance Company Limited 0.10</td><td></td><td>0.12</td></tr><tr><td>Ujjivan Small Finance Bank Ltd
 0.11 Marico Limited 0.10 ICICI Lombard General Insurance Company Limited 0.10</td><td></td><td></td></tr><tr><td>Marico Limited 0.10 ICICI Lombard General Insurance Company Limited 0.10</td><td></td><td></td></tr><tr><td>ICICI Lombard General Insurance Company Limited 0.10</td><td></td><td></td></tr><tr><td></td><td></td><td></td></tr><tr><td></td><td></td><td></td></tr></tr> | | | IndusInd Bank Limited0.25Nestle India Limited0.24Karur Vysya Bank Limited0.24Hindalco Industries Limited0.20SBI Life Insurance Company Limited0.20Oil And Natural Gas Corporation Limited0.19Wipro Limited0.19Dr Reddy Laboratories0.18HDFC Standard Life Insurance Company Limited0.18Bajaj Auto Limited0.17Eicher Motors Limited0.17Britannia Industries Limited0.17Bharat Electronics Limited0.16Adain Ports And Special Economic Zone Limited0.16Coal India Limited0.15Dabur India Limited0.14Uiv Laboratories Limited0.14Outor India Limited0.14Godraj Consumer Products Ltd0.14UPL Limited0.14UPL Limited0.13Godrej Consumer Products Limited0.12Trent Ltd0.12Info Edge (India) Ltd0.11Info Edge (India) Ltd0.11Info Edge (India) Ltd0.11Marico Limited0.11Marico Limited0.10ICICI Lombard General Insurance Company Limited0.10ICICI Lombard General Insurance Company Limited0.10 | | | Karur Vysya Bank Limited0.24Hindalco Industries Limited0.20SBI Life Insurance Company Limited0.20Oil And Natural Gas Corporation Limited0.19Wipro Limited0.19Dr Reddy Laboratories0.18HDFC Standard Life Insurance Company Limited0.18Bajaj Auto Limited0.17Eicher Motors Limited0.17Britannia Industries Limited0.17Britannia Industries Limited0.17Bharat Electronics Limited0.16Coal India Limited0.16Coal India Limited0.16Tata Consumer Products Ltd0.15Dabur India Limited0.14UPL Limited0.14Avenue Supermarts Limited0.14UPL Limited0.14ITI Mindtree Limited0.13Godrej Consumer Products Limited0.13Godrej Consumer Products Limited0.13GAIL (India) Limited0.12Irrent Ltd0.12Info Edge (India) Ltd0.11Info Edge (India) Ltd0.11Info Edge (India) Ltd0.11Infore Day Ramet Bank Ltd0.11Marico Limited0.10ICICI Lombard General Insurance Company Limited0.10ICICI Lombard General Insurance Company Limited0.10ICICI Lombard General Insurance Company Limited0.10 | | 0.25 | Hindalco Industries Limited0.20SBI Life Insurance Company Limited0.20Oil And Natural Gas Corporation Limited0.19Wipro Limited0.19Dr Reddy Laboratories0.18HDFC Standard Life Insurance Company Limited0.18Bajaj Auto Limited0.17Eicher Motors Limited0.17Biratania Industries Limited0.17Bharat Electronics Limited0.16Coal India Limited0.16Coal India Limited0.16Tata Consumer Products Ltd0.15Dabur India Limited0.14UPL Limited0.14Quermants Limited0.14Oldamandalam Investment And Finance Company0.13Godaler Consumer Products Limited0.14IPL Limited0.14IPL Limited0.12Tent Ltd0.12Info Edge (India) Limited0.12Info Edge (India) Ltd0.11Info Edge (India) Ltd0.11Info Edge (India) Ltd0.11Marico Limited0.11Marico Limited0.11Marico Limited0.11Marico Limited0.11Marico Limited0.11Marico Limited0.11Marico Limited0.11Marico Limited0.11Marico Limited0.11Marico Limited0.10ICICI Lombard General Insurance Company Limited0.10ICICI Lombard General Insurance Company Limited0.10 | Nestle India Limited | 0.24 | SBI Life Insurance Company Limited0.200il And Natural Gas Corporation Limited0.19Wipro Limited0.19Dr Reddy Laboratories0.18HDFC Standard Life Insurance Company Limited0.18Bajaj Auto Limited0.17Bajaj Auto Limited0.17Eicher Motors Limited0.17Britannia Industries Limited0.17Bharat Electronics Limited0.16Coal India Limited0.16Coal India Limited0.16Dabur India Limited0.16Datur India Limited0.16Coal India Limited0.14Divis Laboratories Limited0.14Divis Laboratories Limited0.14Divis Laboratories Limited0.14Divis Laboratories Limited0.14Inited0.13Cholamandalam Investment And Finance Company0.13Godrej Consumer Products Limited0.12Trent Ltd0.12Ambuja Cements Limited0.12Info Edge (India) Ltd0.11Info Edge (India) Ltd0.11Marico Limited0.11Marico Limited0.11Marico Limited0.11Marico Limited0.11Marico Limited0.11Marico Limited0.11Marico Limited0.11Marico Limited0.11Marico Limited0.11Marico Limited0.10ICICI Lombard General Insurance Company Limited0.10ICICI Lombard General Insurance Company Limited0.10 | Karur Vysya Bank Limited | 0.24 | Oil And Natural Gas Corporation Limited0.19Wipro Limited0.19Dr Reddy Laboratories0.18HDFC Standard Life Insurance Company Limited0.18Bajaj Auto Limited0.17Eicher Motors Limited0.17Britannia Industries Limited0.17Britannia Industries Limited0.16Coal India Limited0.16Calani Ports And Special Economic Zone Limited0.16Calani Ports And Special Economic Zone Limited0.16Dabur India Limited0.14Divis Laboratories Limited0.14Uivis Laboratories Limited0.14Limited0.14Dabur India Limited0.14Divis Laboratories Limited0.14Divis Laboratories Limited0.14Jonid Limited0.14Dabur India Limited0.14Divis Laboratories Limited0.14Divis Laboratories Limited0.14Jondamandalam Investment And Finance Company0.13Godrej Consumer Products Limited0.13Golla (India) Limited0.12Trent Ltd0.12Ambuja Cements Limited0.12Info
Edge (India) Ltd0.11Info Edge (India) Ltd0.11Ujiyan Small Finance Bank Ltd0.11Marico Limited0.10ICICI Lombard General Insurance Company Limited0.10 | | | Wipro Limited0.19Dr Reddy Laboratories0.18HDFC Standard Life Insurance Company Limited0.18Bajaj Auto Limited0.17Britania Industries Limited0.17Britannia Industries Limited0.17Bharat Electronics Limited0.16Adani Ports And Special Economic Zone Limited0.16Coal India Limited0.15Dabur India Limited0.16Dabur India Limited0.14Divis Laboratories Limited0.14Limited0.14Divis Laboratories Limited0.14Divis Laboratories Limited0.14Divis Laboratories Limited0.14Junited0.14Divis Laboratories Limited0.13Godrej Consumer Products Ltmited0.13Godrej Consumer Products Limited0.13Godrej Consumer Products Limited0.12Trent Ltd0.12Imited0.12Info Edge (India) Ltmited0.11Info Edge (India) Ltd0.111Info Edge (India) Ltd0.111Marico Limited0.110Ujiyan Small Finance Bank Ltd0.110ICICI Lombard General Insurance Company Limited0.10ICICI Lombard General Insurance Company Limited0.10 | | | Dr Reddy Laboratories0.18HDFC Standard Life Insurance Company Limited0.18Bajaj Auto Limited0.18Aditya Birla Capital Limited0.17Eicher Motors Limited0.17Britannia Industries Limited0.17Bharat Electronics Limited0.16Adani Ports And Special Economic Zone Limited0.16Coal India Limited0.15Dabur India Limited0.15Dabur India Limited0.14Avenue Supermarts Limited0.14LITI Mindtree Limited0.14UPL Limited0.14Godrej Consumer Products Limited0.13Godrej Consumer Products Limited0.13Godrej Consumer Products Limited0.13Golla Hospitals Enterprise Limited0.13Golla Hospitals Enterprise Limited0.13GAIL (India) Limited0.12Trent Ltd0.12Info Edge (India) Ltd0.11Info Edge (India) Ltd0.11Ujiyan Small Finance Bank Ltd0.11Marico Limited0.10ICICI Lombard General Insurance Company Limited0.10 | | | HDFC Standard Life Insurance Company Limited0.18Bajaj Auto Limited0.17Bajaj Auto Limited0.17Aditya Birla Capital Limited0.17Eicher Motors Limited0.17Britannia Industries Limited0.17Bharat Electronics Limited0.16Adani Ports And Special Economic Zone Limited0.16Coal India Limited0.16Tata Consumer Products Ltd0.15Dabur India Limited0.14Divis Laboratories Limited0.14Limited0.14UPL Limited0.14UPL Limited0.13Godrej Consumer Products Limited0.13Godrej Consumer Products Limited0.13GAIL (India) Limited0.13GAIL (India) Limited0.13Tata Power Company Limited0.12Trent Ltd0.12Info Edge (India) Ltd0.11Ujiyan Small Finance Bank Ltd0.11Marico Limited0.11Marico Limited0.10ICICI Lombard General Insurance Company Limited0.10 | • | | Bajaj Auto Limited0.18Aditya Birla Capital Limited0.17Eicher Motors Limited0.17Birtannia Industries Limited0.17Bharat Electronics Limited0.16Adani Ports And Special Economic Zone Limited0.16Coal India Limited0.16Tata Consumer Products Ltd0.15Dabur India Limited0.14Divis Laboratories Limited0.14Limited0.14UPL Limited0.14Optication Limited0.14Godrej Consumer Products Limited0.13Cholamandalam Investment And Finance Company
Limited0.13Godrej Consumer Products Limited0.13GALL (India) Limited0.12Trent Ltd0.12Info Edge (India) Ltd0.11Info Edge (India) Ltd0.11Ujiyan Small Finance Bank Ltd0.11Marico Limited0.10ICICI Lombard General Insurance Company Limited0.10 | | | Aditya Birla Capital Limited0.17Eicher Motors Limited0.17Britannia Industries Limited0.17Bharat Electronics Limited0.16Adani Ports And Special Economic Zone Limited0.16Coal India Limited0.16Coal India Limited0.16Dabur India Limited0.15Dabur India Limited0.14Divis Laboratories Limited0.14Limited0.14Divis Laboratories Limited0.14Limited0.14Limited0.14Onlide Hospitals Enterprise Limited0.13Godrej Consumer Products Limited0.13Godrej Consumer Products Limited0.13GAIL (India) Limited0.12Trent Ltd0.12Ambuja Cements Limited0.12Info Edge (India) Ltd0.11India OI Corporation Limited0.11Ujivan Small Finance Bank Ltd0.11ICICI Lombard General Insurance Company Limited0.10ICICI Lombard General Insurance Company Limited0.10 | | | Britannia Industries Limited 0.17 Bharat Electronics Limited 0.16 Adani Ports And Special Economic Zone Limited 0.16 Coal India Limited 0.16 Tata Consumer Products Ltd 0.15 Dabur India Limited 0.14 Divis Laboratories Limited 0.14 Divis Laboratories Limited 0.14 LTI Mindtree Limited 0.14 UPL Limited 0.14 UPL Limited 0.14 UPL Limited 0.14 Godrej Consumer Products Limited 0.13 Godrej Consumer Products Limited 0.13 GAIL (India) Limited 0.13 GAIL (India) Limited 0.12 Trent Ltd 0.12 Ambuja Cements Limited 0.11 Info Edge (India) Ltd 0.11 India Nil Cropration Limited 0.11 Ujiyan Small Finance Bank Ltd 0.10 ICICI Lombard General Insurance Company Limited 0.10 | |
 | Bharat Electronics Limited 0.16 Adani Ports And Special Economic Zone Limited 0.16 Coal India Limited 0.16 Tata Consumer Products Ltd 0.15 Dabur India Limited 0.14 Divis Laboratories Limited 0.14 Avenue Supermarts Limited 0.14 UPL Limited 0.14 UPL Limited 0.14 Ophical Enterprise Limited 0.13 Cholamandalam Investment And Finance Company 0.13 Godrej Consumer Products Limited 0.13 Godrej Consumer Products Limited 0.12 Trent Ltd 0.12 Info Edge (India) Ltd 0.11 Info Edge (India) Ltd 0.11 Ujjivan Small Finance Bank Ltd 0.11 Marico Limited 0.10 | Eicher Motors Limited | 0.17 | Adani Ports And Special Economic Zone Limited 0.16 Coal India Limited 0.16 Tata Consumer Products Ltd 0.15 Dabur India Limited 0.14 Divis Laboratories Limited 0.14 Avenue Supermarts Limited 0.14 LT1 Mindtree Limited 0.14 UPL Limited 0.14 UPL Limited 0.14 Godrej Consumer Products Limited 0.13 Godrej Consumer Products Limited 0.13 GAIL (India) Limited 0.13 Tata Power Company Limited 0.12 Trent Ltd 0.12 Info Edge (India) Ltd 0.11 India Oil Corporation Limited 0.11 Ujiyan Small Finance Bank Ltd 0.11 Marico Limited 0.10 | | | Coal India Limited0.16Tata Consumer Products Ltd0.15Dabur India Limited0.14Divis Laboratories Limited0.14Avenue Supermarts Limited0.14LT1 Mindtree Limited0.14UPL Limited0.14UPL Limited0.14Godrej Consumer Products Limited0.13Godrej Consumer Products Limited0.13GAIL (India) Limited0.13Tata Power Company Limited0.12Trrent Ltd0.12Info Edge (India) Ltd0.11Info Edge (India) Ltd0.11Ujiyan Small Finance Bank Ltd0.11Marico Limited0.10ICICI Lombard General Insurance Company Limited0.10 | | | Tata Consumer Products Ltd 0.15 Dabur India Limited 0.14 Divis Laboratories Limited 0.14 Avenue Supermarts Limited 0.14 LTI Mindtree Limited 0.14 UPL Limited 0.14 Apollo Hospitals Enterprise Limited 0.13 Cholarmandalam Investment And Finance Company
Limited 0.13 Godrej Consumer Products Limited 0.13 GALL (India) Limited 0.12 Trent Ltd 0.12 Info Edge (India) Ltd 0.11 Indian Oil Corporation Limited 0.11 Ujivan Small Finance Bank Ltd 0.11 Marico Limited 0.10 | | | Dabur India Limited 0.14 Divis Laboratories Limited 0.14 Avenue Supermarts Limited 0.14 LTI Mindtree Limited 0.14 UPL Limited 0.14 Apollo Hospitals Enterprise Limited 0.13 Cholarnandalam Investment And Finance Company
Limited 0.13 Godrej Consumer Products Limited 0.13 GAIL (India) Limited 0.12 Trent Ltd 0.12 Ambuja Cements Limited 0.11 Info Edge (India) Ltd 0.11 Indian Oil Corporation Limited 0.11 Ujivan Small Finance Bank Ltd 0.11 Marico Limited 0.10 | | | Divis Laboratories Limited 0.14 Avenue Supermarts Limited 0.14 LTI Mindtree Limited 0.14 LTI Limited 0.14 Apollo Hospitals Enterprise Limited 0.13 Cholamandalam Investment And Finance Company 0.13 Godrej Consumer Products Limited 0.13 GAIL (India) Limited 0.12 Trent Ltd 0.12 Ambuja Cements Limited 0.12 Info Edge (India) Ltd 0.11 Indian Oil Corporation Limited 0.11 Uijivan Small Finance Bank Ltd 0.11 Marico Limited 0.10 | | | Avenue Supermarts Limited 0.14 LTI Mindtree Limited 0.14 UPL Limited 0.14 UPL Limited 0.13 Cholamandalam Investment And Finance Company 0.13 Limited 0.13 Godrej Consumer Products Limited 0.13 GAIL (India) Limited 0.13 Tata Power Company Limited 0.12 Trent Ltd 0.12 Ambuja Cements Limited 0.11 Info Edge (India) Ltd 0.11 Unjivan Small Finance Bank Ltd 0.11 Marico Limited 0.10 ICICI Lombard General Insurance Company Limited 0.10 | | | LTI Mindtree Limited 0.14 UPL Limited 0.14 Apollo Hospitals Enterprise Limited 0.13 Cholamandalam Investment And Finance Company 0.13 Limited 0.13 Godrej Consumer Products Limited 0.13 GAIL (India) Limited 0.13 Tata Power Company Limited 0.12 Trent Ltd 0.12 Ambuja Cements Limited 0.12 Info Edge (India) Ltd 0.11 Indian Oil Corporation Limited 0.11 Ujjivan Small Finance Bank Ltd 0.11 Marico Limited 0.10 ICICI Lombard General Insurance Company Limited 0.10 | |
 | Apollo Hospitals Enterprise Limited 0.13 Cholamandalam Investment And Finance Company 0.13 Limited 0.13 Godrej Consumer Products Limited 0.13 GAlL (India) Limited 0.13 Tata Power Company Limited 0.12 Trent Ltd 0.12 Info Edge (India) Ltd 0.11 Indian Oil Corporation Limited 0.11 Ujjivan Small Finance Bank Ltd 0.11 Marico Limited 0.10 ICICI Lombard General Insurance Company Limited 0.10 | | | Cholamandalam Investment And Finance Company 0.13 Limited 0.13 Godrej Consumer Products Limited 0.13 GAIL (India) Limited 0.13 Tata Power Company Limited 0.12 Arnbuja Cements Limited 0.12 Info Edge (India) Ltd 0.11 Indian Oil Corporation Limited 0.11 Ujjivan Small Finance Bank Ltd 0.11 Marico Limited 0.10 ICICI Lombard General Insurance Company Limited 0.10 | | 0.14 | Limited 0.13 Godrej Consumer Products Limited 0.13 GAL (India) Limited 0.13 Tata Power Company Limited 0.12 Trent Ltd 0.12 Info Edge (India) Ltd 0.11 Indian Oil Corporation Limited 0.11 Ujjivan Small Finance Bank Ltd 0.11 Marico Limited 0.10 ICICI Lombard General Insurance Company Limited 0.10 | | 0.13 | Godrej Consumer Products Limited 0.13 GAIL (India) Limited 0.13 Tata Power Company Limited 0.12 Trent Ltd 0.12 Ambuja Cements Limited 0.12 Info Edge (India) Ltd 0.11 Indian Oil Corporation Limited 0.11 Ujjivan Small Finance Bank Ltd 0.11 Marico Limited 0.10 ICICI Lombard General Insurance Company Limited 0.10 | | 0.13 | GAIL (India) Limited 0.13 Tata Power Company Limited 0.12 Trent Ltd 0.12 Ambuja Cements Limited 0.12 Info Edge (India) Ltd 0.11 Indian Oil Corporation Limited 0.11 Ujjivan Small Finance Bank Ltd 0.11 Marico Limited 0.10 ICICI Lombard General Insurance Company Limited 0.10 | | 0.13 | Tata Power Company Limited 0.12 Trent Ltd 0.12 Ambuja Cements Limited 0.12 Info Edge (India) Ltd 0.11 Indian Oil Corporation Limited 0.11 Ujivan Small Finance Bank Ltd 0.11 Marico Limited 0.10 ICICI Lombard General Insurance Company Limited 0.10 | - | | Trent Ltd 0.12 Ambuja Cements Limited 0.12 Info Edge (India) Ltd 0.11 Indian Oil Corporation Limited 0.11 Ujjivan Small Finance Bank Ltd 0.11 Marico Limited 0.10 ICICI Lombard General Insurance Company Limited 0.10 | | | Info Edge (India) Ltd 0.11 Indian Oil Corporation Limited 0.11 Ujjivan Small Finance Bank Ltd 0.11 Marico Limited 0.10 ICICI Lombard General Insurance Company Limited 0.10 | | | Indian Oil Corporation Limited 0.11 Ujjivan Small Finance Bank Ltd 0.11 Marico Limited 0.10 ICICI Lombard General Insurance Company Limited 0.10 | | 0.12 | Ujjivan Small Finance Bank Ltd 0.11 Marico Limited 0.10 ICICI Lombard General Insurance Company Limited 0.10 | | | Marico Limited 0.10 ICICI Lombard General Insurance Company Limited 0.10 | | | ICICI Lombard General Insurance Company Limited 0.10 | | | | | | | | |
|

 | | IndusInd Bank Limited0.25Nestle India Limited0.24Karur Vysya Bank Limited0.24Hindalco Industries Limited0.20SBI Life Insurance Company Limited0.20Oil And Natural Gas Corporation Limited0.19Wipro Limited0.19Dr Reddy Laboratories0.18HDFC Standard Life Insurance Company Limited0.18Bajaj Auto Limited0.17Eicher Motors Limited0.17Britannia Industries Limited0.17Bharat Electronics Limited0.16Adain Ports And Special Economic Zone Limited0.16Coal India Limited0.15Dabur India Limited0.14Uiv Laboratories Limited0.14Outor India Limited0.14Godraj Consumer Products Ltd0.14UPL Limited0.14UPL Limited0.13Godrej Consumer Products Limited0.12Trent Ltd0.12Info Edge (India) Ltd0.11Info Edge (India) Ltd0.11Info Edge (India) Ltd0.11Marico Limited0.11Marico Limited0.10ICICI Lombard General Insurance Company Limited0.10ICICI Lombard General Insurance Company Limited0.10 | | | Karur Vysya Bank Limited0.24Hindalco Industries Limited0.20SBI Life Insurance Company Limited0.20Oil And Natural Gas Corporation Limited0.19Wipro Limited0.19Dr Reddy Laboratories0.18HDFC Standard Life Insurance Company Limited0.18Bajaj Auto Limited0.17Eicher Motors Limited0.17Britannia Industries Limited0.17Britannia Industries Limited0.17Bharat Electronics Limited0.16Coal India Limited0.16Coal India Limited0.16Tata Consumer Products Ltd0.15Dabur India Limited0.14UPL Limited0.14Avenue Supermarts Limited0.14UPL Limited0.14ITI Mindtree Limited0.13Godrej Consumer Products Limited0.13Godrej Consumer Products Limited0.13GAIL (India) Limited0.12Irrent Ltd0.12Info Edge (India) Ltd0.11Info Edge (India) Ltd0.11Info Edge (India) Ltd0.11Infore Day Ramet Bank Ltd0.11Marico Limited0.10ICICI Lombard General Insurance Company Limited0.10ICICI Lombard General Insurance Company Limited0.10ICICI Lombard General Insurance Company Limited0.10 | | 0.25 | Hindalco Industries Limited0.20SBI Life Insurance Company Limited0.20Oil And Natural Gas Corporation Limited0.19Wipro Limited0.19Dr Reddy Laboratories0.18HDFC Standard Life Insurance Company Limited0.18Bajaj Auto Limited0.17Eicher Motors Limited0.17Biratania Industries Limited0.17Bharat Electronics Limited0.16Coal India Limited0.16Coal India Limited0.16Tata Consumer Products Ltd0.15Dabur India Limited0.14UPL Limited0.14Quermants Limited0.14Oldamandalam Investment And Finance Company0.13Godaler Consumer Products Limited0.14IPL Limited0.14IPL Limited0.12Tent Ltd0.12Info Edge (India) Limited0.12Info Edge (India) Ltd0.11Info Edge (India) Ltd0.11Info Edge (India) Ltd0.11Marico Limited0.11Marico Limited0.11Marico Limited0.11Marico Limited0.11Marico Limited0.11Marico Limited0.11Marico Limited0.11Marico Limited0.11Marico Limited0.11Marico Limited0.10ICICI Lombard General Insurance Company Limited0.10ICICI Lombard General Insurance Company Limited0.10 | Nestle India Limited | 0.24 | SBI Life Insurance Company Limited0.200il And Natural Gas Corporation Limited0.19Wipro Limited0.19Dr Reddy Laboratories0.18HDFC Standard Life Insurance Company Limited0.18Bajaj Auto Limited0.17Bajaj Auto Limited0.17Eicher Motors Limited0.17Britannia Industries Limited0.17Bharat Electronics Limited0.16Coal India Limited0.16Coal India Limited0.16Dabur India Limited0.16Datur India Limited0.16Coal India Limited0.14Divis Laboratories Limited0.14Divis Laboratories Limited0.14Divis Laboratories Limited0.14Divis Laboratories Limited0.14Inited0.13Cholamandalam Investment And Finance Company0.13Godrej Consumer Products Limited0.12Trent Ltd0.12Ambuja Cements Limited0.12Info Edge (India) Ltd0.11Info Edge (India) Ltd0.11Marico Limited0.11Marico Limited0.11Marico Limited0.11Marico Limited0.11Marico Limited0.11Marico Limited0.11Marico Limited0.11Marico Limited0.11Marico Limited0.11Marico Limited0.10ICICI Lombard General Insurance Company Limited0.10ICICI Lombard General Insurance Company Limited0.10 | Karur Vysya Bank Limited | 0.24 | Oil And Natural Gas Corporation Limited0.19Wipro Limited0.19Dr Reddy Laboratories0.18HDFC Standard Life Insurance Company Limited0.18Bajaj Auto Limited0.17Eicher Motors Limited0.17Britannia Industries Limited0.17Britannia Industries Limited0.16Coal India Limited0.16Calani Ports And Special Economic Zone Limited0.16Calani Ports And Special Economic Zone Limited0.16Dabur India Limited0.14Divis Laboratories Limited0.14Uivis Laboratories Limited0.14Limited0.14Dabur India Limited0.14Divis Laboratories Limited0.14Divis Laboratories Limited0.14Jonid Limited0.14Dabur India Limited0.14Divis Laboratories Limited0.14Divis Laboratories Limited0.14Jondamandalam Investment And Finance Company0.13Godrej Consumer Products Limited0.13Golla (India) Limited0.12Trent Ltd0.12Ambuja Cements Limited0.12Info Edge (India) Ltd0.11Info Edge (India) Ltd0.11Ujiyan Small Finance Bank Ltd0.11Marico Limited0.10ICICI Lombard General Insurance Company Limited0.10 |
 | | Wipro Limited0.19Dr Reddy Laboratories0.18HDFC Standard Life Insurance Company Limited0.18Bajaj Auto Limited0.17Britania Industries Limited0.17Britannia Industries Limited0.17Bharat Electronics Limited0.16Adani Ports And Special Economic Zone Limited0.16Coal India Limited0.15Dabur India Limited0.16Dabur India Limited0.14Divis Laboratories Limited0.14Limited0.14Divis Laboratories Limited0.14Divis Laboratories Limited0.14Divis Laboratories Limited0.14Junited0.14Divis Laboratories Limited0.13Godrej Consumer Products Ltmited0.13Godrej Consumer Products Limited0.13Godrej Consumer Products Limited0.12Trent Ltd0.12Imited0.12Info Edge (India) Ltmited0.11Info Edge (India) Ltd0.111Info Edge (India) Ltd0.111Marico Limited0.110Ujiyan Small Finance Bank Ltd0.110ICICI Lombard General Insurance Company Limited0.10ICICI Lombard General Insurance Company Limited0.10 | | | Dr Reddy Laboratories0.18HDFC Standard Life Insurance Company Limited0.18Bajaj Auto Limited0.18Aditya Birla Capital Limited0.17Eicher Motors Limited0.17Britannia Industries Limited0.17Bharat Electronics Limited0.16Adani Ports And Special Economic Zone Limited0.16Coal India Limited0.15Dabur India Limited0.15Dabur India Limited0.14Avenue Supermarts Limited0.14LITI Mindtree Limited0.14UPL Limited0.14Godrej Consumer Products Limited0.13Godrej Consumer Products Limited0.13Godrej Consumer Products Limited0.13Golla Hospitals Enterprise Limited0.13Golla Hospitals Enterprise Limited0.13GAIL (India) Limited0.12Trent Ltd0.12Info Edge (India) Ltd0.11Info Edge (India) Ltd0.11Ujiyan Small Finance Bank Ltd0.11Marico Limited0.10ICICI Lombard General Insurance Company Limited0.10 | | | HDFC Standard Life Insurance Company Limited0.18Bajaj Auto Limited0.17Bajaj Auto Limited0.17Aditya Birla Capital Limited0.17Eicher Motors Limited0.17Britannia Industries Limited0.17Bharat Electronics Limited0.16Adani Ports And Special Economic Zone Limited0.16Coal India Limited0.16Tata Consumer Products Ltd0.15Dabur India Limited0.14Divis Laboratories Limited0.14Limited0.14UPL Limited0.14UPL Limited0.13Godrej Consumer Products Limited0.13Godrej Consumer Products Limited0.13GAIL (India) Limited0.13GAIL (India) Limited0.13Tata Power Company Limited0.12Trent Ltd0.12Info Edge (India) Ltd0.11Ujiyan Small Finance Bank Ltd0.11Marico Limited0.11Marico Limited0.10ICICI Lombard General Insurance Company Limited0.10 | • | | Bajaj Auto Limited0.18Aditya Birla Capital Limited0.17Eicher Motors Limited0.17Birtannia Industries Limited0.17Bharat Electronics Limited0.16Adani Ports And Special Economic Zone Limited0.16Coal India Limited0.16Tata Consumer Products Ltd0.15Dabur India Limited0.14Divis Laboratories Limited0.14Limited0.14UPL Limited0.14Optication Limited0.14Godrej Consumer Products Limited0.13Cholamandalam Investment And Finance Company
Limited0.13Godrej Consumer Products Limited0.13GALL (India) Limited0.12Trent Ltd0.12Info Edge (India) Ltd0.11Info Edge (India) Ltd0.11Ujiyan Small Finance Bank Ltd0.11Marico Limited0.10ICICI Lombard General Insurance Company Limited0.10 | | | Aditya Birla Capital Limited0.17Eicher Motors Limited0.17Britannia Industries Limited0.17Bharat Electronics Limited0.16Adani Ports And Special Economic Zone Limited0.16Coal India Limited0.16Coal India Limited0.16Dabur India Limited0.15Dabur India Limited0.14Divis Laboratories Limited0.14Limited0.14Divis Laboratories Limited0.14Limited0.14Limited0.14Onlide Hospitals Enterprise Limited0.13Godrej Consumer Products Limited0.13Godrej Consumer Products Limited0.13GAIL (India) Limited0.12Trent Ltd0.12Ambuja Cements Limited0.12Info Edge (India) Ltd0.11India OI Corporation Limited0.11Ujivan Small Finance Bank Ltd0.11ICICI Lombard General Insurance Company Limited0.10ICICI Lombard General Insurance Company Limited0.10 | | | Britannia Industries Limited 0.17 Bharat Electronics Limited 0.16 Adani Ports And Special Economic Zone Limited 0.16 Coal India Limited 0.16 Tata Consumer Products Ltd 0.15 Dabur India Limited 0.14 Divis Laboratories Limited 0.14 Divis Laboratories Limited 0.14 LTI Mindtree Limited 0.14 UPL Limited 0.14 UPL Limited 0.14 UPL Limited 0.14 Godrej Consumer Products Limited 0.13 Godrej Consumer Products Limited 0.13 GAIL (India) Limited 0.13 GAIL (India) Limited 0.12 Trent Ltd 0.12 Ambuja Cements Limited 0.11 Info Edge (India) Ltd 0.11 India Nil Cropration Limited 0.11 Ujiyan Small Finance Bank Ltd 0.10 ICICI Lombard General Insurance Company Limited 0.10 | | | Bharat Electronics Limited 0.16 Adani Ports And Special Economic Zone Limited 0.16 Coal India Limited 0.16 Tata Consumer Products Ltd 0.15 Dabur India Limited 0.14 Divis
Laboratories Limited 0.14 Avenue Supermarts Limited 0.14 UPL Limited 0.14 UPL Limited 0.14 Ophical Enterprise Limited 0.13 Cholamandalam Investment And Finance Company 0.13 Godrej Consumer Products Limited 0.13 Godrej Consumer Products Limited 0.12 Trent Ltd 0.12 Info Edge (India) Ltd 0.11 Info Edge (India) Ltd 0.11 Ujjivan Small Finance Bank Ltd 0.11 Marico Limited 0.10 | Eicher Motors Limited | 0.17 | Adani Ports And Special Economic Zone Limited 0.16 Coal India Limited 0.16 Tata Consumer Products Ltd 0.15 Dabur India Limited 0.14 Divis Laboratories Limited 0.14 Avenue Supermarts Limited 0.14 LT1 Mindtree Limited 0.14 UPL Limited 0.14 UPL Limited 0.14 Godrej Consumer Products Limited 0.13 Godrej Consumer Products Limited 0.13 GAIL (India) Limited 0.13 Tata Power Company Limited 0.12 Trent Ltd 0.12 Info Edge (India) Ltd 0.11 India Oil Corporation Limited 0.11 Ujiyan Small Finance Bank Ltd 0.11 Marico Limited 0.10 | | | Coal India Limited0.16Tata Consumer Products Ltd0.15Dabur India Limited0.14Divis Laboratories Limited0.14Avenue Supermarts Limited0.14LT1 Mindtree Limited0.14UPL Limited0.14UPL Limited0.14Godrej Consumer Products Limited0.13Godrej Consumer Products Limited0.13GAIL (India) Limited0.13Tata Power Company Limited0.12Trrent Ltd0.12Info Edge (India) Ltd0.11Info Edge (India) Ltd0.11Ujiyan Small Finance Bank Ltd0.11Marico Limited0.10ICICI Lombard General Insurance Company Limited0.10 | | | Tata Consumer Products Ltd 0.15 Dabur India Limited 0.14 Divis Laboratories Limited 0.14 Avenue Supermarts Limited 0.14 LTI Mindtree Limited 0.14 UPL Limited 0.14 Apollo Hospitals Enterprise Limited 0.13 Cholarmandalam Investment And Finance Company
Limited 0.13 Godrej Consumer Products Limited 0.13 GALL (India) Limited 0.12 Trent Ltd 0.12 Info Edge (India) Ltd 0.11 Indian Oil Corporation Limited 0.11 Ujivan Small Finance Bank Ltd 0.11 Marico Limited 0.10 | | | Dabur India Limited 0.14 Divis Laboratories Limited 0.14 Avenue Supermarts Limited 0.14 LTI Mindtree Limited 0.14 UPL Limited 0.14 Apollo Hospitals Enterprise Limited 0.13 Cholarnandalam Investment And Finance Company
Limited 0.13 Godrej Consumer Products Limited 0.13 GAIL (India) Limited 0.12 Trent Ltd 0.12 Ambuja Cements Limited 0.11 Info Edge (India) Ltd 0.11 Indian Oil Corporation Limited 0.11 Ujivan Small Finance Bank Ltd 0.11 Marico Limited 0.10 | | | Divis Laboratories Limited 0.14 Avenue Supermarts Limited 0.14 LTI Mindtree Limited 0.14 LTI Limited 0.14 Apollo Hospitals Enterprise Limited 0.13 Cholamandalam Investment And Finance Company 0.13 Godrej Consumer Products Limited 0.13 GAIL (India) Limited 0.12 Trent Ltd 0.12 Ambuja Cements Limited 0.12 Info Edge (India) Ltd 0.11 Indian Oil Corporation Limited 0.11 Uijivan Small Finance Bank Ltd 0.11 Marico Limited 0.10 | | | Avenue Supermarts Limited 0.14 LTI Mindtree Limited 0.14 UPL Limited 0.14 UPL Limited 0.13 Cholamandalam Investment And Finance Company 0.13 Limited 0.13 Godrej Consumer Products Limited 0.13 GAIL (India) Limited 0.13 Tata Power Company Limited 0.12 Trent Ltd 0.12 Ambuja Cements Limited 0.11 Info Edge (India) Ltd 0.11 Unjivan Small Finance Bank Ltd 0.11 Marico Limited 0.10 ICICI Lombard General Insurance Company Limited 0.10 | | | LTI Mindtree Limited 0.14 UPL Limited 0.14 Apollo Hospitals Enterprise Limited 0.13 Cholamandalam Investment And Finance Company 0.13 Limited 0.13 Godrej Consumer Products Limited 0.13 GAIL (India) Limited 0.13 Tata Power Company Limited 0.12 Trent Ltd 0.12 Ambuja Cements Limited 0.12 Info Edge (India) Ltd 0.11 Indian Oil Corporation Limited 0.11 Ujjivan Small Finance Bank Ltd 0.11 Marico Limited 0.10 ICICI Lombard General Insurance Company Limited 0.10 |
 | | Apollo Hospitals Enterprise Limited 0.13 Cholamandalam Investment And Finance Company 0.13 Limited 0.13 Godrej Consumer Products Limited 0.13 GAlL (India) Limited 0.13 Tata Power Company Limited 0.12 Trent Ltd 0.12 Info Edge (India) Ltd 0.11 Indian Oil Corporation Limited 0.11 Ujjivan Small Finance Bank Ltd 0.11 Marico Limited 0.10 ICICI Lombard General Insurance Company Limited 0.10 | | | Cholamandalam Investment And Finance Company 0.13 Limited 0.13 Godrej Consumer Products Limited 0.13 GAIL (India) Limited 0.13 Tata Power Company Limited 0.12 Arnbuja Cements Limited 0.12 Info Edge (India) Ltd 0.11 Indian Oil Corporation Limited 0.11 Ujjivan Small Finance Bank Ltd 0.11 Marico Limited 0.10 ICICI Lombard General Insurance Company Limited 0.10 | | 0.14 | Limited 0.13 Godrej Consumer Products Limited 0.13 GAL (India) Limited 0.13 Tata Power Company Limited 0.12 Trent Ltd 0.12 Info Edge (India) Ltd 0.11 Indian Oil Corporation Limited 0.11 Ujjivan Small Finance Bank Ltd 0.11 Marico Limited 0.10 ICICI Lombard General Insurance Company Limited 0.10 | | 0.13 | Godrej Consumer Products Limited 0.13 GAIL (India) Limited 0.13 Tata Power Company Limited 0.12 Trent Ltd 0.12 Ambuja Cements Limited 0.12 Info Edge (India) Ltd 0.11 Indian Oil Corporation Limited 0.11 Ujjivan Small Finance Bank Ltd 0.11 Marico Limited 0.10 ICICI Lombard General Insurance Company Limited 0.10 | | 0.13 | GAIL (India) Limited 0.13 Tata Power Company Limited 0.12 Trent Ltd 0.12 Ambuja Cements Limited 0.12 Info Edge (India) Ltd 0.11 Indian Oil Corporation Limited 0.11 Ujjivan Small Finance Bank Ltd 0.11 Marico Limited 0.10 ICICI Lombard General Insurance Company Limited 0.10 | | 0.13 | Tata Power Company Limited 0.12 Trent Ltd 0.12 Ambuja Cements Limited 0.12 Info Edge (India) Ltd 0.11 Indian Oil Corporation Limited 0.11 Ujivan Small Finance Bank Ltd 0.11 Marico Limited 0.10 ICICI Lombard General Insurance Company Limited 0.10 | - | | Trent Ltd 0.12 Ambuja Cements Limited 0.12 Info Edge (India) Ltd 0.11 Indian Oil Corporation Limited 0.11 Ujjivan Small Finance Bank Ltd 0.11 Marico Limited 0.10 ICICI Lombard General Insurance Company Limited 0.10 | | | Info Edge (India) Ltd 0.11 Indian Oil Corporation Limited 0.11 Ujjivan Small Finance Bank Ltd 0.11 Marico Limited 0.10 ICICI Lombard General Insurance Company Limited 0.10 | | | Indian Oil Corporation Limited 0.11 Ujjivan Small Finance Bank Ltd 0.11 Marico Limited 0.10 ICICI Lombard General Insurance Company Limited 0.10 | | 0.12 | Ujjivan Small Finance Bank Ltd 0.11 Marico Limited 0.10 ICICI Lombard General Insurance Company Limited 0.10 | | | Marico Limited 0.10 ICICI Lombard General Insurance Company Limited 0.10 | | | ICICI Lombard General Insurance Company Limited 0.10 | | | | | | | | | |
|

 | | | | | | | | | | | | | | | | | | | | | | | | | | | | | | | | | | | | | | | | | | | | |
 | | | | | | | | | | | | | | | | | | | |
 | | | | | | | | | | | | | | | | | | | | | |
 | | | | | | | | | | | | | | | | | | | | | | | | | | | | | | | | | | | | | | | | | | | | |
| IndusInd Bank Limited0.25Nestle India Limited0.24Karur Vysya Bank Limited0.24Hindalco Industries Limited0.20SBI Life Insurance Company Limited0.20Oil And Natural Gas Corporation Limited0.19Wipro Limited0.19Dr Reddy Laboratories0.18HDFC Standard Life Insurance Company Limited0.18Bajaj Auto Limited0.17Eicher Motors Limited0.17Britannia Industries Limited0.17Bharat Electronics Limited0.16Adain Ports And Special Economic Zone Limited0.16Coal India Limited0.15Dabur India Limited0.14Uiv Laboratories Limited0.14Outor India Limited0.14Godraj Consumer Products Ltd0.14UPL Limited0.14UPL Limited0.13Godrej Consumer Products Limited0.12Trent Ltd0.12Info Edge (India) Ltd0.11Info Edge (India) Ltd0.11Info Edge (India) Ltd0.11Marico Limited0.11Marico Limited0.10ICICI Lombard General Insurance Company Limited0.10ICICI Lombard General Insurance Company Limited0.10

 | | | | | | | | | | | | | | | | | | | | | | | | | | | | | | | | | | | | | | | | | | | | |
 | | | | | | | | | | | | | | | | | | | |
 | | | | | | | | | | | | | | | | | | | | | |
 | | | | | | | | | | | | | | | | | | | | | | | | | | | | | | | | | | | | | | | | | | | | |
| Karur Vysya Bank Limited0.24Hindalco Industries Limited0.20SBI Life Insurance Company Limited0.20Oil And Natural Gas Corporation Limited0.19Wipro Limited0.19Dr Reddy Laboratories0.18HDFC Standard Life Insurance Company Limited0.18Bajaj Auto Limited0.17Eicher Motors Limited0.17Britannia Industries Limited0.17Britannia Industries Limited0.17Bharat Electronics Limited0.16Coal India Limited0.16Coal India Limited0.16Tata Consumer Products Ltd0.15Dabur India Limited0.14UPL Limited0.14Avenue Supermarts Limited0.14UPL Limited0.14ITI Mindtree Limited0.13Godrej Consumer Products Limited0.13Godrej Consumer Products Limited0.13GAIL (India) Limited0.12Irrent Ltd0.12Info Edge (India) Ltd0.11Info Edge (India) Ltd0.11Info Edge (India) Ltd0.11Infore Day Ramet Bank Ltd0.11Marico Limited0.10ICICI Lombard General Insurance Company Limited0.10ICICI Lombard General Insurance Company Limited0.10ICICI Lombard General Insurance Company Limited0.10

 | | 0.25 | | | | | | | | | | | | | | | | | | | | | | | | | | | | | | | | | | | | | | | | | | |
 | | | | | | | | | | | | | | | | | | | |
 | | | | | | | | | | | | | | | | | | | | | |
 | | | | | | | | | | | | | | | | | | | | | | | | | | | | | | | | | | | | | | | | | | | | |
| Hindalco Industries Limited0.20SBI Life Insurance Company Limited0.20Oil And Natural Gas Corporation Limited0.19Wipro Limited0.19Dr Reddy Laboratories0.18HDFC Standard Life Insurance Company Limited0.18Bajaj Auto Limited0.17Eicher Motors Limited0.17Biratania Industries Limited0.17Bharat Electronics Limited0.16Coal India Limited0.16Coal India Limited0.16Tata Consumer Products Ltd0.15Dabur India Limited0.14UPL Limited0.14Quermants Limited0.14Oldamandalam Investment And Finance Company0.13Godaler Consumer Products Limited0.14IPL Limited0.14IPL Limited0.12Tent Ltd0.12Info Edge (India) Limited0.12Info Edge (India) Ltd0.11Info Edge (India) Ltd0.11Info Edge (India) Ltd0.11Marico Limited0.11Marico Limited0.11Marico Limited0.11Marico Limited0.11Marico Limited0.11Marico Limited0.11Marico Limited0.11Marico Limited0.11Marico Limited0.11Marico Limited0.10ICICI Lombard General Insurance Company Limited0.10ICICI Lombard General Insurance Company Limited0.10

 | Nestle India Limited | 0.24 | | | | | | | | | | | | | | | | | | | | | | | | | | | | | | | | | | | | | | | | | | |
 | | | | | | | | | | | | | | | | | | | |
 | | | | | | | | | | | | | | | | | | | | | |
 | | | | | | | | | | | | | | | | | | | | | | | | | | | | | | | | | | | | | | | | | | | | |
| SBI Life Insurance Company Limited0.200il And Natural Gas Corporation Limited0.19Wipro Limited0.19Dr Reddy Laboratories0.18HDFC Standard Life Insurance Company Limited0.18Bajaj Auto Limited0.17Bajaj Auto Limited0.17Eicher Motors Limited0.17Britannia Industries Limited0.17Bharat Electronics Limited0.16Coal India Limited0.16Coal India Limited0.16Dabur India Limited0.16Datur India Limited0.16Coal India Limited0.14Divis Laboratories Limited0.14Divis Laboratories Limited0.14Divis Laboratories Limited0.14Divis Laboratories Limited0.14Inited0.13Cholamandalam Investment And Finance Company0.13Godrej Consumer Products Limited0.12Trent Ltd0.12Ambuja Cements Limited0.12Info Edge (India) Ltd0.11Info Edge (India) Ltd0.11Marico Limited0.11Marico Limited0.11Marico Limited0.11Marico Limited0.11Marico Limited0.11Marico Limited0.11Marico Limited0.11Marico Limited0.11Marico Limited0.11Marico Limited0.10ICICI Lombard General Insurance Company Limited0.10ICICI Lombard General Insurance Company Limited0.10

 | Karur Vysya Bank Limited | 0.24 | | | | | | | | | | | | | | | | | | | | | | | | | | | | | | | | | | | | | | | | | | |
 | | | | | | | | | | | | | | | | | | | |
 | | | | | | | | | | | | | | | | | | | | | |
 | | | | | | | | | | | | | | | | | | | | | | | | | | | | | | | | | | | | | | | | | | | | |
| Oil And Natural Gas Corporation Limited0.19Wipro Limited0.19Dr Reddy Laboratories0.18HDFC Standard Life Insurance Company Limited0.18Bajaj Auto Limited0.17Eicher Motors Limited0.17Britannia Industries Limited0.17Britannia Industries Limited0.16Coal India Limited0.16Calani Ports And Special Economic Zone Limited0.16Calani Ports And Special Economic Zone Limited0.16Dabur India Limited0.14Divis Laboratories Limited0.14Uivis Laboratories Limited0.14Limited0.14Dabur India Limited0.14Divis Laboratories Limited0.14Divis Laboratories Limited0.14Jonid Limited0.14Dabur India Limited0.14Divis Laboratories Limited0.14Divis Laboratories Limited0.14Jondamandalam Investment And Finance Company0.13Godrej Consumer Products Limited0.13Golla (India) Limited0.12Trent Ltd0.12Ambuja Cements Limited0.12Info Edge (India) Ltd0.11Info Edge (India) Ltd0.11Ujiyan Small Finance Bank Ltd0.11Marico Limited0.10ICICI Lombard General Insurance Company Limited0.10

 | | | | | | | | | | | | | | | | | | | | | | | | | | | | | | | | | | | | | | | | | | | | |
 | | | | | | | | | | | | | | | | | | | |
 | | | | | | | | | | | | | | | | | | | | | |
 | | | | | | | | | | | | | | | | | | | | | | | | | | | | | | | | | | | | | | | | | | | | |
| Wipro Limited0.19Dr Reddy Laboratories0.18HDFC Standard Life Insurance Company Limited0.18Bajaj Auto Limited0.17Britania Industries Limited0.17Britannia Industries Limited0.17Bharat Electronics Limited0.16Adani Ports And Special Economic Zone Limited0.16Coal India Limited0.15Dabur India Limited0.16Dabur India Limited0.14Divis Laboratories Limited0.14Limited0.14Divis Laboratories Limited0.14Divis Laboratories Limited0.14Divis Laboratories Limited0.14Junited0.14Divis Laboratories Limited0.13Godrej Consumer Products Ltmited0.13Godrej Consumer Products Limited0.13Godrej Consumer Products Limited0.12Trent Ltd0.12Imited0.12Info Edge (India) Ltmited0.11Info Edge (India) Ltd0.111Info Edge (India) Ltd0.111Marico Limited0.110Ujiyan Small Finance Bank Ltd0.110ICICI Lombard General Insurance Company Limited0.10ICICI Lombard General Insurance Company Limited0.10

 | | | | | | | | | | | | | | | | | | | | | | | | | | | | | | | | | | | | | | | | | | | | |
 | | | | | | | | | | | | | | | | | | | |
 | | | | | | | | | | | | | | | | | | | | | |
 | | | | | | | | | | | | | | | | | | | | | | | | | | | | | | | | | | | | | | | | | | | | |
| Dr Reddy Laboratories0.18HDFC Standard Life Insurance Company Limited0.18Bajaj Auto Limited0.18Aditya Birla Capital Limited0.17Eicher Motors Limited0.17Britannia Industries Limited0.17Bharat Electronics Limited0.16Adani Ports And Special Economic Zone Limited0.16Coal India Limited0.15Dabur India Limited0.15Dabur India Limited0.14Avenue Supermarts Limited0.14LITI Mindtree Limited0.14UPL Limited0.14Godrej Consumer Products Limited0.13Godrej Consumer Products Limited0.13Godrej Consumer Products Limited0.13Golla Hospitals Enterprise Limited0.13Golla Hospitals Enterprise Limited0.13GAIL (India) Limited0.12Trent Ltd0.12Info Edge (India) Ltd0.11Info Edge (India) Ltd0.11Ujiyan Small Finance Bank Ltd0.11Marico Limited0.10ICICI Lombard General Insurance Company Limited0.10

 | | | | | | | | | | | | | | | | | | | | | | | | | | | | | | | | | | | | | | | | | | | | |
 | | | | | | | | | | | | | | | | | | | |
 | | | | | | | | | | | | | | | | | | | | | |
 | | | | | | | | | | | | | | | | | | | | | | | | | | | | | | | | | | | | | | | | | | | | |
| HDFC Standard Life Insurance Company Limited0.18Bajaj Auto Limited0.17Bajaj Auto Limited0.17Aditya Birla Capital Limited0.17Eicher Motors Limited0.17Britannia Industries Limited0.17Bharat Electronics Limited0.16Adani Ports And Special Economic Zone Limited0.16Coal India Limited0.16Tata Consumer Products Ltd0.15Dabur India Limited0.14Divis Laboratories Limited0.14Limited0.14UPL Limited0.14UPL Limited0.13Godrej Consumer Products Limited0.13Godrej Consumer Products Limited0.13GAIL (India) Limited0.13GAIL (India) Limited0.13Tata Power Company Limited0.12Trent Ltd0.12Info Edge (India) Ltd0.11Ujiyan Small Finance Bank Ltd0.11Marico Limited0.11Marico Limited0.10ICICI Lombard General Insurance Company Limited0.10

 | • | | | | | | | | | | | | | | | | | | | | | | | | | | | | | | | | | | | | | | | | | | | |
 | | | | | | | | | | | | | | | | | | | |
 | | | | | | | | | | | | | | | | | | | | | |
 | | | | | | | | | | | | | | | | | | | | | | | | | | | | | | | | | | | | | | | | | | | | |
| Bajaj Auto Limited0.18Aditya Birla Capital Limited0.17Eicher Motors Limited0.17Birtannia Industries Limited0.17Bharat Electronics Limited0.16Adani Ports And Special Economic Zone Limited0.16Coal India Limited0.16Tata Consumer Products Ltd0.15Dabur India Limited0.14Divis Laboratories Limited0.14Limited0.14UPL Limited0.14Optication Limited0.14Godrej Consumer Products Limited0.13Cholamandalam Investment And Finance Company
Limited0.13Godrej Consumer Products Limited0.13GALL (India) Limited0.12Trent Ltd0.12Info Edge (India) Ltd0.11Info Edge (India) Ltd0.11Ujiyan Small Finance Bank Ltd0.11Marico Limited0.10ICICI Lombard General Insurance Company Limited0.10

 | | | | | | | | | | | | | | | | | | | | | | | | | | | | | | | | | | | | | | | | | | | | |
 | | | | | | | | | | | | | | | | | | | |
 | | | | | | | | | | | | | | | | | | | | | |
 | | | | | | | | | | | | | | | | | | | | | | | | | | | | | | | | | | | | | | | | | | | | |
| Aditya Birla Capital Limited0.17Eicher Motors Limited0.17Britannia Industries Limited0.17Bharat Electronics Limited0.16Adani Ports And Special Economic Zone Limited0.16Coal India Limited0.16Coal India Limited0.16Dabur India Limited0.15Dabur India Limited0.14Divis Laboratories Limited0.14Limited0.14Divis Laboratories Limited0.14Limited0.14Limited0.14Onlide Hospitals Enterprise Limited0.13Godrej Consumer Products Limited0.13Godrej Consumer Products Limited0.13GAIL (India) Limited0.12Trent Ltd0.12Ambuja Cements Limited0.12Info Edge (India) Ltd0.11India OI Corporation Limited0.11Ujivan Small Finance Bank Ltd0.11ICICI Lombard General Insurance Company Limited0.10ICICI Lombard General Insurance Company Limited0.10

 | | | | | | | | | | | | | | | | | | | | | | | | | | | | | | | | | | | | | | | | | | | | |
 | | | | | | | | | | | | | | | | | | | |
 | | | | | | | | | | | | | | | | | | | | | |
 | | | | | | | | | | | | | | | | | | | | | | | | | | | | | | | | | | | | | | | | | | | | |
| Britannia Industries Limited 0.17 Bharat Electronics Limited 0.16 Adani Ports And Special Economic Zone Limited 0.16 Coal India Limited 0.16 Tata Consumer Products Ltd 0.15 Dabur India Limited 0.14 Divis Laboratories Limited 0.14 Divis Laboratories Limited 0.14 LTI Mindtree Limited 0.14 UPL Limited 0.14 UPL Limited 0.14 UPL Limited 0.14 Godrej Consumer Products Limited 0.13 Godrej Consumer Products Limited 0.13 GAIL (India) Limited 0.13 GAIL (India) Limited 0.12 Trent Ltd 0.12 Ambuja Cements Limited 0.11 Info Edge (India) Ltd 0.11 India Nil Cropration Limited 0.11 Ujiyan Small Finance Bank Ltd 0.10 ICICI Lombard General Insurance Company Limited 0.10

 | | | | | | | | | | | | | | | | | | | | | | | | | | | | | | | | | | | | | | | | | | | | |
 | | | | | | | | | | | | | | | | | | | |
 | | | | | | | | | | | | | | | | | | | | | |
 | | | | | | | | | | | | | | | | | | | | | | | | | | | | | | | | | | | | | | | | | | | | |
| Bharat Electronics Limited 0.16 Adani Ports And Special Economic Zone Limited 0.16 Coal India Limited 0.16 Tata Consumer Products Ltd 0.15 Dabur India Limited 0.14 Divis Laboratories Limited 0.14 Avenue Supermarts Limited 0.14 UPL Limited 0.14 UPL Limited 0.14 Ophical Enterprise Limited 0.13 Cholamandalam Investment And Finance Company 0.13 Godrej Consumer Products Limited 0.13 Godrej Consumer Products Limited 0.12 Trent Ltd 0.12 Info Edge (India) Ltd 0.11 Info Edge (India) Ltd 0.11 Ujjivan Small Finance Bank Ltd 0.11 Marico Limited 0.10

 | Eicher Motors Limited | 0.17 | | | | | | | | | | | | | | | | | | | | | | | | | | | | | | | | | | | | | | | | | | |
 | | | | | | | | | | | | | | | | | | | |
 | | | | | | | | | | | | | | | | | | | | | |
 | | | | | | | | | | | | | | | | | | | | | | | | | | | | | | | | | | | | | | | | | | | | |
| Adani Ports And Special Economic Zone Limited 0.16 Coal India Limited 0.16 Tata Consumer Products Ltd 0.15 Dabur India Limited 0.14 Divis Laboratories Limited 0.14 Avenue Supermarts Limited 0.14 LT1 Mindtree Limited 0.14 UPL Limited 0.14 UPL Limited 0.14 Godrej Consumer Products Limited 0.13 Godrej Consumer Products Limited 0.13 GAIL (India) Limited 0.13 Tata Power Company Limited 0.12 Trent Ltd 0.12 Info Edge (India) Ltd 0.11 India Oil Corporation Limited 0.11 Ujiyan Small Finance Bank Ltd 0.11 Marico Limited 0.10

 | | | | | | | | | | | | | | | | | | | | | | | | | | | | | | | | | | | | | | | | | | | | |
 | | | | | | | | | | | | | | | | | | | |
 | | | | | | | | | | | | | | | | | | | | | |
 | | | | | | | | | | | | | | | | | | | | | | | | | | | | | | | | | | | | | | | | | | | | |
| Coal India Limited0.16Tata Consumer Products Ltd0.15Dabur India Limited0.14Divis Laboratories Limited0.14Avenue Supermarts Limited0.14LT1 Mindtree Limited0.14UPL Limited0.14UPL Limited0.14Godrej Consumer Products Limited0.13Godrej Consumer Products Limited0.13GAIL (India) Limited0.13Tata Power Company Limited0.12Trrent Ltd0.12Info Edge (India) Ltd0.11Info Edge (India) Ltd0.11Ujiyan Small Finance Bank Ltd0.11Marico Limited0.10ICICI Lombard General Insurance Company Limited0.10

 | | | | | | | | | | | | | | | | | | | | | | | | | | | | | | | | | | | | | | | | | | | | |
 | | | | | | | | | | | | | | | | | | | |
 | | | | | | | | | | | | | | | | | | | | | |
 | | | | | | | | | | | | | | | | | | | | | | | | | | | | | | | | | | | | | | | | | | | | |
| Tata Consumer Products Ltd 0.15 Dabur India Limited 0.14 Divis Laboratories Limited 0.14 Avenue Supermarts Limited 0.14 LTI Mindtree Limited 0.14 UPL Limited 0.14 Apollo Hospitals Enterprise Limited 0.13 Cholarmandalam Investment And Finance Company
Limited 0.13 Godrej Consumer Products Limited 0.13 GALL (India) Limited 0.12 Trent Ltd 0.12 Info Edge (India) Ltd 0.11 Indian Oil Corporation Limited 0.11 Ujivan Small Finance Bank Ltd 0.11 Marico Limited 0.10

 | | | | | | | | | | | | | | | | | | | | | | | | | | | | | | | | | | | | | | | | | | | | |
 | | | | | | | | | | | | | | | | | | | |
 | | | | | | | | | | | | | | | | | | | | | |
 | | | | | | | | | | | | | | | | | | | | | | | | | | | | | | | | | | | | | | | | | | | | |
| Dabur India Limited 0.14 Divis Laboratories Limited 0.14 Avenue Supermarts Limited 0.14 LTI Mindtree Limited 0.14 UPL Limited 0.14 Apollo Hospitals Enterprise Limited 0.13 Cholarnandalam Investment And Finance Company
Limited 0.13 Godrej Consumer Products Limited 0.13 GAIL (India) Limited 0.12 Trent Ltd 0.12 Ambuja Cements Limited 0.11 Info Edge (India) Ltd 0.11 Indian Oil Corporation Limited 0.11 Ujivan Small Finance Bank Ltd 0.11 Marico Limited 0.10

 | | | | | | | | | | | | | | | | | | | | | | | | | | | | | | | | | | | | | | | | | | | | |
 | | | | | | | | | | | | | | | | | | | |
 | | | | | | | | | | | | | | | | | | | | | |
 | | | | | | | | | | | | | | | | | | | | | | | | | | | | | | | | | | | | | | | | | | | | |
| Divis Laboratories Limited 0.14 Avenue Supermarts Limited 0.14 LTI Mindtree Limited 0.14 LTI Limited 0.14 Apollo Hospitals Enterprise Limited 0.13 Cholamandalam Investment And Finance Company 0.13 Godrej Consumer Products Limited 0.13 GAIL (India) Limited 0.12 Trent Ltd 0.12 Ambuja Cements Limited 0.12 Info Edge (India) Ltd 0.11 Indian Oil Corporation Limited 0.11 Uijivan Small Finance Bank Ltd 0.11 Marico Limited 0.10

 | | | | | | | | | | | | | | | | | | | | | | | | | | | | | | | | | | | | | | | | | | | | |
 | | | | | | | | | | | | | | | | | | | |
 | | | | | | | | | | | | | | | | | | | | | |
 | | | | | | | | | | | | | | | | | | | | | | | | | | | | | | | | | | | | | | | | | | | | |
| Avenue Supermarts Limited 0.14 LTI Mindtree Limited 0.14 UPL Limited 0.14 UPL Limited 0.13 Cholamandalam Investment And Finance Company 0.13 Limited 0.13 Godrej Consumer Products Limited 0.13 GAIL (India) Limited 0.13 Tata Power Company Limited 0.12 Trent Ltd 0.12 Ambuja Cements Limited 0.11 Info Edge (India) Ltd 0.11 Unjivan Small Finance Bank Ltd 0.11 Marico Limited 0.10 ICICI Lombard General Insurance Company Limited 0.10

 | | | | | | | | | | | | | | | | | | | | | | | | | | | | | | | | | | | | | | | | | | | | |
 | | | | | | | | | | | | | | | | | | | |
 | | | | | | | | | | | | | | | | | | | | | |
 | | | | | | | | | | | | | | | | | | | | | | | | | | | | | | | | | | | | | | | | | | | | |
| LTI Mindtree Limited 0.14 UPL Limited 0.14 Apollo Hospitals Enterprise Limited 0.13 Cholamandalam Investment And Finance Company 0.13 Limited 0.13 Godrej Consumer Products Limited 0.13 GAIL (India) Limited 0.13 Tata Power Company Limited 0.12 Trent Ltd 0.12 Ambuja Cements Limited 0.12 Info Edge (India) Ltd 0.11 Indian Oil Corporation Limited 0.11 Ujjivan Small Finance Bank Ltd 0.11 Marico Limited 0.10 ICICI Lombard General Insurance Company Limited 0.10

 | | | | | | | | | | | | | | | | | | | | | | | | | | | | | | | | | | | | | | | | | | | | |
 | | | | | | | | | | | | | | | | | | | |
 | | | | | | | | | | | | | | | | | | | | | |
 | | | | | | | | | | | | | | | | | | | | | | | | | | | | | | | | | | | | | | | | | | | | |
| Apollo Hospitals Enterprise Limited 0.13 Cholamandalam Investment And Finance Company 0.13 Limited 0.13 Godrej Consumer Products Limited 0.13 GAlL (India) Limited 0.13 Tata Power Company Limited 0.12 Trent Ltd 0.12 Info Edge (India) Ltd 0.11 Indian Oil Corporation Limited 0.11 Ujjivan Small Finance Bank Ltd 0.11 Marico Limited 0.10 ICICI Lombard General Insurance Company Limited 0.10

 | | | | | | | | | | | | | | | | | | | | | | | | | | | | | | | | | | | | | | | | | | | | |
 | | | | | | | | | | | | | | | | | | | |
 | | | | | | | | | | | | | | | | | | | | | |
 | | | | | | | | | | | | | | | | | | | | | | | | | | | | | | | | | | | | | | | | | | | | |
| Cholamandalam Investment And Finance Company 0.13 Limited 0.13 Godrej Consumer Products Limited 0.13 GAIL (India) Limited 0.13 Tata Power Company Limited 0.12 Arnbuja Cements Limited 0.12 Info Edge (India) Ltd 0.11 Indian Oil Corporation Limited 0.11 Ujjivan Small Finance Bank Ltd 0.11 Marico Limited 0.10 ICICI Lombard General Insurance Company Limited 0.10

 | | 0.14 | | | | | | | | | | | | | | | | | | | | | | | | | | | | | | | | | | | | | | | | | | |
 | | | | | | | | | | | | | | | | | | | |
 | | | | | | | | | | | | | | | | | | | | | |
 | | | | | | | | | | | | | | | | | | | | | | | | | | | | | | | | | | | | | | | | | | | | |
| Limited 0.13 Godrej Consumer Products Limited 0.13 GAL (India) Limited 0.13 Tata Power Company Limited 0.12 Trent Ltd 0.12 Info Edge (India) Ltd 0.11 Indian Oil Corporation Limited 0.11 Ujjivan Small Finance Bank Ltd 0.11 Marico Limited 0.10 ICICI Lombard General Insurance Company Limited 0.10

 | | 0.13 | | | | | | | | | | | | | | | | | | | | | | | | | | | | | | | | | | | | | | | | | | |
 | | | | | | | | | | | | | | | | | | | |
 | | | | | | | | | | | | | | | | | | | | | |
 | | | | | | | | | | | | | | | | | | | | | | | | | | | | | | | | | | | | | | | | | | | | |
| Godrej Consumer Products Limited 0.13 GAIL (India) Limited 0.13 Tata Power Company Limited 0.12 Trent Ltd 0.12 Ambuja Cements Limited 0.12 Info Edge (India) Ltd 0.11 Indian Oil Corporation Limited 0.11 Ujjivan Small Finance Bank Ltd 0.11 Marico Limited 0.10 ICICI Lombard General Insurance Company Limited 0.10

 | | 0.13 | | | | | | | | | | | | | | | | | | | | | | | | | | | | | | | | | | | | | | | | | | |
 | | | | | | | | | | | | | | | | | | | |
 | | | | | | | | | | | | | | | | | | | | | |
 | | | | | | | | | | | | | | | | | | | | | | | | | | | | | | | | | | | | | | | | | | | | |
| GAIL (India) Limited 0.13 Tata Power Company Limited 0.12 Trent Ltd 0.12 Ambuja Cements Limited 0.12 Info Edge (India) Ltd 0.11 Indian Oil Corporation Limited 0.11 Ujjivan Small Finance Bank Ltd 0.11 Marico Limited 0.10 ICICI Lombard General Insurance Company Limited 0.10

 | | 0.13 | | | | | | | | | | | | | | | | | | | | | | | | | | | | | | | | | | | | | | | | | | |
 | | | | | | | | | | | | | | | | | | | |
 | | | | | | | | | | | | | | | | | | | | | |
 | | | | | | | | | | | | | | | | | | | | | | | | | | | | | | | | | | | | | | | | | | | | |
| Tata Power Company Limited 0.12 Trent Ltd 0.12 Ambuja Cements Limited 0.12 Info Edge (India) Ltd 0.11 Indian Oil Corporation Limited 0.11 Ujivan Small Finance Bank Ltd 0.11 Marico Limited 0.10 ICICI Lombard General Insurance Company Limited 0.10

 | - | | | | | | | | | | | | | | | | | | | | | | | | | | | | | | | | | | | | | | | | | | | |
 | | | | | | | | | | | | | | | | | | | |
 | | | | | | | | | | | | | | | | | | | | | |
 | | | | | | | | | | | | | | | | | | | | | | | | | | | | | | | | | | | | | | | | | | | | |
| Trent Ltd 0.12 Ambuja Cements Limited 0.12 Info Edge (India) Ltd 0.11 Indian Oil Corporation Limited 0.11 Ujjivan Small Finance Bank Ltd 0.11 Marico Limited 0.10 ICICI Lombard General Insurance Company Limited 0.10

 | | | | | | | | | | | | | | | | | | | | | | | | | | | | | | | | | | | | | | | | | | | | |
 | | | | | | | | | | | | | | | | | | | |
 | | | | | | | | | | | | | | | | | | | | | |
 | | | | | | | | | | | | | | | | | | | | | | | | | | | | | | | | | | | | | | | | | | | | |
| Info Edge (India) Ltd 0.11 Indian Oil Corporation Limited 0.11 Ujjivan Small Finance Bank Ltd 0.11 Marico Limited 0.10 ICICI Lombard General Insurance Company Limited 0.10

 | | | | | | | | | | | | | | | | | | | | | | | | | | | | | | | | | | | | | | | | | | | | |
 | | | | | | | | | | | | | | | | | | | |
 | | | | | | | | | | | | | | | | | | | | | |
 | | | | | | | | | | | | | | | | | | | | | | | | | | | | | | | | | | | | | | | | | | | | |
| Indian Oil Corporation Limited 0.11 Ujjivan Small Finance Bank Ltd 0.11 Marico Limited 0.10 ICICI Lombard General Insurance Company Limited 0.10

 | | 0.12 | | | | | | | | | | | | | | | | | | | | | | | | | | | | | | | | | | | | | | | | | | |
 | | | | | | | | | | | | | | | | | | | |
 | | | | | | | | | | | | | | | | | | | | | |
 | | | | | | | | | | | | | | | | | | | | | | | | | | | | | | | | | | | | | | | | | | | | |
| Ujjivan Small Finance Bank Ltd 0.11 Marico Limited 0.10 ICICI Lombard General Insurance Company Limited 0.10

 | | | | | | | | | | | | | | | | | | | | | | | | | | | | | | | | | | | | | | | | | | | | |
 | | | | | | | | | | | | | | | | | | | |
 | | | | | | | | | | | | | | | | | | | | | |
 | | | | | | | | | | | | | | | | | | | | | | | | | | | | | | | | | | | | | | | | | | | | |
| Marico Limited 0.10 ICICI Lombard General Insurance Company Limited 0.10

 | | | | | | | | | | | | | | | | | | | | | | | | | | | | | | | | | | | | | | | | | | | | |
 | | | | | | | | | | | | | | | | | | | |
 | | | | | | | | | | | | | | | | | | | | | |
 | | | | | | | | | | | | | | | | | | | | | | | | | | | | | | | | | | | | | | | | | | | | |
| ICICI Lombard General Insurance Company Limited 0.10

 | | | | | | | | | | | | | | | | | | | | | | | | | | | | | | | | | | | | | | | | | | | | |
 | | | | | | | | | | | | | | | | | | | |
 | | | | | | | | | | | | | | | | | | | | | |
 | | | | | | | | | | | | | | | | | | | | | | | | | | | | | | | | | | | | | | | | | | | | |
|

 | | | | | | | | | | | | | | | | | | | | | | | | | | | | | | | | | | | | | | | | | | | | |
 | | | | | | | | | | | | | | | | | | | |
 | | | | | | | | | | | | | | | | | | | | | |
 | | | | | | | | | | | | | | | | | | | | | | | | | | | | | | | | | | | | | | | | | | | | |
|

 | | | | | | | | | | | | | | | | | | | | | | | | | | | | | | | | | | | | | | | | | | | | |
 | | | | | | | | | | | | | | | | | | | |
 | | | | | | | | | | | | | | | | | | | | | |
 | | | | | | | | | | | | | | | | | | | | | | | | | | | | | | | | | | | | | | | | | | | | |

Figures in percentage (%)

	Circumper Lingitud	0.10
	Siemens Limited Bharat Petroleum Corporation Limited	0.10
	PI Industries Limited	0.09
	SBI Cards And Payments Services Limited	0.09
	Page Industries Limited	0.09
	Shriram Transport Finance Company Limited	0.09
	Steel Authority Of India Limited	0.09
	Shree Cement Limited	0.08
	DLF Limited	0.08
_	Colgate Palmolive India Limited	0.08
	Ashok Leyland Limited Fv 1	0.08
	Aurobindo Pharma Limited	0.08
	Lupin Limited	0.07
_	ICICI Prudential Life Insurance Company Limited Bharat Forge Limited FV 2	0.07
	ACC Limited	0.07
	Godrej Properties Limited	0.07
	Voltas Limited	0.07
	Zee Entertainment Enterprises Limited	0.07
	Jubilant Foodworks Limited	0.06
	Indus Towers Limited	0.06
	Max Financial Services Limited	0.06
	Crompton Greaves Consumer Electricals Limited	0.05
		C 0C
	MMI, Deposits, CBLO & Others Trep-01 Jun 2023	6.86 2.69
	Pilani Investment & Industries Corp Ltd CP	
	(MD 21/12/2023)	0.66
	8.25% Karur Vysya Bank FD QTR Comp (MD 24/04/2024)	0.41
	8.12% Ujjivan Small Finance Bank FD QTR Comp	0.33
	(MD 27/10/2023)	
	6.70% DCB FD QTR Comp (MD 24/06/2023) (F.V. 5Cr)	0.25
_	6.70% DCB FD QTR Comp (MD 30/06/2023) (F.V. 5Cr) Cash & Cash Equivalent	2.45
		2.43
	Creator Fund	
	Government Securities	23 48
	Government Securities 6.99% GOI 2051 (MD 15/12/2051)	23.48
	Government Securities 6.99% GOI 2051 (MD 15/12/2051) 7.26% GOI 2032 (MD 22/08/2032)	23.48 5.43 4.01
	6.99% GOI 2051 (MD 15/12/2051)	5.43
	6.99% GOI 2051 (MD 15/12/2051) 7.26% GOI 2032 (MD 22/08/2032)	5.43 4.01
	6.99% GOI 2051 (MD 15/12/2051) 7.26% GOI 2032 (MD 22/08/2032) 7.54% GOI 2036 (MD 23/05/2036)	5.43 4.01 3.07
	6.99% GOI 2051 (MD 15/12/2051) 7.26% GOI 2032 (MD 22/08/2032) 7.54% GOI 2036 (MD 23/05/2036) 7.38% GOI 2027 (MD 20/06/2027) 7.69% GOI 2043 (MD 17/06/2043) 7.36% GOI 2052 (MD 12/09/2052)	5.43 4.01 3.07 2.71 2.20 1.42
	6.99% GOI 2051 (MD 15/12/2051) 7.26% GOI 2032 (MD 22/08/2032) 7.54% GOI 2036 (MD 23/05/2036) 7.38% GOI 2027 (MD 20/06/2027) 7.69% GOI 2043 (MD 17/06/2043) 7.36% GOI 2052 (MD 12/09/2052) 0% STRIPS GOI 2051(MD 15/06/2029)	5.43 4.01 3.07 2.71 2.20 1.42 1.37
	6.99% GOI 2051 (MD 15/12/2051) 7.26% GOI 2032 (MD 22/08/2032) 7.54% GOI 2036 (MD 23/05/2036) 7.36% GOI 2027 (MD 20/06/2027) 7.69% GOI 20243 (MD 17/06/2043) 7.36% GOI 2052 (MD 12/09/2052) 0% STRIPS GOI 2051 (MD 15/06/2029) 7.88% GOI 2030 (MD 19/03/2030)	5.43 4.01 3.07 2.71 2.20 1.42 1.37 1.03
	6.99% GOI 2051 (MD 15/12/2051) 7.26% GOI 2032 (MD 22/08/2032) 7.54% GOI 2036 (MD 23/05/2036) 7.38% GOI 2027 (MD 20/06/2027) 7.69% GOI 2043 (MD 17/06/2043) 7.36% GOI 2052 (MD 12/09/2052) 0% STRIPS GOI 2051 (MD 15/06/2029) 7.88% GOI 2030 (MD 19/03/2030) 0% STRIPS GOI 2040(MD 02/07/2029)	5.43 4.01 3.07 2.71 2.20 1.42 1.37 1.03 0.70
	6.99% GOI 2051 (MD 15/12/2051) 7.26% GOI 2032 (MD 22/08/2032) 7.54% GOI 2036 (MD 23/05/2036) 7.38% GOI 2027 (MD 20/06/2027) 7.69% GOI 2043 (MD 17/06/2043) 7.36% GOI 2052 (MD 12/09/2052) 0% STRIPS GOI 2051 (MD 15/06/2029) 7.88% GOI 2030 (MD 19/03/2030) 0% STRIPS GOI 2040(MD 02/07/2029) 0% STRIPS GOI 2040(MD 02/01/2027)	5.43 4.01 3.07 2.71 2.20 1.42 1.37 1.03 0.70 0.53
	6.99% GOI 2051 (MD 15/12/2051) 7.26% GOI 2032 (MD 22/08/2032) 7.54% GOI 2036 (MD 23/05/2036) 7.38% GOI 2027 (MD 20/06/2027) 7.69% GOI 2043 (MD 17/06/2043) 7.36% GOI 2052 (MD 12/09/2052) 0% STRIPS GOI 2051 (MD 15/06/2029) 7.88% GOI 2030 (MD 19/03/2030) 0% STRIPS GOI 2040(MD 02/07/2029) 0% STRIPS GOI 2040(MD 02/01/2027) 7.57% GOI (MD 17/06/2033)	5.43 4.01 3.07 2.71 2.20 1.42 1.37 1.03 0.70 0.53 0.51
	6.99% GOI 2051 (MD 15/12/2051) 7.26% GOI 2032 (MD 22/08/2032) 7.54% GOI 2036 (MD 23/05/2036) 7.38% GOI 2027 (MD 20/06/2027) 7.69% GOI 2043 (MD 17/06/2043) 7.36% GOI 2052 (MD 12/09/2052) 0% STRIPS GOI 2051 (MD 15/06/2029) 7.88% GOI 2030 (MD 19/03/2030) 0% STRIPS GOI 2040 (MD 02/07/2029) 0% STRIPS GOI 2040 (MD 02/01/2027) 7.57% GOI (MD 17/06/2033) 8.30% GOI 2040 (MD 02/07/2040)	5.43 4.01 3.07 2.71 2.20 1.42 1.37 1.03 0.70 0.53 0.51 0.31
	6.99% G0I 2051 (MD 15/12/2051) 7.26% G0I 2032 (MD 22/08/2032) 7.54% G0I 2036 (MD 23/05/2036) 7.38% G0I 2027 (MD 20/06/2027) 7.69% G0I 2043 (MD 17/06/2043) 7.36% G0I 2052 (MD 12/09/2052) 0% STRIPS G0I 2051 (MD 15/06/2029) 7.88% G0I 2030 (MD 19/03/2030) 0% STRIPS G0I 2040(MD 02/07/2029) 0% STRIPS G0I 2040(MD 02/07/2023) 8.30% G0I 2040 (MD 02/07/2040) 6.54% G0I 2032 (MD 17/01/2032)	5.43 4.01 3.07 2.71 2.20 1.42 1.37 1.03 0.70 0.53 0.51 0.31 0.31 0.19
	6.99% GOI 2051 (MD 15/12/2051) 7.26% GOI 2032 (MD 22/08/2032) 7.54% GOI 2036 (MD 23/05/2036) 7.38% GOI 2027 (MD 20/06/2027) 7.69% GOI 2043 (MD 17/06/2043) 7.36% GOI 2052 (MD 12/09/2052) 0% STRIPS GOI 2051 (MD 15/06/2029) 7.88% GOI 2030 (MD 19/03/2030) 0% STRIPS GOI 2040(MD 02/07/2029) 0% STRIPS GOI 2040(MD 02/07/2029) 0% STRIPS GOI 2040(MD 02/07/2029) 0% STRIPS GOI 2040 (MD 02/07/2040) 6.54% GOI 2032 (MD 17/01/2032)	5.43 4.01 3.07 2.71 2.20 1.42 1.37 1.03 0.70 0.53 0.51 0.31 0.19 23.52
	6.99% GOI 2051 (MD 15/12/2051) 7.26% GOI 2032 (MD 22/08/2032) 7.54% GOI 2036 (MD 23/05/2036) 7.36% GOI 2027 (MD 20/06/2027) 7.69% GOI 2027 (MD 20/06/2043) 7.36% GOI 2052 (MD 12/09/2052) 0% STRIPS GOI 2051 (MD 15/06/2043) 7.88% GOI 2030 (MD 19/03/2030) 0% STRIPS GOI 2040(MD 02/07/2029) 0% STRIPS GOI 2040(MD 02/07/2029) 0% STRIPS GOI 2040(MD 02/07/2029) 0% STRIPS GOI 2040(MD 02/07/2040) 6.54% GOI 2032 (MD 17/01/2032) Corporate Debt 8.05% NTPC Ltd NCD (MD 05/05/2026)-Series 60	5.43 4.01 3.07 2.71 2.20 1.42 1.37 1.03 0.70 0.53 0.51 0.31 0.19 23.52 4.21
	6.99% GOI 2051 (MD 15/12/2051) 7.26% GOI 2032 (MD 22/08/2032) 7.54% GOI 2036 (MD 23/05/2036) 7.36% GOI 2027 (MD 20/06/2027) 7.69% GOI 2043 (MD 17/06/2043) 7.36% GOI 2052 (MD 12/09/2052) 0% STRIPS GOI 2051 (MD 15/06/2029) 7.88% GOI 2030 (MD 19/03/2030) 0% STRIPS GOI 2040(MD 02/07/2029) 0% STRIPS GOI 2040(MD 02/07/2029) 0% STRIPS GOI 2040 (MD 02/07/2029) 0% STRIPS GOI 2040 (MD 02/07/2029) 0% STRIPS GOI 2040 (MD 02/07/2040) 6.54% GOI 2032 (MD 17/01/2032) Corporate Debt 8.05% NTPC Ltd NCD (MD 05/05/2026)-Series 60 8.00% HDFC Ltd. NCD Aa-009 MD (27/07/2032)	5.43 4.01 3.07 2.71 2.20 1.42 1.37 1.03 0.70 0.53 0.51 0.31 0.19 23.52 4.21 2.06
	6.99% GOI 2051 (MD 15/12/2051) 7.26% GOI 2032 (MD 22/08/2032) 7.54% GOI 2036 (MD 23/05/2036) 7.36% GOI 2027 (MD 20/06/2027) 7.69% GOI 2027 (MD 20/06/2043) 7.36% GOI 2052 (MD 12/09/2052) 0% STRIPS GOI 2051 (MD 15/06/2043) 7.88% GOI 2030 (MD 19/03/2030) 0% STRIPS GOI 2040(MD 02/07/2029) 0% STRIPS GOI 2040(MD 02/07/2029) 0% STRIPS GOI 2040(MD 02/07/2029) 0% STRIPS GOI 2040(MD 02/07/2040) 6.54% GOI 2032 (MD 17/01/2032) Corporate Debt 8.05% NTPC Ltd NCD (MD 05/05/2026)-Series 60	5.43 4.01 3.07 2.71 2.20 1.42 1.37 1.03 0.70 0.53 0.51 0.31 0.19 23.52 4.21
	6.99% GOI 2051 (MD 15/12/2051) 7.26% GOI 2032 (MD 22/08/2032) 7.54% GOI 2036 (MD 23/05/2036) 7.38% GOI 2073 (MD 20/06/2027) 7.69% GOI 2052 (MD 17/06/2043) 7.36% GOI 2052 (MD 17/06/2029) 0% STRIPS GOI 2051 (MD 15/06/2029) 7.88% GOI 2030 (MD 19/03/2030) 0% STRIPS GOI 2040(MD 02/07/2029) 0% STRIPS GOI 2040(MD 02/01/2027) 7.57% GOI (MD 17/06/2033) 8.30% GOI 2040 (MD 02/07/2040) 6.54% GOI 2032 (MD 17/01/2032) Corporate Debt 8.05% NTPC Ltd NCD (MD 05/05/2026)-Series GO 8.00% HDFC Ltd. NCD Aa-009 MD (27/07/2032) 7.85% LIC Housing Finance Ltd NCD (MD 18/08/2032)	5.43 4.01 3.07 2.71 2.20 1.42 1.37 1.03 0.70 0.53 0.51 0.31 0.19 23.52 4.21 2.06 2.04
	6.99% GOI 2051 (MD 15/12/2051) 7.26% GOI 2032 (MD 22/08/2032) 7.54% GOI 2036 (MD 23/05/2036) 7.36% GOI 2052 (MD 17/06/2043) 7.36% GOI 2052 (MD 17/06/2043) 7.36% GOI 2052 (MD 12/09/2052) 0% STRIPS GOI 2051 (MD 15/06/2029) 7.88% GOI 2030 (MD 19/03/2030) 0% STRIPS GOI 2040(MD 02/07/2029) 0% STRIPS GOI 2040 (MD 02/07/2029) 0% STRIPS GOI 2040 (MD 02/07/2040) 6.54% GOI 2032 (MD 17/01/2032) Corporate Debt 8.05% NTPC Ltd NCD (MD 05/05/2026)-Series GO 8.00% HDFC Ltd. NCD Aa-009 MD (27/07/2032) 7.85% LIC Housing Finance Ltd NCD (MD 18/08/2032) 8.51% NABARD NCD (MD 19/12/2033) Series Ltif 3C 5.75% Sundaram Finance Ltd. NCD (MD 07/05/2024) 6.90% Rural Electrification Corpn.Ltd.NCD	5.43 4.01 3.07 2.71 2.20 1.42 1.37 1.03 0.70 0.53 0.51 0.31 0.19 23.52 4.21 2.06 2.04 1.71 1.58
	6.99% GOI 2051 (MD 15/12/2051) 7.26% GOI 2032 (MD 22/08/2032) 7.54% GOI 2036 (MD 23/05/2036) 7.36% GOI 2027 (MD 20/06/2027) 7.69% GOI 2043 (MD 17/06/2043) 7.36% GOI 2052 (MD 12/09/2052) 0% STRIPS GOI 2051 (MD 15/06/2029) 7.88% GOI 2030 (MD 19/03/2030) 0% STRIPS GOI 2040(MD 02/07/2029) 0% STRIPS GOI 2040(MD 02/07/2029) 0% STRIPS GOI 2040(MD 02/07/2029) 0% STRIPS GOI 2040 (MD 02/07/2029) 0% STRIPS GOI 2040 (MD 02/07/2040) 6.54% GOI 2040 (MD 02/07/2040) 6.54% GOI 2040 (MD 02/07/2040) 8.05% NTPC Ltd NCD (MD 05/05/2026)-Series 60 8.00% HDFC Ltd. NCD Aa-009 MD (27/07/2032) 7.85% LIC Housing Finance Ltd NCD (MD 18/08/2032) 8.51% NABARD NCD (MD 19/12/2033) Series Ltf 3C 5.75% Sundaram Finance Ltd. NCD (MD 07/05/2024) 6.90% Rural Electrification Corpn.Ltd.NCD (MD 31/01/2031)204A	5.43 4.01 3.07 2.71 2.20 1.42 1.37 1.03 0.70 0.53 0.51 0.31 0.19 23.52 4.21 2.06 2.04 1.71 1.58 1.54
	6.99% GOI 2051 (MD 15/12/2051) 7.26% GOI 2032 (MD 22/08/2032) 7.54% GOI 2036 (MD 23/05/2036) 7.38% GOI 2027 (MD 20/06/2027) 7.69% GOI 2052 (MD 17/06/2043) 7.36% GOI 2052 (MD 17/06/2043) 7.36% GOI 2052 (MD 17/06/2029) 7.88% GOI 2030 (MD 19/03/2030) 0% STRIPS GOI 2040(MD 02/07/2029) 0% STRIPS GOI 2040(MD 02/07/2029) 0% STRIPS GOI 2040(MD 02/01/2027) 7.57% GOI (MD 17/06/2033) 8.30% GOI 2040 (MD 02/07/2040) 6.54% GOI 2032 (MD 17/01/2032) Corporate Debt 8.05% NTPC Ltd NCD (MD 05/05/2026)-Series GO 8.00% HDFC Ltd. NCD Aa-009 MD (27/07/2032) 7.85% LIC Housing Finance Ltd NCD (MD 18/08/2032) 8.51% NABARD NCD (MD 19/12/2033) Series Ltif 3C 5.75% Sundaram Finance Ltd. NCD (MD 07/05/2024) 6.90% Rural Electrification Corpn.Ltd.NCD (MD 31/01/2031)204A 7.34% Power Finance Corpn. Ltd. NCD (MD 29/09/2035)	5.43 4.01 3.07 2.71 2.20 1.42 1.37 1.03 0.70 0.53 0.51 0.51 0.51 0.51 0.19 23.52 4.21 2.06 2.04 1.71 1.58 1.54
	6.99% GOI 2051 (MD 15/12/2051) 7.26% GOI 2032 (MD 22/08/2032) 7.54% GOI 2036 (MD 23/05/2036) 7.38% GOI 2027 (MD 20/06/2027) 7.69% GOI 20243 (MD 17/06/2043) 7.36% GOI 2052 (MD 12/09/2052) 0% STRIPS GOI 2051 (MD 15/06/2029) 7.88% GOI 2030 (MD 19/03/2030) 0% STRIPS GOI 2040(MD 02/07/2029) 0% STRIPS GOI 2040(MD 02/07/2029) 0% STRIPS GOI 2040(MD 02/07/2029) 0% STRIPS GOI 2040 (MD 02/07/2040) 6.54% GOI 2032 (MD 17/01/2032) Corporate Debt 8.05% NTPC Ltd NCD (MD 05/05/2026)-Series GO 8.00% HDFC Ltd. NCD Aa-009 MD (27/07/2032) 7.85% Ltd Housing Finance Ltd NCD (MD 18/08/2032) 8.51% NABARD NCD (MD 19/12/2033) Series Ltif 3C 5.75% Sundaram Finance Ltd. NCD (MD 07/05/2024) 6.90% Rural Electrification Corpn.Ltd. NCD (MD 31/01/2031)204A 7.34% Power Finance Corpn. Ltd. NCD (MD 22/07/2030)	5.43 4.01 3.07 2.71 2.20 1.42 1.37 1.03 0.70 0.53 0.51 0.31 0.31 0.31 23.52 4.21 2.06 2.04 1.71 1.58 1.54
	6.99% GOI 2051 (MD 15/12/2051) 7.26% GOI 2032 (MD 22/08/2032) 7.54% GOI 2036 (MD 23/05/2036) 7.36% GOI 2052 (MD 12/06/2043) 7.36% GOI 2052 (MD 12/09/2052) 0% STRIPS GOI 2051 (MD 15/06/2029) 7.88% GOI 2030 (MD 19/03/2030) 0% STRIPS GOI 2040(MD 02/07/2029) 0% STRIPS GOI 2040 (MD 02/07/2029) 0% STRIPS GOI 2040 (MD 02/07/2040) 6.54% GOI 2032 (MD 17/06/2033) 8.30% GOI 2032 (MD 17/01/2032) Corporate Debt 8.05% NTPC Ltd NCD (MD 05/05/2026)-Series 60 8.00% HDFC Ltd. NCD Aa-009 MD (27/07/2032) 7.85% LIC Housing Finance Ltd NCD (MD 18/08/2032) 8.51% NABARD NCD (MD 19/12/2033) Series Ltif 3C 5.75% Sundaram Finance Ltd. NCD (MD 07/05/2024) 6.90% Rural Electrification Corpn.Ltd.NCD (MD 31/01/2031)204A 7.34% Power Finance Corpn. Ltd. NCD (MD 29/09/2035) 7.79% Power Finance Corpn. Ltd. NCD (MD 29/09/2035) 7.79% Power Finance Corpn. Ltd. NCD (MD 29/09/2035) 7.79% POWER Finance Corpn. Ltd. NCD (MD 29/09/2035) 7.99% POWER Finance Corpn. Ltd. NCD (MD 29/09/2035) 7.99% POWER Finance Corpn. Ltd. NCD (MD 29/09/2035) 8.02% BPCL Ltd NCD (MD 11/03/2024)	5.43 4.01 3.07 2.71 2.20 1.42 1.37 1.03 0.70 0.53 0.51 0.31 0.19 23.52 4.21 2.06 2.04 1.71 1.58 1.54 1.54
	6.99% GOI 2051 (MD 15/12/2051) 7.26% GOI 2032 (MD 22/08/2032) 7.54% GOI 2036 (MD 23/05/2036) 7.36% GOI 2052 (MD 12/06/2043) 7.36% GOI 2052 (MD 17/06/2043) 7.36% GOI 2052 (MD 12/09/2052) 0% STRIPS GOI 2051 (MD 15/06/2029) 7.88% GOI 2030 (MD 19/03/2030) 0% STRIPS GOI 2040(MD 02/07/2029) 0% STRIPS GOI 2040 (MD 02/07/2040) 6.54% GOI 2040 (MD 02/07/2040) 6.54% GOI 2042 (MD 17/01/2032) Corporate Debt 8.05% NTPC Ltd NCD (MD 05/05/2026)-Series GO 8.00% HDFC Ltd. NCD Aa-009 MD (27/07/2032) 7.85% LIC Housing Finance Ltd NCD (MD 18/08/2032) 8.51% NABARD NCD (MD 19/12/2033) Series Ltif 3C 5.75% Sundaram Finance Ltd. NCD (MD 18/07/05/2024) 6.90% Rural Electrification Corpn. Ltd. NCD (MD 23/101/2031)204A 7.34% Power Finance Corpn. Ltd. NCD (MD 29/09/2035) 7.79% POwer Finance Corpn. Ltd. NCD (MD 29/09/2035) 7.79% FOL Ltd NCD (MD 11/03/2024) 5.70% Kotak Mahindra Prime Ltd NCD (MD 19/07/2024)	5.43 4.01 3.07 2.71 2.20 1.42 1.37 1.03 0.70 0.53 0.51 0.31 0.31 23.52 4.21 2.06 2.04 1.71 1.58 1.54
	6.99% GOI 2051 (MD 15/12/2051) 7.26% GOI 2032 (MD 22/08/2032) 7.54% GOI 2036 (MD 23/05/2036) 7.36% GOI 2052 (MD 12/06/2043) 7.36% GOI 2052 (MD 12/09/2052) 0% STRIPS GOI 2051 (MD 15/06/2029) 7.88% GOI 2030 (MD 19/03/2030) 0% STRIPS GOI 2040(MD 02/07/2029) 0% STRIPS GOI 2040 (MD 02/07/2029) 0% STRIPS GOI 2040 (MD 02/07/2040) 6.54% GOI 2032 (MD 17/06/2033) 8.30% GOI 2032 (MD 17/01/2032) Corporate Debt 8.05% NTPC Ltd NCD (MD 05/05/2026)-Series 60 8.00% HDFC Ltd. NCD Aa-009 MD (27/07/2032) 7.85% LIC Housing Finance Ltd NCD (MD 18/08/2032) 8.51% NABARD NCD (MD 19/12/2033) Series Ltif 3C 5.75% Sundaram Finance Ltd. NCD (MD 07/05/2024) 6.90% Rural Electrification Corpn.Ltd.NCD (MD 31/01/2031)204A 7.34% Power Finance Corpn. Ltd. NCD (MD 29/09/2035) 7.79% Power Finance Corpn. Ltd. NCD (MD 29/09/2035) 7.79% Power Finance Corpn. Ltd. NCD (MD 29/09/2035) 7.79% POWER Finance Corpn. Ltd. NCD (MD 29/09/2035) 7.99% POWER Finance Corpn. Ltd. NCD (MD 29/09/2035) 7.99% POWER Finance Corpn. Ltd. NCD (MD 29/09/2035) 8.02% BPCL Ltd NCD (MD 11/03/2024)	5.43 4.01 3.07 2.71 2.20 1.42 1.37 1.03 0.70 0.53 0.51 0.31 0.19 23.52 4.21 2.06 2.04 1.71 1.58 1.54 1.38 1.24 1.38 1.24
	6.99% GOI 2051 (MD 15/12/2051) 7.26% GOI 2032 (MD 22/08/2032) 7.54% GOI 2036 (MD 23/05/2036) 7.38% GOI 2027 (MD 20/06/2027) 7.69% GOI 2043 (MD 17/06/2043) 7.36% GOI 2052 (MD 12/09/2052) 0% STRIPS GOI 2051 (MD 15/06/2029) 7.88% GOI 2030 (MD 19/03/2030) 0% STRIPS GOI 2040(MD 02/07/2029) 0% STRIPS GOI 2040(MD 02/07/2029) 0% STRIPS GOI 2040 (MD 02/07/2029) 0% STRIPS GOI 2040 (MD 02/07/2040) 6.54% GOI 2040 (MD 02/07/2040) 6.54% GOI 2040 (MD 02/07/2040) 6.54% GOI 2040 (MD 02/07/2040) 8.05% NTPC Ltd NCD (MD 05/05/2026)-Series 60 8.00% HDFC Ltd. NCO Aa-009 MD (27/07/2032) 7.85% LIC Housing Finance Ltd NCD (MD 18/08/2032) 8.51% NABARD NCD (MD 19/12/2033) Series Ltf 3C 5.75% Sundaram Finance Ltd. NCD (MD 07/05/2024) 6.90% Rural Electrification Corpn.Ltd. NCD (MD 29/09/2035) 7.79% Power Finance Corpn. Ltd. NCD (MD 29/09/2035) 7.79% Power Finance Corpn. Ltd. NCD (MD 29/09/2035) 7.79% Power Finance Corpn. Ltd. NCD (MD 29/07/2030) 8.02% BPCL Ltd NCD (MD 11/03/2024) 8.29% Mtnl NCD (MD 28/11/2024) Series IV-D 2014	5.43 4.01 3.07 2.71 2.20 1.42 1.37 1.03 0.70 0.53 0.51 0.31 0.19 23.52 4.21 2.06 2.04 1.71 1.58 1.54 1.38 1.54 1.38 1.21 1.19 1.07 1.00 0.99
	6.99% GOI 2051 (MD 15/12/2051) 7.26% GOI 2032 (MD 22/08/2032) 7.54% GOI 2036 (MD 23/05/2036) 7.36% GOI 2052 (MD 12/06/2043) 7.36% GOI 2052 (MD 17/06/2043) 7.36% GOI 2052 (MD 12/09/2052) 0% STRIPS GOI 2051 (MD 15/06/2029) 7.88% GOI 2030 (MD 19/03/2030) 0% STRIPS GOI 2040(MD 02/07/2029) 0% STRIPS GOI 2040(MD 02/07/2040) 6.54% GOI 2032 (MD 17/01/2032) Corporate Debt 8.05% NTPC Ltd NCD (MD 05/05/2026)-Series GO 8.00% HDFC Ltd. NCD Aa-009 MD (27/07/2032) 7.85% LIC Housing Finance Ltd NCD (MD 18/08/2032) 8.51% NABARD NCD (MD 19/12/2033) Series Ltif 3C 5.75% Sundaram Finance Ltd. NCD (MD 29/09/2035) 7.79% Power Finance Corpn. Ltd. NCD (MD 29/09/2035) 7.79% Power Finance Corpn. Ltd. NCD (MD 29/09/2035) 7.79% Power Finance Corpn. Ltd. NCD (MD 29/09/2035) 7.79% Kotak Mahindra Prime Ltd NCD (MD 19/07/2024) 8.29% Mtnl NCD (MD 28/11/2024) Series IV-D 2014 7.85% Grasim Industries Ltd. NCD (MD 15/04/2024) 6.67% HDFC Life Insurance Co Ltd Call(29/07/25) MD(29/07/30)	5.43 4.01 3.07 2.71 2.20 1.42 1.37 1.03 0.70 0.53 0.51 0.31 0.19 23.52 4.21 2.06 2.04 1.71 1.58 1.54 1.38 1.21 1.19 1.07 1.00
	6.99% GOI 2051 (MD 15/12/2051) 7.26% GOI 2032 (MD 22/08/2032) 7.54% GOI 2036 (MD 23/05/2036) 7.36% GOI 2027 (MD 20/06/2027) 7.69% GOI 2022 (MD 17/06/2043) 7.36% GOI 2052 (MD 12/09/2052) 0% STRIPS GOI 2051 (MD 15/06/2029) 7.88% GOI 2030 (MD 19/03/2030) 0% STRIPS GOI 2040(MD 02/07/2029) 0% STRIPS GOI 2040 (MD 02/07/2029) 0% STRIPS GOI 2040 (MD 02/07/2040) 6.54% GOI 2032 (MD 17/01/2032) Corporate Debt 8.05% NTPC Ltd NCD (MD 05/05/2026)-Series 60 8.00% HDFC Ltd. NCD Aa-009 MD (27/07/2032) 8.51% NABARD NCD (MD 19/12/2033) Series Ltif 3C 5.75% Sundaram Finance Ltd. NCD (MD 18/08/2032) 8.51% NABARD NCD (MD 19/12/2033) Series Ltif 3C 5.75% Sundaram Finance Corpn. Ltd. NCD (MD 29/09/2035) 7.79% Power Finance Corpn. Ltd. NCD (MD 29/09/2035) 7.79% Power Finance Corpn. Ltd. NCD (MD 29/09/2035) 7.79% Wortak Mahindra Prime Ltd NCD (MD 19/07/2024) 8.29% Mtnl NCD (MD 28/11	5.43 4.01 3.07 2.71 2.20 1.42 1.37 1.03 0.70 0.53 0.51 0.31 0.19 23.52 4.21 2.06 2.04 1.71 1.58 1.54 1.38 1.54 1.38 1.21 1.19 1.07 1.00 0.99
	6.99% GOI 2051 (MD 15/12/2051) 7.26% GOI 2032 (MD 22/08/2032) 7.54% GOI 2036 (MD 23/05/2036) 7.36% GOI 2052 (MD 12/06/2043) 7.36% GOI 2052 (MD 17/06/2043) 7.36% GOI 2052 (MD 12/09/2052) 0% STRIPS GOI 2051 (MD 15/06/2029) 7.88% GOI 2030 (MD 19/03/2030) 0% STRIPS GOI 2040(MD 02/07/2029) 0% STRIPS GOI 2040(MD 02/07/2040) 6.54% GOI 2032 (MD 17/01/2032) Corporate Debt 8.05% NTPC Ltd NCD (MD 05/05/2026)-Series GO 8.00% HDFC Ltd. NCD Aa-009 MD (27/07/2032) 7.85% LIC Housing Finance Ltd NCD (MD 18/08/2032) 8.51% NABARD NCD (MD 19/12/2033) Series Ltif 3C 5.75% Sundaram Finance Ltd. NCD (MD 29/09/2035) 7.79% Power Finance Corpn. Ltd. NCD (MD 29/09/2035) 7.79% Power Finance Corpn. Ltd. NCD (MD 29/09/2035) 7.79% Power Finance Corpn. Ltd. NCD (MD 29/09/2035) 7.79% Kotak Mahindra Prime Ltd NCD (MD 19/07/2024) 8.29% Mtnl NCD (MD 28/11/2024) Series IV-D 2014 7.85% Grasim Industries Ltd. NCD (MD 15/04/2024) 6.67% HDFC Life Insurance Co Ltd Call(29/07/25) MD(29/07/30)	5.43 4.01 3.07 2.71 2.20 1.42 1.37 1.03 0.70 0.53 0.51 0.31 0.31 2.05 2.04 1.71 1.58 1.21 1.54 1.54 1.38 1.21 1.19 1.07 1.00 0.99 0.85
	6.99% GOI 2051 (MD 15/12/2051) 7.26% GOI 2032 (MD 22/08/2032) 7.54% GOI 2036 (MD 23/05/2036) 7.38% GOI 2027 (MD 20/06/2027) 7.69% GOI 2052 (MD 17/06/2043) 7.36% GOI 2052 (MD 17/06/2043) 7.36% GOI 2052 (MD 17/06/2043) 7.88% GOI 2030 (MD 19/03/2030) 0% STRIPS GOI 2040(MD 02/07/2029) 0% STRIPS GOI 2040(MD 02/07/2020) 6.54% GOI 2032 (MD 17/01/2032) Corporate Debt 8.05% NTPC Ltd NCD (MD 05/05/2026)-Series GO 8.00% HDFC Ltd. NCD Aa-009 MD (27/07/2032) 7.85% LIC Housing Finance Ltd NCD (MD 18/08/2032) 8.51% NABARD NCD (MD 19/12/2033) Series Ltif 3C 5.75% Sundaram Finance Ltd. NCD (MD 07/05/2024) 6.90% Rural Electrification Corpn. Ltd. NCD (MD 29/09/2035) 7.79% Power Finance Corpn. Ltd. NCD (MD 12/07/2030) 8.029% BPCL Ltd NCD (MD 11/03/2024) 5.70% Kotak Mahindra Prime Ltd NCD (MD 19/07/2024) 5.70% Kotak Mahindra Prime Ltd. NCD (MD 19/07/2024) 8.29% Mtnl NCD (MD 28/11/2024) Series IV-D 2014 7.85% Grasim Industries Ltd. NCD MD 15/04/204) 6.67% HDFC Life Insurance Co Ltd Call(29/07/25) MD(29/07/30) 6.43% Gordej Industries Ltd. NCD MD (26/04/24) (Step Up)	5.43 4.01 3.07 2.71 2.20 1.42 1.37 1.03 0.70 0.53 0.51 0.31 0.19 23.52 4.21 1.58 1.54 1.38 1.21 1.07 1.00 0.99 0.85 0.78 0.60
	6.99% G0I 2051 (MD 15/12/2051) 7.26% G0I 2032 (MD 22/08/2032) 7.54% G0I 2036 (MD 23/05/2036) 7.36% G0I 2027 (MD 20/06/2027) 7.69% G0I 2052 (MD 17/06/2043) 7.36% G0I 2052 (MD 12/09/2052) 0% STRIPS G0I 2051 (MD 15/06/2043) 7.36% G0I 2052 (MD 12/09/2052) 0% STRIPS G0I 2040 (MD 02/07/2029) 0% STRIPS G0I 2040 (MD 02/07/2029) 0% STRIPS G0I 2040 (MD 02/07/2040) 6.54% G0I 2032 (MD 17/06/2033) 8.30% G0I 2040 (MD 02/07/2040) 6.54% G0I 2032 (MD 17/01/2032) Corporate Debt 8.05% NTPC Ltd NCD (MD 05/05/2026)-Series 60 8.00% HDFC Ltd. NCD Aa-009 MD (27/07/2032) 7.85% LIC Housing Finance Ltd NCD (MD 18/08/2032) 8.51% NABARD NCD (MD 19/12/2033) Series Ltf 3C 5.75% Sundaram Finance Ltd. NCD (MD 07/05/2024) 6.90% Rural Electrification Corpn.Ltd. NCD (MD 22/07/2030) 8.02% BPCL Ltd NCD (MD 11/03/2024) 7.79% Power Finance Corpn. Ltd. NCD (MD 19/07/2024) 8.29% Mtnl NCD (MD 28/11/2024) Series IV-0 2014 7.85% Grasim Industries Ltd. NCD (MD 15/04/2024) 6.67% HDFC Life Insurance Co Ltd Call(29/07/25) MD(29/07/30) 6.43% Godere Industries Ltd. NCD MD (26/04/24) (S	5.43 4.01 3.07 2.71 2.20 1.42 1.37 1.03 0.70 0.53 0.51 0.31 0.31 0.31 23.52 4.21 1.58 1.54 1.38 1.21 1.19 0.099 0.85 0.78
	6.99% GOI 2051 (MD 15/12/2051) 7.26% GOI 2032 (MD 22/08/2032) 7.54% GOI 2032 (MD 23/05/2036) 7.36% GOI 2027 (MD 20/06/2027) 7.69% GOI 2022 (MD 17/06/2043) 7.36% GOI 2052 (MD 12/09/2052) 0% STRIPS GOI 2051 (MD 15/06/2029) 7.88% GOI 2030 (MD 19/03/2030) 0% STRIPS GOI 2040(MD 02/07/2029) 0% STRIPS GOI 2040 (MD 02/07/2029) 0% STRIPS GOI 2040 (MD 02/07/2040) 6.54% GOI 2032 (MD 17/01/2032) Corporate Debt 8.05% NTPC Ltd NCD (MD 05/05/2026)-Series 60 8.09% HDFC Ltd. NCD Aa-009 MD (27/07/2032) 7.85% LIC Housing Finance Ltd NCD (MD 18/08/2032) 8.51% NABARD NCD (MD 19/12/2033) Series Ltif 3C 5.75% Sundaram Finance Ltd. NCD (MD 07/05/2024) 6.90% Rural Electrification Corpn.Ltd. NCD (MD 29/09/2035) 7.79% Power Finance Corpn. Ltd. NCD (MD 29/09/2035) 7.79% Power Finance Corpn. Ltd. NCD (MD 19/07/2024) 8.29% Mthl NCD (MD 28/11/2024) 8.70% Kotak Mahindra Prime Ltd NCD (MD 19/07/2024) 8.29% Mthl NCD (MD 28/	5.43 4.01 3.07 2.71 2.20 1.42 1.37 1.03 0.70 0.53 0.51 0.31 0.19 23.52 4.21 1.58 1.54 1.38 1.21 1.07 1.00 0.99 0.85 0.78 0.60

5.65% Bajaj Finance Limited NCD (MD 10/05/2024) 7.15% Bajaj Finance Limited NCD (MD 02/12/2031)

Equity

7.40% HDFC Ltd NCD (MD 28/02/2030)

Reliance Industries Limited

HDFC Bank Limited

0.19

0.14

0.02 49.78

4.86

4.10

ICICI Bank Limited Infosys Limited Housing Development Finance Corporation ITC Limited	3.83 2.80
Housing Development Finance Corporation ITC Limited	
	2.55
	2.07
Tata Consultancy Services Limited	1.81
Hindustan Unilever Limited	1.52
Kotak Mahindra Bank Limited Axis Bank Limited	1.43 1.37
State Bank Of India	1.37
Larsen And Toubro Limited	1.32
Bharti Airtel Limited	1.05
Bajaj Finance Limited	0.92
Ultratech Cement Limited	0.71
Maruti Suzuki India Limited	0.69
HCL Technologies Limited Asian Paints Limited	0.69
Tata Motors Limited	0.65
Sun Pharmaceuticals Industries Limited	0.63
Tech Mahindra Limited	0.61
Mahindra And Mahindra Limited	0.59
Tata Steel Limited	0.58
Titan Company Limited	0.56
SBI Life Insurance Company Limited	0.55
Cipla Limited FV 2 Eicher Motors Limited	0.47
Power Grid Corporation Of India Limited	0.45
IndusInd Bank Limited	0.44
Nestle India Limited	0.42
Avalon Technologies Limited	0.41
NTPC Limited	0.40
Tata Consumer Products Ltd	0.37
Bajaj Finserv Limited	0.34
Hindalco Industries Limited Navin Fluorine International Limited	0.33
Trent Ltd	0.29
Adani Ports And Special Economic Zone Limited	0.29
Dr Reddy Laboratories	0.29
Bharat Petroleum Corporation Limited	0.28
Ambuja Cements Limited	0.28
GAIL (India) Limited	0.28
Kirloskar Oil Engines Limited Tata Communications Limited	0.27
Nazara Technologies Ltd	0.26
Divis Laboratories Limited	0.24
UPL Limited	0.24
Bharat Electronics Limited	0.24
Cholamandalam Investment And Finance	0.23
Company Limited ACC Limited	0.23
Bajaj Auto Limited	0.23
Sula Vineyards Limited	0.22
Indian Oil Corporation Limited	0.21
Sona BLW Precision Forgings Limited	0.21
Clean Science Technologies Limited	0.21
Zee Entertainment Enterprises Limited	0.20
Apollo Hospitals Enterprise Limited	0.20
Westlife Foodworld Limited Uniparts India Limited	0.19
Oil And Natural Gas Corporation Limited	0.19
Dabur India Limited	0.19
Glaxosmithkline Pharmaceuticals Limited	0.18
Siemens Limited	0.18
SBI Cards And Payments Services Limited	0.16
Hindustan Aeronautics Ltd	0.16
Ashok Leyland Limited Fv 1	0.15
DLF Limited PVR Limited	0.14
Tata Power Company Limited	0.13
LTI Mindtree Limited	0.13
Bajaj Electricals Limited	0.11
Bharat Forge Limited FV 2	0.11
ICICI Lombard General Insurance Company Limited	0.11
MMI, Deposits, CBLO & Others	3.23
	1.00
Trep-01 Jun 2023 Cash & Cash Equivalent	1.89

Government Securities2.770% STRIPS 601 2061 (MD 22/08/2023)1.320% STRIPS 601 2061 (MD 22/02/2030)0.560% STRIPS 601 2051 (MD 15/06/2023)0.268.20% 601 0il Spl Bond 2023 (MD - 10/11/2023)0.200% STRIPS 601 2061 (MD 22/02/2025)0.01Corporate Debt5.985.987.00% India Infradebt Ltd NCD (MD 11/1/2023)1.327.79% Ltd Housing Finance Ltd NCD (MD 18/10/2024)0.895.32% LiC Housing Finance Ltd NCD (MD 18/10/2024)0.895.32% LiC Housing Finance Ltd NCD (MD 18/10/2024)0.985.32% LiC Housing Finance Ltd NCD (MD 18/10/2024)0.098.49% NIPC Ltd Bonus NCD (MD 16/05/2024)0.098.49% NIPC Ltd Bonus NCD Part Redemption MD(25/03/2025) (FV)Consultative Limited8.62HDFC Bank LimitedHDFC Bank Limited6.78HCL Bank Limited6.79ICL Bank Limited3.22Tata Consultancy Services Limited3.22Tata Consultancy Services Limited3.22Housing Development Finance Corporation3.13Axis Bank Limited2.24Hindustan Unliver Limited2.24Hardit SLuxiki India Limited1.35Tata Motors Limited1.35Tata Motors Limited1.35Tata State Limited1.35Tata State Limited1.35Sup Pharmaceuticals Industries Limited1.35Tata State Limited0.96Matriatel Limited0.96Matriatel Limited0.92<	Magnifier Fund		
0% STRIPS G0I 2061 (MD 22/02/2030)0.560% STRIPS G0I 2051 (MD 15/06/2023)0.268.20% G0I 0II SpI Bond 2023 (MD - 10/11/2023)0.200% STRIPS G0I 2051 (MD 22/02/2025)0.01Corporate Debt5.30% GI 2051 (MD 22/02/2025)0.112.70% India Infradebt Ltd NCD (MD 12/11/2025)2.185.47% Power Finance Corp. Ltd. NCD (10/09/2023)1.327.79% LC Housing Finance Ltd NCD (MD 30/01/2023)0.745.58% ILC Housing Finance Ltd NCD (MD 30/01/2023)0.184.96% LLC Housing Finance Ltd NCD (MD 14/09/2023)0.135.69% REC Limited NCD (MD 30/09/2023)0.184.96% LLC Housing Finance Ltd NCD (MD 14/09/2023)0.03225/03/2025) (FV)0.0325/03/2025) (FV)0.031ClC Bank Limited6.67ICICI Bank Limited6.78ICICI Bank Limited6.78ICICI Bank Limited2.24Housing Development Finance Corporation3.13Axis Bank Limited2.24Housing Levelopment Finance Corporation3.13Axis Bank Limited2.22State Bank Of India2.24Larsen And Toubro Limited2.22Bharti Airtel Limited1.33Sun Pharmaceuticals Industries Limited1.33Sun Pharmaceuticals Industries Limited1.36State Bank Of India2.24Larsen And Toubro Limited2.22Bati Attel Limited1.33Sun Pharmaceuticals Industries Limited0.96Martel Limited0.96Martel Limited	Government Securities	2.77	
0% STRIPS 60I 2051(MD 22/08/2024)0.410% STRIPS 60I 2051(MD 15/06/2023)0.268.20% 60I 0il Spl Bond 2023 (MD - 10/11/2023)0.200% STRIPS 60I 2061(MD 22/02/2025)0.01Corporate Debt5.47% Power Finance Corpn. Ltd. NCD (MD 12/11/2025)2.185.47% Power Finance Corpn. Ltd. NCD (MD 18/10/2024)5.32% LIC Housing Finance Ltd NCD (MD 18/10/2024)0.835.32% LIC Housing Finance Ltd NCD (MD 18/10/2024)0.745.69% REC Limited NCD (MD 10/06/2027)0.435.69% REC Limited NCD (MD 10/06/2027)0.032.5% LIC Housing Finance Ltd NCD (MD 14/09/2023)0.177.25% LIC Housing Finance Ltd NCD (MD 16/05/2024)0.098.43% NTPC Ltd Bonus NCD Part Redemption MD0.03(25/03/2025) (FV)0.03Cequity7.25% Limited3.22Tata Consultancy Services Limited3.27Housing Development Finance Corporation3.13Axis Bank Limited2.61Kotak Mahindra Bank Limited2.22Barti Airtel Limited1.81Marti Suzuki India Limited1.22State Bank Of India2.24Hindustan Unilever Limited1.35Tata Attel Limited1.35Tata Motors Limited1.36Sus Bank Inited1.62State Bank Of India2.22Bharti Airtel Limited1.33Tata Consultancy Services Limited1.35Tata Consultancy Services Limited1.36State Bank I Inited1.61Larsen And Toubro Limited <td>0% STRIPS GOI 2061 (MD 22/08/2023)</td> <td>1.32</td>	0% STRIPS GOI 2061 (MD 22/08/2023)	1.32	
0% STRIPS G0I 2051 (MD 15/06/2023)0.268.20% G0I 0il Spl Bond 2023 (MD - 10/11/2023)0.200% STRIPS G0I 2061 (MD 22/02/2025)0.01Corporate Debt5.987.00% India Infradebt Ltd NCD (MD 12/11/2025)2.185.47% Power Finance Corpn. Ltd. NCD (19/08/2023)1.327.79% LLf Housing Finance Ltd NCD (MD 18/10/2024)0.895.32% LLC Housing Finance Ltd NCD (MD 18/10/2024)0.935.35% LLC Housing Finance Ltd NCD (MD 18/10/2023)0.184.96% LLC Housing Finance Ltd NCD (MD 18/10/2023)0.177.25% Larsen & Toubro Ltd NCD (MD 06/05/2024)0.098.43% NTPC Ltd Bonus NCD Part Redemption MD(25/03/2025) (FV)0.03CEquity7.58Reliance Industries Limited6.67Inforsy Limited3.22Tata Consultancy Services Limited3.22Tata Consultancy Services Limited3.22Tata Consultancy Services Limited2.24Housing Development Finance Corporation3.13Axis Bank Limited2.24Hidustan Unilever Limited2.22Barti Airtel Limited1.35Tata Bart Minted1.25State Bank G1 India2.24Hidustan Unilever Limited1.33Sun Pharmaceuticals Industries Limited1.33Sun Pharmaceuticals Industries Limited1.35Tata Consult United0.96State Bank G1 India2.24Housing Deve Grid Corporation Of India Limited0.95Titan Company Limited0.92Tata Corporation Of India Limited <td>0% STRIPS GOI 2061 (MD 22/02/2030)</td> <td>0.56</td>	0% STRIPS GOI 2061 (MD 22/02/2030)	0.56	
8.20% 601 0il Spl Bond 2023 (MD - 10/11/2023) 0.20 0% STRIPS 601 2061 (MD 22/02/2025) 0.01 Corporate Debt 5.98 7.00% India Infradebt Ltd NCD (MD 12/11/2023) 1.32 7.79% LIC Housing Finance Ltd NCD (MD 10/02/203) 0.70 6.75% India Infradebt Ltd NCD (MD 110/02/2023) 0.70 6.75% India Infradebt Ltd NCD (MD 14/05/2027) 0.43 5.99% REC Limited NCD (MD 30/09/2023) 0.118 4.96% LIC Housing Finance Ltd NCD (MD 14/05/2027) 0.43 5.99% REC Limited NCD (MD 30/09/2023) 0.117 7.25% Larsen & Toubro Ltd NCD (MD 16/05/2024) 0.09 8.49% NTPC Ltd Borus NCD Part Redemption MD (25/03/2025) (FV) Equity Reliance Industries Limited 8.62 1DIC Bank Limited 1CIC Bank Limited 6.76 1CIC Bank Limited 3.22 Tata Consultancy Services Limited 3.22 Tata Consultancy Services Limited 2.27 State Bank U Initied 2.27 State Bank U Initied 2.27 State Bank Of India 2.24 Larsen And Toubro Limited 1.33 Sun Pharmaceuticals Industries Limited 1.35 Bajgi Finance Limited 1.33 Sun Pharmaceuticals Industries Limited 0.96 </td <td>0% STRIPS GOI 2061 (MD 22/08/2024)</td> <td>0.41</td>	0% STRIPS GOI 2061 (MD 22/08/2024)	0.41	
0% STRIPS GOI 2061 (MD 22/02/2025)0.01Corporate Debt5.987.0% India Infradebt Ltd NCD (MD 12/11/2025)2.185.47% Power Finance Corpn. Ltd. NCD (MD 18/10/2024)0.327.7% LIC Housing Finance Ltd NCD (MD 18/10/2024)0.706.75% India Infradebt Ltd NCD (MD 14/06/2027)0.435.89% REC Limited NCD (MD 30/09/2023)0.117.25% Larsen & Toubro Ltd NCD (MD 14/09/2023)0.177.25% Larsen & Toubro Ltd NCD (MD 14/09/2023)0.0325/03/2025) (IV)Equity87.09Reliance Industries Limited8.49% NIC Ltd Borus NCD Part Redemption MD0.0325/03/2025) (IV)Corporation1Cl Bank Limited6.67Infosys Limited4.75ITC Limited6.67Infosys Limited2.24Lind Sam Limited2.61Kotak Mahindra Bank Limited2.42Hindustan Unlever Limited2.24Larsen And Toubro Limited2.24Larsen And Toubro Limited1.33Sun Pharmaceuticals Industries Limited1.35Bajaj Finance Limited1.33Sun Pharmaceuticals Industries Limited1.26Tata Motors Limited1.33Sun Pharmaceuticals Industries Limited1.33Sun Pharmaceuticals Industries Limited1.33Sun Pharmaceuticals Industries Limited0.95Titat Corporation Of India Limited0.95Titat Ators Limited0.95Titat Ators Limited0.67Pitter Lomologies Limited0.63Indusind Bank Limited0	0% STRIPS GOI 2051(MD 15/06/2023)	0.26	
Corporate Debt5.987.00% India Infradebt Ltd NCD (MD 12/11/2025)2.185.47% Power Finance Corpn. Ltd. NCD (MD 18/10/2024)0.895.32% LIC Housing Finance Ltd NCD (MD 30/01/2023)0.176.75% India Infradebt Ltd NCD (MD 14/06/2027)0.435.69% REC Limited NCD (MD 30/09/2023)0.184.95% LIC Housing Finance Ltd NCD (MD 14/09/2023)0.177.25% Larsen & Toubro Ltd NCD (MD 06/05/2024)0.098.499% NTPC Ltd Bonus NCD Part Redemption MD0.03(25/03/2025) (FV)0.03Equity87.58Reliance Industries Limited6.67Infosys Limited6.73ICIC Bank Limited6.67Infosys Limited3.22Tata Consultancy Services Limited3.27Housing Development Finance Corporation3.13Axis Bank Limited2.24Larsen And Toubro Limited2.22Bharti Airtel Limited1.55Bajaj Finance Limited1.26Tata Motors Limited1.26Tata State Bank Of India2.24Larsen And Toubro Limited1.26Tata Stel Limited1.33Sun Pharmaceuticals Industries Limited1.09SBI Life Insurance Corporation Of India Limited0.95Titan Company Limited0.92NPC Limited0.92NPC Limited0.93Sun Pharmaceuticals Industries Limited0.66Power Grid Corporation Of India Limited0.63Indusind Bank Limited0.51Wirb Limited0.52	8.20% GOI Oil Spl Bond 2023 (MD - 10/11/2023)	0.20	
7.00% India Infradebt Ltd NCD (MD 12/11/2025)2.185.47% Power Finance Corpn. Ltd. NCD (19/08/2023)1.327.79% LIC Housing Finance Ltd NCD (MD 30/11/2023)0.706.75% India Infradebt Ltd NCD (MD 14/06/2027)0.435.69% REC Limited NCD (MD 30/09/2023)0.184.96% LIC Housing Finance Ltd NCD (MD 14/09/2023)0.177.25% Larsen & Toubro Ltd NCD (MD 06/05/2024)0.098.49% NTPC Ltd Bonus NCD Part Redemption MD0.25/03/2025) (FV)Caputa State St	0% STRIPS GOI 2061 (MD 22/02/2025)	0.01	
5.47% Power Finance Corpn. Ltd. NCD (19/08/2023)1.327.79% LC Housing Finance Ltd NCD (MD 18/10/2024)0.895.32% LIC Housing Finance Ltd NCD (MD 30/09/2023)0.134.96% LIC Housing Finance Ltd NCD (MD 14/09/2023)0.177.25% Larsen & Toubro Ltd NCD (MD 06/05/2024)0.098.49% NTPC Ltd Bonus NCD Part Redemption MD (25/03/2025) (FV)0.03Reliance Industries Limited8.758Reliance Industries Limited6.67Infosys Limited6.67Infosys Limited3.22Tata Consultancy Services Limited3.22Tata Consultancy Services Limited2.24Housing Development Finance Corporation3.13Axis Bank Limited2.24Hindustan Unilever Limited2.22Bharti Airtel Limited1.35Tata Motro Sulvinited1.35Tata Motro Sulvinited1.35Sulvin India Limited1.35Bajar Finance Limited1.35Sun Pharmaceuticals Industries Limited1.26Tata Motros Limited0.96Mahindra And Mahindra Limited0.95Tiata Motros Limited0.92NTPC Limited0.93Sil Life Insurance Company Limited0.93Orgen Scill Corporation Of India Limited0.96Mahindra And Mahindra Limited0.52Tata Motros Limited0.52Maruti Suzuki India Limited0.53Titat Corporation Of India Limited0.56Power Grid Corporation Of India Limited0.56Power Grid Corporation Of India Limited<	Corporate Debt	5.98	
7.79% LIC Housing Finance Ltd NCD (MD 18/10/2024)0.895.32% LIC Housing Finance Ltd NCD (MD 30/11/2023)0.706.75% India Infradebt Ltd NCD (MD 10/6/02/27)0.435.69% REC Limited NCD (MD 30/09/2023)0.184.96% LIC Housing Finance Ltd NCD (MD 16/05/2024)0.098.49% NTPC Ltd Bonus NCD Part Redemption MD0.03(25/03/2025) (FV)0.03Equity8.49% NTPC Ltd Bonus NCD Part Redemption MD(25/03/2025) (FV)0.03Inforsys Limited8.62HDFC Bank Limited1DFC Bank Limited6.67Infosys Limited3.27Tata Consultancy Services Limited3.27Housing Development Finance Corporation3.13Axis Bank Limited2.42Hindustan Unilever Limited2.27State Bank Of India2.22Bharti Airtel Limited1.81Maruti Suzuki India Limited1.35Tata Motors Limited1.25Bajaj Finance Limited1.26Tata Steel Limited1.09SBI Life Insurance Company Limited0.92NTPC Limited0.92NTPC Limited0.93Stata Bank Limited0.95Tiata Company Limited0.92NTPC Limited0.92NTPC Limited0.83Cipal Insurance Company Limited0.92NTPC Limited0.83Cipal Limited0.66Power Grid Corporation Of India Limited0.83Cipal Limited0.57Tech Mahindra Limited0.55<			
5.32% LIC Housing Finance Ltd NCD (MD 30/11/2023)0.706.75% India Infradebt Ltd NCD (MD 14/05/2027)0.435.69% REC Limited NCD (MD 30/09/2023)0.177.25% Larsen & Toubro Ltd NCD (MD 06/05/2024)0.098.49% NTPC Ltd Bonus NCD Part Redemption MD0.03(25/03/2025) (FV)0.03Infosys Limited8.626.78ICIC Bank Limited6.67Infosys Limited4.75ITC Limited3.32Tata Consultancy Services Limited3.27Housing Development Finance Corporation3.13Axis Bank Limited2.42Hindustan Unilever Limited2.27State Bank Of India2.24Larsen And Toubro Limited1.35Tata Antors Limited1.35Tata Motors Limited1.35Tata Motors Limited1.35Tata Motors Limited1.26Tata Antors Limited1.09SBI Life Insurance Company Limited0.96Mahindra And Mahindra Limited0.92NTPC Limited0.92Stiten Compony Limited0.92Stiten Compony Limited0.92Stiten Company Limited0.92Stiten Company Limited0.52Linder Company Limited0.52Tata Motors Limited0.52Tata Motors Limited0.52Tata Motors Limited0.92Stite Insurance Company Limited0.92Stite Insurance Company Limited0.52Hindac Industries Limited0.52Hinda Limited0.52 <td></td> <td></td>			
5.69% REC Limited NCD (MD 30/09/2023)0.184.96% LIC Housing Finance Ltd NCD (MD 04/05/2024)0.098.49% NTPC Ltd Bonus NCD Part Redemption MD (25/03/2025) (FV)0.0387.58Reliance Industries Limited8.82HDFC Bank Limited6.78ICICI Bank Limited6.78ICICI Bank Limited3.32Tata Consultancy Services Limited3.27Housing Development Finance Corporation3.13Axis Bank Limited2.42Hindustan Unilever Limited2.24Larsen And Toubro Limited2.22Bharti Airtel Limited1.81Maruti Suzuki India Limited1.85Bajaj Finance Limited1.35Tata Consultancy Company Limited1.26Tata State Bank Of India1.26Tata Structured1.26Maruti Suzuki India Limited1.26Tata Stee Limited1.33Sun Pharmaceuticals Industries Limited1.09SBI Liffe Insurance Company Limited0.92NTPC Limited0.92NTPC Limited0.92NTPC Limited0.92NTPC Limited0.92Nahindra And Mahindra Limited0.92NTPC Limited0.92NTPC Limited0.92Nahindra And Mahindra Limited0.92NTPC Limited0.92NTPC Limited0.63Outpany Limited0.52Bhart Electronics Limited0.52Power Grid Corporation Of India Limited0.52Dirat Hawy Electricals Limited0.52 <td></td> <td></td>			
4.96% LIC Housing Finance Ltd NCD (MD 14/09/2023)0.177.25% Larsen & Toubro Ltd NCD (MD 06/05/2024)0.098.49% NTPC Ltd Bonus NCD Part Redemption MD0.03(25/03/2025) (FV)0.03Reliance Industries Limited8.62HDPC Bank Limited1nfosys Limited6.67Infosys Limited4.75ICIC Bank Limited3.32Tata Consultancy Services Limited3.32Tata Consultancy Services Limited2.61Kotak Mahindra Bank Limited2.61Kotak Mahindra Bank Limited2.24Larsen And Toubro Limited2.22Bharti Airtel Limited1.81Maruti Suzuki India Limited1.55Baji Finance Limited1.35Tata Motors Limited1.26Tata Steel Limited1.09SBI Life Insurance Company Limited0.92NTPC Limited0.92Titan Company Limited0.92Titan Company Limited0.92Titan Company Limited0.93Bit Life Insurance Company Limited0.83Ultratech Cement Limited0.83Ultratech Cement Limited0.63Indusind Bank Limited0.55Hindaka Old Balt Limited0.52Limed Limited0.52Life Insurance Corporation of India Limited0.63Untratech Cement Limited0.63Untratech Cement Limited0.55Hindaka Dindra Limited0.55Hindaka Dindra Limited0.55Hindaka Dindra Limited0.55Hindaka Dinges			
7.25% Larsen & Toubro Ltd NCD (MD 06/05/2024)0.098.49% NTPC Ltd Bonus NCD Part Redemption MD (25/03/2025) (FV)0.03Equity87.58Reliance Industries Limited6.67Infosys Limited6.67Infosys Limited4.75ITC Limited3.32Tata Consultancy Services Limited3.27Housing Development Finance Corporation3.13Axis Bank Limited2.61Kotak Mahindra Bank Limited2.24Lindustan Unilever Limited2.24Larsen And Toubro Limited2.22Bharti Airtel Limited1.81Maruti Suzuki India Limited1.55Bajaj Finance Limited1.35Tata Steel Limited1.35Tata Steel Limited1.09SBI Life Insurance Company Limited0.96Mahridra And Mahindra Limited0.92Titan Company Limited0.92Titan Company Limited0.92Titan Company Limited0.83Cipla Limited FV 20.79Kirloskar Oli Engines Limited0.66Power Grid Corporation Of India Limited0.63Bharat Electronics Limited0.65Pindak Cill Engines Limited0.57Tech Mahindra Limited0.52Linduston Bank Limited0.52Char Pharmaceuticals Limited0.52Tata Steel Limited0.52Tata Steel Limited0.52Tata Mater Limited0.52Titan Company Limited0.52Divel Mater Limited0.52Divel Mater Lim			
Equity87.58Reliance Industries Limited8.82HDFC Bank Limited6.67Infosys Limited4.75Infosys Limited3.32Tata Consultancy Services Limited3.32Tata Consultancy Services Limited3.27Housing Development Finance Corporation3.13Axis Bank Limited2.61Kotah Mahindra Bank Limited2.42Hindustan Unilever Limited2.22Bharti Airtel Limited1.81Maruti Suzuki India Limited1.81Maruti Suzuki India Limited1.35Baja Finance Limited1.35Tata Motors Limited1.35Sun Pharmaceuticals Industries Limited1.09SBI Life Insurance Company Limited0.95Mahindra And Mahindra Limited0.95Titan Company Limited0.92NTPC Limited0.83Ultratech Cement Limited0.83Ultratech Cement Limited0.66Bharta And Mahindra Limited0.63Nathindara And Mahindra Limited0.63Nathindara And Mahindra Limited0.63IndusInd Bank Limited0.63IndusInd Bank Limited0.63IndusInd Bank Limited0.63IndusInd Bank Limited0.52Lipa Limited0.52Lipa Limited0.52Cipa Limited0.52Itan Compary Limited0.52Itan Compary Limited0.52Itan Compary Limited0.52Itan Compary Limited0.52Itan Lement Limited0.52			
Equity87.58Reliance Industries Limited6.82HDFC Bank Limited6.67Infosys Limited4.75ITC Limited3.32Tata Consultancy Services Limited3.27Housing Development Finance Corporation3.13Axis Bank Limited2.61Kotak Mahindra Bank Limited2.42Hindustan Unilever Limited2.24Larsen And Toubro Limited2.22Bharti Airtel Limited1.81Maruti Suzuki India Limited1.55Bajaj Finance Limited1.35Tata Motors Limited1.35Tata Ators Limited1.35Tata Motors Limited1.26Tata Steel Limited1.09SBI Life Insurance Company Limited0.95Titan Company Limited0.95Titan Corporation Of India Limited0.83Eicher Motors Limited0.83Eicher Motors Limited0.83Ultratech Cement Limited0.63Jupta Limited0.67Nestle India Limited0.67Nestle India Limited0.67Nestle India Limited0.66Ambuja Cements Limited0.52Bharat Electronics Limited0.52Bharat Electronics Limited0.52IndusInd Bank Limited0.52IndusInd Bank Limited0.52Bharat Electronics Limited0.52Bharat Electronics Limited0.52Bharat Electronics Limited0.52Bharat Heavy Electricals Limited0.52Coforge Limited0.52		0.03	
Reliance Industries Limited8.82HDFC Bank Limited6.78ICIC Dank Limited6.67Infosys Limited4.75ITC Limited3.32Tata Consultancy Services Limited3.27Housing Development Finance Corporation3.13Axis Bank Limited2.61Kotak Mahindra Bank Limited2.42Lindustan Unilever Limited2.27State Bank Of India2.24Larsen And Toubro Limited2.22Bharti Airtel Limited1.81Maruti Suzuki India Limited1.55Bajaj Finance Limited1.33Sun Pharmaceuticals Industries Limited1.26Tata Steel Limited1.09SBI Life Insurance Company Limited0.96Mahindra And Mahindra Limited0.95Titan Company Limited0.92NTPC Limited0.83Ultratech Cement Limited0.63Johary Electronics Limited0.67Nestle India Limited0.67Nestle India Limited0.66Ambuja Cements Limited0.67Nestle India Limited0.55Indas Industries Limited0.55Industries Limited0.52Bharat Electronics Limited0.52Industries Limited0.52Bharat Heavy Electricals Limited0.52Coforge Limited0.52Bharat Heavy Electricals Limited0.52Coforge Limited0.52Bharat Heavy Electricals Limited0.52Binart Heavy Electricals Limited0.52Coforge Limit			
HDFC Bank Limited6.78ICICI Bank Limited6.67Infosys Limited4.75ITTC Limited3.32Tata Consultancy Services Limited3.27Tata Consultancy Services Limited2.61Kotak Mahindra Bank Limited2.61Kotak Mahindra Bank Limited2.42Hindustan Unilever Limited2.22Bharti Airtel Limited1.81Maruti Suzuki India Limited1.55Bajaj Finance Limited1.33Sus Pharmaceuticals Industries Limited1.26Tata Motors Limited1.26Tata Motors Limited1.26Tata Motors Limited1.09SBI Life Insurance Company Limited0.95Mahindra And Mahindra Limited0.95Titan Company Limited0.92NTPC Limited0.83Cipla Limited FV 20.79Kirloskar Oli Engines Limited0.63Diarie Eleven Kords Limited0.67Nestel India Limited0.63Indusing Bartied0.72Honeywell Automation India Ltd0.68Bharat Electronics Limited0.57Hindako Ilinger Limited0.52Hindako Ilinger Limited0.52Bharat Heavy Electricals Limited0.52Hindalco Industries Limited0.52Bharat Heavy Electricals Limited0.52Hindalco Industries Limited0.52Bharat Electronics Limited0.52Bharat Heavy Electricals Limited0.52Bharat Heavy Electricals Limited0.52Gorge Limited0.52		1	
ICICI Bank Limited6.67Infosys Limited4.75ITC Limited3.32Tata Consultancy Services Limited3.27Housing Development Finance Corporation3.13Axis Bank Limited2.61Kotak Mahindra Bank Limited2.42Hindustan Unilever Limited2.27State Bank Of India2.24Larsen And Toubro Limited1.81Maruti Suzuki India Limited1.81Maruti Suzuki India Limited1.55Bajaj Finance Limited1.33Sun Pharmaceuticals Industries Limited1.09SBI Life Insurance Company Limited0.96Mahridra And Mahindra Limited0.95Titan Company Limited0.92Titan Company Limited0.92MPC Limited0.88Eicher Motors Limited0.83Ultratech Cement Limited0.83Ultratech Cement Limited0.66Power Grid Corporation Of India Limited0.68Power Grid Corporation India Limited0.66Amburga Cements Limited0.67Nestle India Limited0.65Hindakan Bank Limited0.57Nestle India Limited0.52Bharat Electronics Limited0.52Honeywell Automation India Ltd0.66Ambuja Cements Limited0.52Bharat Heavy Electricals Limited0.52Life Insurance Corporation Of India0.51Wipro Limited0.52Bharat Heavy Electricals Limited0.52Life Insurance Corporation Of India0.51Wi			
ITC Limited3.32Tata Consultancy Services Limited3.27Housing Development Finance Corporation3.13Axis Bank Limited2.61Kotak Mahindra Bank Limited2.42Hindustan Unilever Limited2.27State Bank Of India2.22Bharti Airtel Limited1.81Maruti Suzuki India Limited1.81Maruti Suzuki India Limited1.35Tata Motors Limited1.33Sun Pharmaceuticals Industries Limited1.26Tata Steel Limited1.09SBI Life Insurance Company Limited0.95Titan Company Limited0.95Titan Company Limited0.83Eicher Motors Limited0.83Eicher Motors Limited0.83Cipla Limited PV 20.79Kirtoskar Oil Engines Limited0.66Power Grid Corporation Of India Limited0.68Bharta Electronics Limited0.67Nestle India Limited0.67Nestle India Bank Limited0.57Tech Mahindra Limited0.63Induslnd Bank Limited0.52Bharat Electronics Limited0.52Bharat Heavy Electricals Limited0.52Bharat Heavy Electricals Limited0.52Life Insurance Corporation Of India0.51Wipro Limited0.52Bharat Heavy Electricals Limited0.52Bharat Heavy Electricals Limited0.52Bharat Electronics Limited0.52Bharat Heavy Electricals Limited0.52Bharat Heavy Electricals Limited0.54<			
Tata Consultancy Services Limited3.27Housing Development Finance Corporation3.13Axis Bank Limited2.61Kotak Mahindra Bank Limited2.42Hindustan Unilever Limited2.27State Bank Of India2.24Larsen And Toubro Limited2.22Bharti Airtel Limited1.81Maruti Suzuki India Limited1.55Bajaj Finance Limited1.31Asian Paints Limited1.33Sun Pharmaceuticals Industries Limited1.09SBI Life Insurance Company Limited0.96Mahindra And Mahindra Limited0.95Titan Company Limited0.95Titan Company Limited0.83Ultratech Cement Limited0.83Ultratech Cement Limited0.72Honeywell Automation India Limited0.66Power Grid Corporation Of India Limited0.63IndusInd Bank Limited0.672Honeywell Automation India Limited0.63IndusInd Bank Limited0.57Tech Mahindra Limited0.63IndusInd Bank Limited0.52HindusInd Bank Limited0.52Life Insurance Corporation Of India Limited0.52Life Insurance Corporation Of India0.51Wirloskar Oil Engines Limited0.52Life Insurance Corporation Of India0.51Mirlos Du Limited0.52Life Ins			
Housing Development Finance Corporation3.13Axis Bank Limited2.61Kotak Mahindra Bank Limited2.42Hindustan Unilever Limited2.27State Bank Of India2.22Bharti Airtel Limited1.81Maruti Suzuki India Limited1.55Bajaj Finance Limited1.31Maruti Suzuki India Limited1.35Tata Motors Limited1.33Sun Pharmaceuticals Industries Limited1.09SBI Life Insurance Company Limited0.96Mahindra And Mahindra Limited0.95Titan Company Limited0.92NTPC Limited0.83Ultratech Cement Limited0.83Ultratech Cement Limited0.72Honeywell Automation India Limited0.63Power Grid Corporation Of India Limited0.63IndusInd Bank Limited0.67Nestle India Limited0.66Ambuja Cements Limited0.67Nestle India Limited0.57Tech Mahindra Limited0.52Life Insurance Corporation Of India Limited0.52Hinduslnited0.57Tech Mahindra Limited0.57Tech Mahindra Limited0.52Limited0.52Limited0.52Life Insurance Corporation Of India0.51Wipro Limited0.52Life Insurance Corporation Of India0.51Wipro Limited0.52Can Fin Hornes Ltd0.52Life Insurance Corporation Of India0.51Wipro Limited0.44Shoppers			
Axis Bank Limited2.61Kotak Mahindra Bank Limited2.42Hindustan Unilever Limited2.27State Bank Of India2.24Larsen And Toubro Limited1.81Maruti Suzuki India Limited1.81Maruti Suzuki India Limited1.35Bajaj Finance Limited1.33Sun Pharmaceuticals Industries Limited1.77HCL Technologies Limited1.09SBI Life Insurance Company Limited0.96Mahindra And Mahindra Limited0.95Titan Company Limited0.83Uitratech Cement Limited0.83Uitratech Cement Limited0.83Uitratech Cement Limited0.83Uitratech Cement Limited0.68Power Grid Corporation Of India Limited0.68Bharta Electronics Limited0.63IndusInd Bank Limited0.65Ambuja Cements Limited0.63IndusInd Bank Limited0.57Tech Mahindra Limited0.52Life Insurance Corporation Of India0.51Wipro Limited0.52Limited FV 20.79Kirloskar Oil Engines Limited0.52Limited0.52Life Insurance Corporation Of India0.51Wipro Limited0.52Life Insurance Corporation Of India0			
Hindustan Unilever Limited2.27State Bank Of India2.24Larsen And Toubro Limited2.22Bharti Airtel Limited1.81Maruti Suzuki India Limited1.55Bajaj Finance Limited1.35Tata Motors Limited1.35Tata Motors Limited1.33Sun Pharmaceuticals Industries Limited1.26Tata Steel Limited1.17HCL Technologies Limited0.96Mahindra And Mahindra Limited0.92NTPC Limited0.89Eicher Motors Limited0.88Power Grid Corporation Of India Limited0.83Ultratech Cement Limited0.66Power Grid Corporation Of India Limited0.66Power Grid Corporation Of India Limited0.67Nestle India Limited0.67Nestle India Limited0.651IndusInd Bank Limited0.652IndusInd Bank Limited0.552Hindustries Limited0.552Hindustries Limited0.552Hindustries Limited0.522Can Fin Homes Ltd0.522Life Insurance Corporation Of India0.511Wipro Limited0.522Can Fin Homes Ltd0.522Life Insurance Corporation Of India0.511Wipro Limited0.547Tech Mahindra Limited0.522Life Insurance Corporation Of India0.511Wipro Limited0.540Otorge Limited0.547Tech Mahindra Limited0.520Blue Dart Express Ltd0.500Blue Dart E			
State Bank Of India2.24Larsen And Toubro Limited2.22Bharti Airtel Limited1.81Maruti Suzuki India Limited1.55Bajaj Finance Limited1.33Sun Pharta Limited1.33Sun Pharmaceuticals Industries Limited1.26Tata Motors Limited1.17HCL Technologies Limited0.96Mahindra And Mahindra Limited0.95SIB Life Insurance Company Limited0.92NTPC Limited0.92NTPC Limited0.88Eicher Motors Limited0.88Eicher Motors Limited0.83Ultratech Cement Limited0.83Ultratech Cement Limited0.66Ambuja Cernots Limited0.67Nestle India Limited0.66Ambuja Cements Limited0.67Nestle India Limited0.65Bharat Electronics Limited0.55Hindalco Industries Limited0.55Hindalco Industries Limited0.52Can Fin Homes Ltd0.52Life Insurance Corporation Of India0.51Wipro Limited0.52Can Fin Homes Ltd0.52Life Insurance Corporation Of India0.51Wipro Limited0.43Otorge Limited0.44Uhiparts India Limited0.44Origou Limited0.44Otorge Limited0.44Uniparts India Limited0.44Uniparts India Limited0.44Uniparts India Limited0.44Uniparts India Limited0.44Uniparts India Li	Kotak Mahindra Bank Limited	2.42	
Larsen And Toubro Limited2.22Bharti Airtel Limited1.81Maruti Suzuki India Limited1.55Bajaj Finance Limited1.41Asian Paints Limited1.33Tata Motors Limited1.33Sun Pharmaceuticals Industries Limited1.26Tata Steel Limited1.09SBI Life Insurance Company Limited0.96Mahindra And Mahindra Limited0.95Titan Company Limited0.92Titan Company Limited0.93Titan Company Limited0.88Eicher Motors Limited0.83Ultratech Cement Limited0.83Ultratech Cement Limited0.83Ultratech Cement Limited0.66Ambuja Cements Limited0.672Honeywell Automation India Ltd0.663IndusInd Bank Limited0.577Tech Mahindra Limited0.552Hindalco Industries Limited0.542Shoppers Stop Limited0.522Bharat Electronics Limited0.522Life Insurance Corporation Of India0.512Vigro Limited0.522Can Fin Homes Ltd0.522Life Insurance Corporation Of India0.511Wipro Limited0.542Orge Limited0.432Orge Limited0.446Uniparts India Lim			
Bharti Airtel Limited1.81Maruti Suzuki India Limited1.55Bajaj Finance Limited1.41Asian Paints Limited1.35Tata Motors Limited1.33Tata Steel Limited1.26Tata Steel Limited1.09SBI Life Insurance Company Limited0.96Mahindra And Mahindra Limited0.95Titan Company Limited0.92NTPC Limited0.88Power Grid Corporation Of India Limited0.83Ultratech Cement Limited0.72Honeywell Automation India Ltd0.66Power Grid Corporation Of India Limited0.63Ipal Limited FV 20.79Kirloskar Oil Engines Limited0.63IndusInd Bank Limited0.63IndusInd Bank Limited0.57Tech Mahindra Limited0.55Hindalco Industries Limited0.52Can Fin Hornes Ltd0.52Life Insurance Corporation Of India0.51Wipro Limited0.52Life Insurance Corporation Of India0.51Wipro Limited0.52Can Fin Hornes Ltd0.52Life Insurance Corporation Of India0.51Wipro Limited0.44Ocforge Limited0.47Bajaj Finserv Limited0.44Uniparts India Limited0.446Uniparts India Limited0.446Uniparts India Limited0.446Uniparts India Limited0.446Uniparts India Limited0.446Uniparts India Limited0.446Uniparts India Limite			
Bajaj Finance Limited1.41Asian Paints Limited1.35Tata Motors Limited1.33Sun Pharmaceuticals Industries Limited1.26Tata Steel Limited1.09SBI Life Insurance Company Limited0.96Mahindra And Mahindra Limited0.95Titan Company Limited0.92NTPC Limited0.89Eicher Motors Limited0.89Eicher Motors Limited0.83Ultratech Cement Limited0.83Ultratech Cement Limited0.63Bharat Electronics United0.66Ambuja Cements Limited0.67Tech Mahindra Limited0.63IndusInd Bank Limited0.65Ambuja Cements Limited0.63IndusInd Bank Limited0.52Shoppers Stop Limited0.52Life Insurance Corporation Of India0.51Wipro Limited0.44Otagi Jinserv Limited0.47Bajaj Finserv Limited0.47Bajaj Finserv Limited0.44Marchan Chemicals Limited0.44Mipro Limited0.43Ovigu Limited0.43Ovigu Limited0.43Ovigu Limited0.43Ovigu Limited0.43Ovigu Limited0.43Ovigu Limited0.43 <tr< td=""><td></td><td></td></tr<>			
Asian Paints Limited1.35Tata Motors Limited1.33Sun Pharmaceuticals Industries Limited1.26Tata Steel Limited1.07HCL Technologies Limited0.96SBI Life Insurance Company Limited0.95Titan Company Limited0.95Titan Company Limited0.92NTPC Limited0.89Eicher Motors Limited0.83Ultratech Cement Limited0.83Cipla Limited FV 20.79Kirloskar Oll Engines Limited0.68Bharat Electronics Limited0.66Ambuja Cements Limited0.66Ambuja Cements Limited0.67Nestle India Limited0.65IndusInd Bank Limited0.57Tech Mahindra Limited0.52Bharat Electronics Limited0.52IndusInd Bank Limited0.52Shoppers Stop Limited0.52Bharat Heavy Electricals Limited0.52Can Fin Homes Ltd0.52Blue Dart Express Ltd0.50Blue Dart Express Ltd0.50Blue Dart Express Limited0.44Uniparts India Limited0.44MHPC Limited0.44Oxforge Limited0.44Divipi Tristed0.44Divipi Torited0.44	Maruti Suzuki India Limited		
Tata Motors Limited1.33Sun Pharmaceuticals Industries Limited1.26Tata Steel Limited1.17HCL Technologies Limited0.96Mahindra And Mahindra Limited0.95Titan Company Limited0.92NTPC Limited0.89Eicher Motors Limited0.83Ower Grid Corporation Of India Limited0.83Ultratech Cement Limited0.83Ultratech Cement Limited0.66Power Grid Corporation Of India Ltd0.67Kirloskar Oil Engines Limited0.63IndusInd Bank Limited0.63IndusInd Bank Limited0.63IndusInd Bank Limited0.55Shapers Stop Limited0.52Bharat Heavy Electricals Limited0.52Can Fin Homes Ltd0.52Life Insurance Corporation Of India0.51Wipro Limited0.50Blue Dart Express Ltd0.50Bluro Limited0.44Other Limited0.44Other Limited0.44Other Limited0.43Other Limited0.43Other Limited0.43Other Limited0.43Other Limited0.44Dingraphing Limited0.44Other Limited0.43Other Limited0.43Other Limited0.43Divigi Torqtransfer Systems Limited0.43Ovigi Torqtransfer Systems Limited0.43			
Sun Pharmaceuticals Industries Limited1.26Tata Steel Limited1.17HCL Technologies Limited1.09SBI Life Insurance Company Limited0.96Mahindra And Mahindra Limited0.95Titan Company Limited0.92NTPC Limited0.89Eicher Motors Limited0.88Power Grid Corporation Of India Limited0.83Ultratech Cement Limited0.83Ultratech Cement Limited0.66Power Grid Corporation India Ltd0.68Bharat Electronics Limited0.67Nestle India Limited0.66Ambuja Cements Limited0.63IndusInd Bank Limited0.57Tech Mahindra Limited0.55Hindalco Industries Limited0.55Hindalco Industries Limited0.52Bharat Electronics Limited0.52Can Fin Homes Ltd0.52Life Insurance Corporation Of India0.51Wipro Limited0.50Blue Dart Express Ltd0.50Blue Dart Express Ltd0.50Coforge Limited0.44Uniparts India Limited0.44Uniparts India Limited0.44Mircola Limited0.44Mircola Limited0.43Oviparts India Limited0.43Divigi Torqtransfer Systems Limited0.43Divigi Torqtransfer Systems Limited0.43			
HCL Technologies Limited1.09SBI Life Insurance Company Limited0.96Mahindra And Mahindra Limited0.95Titan Company Limited0.89NTPC Limited0.89Eicher Motors Limited0.83Ultratech Cement Limited0.83Cipla Limited FV 20.79Kirloskar Oll Engines Limited0.66Power Grid Corporation Of India Limited0.72Honeywell Automation India Ltd0.68Bharat Electronics Limited0.67Nestle India Limited0.63IndusInd Bank Limited0.57Tech Mahindra Limited0.55Hindalco Industries Limited0.52Shoppers Stop Limited0.52Can Fin Hornes Ltd0.52Life Insurance Corporation Of India0.51Wipro Limited0.50Blue Dart Express Ltd0.50Coforge Limited0.47Archean Chemicals Limited0.47Bajaj Finserv Limited0.44Uniparts India Limited0.44Mirola Limited0.43Teta Communications Limited0.44Marchan Chemicals Limited0.44Mirola Limited0.44Marchan Chemicals Limited0.43PVR Limited0.43Divigi Torqtransfer Systems Limited0.43Divigi Torqtransfer Systems Limited0.43			
SBI Life Insurance Company Limited0.96Mahindra And Mahindra Limited0.95Titan Company Limited0.89Eicher Motors Limited0.88Eicher Motors Limited0.83Ultratech Cement Limited0.83Ultratech Cement Limited0.83Cipla Limited FV 20.79Kirloskar Oil Engines Limited0.68Bharat Electronics Limited0.63Indusind Bank Limited0.66Ambuja Cements Limited0.63Indusind Bank Limited0.57Tech Mahindra Limited0.55Hindalco Industries Limited0.52Can Fin Homes Ltd0.52Life Insurance Corporation Of India0.51Wipro Limited0.52Life Insurance Corporation Of India0.51Wipro Limited0.44Oxforge Limited0.44Oxforge Limited0.44Match Chemicals Limited0.44Oxforge Limited0.44Oxforge Limited0.44Oxforge Limited0.44Oxforge Limited0.44Oxforge Limited0.44Oxforge Limited0.44Oxforge Limited0.44Mipaj Finserv Limited0.44Oxforge Limited0.43Ovigi Torqtransfer Systems Limited0.43Divgi Torqtransfer Systems Limited0.43Divgi Torqtransfer Systems Limited0.43			
Mahindra And Mahindra Limited0.95Titan Company Limited0.92NTPC Limited0.83Eicher Motors Limited0.83Power Grid Corporation Of India Limited0.83Ultratech Cement Limited0.83Cipla Limited FV 20.79Kirloskar Oll Engines Limited0.66Bharat Electronics Limited0.67Nestle India Limited0.66Ambuja Cernents Limited0.67Nestle India Limited0.63IndusInd Bank Limited0.57Tech Mahindra Limited0.55Hindalco Industries Limited0.52Bharat Heavy Electricals Limited0.52Can Fin Homes Ltd0.52Can Fin Homes Ltd0.52Can Fin Homes Ltd0.50Blue Dart Express Ltd0.50Coforge Limited0.48Tata Communications Limited0.47Archean Chemicals Limited0.46Uniparts India Limited0.46Adai Ports And Special Economic Zone Limited0.43Over Limited0.43Divgi Torqtransfer Systems Limited0.43Divgi Torqtransfer Systems Limited0.43	· · · · · · · · · · · · · · · · · · ·		
Titan Company Limited0.92NTPC Limited0.89Eicher Motors Limited0.86Power Grid Corporation Of India Limited0.83Ultratech Cernent Limited0.83Cipla Limited FV 20.79Kirloskar Oll Engines Limited0.72Honeywell Automation India Ltd0.68Bharat Electronics Limited0.67Nestle India Limited0.66Ambuja Cernents Limited0.63IndusInd Bank Limited0.57Tech Mahindra Limited0.57Tech Mahindra Limited0.52Bharat Heavy Electricals Limited0.52Can Fin Homes Ltd0.52Life Insurance Corporation Of India0.51Wipro Limited0.44Tata Communications Limited0.47Archean Chemicals Limited0.44Uniparts India Limited0.44Oxforge Limited0.44Outparts India Limited0.44Dingart Strope Limited0.44Outparts India Limited0.44Uniparts India Limited0.44Outparts India Limited0.44Uniparts India Limited0.43Outparts India Limited0.43Divigi Torqtransfer Systems Limited0.43Divigi Torqtransfer Systems Limited0.43	. ,		
Eicher Motors Limited0.86Power Grid Corporation Of India Limited0.83Ultratech Cement Limited0.83Cipla Limited FV 20.79Kirloskar Oil Engines Limited0.72Honeywell Automation India Ltd0.68Bharat Electronics Limited0.67Nestle India Limited0.63IndusInd Bank Limited0.57Tech Mahindra Limited0.55Hindalco Industries Limited0.55Hindalco Industries Limited0.52Bharat Electronics Limited0.52Can Fin Homes Ltd0.52Bharat Heavy Electricals Limited0.52Life Insurance Corporation Of India0.51Wipro Limited0.50Blue Dart Express Ltd0.50Coforge Limited0.44Uniparts India Limited0.47Archean Chemicals Limited0.44Uniparts India Limited0.44Uniparts India Limited0.44Divigi Torqtransfer Systems Limited0.43Divigi Torqtransfer Systems Limited0.43			
Power Grid Corporation Of India Limited0.83Ultratech Cement Limited0.83Cipla Limited FV 20.79Kirloskar Oil Engines Limited0.72Honeywell Automation India Ltd0.68Bharat Electronics Limited0.67Nestle India Limited0.63IndusInd Bank Limited0.57Tech Mahindra Limited0.55Hindalco Industries Limited0.52Bharat Electronics Limited0.52Shoppers Stop Limited0.52Bharat Heavy Electricals Limited0.52Life Insurance Corporation Of India0.51Wipro Limited0.50Blue Dart Express Ltd0.50Coforge Limited0.47Archean Chemicals Limited0.47Archean Chemicals Limited0.446Uniparts India Limited0.446Mani Ports And Special Economic Zone Limited0.43Okani Ports And Special Economic Zone Limited0.43Okani Ports And Special Economic Zone Limited0.43Divgi Torqtransfer Systems Limited0.432Divgi Torqtransfer Systems Limited0.432			
Ultratech Cement Limited0.83Cipla Limited FV 20.79Kirloskar Oil Engines Limited0.72Honeywell Automation India Ltd0.68Bharat Electronics Limited0.67Nestle India Limited0.63IndusInd Bank Limited0.53IndusInd Bank Limited0.57Tech Mahindra Limited0.55Hindalco Industries Limited0.52Bharat Heavy Electricals Limited0.52Can Fin Homes Ltd0.52Life Insurance Corporation Of India0.51Wipro Limited0.50Blue Dart Express Ltd0.50Coffreg Limited0.47Archean Chemicals Limited0.47Bajaj Finserv Limited0.446Uniparts India Limited0.446Uniparts India Limited0.446Uniparts India Limited0.431Oxforge Limited0.433PVR Limited0.433PVR Limited0.433Divgi Torqtransfer Systems Limited0.432			
Cipla Limited FV 20.79Kirloskar Oil Engines Limited0.72Honeywell Automation India Ltd0.68Bharat Electronics Limited0.67Nestle India Limited0.66Ambuja Cements Limited0.63IndusInd Bank Limited0.57Tech Mahindra Limited0.55Hindalco Industries Limited0.52Bharat Heavy Electricals Limited0.52Can Fin Homes Ltd0.52Can Fin Homes Ltd0.52Blue Dart Express Ltd0.50Coforge Limited0.48Tata Communications Limited0.47Archean Chemicals Limited0.46Uniparts India Limited0.46Main Ports And Special Economic Zone Limited0.43Clean Science Technologies Limited0.43Divgi Torqtransfer Systems Limited0.43Divgi Torqtransfer Systems Limited0.432			
Honeywell Automation India Ltd0.68Bharat Electronics Limited0.67Nestle India Limited0.66Ambuja Cements Limited0.63IndusInd Bank Limited0.57Tech Mahindra Limited0.57Hindalco Industries Limited0.54Shoppers Stop Limited0.52Bharat Heavy Electricals Limited0.52Can Fin Homes Ltd0.52Life Insurance Corporation Of India0.51Wipro Limited0.50Blue Dart Express Ltd0.50Blue Dart Express Ltd0.50Bluart Finsted0.47Archean Chemicals Limited0.47Archean Chemicals Limited0.46Uniparts India Limited0.46Adc Limited0.43Clean Science Technologies Limited0.43PVR Limited0.43Divgi Torqtransfer Systems Limited0.43		0.79	
Bharat Electronics Limited0.67Nestle India Limited0.66Ambuja Cements Limited0.63IndusInd Bank Limited0.57Tech Mahindra Limited0.55Hindalco Industries Limited0.54Shoppers Stop Limited0.52Bharat Heavy Electricals Limited0.52Life Insurance Corporation Of India0.51Wipro Limited0.50Blue Dart Express Ltd0.50Coforge Limited0.48Tata Communications Limited0.47Archean Chemicals Limited0.446Uniparts India Limited0.446Uniparts India Limited0.446Uniparts India Limited0.443Clean Science Technologies Limited0.433PVR Limited0.433Divgi Torqtransfer Systems Limited0.432	· · · · · · · · · · · · · · · · · · ·		
Nestle India Limited0.66Ambuja Cements Limited0.63IndusInd Bank Limited0.57Tech Mahindra Limited0.55Hindalco Industries Limited0.54Shoppers Stop Limited0.52Bharat Heavy Electricals Limited0.52Life Insurance Corporation Of India0.51Wipro Limited0.50Blue Dart Express Ltd0.50Coforge Limited0.47Archean Chemicals Limited0.47Archean Chemicals Limited0.446Uniparts India Limited0.446Mipro Limited0.446Qani Ports And Special Economic Zone Limited0.43Clean Science Technologies Limited0.432Divgi Torqtransfer Systems Limited0.432	,		
Ambuja Cernents Limited0.63IndusInd Bank Limited0.57Tech Mahindra Limited0.55Hindalco Industries Limited0.54Shoppers Stop Limited0.52Bharat Heavy Electricals Limited0.52Can Fin Homes Ltd0.52Life Insurance Corporation Of India0.51Wipro Limited0.50Blue Dart Express Ltd0.50Coforge Limited0.47Archean Chemicals Limited0.47Bajaj Finserv Limited0.46Uniparts India Limited0.446Adani Ports And Special Economic Zone Limited0.43Clean Science Technologies Limited0.43PVR Limited0.433Divgi Torqtransfer Systems Limited0.432			
Tech Mahindra Limited0.55Hindalco Industries Limited0.54Shoppers Stop Limited0.52Bharat Heavy Electricals Limited0.52Can Fin Homes Ltd0.52Life Insurance Corporation Of India0.51Wipro Limited0.50Blue Dart Express Ltd0.50Coforge Limited0.48Tata Communications Limited0.47Bajaj Finserv Limited0.46Uniparts India Limited0.46Adani Ports And Special Economic Zone Limited0.43Clean Science Technologies Limited0.43Divgi Torqtransfer Systems Limited0.43		0.63	
Hindalco Industries Limited0.54Shoppers Stop Limited0.52Bharat Heavy Electricals Limited0.52Can Fin Homes Ltd0.52Life Insurance Corporation Of India0.51Wipro Limited0.50Blue Dart Express Ltd0.50Coforge Limited0.48Tata Communications Limited0.47Bajaj Finserv Limited0.46Uniparts India Limited0.46AccL Limited0.44NHPC Limited0.43Clean Science Technologies Limited0.43PVR Limited0.43Divgi Torqtransfer Systems Limited0.42			
Shoppers Stop Limited0.52Bharat Heavy Electricals Limited0.52Can Fin Homes Ltd0.52Life Insurance Corporation Of India0.51Wipro Limited0.50Blue Dart Express Ltd0.50Coforge Limited0.48Tata Communications Limited0.47Archean Chemicals Limited0.47Bajaj Finserv Limited0.46Uniparts India Limited0.46Adcu Inot And Special Economic Zone Limited0.43NHPC Limited0.43Clean Science Technologies Limited0.43Divgi Torqtransfer Systems Limited0.42			
Bharat Heavy Electricals Limited 0.52 Can Fin Homes Ltd 0.52 Life Insurance Corporation Of India 0.51 Wipro Limited 0.50 Blue Dart Express Ltd 0.50 Coforge Limited 0.48 Tata Communications Limited 0.47 Archean Chemicals Limited 0.47 Bajaj Finserv Limited 0.46 Uniparts India Limited 0.46 Adani Ports And Special Economic Zone Limited 0.43 NHPC Limited 0.43 Quean Science Technologies Limited 0.43 Divgi Torqtransfer Systems Limited 0.43			
Life Insurance Corporation Of India0.51Wipro Limited0.50Blue Dart Express Ltd0.50Coforge Limited0.48Tata Communications Limited0.47Archean Chemicals Limited0.47Bajaj Finserv Limited0.46Uniparts India Limited0.46Adani Ports And Special Economic Zone Limited0.44NHPC Limited0.43Clean Science Technologies Limited0.43Divgi Torqtransfer Systems Limited0.42	Bharat Heavy Electricals Limited		
Wipro Limited0.50Blue Dart Express Ltd0.50Coforge Limited0.48Tata Communications Limited0.47Archean Chemicals Limited0.46Bajaj Finserv Limited0.46Uniparts India Limited0.46Adani Ports And Special Economic Zone Limited0.43ACC Limited0.43NHPC Limited0.43Clean Science Technologies Limited0.43Divgi Torqtransfer Systems Limited0.42			
Blue Dart Express Ltd 0.50 Coforge Limited 0.48 Tata Communications Limited 0.47 Archean Chemicals Limited 0.47 Bajaj Finserv Limited 0.46 Uniparts India Limited 0.46 Adani Ports And Special Economic Zone Limited 0.45 ACC Limited 0.43 NHPC Limited 0.43 Divgi Torqtransfer Systems Limited 0.43			
Coforge Limited0.48Tata Communications Limited0.47Archean Chemicals Limited0.47Bajaj Finserv Limited0.46Uniparts India Limited0.46Adani Ports And Special Economic Zone Limited0.45ACC Limited0.43NHPC Limited0.43Clean Science Technologies Limited0.43Divgi Torqtransfer Systems Limited0.42			
Archean Chemicals Limited 0.47 Bajaj Finserv Limited 0.46 Uniparts India Limited 0.46 Adani Ports And Special Economic Zone Limited 0.45 ACC Limited 0.43 NHPC Limited 0.43 Clean Science Technologies Limited 0.43 PVR Limited 0.43 Divgi Torqtransfer Systems Limited 0.42	•		
Bajaj Finserv Limited0.46Uniparts India Limited0.46Adani Ports And Special Economic Zone Limited0.45ACC Limited0.44NHPC Limited0.43Clean Science Technologies Limited0.43PVR Limited0.43Divgi Torqtransfer Systems Limited0.42			
Uniparts India Limited0.46Adani Ports And Special Economic Zone Limited0.45ACC Limited0.44NHPC Limited0.43Clean Science Technologies Limited0.43PVR Limited0.43Divgi Torqtransfer Systems Limited0.42			
Adani Ports And Special Economic Zone Limited 0.45 ACC Limited 0.44 NHPC Limited 0.43 Clean Science Technologies Limited 0.43 PVR Limited 0.43 Divgi Torqtransfer Systems Limited 0.42			
NHPC Limited 0.43 Clean Science Technologies Limited 0.43 PVR Limited 0.43 Divgi Torqtransfer Systems Limited 0.42	Adani Ports And Special Economic Zone Limited		
Clean Science Technologies Limited 0.43 PVR Limited 0.43 Divgi Torqtransfer Systems Limited 0.42			
PVR Limited 0.43 Divgi Torqtransfer Systems Limited 0.42			
Divgi Torqtransfer Systems Limited 0.42			
Avalon Technologies Limited 0.42	Divgi Torqtransfer Systems Limited	0.42	
	Avalon Technologies Limited	0.42	

Figures in percentage (%)

Cash & Cash Equivalent Maximiser Fund	0.43
Aditya Birla Sun Life Banking ETF	1.29
Trep-01 Jun 2023	1.96
MMI, Deposits, CBLO & Others	3.68
Crompton Greaves Consumer Electricals Limited	0.16
Zee Entertainment Enterprises Limited	0.20
Bajaj Electricals Limited	0.22
Indian Hotels Co. Limited	0.25
Ashok Leyland Limited Fv 1	0.25
Siemens Limited	0.28
Cholamandalam Investment And Finance Company Ltd	0.30
Indian Oil Corporation Limited	0.30
HDFC Standard Life Insurance Company Limited	0.31
Apollo Hospitals Enterprise Limited	0.31
Dabur India Limited	0.31
DLF Limited	0.33
Oil And Natural Gas Corporation Limited	0.33
GAIL (India) Limited	0.34
Westlife Foodworld Limited	0.34
Sula Vineyards Limited	0.35
Sona BLW Precision Forgings Limited	0.35
Kalpataru Power Transmission Limited	0.36
Gujarat State Petronet Limited	0.37
Trent Ltd	0.39
Nazara Technologies Ltd	0.39
Glaxosmithkline Pharmaceuticals Limited	0.39
Dr Reddy Laboratories	0.40
UPL Limited	0.40

Equity	93.77
Reliance Industries Limited	9.44
HDFC Bank Limited	6.72
ICICI Bank Limited	6.37
Infosys Limited	5.30
Housing Development Finance Corporation	4.65
ITC Limited	3.47
Tata Consultancy Services Limited	3.45
Larsen And Toubro Limited	2.83
Hindustan Unilever Limited	2.76
Bharti Airtel Limited	2.21
Kotak Mahindra Bank Limited	2.17
Axis Bank Limited	2.09
State Bank Of India	2.00
Bajaj Finance Limited	1.98
Maruti Suzuki India Limited	1.53
Ultratech Cement Limited	1.41
Sun Pharmaceuticals Industries Limited	1.36
Mahindra And Mahindra Limited	1.33
HCL Technologies Limited	1.30
Tata Motors Limited	1.26
Asian Paints Limited	1.21
Titan Company Limited	1.07
SBI Life Insurance Company Limited	1.03
Cipla Limited FV 2	1.00
NTPC Limited	0.91
Tata Steel Limited	0.90
Power Grid Corporation Of India Limited	0.86
Nestle India Limited	0.81
Glaxosmithkline Pharmaceuticals Limited	0.81
MTAR Technologies	0.78
Tech Mahindra Limited	0.75
IndusInd Bank Limited	0.73
Hindalco Industries Limited	0.62
Dr Reddy Laboratories	0.61
Wipro Limited	0.60
Eicher Motors Limited	0.56
Bharat Electronics Limited	0.55
GAIL (India) Limited	0.54
HDFC Standard Life Insurance Company Limited	0.53
LTI Mindtree Limited	0.52
Godrej Properties Limited	0.49
Ambuja Cements Limited	0.49
Sula Vineyards Limited	0.49
Honeywell Automation India Ltd	0.49
Clean Science Technologies Limited	0.48
Avalon Technologies Limited	0.48
Sona BLW Precision Forgings Limited	0.47

Cholamandalam Investment And Finance Company	
Limited	0.46
Tata Consumer Products Ltd	0.46
EPL Limited	0.45
Nazara Technologies Ltd	0.44
Dabur India Limited	0.44
Shoppers Stop Limited	0.43
Westlife Foodworld Limited	0.43
Archean Chemicals Limited	0.42
Syngene International Limited	0.41
Life Insurance Corporation Of India	0.40
Tata Communications Limited	0.40
Mahindra Logistics Limited	0.40
Kalpataru Power Transmission Limited	0.40
ACC Limited	0.40
Trent Ltd	0.39
Mazgaon Dock Limited	0.39
Tata Power Company Limited	0.39
UPL Limited	0.39
Oil And Natural Gas Corporation Limited	0.39
Zee Entertainment Enterprises Limited	0.39
Ashok Leyland Limited Fv 1	0.38
Engineers India Limited	0.38
Indian Oil Corporation Limited	0.37
NHPC Limited	0.37
Siemens Limited	0.36
Indian Hotels Co. Limited	0.35
Uniparts India Limited	0.34
Divgi Torqtransfer Systems Limited	0.30
Bharat Forge Limited FV 2	0.25
MMI, Deposits, CBL0 & Others	6.23
SBI-ETF Nifty Bank	1.93
Kotak Nifty Bank ETF	1.47
ICICI Prudential Bank ETE	1 00

SDI ETI MIQ DUITI	1.55
Kotak Nifty Bank ETF	1.47
ICICI Prudential Bank ETF	1.00
UTI Nifty Bank ETF	0.61
Aditya Birla Sun Life Banking ETF	0.51
Trep-01 Jun 2023	0.50
Cash & Cash Equivalent	0.20

Maximiser Guaranteed Fund

Equity	92.94
Reliance Industries Limited	9.68
HDFC Bank Limited	6.68
ICICI Bank Limited	6.52
Infosys Limited	5.08
Housing Development Finance Corporation	4.73
Tata Consultancy Services Limited	3.52
ITC Limited	3.51
Larsen And Toubro Limited	3.15
Hindustan Unilever Limited	2.64
Bharti Airtel Limited	2.31
Kotak Mahindra Bank Limited	2.16
State Bank Of India	2.06
Axis Bank Limited	2.06
Bajaj Finance Limited	1.97
Ultratech Cement Limited	1.81
HCL Technologies Limited	1.52
Sun Pharmaceuticals Industries Limited	1.45
Maruti Suzuki India Limited	1.40
Mahindra And Mahindra Limited	1.30
Asian Paints Limited	1.23
Tata Motors Limited	1.13
Sula Vinevards Limited	1.08
Titan Company Limited	1.05
Tata Steel Limited	1.03
NTPC Limited	1.02
Bharat Electronics Limited	0.84
IndusInd Bank Limited	0.81
Ambuja Cements Limited	0.78
Power Grid Corporation Of India Limited	0.77
Tech Mahindra Limited	0.76
SBI Life Insurance Company Limited	0.73
Hindalco Industries Limited	0.72
Oil And Natural Gas Corporation Limited	0.67
Eicher Motors Limited	0.66
Dr Reddy Laboratories	0.64
Cholamandalam Investment And Finance Company	0.63
Limited	0.05
ABB India Limited	0.60
Cipla Limited FV 2	0.59

Wipro Limited	0.59
Adani Ports And Special Economic Zone Limited	0.57
Syngene International Limited	0.57
HDFC Standard Life Insurance Company Limited	0.56
GAIL (India) Limited	0.54
Mazgaon Dock Limited	0.54
Tata Consumer Products Ltd	0.50
UPL Limited	0.49
Glaxosmithkline Pharmaceuticals Limited	0.49
Dabur India Limited	0.48
Indian Oil Corporation Limited	0.47
Nestle India Limited	0.47
Honeywell Automation India Ltd	0.45
Bharat Petroleum Corporation Limited	0.42
NHPC Limited	0.42
Tata Power Company Limited	0.42
EPL Limited	0.41
LTI Mindtree Limited	0.40
Indian Hotels Co. Limited	0.39
Trent Ltd	0.39
Sona BLW Precision Forgings Limited	0.39
Westlife Foodworld Limited	0.38
Life Insurance Corporation Of India	0.37
Ashok Leyland Limited Fv 1	0.37
Shoppers Stop Limited	0.35
Steel Authority Of India Limited	0.33
MTAR Technologies	0.32
Bajaj Electricals Limited	0.29
GE Power India Limited	0.27
Clean Science Technologies Limited	0.26
Godrej Properties Limited	0.25
Bharat Forge Limited FV 2	0.24
Zee Entertainment Enterprises Limited	0.20
Tata Communications Limited	0.04
MMI, Deposits, CBLO & Others	7.06
Nippon India ETF Bank Bees	5.48
Trep-01 Jun 2023	0.85
Aditya Birla Sun Life Banking ETF	0.50
Cash & Cash Equivalent	0.24
Super 20 Fund	
Equity	87.83
Reliance Industries Limited	9.68
HDEC Bank Limited	9.00

Equity	95.34
Multiplier Fund	
Cash & Cash Equivalent	0.25
Trep-01 Jun 2023	0.34
ICICI Prudential Bank ETF	1.04
Nippon India ETF Bank Bees	1.14
SBI-ETF Nifty Bank	1.36
Kotak Nifty Bank ETF	1.46
Aditya Birla Sun Life Banking ETF	1.51
ICICI Prudential ETF IT	1.91
UTI Nifty Bank ETF	3.17
MMI, Deposits, CBLO & Others	12.17
NTPC Limited	1.72
Ultratech Cement Limited	2.17
GAIL (India) Limited	2.23
Tata Motors Limited	2.36
State Bank Of India	2.58
SBI Life Insurance Company Limited	2.72
Kotak Mahindra Bank Limited	2.97
Bharti Airtel Limited	2.97
Maruti Suzuki India Limited	3.05
Cipla Limited FV 2	3.23
Sun Pharmaceuticals Industries Limited	3.44
Larsen And Toubro Limited	4.19
Tata Consultancy Services Limited	5.12
Housing Development Finance Corporation	5.17
Hindustan Unilever Limited	5.53
ICICI Bank Limited	7.72
Infosys Limited	7.90
HDFC Bank Limited	8.05
Reliance Industries Limited	9.68

Figures in percentage (%)

Trent Ltd	2.39
Max Healthcare Institute Limited	2.31
Eicher Motors Limited	1.89
Blue Dart Express Ltd	1.89
Kirloskar Oil Engines Limited	1.81
Fedral Bank Limited Zee Entertainment Enterprises Limited	1.79 1.79
Nazara Technologies Ltd	1.73
Bharat Electronics Limited	1.76
Indian Hotels Co. Limited	1.69
AU Small Finance Bank Limited	1.69
Shriram Transport Finance Company Limited	1.64
ICICI Bank Limited	1.58
Ashok Leyland Limited Fv 1	1.57
Mahindra N Mahindra Financial Services Limited	1.44
Kalpataru Power Transmission Limited	1.43
Coforge Limited Archean Chemicals Limited	1.43
Tube Investments Of India Ltd	1.42
Persistent Systems Limited	1.39
Honeywell Automation India Ltd	1.35
State Bank Of India	1.34
Tata Communications Limited	1.32
PVR Limited	1.28
NHPC Limited	1.28
Tata Steel Limited	1.28
Tata Elxsi Ltd	1.26
Sona BLW Precision Forgings Limited Apollo Tyres Limited	1.21
Bharat Heavy Electricals Limited	1.19
Sun Pharmaceuticals Industries Limited	1.13
Sula Vineyards Limited	1.14
TVS Motor Company Limited	1.13
J.K. Lakshmi Cement Limited	1.09
Laurus Labs Limited	1.08
Can Fin Homes Ltd	1.07
Max Financial Services Limited	1.05
Tata Motors Limited	1.04
SBI Life Insurance Company Limited	1.03
Apollo Hospitals Enterprise Limited Gujarat State Petronet Limited	1.02
Glaxosmithkline Pharmaceuticals Limited	1.02
Axis Bank Limited	1.02
Uniparts India Limited	1.00
Cipla Limited FV 2	0.98
DLF Limited	0.97
Yes Bank Limited	0.96
Cummins India Limited FV 2	0.95
Clean Science Technologies Limited	0.95
NTPC Limited	0.95
Godrej Properties Limited	0.93
Astral Ltd UPL Limited	0.92
SJS Enterprises	0.90
Bharat Forge Limited FV 2	0.90
Alkem Laboratories Ltd	0.89
Crompton Greaves Consumer Electricals Limited	0.89
Natco Pharma Limited	0.88
Dalmia Bharat Limited	0.88
Jindal Steel And Power Limited	0.79
Bajaj Electricals Limited	0.78
Krsnaa Diagnostics	0.75
Tata Chemicals Limited Indraprastha Gas Limited	0.74
Shoppers Stop Limited	0.74
Navin Fluorine International Limited	0.72
Westlife Foodworld Limited	0.69
Container Corporation Of India Limited	0.67
Voltas Limited	0.67
Petronet Lng Limited	0.65
Lupin Limited	0.63
Indian Oil Corporation Limited	0.62
Jubilant Foodworks Limited	0.60
LIC Housing Finance Limited	0.60
Abbott India Ltd	0.60
Mahindra Logistics Limited Mankind Pharma Ltd	0.59
Dixon Technologies (India) Ltd	0.58
Bata India Limited	0.57
Supriya Lifescience Limited	0.55
	0.00

Rural Electrification Corporation Limited

2.51

Steel Authority Of India Limited	0.51
India Glycols Limited	0.50
Equitas Small Finance Bank Ltd	0.50
Gujarat Gas Company Limited	0.45
Raymond Ltd	0.40
Hindustan Aeronautics Ltd	0.29
GE Power India Limited	0.27
Avalon Technologies Limited	0.17
MMI, Deposits, CBLO & Others	4.66
Trep-01 Jun 2023	2.75
Nippon India ETF PSU Bank BEE	1.37
Cash & Cash Equivalent	0.54
Pure Equity Fund	
Corporate Debt	0.01
5.50% Britannia Bonus NCD (MD 03/06/2024)	0.01
Equity	99.22
Reliance Industries Limited	8.96
Infosys Limited	6.69
Sun Pharmaceuticals Industries Limited	4.70
Cipla Limited FV 2	4.45
Hindustan Unilever Limited	4.38
MTAR Technologies	4.16
Maruti Suzuki India Limited	3.65
GAIL (India) Limited	3.64
Honeywell Automation India Ltd	3.48
Clean Science Technologies Limited	3.44
Sona BLW Precision Forgings Limited	3.44
Larsen And Toubro Limited	3.38
EPL Limited	3.34
Glaxosmithkline Pharmaceuticals Limited	3.29
Ultratech Cement Limited	3.13
Engineers India Limited	3.10
Mahindra Logistics Limited Krsnaa Diagnostics	2.85 2.85
Westlife Foodworld Limited	2.65
Supriya Lifescience Limited	2.43
Bharat Electronics Limited	2.06
Avalon Technologies Limited	1.88
Shoppers Stop Limited	1.84
Tata Communications Limited	1.78
Trent Ltd	1.69
Kirloskar Oil Engines Limited	1.55
Uniparts India Limited	1.55
Uniparts India Limited Archean Chemicals Limited	1.55 1.37
Archean Chemicals Limited	1.37
Archean Chemicals Limited Mazgaon Dock Limited	1.37 1.28
Archean Chemicals Limited Mazgaon Dock Limited Godrej Properties Limited GE Power India Limited Electronics Mart India Limited	1.37 1.28 1.28 0.78 0.76
Archean Chemicals Limited Mazgaon Dock Limited Godrej Properties Limited GE Power India Limited Electronics Mart India Limited Ambuja Cements Limited	1.37 1.28 1.28 0.78 0.76 0.74
Archean Chemicals Limited Mazgaon Dock Limited Godrej Properties Limited GE Power India Limited Electronics Mart India Limited Ambuja Cements Limited Divgi Torqtransfer Systems Limited	1.37 1.28 1.28 0.78 0.76 0.74 0.73
Archean Chemicals Limited Mazgaon Dock Limited Godrej Properties Limited GE Power India Limited Electronics Mart India Limited Ambuja Cements Limited Divgi Torqtransfer Systems Limited Bajaj Electricals Limited	1.37 1.28 1.28 0.78 0.76 0.74 0.73 0.66
Archean Chemicals Limited Mazgaon Dock Limited Godrej Properties Limited GE Power India Limited Electronics Mart India Limited Ambuja Cements Limited Divgi Torqtransfer Systems Limited Bajaj Electricals Limited SJS Enterprises	1.37 1.28 1.28 0.78 0.76 0.74 0.73 0.66 0.63
Archean Chemicals Limited Mazgaon Dock Limited Godrej Properties Limited GE Power India Limited Electronics Mart India Limited Ambuja Cements Limited Divgi Torqtransfer Systems Limited Bajaj Electricals Limited SJS Enterprises Gmm Pfaudler Limited	1.37 1.28 1.28 0.78 0.76 0.74 0.73 0.66 0.63 0.44
Archean Chemicals Limited Mazgaon Dock Limited Godrej Properties Limited GE Power India Limited Electronics Mart India Limited Ambuja Cements Limited Divgi Torqtransfer Systems Limited Bajaj Electricals Limited SJS Enterprises	1.37 1.28 1.28 0.78 0.76 0.74 0.73 0.66 0.63
Archean Chemicals Limited Mazgaon Dock Limited Godrej Properties Limited GE Power India Limited Electronics Mart India Limited Ambuja Cements Limited Divgi Torqtransfer Systems Limited Bajaj Electricals Limited SJS Enterprises Gmm Pfaudler Limited Kalpataru Power Transmission Limited MMI, Deposits, CBLO & Others	1.37 1.28 1.28 0.78 0.76 0.74 0.73 0.66 0.63 0.44 0.39 0.77
Archean Chemicals Limited Mazgaon Dock Limited Godrej Properties Limited GE Power India Limited Electronics Mart India Limited Ambuja Cements Limited Divgi Torqtransfer Systems Limited Bajaj Electricals Limited SJS Enterprises Gmm Pfaudler Limited Kalpataru Power Transmission Limited MMI, Deposits, CBLO & Others Trep-01 Jun 2023	1.37 1.28 0.78 0.76 0.74 0.73 0.66 0.63 0.44 0.39 0.77 1.79
Archean Chemicals Limited Mazgaon Dock Limited Godrej Properties Limited GE Power India Limited Electronics Mart India Limited Ambuja Cements Limited Divgi Torqtransfer Systems Limited Bajaj Electricals Limited SJS Enterprises Gmm Pfaudler Limited Kalpataru Power Transmission Limited MMI, Deposits, CBLO & Others	1.37 1.28 1.28 0.78 0.76 0.74 0.73 0.66 0.63 0.44 0.39 0.77

Corporate Debt	0.01
5.50% Britannia Bonus NCD (MD 03/06/2024)	0.01
Equity	95.40
ICICI Bank Limited	8.19
Infosys Limited	5.70
HDFC Bank Limited	5.69
ITC Limited	3.78
Tata Consultancy Services Limited	3.52
Glaxosmithkline Pharmaceuticals Limited	3.36
India Glycols Limited	3.24
State Bank Of India	3.22
Supriya Lifescience Limited	2.87
Bajaj Electricals Limited	2.71
Hindustan Unilever Limited	2.67

Natco Pharma Limited	2.55
SJS Enterprises	1.92
Larsen And Toubro Limited	1.89
Housing Development Finance Corporation	1.84
Divgi Torqtransfer Systems Limited	1.83
Nazara Technologies Ltd	1.78
Bharat Electronics Limited	1.75
Rural Electrification Corporation Limited	1.69
Uniparts India Limited	1.68
NHPC Limited	1.63
Archean Chemicals Limited	1.57
HCL Technologies Limited	1.56
Kotak Mahindra Bank Limited	1.51
Shoppers Stop Limited	1.45
NTPC Limited	1.44
Kirloskar Oil Engines Limited	1.42
Gujarat State Petronet Limited	1.39
J.K. Lakshmi Cement Limited	1.37
Mahindra Logistics Limited	1.28
LIC Housing Finance Limited	1.27
Ujjivan Small Finance Bank Ltd	1.26
Zee Entertainment Enterprises Limited	1.20
Tata Steel Limited	1.18
Blue Dart Express Ltd	1.10
Eicher Motors Limited	1.01
Life Insurance Corporation Of India	0.98
EPL Limited	0.95
Bharat Heavy Electricals Limited	0.93
Krsnaa Diagnostics	0.89
Barbeque Nation Hospitality Ltd	0.83
Power Grid Corporation Of India Limited	0.81
Ambuja Cements Limited	0.76
Tech Mahindra Limited	0.64
Tata Communications Limited	0.64
UPL Limited	0.62
IndusInd Bank Limited	0.60
GE Power India Limited	0.59
Hindalco Industries Limited	0.52
Coal India Limited	0.50
Hindustan Zinc Limited	0.47
Indian Oil Corporation Limited	0.47 0.44
Indian Oil Corporation Limited Ashok Leyland Limited Fv 1	0.47 0.44 0.42
Indian Oil Corporation Limited	0.47 0.44
Indian Oil Corporation Limited Ashok Leyland Limited Fv 1	0.47 0.44 0.42
Indian Oil Corporation Limited Ashok Leyland Limited Fv 1 GAIL (India) Limited MMI, Deposits, CBLO & Others	0.47 0.44 0.42 0.30
Indian Oil Corporation Limited Ashok Leyland Limited Fv 1 GAIL (India) Limited MMI, Deposits, CBLO & Others Trep-01 Jun 2023	0.47 0.44 0.42 0.30 4.59 3.06
Indian Oil Corporation Limited Ashok Leyland Limited Fv 1 GAIL (India) Limited MMI, Deposits, CBLO & Others	0.47 0.44 0.42 0.30 4.59
Indian Oil Corporation Limited Ashok Leyland Limited Fv 1 GAIL (India) Limited MMI, Deposits, CBLO & Others Trep-01 Jun 2023 Aditya Birla Sun Life Banking ETF Cash & Cash Equivalent	0.47 0.44 0.42 0.30 4.59 3.06 1.32
Indian Oil Corporation Limited Ashok Leyland Limited Fv 1 GAIL (India) Limited MMI, Deposits, CBLO & Others Trep-01 Jun 2023 Aditya Birla Sun Life Banking ETF	0.47 0.44 0.42 0.30 4.59 3.06 1.32
Indian Oil Corporation Limited Ashok Leyland Limited Fv 1 GAIL (India) Limited MMI, Deposits, CBLO & Others Trep-01 Jun 2023 Aditya Birla Sun Life Banking ETF Cash & Cash Equivalent	0.47 0.44 0.42 0.30 4.59 3.06 1.32
Indian Oil Corporation Limited Ashok Leyland Limited Fv 1 GAIL (India) Limited MMI, Deposits, CBLO & Others Trep-01 Jun 2023 Aditya Birla Sun Life Banking ETF Cash & Cash Equivalent Capped Nifty Index Fund Equity	0.47 0.44 0.42 0.30 4.59 3.06 1.32 0.21 99.61
Indian Oil Corporation Limited Ashok Leyland Limited Fv 1 GAIL (India) Limited MMI, Deposits, CBLO & Others Trep-01 Jun 2023 Aditya Birla Sun Life Banking ETF Cash & Cash Equivalent Capped Nifty Index Fund Equity Reliance Industries Limited	0.47 0.44 0.42 0.30 4.59 3.06 1.32 0.21 99.61 9.26
Indian Oil Corporation Limited Ashok Leyland Limited Fv 1 GAIL (India) Limited MMI, Deposits, CBLO & Others Trep-01 Jun 2023 Aditya Birla Sun Life Banking ETF Cash & Cash Equivalent Capped Nifty Index Fund Equity	0.47 0.44 0.42 0.30 4.59 3.06 1.32 0.21 99.61 9.26 6.81
Indian Oil Corporation Limited Ashok Leyland Limited Fv 1 GAIL (India) Limited MMI, Deposits, CBLO & Others Trep-01 Jun 2023 Aditya Birla Sun Life Banking ETF Cash & Cash Equivalent Capped Nifty Index Fund Equity Reliance Industries Limited HDFC Bank Limited ICICI Bank Limited	0.47 0.44 0.42 0.30 4.59 3.06 1.32 0.21 99.61 9.26 6.81 6.30
Indian Oil Corporation Limited Ashok Leyland Limited Fv 1 GAIL (India) Limited MMI, Deposits, CBLO & Others Trep-01 Jun 2023 Aditya Birla Sun Life Banking ETF Cash & Cash Equivalent Capped Nifty Index Fund Equity Reliance Industries Limited HDFC Bank Limited ICICI Bank Limited ITC Limited	0.47 0.44 0.42 0.30 4.59 3.06 1.32 0.21 99.61 9.26 6.81 6.30 6.22
Indian Oil Corporation Limited Ashok Leyland Limited Fv 1 GAIL (India) Limited MMI, Deposits, CBLO & Others Trep-01 Jun 2023 Aditya Birla Sun Life Banking ETF Cash & Cash Equivalent Capped Nifty Index Fund Equity Reliance Industries Limited HDFC Bank Limited ICICI Bank Limited ITC Limited Infosys Limited	0.47 0.44 0.42 0.30 4.59 3.06 1.32 0.21 99.61 9.26 6.81 6.30 6.22 5.80
Indian Oil Corporation Limited Ashok Leyland Limited Fv 1 GAIL (India) Limited MMI, Deposits, CBLO & Others Trep-01 Jun 2023 Aditya Birla Sun Life Banking ETF Cash & Cash Equivalent Capped Nifty Index Fund Equity Reliance Industries Limited HDFC Bank Limited ICICI Bank Limited ITC Limited Infosys Limited Housing Development Finance Corporation	0.47 0.44 0.42 0.30 4.59 3.06 1.32 0.21 99.61 9.26 6.81 6.30 6.22 5.80 4.57
Indian Oil Corporation Limited Ashok Leyland Limited Fv 1 GAIL (India) Limited MMI, Deposits, CBL0 & Others Trep-01 Jun 2023 Aditya Birla Sun Life Banking ETF Cash & Cash Equivalent Capped Nifty Index Fund Equity Reliance Industries Limited HDFC Bank Limited ITC Limited Infosys Limited Housing Development Finance Corporation Larsen And Toubro Limited	0.47 0.44 0.42 0.30 4.59 3.06 1.32 0.21 99.61 9.26 6.81 6.30 6.22 5.80 4.57 4.21
Indian Oil Corporation Limited Ashok Leyland Limited Fv 1 GAIL (India) Limited MMI, Deposits, CBL0 & Others Trep-01 Jun 2023 Aditya Birla Sun Life Banking ETF Cash & Cash Equivalent Capped Nifty Index Fund Equity Reliance Industries Limited HDFC Bank Limited ITCL Bank Limited ITCL Imited Infosys Limited Housing Development Finance Corporation Larsen And Toubro Limited Tata Consultancy Services Limited	0.47 0.44 0.42 0.30 4.59 3.06 1.32 0.21 99.61 9.26 6.81 6.30 6.22 5.80 4.57 4.21 4.19
Indian Oil Corporation Limited Ashok Leyland Limited Fv 1 GAIL (India) Limited MMI, Deposits, CBL0 & Others Trep-01 Jun 2023 Aditya Birla Sun Life Banking ETF Cash & Cash Equivalent Capped Nifty Index Fund Equity Reliance Industries Limited HDFC Bank Limited IICLI Bank Limited ITC Limited Infosys Limited Housing Development Finance Corporation Larsen And Toubro Limited Hindustan Unilever Limited Hindustan Unilever Limited	0.47 0.44 0.42 0.30 4.59 3.06 1.32 0.21 99.61 9.26 6.81 6.30 6.22 5.80 4.57 4.21 4.19 3.76
Indian Oil Corporation Limited Ashok Leyland Limited Fv 1 GAIL (India) Limited MMI, Deposits, CBLO & Others Trep-01 Jun 2023 Aditya Birla Sun Life Banking ETF Cash & Cash Equivalent Capped Nifty Index Fund Equity Reliance Industries Limited HDFC Bank Limited ICICI Bank Limited ITC Limited Infosys Limited Housing Development Finance Corporation Larsen And Toubro Limited Hindustan Unilever Limited Bharti Airtel Limited	0.47 0.44 0.42 0.30 4.59 3.06 1.32 0.21 99.61 9.26 6.81 6.30 6.22 5.80 4.57 4.21 4.19 3.76 3.28
Indian Oil Corporation Limited Ashok Leyland Limited Fv 1 GAIL (India) Limited MMI, Deposits, CBLO & Others Trep-01 Jun 2023 Aditya Birla Sun Life Banking ETF Cash & Cash Equivalent Capped Nifty Index Fund Equity Reliance Industries Limited HDFC Bank Limited IICICI Bank Limited IITC Limited IITC Limited Infosys Limited Housing Development Finance Corporation Larsen And Toubro Limited Tata Consultancy Services Limited Hindustan Unilever Limited Bharti Airtel Limited Kotak Mahindra Bank Limited	0.47 0.44 0.42 0.30 4.59 3.06 1.32 0.21 99.61 9.26 6.81 6.30 6.22 5.80 4.57 4.21 4.19 3.76 3.28 2.75
Indian Oil Corporation Limited Ashok Leyland Limited Fv 1 GAIL (India) Limited MMI, Deposits, CBLO & Others Trep-01 Jun 2023 Aditya Birla Sun Life Banking ETF Cash & Cash Equivalent Capped Nifty Index Fund Equity Reliance Industries Limited HDFC Bank Limited IICCI Bank Limited IITC Limited Infosys Limited Infosys Limited Housing Development Finance Corporation Larsen And Toubro Limited Hindustan Unilever Limited Bharti Airtel Limited Kotak Mahindra Bank Limited Axis Bank Limited	0.47 0.44 0.42 0.30 4.59 3.06 1.32 0.21 99.61 9.26 6.81 6.30 6.22 5.80 4.57 4.21 4.19 3.76 3.28 2.75 2.38
Indian Oil Corporation Limited Ashok Leyland Limited Fv 1 GAIL (India) Limited MMI, Deposits, CBLO & Others Trep-01 Jun 2023 Aditya Birla Sun Life Banking ETF Cash & Cash Equivalent Capped Nifty Index Fund Equity Reliance Industries Limited HDFC Bank Limited IICLI Bank Limited IICLI Bank Limited IITC Limited Infosys Limited Housing Development Finance Corporation Larsen And Toubro Limited Hindustan Unilever Limited Bharti Airtel Limited Kotak Mahindra Bank Limited Asian Paints Limited	0.47 0.44 0.42 0.30 4.59 3.06 1.32 0.21 99.61 9.26 6.81 6.30 6.22 5.80 4.57 4.21 4.19 3.76 3.28 2.75 2.38 2.25
Indian Oil Corporation Limited Ashok Leyland Limited Fv 1 GAIL (India) Limited MMI, Deposits, CBL0 & Others Trep-01 Jun 2023 Aditya Birla Sun Life Banking ETF Cash & Cash Equivalent Capped Nifty Index Fund Equity Reliance Industries Limited HDFC Bank Limited ITC Limited ITC Limited ITC Limited ITC Limited Housing Development Finance Corporation Larsen And Toubro Limited Hindustan Unilever Limited Hindustan Unilever Limited Kotak Mahindra Bank Limited Asia Pank Limited State Bank Of India	0.47 0.44 0.42 0.30 4.59 3.06 1.32 0.21 99.61 9.26 6.81 6.30 6.22 5.80 4.57 4.21 4.19 3.76 3.28 2.75 2.38 2.25 2.10
Indian Oil Corporation Limited Ashok Leyland Limited Fv 1 GAIL (India) Limited MMI, Deposits, CBL0 & Others Trep-01 Jun 2023 Aditya Birla Sun Life Banking ETF Cash & Cash Equivalent Capped Nifty Index Fund Equity Reliance Industries Limited HDFC Bank Limited IICLI Bank Limited IITC Limited IITC Limited Infosys Limited Housing Development Finance Corporation Larsen And Toubro Limited Hindustan Unilever Limited Hindustan Unilever Limited Kotak Mahindra Bank Limited Axis Bank Limited State Bank Of India Maruti Suzuki India Limited	0.47 0.44 0.42 0.30 4.59 3.06 1.32 0.21 99.61 9.26 6.81 6.30 6.22 5.80 4.57 4.21 4.19 3.76 3.28 2.75 2.38 2.25 2.10 1.94
Indian Oil Corporation Limited Ashok Leyland Limited Fv 1 GAIL (India) Limited MMI, Deposits, CBL0 & Others Trep-01 Jun 2023 Aditya Birla Sun Life Banking ETF Cash & Cash Equivalent Capped Nifty Index Fund Equity Reliance Industries Limited HDFC Bank Limited IICLI Bank Limited ITC Limited Infosys Limited Housing Development Finance Corporation Larsen And Toubro Limited Hindustan Unilever Limited Hindustan Unilever Limited Hindustan Unilever Limited Axis Bank Limited State Bank Of India Maruti Suzuki India Limited Mahindra And Mahindra Limited	0.47 0.44 0.42 0.30 4.59 3.06 1.32 0.21 99.61 9.26 6.81 6.30 6.22 5.80 4.57 4.21 4.19 3.76 3.28 2.75 2.38 2.25 2.30
Indian Oil Corporation Limited Ashok Leyland Limited Fv 1 GAIL (India) Limited MMI, Deposits, CBLO & Others Trep-01 Jun 2023 Aditya Birla Sun Life Banking ETF Cash & Cash Equivalent Capped Nifty Index Fund Equity Reliance Industries Limited HDFC Bank Limited IICLI Bank Limited IICLI Bank Limited IITC Limited Infosys Limited Housing Development Finance Corporation Larsen And Toubro Limited Hindustan Unilever Limited Hindustan Unilever Limited Kotak Mahindra Bank Limited Asian Paints Limited State Bank Of India Maruti Suzuki India Limited Titan Company Limited	0.47 0.44 0.42 0.30 4.59 3.06 1.32 0.21 99.61 9.26 6.81 6.30 6.22 5.80 4.57 4.21 4.19 3.76 3.28 2.75 2.38 2.25 2.38 2.25 2.10
Indian Oil Corporation Limited Ashok Leyland Limited Fv 1 GAIL (India) Limited MMI, Deposits, CBLO & Others Trep-01 Jun 2023 Aditya Birla Sun Life Banking ETF Cash & Cash Equivalent Capped Nifty Index Fund Equity Reliance Industries Limited HDFC Bank Limited IICCI Bank Limited IICCI Bank Limited IITC Limited Infosys Limited Infosys Limited Tata Consultancy Services Limited Hindustan Unilever Limited Bharti Airtel Limited Kotak Mahindra Bank Limited Axis Bank Limited State Bank Of India Maruti Suzuki India Limited Titan Company Limited	0.47 0.44 0.42 0.30 4.59 3.06 1.32 0.21 99.61 9.26 6.81 6.30 6.22 5.80 4.57 4.21 4.19 3.76 3.28 2.75 2.38 2.75 2.38 2.25 2.10 1.94 1.85 1.84 1.73
Indian Oil Corporation Limited Ashok Leyland Limited Fv 1 GAIL (India) Limited MMI, Deposits, CBLO & Others Trep-01 Jun 2023 Aditya Birla Sun Life Banking ETF Cash & Cash Equivalent Capped Nifty Index Fund Equity Reliance Industries Limited HDFC Bank Limited IICCI Bank Limited IICCI Bank Limited IITC Limited Infosys Limited Housing Development Finance Corporation Larsen And Toubro Limited Hindustan Unilever Limited Hindustan Unilever Limited Kotak Mahindra Bank Limited Asian Paints Limited Mahindra And Mahindra Limited Titan Company Limited Bajaj Finance Limited Sun Pharmaceuticals Industries Limited	0.47 0.44 0.42 0.30 4.59 3.06 1.32 0.21 99.61 9.26 6.81 6.30 6.22 5.80 4.57 4.21 4.19 3.76 3.28 2.75 2.38 2.75 2.38 2.25 2.10 1.94 1.85 1.84 1.73 1.65
Indian Oil Corporation Limited Ashok Leyland Limited Fv 1 GAIL (India) Limited MMI, Deposits, CBL0 & Others Trep-01 Jun 2023 Aditya Birla Sun Life Banking ETF Cash & Cash Equivalent Capped Nifty Index Fund Equity Reliance Industries Limited HDFC Bank Limited ITC Limited ITC Limited ITC Limited ITC Limited ITC Limited Housing Development Finance Corporation Larsen And Toubro Limited Hindustan Unilever Limited Kotak Mahindra Bank Limited Kotak Mahindra Bank Limited Asia Pank Limited State Bank Of India Maruti Suzuki India Limited Titan Company Limited Sun Pharmaceuticals Industries Limited HCL Technologies Limited	0.47 0.44 0.42 0.30 4.59 3.06 1.32 0.21 99.61 9.26 6.81 6.30 6.22 5.80 4.57 4.21 4.19 3.76 3.28 2.75 2.38 2.25 2.38 2.25 2.10 1.94 1.85 1.84 1.73 1.65 1.45
Indian Oil Corporation Limited Ashok Leyland Limited Fv 1 GAIL (India) Limited MMI, Deposits, CBL0 & Others Trep-01 Jun 2023 Aditya Birla Sun Life Banking ETF Cash & Cash Equivalent Capped Nifty Index Fund Equity Reliance Industries Limited HDFC Bank Limited IICLI Bank Limited IICLI Bank Limited IICLI Bank Limited Housing Development Finance Corporation Larsen And Toubro Limited Hindustan Unilever Limited Kotak Mahindra Bank Limited Xaisa Paints Limited State Bank 0 fIndia Maruti Suzuki India Limited Mahindra And Mahindra Limited ITL Company Limited HCL Technologies Limited	0.47 0.44 0.42 0.30 4.59 3.06 1.32 0.21 99.61 9.26 6.81 6.30 6.22 5.80 4.57 4.21 4.19 3.76 3.28 2.75 2.38 2.25 2.10 1.94 1.85 1.84 1.73 1.65 1.45
Indian Oil Corporation Limited Ashok Leyland Limited Fv 1 GAIL (India) Limited MMI, Deposits, CBL0 & Others Trep-01 Jun 2023 Aditya Birla Sun Life Banking ETF Cash & Cash Equivalent Capped Nifty Index Fund Equity Reliance Industries Limited HDFC Bank Limited IICL Bank Limited IITC Limited IITC Limited IITC Supped Nifty Index Fund Larsen And Toubro Limited Hausing Development Finance Corporation Larsen And Toubro Limited Hindustan Unilever Limited Kotak Mahindra Bank Limited State Bank Of India Maruti Suzuki India Limited Titan Company Limited Titan Company Limited HCL Technologies Limited ILT Cachonogies Limited ILT at Motors Limited	0.47 0.44 0.42 0.30 4.59 3.06 1.32 0.21 99.61 9.26 6.81 6.30 6.22 5.80 4.57 4.21 4.19 3.76 3.28 2.75 2.38 2.75 2.38 2.25 2.10 1.94 1.85 1.84 1.73 1.65 1.45 1.45 1.42
Indian Oil Corporation Limited Ashok Leyland Limited Fv 1 GAIL (India) Limited MMI, Deposits, CBLO & Others Trep-01 Jun 2023 Aditya Birla Sun Life Banking ETF Cash & Cash Equivalent Capped Nifty Index Fund Equity Reliance Industries Limited HDFC Bank Limited IICLI Bank Limited IITC Limited IITC Limited IITC Limited Housing Development Finance Corporation Larsen And Toubro Limited Hindustan Unilever Limited Hindustan Unilever Limited Axia Bank Limited State Bank Of India Maruti Suzuki India Limited Titan Company Limited Sun Pharmaceuticals Industries Limited HCL Technologies Limited ICL Fechnologies Limited ICL Surk Indied Red Mators Limited ITA Company Limited Tata Company Limited ITA Company Limi	0.47 0.44 0.42 0.30 4.59 3.06 1.32 0.21 99.61 9.26 6.81 6.30 6.22 5.80 4.57 4.21 4.19 3.76 3.28 2.75 2.38 2.25 2.38 2.25 2.38 2.25 2.38 2.25 2.38 2.25 2.10 1.94 1.85 1.84 1.73 1.65 1.45 1.45 1.42
Indian Oil Corporation Limited Ashok Leyland Limited Fv 1 GAIL (India) Limited MMI, Deposits, CBL0 & Others Trep-01 Jun 2023 Aditya Birla Sun Life Banking ETF Cash & Cash Equivalent Capped Nifty Index Fund Equity Reliance Industries Limited HDFC Bank Limited IICL Bank Limited IITC Limited IITC Limited IITC Supped Nifty Index Fund Larsen And Toubro Limited Hausing Development Finance Corporation Larsen And Toubro Limited Hindustan Unilever Limited Kotak Mahindra Bank Limited State Bank Of India Maruti Suzuki India Limited Titan Company Limited Titan Company Limited HCL Technologies Limited ILT Cachonogies Limited ILT at Motors Limited	0.47 0.44 0.42 0.30 4.59 3.06 1.32 0.21 99.61 9.26 6.81 6.30 6.22 5.80 4.57 4.21 4.19 3.76 3.28 2.75 2.38 2.75 2.38 2.25 2.10 1.94 1.85 1.84 1.73 1.65 1.45 1.45 1.42

Figures in percentage (%)

	1.01
JSW Steels Limited	0.93
Oil And Natural Gas Corporation Limited	
Hindalco Industries Limited	0.91
Adani Ports And Special Economic Zone Limited	0.86
Dr Reddy Laboratories	0.84
Britannia Industries Limited	0.84
Tech Mahindra Limited	0.83
Bajaj Auto Limited	0.79
IndusInd Bank Limited	0.78
Eicher Motors Limited	0.77
Cipla Limited FV 2	0.77
Coal India Limited	0.77
Tata Consumer Products Ltd	0.73
Apollo Hospitals Enterprise Limited	0.71
Wipro Limited	0.71
Bajaj Finserv Limited	0.71
Divis Laboratories Limited	0.67
HDFC Standard Life Insurance Company Limited	0.54
Hero Motocorp Limited	0.54
UPL Limited	0.53
Bharat Petroleum Corporation Limited	0.52
SBI Life Insurance Company Limited	0.50
MMI, Deposits, CBLO & Others	0.39
-	0.33
Trep-01 Jun 2023 Cash & Cash Equivalent	0.13
	U.20
Asset Allocation Fund	
C	15 50
Government Securities	15.58
6.99% GOI 2051 (MD 15/12/2051)	3.26
0% STRIPS GOI 2061 (MD 22/08/2029)	1.64
0% STRIPS GOI 2040(MD 02/01/2028)	1.64
0% STRIPS GOI 2040(MD 02/07/2028)	1.58
0% STRIPS GOI 2040(MD 02/01/2029)	1.53
0% STRIPS GOI 2061 (MD 22/02/2030)	1.32
7.54% GOI 2036 (MD 23/05/2036)	1.16
0% STRIPS GOI 2033(MD 10/05/2029)	1.14
0% STRIPS GOI 2033(MD 10/11/2029)	1.10
0% STRIPS GOI 2061 (MD 22/08/2027)	1.09
0% STRIPS GOI 2061 (MD 22/08/2027) 7.88% GOI 2030 (MD 19/03/2030)	1.09 0.09
0% STRIPS GOI 2061 (MD 22/08/2027)	1.09
0% STRIPS GOI 2061 (MD 22/08/2027) 7.88% GOI 2030 (MD 19/03/2030)	1.09 0.09
0% STRIPS GOI 2061 (MD 22/08/2027) 7.88% GOI 2030 (MD 19/03/2030) 8.28% GOI (MD 15/02/2032)	1.09 0.09 0.02 3.24
0% STRIPS 60I 2061 (MD 22/08/2027) 7.88% 60I 2030 (MD 19/03/2030) 8.28% 60I (MD 15/02/2032) Corporate Debt Tata Ind Ltd. Zero Coupon (6.69% XIRR) NCD (MD 16/01/2026)	1.09 0.09 0.02 3.24 1.43
0% STRIPS 60I 2061 (MD 22/08/2027) 7.88% 60I 2030 (MD 19/03/2030) 8.28% 60I (MD 15/02/2032) Corporate Debt Tata Ind Ltd. Zero Coupon (6.69% XIRR) NCD (MD 16/01/2026) 8.40% Power Grid Corporation NCD (MD 27/05/2030) [I	1.09 0.09 0.02 3.24 1.43
0% STRIPS 60I 2061 (MD 22/08/2027) 7.88% 60I 2030 (MD 19/03/2030) 8.28% 60I (MD 15/02/2032) Corporate Debt Tata Ind Ltd. Zero Coupon (6.69% XIRR) NCD (MD 16/01/2026) 8.40% Power Grid Corporation NCD (MD 27/05/2030) [I 8.40% Nuclear Power Corp 0f India Ltd (B)	1.09 0.09 0.02 3.24 1.43
0% STRIPS 60I 2061 (MD 22/08/2027) 7.88% 60I 2030 (MD 19/03/2030) 8.28% 60I (MD 15/02/2032) Corporate Debt Tata Ind Ltd. Zero Coupon (6.69% XIRR) NCD (MD 16/01/2026) 8.40% Nuclear Power Corp 0f India Ltd (B) (MD 28/11/2026) Se	1.09 0.09 0.02 3.24 1.43 L] 0.53 0.43
0% STRIPS 60I 2061 (MD 22/08/2027) 7.88% 60I 2030 (MD 19/03/2030) 8.28% 60I (MD 15/02/2032) Corporate Debt Tata Ind Ltd. Zero Coupon (6.69% XIRR) NCD (MD 16/01/2026) 8.40% Power Grid Corporation NCD (MD 27/05/2030) [I 8.40% Nuclear Power Corp 0f India Ltd (B) (MD 28/11/2026) Se 8.45% HDFC Ltd. NCD MD (18/05/2026) (Series P - 012)	1.09 0.09 0.02 3.24 1.43 L] 0.53 0.43
0% STRIPS 60I 2061 (MD 22/08/2027) 7.88% 60I 2030 (MD 19/03/2030) 8.28% 60I (MD 15/02/2032) Corporate Debt Tata Ind Ltd. Zero Coupon (6.69% XIRR) NCD (MD 16/01/2026) 8.40% Power Grid Corporation NCD (MD 27/05/2030) [I 8.40% Nuclear Power Corp 0f India Ltd (B) (MD 28/11/2026) Se 8.45% HDFC Ltd. NCD MD (18/05/2026) (Series P - 012 8.32% Power Grid Corporation 0f India Ltd NCD	1.09 0.09 0.02 3.24 1.43 L] 0.53 0.43
0% STRIPS 60I 2061 (MD 22/08/2027) 7.88% 60I 2030 (MD 19/03/2030) 8.28% 60I (MD 15/02/2032) Corporate Debt Tata Ind Ltd. Zero Coupon (6.69% XIRR) NCD (MD 16/01/2026) 8.40% Power Grid Corporation NCD (MD 27/05/2030) [I 8.40% Nuclear Power Corp 0f India Ltd (B) (MD 28/11/2026) Se 8.45% HDFC Ltd. NCD MD (18/05/2026) (Series P - 012 8.32% Power Grid Corporation 0f India Ltd NCD (MD 23/12/2030	1.09 0.09 0.02 3.24 1.43 L] 0.53 0.43 2) 0.43
0% STRIPS 60I 2061 (MD 22/08/2027) 7.88% 60I 2030 (MD 19/03/2030) 8.28% 60I (MD 15/02/2032) Corporate Debt Tata Ind Ltd. Zero Coupon (6.69% XIRR) NCD (MD 16/01/2026) 8.40% Nuclear Power Corp 0f India Ltd (B) (MD 28/11/2026) Se 8.45% HDFC Ltd. NCD MD (18/05/2026) (Series P - 012 8.32% Power Grid Corporation 0f India Ltd NCD (MD 23/12/2030 8.49% NTPC Ltd Bonus NCD Part Redemption	1.09 0.09 0.02 3.24 1.43 L] 0.53 0.43 2) 0.43
0% STRIPS 60I 2061 (MD 22/08/2027) 7.88% 60I 2030 (MD 19/03/2030) 8.28% 60I (MD 15/02/2032) Corporate Debt Tata Ind Ltd. Zero Coupon (6.69% XIRR) NCD (MD 16/01/2026) 8.40% Power Grid Corporation NCD (MD 27/05/2030) [I 8.40% Nuclear Power Corp 0f India Ltd (B) (MD 28/11/2026) Se 8.45% HDFC Ltd. NCD MD (18/05/2026) (Series P - 012 8.32% Power Grid Corporation 0f India Ltd NCD (MD 23/12/2030 8.49% NTPC Ltd Bonus NCD Part Redemption MD (25/03/2025) (FV)	1.09 0.09 0.02 3.24 1.43 0.53 0.43 0.22 0.21
0% STRIPS 60I 2061 (MD 22/08/2027) 7.88% 60I 2030 (MD 19/03/2030) 8.28% 60I (MD 15/02/2032) Corporate Debt Tata Ind Ltd. Zero Coupon (6.69% XIRR) NCD (MD 16/01/2026) 8.40% Power Grid Corporation NCD (MD 27/05/2030) [I 8.40% Nuclear Power Corp Of India Ltd (B) (MD 28/11/2026) Se 8.45% HDFC Ltd. NCD MD (18/05/2026) (Series P - 012 8.32% Power Grid Corporation Of India Ltd NCD (MD 23/12/2030 8.49% NTPC Ltd Bonus NCD Part Redemption MD (25/03/2025) (FV) Equity	1.09 0.09 0.02 3.24 1.43 0.53 0.43 2) 0.43 0.22 0.21 78.76
0% STRIPS 60I 2061 (MD 22/08/2027) 7.88% 60I 2030 (MD 19/03/2030) 8.28% 60I (MD 15/02/2032) Corporate Debt Tata Ind Ltd. Zero Coupon (6.69% XIRR) NCD (MD 16/01/2026) 8.40% Nuclear Power Corp Of India Ltd (B) (MD 28/11/2026) Se 8.45% HDFC Ltd. NCD MD (18/05/2026) (Series P - 012 8.32% Power 6rid Corporation Of India Ltd NCD (MD 23/12/2030 8.49% NTPC Ltd Bonus NCD Part Redemption MD (25/03/2025) (FV) Equity Reliance Industries Limited	1.09 0.09 0.02 3.24 1.43 L] 0.53 0.43 2) 0.43 0.22 0.21 78.76 7.76
0% STRIPS 60I 2061 (MD 22/08/2027) 7.88% 60I 2030 (MD 19/03/2030) 8.28% 60I (MD 15/02/2032) Corporate Debt Tata Ind Ltd. Zero Coupon (6.69% XIRR) NCD (MD 16/01/2026) 8.40% Nuclear Power Corp Of India Ltd (B) (MD 28/11/2026) Se 8.45% HDFC Ltd. NCD MD (18/05/2026) (Series P - 012 8.32% Power Grid Corporation Of India Ltd NCD (MD 23/12/2030 8.49% NTPC Ltd Bonus NCD Part Redemption MD (25/03/2025) (FV) Equity Reliance Industries Limited HDFC Bank Limited	1.09 0.02 3.24 1.43 1.43 0.53 0.43 0.43 0.22 0.21 78.76 6.87
0% STRIPS 60I 2061 (MD 22/08/2027) 7.88% 60I 2030 (MD 19/03/2030) 8.28% 60I (MD 15/02/2032) Corporate Debt Tata Ind Ltd. Zero Coupon (6.69% XIRR) NCD (MD 16/01/2026) 8.40% Nuclear Power Corp 0f India Ltd (B) (MD 28/11/2026) Se 8.45% HDFC Ltd. NCD MD (18/05/2026) (Series P - 012 8.32% Power Grid Corporation 0f India Ltd NCD (MD 23/12/2030) 8.49% NTPC Ltd Bonus NCD Part Redemption MD (25/03/2025) (FV) Equity Reliance Industries Limited HDFC Bank Limited	1.09 0.09 0.02 3.24 1.43 1.43 0.53 0.43 0.22 0.21 78.76 6.87 6.85
0% STRIPS 60I 2061 (MD 22/08/2027) 7.88% 60I 2030 (MD 19/03/2030) 8.28% 60I (MD 15/02/2032) Corporate Debt Tata Ind Ltd. Zero Coupon (6.69% XIRR) NCD (MD 16/01/2026) 8.40% Nuclear Power Corp Of India Ltd (B) (MD 28/11/2026) Se 8.45% HDFC Ltd. NCD MD (18/05/2026) (Series P - 012 8.32% Power Grid Corporation Of India Ltd NCD (MD 23/12/2030 8.49% NTPC Ltd Bonus NCD Part Redemption MD (25/03/2025) (FV) Equity Reliance Industries Limited HDFC Bank Limited ICICI Bank Limited	1.09 0.02 3.24 1.43 L] 0.53 0.43 0.22 0.21 78.76 6.87 6.85 4.26
0% STRIPS 60I 2061 (MD 22/08/2027) 7.88% 60I 2030 (MD 19/03/2030) 8.28% 60I (MD 15/02/2032) Corporate Debt Tata Ind Ltd. Zero Coupon (6.69% XIRR) NCD (MD 16/01/2026) 8.40% Nuclear Power Corp Of India Ltd (B) (MD 28/11/2026) Se 8.40% Nuclear Power Corp Of India Ltd (B) (MD 28/11/2026) Se 8.45% HDFC Ltd. NCD MD (18/05/2026) (Series P - 012 8.32% Power Grid Corporation Of India Ltd NCD (MD 23/12/2030 8.49% NTPC Ltd Bonus NCD Part Redemption MD (25/03/2025) (FV) Equity Reliance Industries Limited HDFC Bank Limited Infosys Limited Housing Development Finance Corporation	1.09 0.09 0.02 3.24 1.43 1.1 0.53 0.43 0.22 0.21 78.76 6.85 4.26 4.23
0% STRIPS 60I 2061 (MD 22/08/2027) 7.88% 60I 2030 (MD 19/03/2030) 8.28% 60I (MD 15/02/2032) Corporate Debt Tata Ind Ltd. Zero Coupon (6.69% XIRR) NCD (MD 16/01/2026) 8.40% Nuclear Power Corp 0f India Ltd (B) (MD 28/11/2026) Se 8.40% Nuclear Power Corp 0f India Ltd (B) (MD 28/11/2026) Se 8.45% HDFC Ltd. NCD MD (18/05/2026) (Series P - 012 8.32% Power Grid Corporation 0f India Ltd NCD (MD 23/12/2030 8.49% NTPC Ltd Bonus NCD Part Redemption MD (25/03/2025) (FV) Equity Reliance Industries Limited HDFC Bank Limited Infosys Limited Infosys Limited Housing Development Finance Corporation Larsen And Toubro Limited	1.09 0.09 0.02 3.24 1.43 0.53 0.43 0.22 0.21 78.76 6.87 6.85 4.26 4.23 3.60
0% STRIPS 60I 2061 (MD 22/08/2027) 7.88% 60I 2030 (MD 19/03/2030) 8.28% 60I (MD 15/02/2032) Corporate Debt Tata Ind Ltd. Zero Coupon (6.69% XIRR) NCD (MD 16/01/2026) 8.40% Nuclear Coupon (6.69% XIRR) NCD (MD 28/11/2026) 8.40% Nuclear Power Corp 0f India Ltd (B) (MD 28/11/2026) Se 8.45% HDFC Ltd. NCD MD (18/05/2026) (Series P - 012 8.32% Power forid Corporation 0f India Ltd NCD (MD 23/12/2030) 8.49% NTPC Ltd Bonus NCD Part Redemption MD (25/03/2025) (FV) Equity Reliance Industries Limited HDFC Bank Limited Infosys Limited Infosys Limited Housing Development Finance Corporation Larsen And Toubro Limited ITC Limited	1.09 0.09 0.02 3.24 1.43 1.43 0.53 0.43 0.22 0.21 78.76 6.87 6.85 4.26 4.23 3.60 3.43
0% STRIPS 60I 2061 (MD 22/08/2027) 7.88% 60I 2030 (MD 19/03/2030) 8.28% 60I (MD 15/02/2032) Corporate Debt Tata Ind Ltd. Zero Coupon (6.69% XIRR) NCD (MD 16/01/2026) 8.40% Nuclear Power Corp Of India Ltd (B) (MD 28/11/2026) Se 8.45% HDFC Ltd. NCD MD (18/05/2026) (Series P - 012 8.23% Power Grid Corporation Of India Ltd NCD (MD 23/12/2030 8.49% NTPC Ltd Bonus NCD Part Redemption MD (25/03/2025) (FV) Equity Reliance Industries Limited HDFC Bank Limited Infosys Limited Housing Development Finance Corporation Larsen And Toubro Limited ITC Limited Hindustan Unilever Limited	1.09 0.09 0.02 3.24 1.43 1.43 0.53 0.43 0.22 0.21 78.76 6.87 6.85 4.26 4.23 3.60 3.43 2.65
0% STRIPS 60I 2061 (MD 22/08/2027) 7.88% 60I 2030 (MD 19/03/2030) 8.28% 60I (MD 15/02/2032) Corporate Debt Tata Ind Ltd. Zero Coupon (6.69% XIRR) NCD (MD 16/01/2026) 8.40% Nuclear Power Corp 0f India Ltd (B) (MD 28/11/2026) Se 8.45% HDFC Ltd. NCD MD (18/05/2026) (Series P - 012 8.23% Power Grid Corporation Df India Ltd NCD (MD 23/12/2030) 8.49% NUFC Ltd Bonus NCD Part Redemption MD (25/03/2025) (FV) Equity Reliance Industries Limited HDFC Bank Limited Infosys Limited Housing Development Finance Corporation Larsen And Toubro Limited ITC Limited Hindustan Unilever Limited Hindustan Unilever Limited	1.09 0.09 0.02 3.24 1.43 1.43 0.53 0.43 0.22 0.21 78.76 6.87 6.85 4.26 4.23 3.60 3.43 2.65 2.60
0% STRIPS 60I 2061 (MD 22/08/2027) 7.88% 60I 2030 (MD 19/03/2030) 8.28% 60I (MD 15/02/2032) Corporate Debt Tata Ind Ltd. Zero Coupon (6.69% XIRR) NCD (MD 16/01/2026) 8.40% Power Grid Corporation NCD (MD 27/05/2030) [I 8.40% Nuclear Power Corp 0f India Ltd (B) (MD 28/11/2026) Se 8.45% HDFC Ltd. NCD MD (18/05/2026) (Series P - 012 8.32% Power Grid Corporation of India Ltd NCD (MD 23/12/2030 8.49% NTPC Ltd Bonus NCD Part Redemption MD (25/03/2025) (FV) Equity Reliance Industries Limited HDFC Bank Limited [ICICI Bank Limited Infosys Limited Hindustan Unilever Limited ITC Limited Hindustan Unilever Limited Tata Consultancy Services Limited Kotak Mahindra Bank Limited	1.09 0.09 0.02 3.24 1.43 1.3 0.43 0.43 0.43 0.22 0.21 78.76 6.87 4.26 4.23 3.60 3.43 2.65 2.60 2.08
0% STRIPS 60I 2061 (MD 22/08/2027) 7.88% 60I 2030 (MD 19/03/2030) 8.28% 60I (MD 15/02/2032) Corporate Debt Tata Ind Ltd. Zero Coupon (6.69% XIRR) NCD (MD 16/01/2026) 8.40% Nuclear Power Corp Of India Ltd (B) (MD 28/11/2026) Se 8.40% Nuclear Power Corp Of India Ltd (B) (MD 28/11/2026) Se 8.45% HDFC Ltd. NCD MD (18/05/2026) (Series P - 012 8.32% Power Grid Corporation Of India Ltd NCD (MD 23/12/2030 8.49% NTPC Ltd Bonus NCD Part Redemption MD (25/03/2025) (FV) Equity Reliance Industries Limited HDFC Bank Limited Infosys Limited Housing Development Finance Corporation Larsen And Toubro Limited Tata Consultancy Services Limited Kotak Mahindra Bank Limited Axis Bank Limited	1.09 0.09 0.02 3.24 1.43 0.53 0.43 0.22 0.21 78.76 6.85 4.26 4.23 3.60 3.43 2.65 2.60 2.08 2.01
0% STRIPS 60I 2061 (MD 22/08/2027) 7.88% 60I 2030 (MD 19/03/2030) 8.28% 60I (MD 15/02/2032) Corporate Debt Tata Ind Ltd. Zero Coupon (6.69% XIRR) NCD (MD 16/01/2026) 8.40% Nuclear Power Corp 0f India Ltd (B) (MD 28/11/2026) Se 8.45% HDFC Ltd. NCD MD (18/05/2026) (Series P - 012 8.32% Power Grid Corporation 0f India Ltd NCD (MD 23/12/2030 8.49% NTPC Ltd Bonus NCD Part Redemption MD (25/03/2025) (FV) Equity Reliance Industries Limited HDFC Bank Limited IIGIC Bank Limited IIGIC Bank Limited IIGIC Bank Limited IIGIC Bank United IITC Limited IITC Limited ITC Limited Hudustan Unilever Limited Kotak Mahindra Bank Limited Axis Bank Limited State Bank 0f India	1.09 0.09 0.02 3.24 1.43 0.53 0.43 0.22 0.21 78.76 7.76 6.87 6.87 4.26 4.23 3.60 3.43 2.65 2.08 2.01 1.93
0% STRIPS 60I 2061 (MD 22/08/2027) 7.88% 60I 2030 (MD 19/03/2030) 8.28% 60I (MD 15/02/2032) Corporate Debt Tata Ind Ltd. Zero Coupon (6.69% XIRR) NCD (MD 16/01/2026) 8.40% Nuclear Power Corp Of India Ltd (B) (MD 28/11/2026) Se 8.45% HDFC Ltd. NCD MD (18/05/2026) (Series P - 012 8.32% Power Grid Corporation Of India Ltd NCD (MD 23/12/2030 8.49% NTPC Ltd Bonus NCD Part Redemption MD (25/03/2025) (FV) Equity Reliance Industries Limited HDFC Bank Limited Infosys Limited Infosys Limited Housing Development Finance Corporation Larsen And Toubro Limited Hindustan Unilever Limited Kotak Mahindra Bank Limited Kotak Mahindra Bank Limited State Bank Limited Ultratech Cement Limited	1.09 0.09 0.02 3.24 1.43 0.53 0.43 0.22 0.21 78.76 6.87 6.85 4.26 7.76 6.85 4.23 3.60 3.43 2.65 2.60 2.08 2.01 1.93 1.82
0% STRIPS 60I 2061 (MD 22/08/2027) 7.88% 60I 2030 (MD 19/03/2030) 8.28% 60I (MD 15/02/2032) Corporate Debt Tata Ind Ltd. Zero Coupon (6.69% XIRR) NCD (MD 16/01/2026) 8.40% Nuclear Power Corp 0f India Ltd (B) (MD 28/11/2026) Se 8.45% HDFC Ltd. NCD MD (18/05/2026) (Series P - 012 8.32% Power Grid Corporation 0f India Ltd NCD (MD 23/12/2030 8.49% NTPC Ltd Bonus NCD Part Redemption MD (25/03/2025) (FV) Equity Reliance Industries Limited HDFC Bank Limited Infosys Limited Infosys Limited Infosys Limited ITC Limited Housing Development Finance Corporation Larsen And Toubro Limited Tata Consultancy Services Limited Kotak Mahindra Bank Limited Xis Bank Limited State Bank 0f India Ultratech Cement Limited Bharti Airtel Limited	1.09 0.09 0.02 3.24 1.43 1.43 0.53 0.43 0.22 0.21 78.76 6.87 6.85 4.26 4.23 3.60 3.43 2.65 2.66 2.08 2.01 1.93 1.82 1.81
0% STRIPS 60I 2061 (MD 22/08/2027) 7.88% 60I 2030 (MD 19/03/2030) 8.28% 60I (MD 15/02/2032) Corporate Debt Tata Ind Ltd. Zero Coupon (6.69% XIRR) NCD (MD 16/01/2026) 8.40% Nuclear Power Corp 0f India Ltd (B) (MD 28/11/2026) Se 8.45% HDFC Ltd. NCD MD (18/05/2026) (Series P - 012 8.32% Power Grid Corporation 0f India Ltd NCD (MD 23/12/2030 8.49% NTPC Ltd Bonus NCD Part Redemption MD (25/03/2025) (FV) Equity Reliance Industries Limited HDFC Bank Limited Infosys Limited Infosys Limited IICL Bank Limited IITC Limited Hindustan Unilever Limited Kotak Mahindra Bank Limited Kotak Mahindra Bank Limited Ultratech Cement Limited Bharti Airtel Limited Bajaj Finance Limited	1.09 0.09 0.02 3.24 1.43 1.43 0.53 0.43 0.22 0.21 78.76 6.87 6.85 4.26 4.23 3.60 3.43 2.65 2.60 2.08 2.01 1.93 1.82 1.81 1.51
0% STRIPS 60I 2061 (MD 22/08/2027) 7.88% 60I 2030 (MD 19/03/2030) 8.28% 60I (MD 15/02/2032) Corporate Debt Tata Ind Ltd. Zero Coupon (6.69% XIRR) NCD (MD 16/01/2026) 8.40% Nuclear Power Corp 0f India Ltd (B) (MD 28/11/2026) Se 8.45% HDFC Ltd. NCD MD (18/05/2026) (Series P - 012 8.32% Power Grid Corporation Of India Ltd NCD (MD 23/12/2030 8.49% NTPC Ltd Bonus NCD Part Redemption MD (25/03/2025) (FV) Equity Reliance Industries Limited HDFC Bank Limited ICICI Bank Limited Infosys Limited Housing Development Finance Corporation Larsen And Toubro Limited Tata Consultancy Services Limited Kotak Mahindra Bank Limited Axis Bank Limited Bharti Airtel Limited Bharti Airtel Limited Bharti Airtel Limited Bharti Airtel Limited Mahindra And Mahindra Limited	1.09 0.09 0.02 3.24 1.43 0.53 0.43 0.22 0.21 78.76 7.76 6.87 6.85 4.26 4.23 3.60 3.43 2.65 2.08 2.01 1.93 1.81 1.51
0% STRIPS 60I 2061 (MD 22/08/2027) 7.88% 60I 2030 (MD 19/03/2030) 8.28% 60I (MD 15/02/2032) Corporate Debt Tata Ind Ltd. Zero Coupon (6.69% XIRR) NCD (MD 16/01/2026) 8.40% Nuclear Power Corp 0f India Ltd (B) (MD 28/11/2026) Se 8.45% HDFC Ltd. NCD MD (18/05/2026) (Series P - 012 8.32% Power Grid Corporation 0f India Ltd NCD (MD 23/12/2030 8.49% NTPC Ltd Bonus NCD Part Redemption MD (25/03/2025) (FV) Equity Reliance Industries Limited HDFC Bank Limited ICICI Bank Limited IICICI Bank Limited IICICI Bank Limited IITC Limited Hindustan Unilever Limited Tata Consultancy Services Limited Kotak Mahindra Bank Limited Axis Bank Limited State Bank 0f India Uttratech Cement Limited Bharti Airtel Limited Mainidra And Mahindra Limited Maruti Suzuki India Limited	1.09 0.09 0.02 3.24 1.43 0.43 0.43 0.22 0.21 78.76 6.87 6.85 4.26 4.23 3.60 3.43 2.65 2.08 2.01 1.93 1.82 1.81 1.43
0% STRIPS 60I 2061 (MD 22/08/2027) 7.88% 60I 2030 (MD 19/03/2030) 8.28% 60I (MD 15/02/2032) Corporate Debt Tata Ind Ltd. Zero Coupon (6.69% XIRR) NCD (MD 16/01/2026) 8.40% Nuclear Power Corp 0f India Ltd (B) (MD 28/11/2026) Se 8.45% HDFC Ltd. NCD MD (18/05/2026) (Series P - 012 8.32% Power Grid Corporation Of India Ltd NCD (MD 23/12/2030 8.49% NTPC Ltd Bonus NCD Part Redemption MD (25/03/2025) (FV) Equity Reliance Industries Limited HDFC Bank Limited Infosys Limited Infosys Limited Infosys Limited ITC Limited ITC Limited ITC Limited Kotak Mahindra Bank Limited Xotak Mahindra Bank Limited Mahindra And Mahindra Limited Mahindra And Mahindra Limited Manti Suzuki India Limited	1.09 0.09 0.02 3.24 1.43 0.53 0.43 0.22 0.21 78.76 7.76 6.87 6.85 4.26 2.60 2.61 1.93 1.82 1.81 1.51 1.43 1.43 1.43
0% STRIPS 60I 2061 (MD 22/08/2027) 7.88% 60I 2030 (MD 19/03/2030) 8.28% 60I (MD 15/02/2032) Corporate Debt Tata Ind Ltd. Zero Coupon (6.69% XIRR) NCD (MD 16/01/2026) 8.40% Nuclear Power Corp Of India Ltd (B) (MD 28/11/2026) Se 8.45% HDFC Ltd. NCD MD (18/05/2026) (Series P - 012 8.32% Power forid Corporation Of India Ltd NCD (MD 23/12/2030 8.49% NTPC Ltd Bonus NCD Part Redemption MD (25/03/2025) (FV) Equity Reliance Industries Limited HDFC Bank Limited Infosys Limited Infosys Limited Housing Development Finance Corporation Larsen And Toubro Limited Tata Consultancy Services Limited Kotak Mahindra Bank Limited State Bank Limited Bharti Airtel Limited Bharti Airtel Limited Maruti Suzuki India Limited Maruti Suzuki India Limited Kotak Mahindra Limited	1.09 0.09 0.02 3.24 1.43 0.53 0.43 0.22 0.21 78.76 7.76 6.87 6.85 4.23 3.60 3.43 2.65 2.60 2.08 2.01 1.93 1.82 1.81 1.51 1.42 1.23 1.19
0% STRIPS 60I 2061 (MD 22/08/2027) 7.88% 60I 2030 (MD 19/03/2030) 8.28% 60I (MD 15/02/2032) Corporate Debt Tata Ind Ltd. Zero Coupon (6.69% XIRR) NCD (MD 16/01/2026) 8.40% Nuclear Power Corp Of India Ltd (B) (MD 28/11/2026) Se 8.45% HDFC Ltd. NCD MD (18/05/2026) (Series P - 012 8.32% Power Grid Corporation Of India Ltd NCD (MD 23/12/2030 8.49% NTPC Ltd Bonus NCD Part Redemption MD (25/03/2025) (FV) Equity Reliance Industries Limited HDFC Bank Limited ICICI Bank Limited ICICI Bank Limited ICICI Bank Limited ICICI Bank Limited ITC Limited Housing Development Finance Corporation Larsen And Toubro Limited ITC Limited Hindustan Unilever Limited Xats Bank Limited State Bank Of India Ultratech Cement Limited Bharti Airtel Limited Bharti Airtel Limited Mahindra And Mahindra Limited Sun Pharmaceuticals Industries Limited HCL Technologies Limited Bharat Electronics Limited	1.09 0.09 0.02 3.24 1.43 0.53 0.43 0.22 0.21 78.76 6.87 6.85 4.23 3.60 3.43 2.65 2.66 2.01 1.93 1.82 1.81 1.51 1.43 1.42 1.23 1.19 1.15
0% STRIPS 60I 2061 (MD 22/08/2027) 7.88% 60I 2030 (MD 19/03/2030) 8.28% 60I (MD 15/02/2032) Corporate Debt Tata Ind Ltd. Zero Coupon (6.69% XIRR) NCD (MD 16/01/2026) 8.40% Nuclear Power Corp 0f India Ltd (B) (MD 28/11/2026) Se 8.45% HDFC Ltd. NCD MD (18/05/2026) (Series P - 012 8.32% Power Grid Corporation Of India Ltd NCD (MD 23/12/2030 8.49% NTPC Ltd Bonus NCD Part Redemption MD (25/03/2025) (FV) Equity Reliance Industries Limited HDFC Bank Limited [ICICI Bank Limited IICICI Bank Limited IICICI Bank Limited IITC Limited IITC Limited IITC Limited Bharti Airtel Limited State Bank 0f India Ultratech Cement Limited Bharti Airtel Limited Bharti Airtel Limited Mahindra And Mahindra Limited Maruti Suzuki India Limited HCL Technologies Limited HCL Technologies Limited HCL Technologies Limited ICICI Bhard Limited Bharta Electronics Limited	1.09 0.09 0.02 3.24 1.43 0.43 0.43 0.22 0.21 78.76 7.76 6.85 4.26 4.23 3.60 3.43 2.65 2.01 1.93 1.82 1.81 1.51 1.43 1.42 1.23 1.19 1.15 1.09
0% STRIPS 60I 2061 (MD 22/08/2027) 7.88% 60I 2030 (MD 19/03/2030) 8.28% 60I (MD 15/02/2032) Corporate Debt Tata Ind Ltd. Zero Coupon (6.69% XIRR) NCD (MD 16/01/2026) 8.40% Nuclear Power Corp 0f India Ltd (B) (MD 28/11/2026) Se 8.45% HDFC Ltd. NCD MD (18/05/2026) (Series P - 012 8.32% Power Grid Corporation Of India Ltd NCD (MD 23/12/2030 8.49% NTPC Ltd Bonus NCD Part Redemption MD (25/03/2025) (FV) Equity Reliance Industries Limited HDFC Bank Limited ICICI Bank Limited ICICI Bank Limited IIfC Limited Hindustan Unilever Limited Tata Consultancy Services Limited Kotak Mahindra Bank Limited Xis Bank Limited State Bank 0f India Ultratech Cement Limited Bharti Airtel Limited Maruti Suzuki India Limited Maruti Suzuki India Limited Maruti Suzuki India Limited Bharta Electronics Limited IACI Second Services Limited HCL Technologies Limited IACI Second Services Limited Maruti Suzuki India Limited Maruti Suzuki India Limited Akaindra And Mahindra Limited Sun Pharmaceuticals Industries Limited IACI Technologies Limited Acisan Paints Limited	1.09 0.09 0.02 3.24 1.43 0.43 0.43 0.22 0.21 78.76 7.76 6.87 6.85 4.26 4.23 3.60 3.43 2.65 2.01 1.93 1.82 1.81 1.51 1.43 1.42 1.23 1.15 1.09 1.03
0% STRIPS G0I 2061(MD 22/08/2027) 7.88% G0I 2030 (MD 19/03/2030) 8.28% G0I (MD 15/02/2032) Corporate Debt Tata Ind Ltd. Zero Coupon (6.69% XIRR) NCD (MD 16/01/2026) 8.40% Power Grid Corporation NCD (MD 27/05/2030) [I 8.40% Nuclear Power Corp Of India Ltd (B) (MD 28/11/2026) Se 8.45% HDFC Ltd. NCD MD (18/05/2026) (Series P - 012 8.32% Power Grid Corporation Of India Ltd NCD (MD 23/12/2030 8.49% NTPC Ltd Bonus NCD Part Redemption MD (25/03/2025) (FV) Equity Reliance Industries Limited HDFC Bank Limited Infosys Limited HOE Bank Limited Infosys Limited Housing Development Finance Corporation Larsen And Toubro Limited Tata Consultancy Services Limited Kotak Mahindra Bank Limited Kotak Mahindra Bank Limited Axis Bank Limited Bharti Airtel Limited Bharti Airtel Limited Mahindra And Mahindra Limited Maruti Suzuki India Limited Maruti Suzuki India Limited Maruti Suzuki India Limited Maruti Suzuki India Limited HCL Technologies Limited Tata Motors Limited	1.09 0.09 0.02 3.24 1.43 0.43 0.43 0.22 0.21 78.76 7.76 6.85 4.26 4.23 3.60 3.43 2.65 2.01 1.93 1.82 1.81 1.51 1.43 1.42 1.23 1.19 1.15 1.09

1.23 1.20

1.06

Power Grid Corporation Of India Limited

Nestle India Limited

Adani Enterprises Limited

Deven Critic Comparison Of the Hard State	0.00
Power Grid Corporation Of India Limited Westlife Foodworld Limited	0.83
Cipla Limited FV 2	0.73
Dabur India Limited	0.72
Tata Power Company Limited Honeywell Automation India Ltd	0.68
SBI Life Insurance Company Limited	0.67
Tech Mahindra Limited	0.66
Tata Steel Limited	0.66
Wipro Limited	0.58
Mahindra Logistics Limited Sona BLW Precision Forgings Limited	0.57
Indian Oil Corporation Limited	0.55
Oil And Natural Gas Corporation Limited	0.48
HDFC Standard Life Insurance Company Limited	0.46
Cholamandalam Investment And Finance Company	0.45
Limited Shree Cement Limited	0.44
Ashok Leyland Limited Fv 1	0.43
Bajaj Auto Limited	0.42
Britannia Industries Limited	0.41
SBI Cards And Payments Services Limited	0.41
ICICI Lombard General Insurance Company Limited Tata Consumer Products Ltd	0.40
Divis Laboratories Limited	0.40
UPL Limited	0.35
PI Industries Limited	0.28
Bharat Forge Limited FV 2	0.25
ACC Limited	0.25
Page Industries Limited Crompton Greaves Consumer Electricals Limited	0.18
Zee Entertainment Enterprises Limited	0.18
MMI, Deposits, CBL0 & Others	2.42
Trep-01 Jun 2023	1.18
Nippon India ETF Bank Bees	0.93
Cash & Cash Equivalent	0.32
MNC Fund	
Equity	99.16
Hindustan Unilever Limited	7.52
Hindustan Unilever Limited Nestle India Limited	7.52 7.47
Hindustan Unilever Limited Nestle India Limited Glaxosmithkline Pharmaceuticals Limited	7.52 7.47 7.25
Hindustan Unilever Limited Nestle India Limited Glaxosmithkline Pharmaceuticals Limited Maruti Suzuki India Limited	7.52 7.47 7.25 7.24
Hindustan Unilever Limited Nestle India Limited Glaxosmithkline Pharmaceuticals Limited	7.52 7.47 7.25
Hindustan Unilever Limited Nestle India Limited Glaxosmithkline Pharmaceuticals Limited Maruti Suzuki India Limited Oracle Financial Services Software Limited Honeywell Automation India Ltd Gmm Pfaudler Limited	7.52 7.47 7.25 7.24 5.54 4.99 4.85
Hindustan Unilever Limited Nestle India Limited Glaxosmithkline Pharmaceuticals Limited Maruti Suzuki India Limited Oracle Financial Services Software Limited Honeywell Automation India Ltd Gmm Pfaudler Limited Abbott India Ltd	7.52 7.47 7.25 7.24 5.54 4.99 4.85 4.66
Hindustan Unilever Limited Nestle India Limited Glaxosmithkline Pharmaceuticals Limited Maruti Suzuki India Limited Oracle Financial Services Software Limited Honeywell Automation India Ltd Gmm Pfaudler Limited Abbott India Ltd EPL Limited	7.52 7.47 7.25 7.24 5.54 4.99 4.85 4.66 4.61
Hindustan Unilever Limited Nestle India Limited Glaxosmithkline Pharmaceuticals Limited Maruti Suzuki India Limited Oracle Financial Services Software Limited Honeywell Automation India Ltd Gmm Pfaudler Limited Abbott India Ltd EPL Limited Mphasis Limited	7.52 7.47 7.25 7.24 5.54 4.99 4.85 4.66 4.61 4.03
Hindustan Unilever Limited Nestle India Limited Glaxosmithkline Pharmaceuticals Limited Maruti Suzuki India Limited Oracle Financial Services Software Limited Honeywell Automation India Ltd Gmm Pfaudler Limited Abbott India Ltd EPL Limited	7.52 7.47 7.25 7.24 5.54 4.99 4.85 4.66 4.61
Hindustan Unilever Limited Nestle India Limited Glaxosmithkline Pharmaceuticals Limited Maruti Suzuki India Limited Oracle Financial Services Software Limited Honeywell Automation India Ltd Gmm Pfaudler Limited Abbott India Ltd EPL Limited Mphasis Limited ABB India Limited	7.52 7.47 7.25 7.24 5.54 4.99 4.85 4.66 4.61 4.03 3.86
Hindustan Unilever Limited Nestle India Limited Glaxosmithkline Pharmaceuticals Limited Maruti Suzuki India Limited Oracle Financial Services Software Limited Honeywell Automation India Ltd Gmm Pfaudler Limited Abbott India Ltd EPL Limited Mphasis Limited ABB India Limited Whirlpool Of India Limited Siemens Limited	7.52 7.47 7.25 7.24 4.99 4.85 4.66 4.61 4.03 3.86 3.31 3.26 2.57
Hindustan Unilever Limited Nestle India Limited Glaxosmithkline Pharmaceuticals Limited Maruti Suzuki India Limited Oracle Financial Services Software Limited Honeywell Automation India Ltd Gmm Pfaudler Limited Abbott India Ltd EPL Limited Mphasis Limited Mbhrgool Of India Limited Siemens Limited Crisil Limited 3M India Ltd	7.52 7.47 7.25 7.24 4.99 4.85 4.66 4.61 4.03 3.86 3.31 3.26 2.57 2.42
Hindustan Unilever Limited Nestle India Limited Glaxosmithkline Pharmaceuticals Limited Maruti Suzuki India Limited Oracle Financial Services Software Limited Honeywell Automation India Ltd Gmm Pfaudler Limited Abbott India Ltd EPL Limited Mphasis Limited Mbridgool Of India Limited Siemens Limited Crisil Limited 3M India Ltd Blue Dart Express Ltd	7.52 7.47 7.25 7.24 4.99 4.85 4.66 4.61 4.03 3.86 3.31 3.26 2.57 2.42 2.38
Hindustan Unilever Limited Nestle India Limited Glaxosmithkline Pharmaceuticals Limited Maruti Suzuki India Limited Oracle Financial Services Software Limited Honeywell Automation India Ltd Gmm Pfaudler Limited Abbott India Ltd EPL Limited Mphasis Limited Mphasis Limited ABB India Limited Siemens Limited Crisil Limited 3M India Ltd Blue Dart Express Ltd United Spirits Limited	7.52 7.47 7.25 7.24 5.54 4.99 4.85 4.66 4.61 4.03 3.86 3.31 3.26 2.57 2.42 2.38 2.24
Hindustan Unilever Limited Nestle India Limited Glaxosmithkline Pharmaceuticals Limited Maruti Suzuki India Limited Oracle Financial Services Software Limited Honeywell Automation India Ltd Gmm Pfaudler Limited Abbott India Ltd EPL Limited Mphasis Limited Mbridgool Of India Limited Siemens Limited Crisil Limited 3M India Ltd Blue Dart Express Ltd	7.52 7.47 7.25 7.24 4.99 4.85 4.66 4.61 4.03 3.86 3.31 3.26 2.57 2.42 2.38
Hindustan Unilever Limited Nestle India Limited Glaxosmithkline Pharmaceuticals Limited Maruti Suzuki India Limited Oracle Financial Services Software Limited Honeywell Automation India Ltd Grmn Pfaudler Limited Abbott India Ltd EPL Limited Mphasis Limited ABB India Limited Whirlpool Of India Limited Siemens Limited 3M India Ltd Blue Dart Express Ltd United Spirits Limited Bosch Limited Timken India Limited Wabco India Limited	7.52 7.47 7.25 7.24 5.54 4.99 4.85 4.66 4.61 4.03 3.86 3.31 3.26 2.57 2.42 2.38 2.24 2.12
Hindustan Unilever Limited Nestle India Limited Glaxosmithkline Pharmaceuticals Limited Maruti Suzuki India Limited Oracle Financial Services Software Limited Honeywell Automation India Ltd Grmm Pfaudler Limited Abbott India Ltd EPL Limited Mphasis Limited Whirlpool Of India Limited Siemens Limited 3M India Ltd Blue Dart Express Ltd United Spirits Limited Bosch Limited Wabco India Limited Grower India Limited	7.52 7.47 7.25 7.24 4.99 4.85 4.66 4.61 4.03 3.86 3.31 3.26 2.57 2.42 2.38 2.24 2.38 2.24 2.12 1.82 1.68 1.59
Hindustan Unilever Limited Nestle India Limited Glaxosmithkline Pharmaceuticals Limited Maruti Suzuki India Limited Oracle Financial Services Software Limited Honeywell Automation India Ltd Gmm Pfaudler Limited Abbott India Ltd EPL Limited Mphasis Limited Mbhrdpool Of India Limited Siemens Limited Grisil Limited Blue Dart Express Ltd United Spirits Limited Bosch Limited GE Power India Limited Ge Power India Limited Grindwell Norton Limited	7.52 7.47 7.25 7.24 4.99 4.85 4.66 4.61 4.03 3.86 3.31 3.26 2.57 2.42 2.38 2.24 2.12 1.82 1.68 1.59 1.52
Hindustan Unilever Limited Nestle India Limited Glaxosmithkline Pharmaceuticals Limited Oracle Financial Services Software Limited Honeywell Automation India Ltd Gmm Pfaudler Limited Abbott India Ltd EPL Limited Abbott India Limited Mphasis Limited ABB India Limited Crisil Limited Siemens Limited Siemens Limited Blue Dart Express Ltd United Spirits Limited Bosch Limited Grindwell Norton Limited Grindwell Norton Limited	7.52 7.47 7.25 7.24 5.54 4.99 4.85 4.66 4.61 4.03 3.86 3.31 3.26 2.57 2.42 2.38 2.24 2.12 1.82 1.68 1.59 1.52 1.49
Hindustan Unilever Limited Nestle India Limited Glaxosmithkline Pharmaceuticals Limited Maruti Suzuki India Limited Oracle Financial Services Software Limited Honeywell Automation India Ltd Gmm Pfaudler Limited Abbott India Ltd EPL Limited Mphasis Limited Mbhrasis Limited Siemens Limited Crisil Limited Siemens Limited Blue Dart Express Ltd United Spirits Limited Bosch Limited GE Power India Limited GE Power India Limited Grindwell Norton Limited	7.52 7.47 7.25 7.24 4.99 4.85 4.66 4.61 4.03 3.86 3.31 3.26 2.57 2.42 2.38 2.24 2.12 1.82 1.68 1.59 1.52
Hindustan Unilever Limited Nestle India Limited Glaxosmithkline Pharmaceuticals Limited Maruti Suzuki India Limited Oracle Financial Services Software Limited Honeywell Automation India Ltd Grm Pfaudler Limited Abbott India Ltd EPL Limited Mphasis Limited ABB India Limited Whirlpool Of India Limited Siemens Limited 3M India Ltd Blue Dart Express Ltd United Spirits Limited Bosch Limited Timken India Limited Ger Power India Limited Grindwell Norton Limited BASF India Limited BASF India Limited	7.52 7.47 7.25 7.24 5.54 4.99 4.85 4.66 4.61 4.03 3.86 3.31 3.26 2.57 2.42 2.38 2.24 2.12 1.82 1.68 1.59 1.52 1.49 1.40
Hindustan Unilever Limited Nestle India Limited Glaxosmithkline Pharmaceuticals Limited Maruti Suzuki India Limited Oracle Financial Services Software Limited Honeywell Automation India Ltd Grmm Pfaudler Limited Abbott India Ltd EPL Limited Mphasis Limited Mbhasis Limited Mbhasis Limited Whirlpool Of India Limited Siemens Limited Siemens Limited Blue Dart Express Ltd United Spirits Limited Bosch Limited Timken India Limited Wabco India Limited GE Power India Limited GF Power India Limited Grindwell Norton Limited BaSF India Limited Cirindruell Norton Limited Gase India Limited Cummins India Limited FV 2 Kansai Nerolac Paints Limited Bayer Cropscience Limited	7.52 7.47 7.25 7.24 4.99 4.85 4.66 4.61 4.03 3.86 3.31 3.26 2.57 2.42 2.38 2.24 2.24 2.23 2.24 2.12 1.82 1.68 1.59 1.52 1.49 1.40 1.40 1.40 1.40
Hindustan Unilever Limited Nestle India Limited Glaxosmithkline Pharmaceuticals Limited Oracle Financial Services Software Limited Honeywell Automation India Ltd Gmm Pfaudler Limited Abbott India Ltd EPL Limited Abbott India Ltd EPL Limited AbB India Limited Other India Limited Siemens Limited Siemens Limited Siemens Limited Data Express Ltd United Spirits Limited Bosch Limited Grindwell Norton Limited Grindwell Norton Limited Bayer Cropscience Limited Bata India Limited	7.52 7.47 7.25 7.24 5.54 4.99 4.85 4.66 4.61 4.03 3.86 3.31 3.26 2.57 2.42 2.38 2.24 2.12 1.82 1.68 1.59 1.52 1.49 1.40 1.40 1.40 1.40 1.38 1.26
Hindustan Unilever Limited Nestle India Limited Glaxosmithkline Pharmaceuticals Limited Maruti Suzuki India Limited Oracle Financial Services Software Limited Honeywell Automation India Ltd Gmm Pfaudler Limited Abbott India Ltd EPL Limited Abbott India Ltd EPL Limited Abbott India Ltd EPL Limited Mphasis Limited ABB India Limited Whirlpool Of India Limited Siemens Limited Of India Limited Blue Dart Express Ltd United Spirits Limited Bosch Limited Timken India Limited GE Power India Limited Grindwell Norton Limited BASF India Limited Heidelbergcement India Limited Cummins India Limited FV 2 Kansai Nerolac Paints Limited Bayer Cropscience Limited Bayer Cropscience Limited Bayer Cropscience Limited SKF India Limited	7.52 7.47 7.25 7.24 5.54 4.99 4.85 4.66 4.61 4.03 3.86 3.31 3.26 2.57 2.42 2.38 2.24 2.12 1.82 1.68 1.59 1.52 1.49 1.40 1.40 1.40 1.40 1.38 1.26 1.23
Hindustan Unilever Limited Nestle India Limited Glaxosmithkline Pharmaceuticals Limited Maruti Suzuki India Limited Oracle Financial Services Software Limited Honeywell Automation India Ltd Grm Pfaudler Limited Abbott India Ltd EPL Limited Abbott India Ltd EPL Limited Mphasis Limited ABB India Limited Whirlpool Of India Limited Siemens Limited Grish Limited JM India Ltd Blue Dart Express Ltd United Spirits Limited Bosch Limited Timken India Limited Grindwell Norton Limited BASF India Limited Grindwell Norton Limited BASF India Limited Cummins India Limited FV 2 Kansai Nerolac Paints Limited Bayer Cropscience Limited Bayer Cropscience Limited StF India Limited StF India Limited Procter And Gamble Hygiene And Health Care Limited	7.52 7.47 7.25 7.24 5.54 4.99 4.85 4.66 4.61 4.03 3.86 3.31 3.26 2.57 2.42 2.38 2.24 2.12 1.82 1.68 1.59 1.52 1.49 1.40 1.40 1.40 1.40 1.38 1.26 1.23 1.07
Hindustan Unilever Limited Nestle India Limited Glaxosmithkline Pharmaceuticals Limited Maruti Suzuki India Limited Oracle Financial Services Software Limited Honeywell Automation India Ltd Gmm Pfaudler Limited Abbott India Ltd EPL Limited Abbott India Ltd EPL Limited Abbott India Ltd EPL Limited Mphasis Limited ABB India Limited Whirlpool Of India Limited Siemens Limited Of India Limited Blue Dart Express Ltd United Spirits Limited Bosch Limited Timken India Limited GE Power India Limited Grindwell Norton Limited BASF India Limited Heidelbergcement India Limited Cummins India Limited FV 2 Kansai Nerolac Paints Limited Bayer Cropscience Limited Bayer Cropscience Limited Bayer Cropscience Limited SKF India Limited	7.52 7.47 7.25 7.24 5.54 4.99 4.85 4.66 4.61 4.03 3.86 3.31 3.26 2.57 2.42 2.38 2.24 2.12 1.82 1.68 1.59 1.52 1.49 1.40 1.40 1.40 1.40 1.38 1.26 1.23
Hindustan Unilever Limited Nestle India Limited Glaxosmithkline Pharmaceuticals Limited Maruti Suzuki India Limited Oracle Financial Services Software Limited Honeywell Automation India Ltd Grm Pfaudler Limited Abbott India Ltd EPL Limited Abbott India Ltd EPL Limited Mphasis Limited ABB India Limited Whirlpool Of India Limited Siemens Limited 3M India Ltd Blue Dart Express Ltd United Spirits Limited Bosch Limited Timken India Limited Ge Power India Limited Grindwell Norton Limited BASF India Limited BASF India Limited Gummins India Limited FV 2 Kanasi Nerolac Paints Limited Bayer Cropscience Limited Bayer Cropscience Limited Bata India Limited SKF India Limited Procter And Gamble Hygiene And Health Care Limited Colgate Palmolive India Limited	7.52 7.47 7.25 7.24 4.99 4.85 4.66 4.61 4.03 3.86 3.31 3.26 2.57 2.42 2.38 2.24 2.12 1.82 1.68 1.59 1.52 1.49 1.52 1.49 1.40 1.40 1.40 1.40 1.40 1.23 1.07 0.96
Hindustan Unilever Limited Nestle India Limited Glaxosmithkline Pharmaceuticals Limited Maruti Suzuki India Limited Oracle Financial Services Software Limited Honeywell Automation India Ltd Grm Pfaudler Limited Abbott India Ltd EPL Limited Abbott India Ltd EPL Limited Mphasis Limited ABB India Limited Whirlpool Of India Limited Siemens Limited ABI India Limited Blue Dart Express Ltd United Spirits Limited Bosch Limited Timken India Limited Ge Power India Limited Grindwell Norton Limited BASF India Limited BASF India Limited Bass India Limited Pare Cropscience Limited Bayer Cropscience Limited Bata India Limited SKF India Limited SKF India Limited Procter And Gamble Hygiene And Health Care Limited Colgate Palmolive India Limited Goodyear India Limited	7.52 7.47 7.25 7.24 4.99 4.85 4.66 4.61 4.03 3.86 3.31 3.26 2.57 2.42 2.38 2.24 2.12 1.82 1.68 1.59 1.52 1.49 1.52 1.49 1.40 1.40 1.40 1.40 1.40 1.40 1.23 1.07 0.96 0.65
Hindustan Unilever Limited Nestle India Limited Glaxosmithkline Pharmaceuticals Limited Maruti Suzuki India Limited Oracle Financial Services Software Limited Honeywell Automation India Ltd Grm Pfaudler Limited Abbott India Ltd EPL Limited Mphasis Limited Abbott India Ltd EPL Limited Mphasis Limited ABB India Limited Whirlpool Of India Limited Siemens Limited 3M India Ltd Blue Dart Express Ltd United Spirits Limited Bosch Limited Timken India Limited Ge Power India Limited Grindwell Norton Limited BASF India Limited BASF India Limited Gummins India Limited FV 2 Kanasi Nerolac Paints Limited Bayer Cropscience Limited Bayer Cropscience Limited Bayer Cropscience Limited SKF India Limited Procter And Gamble Hygiene And Health Care Limited Colgate Palmolive India Limited Goodyear India Limited MMI, Deposits, CBLO & Others <td>7.52 7.47 7.25 7.24 4.99 4.85 4.66 4.61 3.31 3.26 2.57 2.42 2.38 2.24 2.12 1.82 1.68 1.59 1.52 1.49 1.40 1.40 1.40 1.40 1.40 1.40 1.40 1.40</td>	7.52 7.47 7.25 7.24 4.99 4.85 4.66 4.61 3.31 3.26 2.57 2.42 2.38 2.24 2.12 1.82 1.68 1.59 1.52 1.49 1.40 1.40 1.40 1.40 1.40 1.40 1.40 1.40
Hindustan Unilever Limited Nestle India Limited Glaxosmithkline Pharmaceuticals Limited Maruti Suzuki India Limited Oracle Financial Services Software Limited Honeywell Automation India Ltd Grmn Pfaudler Limited Abbott India Ltd EPL Limited Mphasis Limited Abbott India Ltd EPL Limited Mphasis Limited Mbott India Ltd EPL Limited Mphasis Limited Siemens Limited Siemens Limited Siemens Limited Blue Dart Express Ltd United Spirits Limited Bosch Limited Timken India Limited GE Power India Limited GF Power India Limited Ge Power India Limited BASF India Limited Heidelbergcement India Limited Curamis India Limited FV 2 Kansai Nerolac Paints Limited Bayer Cropscience Limited Bayer Cropscience Limited SKF India Limited Procter And Gamble Hygiene And Health Care Limited Colgate Palmolive India Limited Colgate Palmolive Indi	7.52 7.47 7.25 7.24 4.99 4.85 4.66 4.61 4.03 3.86 3.31 3.26 2.57 2.42 2.38 2.24 2.12 1.82 1.68 1.59 1.52 1.49 1.40 1.40 1.40 1.40 1.40 1.40 1.40 1.38 1.26 1.23 1.07 0.96 0.65

Wabco India Limited 1.68 GE Power India Limited 1.59 Grindwell Norton Limited 1.52 BASF India Limited 1.40 Leidebergcement India Limited 1.40 Cummins India Limited FV 2 1.40 Kansai Nerolac Paints Limited 1.40 Bayer Cropscience Limited 1.23 Bata India Limited 1.26 SKF India Limited 1.23 Procter And Gamble Hygiene And Health Care Limited 0.96 Goodyear India Limited 0.96 Goodyear India Limited 0.655 MMI, Deposits, CBLO & Others 0.84 Trep-01 Jun 2023 0.82 Cash & Cash Equivalent 0.02 Platinum Premier Fund 100.00 Trep-01 Jun 2023 81.655 Cash & Cash Equivalent 18.35		
Grindwell Norton Limited 1.52 BASF India Limited 1.49 Heidelbergcement India Limited 1.40 Curmins India Limited FV 2 1.40 Kansai Nerolac Paints Limited 1.40 Bayer Cropscience Limited 1.38 Bata India Limited 1.26 SKF India Limited 1.23 Procter And Gamble Hygiene And Health Care Limited 1.07 Colgate Palmolive India Limited 0.96 Goodyear India Limited 0.65 MMI, Deposits, CBLO & Others 0.84 Trep-01 Jun 2023 0.82 Cash & Cash Equivalent 0.02 Platinum Premier Fund 100.00 MMI, Deposits, CBLO & Others 100.00 Trep-01 Jun 2023 81.65	Wabco India Limited	1.68
BASF India Limited 1.49 Heidelbergcement India Limited 1.40 Cummins India Limited FV 2 1.40 Kansai Nerolac Paints Limited 1.40 Bayer Cropscience Limited 1.38 Bata India Limited 1.26 SKF India Limited 1.23 Procter And Gamble Hygiene And Health Care Limited 1.07 Colgate Palmolive India Limited 0.96 Goodyear India Limited 0.65 MMI, Deposits, CBLO & Others 0.84 Trep-01 Jun 2023 0.82 Cash & Cash Equivalent 0.02 Platinum Premier Fund 100.00 MMI, Deposits, CBLO & Others 100.00 Trep-01 Jun 2023 81.65	GE Power India Limited	1.59
Joins Mark Eumert India Limited 1.40 Heidelbergcement India Limited 1.40 Cummins India Limited FV 2 1.40 Kansai Nerolac Paints Limited 1.40 Bayer Cropscience Limited 1.38 Bata India Limited FV 2 1.26 SKF India Limited 1.23 Procter And Gamble Hygiene And Health Care Limited 1.07 Colgate Palmolive India Limited 0.96 Goodyear India Limited 0.84 Trep-01 Jun 2023 0.82 Cash & Cash Equivalent 0.02 Platinum Premier Fund MMI, Deposits, CBLO & Others 100.00 Trep-01 Jun 2023 81.65	Grindwell Norton Limited	1.52
Cummins India Limited FV 2 1.40 Kansai Nerolac Paints Limited 1.40 Bayer Cropscience Limited 1.38 Bata India Limited 1.26 SKF India Limited 1.23 Procter And Gamble Hygiene And Health Care Limited 1.07 Colgate Palmolive India Limited 0.96 Goodyear India Limited 0.96 Mul, Deposits, CBLO & Others 0.84 Trep-01 Jun 2023 0.82 Cash & Cash Equivalent 0.02 Platinum Premier Fund MMI, Deposits, CBLO & Others 100.00 Trep-01 Jun 2023 81.65	BASF India Limited	1.49
Kansai Nerolac Paints Limited 1.40 Bayer Cropscience Limited 1.38 Bata India Limited 1.26 SKF India Limited 1.23 Procter And Gamble Hygiene And Health Care Limited 1.07 Colgate Palmolive India Limited 0.96 Goodyear India Limited 0.65 MMI, Deposits, CBL0 & Others 0.84 Trep-01 Jun 2023 0.82 Cash & Cash Equivalent 0.02 Platinum Premier Fund 100.00 MMI, Deposits, CBL0 & Others 100.00	Heidelbergcement India Limited	1.40
Bayer Cropscience Limited 1.38 Bata India Limited 1.26 SKF India Limited 1.23 Procter And Gamble Hygiene And Health Care Limited 1.07 Colgate Palmolive India Limited 0.96 Goodyear India Limited 0.65 MMI, Deposits, CBLO & Others 0.84 Trep-01 Jun 2023 0.82 Cash & Cash Equivalent 0.02 Platinum Premier Fund 100.00 MMI, Deposits, CBLO & Others 100.00 Trep-01 Jun 2023 81.65	Cummins India Limited FV 2	1.40
Bata India Limited 1.26 SKF India Limited 1.23 Procter And Gamble Hygiene And Health Care Limited 1.07 Colgate Palmolive India Limited 0.96 Goodyear India Limited 0.65 MMI, Deposits, CBLO & Others 0.84 Trep-01 Jun 2023 0.82 Cash & Cash Equivalent 0.02 Platinum Premier Fund 100.00 MMI, Deposits, CBLO & Others 100.00 Trep-01 Jun 2023 81.65	Kansai Nerolac Paints Limited	1.40
SKF India Limited 1.23 Procter And Gamble Hygiene And Health Care Limited 1.07 Colgate Palmolive India Limited 0.96 Goodyear India Limited 0.65 MMI, Deposits, CBLO & Others 0.84 Trep-01 Jun 2023 0.82 Cash & Cash Equivalent 0.02 Platinum Premier Fund MMI, Deposits, CBLO & Others 100.00 Trep-01 Jun 2023 81.65	Bayer Cropscience Limited	1.38
Procter And Gamble Hygiene And Health Care Limited 1.07 Colgate Palmolive India Limited 0.96 Goodyear India Limited 0.65 MMI, Deposits, CBLO & Others 0.84 Trep-01 Jun 2023 0.82 Cash & Cash Equivalent 0.02 Platinum Premier Fund MMI, Deposits, CBLO & Others 100.00 Trep-01 Jun 2023 81.65	Bata India Limited	1.26
Colgate Palmolive India Limited 0.96 Goodyear India Limited 0.65 MMI, Deposits, CBL0 & Others 0.84 Trep-01 Jun 2023 0.82 Cash & Cash Equivalent 0.02 Platinum Premier Fund MMI, Deposits, CBL0 & Others 100.00 Trep-01 Jun 2023 81.65	SKF India Limited	1.23
Goodyear India Limited 0.65 MMI, Deposits, CBL0 & Others 0.84 Trep-01 Jun 2023 0.82 Cash & Cash Equivalent 0.02 Platinum Premier Fund MMI, Deposits, CBL0 & Others 100.00 Trep-01 Jun 2023 81.65	Procter And Gamble Hygiene And Health Care Limited	1.07
MMI, Deposits, CBL0 & Others 0.84 Trep-01 Jun 2023 0.82 Cash & Cash Equivalent 0.02 Platinum Premier Fund MMI, Deposits, CBL0 & Others 100.00 Trep-01 Jun 2023 81.65	Colgate Palmolive India Limited	0.96
Trep-01 Jun 2023 0.82 Cash & Cash Equivalent 0.02 Platinum Premier Fund MMI, Deposits, CBLO & Others 100.00 Trep-01 Jun 2023 81.65	Goodyear India Limited	0.65
Cash & Cash Equivalent 0.02 Platinum Premier Fund MMI, Deposits, CBLO & Others 100.00 Trep-01 Jun 2023 81.65	MMI, Deposits, CBLO & Others	0.84
Platinum Premier Fund MMI, Deposits, CBLO & Others 100.00 Trep-01 Jun 2023 81.65	Trep-01 Jun 2023	0.82
MMI, Deposits, CBLO & Others 100.00 Trep-01 Jun 2023 81.65	Cash & Cash Equivalent	0.02
Trep-01 Jun 2023 81.65	Platinum Premier Fund	
	MMI, Deposits, CBLO & Others	100.00
Cash & Cash Equivalent 18.35	Trep-01 Jun 2023	81.65
	Cash & Cash Equivalent	18.35

Platinum Advantage Fund	
Corporate Debt	2.59
8.49% NTPC Ltd Bonus NCD Part Redemption MD (25/03/2025) (Fv)	2.59
MMI, Deposits, CBLO & Others	97.41
Trep-01 Jun 2023	97.29
Cash & Cash Equivalent	0.12
Titanium 1 Fund	
MMI, Deposits, CBLO & Others	100.00
Cash & Cash Equivalent	100.00
Foresight Fund - SP	
MMI, Deposits, CBLO & Others	100.00
Trep-01 Jun 2023 Cash & Cash Equivalent	99.01 0.99
Foresight Fund - FP	
Government Securities	56.93
0% STRIPS GOI 2051(MD 15/12/2025)	9.70
0% STRIPS GOI 2051(MD 15/06/2026)	6.11
0% STRIPS GOI 2033(MD 10/11/2023)	5.72
0% STRIPS GOI 2036(MD 07/06/2023) 0% STRIPS GOI 2036(MD 07/12/2023)	5.36 5.18
0% STRIPS GOI 2036(MD 07/12/2023)	5.01
0% STRIPS GOI 2040(MD 02/07/2023)	3.84
0% STRIPS GOI 2051(MD 15/06/2025)	3.49
0% STRIPS GOI 2040(MD 02/07/2025)	3.36
0% STRIPS GOI 2041 (MD 12/06/2023) 0% STRIPS GOI 2041 (MD 12/12/2023)	3.15 3.05
0% STRIPS 601 2041 (MD 12/12/2023)	2.95
Corporate Debt	35.84
9.30% L&T Infra Debt Fund NCD 0pt:2 (MD 26/06/2024)	7.29
5.45% NTPC Ltd NCD (MD 15/10/2025)	5.48
7.38% Cholamandalam Invt And Fin Co Ltd NCD (MD 31/07/2024)	5.35
9.24% LIC Housing Finance Ltd NCD (MD 30/09/2024)	4.39
4.96% LIC Housing Finance Ltd NCD (MD 14/09/2023)	3.90
9.18% Nuclear Power Corporation Of India Limited (A) (MD 23/	2.95
Tata Ind Ltd. Zero Coupon (6.69% XIRR) NCD (MD 16/01/2026)	1.64
7.00% India Infradebt Ltd NCD (MD 12/11/2025)	1.35
9.37% Power Finance Corporation Ltd NCD	1.02
(MD 19/08/2024) 7.33% LIC Housing Finance Ltd NCD (MD 12/02/2025)	0.71
5.72% LIC Housing Finance Ltd NCD (MD 22/02/2023)	0.71
8.49% L&T Infra Debt Fund Ltd NCD (MD 28/01/2025)	0.55
8.49% NTPC Ltd Bonus NCD Part Redemption	0.50
MD (25/03/2025) (FV(MMI, Deposits, CBL0 & Others	7.23
Trep-01 Jun 2023	5.41
Cash & Cash Equivalent	1.82
Pension Nourish Fund	
Government Securities	40.64
7.26% GOI 2032 (MD 22/08/2032)	12.73
6.99% GOI 2051 (MD 15/12/2051)	10.95
6.54% GOI 2032 (MD 17/01/2032)	8.09
7.54% GOI 2036 (MD 23/05/2036) 8.30% GOI 2040 (MD 02/07/2040)	4.33
7.40% GOI 2062 (MD 19/09/2062)	1.44
	40.62
Corporate Debt 5.75% Sundaram Finance Ltd. NCD (MD 07/05/2024)	9.60
7.13% LIC Housing Finance Ltd NCD (MD 28/11/2031)	9.60
8.22% NABARD GOI NCD Pmayg-Pb-2 (MD 13/12/2028)	4.36
8.30% IRFC NCD (MD 25/03/2029)	4.36
8.70% Power Finance Corporation Ltd. NCD (MD 14/05/2025)	4.27
7.68% Power Finance Corporation Ltd (MD 15/07/2030) SR 201	2.83
10.70% IRFC NCD (MD 11/09/2023)	2.81
7.44% Power Finance Corpn. Ltd. NCD (MD 11/06/2027)	2.79

Figures in percentage (%)

8.49% NTPC Ltd Bonus NCD Part Redemption MD (25/03/2025) (FV)	0.01
Equity	9.87
Reliance Industries Limited	1.01
HDFC Bank Limited	0.83
ICICI Bank Limited	0.80
Infosys Limited Housing Development Finance Corporation	0.61
ITC Limited	0.40
Tata Consultancy Services Limited	0.38
Axis Bank Limited	0.29
Kotak Mahindra Bank Limited	0.28
State Bank Of India	0.27
Hindustan Unilever Limited	0.27
Larsen And Toubro Limited	0.26
Bharti Airtel Limited	0.21
Bajaj Finance Limited	0.18
Maruti Suzuki India Limited Asian Paints Limited	0.17
Tata Motors Limited	0.16
Sun Pharmaceuticals Industries Limited	0.14
Titan Company Limited	0.14
NTPC Limited	0.11
HCL Technologies Limited	0.11
Tata Steel Limited	0.11
Ultratech Cement Limited	0.11
SBI Life Insurance Company Limited	0.10
Power Grid Corporation Of India Limited	0.10
Ambuja Cements Limited	0.09
Mahindra And Mahindra Limited	0.09
Nestle India Limited	0.09
IndusInd Bank Limited	0.09
Bharat Electronics Limited Archean Chemicals Limited	0.08
Cipla Limited FV 2	0.08
Tech Mahindra Limited	0.08
DLF Limited	0.07
Eicher Motors Limited	0.07
Adani Ports And Special Economic Zone Limited	0.06
Bajaj Finserv Limited	0.06
Oil And Natural Gas Corporation Limited	0.06
JSW Steels Limited	0.06
Apollo Hospitals Enterprise Limited	0.06
Hindalco Industries Limited	0.06
Dr Reddy Laboratories	0.06
Wipro Limited Tata Consumer Products Ltd	0.06
Glaxosmithkline Pharmaceuticals Limited	0.05
Zee Entertainment Enterprises Limited	0.05
Coal India Limited	0.05
Life Insurance Corporation Of India	0.05
ACC Limited	0.05
HDFC Standard Life Insurance Company Limited	0.05
UPL Limited	0.05
Tata Power Company Limited	0.04
Godrej Consumer Products Limited	0.04
Cholamandalam Investment And Finance	0.04
Company Limited Trent Ltd	0.04
Shriram Transport Finance Company Limited	0.04
Britannia Industries Limited	0.04
Dabur India Limited	0.04
Bharat Petroleum Corporation Limited	0.04
PI Industries Limited	0.04
GAIL (India) Limited	0.03
Indian Oil Corporation Limited	0.03
Bajaj Electricals Limited	0.03
Crompton Greaves Consumer Electricals Limited	0.03
Ashok Leyland Limited Fv 1	0.03
Bharat Forge Limited FV 2 Max Financial Services Limited	0.02
IVIAA I ITIATICIAL SELVICES LITTILEA	0.02
MMI, Deposits, CBLO & Others	8.86
Trep-01 Jun 2023	6.82
Cash & Cash Equivalent	2.03
Pension Growth Fund	
Government Securities	44.35
7.18% State Developement Loan-Maharashtra2022	12.10
(MD 28/06/2029)	12.10

7.59% GOI 2029 (MD 20/03/2029)	8.74
7.54% GOI 2036 (MD 23/05/2036) 6.99% GOI 2051 (MD 15/12/2051)	7.06
7.26% GOI 2032 (MD 22/08/2032)	6.69 4.94
7.40% GOI 2052 (MD 22/06/2052) 7.40% GOI 2062 (MD 19/09/2062)	2.51
8.17% GOI 2044 (MD 01/12/2044)	1.36
6.01% GOI 2028 (MD 25/03/2028)	0.96
Corporate Debt	32.48
8.375% Exim Bank MD 24/07/2025 (SR. S 02-2025)	8.41
8.025% LIC Housing Finance Ltd NCD (MD 23/03/2033)	6.09
5.27% NABARD NCD SR 22B (MD 23/07/2024) 7.52% NHPC Ltd NCD SR-V2 STRRP A (MD 06/06/2023)	4.75 4.37
8.00% HDFC Ltd. NCD Aa-009 MD (27/07/2032)	4.05
8.70% Power Finance Corporation Ltd. NCD	
(MD 14/05/2025)	1.99
8.51% NABARD NCD (MD 19/12/2033) Series Ltif 3C	1.58
9.70% L&T Infra Debt Fund Ltd NCD (MD 10/06/2024)	1.24
Option	1.24
Equity	19.34
Reliance Industries Limited	2.03
HDFC Bank Limited	1.60
ICICI Bank Limited	1.44
Infosys Limited	1.07
Housing Development Finance Corporation	0.92
ITC Limited Tata Consultancy Services Limited	0.79
Axis Bank Limited	0.72
Hindustan Unilever Limited	0.02
Kotak Mahindra Bank Limited	0.57
State Bank Of India	0.55
Larsen And Toubro Limited	0.52
Bharti Airtel Limited	0.44
Bajaj Finance Limited	0.33
Asian Paints Limited	0.33
Maruti Suzuki India Limited	0.32
Tata Motors Limited	0.28
Sun Pharmaceuticals Industries Limited HCL Technologies Limited	0.27
Mahindra And Mahindra Limited	0.20
Tata Steel Limited	0.24
NTPC Limited	0.23
Titan Company Limited	0.23
Power Grid Corporation Of India Limited	0.20
SBI Life Insurance Company Limited	0.19
Ambuja Cements Limited	0.18
Archean Chemicals Limited	0.17
Bharat Electronics Limited Tech Mahindra Limited	0.17
Eicher Motors Limited	0.16
Nestle India Limited	0.16
Cipla Limited FV 2	0.16
Ultratech Cement Limited	0.15
IndusInd Bank Limited	0.15
DLF Limited	0.15
JSW Steels Limited	0.12
Hindalco Industries Limited	0.12
Oil And Natural Gas Corporation Limited	0.12
Britannia Industries Limited	0.11
Wipro Limited	0.11
HDFC Standard Life Insurance Company Limited Dr Reddy Laboratories	0.11
Zee Entertainment Enterprises Limited	0.11
UPL Limited	0.11
ACC Limited	0.10
Tata Consumer Products Ltd	0.10
Adani Ports And Special Economic Zone Limited	0.10
Bajaj Finserv Limited	0.10
Life Insurance Corporation Of India	0.10
Glaxosmithkline Pharmaceuticals Limited	0.10
Coal India Limited	0.09
Godrej Consumer Products Limited	0.09
Cholamandalam Investment And Finance Company Limited	0.09
Trent Ltd	0.09
Apollo Hospitals Enterprise Limited	0.09
Tata Power Company Limited	0.09
Dabur India Limited	0.08
	0.07
Bajaj Electricals Limited	
Bharat Petroleum Corporation Limited	0.07
	0.07 0.07 0.07

Shriram Transport Finance Company Limited	0.06
Ashok Leyland Limited Fv 1	0.05
PI Industries Limited	0.05
Bharat Forge Limited FV 2	0.05
Max Financial Services Limited	0.04
Crompton Greaves Consumer Electricals Limited	0.04
MMI, Deposits, CBLO & Others	3.84
Trep-01 Jun 2023	1.17
Cash & Cash Equivalent	2.67
Pension Enrich Fund	
Government Securities	36.97
7.26% GOI 2032 (MD 22/08/2032)	10.05
7.54% GOI 2036 (MD 23/05/2036)	6.36
6.54% GOI 2032 (MD 17/01/2032)	5.94
7.40% GOI 2062 (MD 19/09/2062)	4.52
8.28% GOI 2027 (MD 21/09/2027)	3.68
6.99% GOI 2051 (MD 15/12/2051)	2.75
8.60% GOI 2028 (MD 02/06/2028)	1.87
9.15% GOI 2024 (MD 14/11/2024)	1.81
Corporate Debt	24.55
9.25% Power Grid Corporation Ltd NCD (MD 09/03/2027)	9.26
8.12% Export Import Bank Of India NCD	5.20
	4.39
(MD 25/04/2031) SR-T02	
5.27% NABARD NCD Sr 22B (MD 23/07/2024)	3.42
8.51% NABARD NCD (MD 19/12/2033) Series Ltif 3C	1.89
8.05% NTPC Ltd NCD (MD 05/05/2026)-Series 60	1.78
8.55% HDFC Ltd NCD (MD 27/03/2029)	0.92
0.33/01br c Etd Neb (Mb 27/03/2023)	0.52
8.49% L&T Infra Debt Fund Ltd NCD (MD 28/01/2025)	0.89
8.02% BPCL Ltd NCD (MD 11/03/2024)	0.88
9.70% L&T Infra Debt Fund Ltd NCD (MD 10/06/2024)	0.67
Option	0.07
8.25% Indian Railway Fin Corp NCD (MD 28/02/2024)	0.44
Equity	34.25
Reliance Industries Limited	3.70
HDFC Bank Limited	2.78
ICICI Bank Limited	2.65
Infosys Limited	2.00
intego Ennicod	
Housing Development Finance Corporation	1.58
Housing Development Finance Corporation	1.58
Housing Development Finance Corporation ITC Limited	1.58 1.41
Housing Development Finance Corporation ITC Limited Tata Consultancy Services Limited	1.58 1.41 1.33
Housing Development Finance Corporation ITC Limited Tata Consultancy Services Limited Axis Bank Limited	1.58 1.41 1.33 1.13
Housing Development Finance Corporation ITC Limited Tata Consultancy Services Limited	1.58 1.41 1.33
Housing Development Finance Corporation ITC Limited Tata Consultancy Services Limited Axis Bank Limited	1.58 1.41 1.33 1.13
Housing Development Finance Corporation ITC Limited Tata Consultancy Services Limited Axis Bank Limited Kotak Mahindra Bank Limited	1.58 1.41 1.33 1.13 1.02 0.98
Housing Development Finance Corporation ITC Limited Tata Consultancy Services Limited Axis Bank Limited Kotak Mahindra Bank Limited Hindustan Unilever Limited State Bank Of India	1.58 1.41 1.33 1.13 1.02 0.98 0.95
Housing Development Finance Corporation ITC Limited Tata Consultancy Services Limited Axis Bank Limited Kotak Mahindra Bank Limited Hindustan Unilever Limited State Bank Of India Larsen And Toubro Limited	1.58 1.41 1.33 1.13 1.02 0.98 0.95 0.91
Housing Development Finance Corporation ITC Limited Tata Consultancy Services Limited Axis Bank Limited Kotak Mahindra Bank Limited Hindustan Unilever Limited State Bank Of India Larsen And Toubro Limited Bharti Airtel Limited	1.58 1.41 1.33 1.13 1.02 0.98 0.95 0.91 0.75
Housing Development Finance Corporation ITC Limited Tata Consultancy Services Limited Axis Bank Limited Kotak Mahindra Bank Limited Hindustan Unilever Limited State Bank Of India Larsen And Toubro Limited Bharti Airtel Limited Bajaj Finance Limited	1.58 1.41 1.33 1.13 1.02 0.98 0.95 0.91 0.75 0.58
Housing Development Finance Corporation ITC Limited Tata Consultancy Services Limited Axis Bank Limited Kotak Mahindra Bank Limited Hindustan Unilever Limited State Bank Of India Larsen And Toubro Limited Bharti Airtel Limited	1.58 1.41 1.33 1.13 1.02 0.98 0.95 0.91 0.75
Housing Development Finance Corporation ITC Limited Tata Consultancy Services Limited Axis Bank Limited Kotak Mahindra Bank Limited Hindustan Unilever Limited State Bank Of India Larsen And Toubro Limited Bharti Airtel Limited Bajaj Finance Limited	1.58 1.41 1.33 1.13 1.02 0.98 0.95 0.91 0.75 0.58
Housing Development Finance Corporation ITC Limited Tata Consultancy Services Limited Axis Bank Limited Kotak Mahindra Bank Limited Hindustan Unilever Limited State Bank Of India Larsen And Toubro Limited Bharti Airtel Limited Bajaj Finance Limited Maruti Suzuki India Limited Asian Paints Limited	1.58 1.41 1.33 1.13 1.02 0.98 0.95 0.91 0.75 0.58 0.55 0.55
Housing Development Finance Corporation ITC Limited Tata Consultancy Services Limited Axis Bank Limited Kotak Mahindra Bank Limited Hindustan Unilever Limited State Bank Of India Larsen And Toubro Limited Bharti Airtel Limited Bajaj Finance Limited Maruti Suzuki India Limited Asian Paints Limited Tata Motors Limited	1.58 1.41 1.33 1.02 0.98 0.95 0.91 0.75 0.58 0.55 0.55 0.55
Housing Development Finance Corporation ITC Limited Tata Consultancy Services Limited Axis Bank Limited Kotak Mahindra Bank Limited Hindustan Unilever Limited State Bank Of India Larsen And Toubro Limited Bharti Airtel Limited Bajaj Finance Limited Maruti Suzuki India Limited Asian Paints Limited Tata Motors Limited Sun Pharmaceuticals Industries Limited	1.58 1.41 1.33 1.02 0.98 0.95 0.91 0.75 0.58 0.55 0.55 0.55 0.50 0.47
Housing Development Finance Corporation ITC Limited Tata Consultancy Services Limited Axis Bank Limited Kotak Mahindra Bank Limited Hindustan Unilever Limited State Bank Of India Larsen And Toubro Limited Bharti Airtel Limited Bajaj Finance Limited Maruti Suzuki India Limited Asian Paints Limited Tata Motors Limited Sun Pharmaceuticals Industries Limited HCL Technologies Limited	1.58 1.41 1.33 1.13 1.02 0.98 0.95 0.95 0.55 0.55 0.55 0.55 0.50 0.47 0.46
Housing Development Finance Corporation ITC Limited Tata Consultancy Services Limited Axis Bank Limited Kotak Mahindra Bank Limited Hindustan Unilever Limited State Bank Of India Larsen And Toubro Limited Bharti Airtel Limited Bharti Airtel Limited Maruti Suzuki India Limited Asian Paints Limited Tata Motors Limited HCL Technologies Limited Titan Company Limited	1.58 1.41 1.33 1.13 1.02 0.98 0.95 0.91 0.75 0.58 0.55 0.55 0.55 0.55 0.50 0.47 0.46 0.43
Housing Development Finance Corporation ITC Limited Tata Consultancy Services Limited Axis Bank Limited Kotak Mahindra Bank Limited Hindustan Unilever Limited State Bank Of India Larsen And Toubro Limited Bharti Airtel Limited Bajaj Finance Limited Maruti Suzuki India Limited Asian Paints Limited Tata Motors Limited Sun Pharmaceuticals Industries Limited HCL Technologies Limited Titan Company Limited Tata Steel Limited	1.58 1.41 1.33 1.13 1.02 0.98 0.95 0.95 0.55 0.55 0.55 0.55 0.50 0.47 0.46
Housing Development Finance Corporation ITC Limited Tata Consultancy Services Limited Axis Bank Limited Kotak Mahindra Bank Limited Hindustan Unilever Limited State Bank Of India Larsen And Toubro Limited Bharti Airtel Limited Bharti Airtel Limited Maruti Suzuki India Limited Asian Paints Limited Tata Motors Limited HCL Technologies Limited Titan Company Limited	1.58 1.41 1.33 1.13 1.02 0.98 0.95 0.91 0.75 0.58 0.55 0.55 0.55 0.55 0.50 0.47 0.46 0.43
Housing Development Finance Corporation ITC Limited Tata Consultancy Services Limited Axis Bank Limited Kotak Mahindra Bank Limited Hindustan Unilever Limited State Bank Of India Larsen And Toubro Limited Bharti Airtel Limited Bajaj Finance Limited Maruti Suzuki India Limited Asian Paints Limited Tata Motors Limited Sun Pharmaceuticals Industries Limited HCL Technologies Limited Titan Company Limited Tata Steel Limited	1.58 1.41 1.33 1.13 0.98 0.95 0.91 0.75 0.58 0.55 0.55 0.55 0.55 0.47 0.46 0.43 0.42
Housing Development Finance Corporation ITC Limited Tata Consultancy Services Limited Axis Bank Limited Kotak Mahindra Bank Limited Hindustan Unilever Limited State Bank Of India Larsen And Toubro Limited Bharti Airtel Limited Bharti Airtel Limited Maruti Suzuki India Limited Asian Paints Limited Tata Motors Limited Sun Pharmaceuticals Industries Limited HCL Technologies Limited Titan Company Limited Tata Steel Limited Mahindra And Mahindra Limited NTPC Limited	1.58 1.41 1.33 1.02 0.98 0.95 0.91 0.75 0.58 0.55 0.55 0.55 0.50 0.47 0.46 0.43 0.42 0.41 0.40
Housing Development Finance Corporation ITC Limited Tata Consultancy Services Limited Axis Bank Limited Kotak Mahindra Bank Limited Hindustan Unilever Limited State Bank Of India Larsen And Toubro Limited Bharti Airtel Limited Bharti Airtel Limited Maruti Suzuki India Limited Asian Paints Limited Tata Motors Limited Tata Motors Limited HCL Technologies Limited HCL Technologies Limited Tata Steel Limited Mahindra And Mahindra Limited NTPC Limited Kirloskar Oil Engines Limited	1.58 1.41 1.33 1.13 0.98 0.95 0.91 0.75 0.58 0.55 0.55 0.55 0.50 0.47 0.46 0.43 0.42 0.41 0.40 0.36
Housing Development Finance Corporation ITC Limited Tata Consultancy Services Limited Axis Bank Limited Kotak Mahindra Bank Limited Hindustan Unilever Limited State Bank Of India Larsen And Toubro Limited Bharti Airtel Limited Bajaj Finance Limited Maruti Suzuki India Limited Asian Paints Limited Tata Motors Limited Sun Pharmaceuticals Industries Limited HCL Technologies Limited Tata Steel Limited Mahindra And Mahindra Limited Mirloskar Oil Engines Limited Power Grid Corporation Of India Limited	1.58 1.41 1.33 1.02 0.98 0.95 0.91 0.75 0.58 0.55 0.55 0.55 0.55 0.50 0.47 0.46 0.43 0.42 0.41 0.40 0.36 0.35
Housing Development Finance Corporation ITC Limited Tata Consultancy Services Limited Axis Bank Limited Kotak Mahindra Bank Limited Hindustan Unilever Limited State Bank Of India Larsen And Toubro Limited Bharti Airtel Limited Bharti Airtel Limited Bajaj Finance Limited Maruti Suzuki India Limited Asian Paints Limited Tata Motors Limited Tata Motors Limited HCL Technologies Limited Titan Company Limited Tata Steel Limited Mahindra And Mahindra Limited Mirloskar Oil Engines Limited Power Grid Corporation Of India Limited Ultratech Cement Limited	1.58 1.41 1.33 1.02 0.98 0.95 0.55 0.55 0.55 0.55 0.50 0.47 0.46 0.43 0.42 0.41 0.40 0.36 0.35 0.33
Housing Development Finance Corporation ITC Limited Tata Consultancy Services Limited Axis Bank Limited Kotak Mahindra Bank Limited Hindustan Unilever Limited State Bank Of India Larsen And Toubro Limited Bharti Airtel Limited Bajaj Finance Limited Maruti Suzuki India Limited Asian Paints Limited Tata Motors Limited Sun Pharmaceuticals Industries Limited HCL Technologies Limited Tata Steel Limited Mahindra And Mahindra Limited Mirloskar Oil Engines Limited Power Grid Corporation Of India Limited	1.58 1.41 1.33 1.02 0.98 0.95 0.91 0.75 0.58 0.55 0.55 0.55 0.55 0.50 0.47 0.46 0.43 0.42 0.41 0.40 0.36 0.35
Housing Development Finance Corporation ITC Limited Tata Consultancy Services Limited Axis Bank Limited Kotak Mahindra Bank Limited Hindustan Unilever Limited State Bank Of India Larsen And Toubro Limited Bharti Airtel Limited Bharti Airtel Limited Bajaj Finance Limited Maruti Suzuki India Limited Asian Paints Limited Tata Motors Limited Tata Motors Limited HCL Technologies Limited Titan Company Limited Tata Steel Limited Mahindra And Mahindra Limited Mirloskar Oil Engines Limited Power Grid Corporation Of India Limited Ultratech Cement Limited	1.58 1.41 1.33 1.02 0.98 0.95 0.55 0.55 0.55 0.55 0.50 0.47 0.46 0.43 0.42 0.41 0.40 0.36 0.35 0.33
Housing Development Finance Corporation ITC Limited Tata Consultancy Services Limited Axis Bank Limited Kotak Mahindra Bank Limited Hindustan Unilever Limited State Bank Of India Larsen And Toubro Limited Bharti Airtel Limited Bajaj Finance Limited Maruti Suzuki India Limited Asian Paints Limited Tata Motors Limited Gun Pharmaceuticals Industries Limited HCL Technologies Limited Tata Steel Limited Tata Steel Limited Mahindra And Mahindra Limited Mirloskar Oil Engines Limited Power Grid Corporation Of India Limited Ultratech Cement Limited	1.58 1.41 1.33 1.02 0.98 0.95 0.55 0.55 0.55 0.55 0.55 0.47 0.46 0.43 0.42 0.41 0.40 0.36 0.33 0.32 0.30
Housing Development Finance Corporation ITC Limited Tata Consultancy Services Limited Axis Bank Limited Kotak Mahindra Bank Limited Hindustan Unilever Limited State Bank Of India Larsen And Toubro Limited Bharti Airtel Limited Bharti Airtel Limited Maruti Suzuki India Limited Asian Paints Limited Tata Motors Limited Tata Motors Limited HCL Technologies Limited Titan Company Limited Tata Steel Limited Mahindra And Mahindra Limited NTPC Limited Kirloskar Oil Engines Limited Power Grid Corporation Of India Limited Ultratech Cement Limited Mestle India Limited Bharat Electronics Limited	1.58 1.41 1.33 1.02 0.98 0.95 0.91 0.75 0.58 0.55 0.50 0.47 0.46 0.43 0.42 0.41 0.40 0.36 0.35 0.32 0.30 0.29
Housing Development Finance Corporation ITC Limited Tata Consultancy Services Limited Axis Bank Limited Kotak Mahindra Bank Limited Hindustan Unilever Limited State Bank Of India Larsen And Toubro Limited Bharti Airtel Limited Bharti Airtel Limited Maruti Suzuki India Limited Asian Paints Limited Tata Motors Limited Tata Motors Limited HCL Technologies Limited HCL Technologies Limited Tata Steel Limited Mahindra And Mahindra Limited NTPC Limited NTPC Limited Fower Grid Corporation Of India Limited Ultratech Cement Limited Mestle India Limited Bharat Electronics Limited Tech Mahindra Limited	1.58 1.41 1.33 1.13 0.98 0.95 0.91 0.75 0.58 0.55 0.50 0.47 0.46 0.43 0.42 0.41 0.40 0.36 0.35 0.33 0.32 0.30 0.29 0.28
Housing Development Finance Corporation ITC Limited Tata Consultancy Services Limited Axis Bank Limited Kotak Mahindra Bank Limited Hindustan Unilever Limited State Bank Of India Larsen And Toubro Limited Bharti Airtel Limited Bajaj Finance Limited Maruti Suzuki India Limited Asian Paints Limited Tata Motors Limited Tata Motors Limited Tata Motors Limited Tata Steel Limited Titan Company Limited Tata Steel Limited Mahindra And Mahindra Limited Mirloskar Oil Engines Limited Ultratech Cement Limited Anabuja Cements Limited Nestle India Limited Restel India Limited Tata Electronics Limited Nestle India Limited Kirloskar Oil Engines Limited Mahindra And Mahindra Limited Ultratech Cement Limited Anabuja Cements Limited Fech Mahindra Limited Cipla Limited FV 2	1.58 1.41 1.33 1.02 0.98 0.95 0.91 0.75 0.58 0.55 0.55 0.55 0.50 0.47 0.46 0.43 0.42 0.41 0.40 0.35 0.33 0.32 0.32 0.32 0.28 0.28
Housing Development Finance Corporation ITC Limited Tata Consultancy Services Limited Axis Bank Limited Kotak Mahindra Bank Limited Hindustan Unilever Limited State Bank Of India Larsen And Toubro Limited Bharti Airtel Limited Bajaj Finance Limited Maruti Suzuki India Limited Asian Paints Limited Tata Motors Limited Maruti Suzuki India Limited HCL Technologies Limited Tata Steel Limited Tata Steel Limited Mahindra And Mahindra Limited Mirloskar Oil Engines Limited NTPC Limited Kirloskar Oil Engines Limited Power Grid Corporation Of India Limited Ultratech Cement Limited Anabuja Cements Limited Tech Mahindra Limited Ela Limited Sun Pharmaceutices Limited Anabuja Cements Limited Sun Pharmaceutices Limited Bharat Electronics Limited Ela Limited Ela Limited Sun Pharmaceutices Limited Sun Life Insurance Company Limited	1.58 1.41 1.33 1.02 0.98 0.95 0.59 0.55 0.55 0.55 0.55 0.50 0.47 0.46 0.43 0.42 0.41 0.40 0.35 0.35 0.33 0.32 0.30 0.29 0.28 0.28
Housing Development Finance Corporation ITC Limited Tata Consultancy Services Limited Axis Bank Limited Kotak Mahindra Bank Limited Hindustan Unilever Limited State Bank Of India Larsen And Toubro Limited Bharti Airtel Limited Bajaj Finance Limited Maruti Suzuki India Limited Asian Paints Limited Tata Motors Limited Tata Motors Limited Tata Motors Limited Tata Steel Limited Titan Company Limited Tata Steel Limited Mahindra And Mahindra Limited Mirloskar Oil Engines Limited Ultratech Cement Limited Anabuja Cements Limited Nestle India Limited Restel India Limited Tata Electronics Limited Nestle India Limited Kirloskar Oil Engines Limited Mahindra And Mahindra Limited Ultratech Cement Limited Anabuja Cements Limited Fech Mahindra Limited Cipla Limited FV 2	1.58 1.41 1.33 1.02 0.98 0.95 0.91 0.75 0.58 0.55 0.55 0.55 0.50 0.47 0.46 0.43 0.42 0.41 0.40 0.35 0.33 0.32 0.32 0.32 0.28 0.28
Housing Development Finance Corporation ITC Limited Tata Consultancy Services Limited Axis Bank Limited Kotak Mahindra Bank Limited Hindustan Unilever Limited State Bank Of India Larsen And Toubro Limited Bharti Airtel Limited Bajaj Finance Limited Maruti Suzuki India Limited Asian Paints Limited Tata Motors Limited Maruti Suzuki India Limited HCL Technologies Limited Tata Steel Limited Tata Steel Limited Mahindra And Mahindra Limited Mirloskar Oil Engines Limited NTPC Limited Kirloskar Oil Engines Limited Power Grid Corporation Of India Limited Ultratech Cement Limited Anabuja Cements Limited Tech Mahindra Limited Ela Limited Sun Pharmaceutices Limited Anabuja Cements Limited Sun Pharmaceutices Limited Bharat Electronics Limited Ela Limited Ela Limited Sun Pharmaceutices Limited Sun Life Insurance Company Limited	1.58 1.41 1.33 1.02 0.98 0.95 0.59 0.55 0.55 0.55 0.55 0.50 0.47 0.46 0.43 0.42 0.41 0.40 0.35 0.35 0.33 0.32 0.30 0.29 0.28 0.28
Housing Development Finance Corporation ITC Limited Tata Consultancy Services Limited Axis Bank Limited Kotak Mahindra Bank Limited Hindustan Unilever Limited State Bank Of India Larsen And Toubro Limited Bharti Airtel Limited Bajaj Finance Limited Maruti Suzuki India Limited Asian Paints Limited Tata Motors Limited Sun Pharmaceuticals Industries Limited HCL Technologies Limited Tata Steel Limited Mahindra And Mahindra Limited Mahindra And Mahindra Limited NTPC Limited Firlan Company Limited Mahindra And Mahindra Limited NTPC Limited Marbuja Cements Limited Nestle India Limited Nestle India Limited Bharat Electronics Limited Tech Mahindra Limited Eipla Limited FV 2 SBI Life Insurance Company Limited Eicher Motors Limited	1.58 1.41 1.33 1.02 0.98 0.95 0.91 0.75 0.55 0.55 0.55 0.55 0.47 0.46 0.43 0.42 0.41 0.40 0.36 0.35 0.33 0.32 0.30 0.29 0.28 0.25 0.25 0.25
Housing Development Finance Corporation ITC Limited Tata Consultancy Services Limited Axis Bank Limited Kotak Mahindra Bank Limited Hindustan Unilever Limited State Bank Of India Larsen And Toubro Limited Bharti Airtel Limited Bajaj Finance Limited Maruti Suzuki India Limited Asian Paints Limited Tata Motors Limited Tata Motors Limited MCL Technologies Limited Titan Company Limited Tata Steel Limited Mahindra And Mahindra Limited NTPC Limited Kirloskar Oil Engines Limited Power Grid Corporation Of India Limited Ultratech Cement Limited Mabindra Elimited Power Grid Corporation Of India Limited Ultratech Cements Limited Power Grid Corporation Of India Limited Dirate Electronics Limited Bharat Electronics Limited Bharat Electronics Limited Bharat Electronics Limited Dirate Mabindra Limited DUR Limited FV 2 SBI Life Insurance Company Limited Eicher Motors Limited DLF Limited	1.58 1.41 1.33 1.02 0.98 0.95 0.91 0.75 0.58 0.55 0.50 0.47 0.46 0.43 0.42 0.41 0.40 0.36 0.35 0.33 0.32 0.32 0.30 0.29 0.28 0.28 0.25 0.25 0.25
Housing Development Finance Corporation ITC Limited Tata Consultancy Services Limited Axis Bank Limited Kotak Mahindra Bank Limited Hindustan Unilever Limited State Bank Of India Larsen And Toubro Limited Bharti Airtel Limited Bharti Airtel Limited Maruti Suzuki India Limited Asian Paints Limited Tata Motors Limited Tata Motors Limited HCL Technologies Limited Tata Steel Limited Marinta And Mahindra Limited NTPC Limited NTPC Limited Bhart Electronics Limited Bhart Electronics Limited Bhart Electronics Limited Bhart Electronics Limited Itech Mahindra Limited Bhart Electronics Limited DLF Limited Bhart Electronics Limited Bhart Electronics Limited Bhart Electronics Limited DLF Limited HICL Technologies Limited	1.58 1.41 1.33 1.13 1.02 0.98 0.95 0.91 0.75 0.58 0.55 0.50 0.47 0.46 0.43 0.42 0.41 0.40 0.36 0.35 0.33 0.32 0.30 0.29 0.28 0.28 0.28 0.25
Housing Development Finance Corporation ITC Limited Tata Consultancy Services Limited Axis Bank Limited Kotak Mahindra Bank Limited Hindustan Unilever Limited State Bank Of India Larsen And Toubro Limited Bharti Airtel Limited Maruti Suzuki India Limited Asian Paints Limited Asian Paints Limited Tata Motors Limited HCL Technologies Limited Tata Steel Limited Mahindra And Mahindra Limited NTPC Limited Power Grid Corporation Of India Limited Power Grid Corporation Of India Limited Bharta Electronics Limited Tate Bharta Electronics Limited Ittrach Cement Limited State India Limited Asian Paints Limited Tate Steel Indies Limited Mahindra And Mahindra Limited NTPC Limited Fitan Company Limited Cipla Limited Bharat Electronics Limited Ittrach Cement Cempany Li	1.58 1.41 1.33 1.02 0.98 0.95 0.55 0.55 0.55 0.55 0.55 0.50 0.47 0.46 0.43 0.42 0.41 0.40 0.35 0.33 0.32 0.30 0.29 0.28 0.28 0.25 0.25 0.25 0.25 0.21 0.21
Housing Development Finance Corporation ITC Limited Tata Consultancy Services Limited Axis Bank Limited Kotak Mahindra Bank Limited Hindustan Unilever Limited State Bank Of India Larsen And Toubro Limited Bharti Airtel Limited Bharti Airtel Limited Maruti Suzuki India Limited Asian Paints Limited Tata Motors Limited Tata Motors Limited HCL Technologies Limited Tata Steel Limited Marinta And Mahindra Limited NTPC Limited NTPC Limited Bhart Electronics Limited Bhart Electronics Limited Bhart Electronics Limited Bhart Electronics Limited Itech Mahindra Limited Bhart Electronics Limited DLF Limited Bhart Electronics Limited Bhart Electronics Limited Bhart Electronics Limited DLF Limited HICL Technologies Limited	1.58 1.41 1.33 1.13 1.02 0.98 0.95 0.91 0.75 0.58 0.55 0.50 0.47 0.46 0.43 0.42 0.41 0.40 0.36 0.35 0.33 0.32 0.30 0.29 0.28 0.28 0.28 0.25
Housing Development Finance Corporation ITC Limited Tata Consultancy Services Limited Axis Bank Limited Kotak Mahindra Bank Limited Hindustan Unilever Limited State Bank Of India Larsen And Toubro Limited Bharti Airtel Limited Maruti Suzuki India Limited Asian Paints Limited Asian Paints Limited Tata Motors Limited HCL Technologies Limited Tata Steel Limited Mahindra And Mahindra Limited NTPC Limited Power Grid Corporation Of India Limited Power Grid Corporation Of India Limited Bharta Electronics Limited Tate Bharta Electronics Limited Ittrach Cement Limited State India Limited Asian Paints Limited Tate Steel Indies Limited Mahindra And Mahindra Limited NTPC Limited Fitan Company Limited Cipla Limited Bharat Electronics Limited Ittrach Cement Cempany Li	1.58 1.41 1.33 1.02 0.98 0.95 0.55 0.55 0.55 0.55 0.55 0.50 0.47 0.46 0.43 0.42 0.41 0.40 0.35 0.33 0.32 0.30 0.29 0.28 0.28 0.25 0.25 0.25 0.25 0.21 0.21
Housing Development Finance Corporation ITC Limited Tata Consultancy Services Limited Axis Bank Limited Kotak Mahindra Bank Limited Hindustan Unilever Limited State Bank Of India Larsen And Toubro Limited Bharti Airtel Limited Bajaj Finance Limited Maruti Suzuki India Limited Asian Paints Limited State Motors Limited Maruti Suzuki India Limited Asian Paints Limited Tata Motors Limited Sun Pharmaceuticals Industries Limited HCL Technologies Limited Titan Company Limited Tata Steel Limited Mahindra And Mahindra Limited NTPC Limited Kirloskar Oil Engines Limited Power Grid Corporation Of India Limited Ultratech Cement Limited Ambuja Cements Limited Nestle India Limited Bharat Electronics Limited Tech Mahindra Limited Cipla Limited FV 2 SBI Life Insurance Company Limited Eicher Motors Limited IndusInd Bank Limited DLF Limited Hindalco Industries Limit	1.58 1.41 1.33 1.02 0.98 0.95 0.55 0.55 0.55 0.55 0.55 0.47 0.46 0.43 0.42 0.41 0.40 0.36 0.33 0.32 0.30 0.29 0.28 0.28 0.25 0.25 0.25 0.25 0.25 0.25 0.25 0.25 0.21 0.20 0.20 0.20
Housing Development Finance Corporation ITC Limited Tata Consultancy Services Limited Axis Bank Limited Kotak Mahindra Bank Limited Hindustan Unilever Limited State Bank Of India Larsen And Toubro Limited Bharti Airtel Limited Maruti Suzuki India Limited Asian Paints Limited Tata Motors Limited State Bank Of India Larsen And Toubro Limited Asian Paints Limited Asian Paints Limited Tata Motors Limited Tata Motors Limited Mitch Suzuki India Limited Mitch Suzuki India Limited Tata Steel Limited Mahindra And Mahindra Limited NTPC Limited Marbia Corporation Of India Limited Nestle India Limited Nestle India Limited Nestle India Limited Ited State Indied Di Larder Company Limited Tech Mahindra Limited Ited State Indied Nestle India Limited DILF Limited IndusInd Bank Limited IndusInd Bank Limited DIF Limited Hindaco Industries Limited NSW Steels Limited NSW Steels Limited NSW Steels Limited	1.58 1.41 1.33 1.02 0.98 0.95 0.55 0.55 0.55 0.55 0.55 0.47 0.46 0.43 0.42 0.41 0.40 0.36 0.35 0.33 0.32 0.30 0.29 0.28 0.28 0.28 0.25 0.21 0.20
Housing Development Finance Corporation ITC Limited Tata Consultancy Services Limited Axis Bank Limited Kotak Mahindra Bank Limited Hindustan Unilever Limited State Bank Of India Larsen And Toubro Limited Bharti Airtel Limited Bajaj Finance Limited Maruti Suzuki India Limited Asian Paints Limited Tata Motors Limited Tata Motors Limited Mt L Technologies Limited Mt C Technologies Limited Tata Steel Limited Mahindra And Mahindra Limited NTPC Limited Kirloskar Oil Engines Limited Power Grid Corporation Of India Limited Ultratech Cement Limited Mabindra Limited Bharat Electronics Limited Tech Mahindra Limited Eicher Motors Limited Induslind Bank Limited DLF Limited Hindalco Industries Limited Hindalco Industries Limited Hindalco Industries Limited Hindalco Industries Limited HDFC Standard Life Insurance Company Limited Godrej Consumer Products Limited	1.58 1.41 1.33 1.02 0.98 0.95 0.91 0.75 0.58 0.55 0.50 0.47 0.46 0.43 0.42 0.41 0.40 0.36 0.35 0.33 0.32 0.30 0.29 0.28 0.28 0.28 0.25 0.21 0.20 0.20 0.20 0.20 0.20 0.20 0.20 0.20 0.20 0.19 0.18
Housing Development Finance Corporation ITC Limited Tata Consultancy Services Limited Axis Bank Limited Kotak Mahindra Bank Limited Hindustan Unilever Limited State Bank Of India Larsen And Toubro Limited Bharti Airtel Limited Maruti Suzuki India Limited Asian Paints Limited Tata Motors Limited Cupharmaceuticals Industries Limited HCL Technologies Limited NTPC Limited NTPC Limited Power Grid Corporation Of India Limited Power Grid Corporation Of India Limited Bharta Electronices Limited Tech Mahindra Limited Ambuja Cements Limited Itech India Limited Bharta Electronices Limited Ultratech Cement Limited Bharta Electronices Limited Itech India Limited Di Lamited Industries Limited Itech India Limited Dita Limited Dit Limited Industries Limited Industries Limited Ited Hindatco Industries Limited HDCT Company Limited Ited Industries Limited Industries Limited Ited HDCT Company Limited Ited Ited Industries Limited Ited Bharat Electronices Limited Industries Limited Industries Limited Ited Industries Limited Ited Git And Natural Gas Corporation Limited Bitannia Industries Limited Britannia Industries Limited	1.58 1.41 1.33 1.02 0.98 0.95 0.91 0.75 0.58 0.55 0.50 0.47 0.46 0.43 0.42 0.41 0.40 0.36 0.35 0.33 0.32 0.30 0.29 0.28 0.28 0.28 0.28 0.28 0.25 0.25 0.25 0.25 0.25 0.21 0.21 0.20 0.21 0.20 0.21 0.21 0.21 0.20 0.21
Housing Development Finance Corporation ITC Limited Tata Consultancy Services Limited Axis Bank Limited Kotak Mahindra Bank Limited Hindustan Unilever Limited State Bank Of India Larsen And Toubro Limited Bharti Airtel Limited Bajaj Finance Limited Maruti Suzuki India Limited Asian Paints Limited Tata Motors Limited Maruti Suzuki India Limited Asian Paints Limited Tata Motors Limited Tata Steel Limited Tata Steel Limited Mahindra And Mahindra Limited NTPC Limited Kirloskar Oil Engines Limited Power Grid Corporation Of India Limited Ultratech Cement Limited Ambuja Cements Limited Nestle India Limited Elcher Motors Limited Tech Mahindra Limited Cipla Limited FV 2 SBI Life Insurance Company Limited Elcher Motors Limited JSW Steels Limited JSW Steels Limited Oil And Natural Gas Corporation Limited Wipro Limited HiDFC Standard Life Insurance Company Li	1.58 1.41 1.33 1.12 0.98 0.95 0.91 0.75 0.55 0.55 0.55 0.50 0.47 0.46 0.43 0.42 0.41 0.40 0.36 0.35 0.33 0.32 0.30 0.29 0.28 0.28 0.25 0.33 0.32 0.30 0.29 0.28 0.28 0.28 0.25 0.21 0.21 0.20 0.20 0.20 0.20 0.20 0.20 0.20 0.20 0.20 0.20 0.20 0.18 0.18 0.17
Housing Development Finance Corporation ITC Limited Tata Consultancy Services Limited Axis Bank Limited Kotak Mahindra Bank Limited Hindustan Unilever Limited State Bank Of India Larsen And Toubro Limited Bharti Airtel Limited Maruti Suzuki India Limited Asian Paints Limited Tata Motors Limited Cupharmaceuticals Industries Limited HCL Technologies Limited NTPC Limited Mahindra And Mahindra Limited Power Grid Corporation Of India Limited Power Grid Corporation Of India Limited Bharta Electronics Limited Tech Mahindra Limited Dita Lambuja Cements Limited Itech Cement Limited Dita Industries Limited Dita Corporation Limited Dita Corporation Limited Dita Corporation Limited Dita Corporation Limited Dita Corporation Limited Dita Corporation Limited Dita Corporation Limited Dita L	1.58 1.41 1.33 1.02 0.98 0.95 0.91 0.75 0.58 0.55 0.50 0.47 0.46 0.43 0.42 0.41 0.40 0.36 0.35 0.33 0.32 0.30 0.29 0.28 0.28 0.28 0.28 0.28 0.25 0.25 0.25 0.25 0.25 0.21 0.21 0.20 0.21 0.20 0.21 0.21 0.21 0.20 0.21

Figures in percentage (%)

Adani Ports And Special Economic Zone Limited	0.17
Zee Entertainment Enterprises Limited	0.17
Life Insurance Corporation Of India	0.17
Glaxosmithkline Pharmaceuticals Limited	0.17
Bajaj Finserv Limited	0.17
Trent Ltd	0.16
Apollo Hospitals Enterprise Limited	0.16
Cholamandalam Investment And Finance Company	0.16
Limited	
Dr Reddy Laboratories	0.16
UPL Limited	0.15
Coal India Limited	0.15
Tata Power Company Limited	0.14
Dabur India Limited	0.13
Bajaj Electricals Limited	0.12
Bharat Petroleum Corporation Limited	0.11
GAIL (India) Limited	0.11
Indian Oil Corporation Limited	0.11
Ashok Leyland Limited Fv 1	0.09
Shriram Transport Finance Company Limited	0.09
PI Industries Limited	0.09
Bharat Forge Limited FV 2	0.09
Max Financial Services Limited	0.07
Crompton Greaves Consumer Electricals Limited	0.07
MMI, Deposits, CBLO & Others	4.23
Trep-01 Jun 2023	2.90
Cash & Cash Equivalent	1.33

Linked Discontinued Policy Fund

Government Securities 79. 364 Days TBill (MD 18/01/2024) 8. 364 Days TBill (MD 02/05/2024) 5. 364 Days TBill (MD 15/06/2023) 5.	
364 Days TBill (MD 02/05/2024) 5.6	
	65
	47
364 Days TBill (MD 29/06/2023) 4.2	22
364 Days TBill (MD 09/11/2023) 4.	12
364 Days TBill (MD 25/04/2024) 3.3	33
364 Days TBill (MD 17/08/2023) 3.	14
364 Days TBill (MD 07/03/2024) 3.0	01
364 Days TBill (MD 04/04/2024) 3.0	01
364 Days TBill (MD 06/07/2023) 2.8	81
364 Days TBill (MD 21/12/2023) 2.1	72
364 Days TBill (MD 18/04/2024) 2.4	46
364 Days TBill (MD 11/01/2024) 2.3	38
364 Days TBill (MD 08/02/2024) 2.3	36
364 Days TBill (MD 20/07/2023) 2.1	10
364 Days TBill (MD 30/05/2024) 1.9	98
364 Days TBill (MD 10/08/2023) 1.7	75
364 Days TBill (MD 07/09/2023) 1.1	74
364 Days TBill (MD 05/10/2023) 1.7	73
364 Days TBill (MD 07/12/2023) 1.7	71
364 Days TBill (MD 14/03/2024) 1.6	68
364 Days TBill (MD 29/02/2024) 1.0	68
364 Days TBill (MD 29/03/2024) 1.6	67
0% STRIPS GOI 2051 (MD 15/12/2023) 1.4	48
6.17% GOI 2023 (MD 12/06/2023) 1.4	41
364 Days TBill (MD 22/06/2023) 1.4	41
364 Days TBill (MD 31/08/2023) 1.3	39
0% STRIPS GOI 2051(MD 15/06/2023) 1.3	32
364 Days TBill (MD 14/09/2023) 1.0	01
364 Days TBill (MD 01/06/2023) 0.2	71
364 Days TBill (MD 04/01/2024) 0.6	68
0% STRIPS GOI 2061 (MD 22/08/2023) 0.3	35
0% STRIPS GOI 2051(MD 15/12/2024) 0.	16
0% STRIPS GOI 2051(MD 15/06/2024) 0.	11
0% STRIPS GOI 2040(MD 02/01/2024) 0.0	03
MMI, Deposits, CBLO & Others 20.	.77
Trep-01 Jun 2023 7.2	22
Kotak Mahindra Bank CD (MD 06/12/2023) 1.2	70
ICICI Bank CD (MD 25/07/2023) 1.6	68
Canara Bank CD (MD 18/08/2023) 1.6	60
State Bank Of India CD (MD 12/09/2023) 1.5	56
Sundaram Finance Ltd CP (MD 23/06/2023) 1.5	55
HDFC Ltd CP (MD 25/07/2023) 1.	50
Kotak Mahindra Bank CD (MD 30/05/2024) 1.3	32
	23
Indian Bank CD (MD 05/02/2024) 1.0	01
Export Import Bank Of India CD (MD 17/08/2023) 0.8	84
NABARD CD (MD 28/03/2024) 0.6	67
Union Bank Of India Cd (MD 05/03/2024) 0.1	50

HDFC Bank Limited Cd (MD 12/09/2023)	0.35
Cash & Cash Equivalent	-1.94
Pension Discontinued Policy Fund	
Government Securities	86.97
364 Days TBill (MD 07/12/2023)	22.92
364 Days TBill (MD 21/12/2023)	9.13
364 Days TBill (MD 18/01/2024)	9.10
364 Days TBill (MD 01/06/2023)	4.74
364 Days TBill (MD 15/06/2023)	4.73
364 Days TBill (MD 06/07/2023)	4.72
364 Days TBill (MD 09/11/2023)	4.61
364 Days TBill (MD 04/01/2024)	4.56
364 Days TBill (MD 11/01/2024)	4.55
364 Days TBill (MD 08/02/2024)	4.53
364 Days TBill (MD 04/04/2024)	4.49
364 Days TBill (MD 02/05/2024)	4.46
364 Days TBill (MD 30/05/2024)	4.44
MMI, Deposits, CBL0 & Others	13.03
Trep-01 Jun 2023	16.06
State Bank Of India CD (MD 12/09/2023)	1.40
Cash & Cash Equivalent	-4.43

For any service related queries, please contact us:

്ര 1800 270 7000

care.lifeinsurance@adityabirlacapital.com

adityabirlasunlifeinsurance.com

Aditya Birla Sun Life Insurance Company Limited (Formerly known as Birla Sun Life Insurance Company Limited) Write to us at: Customer Service, Aditya Birla Sun Life Insurance Company Limited, G Corp Tech Park, 6th Floor, Kasar Wadavali, Ghodbunder Road, Thane - 400601. Registered office: Aditya Birla Sun Life Insurance Company Limited, One Indiabulls Centre, Tower 1, 16th Floor, Jupiter Mill Compound, 841, Senapati Bapat Marg, Elphinstone Road, Mumbai - 400 013 Tel. No. +91 22 6723 9100 | CIN: U99999MH2000PLC128110 | Reg. No. 109



adityabirlacapital.com

All Rights Reserved. No part of this publication may be reproduced or transmitted in any form or by any means, electronic or mechanical, including photocopy, recording or any information storage and retrieval system, without permission in writing from Aditya Birla Sun Life Insurance Company Limited.